

# **2021 AUBURN BASEBALL**

AUBURN ATHLETICS COMMUNICATIONS: 392 SOUTH DONAHUE DRIVE || AUBURN, AL 36849 || AUBURNTIGERS.COM || @AUBURN\_BASEBALL

20	21 SCH	EDULE	
Day		Opponent	Time/Result
FRI	FEB. 19	PRESBYTERIAN	W, 14-3
SAT	FEB. 20	PRESBYTERIAN	W, 6-1
SUN	FEB. 21	PRESBYTERIAN	W, 2-1 (10)
TUE	FEB. 23	ALABAMA A&M	W, 18-2 (7)
WED	FEB. 24	ALABAMA A&M	W, 33-0
Fri	Feb. 26	vs. #25 Oklahoma	L, 3-4 (10)
Sat	Feb. 27	vs. Baylor	L, 6-12
Sun	Feb. 28	vs. Texas A&M	W, 6-1
TUE	MAR. 2	JACKSONVILLE STATE	PPD
FRI	MAR. 5	#18 BOSTON COLLEGE	L, 2-8
SAT	MAR. 6	#18 BOSTON COLLEGE	W, 16-1
SUN	MAR. 7	#18 BOSTON COLLEGE	L, 9-11 (10)
Tue	Mar. 9	at UAB	W, 6-5
FRI	MAR. 12	LITTLE ROCK	W, 7-0
SAT	MAR. 13	LITTLE ROCK	W, 6-o
SUN	MAR. 14	LITTLE ROCK	L, 6-12
Tue	Mar. 16	at Lipscomb	W, 9-7
Fri	Mar. 19	at #4 Ole Miss*	L, 0-1
Sat	Mar. 20	at #4 Ole Miss*	L, 5-6
Sun	Mar. 21	at #4 Ole Miss*	L, 11-19
Tue	Mar. 23	vs. South Alabama	PPD
FRI	MAR. 26	KENTUCKY*	L, 6-8 (10)
SAT	MAR. 27	KENTUCKY* (DH)	L, 6-7
<b>SAT</b> Thu	MAR. 27	KENTUCKY* (DH) at #1 Arkansas*	L, 4-6
Fri	Apr. 1 Apr. 2	at #1 Arkansas*	W, 2-1 L, 5-6
Sat	Apr. 2 Apr. 3	at #1 Arkansas*	L, 5-6 (10)
TUE	APR. 6	KENNESAW STATE	PPD
FRI	APR. 9	#4 MISSISSIPPI STATE	
SAT	APR. 10	#4 MISSISSIPPI STATE	
SUN	APR. 11	#4 MISSISSIPPI STATE	, ,
Tue	Apr. 13	at #20 Georgia Tech	W, 7-3
Thu	Apr. 15	at Alabama*	L, 7-8 (10)
Fri	Apr. 16	at Alabama*	W, 5-4
Sat	Apr. 17	at Alabama*	L, 9-10
TUE	APR. 20	SAMFORD	W, 6-4
WED	APR. 21	JACKSONVILLE STATE	W, 8-7 (10)
FRI	APR. 23	#10 FLORIDA*	L, 2-4
SUN	APR. 25	#10 FLORIDA* (DH)	W, 10-8 (7)
SUN	APR. 25	#10 FLORIDA* (DH)	L, 4-6 (7)
Thu	Apr. 29	at #20 Georgia*	L, 0-4
Fri	Apr. 30	at #20 Georgia*	W, 10-6 (14)
Sat	May 1	at #20 Georgia*	W, 9-7
TUE THU	MAY 4	UAB	PPD
FRI	MAY 6 MAY 7	LSU* LSU*	L, 3-8 L, 6-9
SAT	MAY 8	LSU*	W, 2-1
Wed		at Samford	L, 1-6
FRI	MAY 14	TEXAS A&M*	6 PM
SAT	MAY 15	TEXAS A&M*	2 PM
SUN	_	TEXAS A&M*	1 PM
TUE	MAY 18	NORTH ALABAMA	6 PM
Thu	May 20	at Missouri*	6:30 pm
Fri	May 21	at Missouri*	6:30 pm
Sat	May 22	at Missouri*	2 pm
חחבד	, SEASON		
May 2		SEC Tournament	TBA
June 4		NCAA Regionals	TBA
June 1		NCAA Super Regionals	TBA
June 1		NCAA College World Se	
,			

Home games in  $\operatorname{\mathbf{BOLD}}\nolimits\operatorname{\mathbf{CAPS}}\nolimits$ 

All home games at Plainsman Park | All times central



### GAMES 45-47 AUBURN, ALA. (Samford Stadium-Hitchcock Field at Plainsman Park)



### AUBURN TIGERS (20-24, 6-18 SEC)

Head Coach: Butch Thompson (Birmingham-Southern, 1992)

Career Record: 213-160 (7th season) | Record at Auburn: 174-139 (6th season)



### **TEXAS A&M** AGGIES (27-23, 7-17 SEC)

Head Coach: Rob Childress (Northwood, 1990)

Career Record: 620-332-3 (16th season) | Record at TAMU: 620-332-3 (16th season)

#### » QUICK HITTERS

- Auburn will honor six seniors ahead of Saturday's game against Texas A&M Judd Ward, Rankin Woley, Cody Greenhill, Peyton Glavine, Steven Williams and Jack Owen.
- Ward is second on the team in career games played (159) and games started (141) and is one of five Tigers with 100 or more career hits.
- Woley is one of two players in Auburn history to be named academic and athletic All-America in the same season and has started in all but four games in his career.
- Greenhill ranks tied for fourth in program history in career saves (20) and just outside top 10 in ERA (2.80) and relief appearances (57).
- Glavine has registered career bests in nearly every category in 2021 and ranks 2nd in relief ERA.
- Williams needs one HR to enter the top 10 in program history and is second among active SEC players in career hits (178), home runs (34) and RBI (132).
- Owen earned the start in Auburn's first College World Series game in 22 years in 2019 and entered the season as one of eight SEC pitchers with a sub-4.00 career ERA and 100+ innings pitched.

# PITCHING MATCHUP AUBURN TEXAS A&M FRI SR LHP Jack Owen (1-4, 5.65) vs. SR LHP Dustin Saenz (5-5, 4.48) SAT JR RHP Richard Fitts (0-3, 6.96) vs. JR LHP Chris Weber (1-2, 3.88) SUN TBA vs. TBA

### **GAME INFO**

Date: Friday-Sunday, May 14-16, 2021 Game Time: 6 p.m. / 2 p.m. / 1 p.m. Site: Auburn, Ala. / Plainsman Park (4,096) TV: SEC Network+ (Fri-Sun)

Talent: Wiley Ballard (pxp), Gregg Olson (color)
Talent: Wiley Ballard (pxp), Mark Fuller (color)
Talent: Wiley Ballard (pxp), Gregg Olson (color)

Radio: 93.9/95.9 FM | AuburnTigers.com | TuneIn Talent: Andy Burcham, Brad Law Live Stats: StatBroadcast.com Twitter Updates: @AuburnBaseball

Postgame Recap: AuburnTigers.com Series History: Auburn trails, 10-13 Auburn: Auburn leads, 5-4

Bryan-College Station: Auburn trails, 4-8

Neutral: Series tied, 1-1

Last Meeting: Auburn 6, Texas A&M 1 (2/28/21)

### **AUBURN** 20-24, 6-18 SEC

Team Leaders
Batting Average: JR IF Ryan Bliss (.358)
Runs: JR IF Ryan Bliss (39)
2B: JR IF Ryan Bliss (12)
HR: JR IF Tyler Miller (13)
RBI: JR IF Tyler Miller (53)
Stolen Bases: JR OF Kason Howell (7-11)

27-17, 7-17 SEC
JR IF Will Frizzell (.349)
JR IF Will Frizzell (41)
JR IF Will Frizzell (11)
JR IF Will Frizzell (18)
JR IF Will Frizzell (48)
GR OF <b>Ray Alejo</b> (12-14)

POT	POTENTIAL STARTING LINEUP												
Pos.	#	Player	AVG	AB	R	Н	2B	3B	HR	RBI	SB-SBA	ВВ	
С	17	Ryan Dyal	.179	56	14	10	2	0	3	6	1-1	17	
1B	10	Tyler Miller	.331	175	31	58	6	1	13	53	3-4	14	
2B	19	Brody Moore	.298	168	23	50	10	0	2	31	0-3	11	
3B	4	Rankin Woley	.291	165	27	48	10	0	6	19	1-1	18	
SS	9	Ryan Bliss	.358	179	39	64	12	0	11	33	5-10	20	
LF	1	Judd Ward	.224	134	27	30	5	2	4	16	0-1	16	
CF	5	Kason Howell	.245	147	24	36	9	0	6	20	7-11	24	
RF	41	Steven Williams	.248	153	33	38	8	1	11	33	2-3	27	
DH	16	Cam Hill	.284	88	13	25	3	1	5	22	0-0	14	



### AUBURN'S RECORD WHEN...

AGBORN 5 RECORD WILLIAM		Under
	2021	Thompson
Overall	20-24	174-139
SEC	6-18	59-84
Non-Conference	14-6	103-45
Postseason	0-0	15-13
Home	12-13	118-62
Away	7-9	40-60
Neutral	1-2	14-15
Current streak	L1	<u>L1</u>
Last 5 games	2-3	2-3
Last 10 games	4-6	4-6
Situational:		
AU scores first	18-8	119-46
Opp. scores first	2-16	55-93
AU scores 4+ runs	17-16	<u> 158-60</u>
AU scores 3 runs or less	3-8	16-79
AU leads after 7 innings	14-3	140-13
8 innings	15-3	<u> 160-12</u>
AU trails after 7 innings	1-13	12-101
8 innings	0-16	4-109
Game tied after 7 innings	3-7	18-22
8 innings	3-4	<u>5-13</u>
Extra Innings	3-5	9-15
1-run games 2-run games	6-8 4-5	<u>35-38</u> 21-13
3-run games	0-1	18-17
Games decided by 5+ runs	8-8	83-43
vs. LH Starter	5-10	53-44
vs. RH Starter	15-14	122-94
More hits than opponent	17-4	131-24
Fewer hits than opponent	2-18	27-105
Hits are tied	1-2	14-11
AU has 10+ hits	11-13	106-54
Opp. has 10+ hits	2-17	40-87
Hit a home run	15-18	113-55
Opp. hits a home run	11-18	71-88
AU quality start	5-2	59-20
Opp. quality start	5-7	24-54
AU commits no errors	7-6	74-35 44-71
Opp. commits no error	5-13	44-/1
By Day:		
Sunday	3-5	27-26
Monday	0-0	1-2
Tuesday	5-0	<u> 36-15</u>
Wednesday	2-1	14-6
Thursday	1-3	6-14
Friday	4-8	42-32
Saturday	5-7	45-42
Day Games (first pitch before 6 p.m.)	13-13	105-73
Night Games (first pitch after 6 p.m.)	7-11 1-3	<u>69-66</u>
Doubleheaders	1-3	21-13
By Month:		
February	6-2	41-12
March	5-9	61-35
<u>April</u>	7-10	38-46
May	2-3	23-38
June	0-0	<u>10-7</u>
By Jersey:		
White	2-4	50-29
Blue	7-7	32-28
Orange	3-6	37-29
Gray	3-4	<u>19-34</u>
Pinstripes Cream Throwback	5-3 0-0	26-17 8-2
Cicam illiowback	0-0	0-2

### **UNIVERSITY INFORMATION**

Location Auburn, Ala. **Enrollment** 30,440 Founded October 1, 1856 Nickname Tigers Colors Burnt Orange and Navy Blue President Dr. Jay Gogue **Athletics Director** Allen Greene Southeastern (SEC West) Conference Stadium / Capacity Samford Stadium-Hitchcock Field at Plainsman Park / 4,096 **Ticket Office Phone** 855-282-2010

### **BASEBALL COACHING / SUPPORT STAFF**

Butch Thompson (Birmingham-Southern, 1992) **Head Coach** Record at Auburn / Seasons 174-139 (.556) / 6th **Career Coaching Record / Seasons** 213-160 (.571) / 7th **Assistant Coach** Karl Nonemaker (Vanderbilt, 2002) **Assistant Coach** Gabe Gross (Auburn, 2012) Volunteer Assistant Tim Hudson (Auburn) **Student Assistant** Dan Gamache (Auburn) **Director of Operations** Greg Drye (Southern Miss, 1998) Player Development & Data Analyst Blake Logan (Auburn, 2017) **Athletic Trainer** Anthony Sandersen (South Dakota State, 2004) Strength & Conditioning Chris Joyner (Minnesota State - Mankato, 2001)

# **PROGRAM HISTORY**

Modern Era Program Record (sin	ce 1949)	1,983-1,372-4 (.592)
<b>College World Series Appearance</b>	es / Last	5 / 2019
College World Series Record		3-10 (.231)
NCAA Regional Appearances/ La	ıst	22 / 2019
NCAA Regional Record		51-45 (.531)
NCAA Super Regional Appearance	ces / Last	3 / 2019
NCAA Super Regional Record		3-5 (.375)
Last Postseason Opponent	Louisville / 2	019 College World Series
Result		Lost, 5-3

### **POSTSEASON HISTORY**

**College World Series Appearances: 5** (1967, 1976, 1994, 1997, 2019)

Super Regional Appearances: 3 (1999, 2018, 2019)

**NCAA Regional Appearances: 22** (1963, 1967, 1976, 1978, 1987, 1989, 1993-95, 1997-2003, 2005, 2010, 2015, 2017, 2018, 2019)

NCAA Regional Titles: 7 (1967, 1976, 1994, 1997, 1999, 2018, 2019)

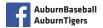
### **MEDIA RELATIONS**

Baseball Contact: George Nunnelley, Asst. Director - Athletics Comm.

Cell: 502-609-9982

Email: gnunnelley@auburn.edu

Twitter: @gnunnelley
Associate AD: Kirk Sampson







		2	021	AUBU	RN BA	<b>ASEB</b>	ALL R	ROSTER
No.	Name	Pos.	CI.	В/Т	Ht.	Wt.	Exp.	Hometown (Previous School)
1	Judd Ward	OF	Sr.	L/R	6-1	195	3L	Russellville, Ala. (Russellville)
2	Josh Hall	OF	R-So		5-9	185	TR	Homewood, Ala. (Ole Miss)
3	Brayton Brown	OF	So.	R/R	5-9	190	1L	Selma, Ala. (Morgan Academy)
4	Rankin Woley	IF	Gr.	R/R	6-0	210	2L	Atlanta, Ga. (Chattahoochee Valley)
5	Kason Howell	OF	Jr.	r/R	6-0	185	2L	Argyle, Texas (Liberty Christian)
6	Bobby Peirce	OF	, R-So		6-2	195	JC	Scottsdale, Ariz. (South Mountain)
7	Cole Foster	IF	Fr.	s/R	6-1	190	НS	Plano, Texas (Plano Senior)
8	Bryson Ware	IF	So.	r/R	6-2	195	JC	Madison, Miss. (Pearl River)
9	Ryan Bliss	IF	Jr.	R/R	5-9	165	ŹL	LaGrange, Ga. (Troup)
10	Tyler Miller	IF/OF	Ĵr.	L/R	6-2	193	1L	Spanish Fort, Ala. (East Mississippi)
11	, Kade Snell	LHP	Fr.	L/L	6-1	225	HS	Dothan, Ala. (Wicksburg)
13	Ben Schorr	С	Fr.	R/R	6-1	205	HS	Columbus, Ga. (Columbus)
14	Brooks Fuller	LHP	Jr.	L/L	6-2	215	2L	Auburn Ala. (Auburn)
16	Cam Hill	DH/LHF		L/L	6-3	210	HS	Madison, Ala. (Bob Jones)
17	Ryan Dyal	C	R-Fr.		6-0	190	HS	Senoia, Ga. (East Coweta)
18	Mason Barnett	RHP	So.	R/R	6-1	205	1L	Cartersville, Ga. (Cartersville)
19	Brody Moore	IF/UTL	Jr.	R/R	6-0	185	2L	Oneonta, Ala. (Oneonta)
20	Cody Greenhill	RHP	Sr.	R/R	6-4	216	3L	Russellville, Ala. (Russellville)
21	Trace Bright	RHP	So.	R/R	6-4	185	1L	Montgomery, Ala. (Trinity Presbyterian)
22	Garrett Wade	LHP	Jr.	L/L	6-2	205	2L	Hartselle, Ala. (Hartselle)
23	Peyton Glavine	LHP	R-Jr.	R/L	5-11	176	2L	Alpharetta, Ga. (Blessed Trinity)
24	Peyton Sybrandt	C	Fr.	L/R	6-3	210	HS	Baton Rouge, La. (Episcopal School)
26	Hayden Mullins	LHP	So.	L/L	6-0	185	1L	Gallatin, Tenn. (Hendersonville)
28	Nate LaRue	C	So.	R/R	6-3	210	1L	Mobile, Ala. (McGill-Toolen)
29	Carson Skipper	LHP	Jr.	L/L	6-3	210	2L	Trussville, Ala. (Hewitt-Trussville)
32	Carson Swilling	RHP	Fr.	R/R	6-1	185	HS	Smiths Station, Ala. (Smiths Station)
33	Will Morrison	RHP	R-So	. R/R	6-2	190	1L	Cullman, Ala. (Cullman)
34	John Samuel Shenker	IF	R-Jr.	R/R	6-3	250	1L	Albany, Ga. (Colquitt County)
36	Jack Sokol	RHP	Fr.	R/R	6-4	192	HS	New Albany, Ohio (New Albany)
40	Blake Burkhalter	RHP	So.	R/R	6-0	185	1L	Dothan, Ala. (Northview)
41	Steven Williams	OF	Sr.	L/R	6-3	216	3L	Albany, Ga. (Deerfield-Windsor)
43	Richard Fitts	RHP	Jr.	R/R	6-3	215	2L	Helena, Ala. (Helena)
44	Jack Owen	LHP	Sr.	L/L	6-2	204	3L	Aliso Viejo, Calif. (JSerra)
45	Joseph Gonzalez	RHP	Fr.	R/R	6-4	215	HS	Humacao, P.R. (Leadership Christian Academy)
47	Garrett Farquhar	IF	Sr.	R/R	5-11	185	1L	Hoover, Ala. (Shelton State)
COACH	ES & STAFF							
30	Butch Thompson	Hea	ad Coa	ch				Sixth Year
35	Karl Nonemaker		istant					Fourth Year
39	Gabe Gross	Ass	sistant	Coach				Fourth Year
15	Tim Hudson				tant Coa	ach		Second Year
	Dan Gamache				nt Coac			Second Year
	Greg Drye		ector o					Sixth Year
	Anthony Sandersen		ıletic T					Fourth Year
	Blake Logan	Pla	yer De	velopm	nent & D	ata Ar	nalyst	Second Year
	Chris Joyner				litioning		,	Third Year
	NUNCIATION GUIDE	D.	A I					
	DYALtt FARQUHAR							
	II FARQUHAR IN Howell							
	SCHORR							
	Samuel SHENKER							
	50K0L							
Peyto	on SYBRANDT	SIGH-brar	ndt					
Ranki	in WOLEY	WOE-	lee					





### **BUTCH THOMPSON**

# **HEAD COACH**

### THE AUBURN SKIPPER

- Eight College World Series appearances / 17 postseason appearances
- 2013 National Runner-up (Mississippi State)
- · 2001 National Champion (Birmingham-Southern)
- 2014 Baseball America/ABCA National Assistant Coach of the Year
- 2006 FCA Coach of the Year
- · Coached 16 pitchers who went on to pitch in the Major Leagues
- Recruited and coached 32 pitchers who were drafted out of college that weren't drafted out of high school

Butch Thompson enters his sixth season at the helm of the program in 2021, posting a record of 154-115 in his first five seasons. He led the program to the first College World Series appearance in 22 years in 2019 and has taken the Tigers to three straight regionals for the first time since 2001-03.

Butch Thompson was named Auburn's head baseball coach on October 22, 2015 and enters his sixth season with the Tigers in 2021.

Thompson, who spent three seasons as an assistant coach and recruiting coordinator at Auburn from 2006-08, returned to The Plains after seven seasons at Mississippi State as both associate head coach and pitching coach.

A native of Amory, Miss., Thompson has coached 30 Division I All-Americans and 39 all-conference performers. He has seen 16 of his former pitchers make their Major League Baseball debuts, including 10 since 2014. Thompson has also turned 32 pitchers who went undrafted out of high school into MLB draft picks.

Thompson had three pitchers drafted in the first 11 rounds in 2014 and five pitchers drafted, including three in the top 10 rounds, in 2013. He added a first-round selection in the 2016 draft, a third-round pick in Keegan Thompson in 2017 and the first No. 1 overall pick in program history in Casey Mize in 2018. With Tanner Burns also going as a supplemental first round pick in 2020, Auburn became one of four programs with a pair of pitchers drafted in the first round in the last three years.

Along with his pitching pedigree, Thompson is also considered one of the top recruiters in the country. Since 2003, he has secured 13 recruiting classes that were ranked in the top 10 by either Baseball America or Perfect Game, including the No. 5 signing class in 2017 and a program record No. 4 class in 2018. His classes signed from 2006-08 at Auburn each ranked in the top 18 nationally, including the No. 5 class in 2008, which included All-American and SEC Player of the Year Hunter Morris.


In 28 years of coaching at the collegiate level, including 19 in the Southeastern Conference, Thompson has coached eight College World Series participants, including leading the Tigers to the program's first trip to the College World Series in 22 years in 2019. Thompson has also coached one national champion and a national runner-up, won nine conference championships and made 17 postseason appearances. He has also served as an assistant under three National Coach of the Year recipients.

Thompson was named the 2006 Fellowship of Christian Athletes SEC Coach of the Year while at Auburn and the 2014 Baseball America and American Baseball Coaches Association (ABCA) National Assistant Coach of the Year while at Mississippi State.

Thompson has returned the Tigers to prominence in five seasons on The Plains as he has guided the team to a 154-115 overall record and three straight NCAA Tournament appearances for the first time since 2001-03, including back-to-back super regionals for the first time in program history. After advancing to the College World Series in 2019 and a winner-take-all game three in the Gainesville Super Regional in 2018, the Tigers have finished each of the last two full seasons ranked as high as No. 8 and No. 9, respectively. It marked the third time in program history the team has finished back-to-back seasons in the top 10.

Entering the 2019 postseason as the No. 2 seed in the Atlanta Regional, Auburn became the only program to sweep a regional on the road in each of the last two potseasons before also becoming the first team to defeat North Carolina in a Chapel Hill Super Regional in 2019, punching its ticket to Omaha for the first time since 1997.

In seven seasons at MSU, Thompson made four NCAA regional trips, two Super Regionals, won the SEC Tournament and advanced to the College World Series finishing as NCAA runner-up in 2013. In three of his last four seasons in Starkville, the Bulldogs' staff ERA finished no higher than 3.06. Thompson's 2013 pitching staff was one of two nationally to finish in the top 15 in ERA, strikeouts per nine



innings and hits allowed per nine innings.

In addition to his experience at Auburn and Mississippi State, Thompson also spent four seasons at Georgia from 2002-05, including a trip to the College World Series in 2004. While there, he guided the development of future Major Leaguers Josh Fields, Mitchell Boggs and Brooks Brown.

Thompson launched his coaching career as pitching coach and top assistant at Huntingdon College (Ala.) in 1993, before returning to his alma mater in Birmingham, where he helped lead the Panthers to back-to-back Southern States Conference Championships and in 1995 coached BSC to its first NAIA World Series berth.

Thompson left BSC briefly to serve as head coach at Jefferson State Community College in Birmingham in 1997. While at JSCC, he was honored as the Regional Tournament Coach of the Year, the ABCA Alabama Junior College Coach of the Year and the Southeast Region Coach of the Year after guiding JSCC to a 39-21 mark, the AJCAA Region 22 State Championship and a thirdplace finish in the NJCAA Division II World Series.

He returned to Birmingham-Southern as top assistant the following season, beginning a four-year run during the most successful span in BSC baseball history. The Panthers won 196 games and four TranSouth Conference Championships and made three-consecutive appearances in the NAIA World Series. BSC's 2001 team posted a school-best 55-11 mark and captured the NAIA National Championship.

In 2002, Thompson joined the SEC baseball coaching fraternity as a pitching coach and recruiting coordinator at Georgia and has been a part of the league for the past 17 seasons.

Thompson currently serves as the large-school representative for the Alabama Baseball Coaches Association and is an All-American committee member representing the South region for the ABCA.

Thompson prepped at Amory (Miss.) High School and later starred as a pitcher at Itawamba (Miss.) Community College from 1989-90. On Oct. 25, 2014, Thompson was inducted into the ICC Athletic Hall of Fame.

He earned a Bachelor's Degree in History at BSC in 1992 and completed a Master's Degree in Sports Administration at UAB in 1996. He is married to the former Robin Ashe of Birmingham, Ala., and they are the parents of three daughters --- Anna, Olivia and Madelyn Gail.



### **NATIONAL POLLS**

#### **BASEBALL AMERICA**

May 10

- 1. Arkansas\*
- 2. Vanderihlt
- 3. Mississippi State\*
- 4. Notre Dame
- 5. Tennessee
- 6. TCU
- 7. Texas
- 8. Texas Tech
- 9 Florida\*
- 10. Arizona
- 11. Louisville
- 12. East Carolina
- 13. Florida State
- 14. Stanford
- 15. Oregon
- 16. Pittsburgh
- 17. Ole Miss\*
- 18. Louisiana Tech
- 19. Charlotte
- 20. Southern Miss
- 21 Indiana
- 22. UC Irvine
- 23. Old Dominion
- 24. South Carolina

**NCBWA** 

May 10

25. Fairfield

1. Arkansas\*

2. Vanderbilt

5. Tennessee

7. Texas Tech

10. East Carolina

15. Louisiana Tech

20. Southern Miss

21. South Carolina

22. Pittsburgh

24. Gonzaga

23. Oregon State

25. Old Dominion

17. Florida State

11 Notre Dame

8. Florida

9. Oregon

12. Arizona

13. Louisville

14. Stanford

16. Ole Miss\*

18. Charlotte

19. UCLA

4. Texas

6. TCU

3. Mississippi State\*

#### **Π1 RΔSFRΔII**

May 10

- 1. Arkansas\*
- 2. Vanderhilt
- 3. Mississippi State\*
- 4. Tennessee
- 5. Texas
- 6. TCU
- 7. Texas Tech
- 8. Notre Dame
- 9 Florida\*
- 10. Oregon
- 11. East Carolina
- 12. Stanford
- 13. Arizona
- 14. Louisiana Tech
- 15. Louisville
- 16. Pittsburgh
- 17. Florida State
- 18. Ole Miss\*
- 19. Southern Miss
- 20. Charlotte
- 21 Indiana
- 22. Gonzaga
- 23. UCLA
- 24. UC Irvine
- 25. South Carolina

#### **USA TODAY**

May 10

- 1. Arkansas\*
- 2. Vanderhilt
- 3. Mississippi State\*
- 4. Texas
- 5. Tennessee
- 6. TCU
- 7. Florida\*
- 8. Texas Tech
- 9. Oregon
- 10. Notre Dame 11. East Carolina
- 12. Arizona
- 13. Stanford
- 14. Ole Miss\*
- 15. Louisville
- 16. Louisiana Tech
- 17. Southern Miss
- 18. Pittsburgh
- 19. Florida State
- 20. Charlotte
- 21. South Carolina
- 22. UCI A 23. Indiana
- 24. Old Dominion

#### 25. UC Irvine

### **PERFECT GAME**

May 10

- 1. Arkansas\*
- 2. Mississippi State\*
- 3. Vanderbilt
- 4. Texas
- 5. Tennessee
- 6. Notre Dame
- 7. Florida\*
- 8. Texas Tech
- 9. TCU
- 10. Florida State
- 11. Stanford
- 12. East Carolina
- 13. Louisville
- 14. Indiana
- 15. Arizona
- 16. Oregon 17. Liberty
- 18. Charlotte
- 19. UC Irvine
- 20. South Carolina
- 21. Southern Miss
- 22. Ole Miss\*
- 23. Pittsburgh
- 24. UCI A 25. Old Dominion

### **COLLEGIATE BASEBALL**

May 10

- 1. Arkansas\*
- 2. Vanderbilt 3. Mississippi State\*

- 9. Texas Tech
- 10. Stanford
- 11. Arizona
- 12. Oregon
- 14. Ole Miss\*
- 15. Notre Dame
- 16. South Carolina
- 18. UC Irvine
- 20. Louisiana Tech 21. Oklahoma State
- 23. Michigan
- 24. Charlotte

- 4. Texas
- 5. TCU
- 6. Tennessee
- 7. Florida\*
- 8. Louisville

- 13. East Carolina

- 17. UCLA
- 19. Pittsburgh
- 22. Arizona State

### 25. Georgia Tech\*

### **SENIOR SUCCESS**

**NEWS & NOTES** 

- Auburn's senior class has accounted for 114 wins during its time on The Plains.
- The class has helped lead Auburn to back-to-back super regionals for the first time in program history and to its first College World Series in 22 years.

### **CONGRATS, GRADS**

 Auburn players Cody Greenhill, lack Owen, John Samuel Shenker and Judd Ward as well as student assistant Dan Gamache graduated at the beginning of May.

### **HOME, HOME ON THE PLAINS**

- Auburn entered the season with an 87-34 (.719) home record since the start of the 2017 season and 64-21 (.753) mark at home since the start of 2018.
- The Tigers are 12-13 at home this season with seven of
- the 13 home losses having been decided by two or less runs. • Auburn is 2-10 in SEC home games, looking for its first home series win in league play.

### THE ROAD TO HOOVER

- Auburn enters the last two weeks of the season a game ahead of Missouri (5-19) and a game behind Texas A&M
- (7-17) for the final spot of the 12-team SEC Tournament. • The Tigers play both opponents to close out the regular season with a home series Texas A&M this weekend and a

road trip to Missouri next weekend.

decided by two runs or less in league play.

double plays at Arkansas on Apr. 3.

- **CLOSE, BUT NO CIGAR** • Eleven of Auburn's first 24 SEC games have been decided
- by one run and six more have been decided by two runs. • The Tigers are 3-8 in one-run games and 5-12 in games

- **DOUBLE PLAY DUO** • Led by shortstop Ryan Bliss and second baseman Brody Moore up the middle, Auburn leads the country with 49
- double plays turned this season. · The Tigers matched the program record by turning four

**ONE-TWO PUNCH** 

- **INFIELD OF DREAMS** · Auburn infielders Tyler Miller (1B), Brody Moore (2B), Rankin Woley (3B) and Ryan Bliss (SS) have anchored the
- Auburn infield in 37 of the last 39 games. • The quartet has not only led Auburn to a .977 fielding percentage, but also registers as the team's top four
- hitters, combining for a .320 average (220-for-687). • Miller, Moore, Woley and Bliss have accounted for more than half of the team's hits (220) to go along with 120 runs, 38 doubles, 32 home runs and 136 RBI.
- 14 games. • Bliss leads the SEC with 24 multi-hit games this season, two more than any other player, and Miller is tied for the league lead with 15 multi-RBI performances.

• Ryan Bliss and Tyler Miller are the top two hitters on the

team and have hit first and second in the lineup in the last

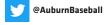
#### **AUBURN IN THE POLLS** BA D1 CB NC PG USA

Pre. NR 23 NR 25 17 NR 2/22 NR 21 NR 22 17 N/A 3/1 NR NR NR NR 22 25 3/8 NRNRNRNRNRNR 3/15 NR NR NR NR NR NR 3/22 NR NR NR NR NR NR 3/29 NR NR NR NR NR

### BA D1 CB NC PG USA

4/5 NRNRNRNRNRNR 4/12 NR NR NR NR NR NR 4/19 NR NR NR NR NR NR 4/26NR NR NR NR NR 5/3 NR NR NR NR NR NR 5/10 NR NR NR NR NR NR







#### **DIGGING THE LONG BALL**

- Auburn's 70 homers through 44 games rank sixth in the NCAA and second in the SEC.
- The pace is eight shy of the 2010 team that set the single season program record with 131 home runs was on thru 44 games.
- Seven players have five or more home runs and 12 players have at least one home run this season, marking the first time to accomplish both feats since 2010.
- The Tigers have homered in 33 games this season with two or more homers in 22 contests and three or more homers in 12 games, including three of the last six.

#### 100 HIT CLUB

- Kason Howell became the fifth current Auburn player to record his 100th career hit at Alabama on Apr. 16.
- He joins Steven Williams (178), Ryan Bliss (163), Rankin Woley (147) and Judd Ward (144) on the 100 hits list.
- Auburn and Wake Forest are the only teams in the country with five current players with 100+ career hits.

#### **BLISSTERING BASEBALLS**

- Shortstop Ryan Bliss has started and played in all but two games in his Auburn career.
- Bliss has multiple hits in 50 of 98 games since April 1, 2019 and is hitting .345 (139-for-403) during the span.
- He has hit safely in 95 of 126 career games with 55 multi-hit efforts.
- Dating back to the beginning of last season he has recorded a hit in 51 of 60 games with 33 multi-hit contests.
- Bliss has multiple hits in five or more consecutive games twice this season.

### IS T-MILL FOR REAL?

- Tyler Miller has hit 13 home runs and has driven in 53 runs through the team's first 44 games, marking the most in the first 44 games of a season since SEC Player of the Year Hunter Morris (15 HR, 58 RBI) and Brian Flecter (13 HR) in 2010.
- Miller leads the SEC and ranks 10th in the NCAA in RBI. He is also tied for the SEC lead with 15 multi-RBI games.
- Through 44 games this season, Miller's 53 RBI are tied for the fourth most by an Auburn player since 2011.

### **SWING IT, STEVEN**

- Steven Williams has 16 hits with 13 runs, two doubles, a triple, seven home runs and 16 RBI in the last 16 games.
- He has hit 34 career home runs, marking the most by an Auburn player since Kevin Patterson (35) from 2008-11. Williams would enter the top 10 in program history with his next home run.
- Williams ranks second among active SEC players in hits (178), home runs and RBI (132).

#### **SENIOR CLASS FINALIST**

- Rankin Woley was named one of 10 finalists for the Senior CLASS Award earlier this week.
- Woley graduated with a 3.92 GPA last summer, earning his bachelor's degree in Business Administration, and took classes this semester to prepare for medical school.
- He was named the 2020 SEC Scholar-Athlete of the Year and CoSIDA Academic All-America while also being named an All-American on the field by Collegiate Baseball News.
- The graduate third baseman is hitting .326 (76-for-233) with 40 runs, 18 doubles, eight home runs and 41 RBI since the start of 2020.

#### LIKE FATHER, LIKE SON

- Junior infielder Brody Moore is the son of former Auburn and All-SEC shortstop Brandon Moore (1991-94).
- Brody ranks second on the team in hits (29) and third in average (.296) in SEC play.
- Brandon hit .332 in four years and 242 games in an Auburn uniform. Brody is a .311 career hitter in parts of three seasons and 72 games.

#### **BULL'S BACK IN THE 'PEN**

- Cody Greenhill returned to the Auburn bullpen three weeks ago and picked up his first save of the season vs. Samford.
- He is tied with former big leaguers Gregg Olson and Colter Bean for fourth on Auburn's all-time list with 20 career saves and would tie Austin Hubbard for third all-time with two more saves.

#### **GLAV'S BEEN GIVIN' IT TO 'EM**

- Peyton Glavine matched a career and season best with 3.0 perfect innings and five strikeouts at Georgia on Apr. 29.
- Glavine has excelled in relief this season, turning in a 2.28 ERA in 12 relief appearances. He has allowied just one earned run in his last seven relief appearances and 12.1 IP.
- The lefty has held opponents to six hits and a .143 average and has issued three walks with 14 strikeouts during the relief span.

#### **WAY TO SLING IT. SWILLING**

- Freshman Carson Swilling leads the team with 18 appearances this season and has posted a 2.77 ERA with two saves, 16 K and 4 BB in 14.1 IP since Apr. 13.
- The runs he allowed in the 9th inning in the series finale at Georgia were the first earned runs he allowed since Apr. 11.

### **NEED MORE LIKE MORRISON**

- Sophomore righty Will Morrison earned his first career save by striking out the final batter in the middle game vs. Florida (Apr. 25) and picked up his first career win by recording the final eight outs in a 14-inning win at Georgia on Apr. 30.
- He has held opponents scoreless in 10 of 13 appearances this season.

#### **BATTERY OF ONE**

- Nate LaRue made his collegiate pitching debut vs. Jacksonville State last Wednesday and struck out the first batter he faced.
- LaRue has also started in seven games behind the plate and becomes Auburn's first player to start at catcher and pitch in a season since Josh Donaldson in 2005.

#### **ALL-SEC**

- Ryan Bliss and Rankin Woley held down the left side of the infield on the Preseason All-SEC Team selected by the leagues head coaches earlier this month.
- The tandem are the first shortstop and third baseman teammates to both be named First Team Preseason All-SEC since Dalton Guthrie and Jonathan India of Florida in 2017.

#### HALL OF FAME NODS

- Head coach Butch Thompson was inducted into the Mississippi Association of Community College Conference (MACCC) Hall of Fame on Wednesday, Apr. 27.
- Former Auburn great Gregg Olson was announced as a member of the National College Baseball Hall of Fame Class of 2021 earlier this week. He becomes Auburn's first National College Baseball Hall of Famer.

#### MR. 200

• Including a season at Jefferson State Community College, Butch Thompson recorded his 200th career win in a 16-1 victory against Boston College on Mar. 6.

### HISTORIC RUN

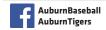
- Auburn's appearance in the 2019 College World Series was the team's fifth all-time and the first since 1997.
- The Tigers have been to three straight regionals for the first time since 2001-03 and two straight super regionals for the first time in program history.
- The team won 118 games in the last three full seasons, marking the most wins in a three-year span since winning 124 games from 1999-2001.

### **BIG LEAGUE DEBUT**

- Keegan Thompson became Auburn's 55th big leaguer by making his debut for the Chicago Cubs on Sunday, May 2.
- Thompson is the fourth former player to make his big league debut since the start of last season - joining Casey Mize, Ben Braymer and Joshua Palacios.
- Auburn's four new big leaguers, including three pitchers, are tied for the most in the SEC since the start of 2020.

### **MLB SUCCESS ON STAFF**

• With the addition of Tim Hudson prior to the 2020 season, Auburn's coaching staff has 62 years of experience in professional baseball, including 32 years in the MLB.







### THE LAST TIME...

**BATTING SUPERLATIVES** 

5 hits in a game 6 hits in a game

Reached base 6 times

Anfernee Grier at Kennesaw St. [5-for-6] (4/12/16) Tyler Johnstone vs. Elon [6-for-7, 2B, 3B] (2/25/05)

Bryson Ware vs. Alabama A&M [3-5, 3 BB] (2/24/21)

4 runs in a game 5 runs in a game 6 runs in a game

**10-game hitting streak** 15-game hitting streak 20-game hitting streak 25-game hitting streak 30-game hitting streak

**3 doubles in a game** 4 doubles in a game

2 triples in a game 3 triples in a game

2 home runs in one game

3 home runs in one game 7 RBI in a game RBI in a game

9 RBI in a game 10 RBI in a game Grand slam home run Inside-the-park home run

HR to begin game Two HR in one inning HR in consecutive at-bats HR in three consecutive at-bats HR in consecutive games
HR in three consecutive games
HR in three consecutive SEC games HR in four consecutive games
HR in four consecutive SEC games HR in five consecutive games
Walk-off HR

Pinch-hit HR Pinch-hit grand slam HR in first at-bat of season HR in both games of DH

Hit for the cycle

Hit from both sides of plate in same inning Two hits in same inning

Stole home Stole two bases in a game

Stole three bases in a game Hit by a pitch 2 times in a game Hit by a pitch 3+ times in a game

Scored 20 or more runs Scored 25 or more runs Scored 30 or more runs

Scored 5 runs in an Inning Scored 6 runs in an Inning Scored 7 runs in an Inning Scored 8 runs in an Inning Scored 9 runs in an Inning Scored 10+ runs in an Inning Recorded 10+ hits in an Inning Scored in every inning

Recorded 15-19 hits Recorded 20 or more hits

Hit 3 or more home runs in an inning Hit 3 or more home runs in a game Hit 5 or more home runs in a game Hit 7 or more home runs in a game Hit back-to-back home runs

Hit back-to-back-to-back home runs

Had 5 doubles Had 6 doubles Had 7 doubles Had 8 doubles Had 9+ doubles

Stole 5 bases in a game Stole 6 bases in a game Stole 7 bases in a game Stole 8 bases in a game

Walked 10+ times Did not strike out in a game

Judd Ward vs. Presbyterian (2/19/21) Rankin Woley vs. #18 Boston College (3/6/21) Bryson Ware vs. Alabama A&M (2/24/21)

> Rankin Woley, 12 games (2/28-pres) Jonah Todd, 16 games, (4/8-5/7/17) A. Grier, 22 games, (5/31/15-3/22/16) Justin Fradejas, 27 games (3/23-5/7/10) Casey Dunn, 31 games (2/22 [G1]-4/15/97)

Ryan Bliss vs. LSU (5/6/21) Ken Dempsey vs. Georgia (1971)

Jay Gonzalez vs. Alabama State (2/28/12)

Kason Howell at Alabama (4/15/21) Tony Caldwell at Kentucky (4/9/11)

Brody Moore vs. Alabama A&M (2/24/21) Justin Bryant at Georgia (3/19/10) Hunter Morris at Georgia (3/21/10) Bob Berry vs. Huntington (4/15/82)

Cam Hill vs. #18 Boston College (3/6/21) Kason Howell at Alabama (4/15/21) Ryan Bliss at #1 Arkansas (4/2/21 Dan Glevenyak at Jacksonville State (8th) (5/7/13) Tyler Miller at Lipscomb (3/16/21) Edouard Julien vs. Alabama A&M/at UCF (2/20-22/19) Steven Williams/Rya Dyal vs. LSU (5/6-7/21) Steven Williams at #20 GT / Alabama (4/13-16/21)
Trent Mummey (4/17-23/10)
Joseph Sanders (5/10-15/08) Mike Bianucci (5/2-9/08 Tim Lemons (4/6-10/85) Steven Williams at # 7 Georgia Tech (6/1/19) Cam Hill vs. Kentucky (3/26/21) Edouard Julien vs. BYU (G1 - 3/3/18) Steven Williams vs. Longwood (2/17/18) Dylan Ingram at #7 Mississippi St. (4/29/17)

Judd Ward [3B, 1B, HR, 2B] vs. Illinois-Chicago (G1 - 2/15/20)

Damon Haecker [5th inn.] vs. Jacksonvile St. (3/15/17 Bliss [1B, 1B] & Woley [2B, 1B] at #4 Ole Miss [8th] (3/21/21)

Justin Hargett vs. Davidson (Gm 2) [4th] (G1 - 3/3/10) Josh Hall vs. Alabama A&M (2/23/21) Anfernee Grier vs. Southern (2/26/16)

Rankin Woley vs. #18 Boston College (3/6/21) Dan Glevenyak at Alabama (4) (4/11/14)

20 vs. Wright State (2/29/20) 25 vs. Longwood (2/17/18) 33 vs. Alabama AGM (2/24/21)

5, vs. Little Rock (5th) (3/12/21) **6, vs. #10 Florida (5th) (G1 - 4/25/21)**7, vs. Chicago State (3rd) (3/8/20)
8, at UAB (5th) (3/19/19) 9, at #4 Ole Miss (8th) (3/21/21) 14, vs. Alabama A&M (4th) (2/24/21) 11, vs. Furman (5th) (2/12/00)

> 15, at #4 Ole Miss (3/21/21) 27, vs. Alabama A&M (2/24/21)

vs. Coppin State (3/18/14)

3, vs. Northeastern (6th) (G1 - 3/10/18) **4, vs. LSU (5/7/21)** 6, vs. Northeastern (G1 - 3/10/18) 7, vs. Mississippi State (5/8/10) R. Woley & S. Williams vs. Samford (3rd) (4/20/21)

B. Fletcher, H. Morris & K. Patterson vs. Mississippi State (5th) (5/8/10)

5, vs. LSU (5/6/21) 6, vs. Jacksonville State (4/21/21) 7, vs. Chicago State (3/8/20) 8, vs. BYU (G1 - 3/3/18) 11, vs. Alabama A&M (2/24/21)

5, vs. Bethune-Cookman (5/6/14) 6, vs. #21 Tennessee (3/17/19) 7, vs. Presbyterian (5/8/12) 8, vs. Alcorn State (2/22/12)

11, vs. Alabama A&M (2/24/21) vs. Belmont (3/11/12) PITCHING SUPERLATIVES

INDIVIDUAL Nine-inning no-hitter Casev Mize vs. Northeasterm (3/9/18) (combined)

Mike Mueller [2.0], Lee Carter [1.0],
Brandon Channell [1.0], Reid Price [1.0], Andrew Skinner [1.0], Arnold
Hughey [1.0], Ken Clayton [1.0], Cory Dueitt [0.2], Sean Jones [0.1] Nine-inning no-hitter (combined) vs. UAB (3/19/02)

Seven-inning no-hitter Jason Johnson vs. LaGrange College (4/30/91)

Nine-inning perfect game Seven-inning perfect game Eric Brandon vs. Murray State (3/2/02) Jason Johnson vs. LaGrange College (4/30/91)

Nine-inning one-hitter (individual) Nine-inning one-hitter (combined) Keegan Thompson vs. Presbyterian (3/1/14) Tanner Burns [7.0], Cody Greenhill [2.0] vs. Chicago State (3/6/20) Kevin Davis [3.2], Jacob Milliman [1.1], vs. Radford (2/22/15) Five-inning one-hitter

Tanner Burns [9.0] vs. Cincinnati (3/1/19) Nine-inning two-hitter

Jack Owen vs. UTSA (3/9/19) Jack Owen vs. UTSA (3/9/19) K. Thompson vs. Arkansas & LSU (4/4 & 4/11/15) Complete game Complete game shutout Consecutive complete games

10 by Tanner Burns vs. Chicago State (3/6/20) 11 by Bailey Horn vs. Chicago State (3/8/20) Struck out 10 batters Struck out 11 batters Struck out 12 batters Struck out 13 batters 12 by Casey Mize at Kentucky (3/23/18) 13 by Casey Mize vs. Texas A&M (3/16/18) Struck out 15 batters 15 by Tanner Burns vs. Cincinnati (3/1/19)

**TEAM** 

Struck out 15+ batters

Struck out 20+ batters

Cody Greenhill [4], Carson Skipper [3], Garrett Wade [2] vs. #9 Arkansas (4/5/19) zerson skipper [3], daffett wade [2] vs. #3 Afkaffsas (4/5/13) ys. Ga State, at Missouri (4/5/13) 6-0 vs. Little Rock (3/13/21) 7-0 vs. Little Rock / 6-0 vs. Little Rock (3/12-13/21) 2-0 vs. UT Martin / 6-0 vs. UTSA (5-0 vs. UTSA (3/6-9/19) 7-0 at #12 Texas A&M (4/13/19) Struck out 15 batters consecutive games Shut out an opponent Consecutive shutouts Three straight shutouts Shut out an SEC opponent Shut out an SEC opponent on the road Consecutive SEC shutouts Consecutive SEC shutouts on the road 7-0 at #12 Texas A&M (4/13/19) 5-0 and 4-0 at Miss. State (3/27-28/15) 5-0 and 4-0 at Miss. State (3/27-28/15)

4-0 at #20 Georgia (4/29/21) vs. #24 Missouri (4/1/18) vs. #13 Arkansas (5/25/17) Was shut out Was held to one hit Was no hit

FIELDING SUPERLATIVES

2 errors in a game 3 errors in a game 4 errors in a game

3 double plays turned in a game 4 double plays turned in a game 5 double plays turned in a game

Threw a runner out at HP to end game

never vs. Memphis (5/22/78)

Luke Jarvis vs. Presbyterian (3/11/17

Brett Burnham at Alabama (4/5/00)

Ryan Bliss vs. LSU (5/7/21)

vs. Baylor (2/27/21)

at #1 Arkansas (4/3/21)

Triple play (Auburn)
Triple play (Opponent) at Florida [4th] (3/15/08)

Will Holland vs. Presbyterian (3/12/17)

MISC. SUPERLATIVES Won 10 or more consecutive games 15 (2/24-3/22/19) Won 15 or more consecutive games 15 (2/24-3/22/19) Won 8 or more consecutive SEC games 9 (4/1-21/95) Lost 5 or more consecutive games 5 (4/2-11/21)

21 (1964-66) 14 (1967/1995) Home winning streak Road winning streak Season-opening winning streak 17 (2/7-3/5/97)

10-6, at #20 Georgia [14 inn] (4/30/21) 7-8, at Alabama [10 inn] (4/15/21) **Extra-innings victory** Extra-innings loss

Swept a 3-game series Swept a road series Swept a road SEC series Swept a SEC series Swept a 4-game series Swent a doubleheader

Allowed 3 runs or fewer in a series Allowed 3 runs or fewer in a SEC series Allowed 4 runs or fewer in a series Allowed 4 runs or fewer in a SEC series Allowed 3 runs or fewer in a road series Allowed 3 runs or fewer in a SEC road series

Overcome a deficit of 7+ runs

Won a 1-0 game Lost a 1-0 game Walk-off win

Walk-off loss

7 runs. [7-0, 12-8] vs. Florida A&M (2/22/17)

vs. Mercer (5/30/15) [NCAA Regional] vs. Ohio State (2/15/14)

> vs. LSU [9 inn.] (5/8/21) at Alabama [9 inn.] (4/17 /21)

vs. Presbyterian (2/19-21/21)

at Alabama (4/20-21/18) at Alabama (4/20-21/18) vs. #21 Tennessee (3/15-17/19)

Illinois-Chicago (2/14-16/20)

2, vs. Chicago State (3/6-8/20)

3 vs. Miss. State (3/27-29/15) 3 vs. UTSA (3/8-9/19)

4 vs. Georgia (4/23-25/15) 3 vs. Miss. State (3/27-29/15) 3 vs. Miss. State (3/27-29/15)

Illinois-Chicago (2/15/20)







# HITTER PROFILES

### 9 • RYAN BLISS

ΙF

- 5-9 165 JR LaGrange, Ga. Troup County
- · Has multiple hits in five straight SEC games
- Leads the league with 24 multi-hit games
- Has multiple hits in 50 of 98 games dating back to April 2019 and is hitting .345 (139-for-403) during the span

CAREER STATISTICS

YEAR	AVG	GP-GS	AB	R	Н	2B	3B	HR	RBI	SB-A	
2019	.281	66-66	249	50	70	11	1	3	37	11-13	
2020	.377	18-18	77	21	29	7	2	2	17	5-7	
2021	.358	42-42	179	39	64	12	0	11	33	5-10	
TOTAL	.323	126-126	505	110	163	30	3	16	87	21-30	

**CAREER HIGHS** 

At Bats: 7, at Georgia (4/30/21) 7, at Georgia (4/30) Runs: 4, vs. Georgia (5/11/19) 3. at Alabama (4/17) Hits: 4, two times 4, vs. Kentucky (3/27) Doubles: 3, vs. LSU (5/6/21) 3, vs. LSU (5/6/21) HR: 2. two times 2. at Ole Miss (3/20) RBI: 4, five times 4, at Georgia (4/30)

### 3 • BRAYTON BROWN

OF

**SEASON HIGHS** 

5-9 • 190 • SO • Selma, Ala. • Morgan Academy

CAREER STATISTICS

YEAR AVG	GP-GS	AB	R	н	2B	3B	HR	RBI	SB-A	
2020 .267	14-7	30	6	8	2	0	1	4	0-0	
2021 .208	15-4	24	7	5	1	0	2	8	0-0	
TOTAL .241	29-11	54	13	13	3	0	3	12	0-0	

**CAREER HIGHS** 

**SEASON HIGHS** At Bats: 5, vs. Alabama A&M (2/26/20) 3, three times Runs: 3, vs. Oakland (2/19/20) 2, two times Hits: 2, vs. AAMU (2/24/21) 2. vs. AAMU (2/24) 1. vs. AAMU (2/24) Doubles: 1. three times HR: 1, three times 1, two times **RBI:** 3, at Ole Miss (3/21/21) 3, at Ole Miss (3/21)

### 17 • RYAN DYAL

6-0 • 190 • R-FR • Senoia, Ga. • East Coweta

Homered in back-to-back games vs. LSU and has 3 HR in his last six games

**CAREER STATISTICS** 

YEAR	AVG	GP-GS	AB	R	н	2B	3B	HR	RBI	SB-A
2021	.179	25-17	56	14	10	2	0	3	6	1-1

#### **SEASON HIGHS**

At Bats: 5. two times Runs: 3. at Georgia (4/30) Hits: 2, at Georgia (4/30) Doubles: 1, two times HR: 1. three times RBI: 2. two times

### 47 • GARRETT FARQUHAR

5-11 • 185 • SR • Hoover, Ala. • Shelton State

Went 1-for-2 with a double and walk at Samford (5/12)

CAREER STATISTICS

YEAR	AVG	GP-GS	AB	R	н	2B	3B	HR	RBI	SB-A
2020	.263	13-10	38	15	10	2	0	0	10	1-1
2021	.353	13-3	17	5	6	3	0	0	1	1-1
ΤΩΤΔΙ	291	26-13	55	20	16	5	Π	Π	11	2-2

**CAREER HIGHS SEASON HIGHS** At Bats: 5 two times 4 vs PC (2/20) Runs: 4, vs. AAMU (2/24) 4, vs. AAMU (2/24) Hits: 3, vs. AAMU (2/24) 3, vs. AAMU (2/24)

Doubles: 2, vs. AAMU (2/24) 2, vs. AAMU (2/24) RBI: 4. vs. UIC (2/16) 1. vs. AAMU (2/24)

#### 7 • COLE FOSTER

6-1 • 190 • FR • Plano, Texas • Plano Senior

**CAREER STATISTICS** 

R H 2B 3B HR RBI YEAR AVG GP-GS AB 2021 .333 11-4 21 5

#### **SEASON HIGHS**

At Bats: 4, two times Runs: 3, vs. AAMU (2/23) Hits: 2. vs. AAMU (2/24) Doubles: 1, three times **RBI:** 1. vs. AAMU (2/23)

### 2 · JOSH HALL

5-9 • 185 • R-SO • Homewood, Ala • Ole Miss

CARFER STATISTICS

R H 2B 3B HR RBI YEAR AVG GP-GS AB 2021 .326 20-10 43 10 14 2

#### **SEASON HIGHS**

At Bats: 5, at Lipscomb (3/16) Runs: 3, vs. AAMU (2/23) Hits: 3. vs. AAMU (2/23) Doubles: 1. two times RBI: 3, vs. AAMU (2/23)

### 16 • CAM HILL

6-3 • 1210 • FR • Madison, Ala • Bob Jones

- Went 4-for-10 in three games vs. I SU
- · Matched a season high with 3 hits in middle game

CAREER STATISTICS

YEAR AVG GP-GS AB R H 2B 3B HR RBI .284 28-24 88 13 25 3 1 5 22

#### **CAREER HIGHS**

At Bats: 4, 12 times Runs: 2 vs BC (3/7) Hits: 3, three times Doubles: 1, three times HR: 1. five times **RBI:** 4, vs. BC (3/7)

### **5 • KASON HOWELL**

6-0 • 185 • JR • Argyle, Texas • Liberty Christian

- Hit his sixth HR of the season at Samford (5/12)
- Didn't homer in his first 314 career at-bats and hit six HR in 97 at-bats since Mar. 16

**CAREER STATISTICS** 

YEAR	AVG	GP-GS	AB	R	Н	2B	3B	HR	RBI	SB-A
2019	.262	63-63	225	31	59	10	0	0	28	14-16
2020	.359	11-10	39	8	14	7	0	0	6	0-0
2021	.245	44-43	147	24	36	9	0	6	20	7-11
TOTAL	.265	118-116	411	63	109	26	0	6	54	21-27

**CAREER HIGHS** At Bats: 6, two times

6, at Georgia (4/30) Runs: 3. two times Hits: 3, four times 3, at Alabama (4/15) Doubles: 1, 26 times HR: 2, at Alabama (4/15) RBI: 3. three times

28 • NATE LARUE

#### 1, nine times 2, at Alabama (4/15) 3. three times

SEASON HIGHS

2. three times

С

6-3 • 210 • SO • Mobile, Ala. • McGill-Toolen

· Became the first Auburn player to start at catcher and pitch in the same season since Josh Donaldson in 2005

CAREER STATISTICS YEAR AVG GP-GS AB

AVG	GP-GS	AB	R	Н	2B	3B	HR	RBI	SB-A
.294	8-3	17	6	5	1	0	0	2	0-0
.182	12-7	22	4	4	1	0	1	3	0-0
.231	20-10	39	10	9	2	0	1	5	0-0
	.294 .182	<b>AVG GP-GS</b> .294 8-3 .182 12-7	<b>AVG GP-GS AB</b> .294 8-3 17 .182 12-7 22	.294 8-3 17 6 .182 12-7 22 4	AVG         GP-GS         AB         R         H           .294         8-3         17         6         5           .182         12-7         22         4         4	AVG         CP-GS         AB         R         H         2B           .294         8-3         17         6         5         1           .182         12-7         22         4         4         1	AVG         GP-GS         AB         R         H         2B         3B           .294         8-3         17         6         5         1         0           .182         12-7         22         4         4         1         0	AVG         GP-GS         AB         R         H         2B         3B         HR           .294         8-3         17         6         5         1         0         0           .182         12-7         22         4         4         1         0         1	AVG         GP-GS         AB         R         H         2B         3B         HR         RBI           .294         8-3         17         6         5         1         0         0         2           .182         12-7         22         4         4         1         0         1         3           .231         20-10         39         10         9         2         0         1         5

**CAREER HIGHS SEASON HIGHS** 

At Bats: 5, vs. UIC (2/15 - G1) 4, vs. PC (2/20) 2. vs. AAMU (2/23) Runs: 2. two times Hits: 2, vs. PC (2/20/21) 2, vs. PC (2/20) 1, vs. PC (2/20) Doubles: 1, two times HR: 1, vs. PC (2/20/21) 1. vs. PC (2/20) RBI: 2, vs. PC (2/20/21) 2. vs. PC (2/20)

### 10 • TYLER MILLER

6-2 • 193 • JR • Spanish Fort, Ala. • EMCC

- · Leads the league and ranks 10th in NCAA in RBI
- Tied for league lead with 15 multi-RBI games
- His 13 HR and 53 RBI are the most by an Auburn player through 44 games since 2010

CADEED STATISTICS

ΙF

YEAR	AVG	GP-GS	AB	R	Н	2B	3B	HR	RBI	SB-A
2020	.229	12-9	35	9	8	0	1	0	5	0-0
2021	.331	43-43	175	31	58	6	1	13	53	3-4
TOTAL	.314	55-52	210	40	66	6	2	13	58	3-4

#### **CAREER HIGHS**

0F

ΙF

**OF** 

At Bats: 7, at Georgia (4/30/21) Runs: 3. three times Hits: 4, vs. TAMU (2/28/21) Doubles: 1, five times HR: 2 at Linscomh (3/16/21) **RBI:** 6, vs. BC (3/6/21)

#### **SEASON HIGHS**

7, at Georgia (4/30) 3. three times 4, vs. TAMU (2/28) 1, five times 2 at Linscomh (3/16) 6, vs. BC (3/6)

### 19 • BRODY MOORE

ΙF

6-0 • 185 • JR • Oneonta, Ala. • Oneonta

- Hit a walk-off single in the 9th inning Saturday vs. LSU
- · Ranks 2nd on the team with a .296 average in SEC play

CAREER STATISTICS

YEAR	AVG	GP-GS	AB	R	Н	2B	3B	HR	RBI	SB-A
2019	.333	13-4	27	6	9	1	1	0	4	0-1
2020	.339	17-14	56	11	19	1	1	0	9	5-5
2021	.298	42-42	168	23	50	10	0	2	31	0-3
TOTAL	.311	72-60	251	40	78	12	2	2	44	5-9

**CAREER HIGHS** 

At Bats: 6. two times Runs: 3, vs. PC (2/19/21) Hits: 4, two times Doubles: 2. vs. AAMU (2/24/21) HR: 1, two times **RBI:** 7, vs. AAMU (2/24/21)

### 6 • BOBBY PEIRCE

**OF** 

**SEASON HIGHS** 

2. vs. AAMU (2/24)

7, vs. AAMU (2/24)

6. two times

4, two times

1, two times

3, vs. PC (2/19)

6-2 • 195 • R-SO • Scottsdale, Ariz. • S. Mountain

CAREER STATISTICS

R H 2B 3B HR RBI 2021 200 8-2 15 3 3 Π Π

#### SEASON HIGHS

At Bats: 4, vs. AAMU (2/24) Runs: 3. vs. AAMU (2/24) Hits: 1, three times **Doubles:** 1, vs. AAMU (2/24) RBI: 2. vs. AAMU (2/24)

### 34 • **IOHN SAMUEL SHENKER**

6-3 • 250 • R-JR • Albany, Ga. • Colquitt County

- · Also serves as the starting TE for Auburn football
- Hauled in nine catches for 97 yards in 11 games for Auburn football last fall

CAREER STATISTICS

YEAR	AVG	GP-GS	AB	R	н	2B	3B	HR	RBI	SB-A
2020	.318	11-6	22	5	7	1	0	0	6	0-0
2021	.200	11-3	20	3	4	1	0	0	2	0-0
TOTAL	.262	22-9	42	8	11	2	0	0	8	0-0

**CAREER HIGHS** 

At Bats: 5, vs. Wright State (2/29/20) Runs: 2, vs. UIC (2/16/20) Hits: 2. vs. UIC (2/16/20) Doubles: 1, two times

### **SEASON HIGHS**

4, two times 1, three times 1. four times 1, at Ole Miss (2/20) 1. two times

### 1 · JUDD WARD

0F

6-1 • 195 • SR • Russellville, Ala. • Russellville

- Has a double, triple and homer in the last five games
- Hit a game-tying HR in the 3rd inning Saturday vs. LSU, his fourth of the season and first since Apr. 3

CAREER STATISTICS

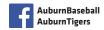
YEAR	AVG	GP-GS	AB	R	н	2B	3B	HR	RBI	SB-A
2018	.250	37-21	84	9	21	2	1	0	8	0-2
2019	.272	66-65	257	42	70	12	2	5	34	5-7
2020	.315	18-18	73	16	23	6	1	2	17	2-3
2021	.224	38-37	134	27	30	5	2	4	16	0-
TOTAL	.263	159-141	548	94	144	25	6	11	75	7-13

CAREER HIGHS

At Bats: 7, vs. Arkansas (4/5/19) Runs: 4, two times Hits: 4. three times Doubles: 2. two times HR: 1. 11 times RBI: 7, vs. Alabama A&M (2/26)

SEASON HIGHS

5, 11 times 4, vs. PC (2/19) 4, vs. PC (2/19) 1. five times 1, four times 2, six times





### 8 • BRYSON WARE

IF/OF

6-2 • 195 • SO • Madison, Miss. • Pearl River

CAREER STATISTICS

R H 2B 3B HR RBI YEAR AVG GP-GS AB 2021 .260 37-32 123 31 32 5 1 6 25

### **SEASON HIGHS**

At Bats: 5, four times Runs: 6, vs. AAMU (2/24) Hits: 3 two times Doubles: 1, five times HR: 1, six times RBI: 4, two times

#### 41 • STEVEN WILLIAMS

**OF** 

6-3 • 216 • SR • Albany, Ga. • Deerfield-Windsor

- Needs one more HR to enter AU's career top 10
- Has 16 hits with 13 R, 2 2B, 1 3B, 7 HR and 16 RBI in the last 16 games
- Ranks second among active SEC players in career hits (178), home runs (34) and RBI (132)

CAREER STATISTICS

YEAR	AVG	GP-GS	AB	R	Н	2B	3B	HR	RBI	SB-A
2018	.291	65-65	244	54	71	10	1	12	51	1-1
2019	.247	65-64	235	40	58	8	2	9	36	3-3
2020	.275	13-12	40	7	11	4	0	2	12	0-0
2021	.248	43-41	153	33	38	8	1	11	33	2-3
TOTAL	.265	186-182	672	134	178	30	4	34	132	6-7

#### **CAREER HIGHS**

**SEASON HIGHS** At Bats: 6, three times 6, at Georgia (4/30) Runs: 4, three times 3, vs. BC (3/6) Hits: 4 four times 2 eight times 2, vs. AAMU (2/24) Doubles: 2, two times 1, 11 times **RBI:** 7, vs. Longwood (2/17/18) 4, two times

### 4 • RANKIN WOLEY

6-0 • 210 • GR • Atlanta, Ga. • Chattahoochee Valley

- · Ranks 3rd on the team with a .287 average in SEC play
- Named one of 10 finalists for the Senior CLASS Award earlier this week

#### **CAREER STATISTICS**

YEAR	AVG	GP-GS	AB	R	Н	2B	3B	HR	RBI	SB-A
2019	.277	64-64	256	36	71	17	1	3	45	2-2
2020	.412	18-18	68	13	28	8	0	2	22	0-0
2021	.291	42-42	165	27	48	10	0	6	19	1-1
TOTAL	.301	124-124	489	76	147	35	1	11	86	3-3

#### **CAREER HIGHS**

At Bats: 7, vs. Arkansas (4/5/19) Runs: 5. vs. BC (3/6/21) Hits: 4, vs. UIC (2/15/20 - G1) Doubles: 2, four times HR: 1, 10 times RBI: 4, three times

### **SEASON HIGHS**

IF

5, 10 times 5. vs. BC (3/6) 3, two times 1, 10 times 1, six times 4, vs. PC (2/19)

# PITCHER PROFILES

#### 18 • MASON BARNETT

6-1 • 205 • SO • Cartersville, Ga. • Cartersville

• Has posted a 2.51 ERA with 32 K and 5 BB in eight appearances at home this season

#### **CAREER STATISTICS**

١	/EAR	ERA	W-L	G/S	ΙP	Н	R	ER	BB	K	BAA
2	2020	3.52	0-0	6/0	7.2	5	4	3	3	16	.192
2	2021	4.26	2-3	14/6	38.0	36	22	18	19	40	.259
1	TOTAL	4.14	2-3	20/6	45.2	41	26	21	22	56	.248

#### **CAREER HIGHS**

Innings: 7.0, vs. Little Rock (3/13/21) Hits: 6, vs. Kentucky (3/27/21) Runs: 6, at Ole Miss (3/20/21) Earned Runs: 5, vs. Kentucky (3/27/21) Strikeouts: 9, vs. Little Rock (3/13/21) Walks: 5, at Arkansas (4/3/21) Pitches: 91. vs. Little Rock (3/13/21)

#### **SEASON HIGHS**

7.0. vs. Little Rock (3/13) 6, vs. Kentucky (3/27) 6, at Ole Miss (3/20) 5 vs Kentucky (3/27) 9, vs. Little Rock (3/13) 5, at Arkansas (4/3) 91, vs. Little Rock (3/13)

**SEASON HIGHS** 

**SEASON HIGHS** 

#### 21 • TRACE BRIGHT RHP

6-4 • 185 • SO • Montgomery, Ala. • Trinity

- · Leads the team with four wins this season
- Named the SEC Pitcher of the Week on Mar. 1 after throwing 6.0 scoreless innings vs. Texas A&M (2/28)

#### CAREER STATISTICS

YEAR	ERA	W-L	G/S	ΙP	Н	R	ER	BB	К	BAA
2020	8.38	1-1	3/3	9.2	10	9	9	7	12	.278
2021	7.99	4-4	17/9	41.2	42	39	37	18	38	.263
TOTAL	8.06	5-5	20/12	51.1	52	48	46	25	50	.265

#### **CAREER HIGHS**

Innings: 6.0, vs. TAMU (2/28/21) 6.0, vs. TAMU (2/28) Hits: 5, three times 5, two times Runs: 7, at Ole Miss (3/21/21) 7, at Ole Miss (3/20) Earned Runs: 7. at Ole Miss (3/21/21) 7. at Ole Miss (3/20) Strikeouts: 7, vs. AAMU (2/23/21) 7, vs. AAMU (2/23) 3, at Ole Miss (3/20) Walks: 3, three times Pitches: 85, vs. TAMU (2/28/21) 85, vs. TAMU (2/28)

#### 40 • B. BURKHALTER RHP

6-0 • 185 • SO • Dothan, Ala. • Northview

#### CAREER STATISTICS

YEAR	ERA	W-L	G/S	ΙP	н	R	ER	BB	K	BAA
2020	2.08	0-0	4/0	4.1	6	1	1	3	3	.462
2021	2.20	0-0	14/0	16.1	10	5	4	15	21	.169
TOTAL	2.18	0-0	18/0	20.2	16	6	5	18	24	.222

### **CAREER HIGHS**

Innings: 2.1, vs. BC (3/7/21) Hits: 3, vs. UCF (2/23) 2.1, vs. BC (3/7) 2. three times Runs: 2, at Lipscomb (3/16/21) 2, at Lipscomb (3/16) Earned Runs: 1. four times 1, three times Strikeouts: 4. vs. Little Rock (3/13/21) 4. vs. Little Rock (3/13) Walks: 2, three times 2, three times 35, vs. BC (3/7) Pitches: 35. vs. BC (3/7/21)

#### 43 • RICHARD FITTS RHP

6-3 • 215 • IR • Helena, Ala. • Helena

- Pitched a season-high 6.0 innings Saturday vs. LSU Allowed a leadoff HR before retiring 13 straight and 18
- of the last 20 batters he faced
- Matched a season-high with seven strikeouts

### CAREER STATISTICS

VE	۱D	EDA	1A/ I	C /C	IP	- 11	_	ED	DD	1/	DAA	
1 5	4K	EKA	AA-F	u/3	IP	п	ĸ	EK	DD	K	DAA	
201	9	5.31	5-3	21/5	62.2	78	37	37	17	47	.305	
202	0.9	2.77	1-0	6/1	13.0	9	4	4	5	16	.200	
202	21	6.96	0-3	11/6	32.1	33	27	25	12	33	.264	
TO	ΓAL	5.50	6-6	38/12	108.0	120	68	66	34	96	.282	

#### **CAREER HIGHS**

Innings: 6.1, vs. UNA (5/14/19) Hits: 9, vs. Baylor (2/27/21) Runs: 7, vs. Baylor (2/27/21) Earned Runs: 6, two times Strikeouts: 8, vs. UNA (5/14/19) Walks: 3, four times Pitches: 93. at North Carolina (6/10/19)

#### **SEASON HIGHS**

6.0, vs. LSU (5/8) 9, vs. Baylor (2/27) 7, vs. Baylor (2/27) 6, vs. Baylor (2/27) 7, two times 3, vs. Florida (4/25) 90. vs. BC (3/5)

### 18 • BROOKS FULLER

6-2 • 215 • JR • Auburn, Ala. • Auburn

· Pitched a scoreless inning with 2 K at Samford (5/12)

#### CARFER STATISTICS

YEAR	ERA	W-L	G/S	ΙP	Н	R	ER	BB	K	BAA
2019	4.50	2-2	20/8	44.0	39	30	22	35	36	.239
2020	2.25	1-1	3/2	8.0	11	3	2	1	7	.333
2021	8.80	0-0	13/0	15.1	21	16	15	13	18	.323
TOTAL	5.21	3-3	36/10	67.1	71	49	39	49	61	.272

# **CAREER HIGHS**

Innings: 6.0, at Texas A&M (4/13/19) Hits: 5, three times Runs: 5, vs. Baylor (2/27/21) Earned Runs: 5, vs. Baylor (2/27/21) Strikeouts: 6. vs. Ole Miss (4/20/19) Walks: 4, at South Carolina (3/30/19) Pitches: 93, at Texas A&M (4/13/19)

**SEASON HIGHS** 2.1, three times 5, vs. Baylor (2/27) 5, vs. Baylor (2/27) 5, vs. Baylor (2/27) 3. three times 3, two times 58, vs. Baylor (2/27)

LHP

### 23 • PEYTON GLAVINE

5-11 • 180 • R-JR • Alpharetta, Ga. • Blessed Trinity

- Has allowed just one earned run in his last seven relief appearances and 12.1 IP
- Ranks 3rd on the team with a 2.28 relief ERA

#### **CAREER STATISTICS**

YEAR	ERA	W-L	G/S	ΙP	Н	R	ER	BB	К	BAA
2018	27.00	0-0	5/0	3.0	10	9	9	2	5	.526
2019	5.62	1-0	9/0	8.0	10	5	5	8	12	.294
2021	4.18	1-2	14/2	28.0	21	14	13	8	27	.208
TOTAL	6.23	2-2	28/2	39.0	41	28	27	18	44	.266

#### CAREER HIGHS

Innings: 3.0, five times Hits: 5. vs. Northeastern (3/10/18) Runs: 6, vs. Northeastern (3/10/18) Earned Runs: 6, vs. Northeastern (3/10/18) Strikeouts: 5. two times Walks: 2, four times Pitches: 47. vs. Florida (4/25/21)

#### SEASON HIGHS

3.0, five times 4. two times 4, at Lipscomb (3/16) 4, at Lipscomb (3/16) 5. two times 2, two times 47, vs. Florida (4/25)

#### 45 • **IOSEPH GONZALEZ** RHP

6-4 • 215 • FR • Humacao, PR • Leadership CA

- Is 1-0 with a 3.21 ERA in his last six appearances and 14.0 innnings pitched
- Has turned in a 3.72 ERA in 11 relief appearances

#### **CAREER STATISTICS**

YEAR	ERA	W-L	G/S	IP	Н	R	ER	BB	K	BAA
2021	6.94	1-3	17/5	36.1	46	28	28	10	27	.305

### **SEASON HIGHS**

Innings: 5.0, two times Hits: 8. vs. Kentucky (3/27) Runs: 9, vs. MSU (4/11) Earned Runs: 9, vs. MSU (4/11) Strikeouts: 7, at UAB (3/9) Walks: 5, at Arkansas (4/2) Pitches: 86, at Arkansas (4/2)

#### 20 • CODY GREENHILL RHP

6-4 • 216 • SR • Russellville, Ala. • Russellville

- Made his first relief appearance of the season and earned the save vs. Samford (4/20)
- Ranks T-4th in program history with 20 career saves
- Was one of three SEC pitchers entering 2021 with a sub-3.00 career ERA and 100+ IP

### CAPEED STATISTICS

YEAR	ERA	W-L	G/S	ΙP	Н	R	ER	BB	K	BAA
2018	2.30	6-3	21/0	58.2	53	17	15	19	55	.242
2019	3.45	2-3	28/0	57.1	53	27	22	18	44	.243
2020	0.00	0-0	4/0	12.2	5	0	0	1	17	.122
2021	3.35	3-0	12/8	48.1	39	22	18	14	42	.220
TOTAL	2.80	11-6	65/8	177.0	150	66	55	52	158	.229

#### **CAREER HIGHS** Innings: 7.0, two times

Hits: 7, two times Runs: 5. two times Earned Runs: 5, at MSU (3/24/19) Strikeouts: 6, two times Walks: 3. four times Pitches: 94. at Ole Miss (3/19/21)

#### **SEASON HIGHS** 7.0, two times

7, vs. MSU (4/9) 5. at Alabama (4/15) 4, at Alabama (4/15) 6, vs. PC (2/19) 3. vs. OU (2/26) 94, at Ole Miss (3/19)







#### 16 • **CAM HILL**

### LHP

6-3 • 210 • FR • Madison, Ala. • Bob Jones

- Saw his first action on the mound since 4/21 at Sam
- Pitched a 1-2-3 9th inning vs. Kentucky (3/27) and earned his second win in a scoreless 10th vs. JSU (4/21)

#### **CAREER STATISTICS**

YEAR	ERA	W-L	G/S	IP	Н	R	ER	BB	K	BAA
2021	19.89	2-0	9/0	6.1	13	15	14	8	7	.448

#### **SEASON HIGHS**

Innings: 1.0. four times Hits: 4, vs. BC (3/7) Runs: 5, vs. BC (3/7) Earned Runs: 5. vs. BC (3/7) Strikeouts: 2, two times Walks: 3, at Ole Miss (3/21) Pitches: 30, vs. BC (3/7)

### 33 • WILL MORRISON

### **RHP**

6-2 • 190 • R-SO • Cullman, Ala. • Cullman

- Has allowed a run in just three of 13 appearances
- Earned his first career save by striking out the last batter of the game vs. Florida (4/25)
- · Earned his first career win in the 14-inning win at UGA

#### CAREER STATISTICS

YEAR	ERA	W-L	G/S	IP	Н	R	ER	BB	K	BAA	
2019	4.56	0-0	24/0	25.2	24	13	13	11	15	.264	
2021	2.40	1-0	13/0	15.0	13	5	4	6	10	.245	
TOTAL	3.76	1-0	37/0	40.2	37	18	17	17	25	.257	

#### **CAREER HIGHS**

CAREER HIGHS	SEASON HIGHS
Innings: 3.0, two times	2.2, at Georgia (4/30)
Hits: 4, two times	4, vs. Samford (4/20)
Runs: 3, at GT (4/16/19)	3, vs. LSU (5/7)
Earned Runs: 3, at GT (4/16/19)	3, vs. LSU (5/7)
Strikeouts: 5, vs. AAMU (2/19/19)	2, at Georgia (4/30)
Walks: 2, two times	2, vs. MSU (4/11)
Pitches: 50, vs. Arkansas (4/6/19)	43, at Georgia (4/30)

### **26 • HAYDEN MULLINS**

LHP

6-0 • 185 • SO • Gallatin, Tenn. • Hendersonville · Has been shut down for the remainder of the season

#### CAREER STATISTICS

YEAR	ERA	W-L	G/S	IP	Н	R	ER	BB	K	BAA	
2020	3.68	1-0	5/0	7.1	4	3	3	6	10	.174	
2021	2.38	2-0	7/0	11.1	10	4	3	4	19	.222	
TOTAL	2.89	3-0	12/0	18.2	14	7	6	10	29	.206	

CAREER HIGHS	SEASON HIGHS
Innings: 4.0, at UAB (3/9/21)	4.0, at UAB (3/9)
Hits: 3, vs. Little Rock (3/14/21)	3, vs. Little Rock (3/14)
Runs: 3, vs. UCF (2/23)	2, vs. MSU (4/11)
Earned Runs: 3, vs. UCF (2/23)	2, vs. MSU (4/11)
Strikeouts: 8, at UAB (3/9/21)	8, at UAB (3/9)
<b>Walks:</b> 3, vs. Wofford (3/11)	1, four times
Pitches: 56, at UAB (3/9/21)	56, at UAB (3/9)

### 44 • JACK OWEN

### LHP

6-2 • 204 • SR • Aliso Viejo, Calif. • JSerra Catholic

- Has posted a 3.91 ERA in his last four starts
- Struck out 24 and issued four walks in last 25.1 IP
- Was one of eight SEC pitchers entering 2021 with a sub-4.00 career ERA and 100+ IP

### CAREER STATISTICS

YEAR	ERA	W-L	G/S	IP	Н	R	ER	BB	K	BAA
2018	5.97	2-2	14/7	34.2	43	24	23	16	35	.312
2019	2.75	4-2	14/10	68.2	64	22	21	14	59	.247
2020	3.43	3-1	4/4	21.0	17	10	8	5	25	.215
2021	5.65	1-4	8/6	36.2	44	23	23	8	32	.297
TOTAL	4.19	10-9	40/27	161.0	168	79	75	43	151	.269

### CAREER HIGHS

CAREER HIGHS	SEASON HIGHS
Innings: 9.0, vs. UTSA (3/9/19)	7.0, two times
Hits: 9, three times	9, vs. MSU (4/10)
Runs: 6, three times	6, vs. MSU (4/10)
Earned Runs: 6, three times	6, vs. MSU (4/10)
Strikeouts: 10, vs. Cincinnati (3/2/19)	8, at Alabama (4/16)
Walks: 3, four times	2, two times
Pitches: 110, vs. Florida (4/25/21)	110, vs. Florida (4/25)

### 29 • CARSON SKIPPER

6-3 • 210 • JR • Trussville, Ala. • Hewitt-Trussville

 Pitched 2.1 scoreless and struck out a season-high four batters to earn the win in the finale vs. LSU (5/8)

#### CAREER STATISTICS

YEAR	ERA	W-L	G/S	ΙP	Н	R	ER	BB	K	BAA
2019	7.46	3-3	17/8	35.0	45	33	29	23	38	.306
2020	1.00	0-0	7/0	9.0	5	1	1	3	12	.167
2021	4.79	1-2	15/0	20.2	21	13	11	7	23	.253
TOTAL	5.71	4-5	39/8	64.2	71	47	41	33	73	.273

#### CAREER MICHE CEACON UICUC

CAREER HIUHS	SEASON HIGHS
Innings: 4.2, vs. UTSA (3/9/19)	3.0, at Georgia (4/30)
Hits: 5, four times	4, two times
Runs: 5, two times	3, two times
Earned Runs: 5, vs. Arkansas (4/5/19)	3, two times
Strikeouts: 8, vs. Alabama A&M (2/19/19)	4, vs. LSU (5/8)
Walks: 4, at Georgia Tech (4/16/19)	3, vs. LSU (5/6)
Pitches: 78, vs. Arkansas (4/5/19)	43, at Arkansas (4/2)

### 36 • JACK SOKOL

### RHP

6-4 • 192 • FR • New Albany, Ohio • New Albany

- · Earned the win in his Auburn debut and first career start vs. Alabama A&M (2/24)
- Pitched 4.0 scoreless and struck out six in the game
- Made his second start and third appearance at Sam

#### CAREER STATISTICS

YEAR	ERA	W-L	G/S	IP	н	R	ER	BB	K	BAA
2021	2.57	1-1	3/2	7.0	2	2	2	7	8	.100

#### **CAREER HIGHS**

Innings: 4.0, vs. AAMU (2/24) Hits: 1, vs. AAMU (2/24) Runs: 0, two times Earned Runs: 0, two times Strikeouts: 6, vs. AAMU (2/24) Walks: 3, vs. AAMU (2/24) Pitches: 52, vs. AAMU (2/24)

### 32 • CARSON SWILLING

6-1 • 185 • FR • Smiths Station, Ala. • Smiths

- Earned his first career save in 2.0 IP at Alabama (4/16)
- Recorded the final 10 outs in the clinching win at UGA
- Leads the team with two saves in SEC play
- Posted a 2.25 ERA with 16 K and 3 BB in 12.0 IP and nine appearances since Apr. 13

#### CAREER STATISTICS

YEAR	ERA	W-L	G/S	IP	Н	R	ER	ВВ	К	BAA
2021	3.16	1-1	18/0	25.2	21	10	9	11	27	.223

#### **CAREER HIGHS**

Innings: 3.2. at Lipscomb (3/16) Hits: 5, at Georgia (5/1) Runs: 3, two times Earned Runs: 3, two times Strikeouts: 5, at Georgia (5/1) Walks: 3, vs. MSU (4/11) Pitches: 67, at Georgia (5/1)

### **AUBURN IN THE NATIONAL** AND SEC RANKINGS

(as of May 13)

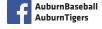
Home runs

ILAM	TOTAL	NCAA	SEC
Double plays	49	1	1
Home runs	70	6	2
Slugging percentage	.479	22	3
10 TYLER MILLER	TOTAL	NCAA	SEC
RBI	53	10	1

13

77

5





١U١	BUF	RNE	BAS	EB/	ALL	A
1	1	0	1	0	5.40	9
0	0	0	0	0	5.14	7
0	0	2	2	0	4.32	31
3	3	0	1	1	6.75	22
0	0	1	1	0	4.85	65
0	0	2	2	0	3.50	64

# **PITCHING CAREERS**

MASON BARNETT'S CAREER APPEARANCES												
2020 -	FRESHMAN YEAR											
Date	Opp (Res.)	DEC	QS	ΙP	Н	R	ER	BB	SO	HR	ERA	NP
2/15	ILLINOIS-CHICAGO (W, 7-3)	-	-	1.0	4	3	3	1	2	0	27.00	32
2/19	OAKLAND (W, 17-1)	-	-	1.0	0	0	0	0	2	0	13.50	10
2/25	ALABAMA A&M (W, 10-0)	-	-	1.0	0	0	0	1	2	0	9.00	17
3/1	WRIGHT STATE (W, 6-0)	-	-	1.0	0	0	0	1	2	0	6.75	21
3/8	CHICAGO STATE (W, 9-0)	-	-	1.0	1	0	0	0	3	0	5.40	19
3/10	GEORGIA TECH (L, 2-6)	-	-	2.2	0	1	0	0	5	0	3.52	35
2021 -	SOPHOMORE YEAR											
Date	Opp (Res.)	DEC	QS	ΙP	Н	R	ER	BB	50	HR	ERA	NP
2/21	*PRESBYTERIAN (W, 2-1 [10])	-	-	4.0	3	0	0	2	4	0	0.00	65
2/26	vs. #25 Oklahoma (L, 3-4 [10])	-	-	1.1	2	1	1	3	1	0	1.69	42
3/6	*#18 BOSTON COLLEGE (W, 16-1	) W	-	5.1	2	1	0	2	3	0	0.84	75
3/13	*LITTLE ROCK (W, 6-0)	W	Χ	7.0	2	0	0	1	9	0	0.51	91
3/20	*at #4 Ole Miss (L, 5-6)	L	-	3.0	5	6	4	2	4	0	2.18	72
3/27	*KENTUCKY (L, 6-7)	-	-	5.1	6	5	5	0	8	2	3.46	84
4/1	at #1 Arkansas (W, 2-1)	S	-	1.0	0	0	0	1	0	0	3.33	15
4/3	at #1 Arkanass (L, 5-6 [10])	-	-	1.2	2	1	1	5	0	0	3.45	45
4/11	#4 MISSISSIPPI STATE (L, 10-19)	-	-	2.0	4	2	2	0	1	0	3.82	33
4/17	at Alabama (L, 9-10)	L	-	1.1	4	2	2	2	1	0	4.22	34
4/21	*JAX STATE (W, 8-7 [10])	-	-	1.0	0	0	0	0	1	0	4.09	14
4/25	#10 FLORIDA (L, 4-6)	L	-	3.0	2	1	0	0	4	0	3.75	42
4/29	at #20 Georgia (L, 0-4)	-	-	1.0	2	2	2	1	2	1	4.14	24
5/6	LSU (L, 3-8)	-	-	1.0	2	1	1	0	2	0	4.26	18

#### TRACE BRIGHT'S CAREER APPEARANCES

IRACE DRIUM! 3 CAREER APPEARANCES												
*-Star	ter											
2020 -	FRESHMAN YEAR											
Date	Opp (Res.)	DEC	QS	ΙP	Н	R	ER	BB	50	HR	ERA	NP
2/19	*OAKLAND (W, 17-1)	W	-	3.0	2	1	1	1	6	1	3.00	59
2/26	*ALABAMA A&M (W, 12-6)	-	-	4.2	3	4	4	3	6	0	5.87	80
3/11	*WOFFORD (L, 3-4)	L	-	2.0	5	4	4	3	0	0	8.38	50
2021 -	SOPHOMORE YEAR											
Date	Opp (Res.)	DEC	QS	ΙP	Н	R	ER	BB	50	HR	ERA	NP
2/19	PRESBYTERIAN (W, 14-3)	-	-	1.0	2	0	0	0	2	0	0.00	28
2/23	*ALABAMA A&M (W, 18-2 [7])	W	-	4.0	2	2	1	0	7	0	1.80	55
2/28	*vs. Texas A&M (W, 6-1)	W	Χ	6.0	3	0	0	2	1	0	0.82	86
3/7	*#18 BOSTON COLLEGE (L, 9-11 [10	0]) -	-	5.0	3	1	1	1	3	0	1.12	69
3/14	*LITTLE ROCK (L, 6-12)	L	-	4.1	5	6	6	0	5	2	3.54	74
3/21	*at #4 Ole Miss (L, 11-19)	L	-	1.1	4	7	7	3	2	0	6.23	53
3/26	KENTUCKY (L, 6-8 [10])	-	-	3.0	5	4	4	2	2	2	6.93	58
4/2	at #1 Arkansas (L, 5-6)	-	-	1.0	3	3	3	0	2	0	7.71	24
4/3	at #1 Arkansas (L, 5-6 [10])	L	-	0.2	2	1	1	1	0	0	7.86	11
4/10	#4 MISSISSIPPI STATE (L, 2-7)	-	-	3.1	1	1	1	1	3	1	7.28	38
4/13	*at #20 Georgia Tech (W, 7-3)	W	-	4.0	3	2	2	1	1	1	6.95	39
4/17	at Alabama (L, 9-10)	-	-	1.2	2	2	2	1	3	1	7.13	38
4/20	*SAMFORD (W, 6-4)	-	-	1.0	1	2	2	1	2	1	7.43	19
4/23	#10 FLORIDA (L, 2-4)	L	-	1.1	1	2	2	2	2	0	7.65	32
5/1	*at #20 Georgia (W, 9-7)	W	-	2.0	2	2	2	2	2	0	7.71	42
5/7	*LSU (L, 6-9)	-	-	1.1	2	2	1	0	0	0	7.68	20
5/12	at Samford (L, 1-6)	-	-	0.2	1	2	2	1	1	1	7.99	22

5/7	*LSU (L, 6-9)	-	-	1.1	2	2	1	0	0	0	7.68	20
5/12	at Samford (L, 1-6)	-	-	0.2	1	2	2	1	1	1	7.99	22
	BLAKE BURKHALT	ER'S	CAI	REER	AF	PE	AR/	ANCI	ES			
2020 -	FRESHMAN YEAR											
Date	Opp (Res.)	DEC	QS	ΙP	Н	R	ER	BB	50	HR	ERA	NP
2/15	ILLINOIS-CHICAGO (W, 7-3)	-	-	1.0	1	0	0	1	1	0	0.00	14
2/23	UCF (L, 2-12)	-	-	1.0	3	1	1	1	0	0	4.50	20
2/26	ALABAMA A&M (W, 12-6)	-	-	1.1	1	0	0	1	2	0	2.70	23
3/8	CHICAGO STATE (W, 9-0)	-	-	1.0	1	0	0	0	0	0	2.08	8
	SOPHOMORE YEAR											
Date	Opp (Res.)	DEC	QS	ΙP	Н		ER		50		ERA	NP
2/20	PRESBYTERIAN (W, 6-1)	-	-	1.0	2	0	0	1	1	0	0.00	25
2/24	ALABAMA A&M (W, 33-0)	-	-	1.0	0	0	0	0	2	0	0.00	19
2/28	vs. Texas A&M (W, 6-1)	-	-	1.0	0	0	0	1	0	0	0.00	11
3/7	#18 BOSTON COLLEGE (L,9-11 [10])	) -	-	2.1	0	0	0	1	3	0	0.00	35
3/13	LITTLE ROCK (W, 6-0)	-	-	2.0	2	0	0	1	4	0	0.00	34
3/16	at Lipscomb (W, 9-7)	-	-	0.2	2	2	1	2	2	1	1.12	25
3/20	at #4 Ole Miss (L, 5-6)	-	-	1.0	0	0	0	2	0	0	1.00	18
3/27	KENTUCKY (L, 6-7)	-	-	1.2	1	1	1	1	3	1	1.69	22
4/2	at #1 Arkansas (L, 5-6)	-	-	0.2	0	0	0	1	0	0	1.59	19
4/11	#4 MISSISSIPPI STATE (L, 10-19)	-	-	0.1	0	0	0	2	1	0	1.54	14
4/21	JAX STATE (W, 8-7 [10])	-	-	2.0	1	1	1	0	2	1	1.98	31
5/1	at #20 Georgia (W, 9-7)	-	-	1.0	1	0	0	1	1	0	1.84	21
5/7	LSU (L, 6-9)	-	-	0.2	0	0	0	0	1	0	1.76	8
5/12	at Samford ()	-	-	1.0	1	1	1	2	1	0	2.20	27

### RICHARD FITTS' CAREER APPEARANCES

*-Star	rter											
2019 -	FRESHMAN YEAR											
Date	Opp (Res.)	DEC	QS	ΙP	Н	R	ER	BB	50	HR	ERA	NP
2/17	GEORGIA SOUTHERN (W, 4-3)	-	-	2.1	2	1	1	1	0	0	3.86	47
2/24	at UCF (W, 13-9)	-	-	2.0	2	1	1	0	2	1	4.15	27
3/5	UT MARTIN (W, 15-9)	W	-	2.0	2	1	1	0	1	0	4.26	26

													_
						@/	ΑU	BU	RN	BA	SEB	ALL	
١	3/9	UTSA (W, 8-3)	_	-	0.1	2	1	1	0	1	0	5.40	9
	3/17	#21 TENNESSEE (W, 5-3)	-	-	0.1	1	0	0	0	0	0	5.14	7
	3/19	at UAB (W, 13-5)	-	-	1.1	2	0	0	2	2	0	4.32	31
	3/23	at #4 Mississippi State (L, 2-15)	-	-	1.0	4	3	3	0	1	1	6.75	22
	3/26	vs. Alabama (L, 3-6)	-	-	3.2	3	0	0	1		0	4.85	65
	3/31	at South Carolina (W, 7-5)	W	-	5.0	3	0	0	2	_	0	3.50	64
	4/6	*#9 ARKANSAS (L, 0-8)	L	-	4.1	5	5	5	3		1	4.84	74
	4/14	*at #12 Texas A&M (L, 1-4)	L	-	3.0	5	3	3	0		0	5.33	56
	4/18	#17 OLE MISS (W, 7-4)	W	-	4.1	-	0	0	0	4	0	4.55	57
	4/26	*at #4 Vanderbilt (L, 2-5)	L	-	2.1		4	4	1		1	5.34	77
	5/5	*ALABAMA (W, 17-7)	-	-	3.2	7	3	3	0	3	1	5.55	64
	5/11	*#7 GEORGIA (L, 8-10)	-	-	0.0	3	3	3	0	0	1	6.31	13
	5/14	NORTH ALABAMA (W, 8-7)	-	-	6.1	4	1	1	2	8	0	5.57	82
	5/22	vs. #2 Vanderbilt (L, 1-11)	-	-	4.0	7	3	3	1		1	5.67	75
	6/1	at #3 Georgia Tech (W, 6-5)	W	-		4	0	0	0	4	0	5.02	84
	6/10	at #14 North Carolina (W, 14-7)	W	-	5.1 2.0	7 1	6 1	6 1	3	4	2	5.49	93 20
	6/16 6/19	vs. #6 Mississippi State (L, 4-5) vs. #7 Louisville (L, 3-5)	-	-	3.1	4	1	1	1	2	0	5.46 5.31	48
	פו /ס	VS. #7 LOUISVIIIe (L, 3-5)	-	-	5.1	4	- 1		'		U	5.51	40
	2020 -	SOPHOMORE YEAR											
	Date		DEC (	าร	ΙP	Н	R	FR	BBS	ın ı	4R	ERA	NP
	2/15	*ILLINOIS-CHICAGO (W, 7-3)	W	•	5.0	2	0	0	3	7	0	0.00	85
	2/22	UCF (L, 3-7)	-	_	1.0	4	3	3	1	1	0	4.50	24
	2/25	ALABAMA A&M (W, 10-0)	-	_	1.0	1	0	0	0	0	0	3.86	13
	3/1	WRIGHT STATE (W, 6-0)	-	-	2.1	0	0	0	0	3	0	2.89	32
	3/7	CHICAGO STATE (W, 16-2)	-	-	1.0	0	0	0	0	1	0	2.61	6
	3/10	GEORGIA TECH (L, 2-6)	-	-	2.2	2	1	1	1	4	1	2.77	51
		JUNIOR YEAR											
	Date				IP.							ERA	<u>NP</u>
	2/20	*PRESBYTERIAN (W, 6-1)	-	-		1	1	1	2	_	1	1.80	66
	2/27	*vs. Baylor (L, 6-12)	L	-		9 7	7 5	6 5	0 1	2	2	6.75	67
	3/5	*#18 BOSTON COLLEGE (L, 2-8) at Lipscomb (W, 9-7)	S	_	5.0	-	0	0	2		0	7.53 6.61	90 33
	3/16 3/26	KENTUCKY (L, 6-8 [10])	L	-	1.0		2	1	0		0	6.75	31
	4/2	at #1 Arkansas (L, 5-6)	_	-	0.2	2	2	2	1		0	7.64	15
	4/9	#4 MISSISSIPPI STATE (L, 5-6)		-	1.0	2	1	1	0	1	0	7.71	21
	4/15	at Alabama (L, 7-8 [10])	_	_	4.1	_	2	2	1	-	2	7.04	64
	4/25	*#10 FLORIDA (W, 10-8 [7])	_	_	2.1		4	4	3		1	7.82	57
	4/30	* at #20 Georgia (W, 10-6 [14])	_	_	1.0	3	2	2	0	0	Ö	8.20	27
	5/8	*LSU (W, 2-1)	_	Х	6.0	1	1	1	2	7	1	6.96	84
	-, -						·	-	_				
	v =:	BROOKS FULLE	R'S C	ARE	ER /	<b>\PP</b>	EA	RAN	ICES				
	*-Star												
		FRESHMAN YEAR	DEC	00			_		-			ED.4	NIC
		Opp (Res.)	DEC	ŲS	1P	<u>H</u>	K 1	EK.	RR	50	HK	ERA	NP 21

	DKUUK3 FULLE	K J L	HKE	EK P	NPP	EA	KAN	LES				
*-Starter												
<u> 2019 -</u>	FRESHMAN YEAR											
Date	Opp (Res.)	DEC	QS	ΙP	Н	R	ER	BB	50	HR	ERA	NP
2/16	GEORGIA SOUTHERN (L, 5-7)	-	-	1.0	1	1	1	1	0	1	9.00	21
2/20	*ALABAMA A&M (W, 10-2)	-	-	3.0	2	2	0	2	3	0	2.25	46
3/2	CINCINNATI (W, 9-5)	-	-	1.2	0	0	0	0	1	0	1.59	14
3/5	UT MARTIN (W, 15-9)	-	-	2.2	2	3	0	3	0	0	1.08	42
3/9	UTSA (W, 8-3)	-	-	1.0	0	0	0	1	0	0	0.96	17
3/16	#21 TENNESSEE (W, 5-2)	W	-	3.2	2	1	1	2	3	0	1.38	63
3/23	at #4 Mississippi State (L, 2-15)	-	-	3.2	4	1	1	3	3	0	1.62	67
3/30	*at South Carolina (L, 0-4)	L	-	5.0	3	2	2	4	4	1	2.08	88
4/5	*#9 ARKANSAS (L, 6-9)	-	-	3.1	3	3	2	4	4	0	2.52	76
4/9	JACKSONVILLE STATE (L, 6-11)	-	-	0.0	0	1	1	2	0	0	2.88	15
4/13	*at #12 Texas A&M (W, 7-0)	W	Χ	6.0	4	0	0	3	4	0	2.32	93
4/20	*#17 OLE MISS (W, 6-5)	-	-	4.2	5	3	3	2	6	2	2.78	79
4/26	*at #4 Vanderbilt (L, 5-9)	L	-	1.2	4	4	2	2	1	1	3.13	37
5/4	*ALABAMA (L, 6-7)	-	-	3.0	3	2	2	2	3	0	3.35	61
5/11	#7 GEORGIA (L, 8-10)	-	-	0.2	0	0	0	0	1	0	3.29	4
5/14	*NORTH ALABAMA (W, 8-7)	-	-	1.1	3	4	4	3	1	0	4.04	36
5/17	at #20 LSU (L, 1-5)	-	-	1.0	1	1	1	1	1	0	4.15	16
5/18	at #20 LSU (W, 5-4)	-	-	0.1	0	0	0	0	0	0	4.12	3
5/22	vs. #2 Vanderbilt (L, 1-11)	-	-	0.1	2	2	2	0	1	0	4.50	17
5/23	vs. #17 LSU (L, 3-4)	-	-	0.0	0	0	0	0	0	0	4.50	2
2020 -	SOPHOMORE YEAR											
Date		DEC (	•		H			BB S		łR	ERA	NP
2/16	ILLINOIS-CHICAGO (W, 14-0)	-		2.0	2	0	0	0	3	0	0.00	34
2/25	*ALABAMA A&M (W, 10-0)	W	- 4	4.0	5	0	0	0	3	0	0.00	60

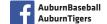
2/23	ALADAMA AUM (VV, 10-0)	vv		4.0	J	U	U	U	J	U	0.00	00
3/10	*GEORGIA TECH (L, 2-6)	L	-	2.0	4	3	2	1	1	0	2.25	42
2021 -	JUNIOR YEAR											
Date	Opp (Res.)	DEC	QS	ΙP	Н	R	ER	BB	50	HR	ERA	NP
2/19	PRESBYTERIAN (W, 14-3)	-	-	1.0	2	0	0	0	1	0	0.00	15
2/21	PRESBYTERIAN (W, 2-1 [10])	-	-	2.1	2	1	1	1	3	0	2.70	38
2/27	vs. Baylor (L, 6-12)	-	-	1.2	5	5	5	3	2	0	10.80	58
3/5	#18 BOSTON COLLEGE (L, 2-8)	-	-	1.2	1	3	2	1	3	1	10.80	34
3/9	at UAB (W, 6-5)	-	-	0.0	1	3	3	2	0	0	14.85	17
3/14	LITTLE ROCK (L, 6-12)	-	-	0.2	2	0	0	0	0	0	13.50	9
3/20	at #4 Ole Miss (L, 5-6)	-	-	2.1	3	0	0	3	3	0	10.24	47
3/27	KENTUCKY (L, 4-6)	-	-	2.1	1	0	0	1	2	0	8.25	36
4/2	at #1 Arkansas (L, 5-6)	-	-	0.0	0	0	0	1	0	0	8.25	5
4/11	#4 MISSISSIPPI STATE (L, 10-19)	) -	-	1.0	2	3	3	0	1	1	9.69	18
4/21	JAX STATE (W, 8-7 [10])	-	-	1.0	1	1	1	1	1	0	9.64	22
5/7	LSU (L, 6-9)	-	-	0.1	0	0	0	0	0	0	9.42	4
5/12	at Samford (L, 1-6)	-	-	1.0	1	0	0	0	2	0	8.80	16





#### 2021 AUBURN BASEBALL GAME NOTES

	2021 AODOKN DAJEDA																
	PEYTON GLAVII	NE'S CAR	EER A	PPEAF	RANCE	S		3/9	UTSA (W, 8-3)		2.0	3 2	1	0 4	0	2.45	36
2018	- FRESHMAN YEAR							3/15	#21 TENNESSEE (W, 2-0)		2.0	0 0	0	0 4	0	2.08	26
Date	Opp (Res.)	DEC QS	S IP	HRI	ER BI	3 SO H	R ERA	NP 3/17	#21 TENNESSEE (W, 5-3)		2.2	3 1	1	2 0	1	2.30	37
2/17	LONGWOOD (W, 25-1)		1.0	0 0	0 (	3	0.00	15 3/22	at #4 Mississippi State (W, 6-5)		2.0	1 0	0	0 2	0	2.04	23
2/23	BRYANT (W, 15-7)		1.0	0 0	0	1 1	0.00	26 3/24	at #4 Mississippi State (L, 15-20)	L -	2.1	7 5	5	0 2	0	4.05	42
3/3	BYU (W, 9-5)		0.2	4 3	3 (		0 10.12	18 3/29			1.0	0 0	0	0 1	0	3.86	20
3/10	NORTHEASTERN (W, 14-8)						0 30.38	19 3/31	at South Carolina (W, 7-5)			2 0		0 0	0	3.63	24
3/25	at #8 Kentucky (L, 13-3)		0.1			0 1	0 27.00	9 4/5	#9 ARKANSAS (W, 6-3)		1.0	0 0	0	0 2	0	3.47	14
5/25	at 110 Heritacky (2, 13 3)		0		•		27.00	4/5	#9 ARKANSAS (L, 6-9)			3 0		2 4		3.08	54
2019	- SOPHOMORE YEAR							4/13	* *			0 0		1 2		2.83	31
Date		DEC QS	IP H	I RF	R RR	SO HR	ERA	NP 4/18	. , . ,		2.0			0 3	0	2.64	31
2/16	GEORGIA SOUTHERN (L. 5-7)					1 0	0.00		#17 OLE MISS (W, 6-5)		3.0			0 0	-	2.94	25
	ALABAMA A&M (W, 10-2)		1.0			2 0	0.00	35 4/27	* : * :			5 3		0 2		3.57	32
3/9	UTSA (W, 8-3)		1.0			2 0	0.00	12 5/3	ALABAMA (W, 5-1)		1.0			0 2		3.47	13
3/17	#21 TENNESSEE (W, 5-3)		0.1			0 0	0.00	8 5/4	ALABAMA (L, 6-7)	1 -		3 2		1 0		3.38	18
3/19	at UAB (W, 13-5)		1.0			2 0	0.00	14 5/11		W -		1 0		1 5	0	3.05	48
3/13	at #4 Mississippi State (L, 2-15)		1.2			2 0	1.59	34 5/18	, , , , , , , , , , , , , , , , , ,	VV -		6 3		3 1		3.09	90
4/23	at Jacksonville State (W, 14-2)	W -				2 0	1.23		vs. #21 Tennessee (W,5-3)		0.2			0 1		3.00	16
			0.0				2.45		vs. #21 Termessee (vv,5-3) vs. #17 LSU (L, 3-4)	L -		3 3	ט	1 1		3.24	42
4/26	at #4 Vanderbilt (L, 2-5)						5.62	22 6/2				1 1		0 4		3.23	39
5/22	vs. #2 Vanderbilt (L, 1-11)		U.Z 4	2 3	3 I	1 0	5.62		at #3 Georgia Tech (W, 4-1)								
2024	HINIOD VEAD							6/8	at #14 North Carolina (W, 11-7)		2.0			3 1		3.44	46
	- JUNIOR YEAR	DEC 00				CO 115	-D.4	6/10			1.2					3.49	43
Date	Opp (Res.)	DEC QS					ERA	<u>NP</u> 6/16	vs. #6 Mississippi State (L, 4-5)		0.2	I U	U	1 1	U	3.45	17
2/23	ALABAMA A&M (W, 18-2 [7])					1 0	0.00	19									
2/27	vs. Baylor (L, 6-12)		3.0			2 0	0.00		I - JUNIOR YEAR							A	NID
3/7	#18 BOSTON COLLEGE (L, 9-11 [1	- 47	1.0			0 1	3.00	28 Date		DEC QS						ERA	NP
3/12	LITTLE ROCK (W, 7-0)		3.0		0 0		2.00	38 2/14						1 6		0.00	60
3/16	*at Lipscomb (W, 9-7)		1.1			1 0	5.23	33 2/21			3.2			0 3		0.00	44
3/21	at #4 Ole Miss (L, 11-19)		2.1			2 1	6.39		WRIGHT STATE (W, 7-2)		3.0			0 5	0	0.00	42
3/26	KENTUCKY (L, 6-8 [10])		1.0		0 0		5.93	14 3/6	CHICAGO STATE (W, 6-0)		2.0	U 0	0	U 3	0	0.00	27
4/11	#4 MISSISSIPPI STATE (L, 10-19		1.0			0 0	5.52	8	CENTION VEAD								
4/13	at #20 Georgia Tech (W, 7-3)		2.0	0 0		0 0	4.86		- SENIOR YEAR	DE5 .				DE -	–		
4/17	at Alabama (L, 9-10)					3 0	4.12	38 <u>Date</u>		DEC Q						ERA	NP
	SAMFORD (W, 6-4)					4 0	4.15	33 2/19	*PRESBYTERIAN (W, 14-3)		- 5.0	3 3		1 6		3.60	73
4/25	*#10 FLORIDA (L, 4-6)		3.0			2 2	4.74	47 2/26				3 1	-	3 3		2.89	72
	at #20 Georgia (W, 10-6 [14])		3.0			5 0	4.23	41 3/12	* * *	W -				1 5		1.88	58
5/7	LSU (L, 6-9)	L -	0.1	2 1	0 2	0 0	4.18	20 3/19	*at #4 Ole Miss (L, 0-1)		7.0			1 4		1.27	94
								3/26			- 5.0			2 ′		1.71	75
	<u>JOSEPH GONZAL</u>	EZ'S CAF	REER A	PPEA	RANC	<u>ES</u>		4/1	*at #1 Arkansas (W, 2-1)		7.0			0 5		1.62	90
	FRESHMAN YEAR							4/9	*#4 MISSISSIPPI STATE (L, 5-6)		6.0	5 4		2 5		1.83	95
Date	Opp (Res.)	DEC QS						<u>NP</u> 4/15	*at Alabama (L, 7-8 [10])			7 5		1 4		2.51	64
2/20	PRESBYTERIAN (W, 6-1)			2 0		0 1		12 4/20			- 1.0			0 1		2.45	15
2/24	ALABAMA A&M (W, 33-0)			0 0		2		11 4/25				4 2		0 '		2.84 3.09	16 35
2/26	vs. #25 Oklahoma (L, 3-4 [10]) *at UAB (W, 6-5)			4 1 1 1			0 2.70 0 2.16	25 4/30 60 5/7	LSU (L, 6-9)		- 1.2	2 2		1 3		3.35	39
3/9	LITTLE ROCK (L, 6-12)			2 1			0 3.00	60 5/7 12	L30 (L, 6-3)		1.2	2 2	2	1 3	5 I	5.55	33
			0.2	Z I		JU	0 5.00										
3/14			11	1 0	0 (	າ 1	n 2 C1		ראא שוו ו יכ ו	VDEED	וססא כ		NICES				
3/16	at Lipscomb (W, 9-7)		1.1	1 0			0 2.61	17	CAM HILL'S C	AREE	R APPI	EARA	NCES				
3/16 3/19	at Lipscomb (W, 9-7) at #4 Ole Miss (L, 0-1)	L -	1.0	1 1	1 (	0 0	1 3.18	16 <u>202</u>	- FRESHMAN YEAR					םם כר	ח וו ר	EΠΛ	ND
3/16 3/19 3/27	at Lipscomb (W, 9-7) at #4 Ole Miss (L, 0-1) *KENTUCKY (L, 4-6)	 L - L -	1.0 4.0	1 1 8 5	1 (	0 0	1 3.18 0 5.28	16 <u>202</u> ° 71 <u>Date</u>	- FRESHMAN YEAR Opp (Res.)	DEC Q	S IP	H R	ER			ERA	<u>NP</u>
3/16 3/19 3/27 4/3	at Lipscomb (W, 9-7) at #4 Ole Miss (L, 0-1) *KENTUCKY (L, 4-6) *at #1 Arkansas (L, 5-6 [10])	L - L -	1.0 4.0 5.0	1 1 8 5 2 2	1 (	0 0 2 4 5 1	1 3.18 0 5.28 0 4.87	16 <u>202</u> 2 71 <u>Date</u> 86 2/21	- FRESHMAN YEAR Opp (Res.) PRESBYTERIAN (W, 2-1 [10])	DEC Q	<u>S IP</u> - 1.0	H R	ER 0	0 2	2 0	0.00	12
3/16 3/19 3/27 4/3 4/11	at Lipscomb (W, 9-7) at #4 Ole Miss (L, 0-1) *KENTUCKY (L, 4-6) *at #1 Arkansas (L, 5-6 [10]) *#4 MISSISSIPPI STATE (L, 10-1	 L - L - 	1.0 4.0 5.0 0.2	1 1 8 5 2 2 7 9	1 ( 5 : 2 ! 9	0 0 2 4 5 1 1 9	1 3.18 0 5.28 0 4.87 0 8.57	16 <u>202</u> 2 71 <u>Date</u> 86 2/21 44 2/28	- FRESHMAN YEAR Opp (Res.) PRESBYTERIAN (W, 2-1 [10]) vs. Texas A&M (W, 6-1)	DEC Q W -	<u>S IP</u> - 1.0 - 1.0	H R 0 0 1 1	ER 0 1	0 2	2 0	0.00 4.50	12 29
3/16 3/19 3/27 4/3 4/11 4/17	at Lipscomb (W, 9-7) at #4 Ole Miss (L, 0-1) *KENTUCKY (L, 4-6) *at #1 Arkansas (L, 5-6 [10]) *#4 MISSISSIPPI STATE (L, 10-1 *at Alabama (L, 9-10)	 L - L -  19) L -	1.0 4.0 5.0 0.2 1.1	1 1 8 5 2 2 7 9 4 3	1 (5 2 5 9 3 (6 1 1 1 1 1 1 1 1 1 1 1 1 1 1 1 1 1 1	0 0 2 4 5 1 1 9	1 3.18 0 5.28 0 4.87 0 8.57 0 9.27	16 <u>202</u> . 71 <u>Date</u> 86 2/21 44 2/28 29 3/7	- FRESHMAN YEAR Opp (Res.) PRESBYTERIAN (W, 2-1 [10]) vs. Texas A&M (W, 6-1) #18 BOSTON COLLEGE (L, 9-11 [10]	DEC Q W -	S IP - 1.0 - 1.0 - 0.2	H R 0 0 1 1 4 5	ER 0 1 5	0 2 1 2 0 0	2 0 2 0 0 0	0.00 4.50 20.25	12 29 30
3/16 3/19 3/27 4/3 4/11 4/17 4/21	at Lipscomb (W, 9-7) at #4 Ole Miss (L, 0-1) *KENTUCKY (L, 4-6) *at #1 Arkansas (L, 5-6 [10]) *#4 MISSISSIPPI STATE (L, 10-1 *at Alabama (L, 9-10) JAX STATE (W, 8-7 [10])	·	1.0 4.0 5.0 0.2 1.1 3.1	1 1 8 5 2 2 7 9 4 3 3 0	1 ( 5 : 2 ! 9 3 ( 0 (	0 0 2 4 5 1 1 9 0 0	1 3.18 0 5.28 0 4.87 0 8.57 0 9.27 0 8.06	16 <u>202'</u> 71 <u>Date</u> 86 2/21 44 2/28 29 3/7 55 3/14	- FRESHMAN YEAR Opp (Res.) PRESBYTERIAN (W, 2-1 [10]) vs. Texas A&M (W, 6-1) #18 BOSTON COLLEGE (L, 9-11 [10] LITTLE ROCK (L, 6-12)	DEC Q W - 	S IP - 1.0 - 1.0 - 0.2 - 0.1	H R 0 0 1 1 4 5 3 4	ER 0 1 5	0 2 1 2 0 0 1 0	2 0 2 0 0 0	0.00 4.50 20.25 30.00	12 29 30 20
3/16 3/19 3/27 4/3 4/11 4/17 4/21 4/25	at Lipscomb (W, 9-7) at #4 Ole Miss (L, 0-1) *KENTUCKY (L, 4-6) *at #1 Arkansas (L, 5-6 [10]) *#4 MISSISSIPPI STATE (L, 10-1 *at Alabama (L, 9-10) JAX STATE (W, 8-7 [10]) #10 FLORIDA (W, 10-8 [7])	 W -	1.0 4.0 5.0 0.2 1.1 3.1 2.2	1 1 8 5 2 2 7 9 4 3 3 0 3 2	1 (5 ) 2 ! 9 3 (0 ) 2	0 0 2 4 5 1 1 9 0 0 0 3	1 3.18 0 5.28 0 4.87 0 8.57 0 9.27 0 8.06 0 7.94	16 <u>202'</u> 71 <u>Date</u> 86 2/21 44 2/28 29 3/7 55 3/14 43 3/21	- FRESHMAN YEAR Opp (Res.) PRESBYTERIAN (W, 2-1 [10]) vs. Texas A&M (W, 6-1) #18 BOSTON COLLEGE (L, 9-11 [10] LITTLE ROCK (L, 6-12) at #4 Ole Miss (L, 11-19)	DEC Q W -  )	S IP - 1.0 - 1.0 - 0.2 - 0.1 - 0.0	H R 0 0 1 1 4 5 3 4 2 3	ER 0 1 5 4 2	0 2 1 2 0 0 1 0 3 0	2 0 2 0 0 0 0 0	0.00 4.50 20.25 30.00 36.00	12 29 30 20 22
3/16 3/19 3/27 4/3 4/11 4/17 4/21 4/25 4/30	at Lipscomb (W, 9-7) at #4 Ole Miss (L, 0-1) *KENTUCKY (L, 4-6) *at #1 Arkansas (L, 5-6 [10]) *#4 MISSISSIPPI STATE (L, 10-1 *at Alabama (L, 9-10) JAX STATE (W, 8-7 [10]) #10 FLORIDA (W, 10-8 [7]) at #20 Georgia (W, 10-6 [14])	 W -	1.0 4.0 5.0 0.2 1.1 3.1 2.2	1 1 8 5 2 2 7 9 4 3 3 0 3 2 2 0	1 (1 5 2 9 9 3 (0 0 0 2 0 0 0 0 0 0 0 0 0 0 0 0 0 0 0	0 0 2 4 5 1 1 9 0 0 0 3 1 0	1 3.18 0 5.28 0 4.87 0 8.57 0 9.27 0 8.06 0 7.94 0 7.67	16 202' 71 Date 86 2/21 44 2/28 29 3/7 55 3/14 43 3/21 16 3/27	- FRESHMAN YEAR Opp (Res.) PRESBYTERIAN (W, 2-1 [10]) vs. Texas A&M (W, 6-1) #18 BOSTON COLLEGE (L, 9-11 [10] LITTLE ROCK (L, 6-12) at #4 Ole Miss (L, 11-19) KENTUCKY (L, 4-6)	DEC Q W -  ) 	S IP - 1.0 - 1.0 - 0.2 - 0.1 - 0.0 - 1.0	H R 0 0 1 1 4 5 3 4 2 3 0 0	ER 0 1 5 4 2	0 2 1 2 0 0 1 0 3 0	2 0 2 0 0 0 0 0 0 0	0.00 4.50 20.25 30.00 36.00 27.00	12 29 30 20 22 10
3/16 3/19 3/27 4/3 4/11 4/17 4/21 4/25 4/30 5/1	at Lipscomb (W, 9-7) at #4 Ole Miss (L, 0-1) *KENTUCKY (L, 4-6) *at #1 Arkansas (L, 5-6 [10]) *#4 MISSISSIPPI STATE (L, 10-1 *at Alabama (L, 9-10) JAX STATE (W, 8-7 [10]) #10 FLORIDA (W, 10-8 [7]) at #20 Georgia (W, 10-6 [14]) at #20 Georgia (W, 9-7)	 W -	1.0 4.0 5.0 0.2 1.1 3.1 2.2 1.0 2.2	1 1 8 5 2 2 7 7 9 4 3 3 0 3 2 2 0 3 2	1 (1 5 2 9 9 3 (1 0 1 2 0 1 2 1 1 1 1 1 1 1 1 1 1 1 1 1	0 0 2 4 5 1 1 9 0 0 0 3 1 0 0 0	1 3.18 0 5.28 0 4.87 0 8.57 0 9.27 0 8.06 0 7.94 0 7.67 1 7.59	16 202' 71 Date 86 2/21 44 2/28 29 3/7 55 3/14 43 3/27 16 3/27 29 4/13	- FRESHMAN YEAR Opp (Res.) PRESBYTERIAN (W, 2-1 [10]) vs. Texas A&M (W, 6-1) #18 BOSTON COLLEGE (L, 9-11 [10] LITTLE ROCK (L, 6-12) at #4 Ole Miss (L, 11-19) KENTUCKY (L, 4-6) at #20 Georgia Tech (W, 7-3)	DEC Q W	S IP - 1.0 - 1.0 - 0.2 - 0.1 - 0.0 - 1.0 - 0.0	H R 0 0 1 1 4 5 3 4 2 3 0 0 1 1	ER 0 1 5 4 2 0	0 2 1 2 0 0 1 0 3 0 0 7	2 0 2 0 0 0 0 0 0 0 1 0	0.00 4.50 20.25 30.00 36.00 27.00 27.00	12 29 30 20 22 10
3/16 3/19 3/27 4/3 4/11 4/17 4/21 4/25 4/30 5/1 5/7	at Lipscomb (W, 9-7) at #4 Ole Miss (L, 0-1) *KENTUCKY (L, 4-6) *at #1 Arkansas (L, 5-6 [10]) *#4 MISSISSIPPI STATE (L, 10-1 *at Alabama (L, 9-10) JAX STATE (W, 8-7 [10]) #10 FLORIDA (W, 10-8 [7]) at #20 Georgia (W, 10-6 [14]) at #20 Georgia (W, 9-7) LSU (L, 6-9)	 W -	1.0 4.0 5.0 0.2 1.1 3.1 2.2 1.0 2.2 3.1	1 1 8 5 2 2 7 9 4 3 3 0 3 2 2 0 3 2 3 1	1 (1 5 2 9 9 3 (1 0 1 1 1 1 1 1 1 1 1 1 1 1 1 1 1 1 1	0 0 2 4 5 1 1 9 0 0 0 3 1 0 0 0 0 3	1 3.18 0 5.28 0 4.87 0 8.57 0 9.27 0 8.06 0 7.94 0 7.67 1 7.59 0 7.13	16 202' 71 Date 86 2/21 44 2/28 29 3/7 55 3/14 43 3/21 16 3/27 29 4/13 51 4/21	- FRESHMAN YEAR Opp (Res.) PRESBYTERIAN (W, 2-1 [10]) vs. Texas A&M (W, 6-1) #18 BOSTON COLLEGE (L, 9-11 [10] LITTLE ROCK (L, 6-12) at #4 Ole Miss (L, 11-19) KENTUCKY (L, 4-6) at #20 Georgia Tech (W, 7-3) JAX STATE (W, 8-7 [10])	DEC Q W W -	S IP - 1.0 - 1.0 - 0.2 - 0.1 - 0.0 - 1.0 - 1.0 - 1.0	H R 0 0 1 1 4 5 3 4 2 3 0 0 1 1 0 0	ER 0 1 5 4 2 0 1 0	0 2 1 2 0 0 1 0 3 0 0 7 2 7	2 0 2 0 0 0 0 0 0 0 1 0 1 0	0.00 4.50 20.25 30.00 36.00 27.00 27.00 21.94	12 29 30 20 22 10 15
3/16 3/19 3/27 4/3 4/11 4/17 4/21 4/25 4/30 5/1	at Lipscomb (W, 9-7) at #4 Ole Miss (L, 0-1) *KENTUCKY (L, 4-6) *at #1 Arkansas (L, 5-6 [10]) *#4 MISSISSIPPI STATE (L, 10-1 *at Alabama (L, 9-10) JAX STATE (W, 8-7 [10]) #10 FLORIDA (W, 10-8 [7]) at #20 Georgia (W, 10-6 [14]) at #20 Georgia (W, 9-7)	 W -	1.0 4.0 5.0 0.2 1.1 3.1 2.2 1.0 2.2 3.1	1 1 8 5 2 2 7 7 9 4 3 3 0 3 2 2 0 3 2	1 (1 5 2 9 9 3 (1 0 1 1 1 1 1 1 1 1 1 1 1 1 1 1 1 1 1	0 0 2 4 5 1 1 9 0 0 0 3 1 0 0 0	1 3.18 0 5.28 0 4.87 0 8.57 0 9.27 0 8.06 0 7.94 0 7.67 1 7.59 0 7.13	16 202' 71 Date 86 2/21 44 2/28 29 3/7 55 3/14 43 3/21 16 3/27 29 4/13 51 4/21	- FRESHMAN YEAR Opp (Res.) PRESBYTERIAN (W, 2-1 [10]) vs. Texas A&M (W, 6-1) #18 BOSTON COLLEGE (L, 9-11 [10] LITTLE ROCK (L, 6-12) at #4 Ole Miss (L, 11-19) KENTUCKY (L, 4-6) at #20 Georgia Tech (W, 7-3)	DEC Q W W -	S IP - 1.0 - 1.0 - 0.2 - 0.1 - 0.0 - 1.0 - 0.0	H R 0 0 1 1 4 5 3 4 2 3 0 0 1 1 0 0	ER 0 1 5 4 2 0 1 0	0 2 1 2 0 0 1 0 3 0 0 7	2 0 2 0 0 0 0 0 0 0 1 0 1 0	0.00 4.50 20.25 30.00 36.00 27.00 27.00	12 29 30 20 22 10
3/16 3/19 3/27 4/3 4/11 4/17 4/21 4/25 4/30 5/1 5/7	at Lipscomb (W, 9-7) at #4 Ole Miss (L, 0-1) *KENTUCKY (L, 4-6) *at #1 Arkansas (L, 5-6 [10]) *#4 MISSISSIPPI STATE (L, 10-1 *at Alabama (L, 9-10) JAX STATE (W, 8-7 [10]) #10 FLORIDA (W, 10-8 [7]) at #20 Georgia (W, 10-6 [14]) at #20 Georgia (W, 9-7) LSU (L, 6-9) at Samford (L, 1-6)	W	1.0 4.0 5.0 0.2 1.1 3.1 2.2 1.0 2.2 3.1	1 1 8 5 2 2 7 9 4 3 3 0 3 2 2 0 3 2 3 1 0 0	1 (1 5 2 9 3 (1 0 1 1 1 1 1 1 1 1 1 1 1 1 1 1 1 1 1	0 0 2 4 5 1 1 9 0 0 0 3 1 0 0 0 0 3 0 0 0 3	1 3.18 0 5.28 0 4.87 0 8.57 0 9.27 0 8.06 0 7.94 0 7.67 1 7.59 0 7.13	16 202' 71 Date 86 2/21 44 2/28 29 3/7 55 3/14 43 3/21 16 3/27 29 4/13 51 4/21	- FRESHMAN YEAR Opp (Res.) PRESBYTERIAN (W, 2-1 [10]) vs. Texas A&M (W, 6-1) #18 BOSTON COLLEGE (L, 9-11 [10] LITTLE ROCK (L, 6-12) at #4 Ole Miss (L, 11-19) KENTUCKY (L, 4-6) at #20 Georgia Tech (W, 7-3) JAX STATE (W, 8-7 [10]) at Samford (L, 1-6)	DEC Q W W -	S IP - 1.0 - 1.0 - 0.2 - 0.1 - 0.0 - 1.0 - 1.0 - 1.0 - 1.0	H R 0 0 1 1 4 5 3 4 2 3 0 0 1 1 0 0 2 1	ER 0 1 5 4 2 0 1 0 1	0 2 1 2 0 0 1 0 3 0 0 7 2 7	2 0 2 0 0 0 0 0 0 0 1 0 1 0	0.00 4.50 20.25 30.00 36.00 27.00 27.00 21.94	12 29 30 20 22 10 15
3/16 3/19 3/27 4/3 4/11 4/17 4/21 4/25 4/30 5/1 5/12	at Lipscomb (W, 9-7) at #4 Ole Miss (L, 0-1) *KENTUCKY (L, 4-6) *at #1 Arkansas (L, 5-6 [10]) *#4 MISSISSIPPI STATE (L, 10-1 *at Alabama (L, 9-10) JAX STATE (W, 8-7 [10]) #10 FLORIDA (W, 10-8 [7]) at #20 Georgia (W, 10-6 [14]) at #20 Georgia (W, 9-7) LSU (L, 6-9) at Samford (L, 1-6)	W	1.0 4.0 5.0 0.2 1.1 3.1 2.2 1.0 2.2 3.1	1 1 8 5 2 2 7 9 4 3 3 0 3 2 2 0 3 2 3 1 0 0	1 (1 5 2 9 3 (1 0 1 1 1 1 1 1 1 1 1 1 1 1 1 1 1 1 1	0 0 2 4 5 1 1 9 0 0 0 3 1 0 0 0 0 3 0 0 0 3	1 3.18 0 5.28 0 4.87 0 8.57 0 9.27 0 8.06 0 7.94 0 7.67 1 7.59 0 7.13	16 202' 71 Date 86 2/21 44 2/28 29 3/7 55 3/14 43 3/21 16 3/27 29 4/13 51 4/21 12 5/12	- FRESHMAN YEAR Opp (Res.) PRESBYTERIAN (W, 2-1 [10]) vs. Texas A&M (W, 6-1) #18 BOSTON COLLEGE (L, 9-11 [10] LITTLE ROCK (L, 6-12) at #4 Ole Miss (L, 11-19) KENTUCKY (L, 4-6) at #20 Georgia Tech (W, 7-3) JAX STATE (W, 8-7 [10]) at Samford (L, 1-6)	DEC Q W W -	S IP - 1.0 - 1.0 - 0.2 - 0.1 - 0.0 - 1.0 - 1.0 - 1.0 - 1.0	H R 0 0 1 1 4 5 3 4 2 3 0 0 1 1 0 0 2 1	ER 0 1 5 4 2 0 1 0 1	0 2 1 2 0 0 1 0 3 0 0 7 2 7	2 0 2 0 0 0 0 0 0 0 1 0 1 0	0.00 4.50 20.25 30.00 36.00 27.00 27.00 21.94	12 29 30 20 22 10 15
3/16 3/19 3/27 4/3 4/11 4/17 4/21 4/25 4/30 5/1 5/1 5/12	at Lipscomb (W, 9-7) at #4 Ole Miss (L, 0-1) *KENTUCKY (L, 4-6) *at #1 Arkansas (L, 5-6 [10]) *#4 MISSISSIPPI STATE (L, 10-1 *at Alabama (L, 9-10) JAX STATE (W, 8-7 [10]) #10 FLORIDA (W, 10-8 [7]) at #20 Georgia (W, 10-6 [14]) at #20 Georgia (W, 9-7) LSU (L, 6-9) at Samford (L, 1-6)  CODY GREENHII - FRESHMAN YEAR	W	1.0 4.0 5.0 0.2 1.1 3.1 2.2 1.0 2.2 3.1 1.0	1 1 1 8 5 2 2 7 9 4 3 3 0 3 2 2 0 3 2 3 1 0 0 0	1 ( 5 ) 2 9 3 ( 0 ) ( 2 ) ( 2 ) ( 1 ) ( 0 ) ( 0 ) ( RANCE	0 0 0 2 4 5 1 1 9 0 0 0 0 0 3 1 0 0 0 0 0 0 0 3 0 0 4 1 1 1 1 1 1 1 1 1 1 1 1 1 1 1 1 1	1 3.18 0 5.28 0 4.87 0 8.57 0 9.27 0 8.06 0 7.94 0 7.67 1 7.67 0 7.13 0 6.94	16 202' 71 Date 86 2/21 44 2/28 29 3/7 55 3/14 43 3/21 16 3/27 29 4/13 51 4/21 12 5/12	- FRESHMAN YEAR Opp (Res.) PRESBYTERIAN (W, 2-1 [10]) vs. Texas A&M (W, 6-1) #18 BOSTON COLLEGE (L, 9-11 [10] LITTLE ROCK (L, 6-12) at #4 Ole Miss (L, 11-19) KENTUCKY (L, 4-6) at #20 Georgia Tech (W, 7-3) JAX STATE (W, 8-7 [10]) at Samford (L, 1-6)  NATE LARUE'S - SOPHOMORE YEAR	DEC Q W	S IP - 1.0 - 1.0 - 0.2 - 0.1 - 0.0 - 1.0 - 1.0 - 1.0 - 1.0	H R 0 0 1 1 4 5 3 4 2 3 0 0 1 1 0 0 2 1	ER 0 1 5 4 2 0 1 0 1	0 2 1 2 0 0 1 0 3 0 2 2 1 0	2 0 2 0 0 0 0 0 1 0 1 0 1 0	0.00 4.50 20.25 30.00 36.00 27.00 27.00 21.94 19.89	12 29 30 20 22 10 15 9 23
3/16 3/19 3/27 4/3 4/11 4/17 4/25 4/30 5/1 5/7 5/12	at Lipscomb (W, 9-7) at #4 Ole Miss (L, 0-1) *KENTUCKY (L, 4-6) *at #1 Arkansas (L, 5-6 [10]) *#4 MISSISSIPPI STATE (L, 10-1 *at Alabama (L, 9-10) JAX STATE (W, 8-7 [10]) #10 FLORIDA (W, 10-8 [7]) at #20 Georgia (W, 10-6 [14]) at #20 Georgia (W, 9-7) LSU (L, 6-9) at Samford (L, 1-6)	W	1.0 4.0 5.0 0.2 1.1 3.1 2.2 1.0 2.2 3.1 1.0	1 1 1 8 5 2 2 7 9 4 3 0 3 2 2 0 3 2 3 1 0 0 PPEAF	1 (1 5 2 9 3 (1 0 1 1 1 1 1 1 1 1 1 1 1 1 1 1 1 1 1	0 0 0 2 4 5 1 1 9 0 0 0 0 0 3 1 0 0 0 0 0 0 0 3 0 0 4 1 1 1 1 1 1 1 1 1 1 1 1 1 1 1 1 1	1 3.18 0 5.28 0 4.87 0 8.57 0 9.27 0 8.06 0 7.94 0 7.67 1 7.59 0 7.13	16 202' 71 Date 86 2/21 44 2/28 29 3/7 55 3/14 43 3/21 16 3/27 29 4/13 51 4/21 12 5/12  NP Date	- FRESHMAN YEAR Opp (Res.) PRESBYTERIAN (W, 2-1 [10]) vs. Texas A&M (W, 6-1) #18 BOSTON COLLEGE (L, 9-11 [10] LITTLE ROCK (L, 6-12) at #4 Ole Miss (L, 11-19) KENTUCKY (L, 4-6) at #20 Georgia Tech (W, 7-3) JAX STATE (W, 8-7 [10]) at Samford (L, 1-6)  NATE LARUE'S - SOPHOMORE YEAR	DEC Q W W  W  CCARE	S IP - 1.0 - 1.0 - 0.2 - 0.1 - 1.0 - 1.0 - 1.0 - 1.0 - 1.0 - 1.0	H R 0 0 1 1 4 5 3 4 2 3 0 0 1 1 0 0 2 1  PEAR	ER 0 1 5 4 2 0 1 0 1 1 ANCE	0 2 1 2 0 0 1 0 3 0 2 2 1 0 0 7	2 0 2 0 0 0 0 0 1 0 1 0 1 0	0.00 4.50 20.25 30.00 36.00 27.00 27.00 21.94 19.89	12 29 30 20 22 10 15 9 23
3/16 3/19 3/27 4/3 4/11 4/17 4/25 4/30 5/1 5/7 5/12 2018 Date 2/16	at Lipscomb (W, 9-7) at #4 Ole Miss (L, 0-1) *KENTUCKY (L, 4-6) *at #1 Arkansas (L, 5-6 [10]) *#4 MISSISSIPPI STATE (L, 10-1 *at Alabama (L, 9-10) JAX STATE (W, 8-7 [10]) #10 FLORIDA (W, 10-8 [7]) at #20 Georgia (W, 10-6 [14]) at #20 Georgia (W, 9-7) LSU (L, 6-9) at Samford (L, 1-6)  CODY GREENHII FRESHMAN YEAR Opp (Res.)	W	1.0 4.0 5.0 0.2 1.1 3.1 2.2 1.0 2.2 3.1 1.0	1 1 1 8 5 2 2 7 9 4 3 0 3 2 2 0 3 2 3 1 0 0 PPEAF	1 (1 5 2 2 9 3 (1 0 1 1 1 1 1 1 1 1 1 1 1 1 1 1 1 1 1	0 0 2 4 5 1 1 9 0 0 0 3 1 0 0 0 0 3 0 4 1 1	1 3.18 0 5.28 0 4.87 0 8.57 0 8.57 0 8.06 0 7.94 0 7.67 1 7.59 0 7.13 0 6.94	16 202' 71 Date 86 2/21 44 2/28 29 3/7 55 3/14 43 3/21 16 3/27 29 4/13 51 4/21 12 5/12  NP Date	- FRESHMAN YEAR Opp (Res.) PRESBYTERIAN (W, 2-1 [10]) vs. Texas A&M (W, 6-1) #18 BOSTON COLLEGE (L, 9-11 [10] LITTLE ROCK (L, 6-12) at #4 Ole Miss (L, 11-19) KENTUCKY (L, 4-6) at #20 Georgia Tech (W, 7-3) JAX STATE (W, 8-7 [10]) at Samford (L, 1-6)  NATE LARUE'S Opp (Res.)	DEC Q W W  W  CCARE	S IP - 1.0 - 1.0 - 0.2 - 0.1 - 1.0 - 1.0 - 1.0 - 1.0 - 1.0 - 1.0	H R 0 0 1 1 4 5 3 4 2 3 0 0 1 1 0 0 2 1  PEAR	ER 0 1 5 4 2 0 1 0 1 1 ANCE	0 2 1 2 0 0 1 0 3 0 2 2 1 0 0 7	2 0 2 0 0 0 0 0 1 0 1 0 1 0	0.00 4.50 20.25 30.00 36.00 27.00 27.00 21.94 19.89	12 29 30 20 22 10 15 9 23
3/16 3/19 3/27 4/3 4/11 4/17 4/21 4/25 4/30 5/1 5/7 5/12 2018 Date 2/16 2/20	at Lipscomb (W, 9-7) at #4 Ole Miss (L, 0-1) *KENTUCKY (L, 4-6) *at #1 Arkansas (L, 5-6 [10]) *#4 MISSISSIPPI STATE (L, 10-1 *at Alabama (L, 9-10) JAX STATE (W, 8-7 [10]) #10 FLORIDA (W, 10-8 [7]) at #20 Georgia (W, 10-6 [14]) at #20 Georgia (W, 9-7) LSU (L, 6-9) at Samford (L, 1-6)  CODY GREENHII -FRESHMAN YEAR Opp (Res.) LONGWOOD (W, 6-0)	W	1.0 4.0 5.0 0.2 1.1 3.1 2.2 1.0 2.2 3.1 1.0 EER A	1 1 1 8 5 2 2 7 9 4 3 3 0 3 2 2 0 3 1 0 0 PPEAF	1 (1 5 2 9 9 3 (1 0 1 1 1 1 1 1 1 1 1 1 1 1 1 1 1 1 1	0 0 0 2 4 5 1 1 9 0 0 0 0 0 0 0 0 0 0 0 0 0 0 0 0 0	1 3.18 0 5.28 0 4.87 0 8.57 0 9.27 0 8.06 0 7.67 1 7.59 0 7.13 0 6.94 ERA 0.00	16 202' 71 Date 86 2/21 44 2/28 29 3/7 55 3/14 43 3/27 16 3/27 29 4/13 11 5/12 12 5/12  NP Date 23 4/21	- FRESHMAN YEAR Opp (Res.) PRESBYTERIAN (W, 2-1 [10]) vs. Texas A&M (W, 6-1) #18 BOSTON COLLEGE (L, 9-11 [10] LITTLE ROCK (L, 6-12) at #4 Ole Miss (L, 11-19) KENTUCKY (L, 4-6) at #20 Georgia Tech (W, 7-3) JAX STATE (W, 8-7 [10]) at Samford (L, 1-6)  NATE LARUE'S Opp (Res.)	DEC Q W W W	S IP - 1.0 - 1.0 - 0.2 - 0.1 - 0.0 - 1.0 - 1.0 - 1.0 - 1.0 - 1.0 - 1.0 - 1.0	H R 0 0 1 1 4 5 3 4 2 3 0 0 1 1 0 0 2 1 PEAR 1 1	ER 0 1 5 4 2 0 1 0 1 ANCE:	0 2 1 2 0 0 1 0 1 0 0 1 0 0 1 0 0 1 0 0 1 0 0 1 0 0 1 0 0 1 0 1 0 0 0 1 0 0 0 1 0 0 0 1 0 0 0 1 0 0 0 1 0 0 0 1 0 0 0 1 0 0 0 1 0 0 0 0 1 0 0 0 0 0 1 0	2 0 2 0 0 0 0 0 1 0 1 0 1 0	0.00 4.50 20.25 30.00 36.00 27.00 27.00 21.94 19.89	12 29 30 20 22 10 15 9 23
3/16 3/19 3/27 4/3 4/11 4/17 4/21 4/25 4/30 5/1 5/7 5/12 2018 Date 2/16 2/20	at Lipscomb (W, 9-7) at #4 Ole Miss (L, 0-1) *KENTUCKY (L, 4-6) *at #1 Arkansas (L, 5-6 [10]) *#4 MISSISSIPPI STATE (L, 10-1 *at Alabama (L, 9-10) JAX STATE (W, 8-7 [10]) #10 FLORIDA (W, 10-8 [7]) at #20 Georgia (W, 10-6 [14]) at #20 Georgia (W, 9-7) LSU (L, 6-9) at Samford (L, 1-6)  CODY GREENHII FRESHMAN YEAR Opp (Res.) LONGWOOD (W, 6-0) GEORGIA STATE (W, 3-2)	W	1.0 4.0 5.0 0.2 1.1 3.1 2.2 1.0 2.2 3.1 1.0 EER A	1 1 1 8 5 2 2 7 9 4 3 3 0 3 2 2 0 3 2 3 1 0 0 PPEAF	1 ( 5 ; 2 ) 9 3 ( 0 ) ( 2 ) ( 0 ) ( 1 ) ( 0 ) ( 1 ) (	0 0 0 2 4 5 1 1 9 0 0 0 0 3 1 0 0 0 0 0 0 0 0 0 0 0 0 0 0	1 3.18 0 5.28 0 4.87 0 9.27 0 8.06 0 7.94 0 7.67 1 7.59 0 7.13 0 6.94	16 202' 71 Date 86 2/21 86 2/21 44 2/28 29 3/7 55 3/14 43 3/21 16 3/27 29 4/13 51 4/21 12 5/12  NP 202' NP 23 4/21 666 39	- FRESHMAN YEAR Opp (Res.) PRESBYTERIAN (W, 2-1 [10]) vs. Texas A&M (W, 6-1) #18 BOSTON COLLEGE (L, 9-11 [10] LITTLE ROCK (L, 6-12) at #4 Ole Miss (L, 11-19) KENTUCKY (L, 4-6) at #20 Georgia Tech (W, 7-3) JAX STATE (W, 8-7 [10]) at Samford (L, 1-6)  NATE LARUE'S - SOPHOMORE YEAR Opp (Res.) JAX STATE (W, 8-7 [10])  WILL MORRISON - FRESHMAN YEAR	DEC Q W W W	S IP - 1.0 - 1.0 - 0.2 - 0.1 - 0.0 - 1.0 - 1.0 - 1.0 - 1.0 - 1.0 - 1.0 - 1.0	H R 0 0 1 1 4 5 3 4 2 3 0 0 1 1 0 0 2 1 PEAR 1 1	ER 0 1 5 4 2 0 1 0 1 ANCE:	0 2 1 2 0 0 1 0 1 0 0 1 0 0 1 0 0 1 0 0 1 0 0 1 0 0 1 0 0 1 0 1 0 0 0 1 0 0 0 1 0 0 0 1 0 0 0 1 0 0 0 1 0 0 0 1 0 0 0 1 0 0 0 1 0 0 0 0 1 0 0 0 0 0 1 0	2 0 2 0 0 0 0 0 1 0 1 0 1 0	0.00 4.50 20.25 30.00 36.00 27.00 27.00 21.94 19.89	12 29 30 20 22 10 15 9 23
3/16 3/19 3/27 4/3 4/11 4/17 4/21 4/25 4/30 5/1 5/7 5/12 2018 Date 2/16 2/20 2/24	at Lipscomb (W, 9-7) at #4 Ole Miss (L, 0-1) *KENTUCKY (L, 4-6) *at #1 Arkansas (L, 5-6 [10]) *#4 MISSISSIPPI STATE (L, 10-1 *at Alabama (L, 9-10) JAX STATE (W, 8-7 [10]) #10 FLORIDA (W, 10-8 [7]) at #20 Georgia (W, 10-6 [14]) at #20 Georgia (W, 9-7) LSU (L, 6-9) at Samford (L, 1-6)  CODY GREENHII -FRESHMAN YEAR Opp (Res.) LONGWOOD (W, 6-0) GEORGIA STATE (W, 3-2) BRYANT (W, 13-4)	W	1.0 4.0 5.0 0.2 1.1 3.1 2.2 1.0 2.2 3.1 1.0 EER A	1 1 1 8 5 2 2 7 9 4 3 3 0 3 2 2 0 3 2 3 1 0 0 PPEAF  1 RE 1 0 0 0 3 0 0 0 0 0 0 0 0 0 0 0 0 0 0 0	1 (1 5 2 9 9 3 (0 0 1 0 1 0 1 0 1 0 1 1 0 1 1 1 1 1 1	2	1 3.18 0 5.28 0 4.87 0 8.57 0 9.27 0 8.06 0 7.94 0 7.67 1 7.59 0 7.13 0 6.94 ERA 0.00 0.00	16 202' 71 Date 86 2/21 44 2/28 29 3/7 55 3/14 43 3/21 16 3/27 29 4/13 51 4/21 12 5/12  NP 23 4/21 666 39	- FRESHMAN YEAR Opp (Res.) PRESBYTERIAN (W, 2-1 [10]) vs. Texas A&M (W, 6-1) #18 BOSTON COLLEGE (L, 9-11 [10] LITTLE ROCK (L, 6-12) at #4 Ole Miss (L, 11-19) KENTUCKY (L, 4-6) at #20 Georgia Tech (W, 7-3) JAX STATE (W, 8-7 [10]) at Samford (L, 1-6)  NATE LARUE'S - SOPHOMORE YEAR Opp (Res.) JAX STATE (W, 8-7 [10])  WILL MORRISON - FRESHMAN YEAR	DEC Q W W DEC Q	S IP - 1.0 - 1.0 - 0.2 - 0.1 - 0.0 - 1.0 - 1.0 - 1.0 - 1.0 - 1.0 ER AP - 1.0  REER A	H R 0 0 0 1 1 1 4 5 5 3 4 4 5 5 1 1 1 1 1 1 1 1 1 1 1 1 1 1 1 1	ER 0 1 5 4 2 0 1 1 0 1 1 MANCE:	0 2 1 2 0 0 1 0 0 0 1 0 0 0 1 0 0 0 1 0 0 0 1 0 0 0 1 0 0 0 1 0 0 0 0 1 0	2 0 2 0 0 0 0 0 1 0 1 0 1 0 1 0	0.00 4.50 20.25 30.00 36.00 27.00 27.00 21.94 19.89	12 29 30 20 22 10 15 9 23 NP
3/16 3/19 3/27 4/3 4/11 4/17 4/25 4/30 5/1 5/7 5/12 2018 Date 2/20 2/24 2/27	at Lipscomb (W, 9-7) at #4 Ole Miss (L, 0-1) *KENTUCKY (L, 4-6) *at #1 Arkansas (L, 5-6 [10]) *#4 MISSISSIPPI STATE (L, 10-1 *at Alabama (L, 9-10) JAX STATE (W, 8-7 [10]) #10 FLORIDA (W, 10-8 [7]) at #20 Georgia (W, 10-6 [14]) at #20 Georgia (W, 9-7) LSU (L, 6-9) at Samford (L, 1-6)  CODY GREENHII FRESHMAN YEAR Opp (Res.) LONGWOOD (W, 6-0) GEORGIA STATE (W, 3-2) BRYANT (W, 13-4) at #15 South Alabama (W, 7-6) BYU (W, 9-5) at UAB (W, 11-8)	W	1.0 4.0 5.0 0.2 1.1 3.1 2.2 1.0 2.2 3.1 1.0 EER A	1 1 1 1 8 5 2 2 2 7 9 4 3 3 0 0 3 3 2 2 0 0 3 3 2 3 1 0 0 0 0 0 0 0 0 0 0 0 0 0 0 0 0 0 0	1 (	2	1 3.18 0 5.28 0 4.87 0 9.27 0 8.06 0 7.94 0 7.67 1 7.59 0 7.13 0 6.94 ERA 0.00 0.00 0.00	16 202' 71 Date 86 2/21 44 2/28 29 3/7 55 3/14 43 3/21 16 3/27 29 4/13 51 4/21 12 5/12  NP Date 23 4/21 66 39 26 2015	- FRESHMAN YEAR Opp (Res.) PRESBYTERIAN (W, 2-1 [10]) vs. Texas A&M (W, 6-1) #18 BOSTON COLLEGE (L, 9-11 [10] LITTLE ROCK (L, 6-12) at #4 Ole Miss (L, 11-19) KENTUCKY (L, 4-6) at #20 Georgia Tech (W, 7-3) JAX STATE (W, 8-7 [10]) at Samford (L, 1-6)  NATE LARUE'S - SOPHOMORE YEAR Opp (Res.) JAX STATE (W, 8-7 [10])  WILL MORRISON - FRESHMAN YEAR Opp (Res.)	DEC Q  W	S IP - 1.0 - 1.0 - 0.2 - 0.1 - 0.0 - 1.0 - 1.0 - 1.0 - 1.0 - 1.0 ER AP - 1.0  REER A	H R 0 0 0 1 1 1 4 5 3 4 2 3 0 0 1 1 1 0 0 2 1 PEAR. 1 1 1	ER 0 1 5 4 2 0 1 1 0 1 1 ANCE:	0 2 1 2 0 0 1 0 0 0 1 0 0 0 1 0 0 0 1 0 0 0 1 0 0 0 1 0 0 0 1 0 0 0 0 1 0	2 0 2 0 0 0 0 0 1 0 1 0 1 0 1 0 1 0 1 1 0	0.00 4.50 20.25 30.00 36.00 27.00 21.94 19.89 ERA 9.00	12 29 30 20 22 10 15 9 23 NP
3/16 3/19 3/27 4/3 4/11 4/17 4/25 4/30 5/1 5/7 5/12 2018 Date 2/16 2/20 2/24 2/27 3/3	at Lipscomb (W, 9-7) at #4 Ole Miss (L, 0-1) *KENTUCKY (L, 4-6) *at #1 Arkansas (L, 5-6 [10]) *#4 MISSISSIPPI STATE (L, 10-1) *at Alabama (L, 9-10) JAX STATE (W, 8-7 [10]) #10 FLORIDA (W, 10-6 [7]) at #20 Georgia (W, 10-6 [14]) at #20 Georgia (W, 9-7) LSU (L, 6-9) at Samford (L, 1-6)  CODY GREENHII -FRESHMAN YEAR Opp (Res.) LONGWOOD (W, 6-0) GEORGIA STATE (W, 3-2) BRYANT (W, 13-4) at #15 South Alabama (W, 7-6) BYU (W, 9-5) at UAB (W, 11-8) NORTHEASTERN (L, 2-1)	W	1.0 4.0 5.0 0.2 1.1 3.1 2.2 1.0 2.2 3.1 1.0 EER A	1 1 1 8 5 5 2 2 2 7 7 9 4 3 3 0 3 2 2 2 2 3 3 1 0 0 0 0 0 0 0 0 0 0 0 0 0 0 0 0 0	1	20 0 0 2 4 5 1 1 9 0 0 0 0 0 0 0 0 0 0 0 0 0 0 0 0 0	1 3.18 0 5.28 0 4.87 0 9.27 0 9.27 0 8.06 0 7.94 1 7.59 0 7.13 0 6.94 ERA 0.00 0.00 0.00 0.07	16 202' 71 Date 86 2/21 44 2/28 29 3/7 55 3/14 43 3/21 16 3/27 29 4/13 51 4/21 12 5/12  NP Date 23 4/21 66 39 26 2019 48 Date	- FRESHMAN YEAR Opp (Res.) PRESBYTERIAN (W, 2-1 [10]) vs. Texas A&M (W, 6-1) #18 BOSTON COLLEGE (L, 9-11 [10] LITTLE ROCK (L, 6-12) at #4 Ole Miss (L, 11-19) KENTUCKY (L, 4-6) at #20 Georgia Tech (W, 7-3) JAX STATE (W, 8-7 [10]) at Samford (L, 1-6)  NATE LARUE'S - SOPHOMORE YEAR Opp (Res.) JAX STATE (W, 8-7 [10])  WILL MORRISON - FRESHMAN YEAR Opp (Res.) GEORGIA SOUTHERN (L, 5-7)	DEC Q W	S IP 1.0 1.0 1.0 1.0 1.0 1.0 1.0 1.0 1.0 1.0	H R 0 0 0 1 1 1 4 5 3 4 2 3 0 0 1 1 1 0 0 2 1 PEAR. H R 1 1 1 APPEA 2 2 2	ER 0 1 5 4 2 0 1 1 0 1 1 MANCE:  ER 1 RANCE:  ER 2	0 2 1 2 0 0 1 0 0 0 1 0 0 0 1 0 0 0 1 0 0 0 1 0 0 0 1 0 0 0 0 1 0	2 0 2 0 0 0 0 0 1 0 1 0 1 0 1 0 1 1 0 1 1 1	0.00 4.50 20.25 30.00 36.00 27.00 21.94 19.89 ERA 9.00	12 29 30 20 22 10 15 9 23 NP
3/16 3/19 3/27 4/3 4/11 4/17 4/21 4/25 4/30 5/1 5/7 5/12 2018 2/16 2/20 2/24 2/27 3/3 3/6	at Lipscomb (W, 9-7) at #4 Ole Miss (L, 0-1) *KENTUCKY (L, 4-6) *at #1 Arkansas (L, 5-6 [10]) *#4 MISSISSIPPI STATE (L, 10-1 *at Alabama (L, 9-10) JAX STATE (W, 8-7 [10]) #10 FLORIDA (W, 10-8 [7]) at #20 Georgia (W, 10-6 [14]) at #20 Georgia (W, 9-7) LSU (L, 6-9) at Samford (L, 1-6)  CODY GREENHII FRESHMAN YEAR Opp (Res.) LONGWOOD (W, 6-0) GEORGIA STATE (W, 3-2) BRYANT (W, 13-4) at #15 South Alabama (W, 7-6) BYU (W, 9-5) at UAB (W, 11-8)	W	1.0 4.0 5.0 0.2 1.1 1.0 2.2 3.1 1.0 EEER A	1 1 1 8 5 5 2 2 2 7 7 9 4 3 3 0 3 3 2 2 0 0 3 3 2 1 0 0 0 0 0 0 0 0 0 0 0 0 0 0 0 0 0 0	1	2	1 3.18 0 5.28 0 4.87 0 9.27 0 8.06 0 7.94 0 7.67 1 7.59 0 6.94 ERA 0.00 0.00 0.00 0.00 0.07 0.66	16 202: 71 Date 86 2/21 44 2/28 29 3/7 55 3/14 43 3/27 16 3/27 29 4/13 17 5/12 12 5/12  NP Date 23 4/21 66 39 26 2015 48 Date 20 2/16	- FRESHMAN YEAR Opp (Res.) PRESBYTERIAN (W, 2-1 [10]) vs. Texas A&M (W, 6-1) #18 BOSTON COLLEGE (L, 9-11 [10] LITTLE ROCK (L, 6-12) at #4 Ole Miss (L, 11-19) KENTUCKY (L, 4-6) at #20 Georgia Tech (W, 7-3) JAX STATE (W, 8-7 [10]) at Samford (L, 1-6)  NATE LARUE'S - SOPHOMORE YEAR Opp (Res.) JAX STATE (W, 8-7 [10])  WILL MORRISON - FRESHMAN YEAR Opp (Res.) GEORGIA SOUTHERN (L, 5-7) ALABAMA A&M (W, 10-1)	DEC Q W	S IP - 1.0 - 1.0 - 0.2 - 0.1 - 1.0 - 0.1 - 1.0 - 0.1 - 1.0 -	H R 0 0 0 1 1 1 4 5 3 4 2 3 0 0 1 1 1 0 0 2 1 PEAR. H R 1 1 1 APPEA 2 2 2	ER 0 1 5 4 2 0 1 1 0 1 1	0 2 1 2 0 0 1 0 1 0 0 1 0 0 1 0 0 1 0 0 1 0 0 1 0 0 1 0 0 1 0	2 0 0 2 0 0 0 0 0 0 0 0 0 0 0 0 0 0 0 0	0.00 4.50 20.25 30.00 36.00 27.00 27.00 21.94 19.89 ERA 9.00	12 29 30 20 22 10 15 9 23 NP 17
3/16 3/19 3/27 4/3 4/11 4/17 4/21 4/25 4/30 5/1 5/7 5/12 2018 Date 2/16 2/20 2/24 2/27 3/3 3/6 3/10	at Lipscomb (W, 9-7) at #4 Ole Miss (L, 0-1) *KENTUCKY (L, 4-6) *at #1 Arkansas (L, 5-6 [10]) *#4 MISSISSIPPI STATE (L, 10-1) *at Alabama (L, 9-10) JAX STATE (W, 8-7 [10]) #10 FLORIDA (W, 10-6 [7]) at #20 Georgia (W, 10-6 [14]) at #20 Georgia (W, 9-7) LSU (L, 6-9) at Samford (L, 1-6)  CODY GREENHII -FRESHMAN YEAR Opp (Res.) LONGWOOD (W, 6-0) GEORGIA STATE (W, 3-2) BRYANT (W, 13-4) at #15 South Alabama (W, 7-6) BYU (W, 9-5) at UAB (W, 11-8) NORTHEASTERN (L, 2-1)	W	1.0 4.0 5.0 0.2 1.1 1.0 2.2 3.1 1.0 EEER A	1 1 1 8 5 5 2 2 2 7 7 9 4 3 0 3 3 2 2 2 0 0 3 3 2 2 1 0 0 0 0 0 0 0 0 0 0 0 0 0 0 0 0 0	1 ( 1 5 2 2 9 9 3 1 ( 1 6 2 1 1 1 1 1 1 1 1 1 1 1 1 1 1 1 1 1	2	1 3.18 0 5.28 0 4.87 0 9.27 0 8.06 0 7.94 0 7.67 1 7.59 0 7.13 0 6.94 ERA 0.00 0.00 0.00 0.00 0.77 0.66 0.49	16 202: 71 Date 86 2/21 44 2/28 29 3/7 55 3/14 43 3/21 29 4/13 51 4/21 12 5/12  NP Date 23 4/21 66 39 26 2019 48 Date 20 2/16 59 2/19	- FRESHMAN YEAR Opp (Res.) PRESBYTERIAN (W, 2-1 [10]) vs. Texas A&M (W, 6-1) #18 BOSTON COLLEGE (L, 9-11 [10] LITTLE ROCK (L, 6-12) at #4 Ole Miss (L, 11-19) KENTUCKY (L, 4-6) at #20 Georgia Tech (W, 7-3) JAX STATE (W, 8-7 [10]) at Samford (L, 1-6)  NATE LARUE'S - SOPHOMORE YEAR Opp (Res.) JAX STATE (W, 8-7 [10])  WILL MORRISON - FRESHMAN YEAR Opp (Res.) GEORGIA SOUTHERN (L, 5-7) ALABAMA A&M (W, 10-1)	DEC Q	S IP 1.0 1.0 1.0 1.0 1.0 1.0 1.0 1.0 1.0 1.0	H R 0 0 0 1 1 1 4 5 3 4 4 5 5 6 6 6 6 6 6 6 6 6 6 6 6 6 6 6 6	ER 0 1 5 4 2 0 1 1 0 1 1 MANCE:  ER 1 ER 2 0 1 1	0 2 1 2 0 0 0 1 1 0 0 0 0 0 0 0 0 0 0 0	2 0 0 2 0 0 0 0 0 0 0 0 0 0 0 0 0 0 0 0	0.00 4.50 20.25 30.00 36.00 27.00 27.00 21.94 19.89 ERA 9.00	12 29 30 20 22 10 15 9 23 NP 17
3/16 3/19 3/27 4/3 4/11 4/17 4/21 4/25 4/30 5/1 5/7 5/12 2018 Date 2/16 2/20 2/24 2/27 3/3 3/6 3/10 4/3	at Lipscomb (W, 9-7) at #4 Ole Miss (L, 0-1) *KENTUCKY (L, 4-6) *at #1 Arkansas (L, 5-6 [10]) *#4 MISSISSIPPI STATE (L, 10-1) *at Alabama (L, 9-10) JAX STATE (W, 8-7 [10]) #10 FLORIDA (W, 10-8 [7]) at #20 Georgia (W, 10-6 [14]) at #20 Georgia (W, 9-7) LSU (L, 6-9) at Samford (L, 1-6)  CODY GREENHII -FRESHMAN YEAR Opp (Res.) LONGWOOD (W, 6-0) GEORGIA STATE (W, 3-2) BRYANT (W, 13-4) at #15 South Alabama (W, 7-6) BYU (W, 9-5) at UAB (W, 11-8) NORTHEASTERN (L, 2-1) ALABAMA A&M (W, 19-5)	W	1.0 4.0 5.0 0.2 1.1 1.1 2.2 1.0 2.2 3.1 1.0 EER Al 1.0 2.0 2.0 4.2 4.2 4.2 1.0	1 1 1 8 8 5 2 2 2 7 9 3 3 3 0 3 2 2 2 0 3 3 2 3 1 0 0 0 0 0 0 0 0 0 0 0 0 0 0 0 0 0 0	1 ( 1 5 2 2 9 9 3 1 ( 1 6 2 1 1 1 1 1 1 1 1 1 1 1 1 1 1 1 1 1	20 0 0 2 4 1 1 1 1 1 1 1 1 1 1 1 1 1 1 1 1 1 1	1 3.18 0 5.28 0 4.87 0 9.27 0 8.06 0 7.94 0 7.67 1 7.59 0 7.13 0 6.94 ERA 0.00 0.00 0.00 0.07 0.69 0.47	16 202' 71 Date 86 2/21 44 2/28 29 3/7 55 3/14 43 3/21 16 3/27 29 4/13 51 4/21 12 5/12  NP Date 23 4/21 66 39 26 2015 48 Date 20 2/16 59 2/19 15 2/24	- FRESHMAN YEAR Opp (Res.) PRESBYTERIAN (W, 2-1 [10]) vs. Texas A&M (W, 6-1) #18 BOSTON COLLEGE (L, 9-11 [10] LITTLE ROCK (L, 6-12) at #4 Ole Miss (L, 11-19) KENTUCKY (L, 4-6) at #20 Georgia Tech (W, 7-3) JAX STATE (W, 8-7 [10]) at Samford (L, 1-6)  NATE LARUE'S - SOPHOMORE YEAR Opp (Res.) JAX STATE (W, 8-7 [10])  WILL MORRISON - FRESHMAN YEAR Opp (Res.) GEORGIA SOUTHERN (L, 5-7) ALABAMA A&M (W, 10-1) at UCF (W, 13-9) UT MARTIN (W, 2-0)	DEC Q W	S IP 1.0 1.0 1.0 1.0 1.0 1.0 1.0 1.0 1.0 1.0	H R 0 0 0 1 1 1 4 5 3 4 3 0 0 0 1 1 1 0 0 0 2 1 1 1 1 1 1 1 1 1 1	ER 0 1 5 4 2 0 1 1 0 1 1 MANCE:  ER 1 ER 2 0 1 1 0 1 1 MANCE:	0 2 1 2 0 0 0 1 1 0 0 0 0 0 0 0 0 0 0 0	2 0 0 0 0 0 0 0 0 0 0 0 0 0 0 0 0 0 0 0	0.00 4.50 20.25 30.00 27.00 27.00 21.94 19.89 ERA 9.00	12 29 30 20 22 10 15 9 23 NP 17
3/16 3/19 3/27 4/3 4/11 4/17 4/21 4/25 4/30 5/1 5/7 5/12 2018 Date 2/20 2/24 2/27 3/3 3/6 3/10 4/3 4/8	at Lipscomb (W, 9-7) at #4 Ole Miss (L, 0-1) *KENTUCKY (L, 4-6) *at #1 Arkansas (L, 5-6 [10]) *#4 MISSISSIPPI STATE (L, 10-1) *at Alabama (L, 9-10) JAX STATE (W, 8-7 [10]) #10 FLORIDA (W, 10-8 [7]) at #20 Georgia (W, 10-6 [14]) at #20 Georgia (W, 9-7) LSU (L, 6-9) at Samford (L, 1-6)  CODY GREENHII FRESHMAN YEAR Opp (Res.) LONGWOOD (W, 6-0) GEORGIA STATE (W, 3-2) BRYANT (W, 13-4) at #15 South Alabama (W, 7-6) BYU (W, 9-5) at UAB (W, 11-8) NORTHEASTERN (L, 2-1) ALABAMA A&M (W, 19-5) at #5 Arkansas (L, 5-4) MISSISSIPPI STATE (W, 7-5)	W	1.0 4.0 5.0 0.2 1.1 1.1 2.2 1.0 2.2 3.1 1.0 EER Al 1.0 2.0 2.0 4.2 4.2 4.2 1.0	1 1 1 1 8 8 5 2 2 2 7 9 4 3 3 0 3 3 2 2 2 0 3 3 2 3 1 1 0 0 0 0 0 0 0 0 0 0 0 0 0 0 0 0 0	1	20 0 0 2 4 1 1 1 1 1 1 1 1 1 1 1 1 1 1 1 1 1 1	1 3.18 0 5.28 0 4.87 0 9.27 0 9.27 0 8.06 0 7.94 1 7.59 0 7.13 0 6.94 ERA 0.00 0.00 0.00 0.77 0.66 0.47 0.86	16 202: 71 Date 86 2/21 44 2/28 29 3/7 55 3/14 43 3/21 16 3/27 29 4/13 51 4/21 12 5/12  NP Date 23 4/21 66 39 26 2019 48 Date 20 2/16 59 2/19 15 2/26 33 3/6	- FRESHMAN YEAR	DEC Q W	S  P   1.0	H R 0 0 0 1 1 1 4 5 3 4 3 0 0 0 1 1 1 0 0 0 2 1 1 1 1 1 1 1 1 1 1	ER 0 1 5 4 2 0 1 1 0 1 1 ER 2 0 1 1 0 1 1 ER 2 0 1 1 0 1 1 1 1 1 1 1 1 1 1 1 1 1 1 1	0 2 1 2 0 0 0 1 1 0 0 0 0 0 0 0 0 0 0 0	2 0 0 0 0 0 0 0 0 0 0 0 0 0 0 0 0 0 0 0	0.00 4.50 20.25 30.00 27.00 27.00 21.94 19.89 ERA 9.00 ERA 54.00 7.71 6.23 5.40	12 29 30 20 22 10 15 9 23 NP 17
3/16 3/19 3/27 4/3 4/11 4/17 4/25 4/30 5/1 5/7 5/12 2018 Date 2/16 2/20 2/24 2/27 3/3 3/6 3/10 4/3 4/8 4/15	at Lipscomb (W, 9-7) at #4 Ole Miss (L, 0-1) *KENTUCKY (L, 4-6) *at #1 Arkansas (L, 5-6 [10]) *#4 MISSISSIPPI STATE (L, 10-1 *at Alabama (L, 9-10) JAX STATE (W, 8-7 [10]) #10 FLORIDA (W, 10-8 [7]) at #20 Georgia (W, 10-6 [14]) at #20 Georgia (W, 9-7) LSU (L, 6-9) at Samford (L, 1-6)  CODY GREENHII FRESHMAN YEAR Opp (Res.) LONGWODD (W, 6-0) GEORGIA STATE (W, 3-2) BRYANT (W, 13-4) at #15 South Alabama (W, 7-6) BYU (W, 9-5) at UAB (W, 11-8) NORTHEASTERN (L, 2-1) ALABAMA A&M (W, 19-5) at #5 Arkansas (L, 5-4) MISSISSIPPI STATE (W, 7-5) at Alabama (W, 5-0)	W	1.0 4.0 5.0 0.2 1.1 3.1 2.2 1.0 2.2 2.2 3.1 1.0 EER AI 1.0 2.0 2.1 2.0 4.2 1.0 4.2 1.0 1.0 1.2 2.0 2.1 2.0 2.1 2.0 2.0 2.1 2.0 2.0 2.0 2.0 2.0 2.0 2.0 2.0 2.0 2.0	1 1 1 1 8 8 5 2 2 2 7 4 3 3 0 0 3 3 2 2 0 0 3 3 1 0 0 0 0 0 0 0 0 0 0 0 0 0 0 0	1	50 0 2 4 5 1 9 0 0 0 3 1 0 0 0 3 0 4 1 1 55 50 HR 0 0 4 0 4 0 4 0 4 0 4 0 4 0 4 0 4 0 4 0	1 3.18 0 5.28 0 4.87 0 9.27 0 9.27 0 8.06 0 7.94 1 7.59 0 7.13 0 6.94 ERA 0.00 0.00 0.00 0.00 0.07 0.66 0.49 0.49	16 202: 71 Date 86 2/21 44 2/28 29 3/7 55 3/14 43 3/21 16 3/27 29 4/13 51 4/2: 12 5/12  NP Date 23 4/21 66 39 26 2019 48 Date 20 2/16 59 2/19 15 2/24 33 3/6 78 3/19	- FRESHMAN YEAR Opp (Res.) PRESBYTERIAN (W, 2-1 [10]) vs. Texas A&M (W, 6-1) #18 BOSTON COLLEGE (L, 9-11 [10] LITTLE ROCK (L, 6-12) at #4 Ole Miss (L, 11-19) KENTUCKY (L, 4-6) at #20 Georgia Tech (W, 7-3) JAX STATE (W, 8-7 [10]) at Samford (L, 1-6)  NATE LARUE'S - SOPHOMORE YEAR Opp (Res.) JAX STATE (W, 8-7 [10])  ***PRESHMAN YEAR Opp (Res.) GEORGIA SOUTHERN (L, 5-7) ALABAMA A&M (W, 10-1) at UCF (W, 13-9) UT MARTIN (W, 2-0) at #4 Mississippi State (L, 15-20)	DEC Q	S  P   1.0	H R 0 0 0 1 1 1 1 4 5 5 5 5 5 5 5 5 5 5 5 5 5 5 5	ER 0 1 5 4 2 0 1 1 0 1 1	0 2 0 0 0 1 0 0 0 0 0 0 0 0 0 0 0 0 0 0	2 0 0 0 0 0 0 0 0 0 0 0 0 0 0 0 0 0 0 0	0.00 4.50 20.25 36.00 27.00 27.00 21.94 19.89 ERA 9.00 ERA 54.00 7.71 6.23 5.40 5.14	12 29 30 20 22 10 15 9 23 NP 17
3/16 3/19 3/27 4/3 4/11 4/17 4/21 4/25 4/30 5/1 5/7 5/12 2/16 2/20 2/24 2/27 3/3 3/6 3/10 4/3 4/8 4/15 4/27 5/5	at Lipscomb (W, 9-7) at #4 Ole Miss (L, 0-1) *KENTUCKY (L, 4-6) *at #1 Arkansas (L, 5-6 [10]) *#4 MISSISSIPPI STATE (L, 10-1) *at Alabama (L, 9-10) JAX STATE (W, 8-7 [10]) #10 FLORIDA (W, 10-8 [7]) at #20 Georgia (W, 10-6 [14]) at #20 Georgia (W, 9-7) LSU (L, 6-9) at Samford (L, 1-6)  CODY GREENHII -FRESHMAN YEAR Opp (Res.) LONGWOOD (W, 6-0) GEORGIA STATE (W, 3-2) BRYANT (W, 13-4) at #15 South Alabama (W, 7-6) BYU (W, 9-5) at UAB (W, 11-8) NORTHEASTERN (L, 2-1) ALABAMA A&M (W, 19-5) at #5 Arkansas (L, 5-4) MISSISSIPPI STATE (W, 7-5) at #1 Florida (W, 11-5) #17 VANDERBILT (W, 11-5)	W	1.0 4.0 5.0 0.2 1.1 3.1 1.0 1.0 1.0 1.0 1.0 1.0 1.0 1.0 1.0 1	1 1 1 1 8 8 5 2 2 7 4 9 3 3 0 0 3 3 2 2 0 0 0 0 0 0 0 0 0 0 0 0	1	20 0 0 2 4 1 1 1 1 1 1 1 1 1 1 1 1 1 1 1 1 1 1	1 3.18 0 5.28 0 4.87 0 9.27 0 8.06 0 7.94 0 7.67 1 7.59 0 7.13 0 6.94 ERA 0.00 0.00 0.00 0.77 0.66 0.47 0.86 1.42 1.57	16 202: 71 Date 86 2/21 86 2/21 44 2/28 29 3/7 55 3/14 43 3/21 16 3/27 29 4/13 51 4/21 12 5/12  NP Date 23 4/21 66 39 26 2015 48 Date 20 2/16 59 2/19 15 2/24 33 3/6 78 3/19 38 3/24 44 4/2	- FRESHMAN YEAR Opp (Res.) PRESBYTERIAN (W, 2-1 [10]) vs. Texas A&M (W, 6-1) #18 BOSTON COLLEGE (L, 9-11 [10] LITTLE ROCK (L, 6-12) at #4 Ole Miss (L, 11-19) KENTUCKY (L, 4-6) at #20 Georgia Tech (W, 7-3) JAX STATE (W, 8-7 [10]) at Samford (L, 1-6)  NATE LARUE'S - SOPHOMORE YEAR Opp (Res.) JAX STATE (W, 8-7 [10])  WILL MORRISON - FRESHMAN YEAR Opp (Res.) GEORGIA SOUTHERN (L, 5-7) ALABAMA A&M (W, 10-1) at UCF (W, 13-9) UT MARTIN (W, 2-0) at #4 Mississippi State (L, 15-20) vs. Alabama (L, 3-6) GEORGIA TECH (L, 3-9)	DEC Q W	S   P   1.0	H R R 0 0 0 1 1 1 1 1 1 1 1 0 0 0 1 1 1 1	ER 0 1 5 4 2 2 0 1 1 0 1 1	0 2 2 1 1 0 0 1 1 1 0 1 1 1 1 1 1 1 1 1	2 0 0 0 0 0 0 0 0 0 0 0 0 0 0 0 0 0 0 0	0.00 4.50 20.25 30.00 27.00 27.94 19.89 ERA 9.00 ERA 54.00 7.71 6.23 5.40 5.14 4.91 6.14 5.29	12 29 30 20 22 10 15 9 23 NPP 17 NPP 8 40 23 21 22 1 4 24
3/16 3/19 3/27 4/3 4/11 4/17 4/21 4/25 4/30 5/1 5/7 5/12 2/16 2/20 2/24 2/27 3/3 3/6 3/10 4/3 4/8 4/15 4/21 4/27 5/5 5/12	at Lipscomb (W, 9-7) at #4 Ole Miss (L, 0-1) *KENTUCKY (L, 4-6) *at #1 Arkansas (L, 5-6 [10]) *#4 MISSISSIPPI STATE (L, 10-1) *at Alabama (L, 9-10) JAX STATE (W, 8-7 [10]) #10 FLORIDA (W, 10-8 [7]) at #20 Georgia (W, 10-6 [14]) at #20 Georgia (W, 9-7) LSU (L, 6-9) at Samford (L, 1-6)  CODY GREENHII -FRESHMAN YEAR Opp (Res.) LONGWOOD (W, 6-0) GEORGIA STATE (W, 3-2) BRYANT (W, 13-4) at #15 South Alabama (W, 7-6) BYU (W, 9-5) at UAB (W, 11-8) NORTHEASTERN (L, 2-1) ALABAMA A&M (W, 19-5) at #5 Arkansas (L, 5-4) MISSISSIPPI STATE (W, 7-5) at #1 Florida (W, 11-5) #17 VANDERBILT (W, 11-5) at #5 Ole Miss (L, 10-3)	W	1.0 4.0 5.0 0.2 1.1 3.1 2.2 1.0 2.2 3.1 1.0 EEER Al 2.0 2.0 3.1 2.0 0.1 2.0 1.2 4.1 2.0 2.0 2.0 3.1 4.2 3.1 4.	1 1 1 1 8 8 5 2 2 2 7 4 9 3 3 0 0 3 3 2 2 0 0 0 0 0 0 0 0 0 0 0 0	1	20 0 0 2 4 4 5 1 9 0 0 0 3 1 1 0 0 0 0 4 0 0 4 0 0 4 0 0 1 0 0 5 0 0 4 0 0 0 5 0 0 0 3 0 0 0 0 0 0 0 0 0 0 0 0	1 3.18 0 5.28 0 4.87 0 9.27 0 9.27 0 8.06 0 7.94 1 7.59 0 7.13 0 6.94 ERA 0.00 0.00 0.00 0.77 0.66 0.49 0.47 0.86 1.42 1.32 1.51 1.56	16 202: 71 Date 86 2/21 44 2/28 29 3/7 55 3/14 43 3/21 16 3/27 29 4/13 51 4/21 12 5/12  NP Date 23 4/21 66 39 26 2019 48 Date 20 2/16 59 2/19 31 3/26 78 3/19 38 3/24 41 4/2 69 4/6	- FRESHMAN YEAR Opp (Res.) PRESBYTERIAN (W, 2-1 [10]) vs. Texas A&M (W, 6-1) #18 BOSTON COLLEGE (L, 9-11 [10] LITTLE ROCK (L, 6-12) at #4 Ole Miss (L, 11-19) KENTUCKY (L, 4-6) at #20 Georgia Tech (W, 7-3) JAX STATE (W, 8-7 [10]) at Samford (L, 1-6)  NATE LARUE'S - SOPHOMORE YEAR Opp (Res.) JAX STATE (W, 8-7 [10])  WILL MORRISON - FRESHMAN YEAR Opp (Res.) GEORGIA SOUTHERN (L, 5-7) ALABAMA A&M (W, 10-1) at UCF (W, 13-9) UT MARTIN (W, 2-0) at UAB (W, 13-5) at #4 Mississippi State (L, 15-20) vs. Alabama (L, 3-6) GEORGIA TECH (L, 3-9) #9 ARKANSAS (L, 0-8)	DEC Q W	S IP - 1.0 - 0.2 - 0.1 - 1.0 - 0.1 - 1.0 - 1.1 - 3.0	H R R 0 0 0 1 1 1 1 1 4 5 5 6 1 1 1 1 1 0 0 0 2 1 1 1 1 1 1 1 0 0 0 0	ER 0 1 0 1 1	0 2 0 0 0 0 0 0 0 0 0 0 0 0 0 0 0 0 0 0	2 0 0 2 0 0 0 0 0 0 0 0 0 0 0 0 0 0 0 0	0.00 4.50 20.25 36.00 27.00 21.94 19.89 ERA 9.00 ERA 54.00 7.71 6.23 5.40 5.14 4.91 6.14 5.29 5.40	12 29 30 22 10 15 9 23 NP 17 NP 8 40 23 21 22 1 4 4 24 50
3/16 3/19 3/27 4/3 4/11 4/17 4/21 4/25 4/30 5/1 5/7 5/12 2018 Date 2/20 2/24 2/27 3/3 3/6 3/10 4/3 4/3 4/15 4/21 4/27 5/5 5/12	at Lipscomb (W, 9-7) at #4 Ole Miss (L, 0-1) *KENTUCKY (L, 4-6) *at #1 Arkansas (L, 5-6 [10]) *#4 MISSISSIPPI STATE (L, 10-1) *at Alabama (L, 9-10) JAX STATE (W, 8-7 [10]) #10 FLORIDA (W, 10-8 [7]) at #20 Georgia (W, 10-6 [14]) at #20 Georgia (W, 9-7) LSU (L, 6-9) at Samford (L, 1-6)  CODY GREENHII FRESHMAN YEAR Opp (Res.) LONGWODD (W, 6-0) GEORGIA STATE (W, 3-2) BRYANT (W, 13-4) at #15 South Alabama (W, 7-6) BYU (W, 9-5) at UAB (W, 11-8) NORTHEASTERN (L, 2-1) ALABAMA A&M (W, 19-5) at #5 Arkansas (L, 5-4) MISSISSIPPI STATE (W, 7-5) at Alabama (W, 5-0) at #1 Florida (W, 11-5) #17 VANDERBILT (W, 11-5) at #5 Ole Miss (L, 10-3) LSU (W, 11-4)	W	1.0 4.0 5.0 0.2 1.1 3.1 2.2 1.0 2.2 3.1 1.0 EER AI 1.0 2.0 2.1 1.0 1.2 4.1 1.2 2.0 2.3 3.1 1.0 1.2 4.1 1.2 3.0 3.1 3.1 3.1 3.1 3.1 3.1 3.1 3.1 3.1 3.1	1 1 1 1 1 8 8 5 2 2 2 7 4 9 3 3 0 0 3 3 2 2 0 0 0 0 0 0 0 0 0 0 0 0	1	SO HR  SO HR  O 0  4 0  4 0  4 0  1 0  4 0  5 0  1 0  4 0  4 0  5 0  1 0  4 0  1 0  3 0  4 0  1 0  3 0  4 0  1 0  5 0  4 0  5 0  6 0  7 0  8 0  8 0  9 0  9 0  1 0  9 0  1 0  1 0  1 0  1	1 3.18 0 5.28 0 4.87 0 9.27 0 9.27 0 8.06 0 7.94 0 7.67 1 7.59 0 6.94 ERA 0.00 0.00 0.00 0.00 0.07 0.66 0.49 0.49 0.47 1.67 1.56 1.45	16 202: 71 Date 86 2/21 44 2/28 29 3/7 55 3/14 43 3/21 16 3/27 29 4/13 51 4/2: 12 5/12  NP Date 23 4/21 66 39 26 2015 48 Date 20 2/16 59 2/19 15 2/24 33 3/6 78 3/19 38 3/26 81 3/26 69 4/6 39 4/9	- FRESHMAN YEAR Opp (Res.) PRESBYTERIAN (W, 2-1 [10]) vs. Texas A6M (W, 6-1) #18 BOSTON COLLEGE (L, 9-11 [10] LITTLE ROCK (L, 6-12) at #4 Ole Miss (L, 11-19) KENTUCKY (L, 4-6) at #20 Georgia Tech (W, 7-3) JAX STATE (W, 8-7 [10]) at Samford (L, 1-6)  NATE LARUE'S - SOPHOMORE YEAR Opp (Res.) JAX STATE (W, 8-7 [10])  ***FRESHMAN YEAR Opp (Res.) GEORGIA SOUTHERN (L, 5-7) ALABAMA A6M (W, 10-1) at UCF (W, 13-9) UT MARTIN (W, 2-0) at #4 Mississippi State (L, 15-20) vs. Alabama (L, 3-6) GEORGIA TECH (L, 3-9) #9 ARKANSAS (L, 0-8) JACKSONVILLE STATE (L, 6-11)	DEC Q W	S IP - 1.0 - 0.2 - 0.1 - 1.0 - 0.1 - 1.0 - 0.1 - 1.0 -	H R R 0 0 0 1 1 1 4 5 5 6 1 1 1 1 1 1 1 1 1 1 1 1 1 1 1 1 1	ER 0 1 1 5 4 2 0 1 1 0 1 1 1 1 1 1 1 1 1 1 1 1 1 1 1	0 2 2 2 2 2 2 2 2 2 2 2 2 2 2 2 2 2 2 2	2 0 0 0 0 0 0 0 0 0 0 0 0 0 0 0 0 0 0 0	0.00 4.50 20.25 36.00 27.00 27.00 21.94 19.89 ERA 9.00 54.00 7.71 6.23 5.40 4.91 6.14 5.29 5.40 4.30	12 29 30 22 10 15 9 23 NP 17 NP 17 NP 40 23 21 22 1 4 24 25 50 23
3/16 3/19 3/27 4/3 4/11 4/17 4/21 4/25 4/30 5/1 5/7 5/12 2018 Date 2/10 2/20 2/24 2/27 3/3 3/6 3/10 4/3 4/15 5/5 5/12 5/15 5/17 5/19	at Lipscomb (W, 9-7) at #4 Ole Miss (L, 0-1) *KENTUCKY (L, 4-6) *at #1 Arkansas (L, 5-6 [10]) *#4 MISSISSIPPI STATE (L, 10-1) *at Alabama (L, 9-10) JAX STATE (W, 8-7 [10]) #10 FLORIDA (W, 10-6 [7]) at #20 Georgia (W, 10-6 [14]) at #20 Georgia (W, 9-7) LSU (L, 6-9) at Samford (L, 1-6)  CODY GREENHII FRESHMAN YEAR Opp (Res.) LONGWOOD (W, 6-0) GEORGIA STATE (W, 3-2) BRYANT (W, 13-4) at #15 South Alabama (W, 7-6) BYU (W, 9-5) at UAB (W, 11-8) NORTHEASTERN (L, 2-1) ALABAMA A&M (W, 19-5) at #5 Arkansas (L, 5-4) MISSISSIPPI STATE (W, 7-5) at Alabama (W, 5-0) at #1 Florida (W, 11-5) #17 VANDERBILT (W, 11-5) at #5 Ole Miss (L, 10-3) LSU (W, 11-4) LSU (W, 11-4)	W	1.0 4.0 5.0 2.2 1.1 3.1 1.0 2.2 3.1 1.0 EER AI 1.0 2.0 2.2 3.1 1.0 2.0 2.0 3.1 1.2 4.1 2.2 5.0 6.3 3.1 4.2 2.3 3.1 4.2 2.3 3.1 4.2 2.3 3.1 4.2 2.3 3.1 4.2 2.3 3.1 4.2 3.3 3.3 3.1 4.2 3.3 3.3 3.3 4.2 3.3 3.3 3.3 3.3 3.3 3.3 3.3 3.3 3.3 3	1 1 1 1 1 8 8 5 2 2 2 7 4 4 3 3 0 0 3 3 2 2 2 3 3 1 0 0 0 0 0 0 0 0 0 0 0 0 0 0 0 0 0	1	20 0 0 2 4 1 5 1 9 0 0 0 3 1 1 0 0 0 1 1 0 0 1	1 3.18 0 5.28 0 4.87 0 9.27 0 8.06 0 7.94 0 7.94 1 7.59 0 7.13 0 6.94 ERA 0.00 0.00 0.00 0.00 0.77 0.66 1.42 1.51 1.51 1.55 1.51	16 202: 71 Date 86 2/21 86 2/21 44 2/28 29 3/7 55 3/14 43 3/21 29 4/13 51 4/21 12 5/12  NP 23 4/21 66 39 26 2015 48 Date 20 2/16 59 2/19 15 2/22 33 3/6 78 3/19 38 3/24 44 4/2 69 4/6 39 4/9 38 4/12	- FRESHMAN YEAR Opp (Res.) PRESBYTERIAN (W, 2-1 [10]) vs. Texas A6M (W, 6-1) #18 BOSTON COLLEGE (L, 9-11 [10] LITTLE ROCK (L, 6-12) at #4 Ole Miss (L, 11-19) KENTUCKY (L, 4-6) at #20 Georgia Tech (W, 7-3) JAX STATE (W, 8-7 [10]) at Samford (L, 1-6)  NATE LARUE'S - SOPHOMORE YEAR Opp (Res.) JAX STATE (W, 8-7 [10])  ***WILL MORRISON - FRESHMAN YEAR Opp (Res.) GEORGIA SOUTHERN (L, 5-7) ALABAMA A6M (W, 10-1) at UCF (W, 13-9) UT MARTIN (W, 2-0) at UAB (W, 13-5) at #4 Mississippi State (L, 15-20) vs. Alabama (L, 3-6) GEORGIA TECH (L, 3-9) #9 ARKANSAS (L, 0-8) JACKSONVILLE STATE (L, 6-11) at #12 Texas A6M (L, 0-4)	DEC Q	S   IP	H R R 2 3 3 4 4 2 1 1 1 1 1 1 1 1 1 1 1 1 1 1 1 1 1	ER 0 1 5 4 2 2 0 1 1 0 1 1	0 2 0 0 0 0 0 0 0 0 0 0 0 0 0 0 0 0 0 0	2 0 0 0 0 0 0 0 0 0 0 0 0 0 0 0 0 0 0 0	0.00 4.50 20.25 36.00 27.00 21.94 19.89 ERA 9.00 5.40 5.40 5.14 4.91 6.14 5.29 5.40 4.30 4.02	12 29 30 20 22 10 15 9 23 NP 17 NP 8 40 23 21 1 4 24 50 28 9
3/16 3/19 3/27 4/3 4/11 4/17 4/21 4/25 4/30 5/1 5/7 5/12 2018 Date 2/120 2/24 2/27 3/3 3/6 3/10 4/3 4/8 4/15 4/21 4/27 5/5 5/12 5/12 5/12 5/12	at Lipscomb (W, 9-7) at #4 Ole Miss (L, 0-1) *KENTUCKY (L, 4-6) *at #1 Arkansas (L, 5-6 [10]) *#4 MISSISSIPPI STATE (L, 10-1) *at Alabama (L, 9-10) JAX STATE (W, 8-7 [10]) #10 FLORIDA (W, 10-6 [7]) at #20 Georgia (W, 10-6 [14]) at #20 Georgia (W, 9-7) LSU (L, 6-9) at Samford (L, 1-6)  CODY GREENHII -FRESHMAN YEAR Opp (Res.) LONGWOOD (W, 6-0) GEORGIA STATE (W, 3-2) BRYANT (W, 13-4) at #15 South Alabama (W, 7-6) BYU (W, 9-5) at UAB (W, 11-8) NORTHEASTERN (L, 2-1) ALABAMA A&M (W, 19-5) at #5 Arkansas (L, 5-4) MISSISSIPPI STATE (W, 7-5) at Alabama (W, 5-0) at #1 Florida (W, 11-5) #17 VANDERBILT (W, 11-5) at #5 Ole Miss (L, 10-3) LSU (W, 11-4) LSU (W, 14-5) vs. Kentucky (W, 4-3[11])	W	1.0 4.0 5.0 0.2 1.1 3.1 1.0 1.0 1.0 1.0 1.0 1.0 1.0 1.0 1.0 1	1 1 1 1 8 8 5 2 2 2 7 4 9 3 3 0 0 3 3 2 2 2 0 0 0 0 0 0 0 0 0 0 0	1	20 0 0 2 4 1 1 1 1 1 1 1 1 1 1 1 1 1 1 1 1 1 1	1 3.18 0 5.28 0 4.87 0 9.27 0 8.06 0 7.94 0 7.67 1 7.59 0 7.13 0 6.94 ERA 0.00 0.00 0.00 0.77 0.69 0.47 0.86 1.42 1.51 1.56 1.45 1.59 1.49	16 202' 71 Date 86 2/21 86 2/21 44 2/28 29 3/7 55 3/14 43 3/21 16 3/27 29 4/13 51 4/21 12 5/12  NP Date 23 4/21 66 39 26 2015 48 Date 20 2/16 39 3/6 78 3/19 38 3/22 81 3/26 39 4/9 38 3/29 38 4/12 36 4/16	- FRESHMAN YEAR Opp (Res.) PRESBYTERIAN (W, 2-1 [10]) vs. Texas A&M (W, 6-1) #18 BOSTON COLLEGE (L, 9-11 [10] LITTLE ROCK (L, 6-12) at #4 Ole Miss (L, 11-19) KENTUCKY (L, 4-6) at #20 Georgia Tech (W, 7-3) JAX STATE (W, 8-7 [10]) at Samford (L, 1-6)  NATE LARUE'S - SOPHOMORE YEAR Opp (Res.) JAX STATE (W, 8-7 [10])  WILL MORRISON - FRESHMAN YEAR Opp (Res.) GEORGIA SOUTHERN (L, 5-7) ALABAMA A&M (W, 10-1) at UCF (W, 13-9) UT MARTIN (W, 2-0) at UAB (W, 13-5) at #4 Mississippi State (L, 15-20) vs. Alabama (L, 3-6) GEORGIA TECH (L, 3-9) #9 ARKANSAS (L, 0-8) JACKSONVILLE STATE (L, 6-11) at #16 Georgia Tech (L, 6-11)	DEC Q	S   P   P   C   C   C   C   C   C   C   C	H R R 0 0 0 1 1 1 1 1 1 1 4 5 5 3 4 4 2 3 3 1 1 1 1 0 0 0 1 1 1 1 1 1 1 1 1 1 1	ER 0 1 5 4 2 2 0 1 1 0 1 1	0 2 2 1 1 0 0 1 1 1 1 1 1 1 1 1 1 1 1 1	2 0 0 0 0 0 0 0 0 1 1 0 0 0 1 1 0 0 0 0	0.00 4.50 20.25 36.00 27.00 21.94 19.89 ERA 9.00 5.40 5.40 4.91 6.14 5.29 5.40 4.30 4.02 5.51	12 29 30 20 22 10 15 9 23 NP 17 NP 8 40 23 21 4 24 50 28 9 12
3/16 3/19 3/27 4/3 4/11 4/17 4/21 4/25 4/30 5/1 5/7 5/12 2/16 2/20 2/24 2/27 3/3 3/6 3/10 4/3 4/15 4/21 4/27 5/5 5/12 5/17 5/12 5/17 5/12	at Lipscomb (W, 9-7) at #4 Ole Miss (L, 0-1) *KENTUCKY (L, 4-6) *at #1 Arkansas (L, 5-6 [10]) *#4 MISSISSIPPI STATE (L, 10-1) *at Alabama (L, 9-10) JAX STATE (W, 8-7 [10]) #10 FLORIDA (W, 10-8 [7]) at #20 Georgia (W, 10-6 [14]) at #20 Georgia (W, 10-6 [14]) at #20 Georgia (W, 9-7) LSU (L, 6-9) at Samford (L, 1-6)  CODY GREENHII -FRESHMAN YEAR Opp (Res.) LONGWOOD (W, 6-0) GEORGIA STATE (W, 3-2) BRYANT (W, 13-4) at #15 South Alabama (W, 7-6) BYU (W, 9-5) at UAB (W, 11-8) NORTHEASTERN (L, 2-1) ALABAMA A&M (W, 19-5) at #5 Arkansas (L, 5-4) MISSISSIPPI STATE (W, 7-5) at #1 Florida (W, 11-5) #17 VANDERBILT (W, 11-5) #17 VANDERBILT (W, 11-5) at #5 Ole Miss (L, 10-3) LSU (W, 11-4) LSU (W, 14-5) vs. Kentucky (W, 4-3[11]) vs. #4 Ole Miss (L, 7-0)	W	1.0 4.0 5.0 0.2 1.1 3.1 1.0 1.0 1.0 1.0 1.0 1.0 1.0 1.0 1.0 1	1 1 1 1 1 8 8 5 2 2 2 7 4 9 3 3 0 0 3 3 2 2 2 0 0 0 0 0 0 0 0 0 0 0	1	20 0 0 2 4 4 5 1 9 0 0 0 3 1 1 0 0 0 1 1 0 0 0 1 1 0 0 0 1 1 0	1 3.18 0 5.28 0 4.87 0 9.27 0 8.06 0 7.94 1 7.67 1 7.59 0 6.94 ERA 0.00 0.00 0.00 0.77 0.66 0.47 0.86 1.42 1.32 1.67 1.51 1.56 1.45 1.59	16 202: 71 Date 86 2/21 86 2/21 44 2/28 29 3/7 55 3/14 43 3/21 16 3/27 29 4/13 51 4/21 12 5/12  NP Date 23 4/21 66 39 26 2019 48 Date 20 2/16 59 2/19 31 3/6 78 3/19 38 3/24 69 4/6 39 4/9 38 4/12 36 4/16 48 4/23	- FRESHMAN YEAR Opp (Res.) PRESBYTERIAN (W, 2-1 [10]) vs. Texas A&M (W, 6-1) #18 BOSTON COLLEGE (L, 9-11 [10] LITTLE ROCK (L, 6-12) at #4 Ole Miss (L, 11-19) KENTUCKY (L, 4-6) at #20 Georgia Tech (W, 7-3) JAX STATE (W, 8-7 [10]) at Samford (L, 1-6)  NATE LARUE'S - SOPHOMORE YEAR Opp (Res.) JAX STATE (W, 8-7 [10])  WILL MORRISON - FRESHMAN YEAR Opp (Res.) GEORGIA SOUTHERN (L, 5-7) ALABAMA A&M (W, 10-1) at UCF (W, 13-9) UT MARTIN (W, 2-0) at UAB (W, 13-5) at #4 Mississippi State (L, 15-20) vs. Alabama (L, 3-6) GEORGIA TECH (L, 3-9) #9 ARKANSAS (L, 0-8) JACKSONVILLE STATE (L, 6-11) at #12 Texas A&M (L, 0-4) at #16 Georgia Tech (L, 6-11) at Jacksonville State (W, 14-2)	DEC Q	S   IP   - 1.0	H R R 0 0 0 1 1 1 1 1 1 1 0 0 0 1 1 1 1 1	ER 0 1 0 1 1	0 2 1 2 0 0 1 1 0 0 0 1 1 0 0 0 0 0 0 1 1 0 0 0 1 1 0 0 0 1 1 0 0 0 0 1 1 0 0 0 1 1 0 0 0 1 1 0 0 0 0 1 1 0 0 0 0 0 0 0 1 1 0	2 0 0 2 0 0 0 0 0 0 0 0 0 0 0 0 0 0 0 0	0.00 4.50 20.25 36.00 27.00 21.94 19.89 ERA 9.00 ERA 9.00 54.00 7.71 6.23 5.40 5.14 4.91 6.14 4.91 6.14 4.91 6.29 5.40 4.30 4.30 4.30 4.55 5.82	12 29 30 22 10 15 9 23 NP 17 17 NP 8 40 23 21 22 1 4 4 50 28 9 9 12 15
3/16 3/19 3/27 4/3 4/11 4/17 4/21 4/25 4/30 5/1 5/7 5/12 2018 Date 2/20 2/24 2/27 3/3 3/6 3/10 4/3 4/8 4/15 5/15 5/17 5/19 5/22 5/25 6/3	at Lipscomb (W, 9-7) at #4 Ole Miss (L, 0-1) *KENTUCKY (L, 4-6) *at #1 Arkansas (L, 5-6 [10]) *#4 MISSISSIPPI STATE (L, 10-1 *at Alabama (L, 9-10) JAX STATE (W, 8-7 [10]) #10 FLORIDA (W, 10-8 [7]) at #20 Georgia (W, 10-6 [14]) at #20 Georgia (W, 9-7) LSU (L, 6-9) at Samford (L, 1-6)  CODY GREENHII FRESHMAN YEAR Opp (Res.) LONGWOOD (W, 6-0) GEORGIA STATE (W, 3-2) BRYANT (W, 13-4) at #15 South Alabama (W, 7-6) BYU (W, 9-5) at UAB (W, 11-8) NORTHEASTERN (L, 2-1) ALABAMA A&M (W, 19-5) at #5 Arkansas (L, 5-4) MISSISSIPPI STATE (W, 7-5) at Alabama (W, 5-0) at #1 Florida (W, 11-5) #17 VANDERBILT (W, 11-5) #17 VANDERBILT (W, 11-5) #18 Ole Miss (L, 10-3) LSU (W, 11-4) LSU (W, 14-5) vs. Kentucky (W, 4-3[11]) vs. #4 Ole Miss (L, 7-0) at #11 N.C. State (W, 15-7)	W	1.0 4.0 5.0 0.2 1.1 3.1 1.0 2.2 3.1 1.0 EEER Al 1.0 2.0 3.1 2.2 4.1 1.	1 1 1 1 1 8 8 5 2 2 2 7 4 9 3 3 0 0 3 3 2 2 0 0 0 0 0 0 0 0 0 0 0 0	1	50 0 0 0 0 0 0 0 0 0 0 0 0 0 0 0 0 0 0	1 3.18 0 5.28 0 4.87 0 9.27 0 9.27 0 8.06 0 7.94 1 7.59 0 7.13 0 6.94 ERA 0.00 0.00 0.00 0.00 0.77 0.66 0.49 0.47 0.47 1.51 1.56 1.45 1.59 1.76 2.11	16 202: 71 Date 86 2/21 86 2/21 44 2/28 29 3/7 55 3/14 43 3/27 29 4/13 51 4/21 12 5/12  NP Date 23 4/21 66 39 26 2019 48 Date 20 2/16 59 2/19 15 2/22 33 3/6 78 3/19 38 3/24 44 4/2 69 4/6 39 4/9 38 4/12 36 4/18 86 4/28	- FRESHMAN YEAR	DEC Q W	S IP - 1.0 - 0.2 - 0.1 - 1.0 - 0.1 - 1.0 -	H R R 0 0 0 1 1 1 1 4 5 5 6 6 6 6 6 6 6 6 6 6 6 6 6 6 6 6 6	ER 0 1 0 1 1	0 2 2 0 1 0 0 1 0 0 1 0 0 1 0 0 0 0 0 0	2 0 0 0 0 0 0 0 0 0 0 0 0 0 0 0 0 0 0 0	0.00 4.50 20.25 36.00 27.00 27.00 21.94 19.89 ERA 9.00 ERA 9.00 7.71 6.23 5.40 4.91 6.14 5.29 5.40 4.30 4.02 5.540	12 29 30 22 10 15 9 23 NP 17 NP 8 40 23 21 22 1 4 24 25 50 28 9 12 15
3/16 3/19 3/27 4/3 4/11 4/17 4/21 4/25 4/30 5/1 5/7 5/12 2018 Date 2/20 2/24 2/27 3/3 3/6 3/10 4/3 4/8 4/15 5/15 5/17 5/19 5/22 5/25 6/3	at Lipscomb (W, 9-7) at #4 Ole Miss (L, 0-1) *KENTUCKY (L, 4-6) *at #1 Arkansas (L, 5-6 [10]) *#4 MISSISSIPPI STATE (L, 10-1) *at Alabama (L, 9-10) JAX STATE (W, 8-7 [10]) #10 FLORIDA (W, 10-6 [7]) at #20 Georgia (W, 10-6 [14]) at #20 Georgia (W, 9-7) LSU (L, 6-9) at Samford (L, 1-6)  CODY GREENHII FRESHMAN YEAR Opp (Res.) LONGWOOD (W, 6-0) GEORGIA STATE (W, 3-2) BRYANT (W, 13-4) at #15 South Alabama (W, 7-6) BYU (W, 9-5) at UAB (W, 11-8) NORTHEASTERN (L, 2-1) ALABAMA A&M (W, 19-5) at #5 Arkansas (L, 5-4) MISSISSIPPI STATE (W, 7-5) at #1 Florida (W, 11-5) #17 VANDERBILT (W, 11-5) at #5 Ole Miss (L, 10-3) LSU (W, 11-4) LSU (W, 14-5) vs. #4 Ole Miss (L, 7-0) at #11 N.C. State (W, 15-7) vs. #1 Florida (W, 3-2)	W	1.0 4.0 5.0 1.1 1.0 1.0 1.0 1.0 1.0 1.0 1.0 1	1 1 1 1 1 1 1 1 1 1 1 1 1 1 1 1 1 1 1	1	20 0 0 2 4 1 5 1 9 0 0 0 3 1 1 0 0 0 1 1 0 0 1	1 3.18 0 5.28 0 4.87 0 9.27 0 8.06 0 7.94 0 7.94 0 7.13 0 6.94 ERA 0.00 0.00 0.00 0.00 0.07 0.66 0.47 0.86 1.42 1.51 1.51 1.55 1.49 1.75 1.49 1.76 2.11 2.16	16 202: 71 Date 86 2/21 86 2/21 44 2/28 29 3/7 55 3/14 43 3/21 16 3/25 29 4/13 51 4/21 12 5/12  NP 23 4/21 666 39 26 2015 48 Date 20 2/16 59 2/19 15 2/22 33 3/6 78 3/19 38 3/26 44 4/2 69 4/6 39 4/9 38 4/12 36 4/16 48 4/22 4/26 4/26 4/26	- FRESHMAN YEAR Opp (Res.) PRESBYTERIAN (W, 2-1 [10]) vs. Texas A&M (W, 6-1) #18 BOSTON COLLEGE (L, 9-11 [10] LITTLE ROCK (L, 6-12) at #4 Ole Miss (L, 11-19) KENTUCKY (L, 4-6) at #20 Georgia Tech (W, 7-3) JAX STATE (W, 8-7 [10]) at Samford (L, 1-6)  NATE LARUE'S - SOPHOMORE YEAR Opp (Res.) JAX STATE (W, 8-7 [10])  ***WILL MORRISON - FRESHMAN YEAR Opp (Res.) GEORGIA SOUTHERN (L, 5-7) ALABAMA A&M (W, 10-1) at UCF (W, 13-9) UT MARTIN (W, 2-0) at UAB (W, 13-5) at #4 Mississippi State (L, 15-20) vs. Alabama (L, 3-6) GEORGIA TECH (L, 3-9) #9 ARKANSAS (L, 0-8) JACKSONVILLE STATE (L, 6-11) at #16 Georgia Tech (L, 6-11) at Jacksonville State (W, 14-2) at #4 Vanderbilt (L, 6-12) at #4 Vanderbilt (L, 5-12) at #4 Vanderbilt (L, 2-5)	DEC Q	S   IP	H R R 2 3 4 4 2 1 0 0 1 1 1 1 1 1 1 1 1 1 1 1 1 1 1 1	ER 0 1 5 4 4 2 0 0 1 1 0 1 1 0 1 1 0 1 1 0 0 0 0 0 0	0 2 2 2 2 2 2 2 2 2 2 2 2 2 2 2 2 2 2 2	2 0 0 0 0 0 0 0 0 0 0 0 0 0 0 0 0 0 0 0	0.00 4.50 20.25 36.00 27.00 21.94 19.89 ERA 9.00 54.00 7.71 6.23 5.40 4.91 6.14 5.29 5.40 4.30 4.02 5.51 5.80 4.95	12 29 30 20 22 10 15 9 23 NP 17 NP 17 NP 40 23 21 1 4 24 24 25 28 9 9 12 15 16 17 17 18 18 18 18 18 18 18 18 18 18 18 18 18
3/16 3/19 3/27 4/3 4/11 4/17 4/21 4/25 4/30 5/1 5/7 5/12 2018 Date 2/20 2/24 2/27 3/3 3/6 3/10 4/3 4/8 4/15 5/15 5/17 5/19 5/22 5/25 6/3	at Lipscomb (W, 9-7) at #4 Ole Miss (L, 0-1) *KENTUCKY (L, 4-6) *at #1 Arkansas (L, 5-6 [10]) *#4 MISSISSIPPI STATE (L, 10-1 *at Alabama (L, 9-10) JAX STATE (W, 8-7 [10]) #10 FLORIDA (W, 10-8 [7]) at #20 Georgia (W, 10-6 [14]) at #20 Georgia (W, 9-7) LSU (L, 6-9) at Samford (L, 1-6)  CODY GREENHII FRESHMAN YEAR Opp (Res.) LONGWOOD (W, 6-0) GEORGIA STATE (W, 3-2) BRYANT (W, 13-4) at #15 South Alabama (W, 7-6) BYU (W, 9-5) at UAB (W, 11-8) NORTHEASTERN (L, 2-1) ALABAMA A&M (W, 19-5) at #5 Arkansas (L, 5-4) MISSISSIPPI STATE (W, 7-5) at Alabama (W, 5-0) at #1 Florida (W, 11-5) #17 VANDERBILT (W, 11-5) #17 VANDERBILT (W, 11-5) #18 Ole Miss (L, 10-3) LSU (W, 11-4) LSU (W, 14-5) vs. Kentucky (W, 4-3[11]) vs. #4 Ole Miss (L, 7-0) at #11 N.C. State (W, 15-7)	W	1.0 4.0 5.0 6.0 1.1 1.0 1.0 1.0 1.0 1.0 1.0 1.0 1.0 1	1 1 1 1 1 1 1 1 1 1 1 1 1 1 1 1 1 1 1	1	50 0 0 0 0 0 0 0 0 0 0 0 0 0 0 0 0 0 0	1 3.18 0 5.28 0 4.87 0 9.27 0 8.06 0 7.94 0 7.94 0 7.13 0 6.94 ERA 0.00 0.00 0.00 0.00 0.07 0.66 0.47 0.86 1.42 1.51 1.51 1.55 1.49 1.75 1.49 1.76 2.11 2.16	16 202: 71 Date 86 2/21 86 2/21 44 2/28 29 3/7 55 3/14 43 3/21 16 3/27 29 4/13 51 4/21 12 5/12  NP 23 4/21 66 39 26 2015 48 Date 20 2/16 68 39 26 2015 48 Date 20 2/16 69 4/6 39 3/24 81 3/26 81 3/26 69 4/6 39 4/9 38 4/12 36 4/16 48 4/2: 86 4/2: 86 4/2: 87 8 5/4	- FRESHMAN YEAR Opp (Res.) PRESBYTERIAN (W, 2-1 [10]) vs. Texas A&M (W, 6-1) #18 BOSTON COLLEGE (L, 9-11 [10] LITTLE ROCK (L, 6-12) at #4 Ole Miss (L, 11-19) KENTUCKY (L, 4-6) at #20 Georgia Tech (W, 7-3) JAX STATE (W, 8-7 [10]) at Samford (L, 1-6)  NATE LARUE'S - SOPHOMORE YEAR Opp (Res.) JAX STATE (W, 8-7 [10])  WILL MORRISON - FRESHMAN YEAR Opp (Res.) GEORGIA SOUTHERN (L, 5-7) ALABAMA A&M (W, 10-1) at UCF (W, 13-9) UT MARTIN (W, 2-0) at UAB (W, 13-5) at #4 Mississippi State (L, 15-20) vs. Alabama (L, 3-6) GEORGIA TECH (L, 3-9) #9 ARKANSAS (L, 0-8) JACKSONVILLE STATE (L, 6-11) at #12 Texas A&M (L, 0-4) at #16 Georgia Tech (L, 6-11) at Jacksonville State (W, 14-2) at #4 Vanderbilt (L, 6-12) at #4 Vanderbilt (L, 6-7)	DEC Q	S   IP	H R R 0 0 0 0 1 1 1 1 1 0 0 0 1 1 1 1 1 1	ER 0 1 5 4 4 2 0 0 1 1 0 1 1 1 1 1 1 1 1 1 1 1 1 1 1	0 2 2 1 1 0 0 1 1 0 1 1 1 1 1 1 1 1 1 1	2 0 0 0 0 0 0 0 1 1 0 0 0 0 0 0 0 0 0 0	0.00 4.50 20.25 36.00 27.00 21.94 19.89 ERA 9.00 5.14 4.91 6.14 5.29 5.40 4.30 4.02 5.51 5.82 5.40 4.79	12 29 30 20 22 10 15 9 23 NP 17 NP 8 40 23 21 1 4 24 50 28 9 9 12 15 17 18 18 18 18 18 18 18 18 18 18 18 18 18
3/16 3/19 3/27 4/3 4/11 4/17 4/25 4/30 5/1 5/7 5/12 2/16 2/20 2/24 2/27 3/3 3/6 3/10 4/3 4/8 4/15 4/27 5/5 5/12 5/17 5/12 5/19 6/10 6/11	at Lipscomb (W, 9-7) at #4 Ole Miss (L, 0-1) *KENTUCKY (L, 4-6) *at #1 Arkansas (L, 5-6 [10]) *#4 MISSISSIPPI STATE (L, 10-1) *at Alabama (L, 9-10) JAX STATE (W, 8-7 [10]) #10 FLORIDA (W, 10-6 [14]) at #20 Georgia (W, 10-6 [14]) at #20 Georgia (W, 9-7) LSU (L, 6-9) at Samford (L, 1-6)  CODY GREENHII -FRESHMAN YEAR Opp (Res.) LONGWOOD (W, 6-0) GEORGIA STATE (W, 3-2) BRYANT (W, 13-4) at #15 South Alabama (W, 7-6) BYU (W, 9-5) at UAB (W, 11-8) NORTHEASTERN (L, 2-1) ALABAMA A&M (W, 19-5) at #5 Arkansas (L, 5-4) MISSISSIPPI STATE (W, 7-5) at #1 Florida (W, 11-5) #17 VANDERBILT (W, 11-5) #17 VANDERBILT (W, 11-5) at #5 Ole Miss (L, 10-3) LSU (W, 11-4) LSU (W, 14-5) vs. Kentucky (W, 4-3[11]) vs. #4 Ole Miss (L, 7-0) at #1 Florida (W, 3-2) at #1 Florida (W, 3-2) at #1 Florida (L, 3-2)	W	1.0 4.0 5.0 6.0 1.1 1.0 1.0 1.0 1.0 1.0 1.0 1.0 1.0 1	1 1 1 1 1 1 1 1 1 1 1 1 1 1 1 1 1 1 1	1	20 0 0 2 4 1 5 1 9 0 0 0 3 1 1 0 0 0 1 1 0 0 1	1 3.18 0 5.28 0 4.87 0 9.27 0 8.06 0 7.94 0 7.94 0 7.13 0 6.94 ERA 0.00 0.00 0.00 0.00 0.07 0.66 0.47 0.86 1.42 1.51 1.51 1.55 1.49 1.75 1.49 1.76 2.11 2.16	16 202: 71 Date 86 2/21 86 2/21 44 2/28 29 3/7 55 3/14 43 3/21 16 3/27 29 4/13 51 4/21 12 5/12  NP Date 23 4/21 66 39 26 2015 48 Date 20 2/16 59 2/19 15 2/24 33 3/6 78 3/19 38 3/24 44 4/2 69 4/6 39 4/9 38 4/12 36 4/16 48 4/2: 48 4/2: 86 4/2: 48 5/4	- FRESHMAN YEAR Opp (Res.) PRESBYTERIAN (W, 2-1 [10]) vs. Texas A&M (W, 6-1) #18 BOSTON COLLEGE (L, 9-11 [10] LITTLE ROCK (L, 6-12) at #4 Ole Miss (L, 11-19) KENTUCKY (L, 4-6) at #20 Georgia Tech (W, 7-3) JAX STATE (W, 8-7 [10]) at Samford (L, 1-6)  NATE LARUE'S - SOPHOMORE YEAR Opp (Res.) JAX STATE (W, 8-7 [10])  **WILL MORRISON - FRESHMAN YEAR Opp (Res.) GEORGIA SOUTHERN (L, 5-7) ALABAMA A&M (W, 10-1) at UCF (W, 13-9) UT MARTIN (W, 2-0) at 4 H Mississippi State (L, 15-20) vs. Alabama (L, 3-6) GEORGIA TECH (L, 3-9) #9 ARKANSAS (L, 0-8) JACKSONVILLE STATE (L, 6-11) at #12 Texas A&M (L, 0-4) at #16 Georgia Tech (L, 6-11) at Jacksonville State (W, 14-2) at #4 Vanderbilt (L, 2-5) ALABAMA (L, 6-7) ALABAMA (L, 6-7) ALABAMA (W, 17-7)	DEC Q	S   IP   - 1.0	H R R 0 0 0 1 1 1 1 1 1 1 0 0 0 2 1 1 1 1 1 1	ER 0 1 5 4 2 2 0 1 1 0 1 1	0 2 2 3 1 0 0 0 0 0 0 0 0 0 0 0 0 0 0 0 0 0 0	2 0 0 0 0 0 0 0 1 1 0 0 0 0 1 1 0 0 0 0	0.00 4.50 20.25 36.00 27.00 21.94 19.89  ERA 9.00  ERA 54.00 7.71 6.23 5.40 4.91 6.14 4.91 6.14 5.29 5.40 4.30 4.30 4.02 5.51 5.82 5.40 4.97 4.57	12 29 30 22 10 15 9 23 NP 17 17 8 8 40 23 21 22 1 4 24 50 28 9 9 12 15 15 16 16 16 16 16 16 16 16 16 16 16 16 16
3/16 3/19 3/27 4/3 4/11 4/17 4/21 4/25 4/30 5/1 5/7 5/12 2018 Date 2/16 2/20 2/24 2/27 3/3 3/6 3/10 4/3 4/8 4/15 4/21 4/21 4/27 5/5 5/12 5/17 5/19 5/25 6/3 6/10 6/11	at Lipscomb (W, 9-7) at #4 Ole Miss (L, 0-1) *KENTUCKY (L, 4-6) *at #1 Arkansas (L, 5-6 [10]) *#4 MISSISSIPPI STATE (L, 10-1 *at Alabama (L, 9-10) JAX STATE (W, 8-7 [10]) #10 FLORIDA (W, 10-8 [7]) at #20 Georgia (W, 10-6 [14]) at #20 Georgia (W, 9-7) LSU (L, 6-9) at Samford (L, 1-6)  CODY GREENHII FRESHMAN YEAR Opp (Res.) LONGWOOD (W, 6-0) GEORGIA STATE (W, 3-2) BRYANT (W, 13-4) at #15 South Alabama (W, 7-6) BYU (W, 9-5) at UAB (W, 11-8) NORTHEASTERN (L, 2-1) ALABAMA AGM (W, 19-5) at #5 Arkansas (L, 5-4) MISSISSIPPI STATE (W, 7-5) at Alabama (W, 5-0) at #1 Florida (W, 11-5) #17 VANDERBILT (W, 11-5) at #5 Ole Miss (L, 10-3) LSU (W, 11-4) LSU (W, 14-5) vs. Kentucky (W, 4-3[11]) vs. #4 Ole Miss (L, 7-0) at #11 N.C. State (W, 15-7) vs. #1 Florida (L, 3-2) -SOPHOMORE YEAR	W	1.0 4.0 5.0 0.2 1.1 3.1 1.0 2.2 3.1 1.0 EEER Al 1.0 2.0 1.2 4.1 1.2 4.1 1.2 4.1 1.2 4.1 1.2 4.1 1.2 4.1 1.3 1.0 1.2 4.1 1.3 1.0 1.2 4.1 1.3 1.0 1.2 4.1 1.3 1.0 1.2 4.1 1.3 1.0 1.2 4.1 1.3 1.0 1.2 4.1 1.3 1.0 1.3 1.3 1.3 1.3 1.3 1.3 1.3 1.3 1.3 1.3	1 1 1 1 1 8 8 5 2 2 2 7 4 9 3 3 0 0 3 3 2 2 2 0 0 3 3 1 0 0 0 0 0 0 0 0 0 0 0 0 0 0 0	1	20 0 0 2 4 4 5 1 9 0 0 0 3 1 1 0 0 1 1 0 1 1 1 1 1 1 1 1 1	1 3.18 0 5.28 0 4.87 0 9.27 0 9.27 0 8.06 0 7.94 7.67 1 7.59 0 7.13 0 6.94 ERA 0.00 0.00 0.00 0.00 0.77 0.66 0.49 0.47 0.86 1.42 1.32 1.51 1.56 1.45 1.59 1.49 1.76 2.11 2.16 2.30	16	- FRESHMAN YEAR Opp (Res.) PRESBYTERIAN (W, 2-1 [10]) vs. Texas A&M (W, 6-1) #18 BOSTON COLLEGE (L, 9-11 [10] LITTLE ROCK (L, 6-12) at #4 Ole Miss (L, 11-19) KENTUCKY (L, 4-6) at #20 Georgia Tech (W, 7-3) JAX STATE (W, 8-7 [10]) at Samford (L, 1-6)  NATE LARUE'S - SOPHOMORE YEAR Opp (Res.) JAX STATE (W, 8-7 [10])  WILL MORRISON - FRESHMAN YEAR Opp (Res.) GEORGIA SOUTHERN (L, 5-7) ALABAMA A&M (W, 10-1) at UCF (W, 13-9) UT MARTIN (W, 2-0) at UAB (W, 13-5) at #4 Mississippi State (L, 15-20) vs. Alabama (L, 3-6) GEORGIA TECH (L, 3-9) #9 ARKANSAS (L, 0-8) JACKSONVILLE STATE (L, 6-11) at #12 Texas A&M (L, 0-4) at #16 Georgia Tech (L, 6-11) at Jacksonville State (W, 14-2) at #4 Vanderbilt (L, 2-5) ALABAMA (L, 6-7) ALABAMA (W, 17-7) UAB (L, 4-6)	DEC Q W	S IP - 1.00 - 0.2 - 0.1 - 0.0 - 1.1 - 1.2 - 1.2 - 1.2 - 1.2 - 1.2 - 1.2 - 1.2 - 1.2 - 1.1 - 1.2 - 1.2 - 1.2 - 1.1	H R R 0 0 0 1 1 1 1 1 1 0 0 0 1 1 1 1 1 1	ER 0 1 0 1 1	0 2 1 2 0 1 0 1 0 1 0 1 0 1 0 1 0 1 0 1	2 0 0 0 0 0 0 0 0 0 0 0 0 0 0 0 0 0 0 0	0.00 4.50 20.25 36.00 27.00 27.00 21.94 19.89 ERA 9.00 54.00 7.71 6.23 5.40 4.91 6.14 4.91 6.14 5.29 5.40 4.30 4.02 5.40 4.52 5.40 4.57 4.77 4.30	12 29 30 22 10 15 9 23 NP 17 17 NP 8 40 23 21 22 1 4 42 50 28 9 12 15 17 18 18 19 19 19 19 19 19 19 19 19 19 19 19 19
3/16 3/19 3/27 4/3 4/11 4/17 4/21 4/25 4/30 5/1 5/7 5/12 2/16 2/16 2/20 2/24 2/27 3/3 3/6 3/10 4/3 4/3 4/15 4/21 4/27 5/5 5/12 5/17 5/19 5/22 5/25 6/3 6/10 6/11 2019 Date	at Lipscomb (W, 9-7) at #4 Ole Miss (L, 0-1) *KENTUCKY (L, 4-6) *at #1 Arkansas (L, 5-6 [10]) *#4 MISSISSIPPI STATE (L, 10-1) *at Alabama (L, 9-10) JAX STATE (W, 8-7 [10]) #10 FLORIDA (W, 10-8 [7]) at #20 Georgia (W, 10-6 [14]) at #20 Georgia (W, 9-7) LSU (L, 6-9) at Samford (L, 1-6)  CODY GREENHII -FRESHMAN YEAR Opp (Res.) LONGWOOD (W, 6-0) GEORGIA STATE (W, 3-2) BRYANT (W, 13-4) at #15 South Alabama (W, 7-6) BYU (W, 9-5) at UAB (W, 11-8) NORTHEASTERN (L, 2-1) ALABAMA A&M (W, 19-5) at #5 Arkansas (L, 5-4) MISSISSIPPI STATE (W, 7-5) at #15 Fole Miss (L, 10-3) LSU (W, 14-5) vs. #4 Ole Miss (L, 10-3) LSU (W, 14-5) vs. #4 Ole Miss (L, 7-0) at #11 N.C. State (W, 15-7) vs. #1 Florida (W, 3-2) at #1 Florida (W, 3-2) at #1 Florida (L, 3-2) -SOPHOMORE YEAR Opp (Res.)	W	1.0 4.0 5.0 0.2 1.1 3.1 1.0 2.2 2.2 3.1 1.0 EER A 1.0 2.0 2.2 3.1 1.0 2.0 2.0 3.1 1.2 2.0 2.0 3.1 1.2 2.0 2.0 3.1 1.2 2.0 3.0 3.1 1.2 2.0 3.0 3.0 3.0 3.0 3.0 3.0 3.0 3.0 3.0 3	1 1 1 1 8 8 5 2 2 2 7 4 4 3 3 0 0 3 3 2 2 2 2 3 3 1 1 0 0 0 PPEAR 1 R E 1 1 0 0 0 3 3 0 0 1 1 0 0 1 1 1 0 1 1 1 1	1	20 0 0 2 4 4 5 5 6 1 1 0 0 1 1 0 0 1 1 0 0 1 1 1 0 1 1 1 0 1 1 1 0 1 1 1 0 1 1 1 0 1 1 1 0 1 1 1 0 1 1 1 0 1 1 1 0 1 1 1 0 1 1 1 0 1 1 1 0 1 1 1 0 1 1 1 1 0 1 1 1 1 0 1 1 1 0 1 1 1 1 0 1 1 1 1 1 0 1	1 3.18 0 5.28 0 4.87 0 8.57 0 9.27 0 8.06 0 7.94 0 7.13 0 6.94 ERA 0.00 0.00 0.00 0.00 0.77 0.66 1.42 1.32 1.67 1.51 1.56 1.45 1.49 1.76 2.30	16 202: 71 Date 86 2/21 86 2/21 44 2/28 29 3/7 55 3/14 43 3/21 16 3/25 29 4/13 51 4/21 12 5/12  NP Date 23 4/21 666 39 26 2019 48 Date 20 2/16 59 2/19 15 2/22 33 3/6 78 3/19 38 3/26 44 4/2 69 4/6 39 5/5 5/5 5/5 NP	- FRESHMAN YEAR Opp (Res.) PRESBYTERIAN (W, 2-1 [10]) vs. Texas A&M (W, 6-1) #18 BOSTON COLLEGE (L, 9-11 [10] LITTLE ROCK (L, 6-12) at #4 Ole Miss (L, 11-19) KENTUCKY (L, 4-6) at #20 Georgia Tech (W, 7-3) JAX STATE (W, 8-7 [10]) at Samford (L, 1-6)  NATE LARUE'S - SOPHOMORE YEAR Opp (Res.) JAX STATE (W, 8-7 [10])  ***FRESHMAN YEAR Opp (Res.) JAX STATE (W, 8-7 [10])  WILL MORRISON - FRESHMAN YEAR Opp (Res.) GEORGIA SOUTHERN (L, 5-7) ALABAMA A&M (W, 10-1) at UCF (W, 13-9) UT MARTIN (W, 2-0) at UAB (W, 13-5) at #4 Mississippi State (L, 15-20) vs. Alabama (L, 3-6) GEORGIA TECH (L, 3-9) #9 ARKANSAS (L, 0-8) JACKSONVILLE STATE (L, 6-11) at #12 Texas A&M (L, 0-4) at #16 Georgia Tech (L, 6-11) at #12 Texas A&M (L, 0-4) at #4 Vanderbilt (L, 6-12) at #4 Vanderbilt (L, 5-7) ALABAMA (W, 7-7) UAB (M, 7-7) UAB (L, 4-6) #7 GEORGIA (L, 2-11)	DEC Q	S   IP	H R R 2 3 4 4 2 3 1 1 1 1 1 1 1 1 1 1 1 1 1 1 1 1 1 1	ER 0 1 5 4 4 2 0 0 1 1 0 1 1	0 2 2 0 0 0 0 0 0 0 0 0 0 0 0 0 0 0 0 0	2 0 0 0 0 0 0 1 1 0 0 0 0 1 1 0 0 0 0 0	0.00 4.50 20.25 36.00 27.00 27.00 21.94 19.89  ERA 9.00  54.00 7.71 6.23 5.40 4.91 6.14 5.29 5.40 4.30 4.02 5.51 5.82 5.40 4.95 4.79 4.57 4.30	12 29 30 22 10 15 9 23 NP 17 NP 8 40 23 21 22 1 4 24 50 28 9 12 17 18 18 14 14 20 21 21 22 21 21 21 21 21 21 21 21 21 21
3/16 3/19 3/27 4/3 4/11 4/17 4/21 4/25 4/30 5/1 5/7 5/12 2018 Date 2/10 2/20 2/24 2/27 3/3 3/6 3/10 4/3 4/8 4/15 5/1 5/1 5/5 5/12 5/1 5/5 5/1 5/5 5/1 6/10 6/11 2019 Date 2/16	at Lipscomb (W, 9-7) at #4 Ole Miss (L, 0-1) *KENTUCKY (L, 4-6) *at #1 Arkansas (L, 5-6 [10]) *#4 MISSISSIPPI STATE (L, 10-1) *at Alabama (L, 9-10) JAX STATE (W, 8-7 [10]) #10 FLORIDA (W, 10-6 [7]) at #20 Georgia (W, 10-6 [14]) at #20 Georgia (W, 9-7) LSU (L, 6-9) at Samford (L, 1-6)  CODY GREENHII -FRESHMAN YEAR Opp (Res.) LONGWOOD (W, 6-0) GEORGIA STATE (W, 3-2) BRYANT (W, 13-4) at #15 South Alabama (W, 7-6) BYU (W, 9-5) at UAB (W, 11-8) NORTHEASTERN (L, 2-1) ALABAMA A&M (W, 19-5) at #4 SArkansas (L, 5-4) MISSISSIPPI STATE (W, 7-5) at #1 Florida (W, 11-5) #17 VANDERBILT (W, 11-5) at #5 Ole Miss (L, 10-3) LSU (W, 11-4) LSU (W, 14-5) vs. Kentucky (W, 4-3[11]) vs. #4 Ole Miss (L, 7-0) at #1 Florida (W, 3-2) at #1 Florida (W, 3-2) at #1 Florida (L, 3-2)  -SOPHOMORE YEAR Opp (Res.) GEORGIA SOUTHERN (L, 5-7)	W	1.0	1 1 1 8 8 5 2 2 2 7 4 9 3 3 0 0 3 3 2 2 2 3 3 1 0 0 0 PPEAR 1 1 0 0 0 0 1 1 1 1 1 1 1 1 1 1 1 1 1	1	20 0 0 2 4 4 5 5 5 0 HR 0 0 0 1 0 0 1 0 0 1 0 0 1 0 0 1 0 0 0 1 0	1 3.18 0 5.28 0 4.87 0 9.27 0 8.06 0 7.94 0 7.75 1 7.59 0 7.13 0 6.94 ERA 0.00 0.00 0.00 0.00 0.07 0.69 0.47 0.86 1.42 1.51 1.56 1.49 1.76 2.30	16   202' 71   Date 86   2/21 86   2/21 44   2/28 29   3/7 55   3/14 43   3/21 16   3/27 29   4/13 51   4/21 12   5/12  NP   Date 23   4/21 66   66 39   26   2015 48   Date 20   2/16 67   33   3/6 78   3/19 38   3/22 38   3/22 44   4/2 69   4/6 39   4/9 38   4/12 36   4/16 48   4/2: 48   5/4 5/5 5/7 NP   5/16 34   5/14	- FRESHMAN YEAR Opp (Res.) PRESBYTERIAN (W, 2-1 [10]) vs. Texas A6M (W, 6-1) #18 BOSTON COLLEGE (L, 9-11 [10] LITTLE ROCK (L, 6-12) at #4 Ole Miss (L, 11-19) KENTUCKY (L, 4-6) at #20 Georgia Tech (W, 7-3) JAX STATE (W, 8-7 [10]) at Samford (L, 1-6)  NATE LARUE'S - SOPHOMORE YEAR Opp (Res.) JAX STATE (W, 8-7 [10])  ***FRESHMAN YEAR Opp (Res.) GEORGIA SOUTHERN (L, 5-7) ALABAMA A6M (W, 10-1) at UCF (W, 13-9) UT MARTIN (W, 2-0) at UAB (W, 13-5) at #4 Mississippi State (L, 15-20) vs. Alabama (L, 3-6) GEORGIA TECH (L, 3-9) #9 ARKANSAS (L, 0-8) JACKSONVILLE STATE (L, 6-11) at #15 Georgia Tech (L, 6-11) at #16 Georgia Tech (L, 6-12) at #4 Vanderbilt (L, 2-5) ALABAMA (W, 17-7) UAB (L, 4-6) #7 GEORGIA (L, 2-11) NORTH ALABAMA (W, 8-7)	DEC Q	S   IP	H R R 0 0 0 0 1 1 1 1 1 1 0 0 0 1 1 1 1 1	ER 0 1 5 4 2 2 0 1 0 1 1	0 2 1 2 0 1 1 1 0 0 1 1 1 1 1 1 1 1 1 1	2 0 0 0 0 0 0 0 1 1 0 0 0 0 1 0 0 0 0 0	0.00 4.50 20.25 36.00 27.00 21.94 19.89  ERA 9.00  54.00 7.71 6.23 5.40 4.91 6.14 5.29 5.40 4.30 4.02 5.51 5.82 5.40 4.79 4.57 4.30 4.74	12 29 30 20 22 10 15 9 23 NP 17 NP 8 40 23 21 1 4 24 25 50 28 9 9 12 15 17 18 18 18 18 18 18 18 18 18 18 18 18 18
3/16 3/19 3/27 4/3 4/11 4/17 4/21 4/25 4/30 5/1 5/7 5/12 2018 Date 2/16 2/20 2/24 2/27 3/3 3/6 3/10 4/3 4/8 4/15 4/27 5/5 5/12 5/12 5/12 5/12 5/12 5/12 5/12	at Lipscomb (W, 9-7) at #4 Ole Miss (L, 0-1) *KENTUCKY (L, 4-6) *at #1 Arkansas (L, 5-6 [10]) *#4 MISSISSIPPI STATE (L, 10-1) *at Alabama (L, 9-10) JAX STATE (W, 8-7 [10]) #10 FLORIDA (W, 10-6 [7]) at #20 Georgia (W, 10-6 [14]) at #20 Georgia (W, 9-7) LSU (L, 6-9) at Samford (L, 1-6)  CODY GREENHII -FRESHMAN YEAR Opp (Res.) LONGWOOD (W, 6-0) GEORGIA STATE (W, 3-2) BRYANT (W, 13-4) at #15 South Alabama (W, 7-6) BYU (W, 9-5) at UAB (W, 11-8) NORTHEASTERN (L, 2-1) ALABAMA A&M (W, 19-5) at #5 Arkansas (L, 5-4) MISSISSIPPI STATE (W, 7-5) at #1 Florida (W, 11-5) #17 VANDERBILT (W, 11-5) #17 VANDERBILT (W, 11-5) at #5 Ole Miss (L, 10-3) LSU (W, 11-4) LSU (W, 14-5) vs. Kentucky (W, 4-3[11]) vs. #4 Ole Miss (L, 7-0) at #1 Florida (W, 3-2) at #1 Florida (W, 3-2) at #1 Florida (L, 3-2) -SOPHOMORE YEAR Opp (Res.) GEORGIA SOUTHERN (L, 5-7) at UCF (W, 4-1)	W	1.0	1 1 1 1 8 5 2 2 2 7 4 9 3 3 0 2 2 0 0 0 0 0 0 0 0 0 0 0 0 0 0 0	1	20 0 0 2 4 4 5 1 1 9 0 0 0 3 1 1 0 0 0 0 1 1 0	1 3.18 0 5.28 0 4.87 0 9.27 0 8.06 0 7.94 1 7.59 0 7.13 0 6.94 ERA 0.00 0.00 0.00 0.77 0.649 0.47 0.86 1.42 1.51 1.56 1.45 1.51 1.56 1.45 2.11 2.16 2.30	16 202: 71 Date 86 2/21 86 2/21 86 2/21 44 2/28 29 3/7 55 3/14 43 3/21 16 3/27 29 4/13 51 4/21 12 5/12  NP Date 39 4/21 66 39 26 2015 48 Date 20 2/16 39 38 3/24 36 4/21 38 3/26 44 4/2 69 4/6 39 4/9 38 4/2 42 4/26 48 4/2: 8 5/5 5/7 NP 5/10  NP 5/16	- FRESHMAN YEAR Opp (Res.) PRESBYTERIAN (W, 2-1 [10]) vs. Texas A&M (W, 6-1) #18 BOSTON COLLEGE (L, 9-11 [10] LITTLE ROCK (L, 6-12) at #4 Ole Miss (L, 11-19) KENTUCKY (L, 4-6) at #20 Georgia Tech (W, 7-3) JAX STATE (W, 8-7 [10]) at Samford (L, 1-6)  NATE LARUE'S - SOPHOMORE YEAR Opp (Res.) JAX STATE (W, 8-7 [10])  WILL MORRISON - FRESHMAN YEAR Opp (Res.) GEORGIA SOUTHERN (L, 5-7) ALABAMA A&M (W, 10-1) at UCF (W, 13-9) UT MARTIN (W, 2-0) at UAB (W, 13-5) at #4 Mississippi State (L, 15-20) vs. Alabama (L, 3-6) GEORGIA TECH (L, 3-9) #9 ARKANSAS (L, 0-8) JACKSONVILLE STATE (L, 6-11) at #12 Texas A&M (L, 6-1) at #16 Georgia Tech (L, 6-11) at Jacksonville State (W, 14-2) at #4 Vanderbilt (L, 6-12) at #4 Vanderbilt (L, 2-5) ALABAMA (W, 17-7) UAB (L, 4-6) #7 GEORGIA (L, 2-11) NORTH ALABAMA (W, 8-7) at #20 LSU (L, 1-7)	DEC Q W	S   IP   - 1.0	H R R 0 0 0 0 1 1 1 1 1 1 1 0 0 0 1 1 1 1	ER 0 1 5 4 2 2 0 1 1 0 1 1	0 2 2 1 1 0 0 0 1 1 0 0 0 1 1 0 0 0 0 0	2 0 0 2 0 0 0 0 0 0 0 0 1 1 0 0 0 0 0 0	0.00 4.50 20.25 36.00 27.00 21.94 19.89  ERA 9.00  ERA 9.00  5.40 5.14 4.91 6.14 5.29 5.40 4.30 4.30 4.02 5.51 5.82 5.40 4.95 4.57 4.30 4.74 4.62	12 29 30 22 10 15 9 23 NP 17 17 NP 8 40 23 21 22 1 4 24 50 28 9 9 12 15 15 16 16 16 16 16 16 16 16 16 16 16 16 16
3/16 3/19 3/27 4/3 4/11 4/17 4/21 4/25 4/30 5/1 5/7 5/12 2018 Date 2/20 2/24 2/27 3/3 3/6 3/10 4/3 4/8 4/15 4/27 5/5 5/12 5/17 5/19 5/25 6/3 6/10 6/11 2019 Date 2/16 2/16 2/16 2/16 2/16 3/10 3/10 4/27 5/5 5/12 5/12 5/12 5/12 5/13 6/10 6/11 2019 Date 2/16 2/16 2/16 2/16 2/16 2/16 3/10 3/10 4/27 5/12	at Lipscomb (W, 9-7) at #4 Ole Miss (L, 0-1) *KENTUCKY (L, 4-6) *at #1 Arkansas (L, 5-6 [10]) *#4 MISSISSIPPI STATE (L, 10-1 *at Alabama (L, 9-10) JAX STATE (W, 8-7 [10]) #10 FLORIDA (W, 10-8 [7]) at #20 Georgia (W, 10-6 [14]) at #20 Georgia (W, 9-7) LSU (L, 6-9) at Samford (L, 1-6)  CODY GREENHII FRESHMAN YEAR Opp (Res.) LONGWOOD (W, 6-0) GEORGIA STATE (W, 3-2) BRYANT (W, 13-4) at #15 South Alabama (W, 7-6) BYU (W, 9-5) at UAB (W, 11-8) NORTHEASTERN (L, 2-1) ALABAMA AGM (W, 19-5) at #5 Arkansas (L, 5-4) MISSISSIPPI STATE (W, 7-5) at Alabama (W, 5-0) at #1 Florida (W, 11-5) #17 VANDERBILT (W, 11-5) #17 VANDERBILT (W, 11-5) vs. Kentucky (W, 4-3 [11]) vs. #4 Ole Miss (L, 7-0) at #11 N.C. State (W, 15-7) vs. #1 Florida (L, 3-2)  -SOPHOMORE YEAR Opp (Res.) GEORGIA SOUTHERN (L, 5-7) at UCF (W, 4-1) CINCINNATI (W, 5-0)	W	1.0	1 1 1 8 8 5 2 2 2 7 4 9 3 3 0 0 3 3 2 2 2 0 0 3 3 1 0 0 0 0 0 0 0 0 0 0 0 0 0 0 0	1	SO HR  0 0 0 0 3 1 0 0 0 3 1 0 0 0 3 0 4 1 1 1 35 50 HR 0 0 0 3 0 4 0 4 0 4 0 3 0 4 0 1 0 5 0 3 1 2 0 3 1 2 0 3 1 2 0 5 1 1 1 0 1 5 0 1 0 1 0	1 3.18 0 5.28 0 4.87 0 9.27 0 8.06 0 7.94 1 7.59 0 7.13 0 6.94 ERA 0.00 0.00 0.00 0.00 0.77 0.66 0.47 0.86 1.42 1.51 1.56 1.45 1.51 1.56 2.30 ERA 3.38 2.25 1.29	16	- FRESHMAN YEAR Opp (Res.) PRESBYTERIAN (W, 2-1 [10]) vs. Texas A&M (W, 6-1) #18 BOSTON COLLEGE (L, 9-11 [10] LITTLE ROCK (L, 6-12) at #4 Ole Miss (L, 11-19) KENTUCKY (L, 4-6) at #20 Georgia Tech (W, 7-3) JAX STATE (W, 8-7 [10]) at Samford (L, 1-6)  NATE LARUE'S - SOPHOMORE YEAR Opp (Res.) JAX STATE (W, 8-7 [10])  **WILL MORRISON - FRESHMAN YEAR Opp (Res.) GEORGIA SOUTHERN (L, 5-7) ALABAMA A&M (W, 10-1) at UCF (W, 13-9) UT MARTIN (W, 2-0) at UAB (W, 13-5) at #4 Mississippi State (L, 15-20) vs. Alabama (L, 3-6) GEORGIA TECH (L, 3-9) #9 ARKANSAS (L, 0-8) JAKKSONVILLE STATE (L, 6-11) at #12 Texas A&M (L, 0-4) at #16 Georgia Tech (L, 6-11) at Jacksonville State (W, 14-2) at #4 Vanderbilt (L, 2-5) ALABAMA (L, 6-7) ALABAMA (L, 6-7) ALABAMA (L, 4-6) #7 GEORGIA (L, 2-11) NORTH ALABAMA (W, 8-7) at #20 LSU (L, 1-7) vs. #21 Tennessee (W, 5-3)	DEC Q W	S   IP   - 1.00   - 0.21   - 0.21   - 0.21   - 0.21   - 0.21   - 0.21   - 0.21   - 0.21   - 0.21   - 0.21   - 0.21   - 0.21   - 0.21   - 0.21   - 0.21   - 0.21   - 0.21   - 0.22   - 0.21   - 0.22   - 0.21   - 0.22   - 0	H R R 0 0 0 0 0 0 0 0 0 0 0 0 0 0 0 0 0	ER 0 1 5 4 2 2 0 1 1 0 1 1 1 1 1 1 1 1 1 1 1 1 1 1	0 2 1 2 0 1 0 1 0 1 0 1 0 1 0 1 0 1 0 1	2 0 0 0 0 0 0 0 0 0 0 0 0 0 0 0 0 0 0 0	0.00 4.50 20.25 36.00 27.00 27.00 21.94 19.89  ERA 9.00  ERA 9.00  5.14 4.91 6.14 4.91 6.14 4.91 5.40 4.30 4.02 5.51 5.82 5.40 4.95 4.79 4.79 4.74 4.62 4.50	12 29 30 20 22 10 15 9 23 NP 17 17 18 40 23 21 22 1 4 42 50 28 9 9 12 15 17 18 18 18 19 19 19 19 19 19 19 19 19 19 19 19 19
3/16 3/19 3/27 4/3 4/11 4/17 4/21 4/25 4/30 5/1 5/7 5/12 2018 Date 2/20 2/24 2/27 3/3 3/6 3/10 4/3 4/8 4/15 4/27 5/5 5/12 5/17 5/19 5/25 6/3 6/10 6/11 2019 Date 2/16 2/16 2/16 2/16 2/16 3/10 3/10 4/27 5/5 5/12 5/12 5/12 5/12 5/13 6/10 6/11 2019 Date 2/16 2/16 2/16 2/16 2/16 2/16 3/10 3/10 4/27 5/12	at Lipscomb (W, 9-7) at #4 Ole Miss (L, 0-1) *KENTUCKY (L, 4-6) *at #1 Arkansas (L, 5-6 [10]) *#4 MISSISSIPPI STATE (L, 10-1) *at Alabama (L, 9-10) JAX STATE (W, 8-7 [10]) #10 FLORIDA (W, 10-6 [7]) at #20 Georgia (W, 10-6 [14]) at #20 Georgia (W, 9-7) LSU (L, 6-9) at Samford (L, 1-6)  CODY GREENHII -FRESHMAN YEAR Opp (Res.) LONGWOOD (W, 6-0) GEORGIA STATE (W, 3-2) BRYANT (W, 13-4) at #15 South Alabama (W, 7-6) BYU (W, 9-5) at UAB (W, 11-8) NORTHEASTERN (L, 2-1) ALABAMA A&M (W, 19-5) at #5 Arkansas (L, 5-4) MISSISSIPPI STATE (W, 7-5) at #1 Florida (W, 11-5) #17 VANDERBILT (W, 11-5) #17 VANDERBILT (W, 11-5) at #5 Ole Miss (L, 10-3) LSU (W, 11-4) LSU (W, 14-5) vs. Kentucky (W, 4-3[11]) vs. #4 Ole Miss (L, 7-0) at #1 Florida (W, 3-2) at #1 Florida (W, 3-2) at #1 Florida (L, 3-2) -SOPHOMORE YEAR Opp (Res.) GEORGIA SOUTHERN (L, 5-7) at UCF (W, 4-1)	W	1.0	1 1 1 8 8 5 2 2 2 7 4 9 3 3 0 0 3 3 2 2 2 0 0 3 3 1 0 0 0 0 0 0 0 0 0 0 0 0 0 0 0	1	SO HR  0 0 0 0 3 1 0 0 0 3 1 0 0 0 3 0 4 1 1 1 35 50 HR 0 0 0 3 0 4 0 4 0 4 0 3 0 4 0 1 0 5 0 3 1 2 0 3 1 2 0 3 1 2 0 5 1 1 1 0 1 5 0 1 0 1 0	1 3.18 0 5.28 0 4.87 0 9.27 0 8.06 0 7.94 1 7.59 0 7.13 0 6.94 ERA 0.00 0.00 0.00 0.77 0.649 0.47 0.86 1.42 1.51 1.56 1.45 1.51 1.56 1.45 2.11 2.16 2.30	16 202: 71 Date 86 2/21 86 2/21 86 2/21 44 2/28 29 3/7 55 3/14 43 3/21 16 3/27 29 4/13 51 4/21 12 5/12  NP Date 39 4/21 66 39 26 2015 48 Date 20 2/16 39 38 3/24 36 4/21 38 3/26 44 4/2 69 4/6 39 4/9 38 4/21 36 4/16 48 4/2: 42 4/26 48 5/5 5/7 NP 5/10	- FRESHMAN YEAR Opp (Res.) PRESBYTERIAN (W, 2-1 [10]) vs. Texas A&M (W, 6-1) #18 BOSTON COLLEGE (L, 9-11 [10] LITTLE ROCK (L, 6-12) at #4 Ole Miss (L, 11-19) KENTUCKY (L, 4-6) at #20 Georgia Tech (W, 7-3) JAX STATE (W, 8-7 [10]) at Samford (L, 1-6)  NATE LARUE'S - SOPHOMORE YEAR Opp (Res.) JAX STATE (W, 8-7 [10])  **WILL MORRISON - FRESHMAN YEAR Opp (Res.) GEORGIA SOUTHERN (L, 5-7) ALABAMA A&M (W, 10-1) at UCF (W, 13-9) UT MARTIN (W, 2-0) at UAB (W, 13-5) at #4 Mississippi State (L, 15-20) vs. Alabama (L, 3-6) GEORGIA TECH (L, 3-9) #9 ARKANSAS (L, 0-8) JAKKSONVILLE STATE (L, 6-11) at #12 Texas A&M (L, 0-4) at #16 Georgia Tech (L, 6-11) at Jacksonville State (W, 14-2) at #4 Vanderbilt (L, 2-5) ALABAMA (L, 6-7) ALABAMA (L, 6-7) ALABAMA (L, 4-6) #7 GEORGIA (L, 2-11) NORTH ALABAMA (W, 8-7) at #20 LSU (L, 1-7) vs. #21 Tennessee (W, 5-3)	DEC Q W	S   IP   - 1.0	H R R 0 0 0 0 0 0 0 0 0 0 0 0 0 0 0 0 0	ER 0 1 5 4 2 2 0 1 1 0 1 1 1 1 1 1 1 1 1 1 1 1 1 1	0 2 2 1 1 0 0 0 1 1 0 0 0 1 1 0 0 0 0 0	2 0 0 0 0 0 0 0 0 0 0 0 0 0 0 0 0 0 0 0	0.00 4.50 20.25 36.00 27.00 21.94 19.89  ERA 9.00  ERA 9.00  5.40 5.14 4.91 6.14 5.29 5.40 4.30 4.02 5.51 5.82 5.40 4.95 4.57 4.30 4.74 4.62	12 29 30 22 10 15 9 23 NP 17 17 NP 8 40 23 21 22 1 4 24 50 28 9 9 12 15 15 16 16 16 16 16 16 16 16 16 16 16 16 16





	REDSHIRT SOPHOMORE YEAR	CARSON SKIPPER'S CAREER APPEARANCES *-Starter	
<u>Date</u> 3/21	Opp (Res.)         DEC QS IP H R ER BB SO HR ERA NP           at #4 Ole Miss (L, 11-19)         1.1 1 0 0 0 1 0 0.00 22	2019 - FRESHMAN YEAR	
3/27	KENTUCKY (L, 4-6) 0.2 0 0 0 1 1 0 0.00 14	Date Opp (Res.)  DEC QS IP H R ER BB SO HR ERA	NP
4/10	#4 MISSISSIPPI STATE (L, 2-7) 0.1 0 0 0 0 1 0 0.00 3	2/15 GEORGIA SOUTHERN (W, 11-2) 3.0 3 0 0 1 1 0 0.00	
4/11	#4 MISSISSIPPI STATE (L, 10-19) 1.2 0 0 0 2 0 0 0.00 26	2/19 *ALABAMA A&M (W, 10-1) W - 4.0 2 1 0 0 8 0 0.00	
4/13	at #20 Georgia Tech (W, 7-3) 0.2 0 0 0 0 0 0 0.00 8	2/24 at UCF (W, 13-9) W - 2.0 3 3 3 1 1 3.00	58
4/17	at Alabama (L, 9-10) 0.1 0 0 0 0 1 0 0.00 4	3/2 *CINCINNATI (W, 9-5) 3.0 5 4 3 0 4 1 4.50	59
4/20	SAMFORD (W, 6-4) 2.0 4 1 1 1 1 1.29 33	3/6 UT MARTIN (W, 2-0) 2.1 0 0 0 5 0 3.77	' 31
4/25	#10 FLORIDA (W, 10-8 [7]) S - 0.1 0 0 0 0 1 0 1.23 4	3/9 *UTSA (W, 8-3) W - 4.2 5 0 0 0 5 0 2.84	
4/29	at #20 Georgia (L, 0-4) 2.0 1 0 0 0 1 0 0.96 22	3/17 *#21TENNESSEE (W, 5-3) 3.0 3 2 1 1 1 0 2.86	
4/30	at #20 Georgia (W, 10-6 [14]) W - 2.2 3 1 0 0 2 0 0.75 43	3/23 *at #4 Mississippi State (L, 2-15) L - 0.2 5 5 4 2 1 0 4.37	
5/6	LSU (L, 3-8) 0.2 1 0 0 0 0 0.71 6	3/24 at #4 Mississippi State (L, 15-20) 0.1 2 3 3 1 0 1 5.48	
5/7	LSU (L, 6-9) - 1.1 2 3 3 1 0 0 2.57 29 at Samford (L, 1-6) - 1.0 1 0 0 1 1 0 2.40 25	3/30 *at South Carolina (W, 7-5) - 1.0 4 3 3 2 1 0 6.38 4/5 #9 ARKANSAS (W. 6-3) - 0.2 1 0 0 0 1 0 6.20	
5/12	at Samford (L, 1-6) 1.0 1 0 0 1 1 0 2.40 25	4/5 #9 ARKANSAS (W, 6-3) 0.2 1 0 0 0 1 0 6.20 4/5 #9 ARKANSAS (L, 6-9) L - 3.0 3 5 5 3 3 2 7.16	
	HAYDEN MULLINS' CAREER APPEARANCES	4/5 #9 ARKANSAS (L, 6-9)	
วกวก	- FRESHMAN YEAR	4/16 *at #16 Georgia Tech (L, 6-11) 2.1 1 1 1 4 3 0 6.82	
Date	Opp (Res.) DEC QS IP H R ER BB SO HR ERA NP	4/23 at lacksonville State (W, 14-2) 1.0 0 0 0 1 0 0 6.61	
2/16	ILLINOIS-CHICAGO (W, 14-0) 1.0 1 0 0 0 1 0 0.00 13	4/25 at #4 Vanderbilt (L, 6-12) - 1.1 3 2 2 3 1 0 6.89	
	UCF (L, 2-12) - 1.2 2 3 3 1 4 1 10.12 38	5/7 *UAB (L, 4-6) L - 2.1 5 4 4 0 3 0 7.46	
2/26	ALABAMA A&M (W, 12-6) W - 1.1 0 0 0 0 2 0 6.75 14		
3/1	WRIGHT STATE (W, 6-0) 0.2 0 0 0 2 1 0 5.79 18	2020 - SOPHOMORE YEAR	
3/11	WOFFORD (L, 3-4) 2.2 1 0 0 3 2 0 3.68 52	Date Opp (Res.)  DEC QS IP H R ER BBSO HR ERA	NP
		2/15 ILLINOIS-CHICAGO (W, 7-3) 1.0 0 0 0 2 0 0.00	16
	SOPHOMORE YEAR	2/19 OAKLAND (W, 17-1) 2.0 2 0 0 0 2 0 0.00	28
Date	Opp (Res.) DEC QS IP H R ER BB SO HR ERA NP	2/22 UCF (L, 3-7) 1.1 1 0 0 0 2 0 0.00	20
2/20	PRESBYTERIAN (W, 6-1) W - 1.0 2 0 0 1 2 0 0.00 29	2/25 ALABAMA A&M (W, 10-0) 1.0 0 0 0 0 2 0 0.00	11
2/24	ALABAMA A&M (W, 33-0) 1.0 0 0 0 0 2 0 0.00 17 vs. #25 Oklahoma (L. 3-4 [10]) 0.0 1 0 0 1 0 0 0.00 10	2/28 WRIGHT STATE (W, 7-2) - 1.0 0 0 0 1 1 0 0.00 3/8 CHICAGO STATE (W. 9-0) - 1.0 0 0 0 1 2 0 0.00	14 16
2/26 3/6	vs. #25 Oklahoma (L, 3-4 [10]) 0.0 1 0 0 1 0 0 0.00 10 #18 BOSTON COLLEGE (W, 16-1) 2.0 0 0 0 1 4 0 0.00 31		16 37
3/6 3/9	at UAB (W, 6-5) W - 4.0 2 1 0 0 8 0 0.00 56	3/10 GEORGIA TECH (L, 2-6) 1.2 2 1 1 1 1 0 1.00	3/
3/14	LITTLE ROCK (L, 6-12) 3.0 3 1 1 0 3 0 0.82 34	2021 - JUNIOR YEAR	
4/11	#4 MISSISSIPPI STATE (L, 10-19) 0.1 2 2 2 1 0 0 2.38 18	Date Opp (Res.)  DEC QS IP H R ER BB SO HR ERA	NP
1, 11	3.1 2 2 2 1 0 0 2.30 10	2/20 PRESBYTERIAN (W, 6-1) - 1.0 1 0 0 0 1 0 0.00	
	JACK OWEN'S CAREER APPEARANCES	2/24 ALABAMA A&M (W, 33-0) 1.0 1 0 0 0 0 0.00	
*-Sta		2/26 vs. #25 Oklahoma (L, 3-4 [10]) 2.0 1 0 0 1 3 0 0.00	39
2018 -	FRESHMAN YEAR	2/28 vs. Texas A&M (W, 6-1) 1.0 0 0 0 1 0 0.00	15
Date	Opp (Res.) DEC QS IP H R ER BB SO HR ERA NP	3/7 #18 BOSTON COLLEGE (L, 9-11 [10]) 0.2 0 0 0 0 1 0 0.00	
2/17	LONGWOOD (W, 25-1) 1.0 1 1 1 2 1 0 9.00 29	4/1 at #1 Arkansas (W, 2-1) 1.0 1 0 0 0 0 0.00	
3/3	BYU (W, 21-4) 3.0 2 0 0 0 1 0 2.25 33	4/3 at #1 Arkansas (L, 5-6 [10]) 2.0 2 2 2 1 2 0 2.08	
3/13	GEORGIA TECH (W, 12-7) 3.0 2 0 0 1 5 0 1.29 45	4/9 #4 MISSISSIPPI STATE (L, 5-6) L - 2.0 1 1 1 1 2 0 2.53	
3/20	*at Georgia Tech (L, 6-4) L - 3.1 9 6 6 2 3 1 6.10 56	4/15 at Alabama (L, 7-8 [10]) L - 1.0 3 1 1 0 2 0 3.09	
3/27	*vs. Alabama (W, 5-2) W - 4.0 1 0 0 2 4 0 4.40 73	4/17 at Alabama (L, 9-10) 0.2 4 3 3 0 1 2 5.11	
4/1	#24 MISSOURI (L, 5-0) 1.0 1 0 0 0 1 0 4.11 18	4/20 SAMFORD (W, 6-4) - 1.0 1 0 0 0 2 0 4.72	
4/3 4/7	ALABAMA A6M (W, 19-5) - 1.0 4 2 2 0 1 1 4.96 26 at #5 Arkansas (L. 13-2) - 0.0 1 4 4 3 0 0 7.16 20	4/25 #10 FLORIDA (W, 10-8 [7]) 1.2 2 2 0 0 2 0 4.20 4/30 at #20 Georgia (W, 10-6 [14]) 3.0 4 1 1 0 0 1 4.00	
4/10	at #5 Arkansas (L, 13-2) 0.0 1 4 4 3 0 0 7.16 20 *at Samford (L 12-3) L - 1.0 5 4 4 0 0 1 8.83 23	5/6 LSU (L, 3-8) 0.1 0 3 3 3 1 0 5.40	
4/24	*SAMFORD (W, 7-2) W - 5.1 6 2 2 0 5 0 7.54 77	5/8 LSU (W, 2-1) W - 2.1 0 0 0 1 4 0 4.79	
5/8	*SOUTH ALABAMA (W, 10-4) - 4.0 3 3 2 1 6 0 7.09 66	3/6 L30(W, 2-1)	20
5/11	at #5 Ole Miss (L, 8-3) - 1.0 1 0 0 0 1 0 6.83 10	JACK SOKOL'S CAREER APPEARANCES	
5/15	*at Troy (L, 9-5) 4.1 5 1 1 2 6 0 6.19 93	2021 - FRESHMAN YEAR	
5/22	*vs. Kentucky (W, 4-3 [11]) 2.2 2 1 1 3 1 1 5.97 43	Date Opp (Res.)  DEC QS IP H R ER BB SO HR ERA	NP
		2/24 *ALABAMA A&M (W, 33-0) W - 4.0 1 0 0 3 6 0 0.00	52
<u> 2019 -</u>	SOPHOMORE YEAR	3/21 at #4 Ole Miss (L, 11-19) 0.2 0 0 0 1 0 0 0.00	
Date	Opp (Res.) DEC QS IP H R ER BBSO HR ERA NP	5/12 *at Samford (L, 1-6) L - 2.1 1 2 2 3 2 0 2.57	51
2/17	GEORGIA SOUTHERN (W, 4-3) W - 4.2 4 0 0 2 4 0 0.00 67		
	at UCF (L, 1-6) 4.1 3 1 0 0 8 0 0.00 79	CARSON SWILLING'S CAREER APPEARANCES	
3/2	*CINCINNATI (W, 5-0) W X 7.0 3 0 0 0 10 0 0.00 88	2021 - FRESHMAN YEAR	ND
3/9	*UTSA (W, 5-0) W X 9.0 4 0 0 0 7 0 0.00 98	Date Opp (Res.)  DEC QS IP H R ER BB SO HR ERA	
	*#21TENNESSEE (W, 5-2) 4.0 2 1 1 0 4 1 0.31 55 #17 OLE MISS (W, 6-5) 2.1 0 0 0 1 1 0 0.29 29	2/19   PRESBYTERIAN (W, 14-3)	
	at #4 Vanderbilt (L. 5-9) - 2.1 3 1 1 1 3 0 0.53 43	3/6 #18 BOSTON COLLEGE (W, 16-1) 1.2 1 0 0 1 1 0 0.00	
5/3	*ALABAMA (W, 5-1) W - 5.0 5 1 1 2 0 0 0.70 63	3/12 LITTLE ROCK (W, 7-0) 1.0 0 0 0 1 0 0.00	
	*#7 GEORGIA (L, 2-11) L - 3.2 7 6 6 1 3 1 1.91 65	3/16 at Lipscomb (W, 9-7) W - 3.2 3 1 1 0 2 1 1.08	
5/17	*at #20 LSU (L, 1-5) L - 7.0 8 4 4 1 6 0 2.37 97	3/20 at #4 Ole Miss (L, 5-6) 1.2 2 0 0 1 3 0 0.90	
	*vs. #17 LSU (L, 3-4) 5.2 5 1 1 1 5 0 2.29 102	3/27 KENTUCKY (L, 4-6) 1.0 2 1 1 1 0 0 1.64	
5/31	*vs. Coastal Carolina (W, 16-7) 3.2 6 2 2 1 4 1 2.45 86	4/2 at #1 Arkansas (L, 5-6) L - 0.2 0 1 1 2 0 0 2.31	
6/8	*at #14 North Carolina (W, 11-7) 5.0 8 4 4 1 3 0 2.83 77	4/11 #4 MISSISSIPPI STATE (L, 10-19) 2.0 2 3 3 3 1 0 3.95	40
6/16	*vs. #6 Mississippi State (L, 4-5) 5.0 6 1 1 3 1 0 2.75 102	4/13 at #20 Georgia Tech (W, 7-3) 1.0 0 0 0 3 0 3.68	16
		4/16 at Alabama (W, 5-4) S - 2.0 1 1 0 0 3 0 3.24	38
	- JUNIOR YEAR	4/20 SAMFORD (W, 6-4) 2.0 0 0 0 2 0 2.89	
	Opp (Res.)  DEC QS IP H R ER BBSO HR ERA NP	4/23 #10 FLORIDA (L, 2-4) 0.2 2 0 0 0 0 0 2.79	
	*ILLINOIS-CHICAGO (W, 18-1) W - 5.0 3 1 1 3 8 1 1.80 71	4/25 #10 FLORIDA (L, 4-6) 0.2 0 0 0 1 0 2.70	
	*UCF (L, 3-7) L - 5.0 1 3 2 1 5 1 2.70 62	4/30 at #20 Georgia (W, 10-6 [14]) 1.0 1 0 0 0 0 2.57	
	*WRIGHT STATE (W, 20-6) W - 5.0 9 4 3 0 6 1 3.60 91	5/1 at #20 Georgia (W, 9-7) S - 3.1 5 3 3 1 5 0 3.33	
3/7	*CHICAGO STATE (W, 16-2) W X 6.0 4 2 2 1 6 0 3.43 74	5/6 LSU (L, 3-8) 0.2 1 0 0 0 1 0 3.24	
2021	CENIOD VEAD	5/8 LSU (W, 2-1) 0.2 1 0 0 2 1 0 3.16	22
<u>2021 -</u> Date	SENIOR YEAR           Opp (Res.)         DEC QS IP H R ER BBSO HR ERA NP		
	at #4 Ole Miss (L, 11-19) - 0.1 4 5 5 2 0 0 99.00 23		
	KENTUCKY (L, 6-7) L - 2.0 3 1 1 0 1 0 23.14 31		
4/2	*at #1 Arkansas (L, 5-6) 5.1 2 0 0 1 4 0 7.04 73		
	*#4 MISSISSIPPI STATE (L, 2-7) L - 3.2 9 6 6 1 2 2 9.53 71		
	*at Alabama (W, 5-4) W X 7.0 8 3 3 1 8 0 7.36 98		
	*#10 FLORIDA (L, 2-4) - X 7.0 7 2 2 0 7 1 6.04 110		
	* at #20 Georgia (L, 0-4) L - 5.0 4 2 2 2 6 0 5.64 86		
5/6	*LSU (L, 3-8) L - 6.1 7 4 4 1 4 0 5.65 92		





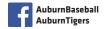


### **SUPERLATIVES AND MISCELLANEOUS NOTES**

STARTS BY POSITION	_
STARTING PITCHER	
Trace Bright 9 5-4	_
Cody Greenhill 8 3-5	
Mason Barnett 6 4-2	
Richard Fitts 6 4-2	
Jack Owen 6 1-5	
Jospeh Gonzalez 5 1-4	
Peyton Glavine 2 1-1	
Jack Sokol 2 1-1	
•	
CATCHER	_
Steven Williams 20 9-11	
Ryan Dyal 17 8-9	
Nate LaRue 7 3-4	
FIRST BASE	_
Tyler Miller 40 16-24	
J.S. Shenker 2 2-0	
Bryson Ware 2 2-0	
SECOND BASE	
Brody Moore 41 18-23	_
Garrett Farquhar 3 2-1	
THIRD BASE	
Rankin Woley 42 18-24	_
Tyler Miller 2 2-0	
7 7 7 7 7 7 7 7 7 7 7 7 7 7 7 7 7 7 7 7	
SHORTSTOP	_
Ryan Bliss 42 18-24	
Cole Foster 1 1-0 Brody Moore 1 1-0	
Brody Moore 1 1-0	
LEFT FIELD	_
Judd Ward 36 16-20	
Steven Williams 3 2-1	
Josh Hall 3 2-1	
Brayton Brown 2 1-1	
CENTER FIELD	_
Kason Howell 43 19-24	
Josh Hall 1 1-0	
RIGHT FIELD	
Bryson Ware 21 9-12	_
Steven Williams 16 7-9	
Josh Hall 6 4-2	
Bobby Peirce 1 0-1	
DESIGNATED HITTER	
Cam Hill 24 9-15	_
Bryson Ware 9 5-4	
Cole Foster 3 1-2	
Brayton Brown 2 1-1	
Steven Williams 2 2-0	
Tyler Miller 1 1-0	
Bobby Peirce 1 0-1	
J.S. Shenker 1 0-1	
Judd Ward 1 1-0	

	2021 AUBURN & OPPONENT	HIGHS
TEAM DATTING	AUDUDN	ODDONENT
TEAM BATTING Runs in a game	<b>AUBURN</b> 33, vs. AAMU (2/24)	OPPONENT
Runs in a gaine	14, vs. AAMU [4th] (2/24)	19, two times 10, MSU [1st] (4/11)
Most Hits in a game	27, vs. AAMU (2/24)	17, MSU (4/11)
Fewest Hits in a game	2, at Georgia (4/29)	2, LSU (5/8)
Hits in an inning	8, two times	2, LSU (5/8) 7, MSU [1st] (4/11)
2B in a game	11, vs. AAMU (2/24)	4, two times
3B in a game	2, vs. AAMU (2/24)	1, five times
HR in a game	4, three times	4, BC (3/5)
SB in a game	4, vs. Texas A&M (2/28)	4, Kentucky (3/26)
LOB in a game	12, vs. Baylor (2/27)	15, Oklahoma (2/26)
K in a game	16, at Arkansas (4/1)	15, UAB (3/9)
BB in a game	12, vs. AAMU (2/23)	12, Arkansas (4/3)
22 a 5ae	12, 1317 13 11313 (2, 23)	12,7
TEAM PITCHING	AUBURN	OPPONENT
K in a game	15, at UAB (3/9)	16, Arkansas (4/1)
BB in a game	12, at Arkansas (4/3)	12, AAMU (2/23)
Pitchers used	8, vs. MSU (4/11)	7, three times
Total Quality Starts	7	10
TEAM FIELDING	AUBURN	OPPONENT
Errors in a game	2, seven times	3, five times
DP turned in a game	4, at Arkansas (4/3)	3, two times
IND DATTING	AUBURN	OPPONENT
IND. BATTING Hits in a game	4, five times	4, two times
Runs in a game	6, Ware vs. AAMU (2/24)	4, two times 4, James [MSU] (4/11)
2B in a game	3, Bliss vs. LSU (5/6)	2, five times
3B in a game	1, eight times	1, six times
HR in a game	2, three times	2, three times
RBI in a game	7, Moore vs. AAMU (2/24)	5, two times
XBH in a game	3, two times	2, 16 times
SB in a game	2, Hall vs. AAMU (2/23)	2, three times
BB in a game	3, six times	3, five times
HBP in a game	2, Woley vs. BC (3/6)	4, Jordan [MSU] (4/11)
K in a game	4, two times	4, three times
Hitting Streak	12, Woley (2/28-3/21)	3, 20 times
Consec. G w/HR	3, Williams (4/13-16)	Allen, James [MSU] (4/9-10)
, ·		
IND. PITCHING	AUBURN	
K by a starter	9, Barnett vs. LR (3/13)	13, Hoglund [OM] (3/19)
K by a reliever	8, Mullins at UAB (3/9)	8, Kopps [AR] (4/1)
BB by a starter	5, Gonzalez at AR (4/3)	5, Bohannon [UAB] (3/9)
BB by a reliever	5, Barnett at AR (4/3)	5, Stewart [AAMU] (2/23)
IP by a starter	7.0, five times	8.0, Hoglund [OM] (3/19)
IP by a reliever	4.0, Mullins at UAB (3/9)	6.0, Godman [OU] (2/26)
MISCELLANEOUS	AUBURN	
Biggest comeback win	4, vs. Florida (4/25)	
Biggest blown lead loss		
Largest margin of victor		
Largest martin of defea		/11)
Longest game, Time	4:35, vs. Kentucky (3/26)	•
Longest game, Time (9		
Shortest game, Time (9		
Longest game, Innings	14, at Georgia (4/30)	
Largest crowd, Home	1,775, vs. LSU (5/8)	
Largest crowd, Road	10,304, at Ole Miss (3/20)	
Largest crowd, Neutral		
I		

STARTS B	Y ORDE	R
LEADOFF Ryan Bliss Judd Ward Josh Hall Kason Howell Steven Williams	28 10 2 2 2	9-19 7-3 2-0 1-1 1-1
<b>2ND SPOT</b> Ryan Bliss Judd Ward Tyler Miller Brody Moore Josh Hall	14 12 11 5	9-5 2-10 5-6 2-3 2-0
RD SPOT Rankin Woley Steven Williams Bryson Ware Tyler Miller Brody Moore	24 8 7 4 1	7-17 5-3 5-2 2-2 1-0
CLEANUP Steven Williams Rankin Woley Tyler Miller	17 17 10	9-8 11-6 0-10
sTH SPOT Brody Moore Tyler Miller Judd Ward Bryson Ware Steven Williams Cam Hill Kason Howell Rankin Woley	22 11 3 3 2 1 1	8-14 7-4 2-1 1-2 1-1 1-0 0-1
BTH SPOT Bryson Ware Cam Hill Kason Howell Steven Williams Tyler Miller Judd Ward Brody Moore Brayton Brown Ryan Dyal Josh Hall	14 10 5 4 3 3 2 1 1	7-7 4-6 2-3 2-2 2-1 2-1 1-1 0-1 0-1
TTH SPOT Kason Howell Cam Hill Steven Williams Bryson Ware Ryan Dyal Bobby Peirce Brayton Brown Tyler Miller Brody Moore J.S. Shenker Judd Ward	16 11 5 3 2 2 1 1 1 1	9-7 3-8 2-3 1-2 1-1 0-2 0-1 1-0 1-0 1-0
8TH SPOT Kason Howell Judd Ward Brody Moore Ryan Dyal Nate LaRue Bryson Ware Steven Williams Josh Hall Cam Hill J.S. Shenker	11 7 6 6 3 3 3 2 2	3-8 3-4 4-2 4-2 2-1 1-2 0-3 2-0 1-1 0-1
gTH SPOT Ryan Dyal Kason Howell Brody Moore Cole Foster Nate LaRue Judd Ward Garrett Farquhar Josh Hall Brayton Brown Bryson Ware J.S. Shenker	8 8 5 4 4 4 3 3 2 2	3-5 4-4 2-3 2-2 1-3 2-2 2-1 1-2 1-1 1-1







### **PITCHING NOTES**

2021 BULLPEN BY NU	JMBERS
Total App	152
Saves/Opp	6/12
IR/IRS	89/38
BA Against	.270
ERA	5.37
SAV Mason Barnett	<b>ES/OPF</b> 1/4
Blake Burkhalter	0/1
Richard Fitts	1/3
Cody Greenhill	1/1
Will Morrison	1/1
Carson Swilling	2/2
_	
INHERITED RUNNERS/ Mason Barnett	<u>SCUREL</u> 6/4
Trace Bright	4/2
Blake Burkhalter	9/3
Richard Fitts	2/1
Brooks Fuller	7/5
Peyton Glavine	3/2
Joseph Gonzalez	6/1
Cody Greenhill	2/1
Cam Hill	
	1/1
Will Morrison	12/1
Hayden Mullins	4/3
Carson Skipper	8/3
Jack Sokol	2/0
Carson Swilling	16/8
Seb Thomas	7/3
1ST BATTER FACED/R	
Mason Barnett	8/4
Trace Bright	8/5
Blake Burkhalter	14/10
Richard Fitts	5/2
Brooks Fuller	13/7
Peyton Glavine	12/7
Joseph Gonzalez	12/9
Cody Greenhill	4/2
Cam Hill	9/5
Nate LaRue	1/1
Will Morrison	13/10
Hayden Mullins	7/4
Jack Owen	2/1
Carson Skipper	15/11
Jack Sokol	1/0
Carson Swilling	18/10
Seb Thomas	10/7
REL	IEF ER/
Jack Sokol	0.00
Blake Burkhalter	2.20
Peyton Glavine	2.28
Hayden Mullins	2.38
Will Morrison	2.40
Carson Swilling	3.16
Joseph Gonzalez	3.54
Carson Skipper	4.79
Seb Thomas	6.08
Richard Fitts	6.23
Mason Barnett	6.57
Brooks Fuller	8.80
Nate LaRue	9.00
Trace Bright	9.75
Cody Greenhill	10.12
Cam Hilllack Owen	19.89 23.14
	73.14

#### 2021 Auburn Baseball Team Game-by-Game for Auburn (as of May 12, 2021) Batting (All games)

Date	Opponent	ab	r	h	rbi	2b	3b	hr	tb	hh	ibb	sb	CS	hbp s	20	sf	adp	k	ро	а	е	lob	avq
Feb 19	PRESBYTERIAN	39	14	14	14	1	1	2	23	6	0	1	1	1	0	0	0	6	27	4	1	8	.359
Feb 20	PRESBYTERIAN	35	6	11	5	2	0	3	22	0	0	1	0	1	0	0	0	7	27	7	0	6	.338
Feb 21	PRESBYTERIAN	32	2	8	2	2	0	0	10	6	0	1	1	1	1	1	0	6	30	14	2	11	.311
Feb 23	ALABAMA A&M	32	18	14	16	2	1	3	27	12	0	2	0	1	0	2	0	7	21	8	2	11	.341
Feb 24	ALABAMA A&M	48	33	27	33	11	2	1	45	11	1	3	0	4	0	4	0	5	27	10	0	10	.398
Feb 26	vs OU	38	3	11	2	1	0	2	18	3	0	0	0	0	0	0	3	7	29	10	1	8	.379
Feb 27	vs Baylor	35	6	9	6	1	1	1	15	9	0	2	0	0	0	0	1	7	27	13	1	12	.363
Feb 28	vs Texas A&M	35	6	12	5	2	0	0	14	5	0	4	2	0	1	0	1	6	27	12	0	8	.361
Mar 05	BOSTON COLLEG	35	2	7	2	1	0	0	8	4	0	0	0	0	0	1	0	6	27	6	1	11	.343
Mar 06	BOSTON COLLEG	36	16	11	16	1	0	4	24	7	0	0	0	2	0	0	0	8	27	11	1	5	.340
Mar 07	BOSTON COLLEG	40	9	13	9	2	0	1	18	5	1	2	1	0	1	0	1	8	30	12	1	7	.338
Mar 09	at UAB	31	6	6	4	2	0	0	8	8	0	0	0	1	0	1	2	5	27	7	1	8	.328
Mar 12	LITTLE ROCK	30	7	8	6	1	0	2	15	4	0	1	0	0	1	0	2	7	27	8	0	4	.324
Mar 13	LITTLE ROCK	33	6	9	6	3	0	0	12	3	0	3	1	1	0	0	0	5	27	5	0	7	.321
Mar 14	LITTLE ROCK	38	6	13	6	1	0	2	20	1	0	0	0	0	0	1	1	6	27	6	1	7	.321
Mar 16	at Lipscomb	37	9	12	9	0	0	4	24	4	0	0	1	0	0	0	1	9	27	7	1	5	.322
*Mar 19	at Ole Miss	32	0	5	0	1	0	0	6	1	0	0	0	0	0	0	0	14	24	11	0	6	.314
*Mar 20	at Ole Miss	38	5	11	5	1	0	3	21	1	0	0	0	1	0	0	0	12	24	6	1	8	.312
*Mar 21	at Ole Miss	41	11	15	11	2	0	1	20	3	0	0	0	1	0	1	1	10	24	10	1	8	.315
*Mar 26	KENTUCKY	39	6	11	6	3	0	2	20	4	1	0	1	2	0	1	0	7	30	7	2	10	.314
*Mar 27		33	6	7	5	2	0	1	12	9	0	0	1	1	1	0	0	9	27	5	1	11	.309
	KENTUCKY	33	4	10	4	2	0	0	12	5	2	0	1	0	0	0	3	8	27	16	0	7	.309
*Mar 27	KENTUCKY	34		8	2	0	0	1	11	2	0	1	0	0	1	1	0	16	27	11	0	9	.309
*Apr 01	at Arkansas		2			1	0	2	17	2	0	0	0	1	0	0	0		24	7	1	8	
*Apr 02	at Arkansas	37	5 5	10	5 5		0	2		4	0	1	0		1	0	1	8	28	14	1	2	.304
*Apr 03	at Arkansas	32	5	4	4	0	-		10				1	0	•		0				-		.298
*Apr 09	MISSISSIPPI STAT	35		7 7		0	0	2	13	4	0	0	0	1	0	0	•	12	27 27	10	2	8	.294
*Apr 10	MISSISSIPPI STAT	33	2		2		0		11	0	-	-	-	0	-	-	0			10	-	4	.291
*Apr 11	MISSISSIPPI STAT	36	10	11	10 7	2	0	3	22	8	0	0	0	0	0	1	1	12	27	13	1	8	.292
Apr 13	at Georgia Tech	32	7				0	3	13 25		-	-	0		-	0	0	7	27	7	1	6	.289
*Apr 15	at Alabama	42	7	11	7	3	1	-		1	0	0	0	1	0	0	0	8			1	7	.288
*Apr 16	at Alabama	34	5	9	4	1	0	3	19	4	0	1	0	0	1	0	1	10	27	9	1	7	.287
*Apr 17	at Alabama	36	9	14	9	3	0	0	17	7	1		-	0	1	2		9	25	8	-	10	.290
Apr 20	SAMFORD	30	6	6	6	2	0	3	17	6	1	0	0	0	0	0	0	11	27	8	1	6	.288
Apr 21	JSU	38	8	12	7	6	1	1	23	8	0		0	0		0	0	9	30	11	2	11	.289
*Apr 23	FLORIDA	37	2	11	2	1	0	1	15	2	1	1	0	0	0	0	0	10	27	10	0	10	.289
*Apr 25	FLORIDA	33	10	13	9	2	0	3	24	2	0	0	0	1	0	0	0	4	21	9	1	8	.292
*Apr 25	FLORIDA	25	4	5	4	0	0	0	5	4	0	0	0	1	0	0	1	3	21	12	1	5	.290
*Apr 29	at Georgia	27	0	2	0	0	0	0	2	2	0	0	0	0	0	0	1	10	24	6	1	2	.285
*Apr 30	at Georgia	53	10	13	10	4	0	3	26	3	0	0	0	1	1	0	1	7	42	14	1	6	.284
*May 01	at Georgia	37	9	13	9	2	1	0	17	4	0	0	2	1	0	1	0	9	27	9	0	7	.286
*May 06	LSU	33	3	9	3	5	0	2	20	3	0	0	0	1	0	0	2	12	27	13	0	7	.285
*May 07	LSU	37	6	10	6	3	0	4	25	5	1	1	1	1	0	0	0	7	27	9	2	10	.285
*May 08	LSU	29	2	6	2	0	0	1	9	1	1	1	0	0	1	0	1	7	27	7	2	5	.284
May 12	at Samford	30	1	3	1_	1_	0	_1	7	3	0	0	1	0	0	0	0	13	24	9	0	5	.280
Totals		1550	299	434	286	82	8	70	742	194	10	28	17	26	12	17	27	3621	180	413	38	329	.280

### **AUBURN STARTING PITCHER BREAKDOWN**

	·	Quality	Run	RS/	Auburn	_
Starter	GS	Starts	Support	Start	Record	
T. Bright	9	1	44	4.9	5-4	
C. Greenhill	8	2	24	3.0	3-5	
M. Barnett	6	1	25	4.2	4-2	
R. Fitts	6	1	7	1.2	4-2	
J. Gonzalez	5	0	14	2.8	1-4	
J. Owen	6	2	14	2.3	1-5	
P. Glavine	2	0	2	1.0	1-1	
J. Sokol	2	0	19	9.5	1-1	

Auburn Ov	erall Ran	kings	Auburn SEC-Only Rankings							
Category	Rank	No.	Category	Rank	No.					
ERA	13th	5.35	ERA	12th	6.47					
Орр ВА	11th	.258	Орр ВА	11th	.286					
Hits Allowed	7th	387	Hits Allowed	13th	240					
Walks	6th	166	Walks	T-9th	99					
Strikeouts	13th	383	Strikeouts	T-11th	195					

	AUBURN PITCHING BREAKDOWN																				
STARTERS	11-11	5.33	182.1	165	118	108	59	159	24	.243	HOME	12-13	5.13	223.0	213	139	127	76	230	31	.252
RELIEVERS	9-13	5.37	211.0	222	137	126	107	224	26	.270	ROAD	7-9	5.74	142.2	143	99	91	74	136	17	.260
TOTALS	20-24	5.35	393.1	387	255	234	166	383	60	.258	NEUT.	1-2	5.20	27.2	31	17	16	16	17	2	.295





TEAM NOTES

# **HITTING NOTES**

20	21 M	IUL	JI-	ніт	GAMES
	2	3	4	5+	Total
Ryan Bliss	20	3	1	-	24
Tyler Miller	10	7	1	-	18
Rankin Woley	11	2	-	-	13
Brody Moore	7	3	2	-	12
Kason Howell	10	-	-	-	10
Bryson Ware	7	2	-	-	9
Steven Williams	9	-	-	-	9
Cam Hill	5	3	-	-	8
Judd Ward	3	2	1	-	6
Josh Hall	4	1	-	-	5
Garrett Farquhar	1	1	-	-	2
Brayton Brown	1	-	-	-	1
Ryan Dyal	1	-	-	-	1
Cole Foster	1	-	-	-	1
Nate LaRue	1	-	-	-	1

CAREE	R٨	1UL	II-	HIT	GAMES
	2	3	4	5+	Total
Ryan Bliss	44	9	2	-	55
Steven Williams	32	8	4	-	44
Rankin Woley	32	8	1	-	41
Judd Ward '	23	10	3	-	36
Kason Howell	26	3	-	-	29
Brody Moore	13	5	2	-	20
Tyler Miller	10	7	1	-	18
Bryson Ware	7	2	-	-	9
Cam Hill	5	3	-	-	8
Garrett Farquhar	4	1	-	-	5
Josh Hall .	4	1	-	-	5
Brayton Brown	1	-	-	-	1
Johnny Ceccoli	1	-	-	-	1
Ryan Dyal	1	-	-	-	1
Cole Foster	1	-	-	-	1
Nate LaRue	1	-	-	-	1
J.S. Shenker	1	-	-	-	1

20;	21 N	1UL	TI-	RBI	GAMES
	2	3	4	5+	Total
Tyler Miller	8	4	2	1	15
Steven Williams	7	-	2	-	9
Ryan Bliss	7	-	1	-	8
Brody Moore	7	-	-	1	8
Cam Hill	2	3	1	-	6
Judd Ward	6	-	-	-	6
Bryson Ware	4	-	2	-	6
Kason Howell	1	3	-	-	4
Brayton Brown	2	1	-	-	3
Rankin Woley	2	-	1	-	3
Ryan Dyal	2	-	-	-	2
Josh Hall	1	1	-	-	2
Nate LaRue	1	-	-	-	1
Bobby Peirce	1	-	-	-	1

CAREE	R M	IUL	TI-	RBI	GAMES
	2	3	4	5+	Total
Steven Williams	21	9	4	2	36
Ryan Bliss	16	2	5	-	23
Rankin Woley	15	5	3	-	23
Judd Ward	14	3	1	1	19
Tyler Miller	9	4	2	1	16
Brody Moore	10	-	-	1	11
Kason Howell	2	5	-	-	7
Cam Hill	2	3	1	-	6
Bryson Ware	4	-	2	-	6
Brayton Brown	2	1	-	-	3
Johnny Ceccoli	2	-	-	-	2
Ryan Dyal	2	-	-	-	2
Garrett Farquhar	1	-	1	-	2
Josh Hall	1	1	-	-	2
J.S. Shenker	2	-	-	-	2
Nate LaRue	1	-	-	-	1
Bobby Peirce	1	-	-	-	1

•		
	CAR	EER STARTS
	Career	Consec.
Steven Williams	182	16
Judd Ward	141	7
Ryan Bliss	126	39
Rankin Woley	124	39
Kason Howell	116	40
Brody Moore	60	-
Tyler Miller	52	42
Bryson Ware	32	1
Cam Hill	24	3
Ryan Dyal	17	6
Garrett Farquhar	13	1
Brayton Brown	11	-
Josh Hall	10	-
Nate LaRue	10	-
J.S. Shenker	9	-
Cole Foster	4	-
Johnny Ceccoli	2	-

Auburn Ove	erall SEC R	ankings	Auburn S	EC-Only Ra	nkings
Category	Rank	No.	Category	Rank	No.
Avg.	7th	.280	Avg.	8th	.262
Hits	9th	434	Hits	T-5th	222
2B	T-5th	82	2B	T-5th	39
HR	2nd	70	HR	1st	38
BB	9th	194	BB	8th	81
I					

		2021 AUBURN HOM			
No.	Player (#)	Opponent (Date)	On Outs		Pitcher
1	Judd Ward (1)	Presbyterian (2/19)	1 2	2	Miles (R)
2	Rankin Woley (1)	Presbyterian (2/19)	2 2 0 2	7 1	Rorabeck (R)
4	Bryson Ware (1)	Presbyterian (2/20) Presbyterian (2/20) Presbyterian (2/20)	0 2	7	McDaniel (L) Flood (R)
5	Nate LaRue (1) Ryan Bliss (1)	Presbyterian (2/20)	0 0	7	Flood (R)
6	Judd Ward (2)	Alahama A&M (2/23)	0 0	í	Febus (R)
7	Bryson Ware (2)	Alabama A&M (2/23) Alabama A&M (2/23)	1 0	i	Febus (R)
8	Brayton Brown (1)	Alabama A&M (2/23)	o o	5	Torres (R)
9	Tyler Miller (1)	Alabama A&M (2/24)	1 2	4	Baker (R)
10	Rýan Bliss (2)	Oklahoma (2/26)	0 1	3	Olds (R)
11	Steven Williams (1)	Oklahoma (2/26) Oklahoma (2/26)	0 2	3	Olds (R)
12	Tyler Miller (2)	Baylor (2/27)	0 0	8	Miller (R)
13	Cam Hill (1)	Boston College (3/6) Boston College (3/6) Boston College (3/6)	3 2	1	Sheehan (R)
14	Steven Williams (2)	Boston College (3/6)	1 1	4	Mancini (R)
15	Tyler Miller (3)	Boston College (3/6)	2 2 0 2	5 7	West (R)
16 17	Rankin Woley (2)	Boston College (3/6)	1 1	2	Lombardi (R)
18	Cam Hill (2) Ryan Bliss (3)	Boston College (3/7)	0 1	1	Vetrano (L) Funk (R)
19	Tyler Miller (4)	Little Rock (3/12) Little Rock (3/12)	2 2	5	Funk (R)
20	Steven Williams (3)	Little Rock (3/14)	0 1	3	DeCooman (L)
21	Brody Moore (1)	Little Rock (3/14)	ĭi	9	Barkley (R)
22	Tyler Miller (5)	Lipscomb (3/16)	0 1	2	Bierman (R)
23	Kason Howell (1)	Lipscomb (3/16)	0 0	3	Bierman (R)
24	Tyler Miller (6)	Lipscomb (3/16)	2 2	3	Bierman (R)
25	Ryan Bliss (4)	Lipscomb (3/16)	0 0	5	Williams (R)
26	Ryan Bliss (5)	Ole Miss (3/20)	0 0	5 3 7	McDaniel (R)
27	Ryan Bliss (6)	Ole Miss (3/20)	0 0	7	Miller (R)
28	Tyler Miller (7)	Ole Miss (3/20)	0 2 2 2	7 8	Miller (R)
29 30	Brayton Brown (2) Tyler Miller (8)	Ole Miss (3/21)	2 2 0 2	1	Savell (R) Miller (R)
30 31	Cam Hill (3)	Kentucky (3/26) Kentucky (3/26)	0 2	9	Jones (R)
32	Kason Howell (2)	Kentucky (3/20)	1 1	6	Kammin (R)
33	Brody Moore (2)	Arkansas (4/1)	o i	3	Wicklander (L)
34	Ryan Bliss (7)	Arkansas (4/2)	ŏò	1	Vermillion (R)
35	Steven Williams (4)	Arkansas (4/2)	0 1	4	Pallette (R)
36	Judd Ward (3)	Arkansas (4/3)	1 0	1	Lockhart (L)
37	Tyler Miller (9)	Arkansas (4/3)	2 2	6	Monke (L)
38	Rankin Woley (3)	Miss State (4/9)	0 0	4	MacLeod (L)
39	Bryson Ware (3)	Miss State (4/9)	0 2	4	MacLeod (L)
40 41	Cam Hill (4)	Miss State (4/10) Miss State (4/11)	0 2 1 2	2	Bednar (R)
42	Ryan Bliss (8) Kason Howell (3)	Miss State (4/11)	0 2	6	Fristoe (R) Harding (L)
43	Bryson Ware (4)	Miss State (4/11)	1 1	9	Hunt (R)
44	Bryson Ware (5)		ii	2	Grissom (R)
45	Steven Williams (5)	Georgia Tech (4/13) Georgia Tech (4/13)	1 2	6	Brown (R)
46	Steven Williams (6)	Alabama (4/15)	0 1	2	Ras (R)
47	Kason Howell (4)	Alabama (4/15)	1 2	4	Ras (R)
48	Kason Howell (5)	Alabama (4/15)	0 0	8	Freeman (R)
49	Tyler Miller (10)	Alabama (4/16)	0 1	1	Smith (R)
50	Bryson Ware (6)	Alabama (4/16)	1 2	2	Smith (R)
51	Steven Williams (7)	Alabama (4/16)	0 2	5	Smith (R)
52 53	Tyler Miller (11) Rankin Woley (4)	Samford (4/20) Samfrod (4/20)	1 0 1 1	1 3	Cravey (R)
54	Steven Williams (8)	Samford (4/20)	0 1	3	Cravey (R) Cravey (R)
55	Rankin Woley (5)	Jax State (4/21)	0 1	3	Magwood (R)
56	Ryan Bliss (9)	Florida (4/23)	1 2	3 7	Scott (R)
57	Tyler Miller (12)	Florida (4/25)	i ō	1	Mace (R)
58	Steven Williams (9)	Florida (4/25)	0 0	5	Mace (R)
59	Cam Hill (5)	Florida (4/25)	1 0	5	Leftwich (R)
60	Ryan Dyal (1)	Georgia (4/30)	0 0	5	Cannon (R)
61	Ryan Bliss (10)	Georgia (4/30)	1 1	14	Pasqua (R)
62	Rankin Woley (6)	Georgia (4/30)	0 2	14	Pasqua (R)
63	Steven Williams (10)	LSU (5/6) LSU (5/6) LSU (5/7) LSU (5/7)	0 1	6	Marceaux (R)
64	Ryan Dyal (2)	LSU (5/b)	0 1	7	Marceaux (R)
65 cc	Tyler Miller (13)	LSU (5//)	0 1	1	Labas (R)
66 67	Steven Williams (11)	LSU (5/7) LSU (5/7)	0 2 0 1	1 3	Labas (R) Labas (R)
68	Ryan Bliss (11) Ryan Dyal (3)	LSU (5/7) LSU (5/7)	1 2	6	Labas (R) Labas (R)
69	Judd Ward (4)	LSU (5/8)	0 2	3	Hilliard (R)
70	Kason Howell (6)	Samford (5/12)	0 0	8	Hurst (R)
		(5/ 12/		_	

AUBURN CAREER HOME RUN BREAKDOWN									
	1R	2R	3R	GS	Career	Home	Road	Last	
Bliss	12	3	1		16	8	8	5/7/21	
Brown	2		1		3	2	1	3/21/21	
Ceccoli	1				1	1		2/19/20	
Dyal	2	1			3	2	1	5/7/21	
Hill	2	2		1	5	5		4/25/21	
Howell	4	2			6	2	4	5/12/21	
LaRue	1				1	1		2/20/21	
Miller	6	3	4		13	7	6	5/7/21	
Moore	1	1			2	1	1	4/1/21	
Ward	5	3	3	0	11	7	4	5/8/21	
Ware	2	4			6	4	2	4/16/21	
Williams	16	9	8	1	34	18	16	5/7/21	
Woley	7	2	2		11	7	4	4/30/21	

	HITT	<u>ING S</u>	<u>TREAKS</u>
	Current	'21	Career
Ryan Bliss	-	8	10
Brayton Brown	-	2	3
Johnny Ceccoli	-	-	2
Ryan Dyal	-	4	4
Garrett Farquha	ar 1	1	3
Cole Foster	-	3	3
Josh Hall	1	4	4
Cam Hill	-	4	4
Kason Howell	1	5	6
Nate LaRue	-	2	2
Tyler Miller	1	7	7
Brody Moore	1	8	8
Bobby Peirce	-	1	1
J.S. Shenker	-	3	4
Judd Ward	-	5	7
Bryson Ware	-	6	6
Steven William	s -	6	6
Rankin Woley	-	12	12

RE/	ACHED B	<u>ase s</u>	<u>TREAKS</u>
	Current	'21	Career
Ryan Bliss	-	18	28
Brayton Brown	-	4	4
Johnny Ceccoli	-	3	3
Ryan Dyal	-	12	12
Garrett Farquha	ar 1	2	4
Cole Foster	-	5	5
Josh Hall	-	5	5
Cam Hill	-	8	8
Kason Howell	1	17	17
Nate LaRue	1	3	3
Tyler Miller	1	15	15
Brody Moore	2	11	11
Bobby Peirce	-	1	1
J.S. Shenker	-	3	11
Judd Ward	-	7	18
Bryson Ware	-	6	6
Steven William	s 1	13	25
Rankin Woley	2	12	17

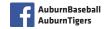
	RONI HIIZ
Player	No.
Brody Moore Judd Ward Josh Hall	3
Judd Ward	3
losh Hall	2
Rvan Bliss	1
Kason Howell	1
TOTAL	10
	SAC BUNTS

	JAC BUNTS
Plaver	No.
Kason Howell	3
Tyler Miller	2
Rvan Bliss	1
Brayton Brown	1
Brayton Brown Ryan Dyal	1
Garrett Farquhar	1
Josh Hall	1
Steven Williams	1
Rankin Woley	1
TOTAL	12

	SAL FLIES
Plaver	No.
Josh Hall	3
Tyler Miller	3
Rankin Woley	3
Judd Ward	2
Bryson Ware	2
Cam Hill	1
Nate LaRue	1
Brody Moore	1
Steven Williams	1
TOTAL	17

OUTFIELD A	SSISTS
Player	No.
Kason Howell	4
Steven Williams	2
Josh Hall	1
Judd Ward	1
TOTAL	8

	PINCH HITS
Plaver	No.
Cam Hill	2
Bobby Peirce	2
J.S. Shenker	2
Bryson Ware	2
Cole Foster	1
Josh Hall	1
TOTAL	10







Name		AUDUDN CAME BY CAME STARTING UNEUDS										
2/19   Presbyterian   Ward   Bliss   Ware   Woley   Miller   Williams   Howell   Hall   Moore   Greenhill											60	
2/20   Presbyterian   Ward   Biliss   Ware   Woley   Williams   Howell   Shenker   LaRue   Farquhar   Fitts   Farquhar												
		,				,						
2/23   Alabama AEM   Ward   Hall   Ware   Williams   Moore   Hill   Miller   LaRue   Foster   Bright   Part   Pa		,				,					•	
2/26   Alabama AEM   Ward   Hall   Ware   Williams   Woley   Miller   Howell   Hull   Moore   Greenhill		,										
2/26   V. Oklahoma   Ward   Bliss   Ware   Wolley   Miller   Howell   Hill   Moore   Greenhill												
2/27   28   S. Baylor   Ward   Bliss   Ware   Woley   Ware   Miller   Movel   Dyal   Brown   Bright											•	
2/28   Ws. Texas ABM   Williams   Bliss   Moore   Woley   Ware   Hall   Moore   Hall   Barnett   3/5   Boston College   Howell   Bliss   Williams   Woley   Miller   Ware   Hall   Moore   Hall   Barnett   3/7   Boston College   Howell   Bliss   Williams   Woley   Miller   Ware   Hall   Moore   Hall   Barnett   3/8   Alton College   Howell   Bliss   Williams   Woley   Miller   Ware   Hall   Moore   Hall   Bright   3/9   at UAB   Ward   Bliss   Williams   Woley   Miller   Ware   Hall   Moore   Hall   Bright   3/12   Little Rock   Ward   Bliss   Williams   Woley   Miller   Ware   Hall   Moore   Howell   Greathill   3/13   Little Rock   Bliss   Moore   Williams   Woley   Miller   Ware   Hall   Moore   Howell   Greathill   3/14   Little Rock   Bliss   Moore   Williams   Woley   Miller   Ware   Hall   Moore   Howell   Barnett   3/15   Lipscomb   Hall   Bliss   Williams   Woley   Miller   Ware   Ward   Moore   Howell   Greathill   3/16   Lipscomb   Hall   Bliss   Williams   Woley   Miller   Ware   Ward   Moore   Howell   Greathill   3/17   At Ole Miss*   Bliss   Ward   Woley   Miller   Ware   Ward   Moore   Howell   Greathill   3/18   At Ole Miss*   Bliss   Ward   Woley   Miller   Ware   Ward   Moore   Howell   Greathill   3/17   Kentucky*   Bliss   Ward   Woley   Miller   Moore   Williams   Ward   Hall   Barnett   3/18   At Ole Miss*   Bliss   Ward   Woley   Miller   Ward   Howell   Ward   Howell   Greathill   3/18   At Arkansas*   Bliss   Ward   Woley   Miller   Ward   Howell   Ward   Howell   Greathill   3/18   At Arkansas*   Bliss   Ward   Woley   Miller   Ward   Howell   Ward   Howell   Ward   3/18   At Arkansas*   Bliss   Ward   Woley   Ward   Ware   Williams   Ware   LaRue   Greathill   3/19   Malabama*   Bliss   Ward   Woley   Willer   Woore   Ward   Ware   Williams   Howell   Greathill   3/18   At Arkansas*   Bliss   Ward   Woley   Willer   Woley   Ward   Ware   Williams   Ware   LaRue   Greathill   3/19   At Arkansas*   Bliss   Ward   Woley   Williams   Woley   Williams   Ware   Williams   Ware   Williams							,					
3/5		,				,						
3/6						,				,		
3/7										,		
3/9						,						
						,						
										,		
	3/14			Moore	Williams	,	Miller	Brown			LaRue	Bright
3/20 at Ole Miss* Bliss Ward Woley Miller Moore Williams Hill Howell Foster Bright A 1/2 at Ole Miss* Bliss Ward Woley Miller Moore Williams Dyal Howell Foster Bright More Kentucky* Bliss Moore Woley Miller Howell Ward Peirce Shenker LaRue Barnett Moore Ware Brown Williams Ware LaRue Barnett Ward More Miller Howell Ward Peirce Shenker LaRue Barnett Ward Woley Miller Woley Ward Howell Williams Ware LaRue Gonzalez A/1 at Arkansas* Bliss Moore Miller Woley Ward Howell Williams Ware LaRue Greenhill Williams Ware LaRue Greenhill Williams Ware LaRue Greenhill Williams Ware LaRue Greenhill Williams Ware LaRue Gonzalez Ward Woley Miller Moore Howell Williams Ware LaRue Gonzalez Williams Ware LaRue Gonzalez Williams Ware LaRue Gonzalez Williams Ware LaRue Gonzalez Williams Ware Williams Ware LaRue Gonzalez Williams Ware Williams Ware LaRue Gonzalez Williams Ware Williams Ware Williams Howell Williams Ware LaRue Gonzalez Williams Ware Williams Ware Williams Ware Williams Howell Williams Ware	3/16	Lipscomb		Bliss	Williams	,		Ware				
3/21   at Ole Miss*   Bliss   Ward   Woley   Miller   Moore   Ward   Brown   Williams   Foster   Bright   3/26   Kentucky*   Bliss   Moore   Woley   Miller   Howell   Ward   Peirce   Shenker   LaRue   Barnett   3/27   Kentucky*   Bliss   Ward   Woley   Miller   Woley   Ward   Howell   Ward   Peirce   Shenker   LaRue   Barnett   3/27   Kentucky*   Bliss   Ward   Woley   Miller   Woley   Ward   Howell   Williams   3/27   Kentucky*   Bliss   Ward   Woley   Miller   Woley   Ward   Howell   Williams   3/28   Ward   Woley   Miller   Woley   Ward   Howell   Williams   4/2   at Arkansas*   Bliss   Ward   Woley   Miller   Moore   Hill   Howell   Williams   4/3   at Arkansas*   Bliss   Ward   Woley   Miller   Moore   Howell   Williams   4/4   Mississippi State*   Bliss   Ward   Woley   Miller   Moore   Hill   Ware   Williams   4/5   Mississippi State*   Bliss   Ward   Woley   Miller   Moore   Hill   Ware   Williams   Howell   Owen   4/10   Mississippi State*   Bliss   Ward   Woley   Miller   Moore   Hill   Ware   Williams   Howell   Owen   4/11   At Alabama*   Bliss   Moore   Miller   Woley   Ward   Ware   Williams   Howell   Foster   Bright   4/10   at Alabama*   Bliss   Moore   Miller   Woley   Ward   Ware   Williams   Howell   Foster   Bright   4/20   Samford   Bliss   Miller   Woley   Williams   Moore   Howell   Hill   Ware   Ward   Ware   4/21   Jacksonville State   Bliss   Miller   Woley   Williams   Moore   Howell   Hill   Ware   Ward   Ware   Ward   4/21   Jacksonville State   Bliss   Miller   Woley   Williams   Moore   Hill   Howell   Ward   Dyal   Branett   4/23   Florida*   Bliss   Miller   Woley   Williams   Moore   Hill   Howell   Ward   Dyal   Branett   4/24   Florida*   Bliss   Miller   Woley   Williams   Moore   Hill   Howell   Ward   Dyal   Branett   4/25   Florida*   Bliss   Miller   Woley   Williams   Moore   Hill   Howell   Ward   Dyal   Branett   4/26   Florida*   Bliss   Miller   Woley   Williams   Moore   Ware   Hill   Howell   Ward   Dyal   Fitts   5/2   at Georgia*   Bliss   Miller   Woley   Wi	3/19	at Ole Miss*	Ward	Bliss	Williams	Woley	Miller	Ware	Hill	Moore	Howell	Greenhill
3/26 Kentucky* Bilss Moore Woley Miller Moore Ware Brown Williams Howell Greenhill 3/27 Kentucky* Bilss Moore Woley Miller Howell Ward Peirce Shenker LaRue Barnett Arkansar* Bilss Moore Miller Woley Miller Woley Ward Howell Williams Ware LaRue Greenhill 4/2 at Arkansas* Bilss Moore Miller Woley Miller Moore Hill Howell Williams Dyal Owen A/3 at Arkansas* Bilss Ward Woley Miller Moore Howell Williams Ware LaRue Greenhill Woley Miller Moore Hill Howell Williams Dyal Owen A/3 at Arkansas* Bilss Ward Woley Miller Moore Howell Williams Ware LaRue Greenhill Williams Ware Williams Howell Dyal Greenhill Williams Ware LaRue Greenhill Williams Ware Williams Howell Dyal Greenhill Ware Williams Howell Dyal Greenhill Williams Ware Williams Howell Dyal Greenhill Ware Williams Howell Foster Bright A/16 at Alabama* Biliss Moore Miller Woley Ward Ware Williams Howell Foster Bright A/17 at Alabama* Biliss Miller Woley Williams Moore Ward Ware Williams Howell Foster Greenhill Ware Owen Williams Howell Ward Ware Williams Howell Foster Bright Ward Ware Williams Howell Foster Bright Ward Ware Williams Howell Foster Bright Ward Ware Williams Howell Ward Owen Ward Ware Williams Howell Ward Ware Owen Ward Ware Williams Howell Ward Ware Ward	3/20	at Ole Miss*	Bliss	Ward	Woley	Miller	Moore	Williams	Hill	Howell	Hall	Barnett
3/26 Kentucky* Bliss Moore Woley Miller Howell Ward Peirce Shenker LaRue Barnett 3/27 Kentucky* Bliss Moore Woley Miller Howell Ward Peirce Shenker LaRue Barnett 3/27 Kentucky* Bliss Ward Woley Miller Woley Ward Howell Williams Ware LaRue Greenhill 4/2 at Arkansas* Bliss Moore Miller Woley Ward Howell Williams Ware LaRue Greenhill 4/2 at Arkansas* Bliss Ward Woley Miller Moore Hill Howell Williams Dyal Owen 4/3 at Arkansas* Bliss Ward Woley Miller Moore Howell Williams Ware LaRue Greenhill Ward Williams Ware LaRue Gonzalez Williams Ware Williams Ware LaRue Gonzalez Williams Ware Williams Ware LaRue Gonzalez Williams Ware Williams Howell Owen Williams Ware Williams Ware Williams Howell Owen Williams Ware Williams Ware Williams Howell Foster Bright Alabama* Bliss Moore Miller Woley Ward Ware Williams Howell Foster Bright Alabama* Bliss Miller Woley Williams Moore Ward Howell Hill Ware Owen Ward Ware Williams Howell Foster Bright Ward Ware Williams Howell Foster Bright Ward Ware Williams Ware Ward Ware Owen Ward Howell Hill Ware Ward Owen Ward Ware Howell Ward Dyal Barnett Ward Ware Owen Ward Ware Howell Ward Dyal Fitts Woley Williams Moore Ware Hill Howell Ward Dyal Fitts Ward Ward Ward Ward Ward Ward Ware Owen Ware Hill Howell Ward Dyal Fitts Ward Ward Ward Ward Ward Ward Ward Ward	3/21	at Ole Miss*	Bliss	Ward	Woley	Miller	Moore	Williams	Dyal	Howell	Foster	Bright
3/27 Kentucky* Bliss Moore Miller Woley Ward Howell Williams Ware Creenhill Woley Ward Howell Williams Ware Creenhill Williams Ware Creenhill Williams Ware Canaly Creenhill Williams Ware Canaly Creenhill Williams Dyal Owen Willer Moore Hill Howell Williams Dyal Owen Ware Williams Ware LaRue Gonzalez Williams Ware LaRue Gonzalez Williams Ware Williams More LaRue Gonzalez Williams Ware Williams Howell Dyal Creenhill Williams Ware Williams Howell Dyal Creenhill Williams Ware Williams Howell Dyal Creenhill Ware Williams Howell Dyal Creenhill Williams Ware Williams Howell Dyal Creenhill Ware Williams Ware Williams Howell Dyal Creenhill Ware Williams Howell Dyal Ward Ware Williams Howell Ware Williams Howell Conzalez Williams At Alabama* Bliss Moore Miller Woley Ward Ware Williams Howell Foster Bright Alabama* Bliss Miller Woley Williams Moore Ward Howell Hill Ware Owen Ward Ware Williams Howell Foster Greenhill Ware Owen Ward Ware Williams Howell Foster Greenhill Ware Owen Ward Ware Williams Howell Foster Bright Williams Woley Williams Moore Howell Hill Ware Owen Ward Ware Williams Howell Foster Bright Williams Woley Williams Moore Howell Hill Ware Ward Owen Ward Ware Williams Woley Ward Ware Howell Ward Dyal Barnett Woley Williams Woley Williams Woley Williams Woley Ware Hill Howell Ward Dyal Fitts Plorida* Bliss Miller Woley Williams Woley Ware Hill Howell Ward Dyal Bright Woley Williams Woley Williams Woley Ware Howell Ward Dyal Bright Woley Williams Woley Williams Woley Ware Howell Ward Dyal Bright Woley Williams Woley Williams Woley Ware Howell Ward Dyal Bright Woley Williams Woley Williams Woley Ware Howell Ward Dyal Bright Woley Williams Woley Williams Woley Ware Howell Ward Dyal Bright Woley Williams Woley Williams Woley Ware Howell Ward Dyal Bright Woley Williams Woley Williams Woley Ware Howell Ward	3/26	Kentucky*	Bliss	Ward	Woley	Miller	Moore	Ware	•	Williams	Howell	
4/1 at Arkansas* Bliss Moore Miller Woley More Howell Williams Ware LaRue Greenhill A/2 at Arkansas* Bliss Ward Woley Miller Moore Howell Williams Ware LaRue Gonzalez A/9 Mississippi State* Bliss Ward Woley Miller Moore Howell Williams Howell Dyal Greenhill A/10 Mississippi State* Bliss Ward Woley Miller Moore Hill Ware Williams Howell Dyal Greenhill Ware Silving A/10 Mississippi State* Bliss Ward Woley Miller Moore Hill Ware Williams Howell Owen A/11 Mississippi State* Bliss Ward Woley Miller Moore Hill Ware Williams Howell Owen A/11 Mississippi State* Bliss Ward Woley Miller Moore Hill Ware Upyal Howell Gonzalez A/13 at Georgia Tech Bliss Moore Miller Woley Ward Ware Williams Howell Foster Bright A/16 at Alabama* Bliss Moore Miller Woley Williams Moore Ward Ware Williams Howell Foster Greenhill A/17 at Alabama* Bliss Miller Woley Williams Moore Howell Hill Ware Ward Gonzalez Miller Woley Williams Moore Howell Hill Ware Ward Ware Howell Shenker Bright Ward Ware Ward Ware Howell Shenker Bright Ward Ware Ward Ward Ware Wa							Howell					
4/2 at Arkansas* Bliss Ward Woley Miller Moore Hill Howell Williams Ware LaRue Conzalez Conzelez Conze	3/27	Kentucky*	Bliss	Ward	Woley	Miller	Williams	Moore	Hill	Howell	Dyal	Gonzalez
4/3 at Arkansas* Bliss Ward Woley Miller Moore Howell Williams Ware LaRue Gonzalez (4/9 Mississippi State* Bliss Ward Woley Miller Moore Ware Williams Howell Dyal Greenhill Oven (4/10 Mississippi State* Bliss Ward Woley Miller Moore Hill Ware Williams Howell Oven (4/11 Mississippi State* Bliss Ward Woley Miller Moore Hill Ware Williams Howell Oven (4/11 Mississippi State* Bliss Moore Miller Woley Ward Ware Williams Howell Foster Bright (4/13 at Alabama* Bliss Moore Miller Woley Ward Ware Williams Howell Foster Greenhill (4/17 at Alabama* Bliss Miller Woley Williams Moore Ward Howell Hill Ware Oven (4/18 at Alabama* Bliss Miller Woley Williams Moore Howell Hill Ware Oven (4/18 at Alabama* Bliss Miller Woley Williams Moore Hill Howell Ward Gonzalez (4/20 Samford Bliss Miller Woley Williams Moore Hill Howell Ward Dyal Barnett (4/21 Jacksonville State Bliss Miller Woley Williams Moore Hill Howell Ward Dyal Barnett (4/24 Florida* Bliss Miller Woley Williams Moore Hill Howell Ward Dyal Fitts (4/25 Florida* Bliss Miller Woley Williams Moore Hill Howell Ward Dyal Fitts (4/25 Florida* Bliss Miller Woley Williams Moore Hill Howell Ward Dyal Fitts (4/25 Florida* Bliss Miller Woley Williams Moore Ware Hill Howell Ward Dyal Fitts (4/25 Florida* Bliss Miller Woley Williams Moore Ware Hill Howell Ward Dyal Fitts (4/25 Florida* Bliss Miller Woley Williams Moore Ware Hill Howell Ward Dyal Fitts (4/25 Florida* Bliss Miller Woley Williams Moore Hill Howell Ward Dyal Fitts (4/25 Florida* Bliss Miller Woley Williams Moore Hill Howell Ward Dyal Bright (4/25 Florida* Bliss Miller Woley Williams Moore Hill Howell Ward Dyal Bright (4/25 Florida* Bliss Miller Woley Williams Moore Hill Howell Ward Dyal Bright (4/25 Florida* Bliss Miller Woley Williams Moore Hill Howell Ward Dyal Bright (4/25 Florida* Bliss Miller Woley Williams Moore Hill Howell Ward Dyal Bright (4/25 Florida* Bliss Miller Woley Williams Moore Hill Howell Ward Dyal Bright (4/25 Florida* Bliss Miller Woley Williams Moore Hill Howell Ward Dyal Bright (4/25 Florida* Bliss M	4/1	at Arkansas*	Bliss	Moore	Miller	Woley	Ward	Howell	Williams	Ware	LaRue	Greenhill
4/9Mississippi State*BlissWardWoleyMillerMooreWareWilliamsHowellDyalGreenhill4/10Mississippi State*BlissWardWoleyMillerMooreHillWareWilliamsHowellOwen4/11Mississippi State*BlissWardWoleyMillerMooreHillWareWilliamsHowellFosterBright4/13at Georgia TechBlissMooreMillerWoleyWardWareWilliamsHowellFosterBright4/16at Alabama*BlissMooreMillerWoleyWilliamsMooreWardHowellHowellFosterGreenhill4/17at Alabama*BlissMillerWoleyWilliamsMooreWardHowellHillWareWardGonzalez4/20SamfordBlissMillerWoleyWilliamsMooreWardWareHowellShenkerBright4/21Jacksonville StateBlissMillerWoleyWilliamsMooreHillHowellWardWareOwen4/23Florida*BlissMillerWoleyWilliamsMooreHillHowellWardWareOwen4/25Florida*BlissMillerWoleyWilliamsMooreWareHillHowellWardDyalFitts5/12at Georgia*BlissMillerWoleyWilliamsM	4/2	at Arkansas*	Bliss	Ward	Woley	Miller	Moore	Hill	Howell	Williams	Dyal	Owen
4/10 Mississippi State* Bliss Ward Woley Miller Moore Hill Ware Dyal Howell Owen 4/11 Mississippi State* Bliss Ward Woley Miller Moore Hill Ware Dyal Howell Gonzalez 4/13 at Georgia Tech Bliss Moore Miller Woley Ward Ware Williams Howell Foster Bright 4/16 at Alabama* Bliss Moore Miller Woley Ward Ware Williams Howell Foster Greenhill 4/17 at Alabama* Bliss Miller Woley Williams Moore Ward Howell Hill Ware Owen 4/18 at Alabama* Bliss Miller Woley Williams Moore Howell Hill Ware Ward 4/18 at Alabama* Bliss Miller Woley Williams Moore Ward Howell Shenker Bright 4/20 Samford Bliss Miller Woley Williams Moore Ward Ware Howell Shenker Bright 4/21 Jacksonville State Bliss Miller Woley Williams Moore Hill Howell Ward Dyal Barnett 4/23 Florida* Bliss Miller Woley Williams Moore Hill Howell Ward Dyal Fitts 4/24 Florida* Bliss Miller Woley Williams Moore Hill Howell Ward Dyal Fitts 4/25 Florida* Bliss Miller Woley Williams Moore Ware Hill Howell Ward Owen 4/30 at Georgia* Bliss Miller Woley Williams Moore Ware Hill Howell Ward Owen 4/30 at Georgia* Bliss Miller Woley Williams Moore Ware Howell Brown Glavine 4/30 at Georgia* Bliss Miller Woley Williams Moore Ware Howell Dyal Ward Owen 4/30 at Georgia* Bliss Miller Woley Williams Moore Ware Howell Ward Owen 4/30 at Georgia* Bliss Miller Woley Williams Moore Ware Howell Ward Dyal Fitts 5/2 at Georgia* Bliss Miller Woley Williams Moore Hill Howell Ward Dyal Fitts 5/3 at Georgia* Bliss Miller Woley Williams Moore Hill Howell Ward Dyal Bright 5/6 LSU* Bliss Miller Woley Williams Moore Hill Howell Ward Dyal Bright 5/7 LSU* Bliss Miller Woley Williams Moore Hill Howell Ward Dyal Bright 5/8 LSU* Bliss Miller Woley Williams Moore Hill Howell Ward Dyal Bright 5/11 at Samford Bliss Miller Woley Williams Moore Dyal Howell Ward Farquhar Sokol 5/14 Texas A6M* 5/15 Texas A6M* 5/16 Texas A6M* 5/18 Texas A6M* 5/18 Texas A6M* 5/19 Texas A6M*	4/3	at Arkansas*	Bliss	Ward	Woley	Miller	Moore	Howell	Williams	Ware	LaRue	Gonzalez
4/11 Mississippi State* Bliss Ward Woley Miller Moore Hill Ware Dyal Howell Gonzalez 4/13 at Georgia Tech Bliss Moore Miller Woley Ward Ware Williams Howell Foster Bright 4/16 at Alabama* Bliss Moore Miller Woley Williams Moore Ward Ware Williams Howell Foster Greenhill Ware Owen 4/17 at Alabama* Bliss Miller Woley Williams Moore Ward Howell Hill Ware Owen 4/18 at Alabama* Bliss Miller Woley Williams Moore Ward Howell Hill Ware Ward Gonzalez 4/20 Samford Bliss Miller Woley Williams Moore Ward Ware Howell Shenker Bright A/21 Jacksonville State Bliss Miller Woley Williams Moore Hill Howell Ward Dyal Barnett 4/23 Florida* Bliss Miller Woley Williams Moore Hill Howell Ward Dyal Bright A/25 Florida* Bliss Miller Woley Williams Moore Hill Howell Ward Dyal Fitts Florida* Bliss Miller Woley Williams Moore Ware Hill Howell Ward Dyal Fitts A/25 Florida* Bliss Miller Woley Williams Moore Ware Hill Howell Ward Dyal Fitts A/26 at Georgia* Bliss Miller Woley Williams Moore Ware Hill Howell Ward Owen Dyal Fitts A/26 at Georgia* Bliss Miller Woley Williams Moore Ware Hill Howell Ward Dyal Fitts A/26 at Georgia* Bliss Miller Woley Williams Moore Ware Hill Howell Ward Dyal Fitts A/27 at Georgia* Bliss Miller Woley Williams Moore Ware Hill Howell Ward Dyal Fitts A/28 at Georgia* Bliss Miller Woley Williams Moore Ware Hill Howell Ward Dyal Fitts A/28 at Georgia* Bliss Miller Woley Williams Moore Hill Howell Ward Dyal Bright Br	4/9	Mississippi State*	Bliss	Ward	Woley	Miller	Moore	Ware	Williams	Howell	Dyal	Greenhill
4/13       at Georgia Tech       Bliss       Moore       Miller       Woley       Ward       Ware       Williams       Howell       Foster       Bright         4/16       at Alabama*       Bliss       Moore       Miller       Woley       Ward       Ware       Williams       Howell       Foster       Greenhill         4/17       at Alabama*       Bliss       Miller       Woley       Williams       Moore       Howell       Hill       Ware       Ward       Gonzalez         4/20       Samford       Bliss       Miller       Woley       Williams       Moore       Hall       Howell       Shenker       Bright         4/21       Jacksonville State       Bliss       Miller       Woley       Williams       Moore       Hill       Howell       Ward       Dyal       Barnett         4/23       Florida*       Bliss       Miller       Woley       Williams       Moore       Hill       Howell       Ward       Dyal       Britts         4/25       Florida*       Bliss       Miller       Woley       Williams       Moore       Ware       Hill       Howell       Brist         4/25       Florida*       Bliss       Miller       Wo	4/10	Mississippi State*	Bliss	Ward	Woley	Miller	Moore	Hill	Ware	Williams	Howell	Owen
4/16at Alabama*BlissMooreMillerWoleyWardWareWilliamsHowellFosterGreenhill4/17at Alabama*BlissMillerWoleyWilliamsMooreWardHowellHillWareOwen4/18at Alabama*BlissMillerWoleyWilliamsMooreHowellHillWareWardConzalez4/20SamfordBlissMillerWoleyWilliamsMooreWardWareHowellShenkerBright4/21Jacksonville StateBlissMillerWoleyWilliamsMooreHillHowellWardDyalBarnett4/23Florida*BlissMillerWoleyWilliamsMooreHillHowellWardDyalFitts4/25Florida*BlissMillerWoleyWilliamsMooreWareHillHowellWardDyalFitts4/25Florida*BlissMillerWoleyWilliamsMooreWareHillHowellWardDyalFitts5/1at Georgia*BlissMillerWoleyWilliamsMooreWareHillHowellWardDyalFitts5/2at Georgia*BlissMillerWoleyWilliamsMooreHillHowellWardDyalOwen5/7LSU*BlissMillerWoleyWilliamsMooreHillHowellWardDyal </td <td>4/11</td> <td>Mississippi State*</td> <td>Bliss</td> <td>Ward</td> <td>Woley</td> <td>Miller</td> <td>Moore</td> <td>Hill</td> <td>Ware</td> <td>Dyal</td> <td>Howell</td> <td>Gonzalez</td>	4/11	Mississippi State*	Bliss	Ward	Woley	Miller	Moore	Hill	Ware	Dyal	Howell	Gonzalez
4/17at Alabama*BlissMillerWoleyWilliamsMooreWardHowellHillWareOwen4/18at Alabama*BlissMillerWoleyWilliamsMooreHowellHillWareWardConzalez4/20SamfordBlissMillerWoleyWilliamsMooreWardWareHowellShenkerBright4/21Jacksonville StateBlissMillerWoleyWilliamsMooreHillHowellWardDyalBarnet4/23Florida*BlissMillerWoleyWilliamsMooreHillHowellWardDyalFitts4/25Florida*BlissMillerWoleyWilliamsMooreHillHowellWardDyalFitts4/25Florida*BlissMillerWoleyWilliamsMooreWareHillHowellBrownGlavine4/25Florida*BlissMillerWoleyWilliamsMooreWareHillHowellWardDyalFitts5/1at Georgia*BlissMillerWoleyWilliamsMooreHillHowellWardDyalWard5/2at Georgia*BlissMillerWoleyWilliamsMooreHillHowellWardDyalOwen5/76LSU*BlissMillerWoleyWilliamsMooreHillHowellWardDyalBright5/	4/13	at Georgia Tech	Bliss	Moore	Miller	Woley	Ward	Ware	Williams	Howell	Foster	Bright
4/18at Alabama*BlissMillerWoleyWilliamsMooreHowellHillWareWardGonzalez4/20SamfordBlissMillerWoleyWilliamsMooreWardWareHowellShenkerBright4/21Jacksonville StateBlissMillerWoleyWilliamsMooreHillHowellWardDyalBarnett4/23Florida*BlissMillerWoleyWilliamsMooreHillHowellWardDyalFitts4/25Florida*BlissMillerWoleyWilliamsMooreHillHowellWardDyalFitts4/25Florida*BlissMillerWoleyWilliamsMooreWareHillHowellBrownGlavine4/30at Georgia*BlissMillerWoleyWilliamsMooreWareHillHowellWardOyalFitts5/2at Georgia*BlissMillerWoleyWilliamsMooreWareHowellWardDyalOwen5/7LSU*BlissMillerWoleyWilliamsMooreHillHowellWardDyalOwen5/8LSU*BlissMillerWoleyWilliamsMooreHillHowellWardDyalBright5/14Texas A6M*Texas A6M*HillMooreDyalHowellWardFarquharSokol5/16Texas A6M* <t< td=""><td></td><td></td><td></td><td></td><td>Miller</td><td></td><td>Ward</td><td></td><td></td><td></td><td></td><td></td></t<>					Miller		Ward					
4/20SamfordBlissMillerWoleyWilliamsMooreWardWareHowellShenkerBright4/21Jacksonville StateBlissMillerWoleyWilliamsMooreHillHowellWardDyalBarnett4/23Florida*BlissMillerWoleyWilliamsMooreHillHowellWardDyalFitts4/24Florida*BlissMillerWoleyWilliamsMooreHillHowellWardDyalFitts4/25Florida*BlissMillerWoleyWilliamsMooreWareHillHowellWardDyalFitts4/30at Georgia*BlissMillerWoleyWilliamsMooreWareHillHowellWardDyalFitts5/1at Georgia*BlissMillerWoleyWilliamsMooreWareHowellWardDyalPitts5/2at Georgia*BlissMillerWoleyWilliamsMooreWareHowellWardDyalOwen5/1at Georgia*BlissMillerWoleyWilliamsMooreHillHowellWardDyalOwen5/2at Georgia*BlissMillerWoleyWilliamsMooreHillHowellWardDyalOwen5/1at SamfordBlissMillerWoleyWilliamsWareDyalHowellWardFarquharSokol <td></td> <td></td> <td></td> <td>Miller</td> <td>Woley</td> <td>Williams</td> <td>Moore</td> <td>Ward</td> <td></td> <td></td> <td></td> <td></td>				Miller	Woley	Williams	Moore	Ward				
4/21 Jacksonville State Bliss Miller Woley Williams Moore Hill Howell Ward Dyal Barnett 4/23 Florida* Bliss Miller Woley Williams Moore Hill Howell Ward Dyal Fitts Horida* Bliss Miller Woley Williams Moore Hill Howell Ward Dyal Fitts 4/25 Florida* Bliss Miller Woley Williams Moore Ware Hill Howell Brown Glavine Bliss Miller Woley Williams Moore Ware Hill Howell Ward Owen 5/1 at Georgia* Bliss Miller Woley Williams Moore Ware Hill Howell Ward Owen 5/1 at Georgia* Bliss Miller Woley Williams Moore Hill Howell Ward Dyal Fitts 5/2 at Georgia* Bliss Miller Woley Williams Moore Ware Howell Dyal Ward Bright 5/6 LSU* Bliss Miller Woley Williams Moore Hill Howell Ward Dyal Owen 5/7 LSU* Bliss Miller Woley Williams Moore Hill Howell Ward Dyal Owen 5/8 LSU* Bliss Miller Woley Williams Moore Hill Howell Ward Dyal Bright 5/11 at Samford Bliss Miller Woley Williams Hill Moore Dyal Howell Ward Farquhar Sokol 5/14 Texas A6M* 5/15 Texas A6M* 5/16 North Alabama 5/20 at Missouri*					,							
4/23Florida*BlissMillerWoleyWilliamsMooreHillHowellWardWareOwen4/24Florida*BlissMillerWoleyWilliamsMooreHillHowellWardDyalFitts4/25Florida*BlissMillerWoleyWilliamsMooreWareHillHowellBrownGlavine4/30at Georgia*BlissMillerWoleyWilliamsMooreWareHillHowellWardOwen5/1at Georgia*BlissMillerWoleyWilliamsMooreHillHowellWardDyalFitts5/2at Georgia*BlissMillerWoleyWilliamsMooreHillHowellWardDyalOwen5/2at Georgia*BlissMillerWoleyWilliamsMooreHillHowellWardDyalOwen5/2at SamfordBlissMillerWoleyWilliamsMooreHillHowellWardDyalBright5/14Texas A6M*Texas A6M*WareDyalHowellWardFarquharSokol5/18North AlabamaTexas A6M*5/20at Missouri*HillsWilliamsWare												
4/24Florida*BlissMillerWoleyWilliamsMooreHillHowellWardDyalFitts4/25Florida*BlissMillerWoleyWilliamsMooreWareHillHowellBrownGlavine4/30at Georgia*BlissMillerWoleyWilliamsMooreWareHillHowellWardDyalFitts5/2at Georgia*BlissMillerWoleyWilliamsMooreWareHowellDyalWardBright5/2at Georgia*BlissMillerWoleyWilliamsMooreWareHowellDyalWardBright5/2at Georgia*BlissMillerWoleyWilliamsMooreHillHowellWardDyalOwen5/1at SamfordBlissMillerWoleyWilliamsMoreHillHowellWardDyalBright5/11at SamfordBlissMillerWoleyWilliamsWareDyalHowellWardFarquharSokol5/15Texas A&M*5/15Texas A&M*5/20at Missouri*					Woley		Moore					
4/25Florida*BlissMillerWoleyWilliamsMooreWareHillHowellBrownGlavine4/30at Georgia*BlissMillerWoleyWilliamsMooreWareHillHowellWardOwen5/1at Georgia*BlissMillerWoleyWilliamsMooreHillHowellWardDyalFitts5/2at Georgia*BlissMillerWoleyWilliamsMooreWareHowellWardDyalOwen5/6LSU*BlissMillerWoleyWilliamsMooreHillHowellWardDyalOwen5/8LSU*BlissMillerWoleyWilliamsMooreHillHowellWardDyalBright5/11at SamfordBlissMillerWoleyWilliamsHillMooreDyalHowellWardFarquharSokol5/14Texas A&M*5/15Texas A&M*5/16Texas A&M*5/18North Alabama5/20at Missouri*					,							
4/30 at Georgia* Bliss Miller Woley Williams Moore Ware Hill Howell Ward Owen 5/1 at Georgia* Bliss Miller Woley Williams Moore Hill Howell Ward Dyal Fitts 5/2 at Georgia* Bliss Miller Woley Williams Moore Ware Howell Dyal Ward Bright 5/6 LSU* Bliss Miller Woley Williams Moore Hill Howell Ward Dyal Owen 5/7 LSU* Bliss Miller Woley Williams Moore Hill Howell Ward Dyal Bright 5/8 LSU* Bliss Miller Woley Williams Moore Hill Howell Ward Dyal Bright 5/11 at Samford Bliss Miller Woley Williams Hill Moore Dyal Howell Ward Fitts 5/11 at Samford Bliss Miller Woley Williams Ware Dyal Howell Ward Farquhar Sokol 5/15 Texas A&M* 5/16 Texas A&M* 5/16 Texas A&M* 5/17 Texas A&M* 5/18 North Alabama 5/20 at Missouri* 5/21 at Missouri*												
5/1 at Georgia* Bliss Miller Woley Williams Moore Hill Howell Ward Dyal Fitts 5/2 at Georgia* Bliss Miller Woley Williams Moore Ware Howell Dyal Ward Bright 5/6 LSU* Bliss Miller Woley Williams Moore Hill Howell Ward Dyal Owen 5/7 LSU* Bliss Miller Woley Williams Moore Hill Howell Ward Dyal Bright 5/8 LSU* Bliss Miller Woley Williams Moore Hill Howell Ward Dyal Bright 5/11 at Samford Bliss Miller Woley Williams Hill Moore Dyal Howell Ward Fitts 5/12 Texas A&M* 5/15 Texas A&M* 5/16 Texas A&M* 5/16 Texas A&M* 5/18 North Alabama 5/20 at Missouri* 5/21 at Missouri*					,							
5/2 at Georgia* Bliss Miller Woley Williams Moore Ware Howell Dyal Ward Bright 5/6 LSU* Bliss Miller Woley Williams Moore Hill Howell Ward Dyal Owen 5/7 LSU* Bliss Miller Woley Williams Moore Hill Howell Ward Dyal Bright 5/8 LSU* Bliss Miller Woley Williams Hill Moore Dyal Howell Ward Fitts 5/11 at Samford Bliss Miller Woley Williams Ware Dyal Howell Ward Farquhar Sokol 5/14 Texas AGM* 5/15 Texas AGM* 5/16 Texas AGM* 5/18 North Alabama 5/20 at Missouri* 5/21 at Missouri*												
5/6 LSU* Bliss Miller Woley Williams Moore Hill Howell Ward Dyal Owen 5/7 LSU* Bliss Miller Woley Williams Moore Hill Howell Ward Dyal Bright 5/8 LSU* Bliss Miller Woley Williams Hill Moore Dyal Howell Ward Fitts 5/11 at Samford Bliss Miller Woley Williams Ware Dyal Howell Ward Farquhar Sokol 5/14 Texas AGM* 5/15 Texas AGM* 5/16 Texas AGM* 5/18 North Alabama 5/20 at Missouri* 5/21 at Missouri*					,						,	
5/7 LSU* Bliss Miller Woley Williams Moore Hill Howell Ward Dyal Bright 5/8 LSU* Bliss Miller Woley Williams Hill Moore Dyal Howell Ward Fitts 5/11 at Samford Bliss Miller Woley Williams Ware Dyal Howell Ward Farquhar Sokol 5/14 Texas A&M* 5/15 Texas A&M* 5/16 Texas A&M* 5/18 North Alabama 5/20 at Missouri* 5/21 at Missouri*												_
5/8 LSU* Bliss Miller Woley Williams Hill Moore Dyal Howell Ward Fitts 5/11 at Samford Bliss Miller Woley Williams Ware Dyal Howell Ward Farquhar Sokol 5/14 Texas A&M* 5/15 Texas A&M* 5/16 Texas A&M* 5/18 North Alabama 5/20 at Missouri* 5/21 at Missouri*												
5/11 at Samford Bliss Miller Woley Williams Ware Dyal Howell Ward Farquhar Sokol 5/14 Texas A&M* 5/15 Texas A&M* 5/16 Texas A&M* 5/18 North Alabama 5/20 at Missouri* 5/21 at Missouri*												
5/14 Texas A&M* 5/15 Texas A&M* 5/16 Texas A&M* 5/18 North Alabama 5/20 at Missouri* 5/21 at Missouri*					,							
5/15       Texas A&M*         5/16       Texas A&M*         5/18       North Alabama         5/20       at Missouri*         5/21       at Missouri*			Bliss	Miller	Woley	Williams	Ware	Dyal	Howell	Ward	Farquhar	Sokol
5/16 Texas A&M* 5/18 North Alabama 5/20 at Missouri* 5/21 at Missouri*												
5/18 North Alabama 5/20 at Missouri* 5/21 at Missouri*												
5/20 at Missouri* 5/21 at Missouri*												
5/21 at Missouri*												
5/22 dt Missouti												
	3/22	מג ויווטטטעון										

<sup>\* -</sup> SEC Game





			AU	BURN 202	21 GAME-B	Y-GAME S	TARTERS				
DATE	OPP	SP	С	1B	2B	зΒ	SS	LF	CF	RF	DH
2/19	Presbyterian	Greenhill	Williams	Miller	Moore	Woley	Bliss	Ward	Howell	Hall	Ware
2/20	Presbyterian	Fitts	LaRue	Shenker	Farquhar	Woley	Bliss	Ward	Howell	Ware	Williams
2/21	Presbyterian	Barnett	Williams	Miller	Moore	Woley	Bliss	Ward	Howell	Hall	Ware
2/23	Alabama A&M	Bright	LaRue	Ware	Moore	Miller	Foster	Ward	Hall	Williams	Hill
2/24	Alabama A&M	Sokol	Dyal	Ware	Farquhar	Miller	Moore	Ward	Howell	Hall	Williams
2/26	vs. Oklahoma	Greenhill	Williams	Miller	Moore	Woley	Bliss	Ward	Howell	Ware	Hill
2/27	vs. Baylor	Fitts	LaRue	Miller	Moore	Woley	Bliss	Ward	Howell	Ware	Peirce
2/28	vs. Texas A&M	Bright	Dyal	Miller	Moore	Woley	Bliss	Williams	Howell	Ware	Brown
3/5	Boston College	Fitts	Dyal	Miller	Moore	Woley	Bliss	Williams	Howell	Hall	Ware
3/6	Boston College	Barnett	Williams	Miller	Moore	Woley	Bliss	Hall	Howell	Ware	Hill
3/7	Boston College	Bright	Williams	Miller	Moore	Woley	Bliss	Hall	Howell	Ware	Hill
3/9	at UAB	Gonzalez	Dyal	Miller	Moore	Woley	Bliss	Williams	Howell	Ware	Ward
3/12	Little Rock	Greenhill	Williams	Miller	Moore	Woley	Bliss	Ward	Howell	Ware	Hill
3/13	Little Rock	Barnett	Williams	Miller	Moore	Woley	Bliss	Hall	Howell	Ware	Hill
3/14	Little Rock	Bright	LaRue	Miller	Moore	Woley	Bliss	Brown	Howell	Williams	Hill
3/16	Lipscomb	Glavine	Williams	Miller	Moore	Woley	Bliss	Ward	Howell	Hall	Ware
3/19	at Ole Miss*	Greenhill	Williams	Miller	Moore	Woley	Bliss	Ward	Howell	Ware	Hill
3/20	at Ole Miss*	Barnett	Williams	Miller	Moore	Woley	Bliss	Ward	Howell	Hall	Hill
3/21	at Ole Miss*	Bright	Dyal	Miller	Moore	Woley	Bliss	Ward	Howell	Williams	Foster
3/26	Kentucky*	Greenhill	Williams	MIller	Moore	Woley	Bliss	Ward	Howell	Ware	Brown
3/27	Kentucky*	Barnett	LaRue	Miller	Moore	Woley	Bliss	Ward	Howell	Peirce	Shenker
3/28	Kentucky*	Gonzalez	Dyal	Miller	Moore	Woley	Bliss	Ward	Howell	Williams	Hill
4/1	at Arkansas*	Greenhill	LaRue	Miller	Moore	Woley	Bliss	Ward	Howell	Williams	Ware
4/2	at Arkansas*	Owen	Dyal	Miller	Moore	Woley	Bliss	Ward	Howell	Williams	Hill
4/3	at Arkansas*	Gonzalez	LaRue	Miller	Moore	Woley	Bliss	Ward	Howell	Williams	Ware
4/9	Mississippi State*	Greenhill	Dyal	Miller	Moore	Woley	Bliss	Ward	Howell	Williams	Ware
4/10	Mississippi State*	Owen	Williams	Miller	Moore	Woley	Bliss	Ward	Howell	Ware	Hill
4/11	Mississippi State*	Gonzalez	Dyal	Miller	Moore	Woley	Bliss	Ward	Howell	Ware	Hill
4/13	at Georgia Tech	Bright	Williams	Miller	Moore	Woley	Bliss	Ward	Howell	Ware	Foster
4/16	at Alabama*	Greenhill	Williams	Miller	Moore	Woley	Bliss	Ward	Howell	Ware	Foster
4/17	at Alabama*	Owen	Williams	Miller	Moore	Woley	Bliss	Ward	Howell	Ware	Hill
4/18	at Alabama*	Gonzalez	Williams	Miller	Moore	Woley	Bliss	Ward	Howell	Ware	Hill
4/20	Samford	Bright	Williams	Shenker	Moore	Woley	Bliss	Ward	Howell	Ware	Miller
4/21	Jacksonville State	Barnett	Dyal	Miller	Moore	Woley	Bliss	Ward	Howell	Williams	Hill
4/23	Florida* Florida*	Owen Fitts	Williams	Miller	Moore	Woley	Bliss	Ward	Howell	Ware Williams	Hill Hill
4/24 4/25	Florida*	Glavine	Dyal Williams	Miller Miller	Moore	Woley	Bliss	Ward Brown	Howell Howell	Ware	Hill
4/30	at Georgia*	Owen	Williams	Miller	Moore Moore	Woley Woley	Bliss Bliss	Ward	Howell	Ware	Hill
5/1	at Georgia*	Fitts	Dyal	Miller	Moore	Woley	Bliss	Ward	Howell	Williams	Hill
5/2	at Georgia*	Bright	Dyal	Miller	Moore	Woley	Bliss	Ward	Howell	Williams	Ware
5/6	LSU*	Owen	Dyal	Miller	Moore	Woley	Bliss	Ward	Howell	Williams	Hill
5/7	LSU*	Bright	Dyal	Miller	Moore	Woley	Bliss	Ward	Howell	Williams	Hill
5/8	LSU*	Fitts	Dyal	Miller	Moore	Woley	Bliss	Ward	Howell	Williams	Hill
5/11	at Samford	Sokol	Dyal	Miller	Farquhar	Woley	Bliss	Ward	Howell	Williams	Ware
5/14	Texas A&M*	30101	2 yui	1-111101	. arquitai	y	21133	waiu		***************************************	vvaic
5/15	Texas A&M*										
5/16	Texas A&M*										
5/18	North Alabama										
5/20	at Missouri*										
5/21	at Missouri*										
5/22	at Missouri*										
,											

<sup>\* -</sup> SEC Game





### **OVERALL STATS**



#### 2021 Auburn Baseball Overall Statistics for Auburn (as of May 12, 2021) (All games Sorted by Batting avg)



Record: 20-24 Home: 12-13 Away: 7-9 Neutral: 1-2 SEC: 6-18

Player	avg	gp-gs	ab	r	h	2b	3b	hr	rbi	tb	slg%	bb	hp	so	gdp	ob%	sf	sh	sb-att	ро	а	е	fld%
9 Bliss, Ryan	.358	42-42	179	39	64	12	0	11	33	109	.609	20	0	25	5	.422	0	1	5-10	40	109	7	.955
10 Miller, Tyler	.331	43-43	175	31	58	6	1	13	53	105	.600	14	0	36	4	.375	3	2	3-4	333	11	1	.997
19 Moore, Brody	.298	42-42	168	23	50	10	0	2	31	66	.393	11	1	22	3	.343	1	0	0-3	67	117	4	.979
4 Woley, Rankin	.291	42-42	165	27	48	10	0	6	19	76	.461	18	6	39	1	.375	3	1	1-1	29	81	7	.940
16 Hill, Cam	.284	28-24	88	13	25	3	1	5	22	45	.511	14	0	18	2	.379	1	0	0-0	0	2	0	1.000
8 Ware, Bryson	.260	37-32	123	31	32	5	1	6	25	57	.463	13	3	48	2	.340	2	0	3-4	54	1	0	1.000
41 Williams, Steven	.248	43-41	153	33	38	8	1	11	33	81	.529	27	1	40	3	.363	1	1	2-3	207	22	1	.996
5 Howell, Kason	.245	44-43	147	24	36	9	0	6	20	63	.429	24	6	32	0	.373	0	3	7-11	117	4	1	.992
1 Ward, Judd	.224	38-37	134	27	30	5	2	4	16	51	.381	16	3	30	3	.316	2	0	0-1	53	1	1	.982
47 Farquhar, Garrett	.353	13-3	17	5	6	3	0	0	1	9	.529	3	1	4	0	.476	0	1	1-1	6	9	1	.938
7 Foster, Cole	.333	11-4	21	5	7	3	0	0	1	10	.476	2	2	7	0	.440	0	0	0-0	3	8	1	.917
2 Hall, Josh	.326	20-10	43	10	14	2	2	0	9	20	.465	3	0	11	0	.347	3	1	5-6	25	1	1	.963
3 Brown, Brayton	.208	15-4	24	7	5	1	0	2	8	12	.500	4	1	11	1	.345	0	1	0-0	7	0	1	.875
34 Shenker, John Sam	.200	11-3	20	3	4	1	0	0	2	5	.250	2	1	10	0	.304	0	0	0-0	21	0	0	1.000
6 Peirce, Bobby	.200	8-2	15	3	3	1	0	0	4	4	.267	1	1	5	1	.294	0	0	0-0	1	0	0	1.000
28 LaRue, Nate	.182	12-7	22	4	4	1	0	1	3	8	.364	5	0	5	1	.321	1	0	0-0	63	3	0	1.000
17 Dyal, Ryan	.179	25-17	56	14	10	2	0	3	6	21	.375	17	0	19	1	.370	0	1	1-1	144	10	1	.994
Totals	.280	44	1550	299	434	82	8	70	286	742	.479	194	26	362	27	.366	17	12	28-45	1180	413	38	.977
Opponents	.258	44	1500	255	387	62	6	50	233	611	.407	166	39	383	39	.344	18	8	29-39	1174	369	43	.973

LOB - Team (329), Opp (296). DPs turned - Team (49), Opp (33). CI - Team (0), Opp (3). IBB - Team (10), Williams, S. 4, Miller, T. 3, Woley, R. 1, Ward, J. 1, Hill, C. 1, Opp (5). Picked off - Hall, J. 1, Moore, B. 1, Foster, C. 1.

#### (All games Sorted by Earned run avg)

Player	era	w-l	арр д	s c	g s	ho	sv	ip	h	r	er	bb	so	2b	3b	hr	b/avg	wp	hp	bk s	sfa s	sha_
20 Greenhill, Cody	3.35	3-0	12	8	) (	)/1	1	48.1	39	22	18	14	42	6	0	7	.220	5	2	1	1	2
18 Barnett, Mason	4.26	2-3	14	5	0 0	)/1	1	38.0	36	22	18	19	40	9	0	3	.259	3	5	1	4	2
44 Owen, Jack	5.65	1-4	8 (	5	0 0	)/0	0	36.2	44	23	23	8	32	8	0	3	.297	3	5	1	1	0
45 Gonzalez, Joseph	6.94	1-3	17 !	5	0 0	)/1	0	36.1	46	28	28	10	27	7	1	2	.305	5	4	1	0	0
43 Fitts, Richard	6.96	0-3	11 (	5	0 0	)/0	1	32.1	33	27	25	12	33	6	1	10	.264	1	0	0	3	0
21 Bright, Trace	7.99	4-4	17 9	9	0 0	)/0	0	41.2	42	39	37	18	38	8	1	9	.263	0	3	0	1	0
40 Burkhalter, Blake	2.20	0-0	14 (	0	0 0	)/2	0	16.1	10	5	4	15	21	1	0	3	.169	3	3	0	0	0
26 Mullins, Hayden	2.38	2-0	7 (	0	0 0	)/1	0	11.1	10	4	3	4	19	0	0	0	.222	3	1	0	0	0
33 Morrison, Will	2.40	1-0	13 (	0	0 0	)/0	1	15.0	13	5	4	6	10	2	0	1	.245	1	2	0	2	1
36 Sokol, Jack	2.57	1-1	3 :	2	0 0	)/1	0	7.0	2	2	2	7	8	2	0	0	.100	0	0	0	0	0
32 Swilling, Carson	3.16	1-1	18 (	0	0 0	)/1	2	25.2	21	10	9	11	27	2	1	1	.223	4	3	0	1	1
23 Glavine, Peyton	4.18	1-2	14	2	0 0	)/1	o	28.0	21	14	13	8	27	4	0	4	.208	0	2	0	0	1
29 Skipper, Carson	4.79	1-2	15 (	0	0 0	)/1	0	20.2	21	13	11	7	23	3	0	3	.253	5	2	0	1	0
27 Thomas, Seb	6.08	0-1	10 (	0	0 0	)/1	0	13.1	13	9	9	6	10	2	0	1	.277	0	2	0	1	1
14 Fuller, Brooks	8.80	0-0	13 (	0	0 0	)/0	0	15.1	21	16	15	13	18	0	1	2	.323	6	3	0	2	0
28 LaRue, Nate	9.00	0-0	1 (	0	0 0	0/0	o	1.0	2	1	1	0	1	0	0	1	.500	0	0	0	0	0
16 Hill, Cam	19.89	2-0	9 (	0	0 0	0/0	0	6.1	13	15	14	8	7	2	1	0	.448	2	2	0	1	0
Totals	5.35	20-24	44 4	4	0	3/3	6	393.1	387	255	234	166	383	62	6	50	.258	41	39	4	18	8
Opponents	6.09	24-20	44 4	4	0	2/2	10	391.1	434	299	265	194	362	82	8	70	.280	50	26	4	17	12

PB - Team (8), Dyal, R. 4, Williams, S. 3, LaRue, N. 1, Opp (3). Pickoffs - Team (3), LaRue, N. 1, Gonzalez, J. 1, Burkhalter 1, Opp (3). SBA/ATT - Dyal, R. (18-21), Williams, S. (11-15), Fitts, R. (8-10), Gonzalez, J. (5-6), Swilling, C. (3-4), Greenhill, C (3-3), Barnett, M. (0-3), Owen, J. (2-3), Glavine, P. (2-2), Sokol, J. (1-2), Mullins, H. (2-2), Morrison, W. (2-2), LaRue, N. (0-1), Skipper, C. (1-1), Bright, T. (0-1).







### **SEC STATS**



### 2021 Auburn Baseball Conference statistics for Auburn (as of May 08, 2021) (SEC games only Sorted by Batting avg)



Record: 6-18 Home: 2-10 Away: 4-8 SEC: 6-18

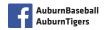
Player	avg	gp-gs	ab	r	h	2b	3b	hr	rbi	tb	slg%	bb	hp	so	gdp	ob%	sf	sh	sb-att	ро	а	е	fld%
9 Bliss, Ryan	.374	24-24	107	24	40	7	0	7	20	68	.636	11	0	16	3	.432	0	0	2-5	20	64	4	.955
19 Moore, Brody	.296	24-24	98	8	29	5	0	1	11	37	.378	3	1	16	0	.324	0	0	0-1	39	73	2	.982
4 Woley, Rankin	.287	24-24	94	8	27	4	0	2	9	37	.394	9	3	20	1	.361	2	1	0-0	18	46	2	.970
10 Miller, Tyler	.278	24-24	97	13	27	4	0	6	23	49	.505	10	0	25	2	.343	1	2	1-2	208	4	0	1.000
5 Howell, Kason	.247	24-24	81	13	20	6	0	4	9	38	.469	9	4	21	0	.351	0	2	1-3	70	2	1	.986
16 Hill, Cam	.241	18-16	54	7	13	2	0	3	6	24	.444	8	0	12	2	.339	0	0	0-0	0	1	0	1.000
41 Williams, Steven	.229	23-22	83	15	19	3	1	6	13	42	.506	10	0	26	1	.312	0	1	2-3	108	12	1	.992
8 Ware, Bryson	.211	19-14	57	9	12	1	0	3	7	22	.386	3	1	25	1	.258	1	0	0-0	20	0	0	1.000
1 Ward, Judd	.205	24-23	88	13	18	3	1	2	9	29	.330	5	3	22	3	.271	0	0	0-1	34	0	1	.971
34 Shenker, John Sam	.375	4-1	8	1	3	1	0	0	1	4	.500	0	0	3	0	.375	0	0	0-0	4	0	0	1.000
7 Foster, Cole	.333	4-2	9	1	3	2	0	0	0	5	.556	0	1	3	0	.400	0	0	0-0	0	3	0	1.000
6 Peirce, Bobby	.333	2-1	3	0	1	0	0	0	1	1	.333	0	0	0	0	.333	0	0	0-0	0	0	0	.000
17 Dyal, Ryan	.206	16-11	34	10	7	1	0	3	6	17	.500	9	0	13	1	.372	0	0	0-0	83	8	1	.989
3 Brown, Brayton	.182	6-2	11	3	2	0	0	1	5	5	.455	1	1	5	1	.308	0	0	0-0	3	0	1	.750
2 Hall, Josh	.100	8-1	10	2	1	0	0	0	3	1	.100	0	0	6	0	.083	2	1	1-1	5	0	0	1.000
28 LaRue, Nate	.000	5-3	9	1	0	0	0	0	1	0	.000	3	0	4	0	.231	1	0	0-0	21	0	0	1.000
47 Farquhar, Garrett	.000	4-0	3	0	0	0	0	0	0	0	.000	0	0	0	0	.000	0	0	0-0	0	1	0	1.000
Totals	.262	24	846	128	222	39	2	38	124	379	.448	81	14	217	15	.334	7	7	7-16	638	233	21	.976
Opponents	.286	24	839	167	240	41	4	30	152	379	.452	99	26	195	21	.374	12	6	22-26	656	199	19	.978

LOB - Team (173), Opp (177). DPs turned - Team (26), Opp (19). CI - Team (0), Opp (2). IBB - Team (7), Miller, T. 3, Williams, S. 2, Woley, R. 1, Ward, J. 1, Opp (4). Picked off - Foster, C. 1, Moore, B. 1.

#### (SEC games only Sorted by Earned run avg)

Player	era	w-I	app g	s	cg	sho	sv	ip	h	r	er	bb	so	2b	3b	hr	b/avg	wp	hp	bk:	sfa s	sha
20 Greenhill, Cody	4.09	1-0	8 5	5	0	0/0	0	33.0	30	18	15	9	27	3	0	6	.242	3	1	0	1	2
44 Owen, Jack	5.65	1-4	8 6	5	0	0/0	0	36.2	44	23	23	8	32	8	0	3	.297	3	5	1	1	0
18 Barnett, Mason	7.91	0-3	9 2	2	0	0/0	1	19.1	27	20	17	11	22	8	0	3	.342	3	3	1	3	2
45 Gonzalez, Joseph	10.38	1-3	9 4	4	0	0/0	0	21.2	33	25	25	9	12	5	1	2	.355	5	4	0	0	0
36 Sokol, Jack	0.00	0-0	1 (	)	0	0/0	0	0.2	0	0	0	1	0	0	0	0	.000	0	0	0	0	0
40 Burkhalter, Blake	1.69	0-0	6 (	)	0	0/0	0	5.1	2	1	1	7	6	0	0	1	.118	3	1	0	0	0
33 Morrison, Will	2.38	1-0	10 (	)	0	0/0	1	11.1	8	4	3	4	8	1	0	0	.205	0	2	0	1	1
27 Thomas, Seb	2.45	0-0	2 (	)	0	0/0	0	3.2	2	1	1	2	1	0	0	0	.154	0	0	0	0	0
23 Glavine, Peyton	3.95	0-1	7 :	1	0	0/0	0	13.2	12	7	6	4	14	2	0	3	.231	0	1	0	0	0
14 Fuller, Brooks	4.50	0-0	5 (	)	0	0/0	0	6.0	6	3	3	5	6	0	0	1	.261	2	1	0	0	0
32 Swilling, Carson	5.02	0-1	11 (	)	0	0/0	2	14.1	17	9	8	10	15	1	1	0	.309	4	3	0	1	1
29 Skipper, Carson	7.07	1-2	9 (	)	0	0/0	0	14.0	17	13	11	6	15	3	0	3	.288	5	2	0	1	0
43 Fitts, Richard	7.31	0-1	7 3	3	0	0/0	0	16.0	16	14	13	7	20	4	1	4	.258	0	0	0	3	0
21 Bright, Trace	13.21	1-3	9 3	3	0	0/0	0	15.2	22	24	23	12	16	6	1	4	.333	0	2	0	1	0
16 Hill, Cam	18.00	0-0	2 (	)	0	0/0	0	1.0	2	3	2	3	1	0	0	0	.400	0	0	0	0	0
26 Mullins, Hayden	54.00	0-0	1 (	)	0	0/0	0	0.1	2	2	2	1	0	0	0	0	.667	2	1	0	0	0
Totals	6.47	6-18	24 2	4	0	0/0	4	212.2	240	167	153	99	195	41	4	30	.286	30	26	2	12	6
Opponents	4.77	18-6	24 2	4	0	2/2	9	218.2	222	128	116	81	217	39	2	38	.262	20	14	2	7	7

PB - Team (5), Dyal, R. 4, Williams, S. 1, Opp (1). Pickoffs - Team (1), Burkhalter 1, Opp (2). SBA/ATT - Dyal, R. (12-14), Williams, S. (10-11), Fitts, R. (7-8), Gonzalez, J. (3-4), Swilling, C. (2-3), Owen, J. (2-3), Greenhill, C (3-3), Morrison, W. (2-2), Glavine, P. (2-2), Skipper, C. (1-1).







# HITTERS CONFERENCE-ONLY CAREER STATS

								В	liss	<u>, Ry</u>	an												
Year	avg	gp-gs	ab	r	h	2b	3b	hr	rbi	tb	slg%	bb	hbp	SO	gdp	ob%	sf	sh	sb-att	po	а	е	fld%
2019	.288	30-30	111	24	32	4	0	1	17	39	.351	13	2	17	4	.364	3	1	6-7	55	93	4	.974
2021	.374	24-24	107	24	40	7	0	7	20	68	.636	11	0	16	3	.432	0	0	2-5	20	64	4	.955
TOTAL	.330	54-54	218	48	72	11	0	8	37	107	.491	24	2	33	7	.397	3	1	8-12	75	157	8	.967
								Но	well	, Ка	ison												
Year	avg	gp-gs	ab	r	h	2b	3b	hr	rbi	tb	slg%	bb	hbp	SO	gdp	ob%	sf	sh	sb-att	ро	а	е	fld%
2019	.238	29-29	105	11	25	5	0	0	8	30	.286	7	4	29	2	.310	0	2	4-5	81	1	1	.988
2021	.247	24-24	81	13	20	6	0	4	9	38	.469	9	4	21	0	.351	0	2	1-3	70	2	1	.986
TOTAL	.242	53-53	186	24	45	11	0	4	17	68	.366	16	8	50	2	.329	0	4	5-8	151	3	2	.987
								Мс	ore	, Br	ody												
Year	avq	gp-gs	ab	Г	h	2b	3b	hr	rbi	tb	slg%	bb	hbp	S 0	gdp	ob%	sf	sh	sb-att	po	а	е	fld%
2019	.235	7-2	17	2	4	0	0	0	1	4	.235	0	0	4	2	.235	0	0	0-1	9	3		1.000
2021	.296	24-24	98	8	29	5	0	1	11	37	.378	3	1	16	0	.324	0	0	0-1	39	73		.982
TOTAL		31-26	115	10	33	5	0	1	12	41	.357	3	1	20		.311	0	0	0-2	48	76		.984
								١.٨	lord	1	44												
								VV	/ard	, Ju	uu												
Year	avg	gp-gs	ab	٢	h	2b	3b	hr	rbi	tb	sIg%	bb	hbp	S0	gdp	ob%	sf	sh	sb-att	ро	а	е	fld%
2018		18-12	41	5	8	1	1	0	3	11	.268	7	1	7	0	.327	0	1	0-1	37	1		1.000
2019			119	15	34	7	0	2	14	47	.395	13	2	27	0	.366	0	4	1-1	72	5		.963
2021		24-23	88	13	18	3	1	2	9	29	.330	5	3	22	3	.271	0	0	0-1	34	0	1	.971
TOTAL	.242	72-65	248	33	60	11	2	4	26	87	.351	25	6	56	3	.326	0	5	1-3	143	6	4	.974
							١	Will	iams	s, S1	teven												
Year	avg	gp-gs	ab	r	h	2b	3b	hr	rbi	tb	slg%	hh	hbp	S0	gdp	ob%	sf	sh	sb-att	po	а	е	fld%
2018		30-30	106	23	27	0	0	6	20	45	.425	25	2	22	1	.403	1	0	1-1	54	4		.967
2019			105	12	20	2	1	3	9	33	.314	15	1	32	1	.293	2	2	1-1	57	3	2	.968
2021		23-22	83	15	19	3	1	6	13	42	.506	10	0	26	1	.312	0	1	2-3	108	12	1	.992
TOTAL		83-82	294	50	66	5	2	15		120	.408	50	3	80	3	.340	3	3	4-5	219	19		.979
								Wo	lev.	Rai	nkin												
																							61.101
Year 0040	avg	gp-gs	<u>ab</u>	r	h	2b	3b	<u>hr</u>	<u>rbi</u>		slg%		hbp	S0		ob%		sh		po	aa		fld%
2019	.231		117	9	27	4	0	2	13	37		6	2	28	3	.280	0	0	1-1	231	20		1.000
2021 TOTAL		24-24 53-53	94 211	8 17	27 54	4 8	0	2 4	9 22	37 74	.394 .351	9 15	3 5	20 48	1 4	.361 .318	2	1	0-0 1-1	18 249	46 66	2	.970 .994
IOIAL	.230	55-55	211	1 /	54	0	U	4	22	74	.551	13	5	40	4	.010	2	I	1-1	249	00	2	.554

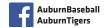






# **PITCHERS CONFERENCE-ONLY CAREER STATS**

								E!!!	D:	o la -	al												
								Fitts	, RI	char	<u>a</u>												
Year	ега	W -	app	gs	cg	sho	SV	ip	h	٢	er	bb	S0	2b	3b	hr	bf	bavg	wp	hbp	bk	sfa	sha
2019	7.88	2-3	9	5	0	0/0	0	24.0	38	21	21	6	17	6	0	5	111	.362	4	0	0	0	0
2021	7.31	0-1	7	3	0	0/0	0	16.0	16	14	13	7	20	4	1	4	72	.258	0	0	0	3	0
TOTAL	7.65	2-4	16	8	0	0/0	0	40.0	54	35	34	13	37	10	1	9	183	.323	4	0	0	3	0
								Fulle	er, B	rook	(S												
Year	era	w-l	app	gs	cq	sho	SV	ip	h	r	er	bb	S0	2b	3b	hr	bf	bavg	wp	hbp	bk	sfa	sha
2019	3.82		11	6	0	0/1	1	33.0	29	17	14	23	30	3	1	4	151	.238	6	2	0	1	3
2021	4.50		5	0	0	0/0	0	6.0	6	3	3	5	6	0	0	1	29	.261	2	1	0	0	0
TOTAL	3.92		16	6	0	0/1	1	39.0	35	20	17	28	36	3	1	5	180	.241	8	3	0	1	3
								Glavi	ne, I	Peyt	on												
Year	era	w -l	app	qs	cq	sho	SV	ip	h	r	er	bb	S0	2b	3b	hr	hf	bavq	wp	hbp	bk	sfa	sha
2018	0.00	0-0	1	0	0	0/0	0	0.1	1	0	0	0	1	0	0	0	2		0	0	0	0	0
2019	9.00	0-0	3	0	0	0/0	0	2.0	4	2	2	4	2	0	0	0	14	.400	0	0	0	0	0
2021	3.95	0-1	7	1	0	0/0	0	13.2	12	7	6	4	14	2	0	3	57	.231	0	1	0	0	0
TOTAL	4.50	0-1	11	1	0	0/0	0	16.0	17	9	8	8	17	2	0	3	73	.266	0	1	0	0	0
								Greer	nhill	, Co	dу												
Year	era	w-l	арр	gs	cg	sho	SV	ip	h	r	er	bb	S0	2b	3b	hr	bf	bavg	wp	hbp	bk	sfa	sha
2018	2.42	2-2	8	0	0	0/1	2	26.0	24	9	7	9	24	6	0	2	110	.245	1	2	0	0	1
2019	3.28	2-2	16	0	0	0/2	7	35.2	34	16	13	10	30	7	1	2	155	.248	3	5	0	2	1
2021	4.09	1-0	8	5	0	0/0	0	33.0	30	18	15	9	27	3	0	6	137	.242	3	1	0	1	2
TOTAL	3.33	5-4	32	5	0	0/3	9	94.2	88	43	35	28	81	16	1	10	402	.245	7	8	0	3	4
								Morr	isor	1, W	ill												
Year	era	w-l	app	qs	cq	sho	SV	ip	h	r	er	bb	SO	2b	3b	hr	hf	bavg	wn	hbp	bk	sfa	sha
2019	2.45	0-0	10	0	0	0/0	0	11.0	10	3	3	2	6	3	0	1	42	.263	0	1	0	1	0
2021	2.38	1-0	10	0	0	0/0	1	11.1	8	4	3	4	8	1	0	0	47	.205	0	2	0	1	1
TOTAL	2.42	1-0	20	0	0	0/0	1	22.1	18	7	6	6	14	4	0	1	89	.234	0	3	0	2	1
								Ow	en,	Jack	(												
Year	era	W -	app	qs	Cu	sho	SV	ip	h	r	er	bb	S0	2b	3b	hr	hf	bavq	wn	hbn	hk	sfa	sha
2018	18.00		3	0	0	0/0	0	2.0	3	4	4	3	2	0	0	0	11	.375	0	0	0	0	0
2019	4.81	1-2	6	4	0	0/0	0	24.1	25	13	13	6	17	3	0	2	103	.266	1	2	0	1	0
2021	5.65	1-4	8	6	0	0/0	0	36.2	44	23	23	8	32	8	0	3	162	.297	3	5	1	1	0
TOTAL	5.71	2-6	17	10	0	0/0	0	63.0	72	40	40	17	51	11	0	5	276	.288	4	7	1	2	0
								Skipp	er. (	Cars	on												
Vana						- b -		-				L. L.		01:	0.1-	le e	1. 6	h a · · ·		la le ce	j. 1.		al
Year 2010	16 20		<u>app</u>	gs	cg	sho	SV	10.0	1 1 1 1 1 1 1 1 1 1 1 1 1 1 1 1 1 1 1	20	er 10	<u>bb</u>	S 0	2b	3b	hr o		bavg		hbp	<u>bk</u>		sha
2019 2021	16.20 7.07		7 0	3	0	0/0	0	10.0	21 17	20 13	18	12	8 15	4	2	3	63 68	.412	1	0	1	0	0
TOTAL	10.88		9 16	0 3	0	0/0 0/0	0	14.0 24.0	38	33	11 29	6 18	15 23	3 7	0 2	3 6	131	.288 .345	5 6	2	0 1	1 1	0
TOTAL	10.00	1-4	10	J	U	0/0	U	24.0	30	33	29	10	23	1	2	O	131	.545	Ö	2	- 1	- 1	U





# **CAREER VS TEXAS A&M**

								Bli	SS,	Ry	an													
Year	avq	qp-qs	ab	٢	h	2b	3b	hr	rbi	tb	sIg%	bb	hbp	S0 C	qdp	ob%	sf	sh	sb-at	t	ро	а	е	fld%
2019	.273	3-3	11	1	3	0	0	0	0	3	.273	0	1	3	1	.333	0	0	0-0		6	12		.947
2021	.200	1-1	5	1	1	1	0	0	0	2	.400	0	0	0	1	.200	0	0	1-1		3	6		.000
TOTAL	.250	4-4	16	2	4	1	0	0	0	5	.313	0	1	3	2	.294	0	0	1-1		9	18	1	.964
								Fitt	s, R	ich	ard													
Year	era	W -	app	qs	cq s	ho	SV	ip	r	1	r e	r bb	SO	2b	3b	hr	b	of I	bavg	wp	hbp	bk	sfa	sha
2019	9.00		1	1		)/0	0	3.0				3 0	2	0	0	0	1		.385	0	0	0	0	0
								Full	er, E	3ro	oks													
Year	era	w -l	app	qs	cq s	ho	SV	ip	h	1	r e	r bb	SO	2b	3b	hr	b	of I	bavg	W D	hbp	bk	sfa	sha
2019	0.00		1	1		)/1	0	6.0				0 3	4	0	0	0	2		.200	2	0	0	0	0
								Gree	nhi	, (	Cody													
Year	era	W -	app	qs	cq s	ho	SV	ip	h	1	r e	r bb	SO	2b	3b	hr	h	of I	bavq	wp	hbp	bk	sfa	sha
2019	0.00		1	0		)/1	1	2.1				0 1	2		0	0			.000	0	0	0	0	0
								How	ell,	Ка	ason													
V						0.1	0.1				1 0/					1.0/								61.107
<u>Year</u> 2019	.273	gp-gs 3-3	<u>ab</u>	r 2	h 3	2b 0	3b 0	<u>hr</u> 0	<u>rbi</u> 1	1b 3	.273	<u>bb</u>	<u>hbp</u>	3	<u>1dp</u> 0	.385	0	<u>sn</u>	<u>sb-at</u> <b>0-0</b>	Į	<u>ро</u> 5	<u>а</u> 0		.000
2021	.500	1-1	2	1	1	0	0	0	1	1	.500	2	0	0	0	.750	0	0	1-2		2	0		.000
TOTAL	.308	4-4	13	3	4	0	0	0	2	4	.308	3	1	3	0	.471	0	0	1-2		7	0	0 1	.000
								Mor	risc	n,	VVIII													
Year	era	W -	арр	gs	cg s	ho	SV	ip	ıł	า	r e	er bb	S0	2b	3b	hr	t	of	bavg	wp	hbp	bk	sfa	sha
2019	0.00	0-0	1	0	0 (	0/0	0	1.0	(	)	0	0 0	1	0	0	0		2	.000	0	0	0	0	0
								W a	ard,	Ju	<u>dd</u>													
Year	avg	qp-qs	ab	r	h	2b	3b	hr	rbi	tb	sIg%	bb	hbp	S0 0	qdp	ob%	sf	sh	sb-at	t	po	а	е	fld%
2019	.273	3-3	11	0	3	1	0	0	2	4	.364	2	0	3	0	.385	0	0	0-0		2	2		.000
							\	Willia	ms	, S1	tever	1												
Year	avg	gp-gs	ab	r	h	2b	3b	hr	rbi	th	slg%	hh	hbp	so c	ndn	nh%	sf	sh	sb-at	t	ро	а	P	fld%
2018	.167		12	2	2	0	0	2	7	8		1	0	3		.231	0	0	0-0		1	1		.000
2019	.364		11	1	4	0	0	0	0	4		0	0	1		.364	0	0	1-1		4	0	0 1	.000
2021	.400	1-1	5	0	2	0	0	0	2	2	.400	0	0	0	0	.400	0	0	0-0		0	0		.000
TOTAL	.286	7-7	28	3	8	0	0	2	9	14	.500	1	0	4	0	.310	0	0	1-1		5	1	0 1	.000
								Wol	еу,	Rai	nkin													
Year	avq	gp-gs	ab	Г	h	2b	3b	hr	rbi	th	slg%	hh	hbp	S0 C	ndn	nh%	ς f	sh	sb-at	t	ро	а	Δ.	fld%
2019	.154		13	0	2	0	0	0	0		.154	0	0	3		.154		0	0-0		27	0		.000
2021	.200	1-1	5	0	1	0	0	0	1	1	.200	0	0	3	0	.200	0	0	0-0		0	2	0 1	.000
TOTAL	.167	4-4	18	0	3	0	0	0	1	3	.167	0	0	6	1	.167	0	0	0-0		27	2	0 1	.000







### **AUBURN vs TEXAS A&M - ROUND ROCK CLASSIC**



### 2021 Auburn Baseball Auburn vs Texas A&M



Feb 28, 2021 at Round Rock, Texas (Dell Diamond)

### Auburn 6 (6-2)

### Texas A&M 1 (4-4)

Player	ab	r	h	rbi	bb	so	ро	а	lob	Player	ab	r	h	rbi	bb	so	ро	а	lob
Williams, Steven If	5	0	2	2	0	0	0	0	0	BLAUM 2b	4	0	0	0	0	0	1	3	0
Bliss, Ryan ss	5	1	1	0	0	0	3	6	2	MINNICH rf	4	0	1	0	0	0	0	0	0
Moore, Brody 2b	4	1	1	0	1	1	2	3	1	FRIZZELL 1b	4	1	2	0	0	0	10	2	0
Woley, Rankin 3b	5	0	1	1	0	3	0	2	1	BOST dh	4	0	0	0	0	1	0	0	1
Ware, Bryson rf	5	1	1	0	0	0	6	0	1	SARTORI If	3	0	0	1	0	0	3	1	0
Miller, Tyler 1b	4	1	4	1	0	0	8	1	0	SCHMIDT 3b	1	0	0	0	3	0	2	3	0
Howell, Kason cf	2	1	1	1	2	0	2	0	0	BRITT cf	2	0	0	0	0	0	2	0	1
Dyal, Ryan c	3	1	1	0	1	1	5	0	1	TARGAC ph	0	0	0	0	1	0	0	0	0
Brown, Brayton dh	2	0	0	0	1	1	0	0	2	ALEJO cf	1	0	0	0	0	1	0	0	1
Bright, Trace p	0	0	0	0	0	0	1	0	0	HOEHNER c	3	0	1	0	0	0	7	0	1
Burkhalter, Blake p	0	0	0	0	0	0	0	0	0	HARRISON ss	3	0	0	0	0	2	2	3	2
Skipper, Carson p	0	0	0	0	0	0	0	0	0	CHILDRESS p	0	0	0	0	0	0	0	3	0
Hill, Cam p	0	0	0	0	0	0	0	0	0	DETTMER p	0	0	0	0	0	0	0	0	0
Totals	35	6	12	5	5	6	27	12	8	JOHNSTON p	0	0	0	0	0	0	0	0	0
										CRAIG p	0	0	0	0	0	0	0	0	0
										WERNER p	0	0	0	0	0	0	0	0	0

Totals

Score by Innings	1	2	3	4	5	6	7	8	9	R	Н	<u>E</u>
Auburn	0	0	0	1	0	0	2	2	1	6	12	0
Texas A&M	Ο	Ω	Λ	Ω	Λ	Λ	Λ	Λ	1	1	4	1

E - ALEJO(2). DP - AUBURN 1; TAMU 1. LOB - AUBURN 8; TAMU 6. 2B - Bliss, R.(2); Miller, T.(1); FRIZZELL(3). SH - Brown, B.(1). SF - SARTORI(1). SB - Bliss, R.(2); Miller, T.(1); Howell, K.(4); Dyal, R.(1). CS - Moore, B.(1); Howell, K.(1).

Auburn	ip	h	r	er	bb	so	ab	bf	np	Texas A&M	ip	h	r	er	bb	so	ab	bf	np
Bright, Trace	6.0	3	0	0	2	1	20	22	86	CHILDRESS	6.0	4	1	1	3	4	19	23	85
Burkhalter, Blake	1.0	0	0	0	1	0	3	4	11	DETTMER	0.1	2	2	2	1	0	3	4	15
Skipper, Carson	1.0	0	0	0	0	1	3	3	15	JOHNSTON	1.0	4	2	1	0	1	6	6	15
Hill, Cam	1.0	1	1	1	1	2	3	5	29	CRAIG	0.2	0	0	0	1	1	2	3	18
										WERNER	1.0	2	1	1	0	0	5	5	12

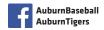
Win - Bright, T. (2-0). Loss - CHILDRESS (0-1). Save - None.

WP - Hill, C.(1). Pitches/strikes: Bright, T. 86/53; Burkhalter 11/6; Skipper, C. 15/10; Hill, C. 29/18; CHILDRESS 85/55; DETTMER 15/9; JOHNSTON 15/11; CRAIG 18/10; WERNER 12/8.

Umpires - HP: Chris Coskey 1B: John Wolfe 2B: Doug Williams 3B: John Brammer

Start: 11 a.m Time: 2hr52min Attendance:

Weather: 71 cloudy





29 1 4 1 4 4 27 15

### THE ROAD TO HOOVER

### 2021 SEC BASEBALL | WEEK 13

#### The Road To Hoover (through games of May 9)

Seed	SEC Record	SEC Winning Percentage
1. Arkansas*/Tennessee*	17-7	.708
2. Arkansas*/Tennessee*	17-7	.708
3. Vanderbilt*	16-7	.696
4. Mississippi State*	16-8	.667
5. Florida*	15-9	.625
6. Ole Miss*	14-10	.583
7. South Carolina*	12-12	.500
8. Alabama	11-12	.478
9. Georgia	11-13	.458 (wins head-to-head tiebreaker vs. Kentucky)
10. Kentucky	11-13	.458
11. LSU	9-15	.375
12. Texas A&M	7-17	.292
13. Auburn	6-18	.250
14. Missouri	5-19	.208

<sup>\*</sup>Clinched berth

#### **2021 SEC Tournament**

Tuesday, M	av 25	
Game 1	9:30 a.m.	#6 Seed vs. #11 Seed [SEC Network]
Game 2	1 p.m.	#7 Seed vs. #10 Seed [SEC Network]
Game 3	4:30 p.m.	#8 Seed vs. #9 Seed [SEC Network]
Game 4	8 p.m.	#5 Seed vs. #12 Seed [SEC Network]
Wednesda	y, May 26	
Game 5	9:30 a.m.	#3 Seed vs. Winner Game 1 [SEC Network]
Game 6	1 p.m.	#2 Seed vs. Winner Game 2 [SEC Network]
Game 7	4:30 p.m.	#1 Seed vs. Winner Game 3 [SEC Network]
Game 8	8 p.m.	#4 Seed vs. Winner Game 4 [SEC Network]
Thursday,	May 27	
Game 9	9:30 a.m.	Loser Game 5 vs. Loser Game 6 [SEC Network]
Game 10	1 p.m.	Loser Game 7 vs. Loser Game 8 [SEC Network]
Game 11	4:30 p.m.	Winner Game 5 vs. Winner Game 6 [SEC Network]
Game 12	8 p.m.	Winner Game 7 vs. Winner Game 8 [SEC Network]
Friday, Ma	y 28	
Game 13	3:00 p.m.	Winner Game 9 vs. Loser Game 11 [SEC Network]
Game 14	6:30 p.m.	Winner Game 10 vs. Loser 12 [SEC Network]
Saturday, I	May 29	
Game 15	Noon	Winner Game 13 vs. Winner Game 11 [SEC Network]
Game 16	3:30 p.m.	Winner Game 14 vs. Winner Game 12 [SEC Network]
Sunday, M	ay 30	
Game 17	2 p.m.	Winner Game 15 vs. Winner Game 16 [ESPN2]

All Times Central

#### Seeding

The two division champions shall be automatically seeded number one and number two based on winning percentage in conference competition. The rest shall be seeded numbers three through 12 based on winning percentage without regard to division. Ties will be broken in the following manner:

- $\ensuremath{\text{1}}$  . Two-Team Tie. The following procedure will be used in the following order until the tie is broken
  - A. Won-lost results of head-to-head competition between the two tied teams.
  - B. If two-teams are divisional opponents:
    - (1) Won-lost percentage within their division (over the 18-game SEC division schedule).
    - (2) Won-lost percentage of the two teams versus the No. 1 team in their division (and proceeding through the No. 7 team, if necessary).
  - C. If two teams are not divisional opponents:
    - (1) Won-lost record of the two teams versus the No. 1 seed using common opponents only (and proceeding through the No. 12 seed, if necessary).
    - (2) Coin flip by the Commissioner
- $2.\ \mbox{Three-Team}$  Tie (or more). The following procedure will be used in the following order until the tie is broken: (Note: If the three tied teams have three different records against each other, they shall be seeded in best-percentage order.) Otherwise, once the tie has been reduced to two teams, the two-team tiebreaker procedure will be used.
  - A. If all three teams are common opponents: Total won-lost percentage of games played among the tied teams.
  - B. Won-lost percentage of the tied teams versus the No. 1 seed and proceeding through the No. 12 seed, if necessary, using common opponents only.

    C. If three or more teams still are tied, the Commissioner will conduct a draw.











### **TV/RADIO ROSTER**



1 JUDD WARD





3 BRAYTON BROWN



4 RANKIN WOLEY



5 KASON HOWELL



**6** BOBBY PEIRCE



7 COLE FOSTER



8 BRYSON WARE



g RYAN BLISS



10 TYLER MILLER



11 KADE SNELL



13 BEN SCHORR



14 BROOKS FULLER



**16** CAM HILL



17 RYAN DYAL



**18 MASON BARNETT** 



19 BRODY MOORE



20 CODY GREENHILL



21 TRACE BRIGHT



22 GARRETT WADE



23 PEYTON GLAVINE



**24** PEYTON SYBRANDT



**26** HAYDEN MULLINS



28 NATE LARUE



29 CARSON SKIPPER



32 CARSON SWILLING



33 WILL MORRISON



34 JOHN SAMUEL SHENKER



**36** JACK SOKOL



40 BLAKE BURKHALTER



41 STEVEN WILLIAMS



43 RICHARD FITTS



**44** JACK OWEN



45 JOSEPH GONZALEZ 47 GARRETT FARQUHAR





30 BUTCH THOMPSON



35 KARL NONEMAKER



**39** GABE GROSS



15 TIM HUDSON

