

## 2020-21 AUBURN WOMEN'S BASKETBALL

AUBURN ATHLETICS COMMUNICATIONS: 392 SOUTH DONAHUE DRIVE || AUBURN, AL 36830 || AUBURNTIGERS.COM || @AUBURNWBB

#### 2020-21 SCHEDULE/RESULTS

5-18, 0-15 SEC

DATE	OPPONENT	TIME/TV/RESULT	
Nov. 25	USC UPSTATE	W	82-41
Nov. 28	SAMFORD	W	66-64
Dec. 1	GARDNER-WEBB	W	97-61
Dec. 5	at Houston	L	61-71
Dec. 8	BELMONT		PPD
Dec. 13	SOUTH ALABAMA	W	74-66
Dec. 16	STEPHEN F. AUSTIN	L	54-67
Dec. 17	NORTH FLORIDA	W	94-81
Dec. 20	BELMONT	L	57-78
Dec. 31	*at LSU	L	43-56
Jan. 3	*GEORGIA	L	44-76
Jan. 7	*at Ole Miss	L	58-62
Jan. 10	*MISSOURI		PPD
Jan. 14	*#12 KENTUCKY		PPD
Jan. 17	*at Florida	L	54-68
Jan. 21	*#12 KENTUCKY	L	71-76
Jan. 24	*at Alabama	L	55-67
Jan. 28	*#8/7 TEXAS A&M	L	69-84
Jan. 31	*at #19/18 Arkansas	L	67-77
Feb. 4	*#2/1 SOUTH CAROLINA	4 L	<u> 58-77</u>
Feb. 7	*MISSOURI	L	<u> 75-85</u>
<u>Feb. 11</u>	*at #24/25 Georgia	L	54-74
Feb. 14	*ALABAMA	L	78-92
Feb. 18	*at Mississippi State		PPD
Feb. 21	*VANDERBILT		Canceled
Feb. 23	*at Mississippi State	L	68-81
Feb. 25	*#16 ARKANSAS	L	69-74
Feb. 28	*at #20 Tennessee	L	54-88
Mar. 3	vs. (12) Florida	SECN	3 pm

All times Central. Home Games in BOLD CAPS.

- \* SEC Game
- + = SEC Network + / ESPN3.com

#### **AUBURN ATHLETICS COMMUNICATIONS**

WES TODDAss	istant Director/WBB Contact
	wlt0006@auburn.edu
	C: 334-750-5682
KIRK SAMPSON	Associate AD
	kirk@auburn.edu

Web	AuburnTigers.com
	@AuburnWBB
Facebook	/AuburnWBB
Instagram	@AuburnWBB
	(334) 844-9800



## GAME

#### Florida (10-12, 3-11)

Wednesday, March 3, 2021 • 3 p.m. CT 2021 SEC Tournament - First Round



Site	Greenville, S.C.
Venue	Bon Secours Wellness Arena
TV	SEC Network (Eric Frede, Tamika Catchings)
Radio	WQSI 93.9 FM (Brit Bowen, Larry DiChiara)
Audio Webcast	AuburnTigers.com / Auburn Athletics app
Live Stats	SECSports.com
Twitter	@AuburnWBB
Series Record	Auburn leads 38-23
in the SEC Tournament	Auburn leads 8-2
Last Meeting	Florida 68, Auburn 54 (Jan. 17, 2021, in Gainesville)

#### **GAMEDAY BREAKDOWN**

#### **AUBURN TIGERS**

Rankings	AP: NR   Coaches: NR
2020-21 Record	5-18
SEC	0-15
Home	5-9
	0-9
Neutral	0-0
Streak	L16
Head Coach	Terri Williams-Flournoy
Record at AU (Yrs.)	140-137 (9th)
Overall Record (Yrs.)	283-241 (17th)
Record vs. Florida	5-6

#### **FLORIDA GATORS**

.AP: NR   Coaches: NR
10-12
3-11
7-6
3-6
0-0
L4
Cam Newbauer
44-69 (4th)
122-118 (8th)
2-2

#### AUBURN PROJECTED STARTERS (based on last game)



**ALYCIA** REESE G • JR • 5-9 Columbus, Ga. PPG: 2.0 RPG: 0.9 0.3 APG:



**AICHA** COULIBALY F • FR • 6-0 Mali PPG: 5.0 RPG: 3.1 APG:



UNIQUE THOMPSON F • SR • 6-3 Theodore, Ala. PPG: 17.8 RPG: 12.9 APG: 1.3



ALAINA RICE G • SO • 5-8 Rockledge, Fla. 4.8 RPG: 2.4 APG:



**HONESTY SCOTT-GRAYSON** G • R-SO • 5-8 Brick, N.J. PPG: 14.6 RPG: 4.1

1.7

APG:

2.0

UFF THE BENCH							
No.	Pos.	Name	Ht.	Year	PPG	RPG	Hometown
1	G	Keya Patton	5-6	Jr.	6.0	1.7	Indianapolis, Ind.
2	G	Sania Wells	5-7	So.	3.4	0.9	Moss Point, Miss.
3	G	Annie Hughes	5-9	So.	3.0	2.1	Dutton, Ala.
4	G	Riley Donahue	5-10	Fr.	1.0	0.0	Atlanta, Ga.
10	F	Kiyae' White	6-2	R-Jr.	0.0	3.0	Macungie, Pa.
11	F	Romi Levy	6-2	Fr.	5.6	4.0	Herzliya, Israel
13	G	Kira Lowery	5-6	Jr.	2.6	1.1	Memphis, Tenn.
14	F	Jala Jordan	6-2	R-So.	7.2	3.2	Philadelphia, Pa.
24	G	Carsen McFadden	5-7	Fr.	0.5	0.5	Lucas, Texas
30	G	Morgan Robinson-Nwagwu	5-8	So.	1.8	1.1	Norcross, Ga.

Head Coach: Terri Williams-Flournoy

Assistants: La'Keshia Frett Meredith, Clarisse Garcia, Reneisha Hobbs

@AuburnWBB | @AuburnTigers @AUCoachFlo



/AuburnWBB /AuburnTigers

#### TEAM SCHEDULE AND MEDIA AVAILABILITY >> MARCH 1-7 (times Central unless noted otherwise)

MONDAY	TUESDAY	WEDNESDAY	THURSDAY	FRIDAY	SATURDAY	SUNDAY	
March 1	March 2	March 3	March 4	March 5	March 6	March 7	
PRACTICE	TRAVEL	SEC TOURNAMENT	SEC TOURNAMENT	SEC TOURNAMENT	SEC TOURNAMENT	SEC TOURNAMENT	
TBA	to Greenville, S.C.	3:00 Auburn vs.	12:30 Auburn vs.				
Auburn Arena		Florida	Kentucky				
	PRACTICE						
	TBA						
	in Greenville	Interviews Postgame	Interviews Postgame				
		via Zoom	via Zoom				

#### **AUBURN ATHLETICS COMMUNICATIONS SERVICES (COVID-19 EDITION)**

#### AUBURNTIGERS.COM

For updated game notes, statistics and all the latest information on Auburn basketball and gameday activities, go to AuburnTigers.com.

#### **INTERVIEW POLICIES**

- --Coach Williams-Flournoy, assistant coaches and selected athletes are available for phone and virtual interviews by contacting Wes Todd in the athletic communications office.
- --Following home games, interviews with Coach Flo and selected players will be conducted **via Zoom** following a 10-minute cooling-off period. Visiting coaches and players, if requested, will be available.
- --Interviews following road contests will be conducted via Zoom; the visiting SID will send out links beforehand.
- --Practices are closed to the public and media until further notice.

#### **CREDENTIALS**

Anyone wishing to cover Auburn women's basketball should contact Wes Todd in the communications office at least one day in advance in order to make the proper arrangements. Game credentials will be held at media will call, which will be at the north main entrance for the 2020-21 season. There will be no season credentials. Parking passes are not needed.

#### **GAME DAY SERVICES**

- --Printed flip cards will be available at each media seat. All other information (game notes, stats, etc.) will be available on AuburnTigers.com and StatBroadcast.com. Wireless internet is available in the Arena.
- --Media will only be permitted to access the concourse level of the arena. With the exception of an extremely limited number of photographers/videographers, access to the playing floor by persons not subject to the SEC's COVID-19 testing protocol is strictly prohibited.
- --Pool photos and video will be available on the SEC FTP site following all home games.

#### VIDEO SERVICES

FTP feeds of selected Auburn basketball highlights are available for the media. Highlights and postgame press conference video will be posted following each game to ImagenCloud and the SEC FTP site.

#### **COMMUNICATIONS STAFF**

Wes Todd Women's Basketball contact
cell: 334-750-5682
email: wlt0006@auburn.edu
Kirk Sampson Associate AD
cell: 334-750-1385

email: sampska@auburn.edu

#### **QUICK FACTS**

١	<b>GENERAL INFORMATION</b>	
١	Location	Auburn, Ala.
١	Founded	1856
١	Enrollment	30,440
١	Nickname	Tigers
١	Colors	Burnt Orange and Navy Blue
١	Facility (Capacity)	Auburn Arena (9,121)
١		1,438
١	President	Dr. Jay Gogue
١	Director of Athletics	Allen Greene
١	Sr. Assoc. AD/SWA	Monique Holland
١		

#### WOMEN'S BASKETBALL HISTORY

WOMEN 3 DASKE I DALL HISTORY	
First Year of Women's Basketball	1971
All-Time Record (Years)	952-515 (50th)
All-Time SEC Record (since 1981)	240-263
All-Time Home Record	445-133
at Auburn Arena (since 2010)	98-62
NCAA Tournament Appearances	21
Last NCAA App./Result	2019 - First Round
SEC Regular-Season Championship	s 5
1981,	1987, 1988, 1989, 2009
SEC Tournament Championships	4
	1991 1997 1990 1997

#### **COACHING & SUPPORT STAFF**

Head CoachTerri Williams-Flournoy
Alma Mater, YearPenn State, 1991
Overall Record
Auburn Record 140-137 (.505) / 9th year
Assistant Coach (Year) La'Keshia Frett Meredith (2nd)
Alma Mater, YearGeorgia (1997)
Assistant Coach (Year at Auburn) Clarisse Garcia (5th)
Alma Mater, YearVillanova (2007)
Special Asst. to the Head CoachReneisha Hobbs
Strength & Conditioning CoachLee Taylor
Director of Basketball Operations Bianca Webb
Director of Basketball Services Justin Peak
Athletic TrainerCathy Gordon
Grad. Student Mgrs Sean Holmes, AK Prestridge
ManagerTrey Larrimore

#### **TEAM INFORMATION**

9	I EAM INFURMATION	
	2019-20 Record	11-18
	2019-20 SEC Record	4-12
	SEC Finish	T-12th
	Starters Returning/Lost	
7	Letterwinners Returning/Lost	5/8
7	Redshirts Returning	2
	Newcomers	8

#### **GAMEDAY EXPERIENCE: AUBURN ARENA**

>> Auburn Arena is in its 11th season as home of Auburn Basketball. The Tigers are 98-62 since moving to the Arena in 2010-11. The facility seats 9,121 for basketball and also hosts Auburn volleyball and gymnastics.



Overall: 5-18 SEC	N TIGENS SPEED CHANT ::0-15	icha Coulibaly - ay-EE-sha coo-li-BALL-ee ala Jordan - JAY-lah omi Levy - RO-mee LEV-ee ira Lowery - KYE-rah lycia Reese - a-LEE-see-ah	Morgan Robinson-Nwagwu - WAH-goo Sania Wells - sa-NYE-uh Kiyae' White - kye-YAY Terri Williams-Flournoy - Fluh-NOY
0	<b>ALYCIA REESE</b> G•5-9•Jr.•Columbus, Ga.•Chattahoochee Valley CC	Pts   Reb   Ast   Stl   Blk	LAST GAME (at UT): 10 pts, 1 reb, 2-4 3FG - SEC-best 10 points in 3rd career start at UT (2/28) - 10 pts, 2-3 3FG in 16 mins at Houston (12/5) - 4 points in Auburn debut vs. USC Upstate (11/25) - Played 2 seasons at CVCC in Phenix City; avg. 12.8p, 3.8r LAST GAME (at UT): DNP
1	<b>KEYA PATTON</b> G•5-6• Jr.• Indianapolis, Ind.• Wabash Valley College	Season High         14         5         2         2         1           Career High         14         5         2         2         1           PPG         RPG         APG         FG         3FG         FT           20-21         6.0         1.7         0.7         .327         .237         .792	Season-high 14 points in win over Gardner-Webb Two-time NJCAA All-American; 1st team in 2020 Avg. 20.8 pts, 6.8 reb, 6.4 ast, 2.9 stl as JC sophomore Scored 1,000+ points in two JC seasons
2	<b>SANIA WELLS</b> G•5-7•So.•Moss Point, Miss.•East Central HS	Pts         Reb         Ast         Stl         Blk           Season High         12         5         2         1         1           Career High         12         5         3         2         1           PPG         RPG         APG         FG         3FG         FT           20-21         3.4         0.9         0.8         .245         .268         .643	LAST GAME (at UT): 6 points, 2 assists  Career-high 12 points vs Arkansas (2/25)  Career-high 5 rebounds at Florida (1/17)  Played in 25 games as freshman; 8.6 mins/game  Scored 4 points in Auburn debut at UAB
3	ANNIE HUGHES G•5-9•So.•Dutton, Ala.•Pisgah HS	Pts         Reb         Ast         Stl         Blk           Season High         17         7         1         3         1           Career High         17         7         4         3         1           PPG         RPG         APG         FG         3FG         FT           20-21         3.0         2.1         0.6         355         242         .583	LAST GAME (at UT): 2 points, 3 rebounds  • Career-high 17 pts, 7 reb, 3 stl vs. North Florida (12/17)  • Scored SEC-best 8 points at Missouri (2/27/20)  • Played in all 29 games in '19-20; started 7
4	RILEY DONAHUE G • 5-10 • Fr. • Atlanta, Ga. • Marist School	Pts         Reb         Ast         Stl         Blk           Season High         3         -         -         -         -           Career High         3         -         -         -         -         -           PPG         RPG         APG         FG         3FG         FT           20-21         1.0         0.0         0.0         1.000         1.000         -	Scored first AU points on 3FG in last minute vs. GWU     Joined Tigers as walk-on in August     First-team GHSA all-region selection as HS senior
5	AICHA COULIBALY G/F • 6-0 • Fr. • Mali • IMG Academy (Fla.)	Pts         Reb         Ast         Stl         Blk           Season High         13         6         3         4         2           Career High         13         6         3         4         2           PPG         RPG         APG         FG         3FG         FT           20-21         5.0         3.1         0.9         353         138         622	LAST GAME (at UT): 2 rebounds, 1 assist, 3 steals, 1 block - Career-hi 13 pts, 3 ast vs. Alabama (2/14) - Started 1st 3 gms; 10 pts, 6 reb vs. GWU - Played for Mali U16 National Team at '17 African Champ 3rd AU WBB player from Africa (C. Correia; K. Dieng)
10	<b>KIYAE' WHITE</b> F•6-2•R-Jr.•Macungie, Pa.•Emmaus HS	Pts         Reb         Ast         Stl         Blk           Season High         -         3         -         -         -           Gareer High         15         11         4         3         1           PPG         RPG         APG         FG         3FG         FT           20-21         0.0         3.0         0.0         .000         -         -           1         -         -         -         -         -         -	AST GAME (at UT): DNP  Made '20-21 debut vs. South Alabama, 3 rebs in 4 mins Played all 29 games, started 14 in 2019-20  Career-high 15 points in SEC Tourn. vs. Arkansas Career-high 11 rebs in '19-20 opener vs. Wofford
11	<b>ROMILEVY</b> F•6-2•Fr.•Herzliya, Israel•Hof Hasharon HS	Pts         Reb         Ast         Stl         Blk           Season High         12         12         7         6         2           Career High         12         12         7         6         2           PPG         RPG         APG         FG         3FG         FT           20-21         5.6         4.0         1.5         364         .262         357	LAST GAME (at UT): 8 pts, 2 rebs, 2 ast, 2 ast, 1 blk  8 pts, season-hi 12 reb at Arkansas (1/31)  7 assists vs. Kentucky (1/21); most by AU player in 20-21  Season-high 13 pts at Ole Miss (1/7)  First AU WBB player from Israel
13	KIRA LOWERY G•5-6•Jr.•Memphis, Tenn.•Dyersburg State CC	Pts         Reb         Ast         Stl         Blk           Season High         12         5         5         3         1           Gareer High         12         5         5         3         1           PPG         RPG         APG         FG         3FG         FT           20-21         2.6         1.1         1.4         .486         .200         .739	LAST GAME (at UT): 1 rebound, 10 minutes  Missed UF, UK games; returned at Alabama (1/24)  Led AU w/ 5 assists, 3 steals in win over UNF (12/17)  12 points in 2nd AU game vs. Samford (11/28)  Third-team NJCAA All-American in '20
14	JALA JORDAN F•6-2•R-So.•Philadelphia, Pa.•West Virginia	Pts         Reb         Ast         Stl         Blk           Season High         16         8         4         2         3           Gareer High         16         8         4         2         3           PPG         RPG         APG         FG         3FG         FT           20-21         7.2         3.2         0.7         .345         .283         .682	LAST GAME (at UT): DNP  Career-hi 3 blocks in 1st career start vs. S. Ala. (12/13)  Shared AU lead w/ 16 pts in season-opener vs. USCU  Redshirted 2019-20 season after transfer from WVU  Appeared in 25 games as freshman at WVU
20	UNIQUE THOMPSON F•6-3•Sr.•Theodore, Ala.•Faith Academy	Pts         Reb         Ast         Stl         Blk           Season High         26         23         4         5         2           Career High         31         23         6         5         6           PPG         RPG         SPG         FG         3FG         FT           20-21         17.8         12.9         2.4         489         1.000         .767	LAST GAME (at UT): 10 pts, 5 reb, 1 ast, 1 stl, 1 blk  • Preseason All-SEC; McClain, Wooden Watch Lists  • 2 20-20 gms: 26/23 at H0U (12/5), 20/23 vs. BEL (12/20)  • AU career leader in rebs (1,141), double-doubles (57)  • NCAA leader in off. rebs (5.6), 3rd rebounds (13.3)
22	ALAINA RICE G • 5-8 • So. • Rockledge, Fla. • Florida A&M	Pts         Reb         Ast         Stl         Blk           Season High         13         6         9         2         1           Career High         22         11         9         5         2           PPG         RPG         APG         FG         3FG         FT           20-21         4.8         2.4         2.0         297         306         .741	LAST GAME (at UT): 11 pts, 5 reb, 4 ast, 2 stl  - Led Auburn w/ 11 points at Tennessee (2/28)  - Career-high 9 assists vs. Alabama (2/14)  - Season-high 13 pts, 5 ast, 2 stl vs. Texas A&M (1/28)  - 2020 MEAC Rookie of the Year at FAMU
23	HONESTY SCOTT-GRAYSON G • 5-8 • R-So. • Brick, N.J. • Baylor	Pts         Reb         Ast         Stl         Blk           Season High         30         7         4         5         3           Career High         30         7         5         5         3           PPG         RPG         APG         FG         3FG         FT           20-21         14.6         4.1         1.7         .413         .310         .756	LAST GAME (at UT): 7 pts, 2 reb, 1 ast, 3 stl - Career-high 30 pts vs. Mizzou (2/7); 1st 30-pt AU gm of yr - Avg. 24.3 pts in last 3 home gms (30 MU, 25 AL, 18 ARK) - SEC play: 17.4 ppg, 4.9 rpg, 1.9 spg, 1.6 apg, 36% 3FG - Redshirted '19-20 after transfer from Baylor
24	CARSEN McFADDEN G • 5-7 • Fr. • Fairview, Texas • Lovejoy HS	Pts         Reb         Ast         Stl         Blk           Season High         3         1         3         1         -           Career High         3         1         3         1         -           PPG         RPG         APG         FG         3FG         FT           20-21         0.5         0.5         0.7         333         -         500	LAST GAME (at UT): DNP  - 1st AU points, led AU w/3 ast vs. S. Ala. (12/13)  - Had a rebound and an assist in final minute vs. GWU  - Joined Tigers as walk-on in August  - Had 1,047 rebounds and 418 steals in HS career
30	MORGAN ROBINSON-NWAGWU G • 5-8 • So. • Norcross, Ga. • Norcross HS	Pts         Reb         Ast         Stl         Blk           Season High         9         4         6         4         1           Career High         9         4         6         4         1           PPG         RPG         APG         FG         3FG         FT           20-21         1.8         1.1         1.4         .267         .100         .889	LAST GAME (at UT): DNP  1 st career start at UF; scored career-high 9 pts (1/17)  Career-high 6 assists at Ole Miss (1/7)  Career-high 4 steals in season-opener vs. USC Upstate  Played in all 29 games as a freshman; 10.9 mins/game

#### Inside the Matchup

#### Auburn vs. Florida 38-23 (.623) In Auburn: 16-7

--At Auburn Arena: 3-3 In Gainesville: 13-12 Neutral Sites: 9-4 SEC Tournament: 8-2

Trend: Auburn has won 5 of the last 8 meetings

Trend: Auburn	has v	von 5 of th	ne last 8 meetings
1973-74	W	83-32	Gainesville, Fla.
1977-78	Ĺ	61-80	Gainesville, Fla.
1977-78	W		
		78-63	Auburn
1977-78	Ļ	66-69	Starkville, Miss. (12)
Nov. 20, 1978	L	63-80	Auburn
Dec. 16, 1978	W	56-50	Lexington, Ky. (13)
Jan. 6, 1979	L	61-68	Starkville, Miss. (12)
Feb. 3, 1979	W	86-80	Gainesville, Fla.
Jan. 30, 1980	W	86-58	Auburn
Feb. 2, 1980	W	81-67	Gainesville, Fla.
Jan. 7, 1981	W	76-55	Auburn
Jan. 24, 1981	W	88-66	Gainesville, Fla.
March 1, 1984	W	75-65	Athens, Ga.*
Feb. 28, 1985	W	83-64	Oxford, Miss.*
Feb. 5, 1986	W	73-48	Auburn
	W	99-44	
Jan. 31, 1987			Gainesville, Fla.
Feb. 6, 1988	W	75-42	Auburn
Jan. 28, 1989	W	87-58	Gainesville, Fla.
March 4, 1989	W	72-61	Albany, Ga.*
Jan. 13, 1990	W	73-66	Auburn
Jan. 23, 1991	W	93-59	Gainesville, Fla.
Feb. 15, 1992	W	94-49	Auburn
March 6, 1992	W	70-58	Albany, Ga.*
Feb. 14, 1993	W	79-64	Gainesville, Fla.
Feb. 27, 1994	W	80-76	Auburn
March 5, 1994	L	67-72	Chattanooga, Tenn.*
Feb. 29, 1995	L	54-62 (0	
Jan. 7, 1996	W	69-53	Auburn
Jan. 4, 1997	L	58-71	Gainesville, Fla.
March 3, 1997	W	52-47	Chattanooga, Tenn.*
Jan. 14, 1998	Ĺ	61-65	Auburn
Jan. 14, 1999	W	76-71	Gainesville, Fla.
Jan. 20, 2000	W	92-56	Auburn
Jan. 18, 2001	Ľ	59-72	Gainesville, Fla.
Jan. 6, 2002	Ē	61-70	Auburn
Feb. 28, 2002	w	70-57	Nashville, Tenn.*
Feb. 13, 2003	W	62-51	Gainesville, Fla.
Feb. 29, 2004	L	60-71	Auburn
			Gainesville, Fla.
Jan. 9, 2005	Ļ	60-67	
Feb. 2, 2006	L	61-72	Gainesville, Fla.
Feb. 19, 2006	W	73-58	Auburn
Jan. 18, 2007	W	74-69	Gainesville, Fla.
Feb. 22, 2007	W	78-62	Auburn
Feb. 7, 2008	L	67-73	Gainesville, Fla.
Jan. 11, 2009	W	81-65	Auburn
Jan. 7, 2010	L	68-71 (20	
Mar. 4, 2010	W	74-61	Duluth, Ga.*
Jan. 6, 2011	W	73-56	Auburn
Feb. 9, 2012	L	56-70	Gainesville, Fla.
March 1, 2012	L	60-70	Nashville, Tenn.*
Feb. 10, 2013	L	57-65	Auburn
Jan. 26, 2014	L	69-87	Gainesville, Fla.
Jan. 4, 2015	L	50-63	Auburn
March 4, 2015	W	71-49	N. Little Rock, Ark.*
Feb. 14, 2016	W	80-58	Auburn
Feb. 28, 2016	L	49-56	Gainesville, Fla.
Jan. 1, 2017	W	82-75	Gainesville, Fla.
Dec. 31, 2017	W	84-55	Auburn
Jan. 6, 2019	W	64-56	Gainesville, Fla.
Jan. 10, 2020	Ĺ	63-83	Auburn
Jan. 17, 2021	Ĺ	54-68	Gainesville, Fla.
1,211. 17, 2021	_	J + 00	Gamesvine, i la.

\* SEC Tournament @ NCAA Tournament

#### Auburn Women's Basketball Quick Hitters

- Auburn and Florida are meetings for the 62nd time in women's basketball
- Auburn leads the series 38-23, including a 9-4 edge at neutral sites
- The teams are meeting for the 11th time in the SEC Tournament; Auburn is 8-2 in 10 previous meetings
- Florida won the season's earlier meeting 68-54 in Gainesville on a day where Auburn dressed just eight scholarship players
- Auburn won the last SEC Tournament meeting 71-49 in 2015 in North Little Rock
- Auburn is 39-39 all-time in 41 previous SEC Tournament appearances, winning titles in 1981, 1987, 1990 and 1997
- Auburn has utilized 10 different starting lineups through 23 games; 12 of 13 scholarship players have started at least one game and 9 players have made their first Division I starts
- Unique Thompson broke Becky Jackson's all-time career rebounding record Feb. 23 at Mississippi State, pulling down her 1,119th career rebound with 5:28 left in the third guarter
- Thompson is the nation's active career leader in double-doubles (57) and the SEC's active leader in rebounds (1,146) and steals (184)
- Thompson's double-double against Arkansas (22 pts/18 rebs) was the 57th of her career, tying her for 8th all-time in SEC history with Chamique Holdsclaw (Tennessee), Alaina Coates (South Carolina) and Armintie Price (Ole Miss)
- Thompson leads the nation in offensive rebounds per game (5.4) and is 3rd in rebounds per game (12.9)
- Thompson's 26-point, 23-rebound game at Houston was Auburn's first 20-20 game since Lauretta Freeman had 30 points, 21 rebounds vs. Alabama on Feb. 17, 1993; she followed that up with 20 points, 23 rebounds vs. Belmont (12/20); she is one of just two players nationwide with two 20-20 games this season
- Thompson's 23 rebounds at Houston and vs. Belmont were a career-high and tied for the third-most in Auburn history (Sharon Stewart, 23 at Vanderbilt, Feb. 28, 1988)
- · Honesty Scott-Grayson had a career-high 30 points against Missouri, Auburn's first 30-point effort of the season
- Scott-Grayson's 30 points vs. Missouri were the most by an Auburn player at home since Brandy Montgomery had 30 against Alabama in 2015
- Scott-Grayson has topped the 20-point mark five times in SEC play: 30 vs. Missouri, 25 vs. Alabama, 24 at Mississippi State, 23 at Ole Miss, 21 vs. Texas AGM
- Freshman Aicha Coulibaly had a career-high 13 points against Alabama
- Sophomore Alaina Rice's 9 assists vs. Alabama were a career-high and the most by an Auburn player since Daisa Alexander had 10 vs. LSU last season
- Freshman Romi Levy had a career-high 12 rebounds at Arkansas, most by a player not named Unique Thompson this season; she also had career-highs 7 assists vs. Kentucky and 13 points at Ole Miss
- Annie Hughes scored a career-high 17 points with 7 rebounds in the win over North Florida
- Auburn's 97 points in their win over Gardner-Webb tied the most scored by the Tigers under Terri Williams-Flournoy
- The Gardner-Webb win was Auburn's eighth 90-point game in the Williams-Flournoy era; the UNF win was the 9th

#### Moving On Up (Auburn Career Milestone Watch). . .

- Unique Thompson has 57 career double-doubles, is Auburn's all-time leader and SEC and NCAA active career leader
- **Unique Thompson** is 8th in SEC history with 57 double-doubles; tied with Chamique Holdsclaw (UT), Alaina Coates (SC), and Armintie Price (OM); needs 1 to tie for 7th (Quientella Bonner, UF 58)
- Unique Thompson has 1,146 career rebounds, is Auburn's all-time leader and SEC active career leader
- Unique Thompson is 1st in career rebounding average at 10.6; Marianne Merritt (1975-79) is 2nd at 10.0
- Unique Thompson is 12th in career scoring with 1,526 points; needs 67 to tie for 11th (Angie Hannah, 1,583)
- Unique Thompson is 8th in career free throws made with 327; needs 13 to tie for 7th (Becky Jackson, 340)
- Unique Thompson is tied for 10th in career field goals with 599; needs 28 to tie for 9th (Brandy Montgomery, 627)

#### INDIVIDUAL CATEGORY LEADERS (active players)

Auburn		Florida
Unique Thompson - 17.8	Points	Kiara Smith - 18.4
Unique Thompson - 12.9	Rebounds	Kiara Smith - 6.7
Alaina Rice - 2.0	Assists	Kiara Smith - 3.9
Unique Thompson - 2.4	Steals	Kiara Smith - 2.2
Romi Levy/Aicha Coulibaly - 0.5	Blocks	Kristina Moore - 0.4
Unique Thompson - 32.2	Minutes Played	Kiara Smith - 34.5
Unique Thompson489	Field Goal Percentage	Faith Dut482
Honesty Scott-Grayson310	3-Point Percentage	Danielle Rainey413
Unique Thompson767	Free-Throw Percentage	Kiara Smith798

#### **OPENING TIP**

- The Auburn Tigers begin postseason play Wednesday as the No. 13 seed in the 2021 SEC Tournament, facing 12-seed Florida at 3 p.m. CT in Greenville, S.C.
- >> Auburn is 5-18 overall, 0-15 in SEC play. The Tigers fell at #20 Tennessee 88-54 Sunday.
- >> Florida is 10-12 overall and went 3-11 in the SEC. The Gators lost at Georgia 95-80 Sunday.

#### **LAST TIME OUT**

- Three Tigers scored in double figures, but No. 20 Tennessee's size and speed were too much in an 88-54 loss Sunday afternoon at Thompson-Boling Arena.
- » Alaina Rice led Auburn with 11 points and four assists and shared the team lead with five rebounds. Unique Thompson also had five rebounds along with 10 points, and Alycia Reese matched a season-high with 10 points as well. Romi Levy added eight points, and Honesty Scott-Grayson and Aicha Coulibaly each had three steals.
- >>> Tennessee shot 58 percent from the field, a season-high by an Auburn opponent, hitting 34-of-59 shots. Auburn was 21-of-67 (31%). The Tigers forced the Lady Vols into 18 turnovers, converting those into 17 points, but UT out-rebounded Auburn 47-29.

#### **UP NEXT**

With a win, Auburn would face Kentucky in the SEC Tournament second round. Game time would be approximately 12:30 p.m. CT.

#### AN AUBURN WIN WOULD...

- » Give Auburn at least one win in the SEC Tournament for the third straight year and the fifth time in the last six seasons.
- >> Snap a two-game skid against Florida.
- » Improve Auburn to 9-2 all-time against Florida in the SEC Tournament.

#### **AUBURN IN THE SEC TOURNAMENT**

- This is the 42nd appearance in the SEC Tournament for Auburn. The Tigers are 39-39 all-time and own four SEC Tournament titles in 1981, 1987, 1990 and 1997.
- This is coach Terri Williams-Flournoy's 9th appearance in the SEC Tournament as Auburn's head coach. The Tigers are 5-8 in the tournament under Coach Flo. She was an assistant at Georgia in 2001 when the Lady Bulldogs won the tournament title.
- "Auburn is the No. 13 seed for the third time. The Tigers were the 13-seed in 2015 in North Little Rock, Ark., defeating Florida in the first round before falling to Texas A&M in the second round. Auburn was also the 13-seed last season, defeating Vanderbilt in the first round before falling to Arkansas in the second round.

#### **AUBURN-FLORIDA SERIES**

Auburn is 38-23 all-time against Florida, including an 8-2 advantage in the SEC Tournament. The teams last met in the SEC Tournament in 2015 in North Little Rock, where Auburn earned a 71-49 win to avenge a regular-season loss.

#### LAST MEETING: Jan. 17, 2021, in Gainesville Florida 68, Auburn 54

» A shorthanded Auburn women's basketball team stayed within striking distance of Florida

- throughout, but the Tigers could not overcome a poor shooting first half in a 68-54 loss at the O'Connell Center.
- >> The Tigers traveled just eight scholarship players and one walk-on to Florida after a week that saw two games postponed due to COVID-19 protocols. But despite trailing by as many as 18 in the third quarter, Auburn cut the deficit to as few as seven midway through the fourth.
- ""
  Unique Thompson, playing for the first time in four weeks, picked up where she left off with her eighth double-double of the season, posting 14 points and 14 rebounds. She also led Auburn with four assists and shared the team lead with two steals. Honesty Scott-Grayson led the Tigers with 18 points, and Morgan Robinson-Nwagwu added a career-high nine points in her first collegiate start.
- Despite numerous good looks at the basket, the Tigers shot a season-low 27.9 percent from the field (19-68) while Florida was 25-of-59 (42.4%). The Tigers' defense came up big, especially in the second half, turning 12 Florida turnovers into 20 points. But despite out-rebounding the Gators 44-41, including 20 offensive rebounds, Auburn was only able to eke out two second-chance points.

#### **SCOUTING FLORIDA**

- >> Florida is 10-12 overall and finished 3-11 in SEC play. The Gators enter the SEC Tournament having dropped four straight, despite averaging 77.5 points in those four contests.
- >> For the season, the Gators average 73.5 points/game and give up 70.4/game.
- » Kiara Smith has been Florida's do-it-all player as she leads the Gators' active players in scoring (18.4), rebounding (6.7), assists (3.9) and steals (2.2). The Gators lost leading scorer Lavender Briggs for the season to an injury three weeks ago.

#### **SCOUTING AUBURN**

- Senior forward Unique Thompson leads the SEC and is 3rd in the nation with 12.9 rebounds per game this year, and she leads Auburn with 17.9 points/game. She has 15 double-doubles on the season, which leads the SEC and is fourth nationally. Thompson pulled down her 1,000th career rebound against Belmont on Dec. 20 and is one of two active players nationally with over 1,000 career rebounds.
- She set the Auburn career record in rebounds with her 1,119th on Feb. 23 at Mississippi State. The previous record of 1,118 by Becky Jackson had stood since 1984.
- Thompson was unavailable the first three games of SEC play with medical issues, but made her return at Florida Jan. 17 and has recorded double-doubles in eight of 12 games since.
- Redshirt sophomore Honesty Scott-Grayson, a Baylor transfer who sat out 2019-20, has started all 23 games, averaging 14.6 points/game. She had a career-high 30 points against Missouri, added 25 against Alabama and has topped the 20-point mark five times.
- Sophomore Alaina Rice has become the Tigers' go-to point guard. She averages 4.8 points, 2.4 rebounds and 2.0 assists on the year, and she led Auburn in scoring for the first time this year with 11 points at Tennessee.

#### **ALL THE NEW FACES**

>> Of the 15 players on the roster, 10 of them wore an Auburn uniform for the first time in game

#### **SEC STANDINGS & SCHEDULE**

(end of regular season)							
	SEC	Gar	nes	All	All Games		
	W	L	Pct.	W	L	Pct.	
%Texas A&M	13	1	.929	22	1	.957	
South Carolina	14	2	.875	19	4	.826	
Tennessee	9	4	.692	15	6	.714	
Georgia	10	5	.667	18	5	.783	
Kentucky	9	6	.643	16	7	.727	
Arkansas	9	6	.600	19	7	.731	
Alabama	8	8	.500	15	8	.652	
LSU	6	8	.429	8	12	.400	
Mississippi St.	5	7	.417	10	8	.556	
Missouri	5	9	.357	9	10	.474	
Ole Miss	4	10	.286	10	10	.500	
Florida	3	11	.214	10	12	.455	
Auburn	0	15	.000	5	18	.217	
^Vanderbilt	0	3	.000	4	4	.500	

% SEC Champion ^Opted out of season

#### **2021 SEC TOURNAMENT**

First Round - Wednesday, March 3

Game 1 - (12) Florida vs. (13) Auburn, 3 p.m.

#### Second Round - Thursday, March 4

Game 2 - (8) LSU vs. (9) Mississippi State, 10 a.m.

Game 3 - (5) Kentucky vs. Game 1 winner, 12:30 p.m.

Game 4 - (7) Alabama vs. (10) Missouri, 5 p.m.

Game 5 - (6) Arkansas vs. (11) Ole Miss, 7:30 p.m.

#### Quarterfinals - Friday, March 5

Game 6 - (1) Texas A&M vs. Game 2 winner, 10 a.m. Game 7 - (4) Georgia vs. Game 3 winner, 12:30 p.m.

Game 8 - (2) South Carolina vs. Game 4 winner, 5 p.m.

Game 9 - (3) Tennessee vs. Game 5 winner, 7:30 p.m.

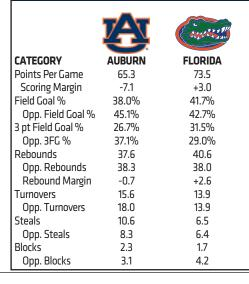
#### Semifinals - Saturday, March 6

Game 10 - Semifinal 1, 3 p.m. Game 11 - Semifinal 2, 5:30 p.m.

Championship - Sunday, March 7

SEC Championship Game, 1 p.m.

#### **Inside the Numbers**



#### Associated Press Top 25

	(Week 14: March 1)				
Rk	Team	Record	Prev		
1	Connecticut (27)	20-1	1		
2	Texas A&M (2)	22-1	3		
3	NC State	17-2	2		
4	Stanford (1)	22-2	4		
5	Louisville	21-2	6		
6	Baylor	19-2	7		
7	South Carolina	19-4	5		
8	Maryland	19-2	8		
9	UCLA	14-4	10		
10	Indiana	16-4	11		
11	Arizona	15-4	9		
12	Michigan	13-3	12		
13	Arkansas	19-7	16		
14	Tennessee	15-6	20		
15	South Florida	14-2	13		
16	Georgia	18-5	17		
17	Kentucky	16-7	19		
18	Gonzaga	21-3	21		
19	Oregon	13-7	14		
20	West Virginia	18-4	20		
21	South Dakota State	21-2	22		
22	Ohio State	13-6	15		
23	Missouri State	18-2	23		
24	Rutgers	12-3	25		
25	DePaul	14-6	24		

**Also receiving votes:** Florida Gulf Coast, **Stephen F. Austin**, Marquette, Oklahoma State, Oregon State, Iowa, Virginia Tech, Georgia Tech, Northwestern.

#### **USA TODAY Coaches' Top 25**

OJA TODAT CORCITES TOP 25					
	(Week 13: Feb. 23)				
Rk	Team	Record	Prev		
1	Connecticut (30)	18-1	1		
2	Stanford	21-2	4		
3	Texas A&M (2)	20-1	5		
4	NC State	15-2	6		
5	Louisville	20-2	2		
6	South Carolina	18-3	3		
7	Baylor	17-2	8		
8	Maryland	16-2	10		
9	Arizona	15-3	7		
10	UCLA	13-4	9		
11	Indiana	14-4	12		
12	Michigan	13-2	11		
13	South Florida	13-1	15		
14	Ohio State	13-4	13		
15	Oregon	13-6	13		
16	Arkansas	17-7	18		
17	Kentucky	15-6	17		
18	Georgia	17-4	23		
19	Missouri State	15-2	20		
19	Gonzaga	19-3	16		
21	Tennessee	13-6	21		
22	West Virginia	17-3	24		
23	DePaul	13-5	19		
24	South Dakota State	19-2	25		
25	Northwestern	12-5	22		

**Also receiving votes**: Florida Gulf Coast, Rutgers, Iowa, Oregon State, **Mississippi State**, Washington State, Texas, Oklahoma State, Georgia Tech, Dayton, Rice, Marquette, **Alabama**. action vs. USC Upstate. All 10 newcomers saw the floor in the Tigers' 82-41 win on Nov. 25 and again vs. Gardner-Webb on Dec. 1.

- ... Auburn added three junior college transfers during the offseason, including two NJCAA All-Americans:
- ›› Kira Lowery came to Auburn from Dyersburg State CC (Tenn.) where she ranked third in the nation in scoring (23.3 ppg) and second in steals (4.0/game) and was an NJCAA All-American in 2020. Lowery has started eight games at PG.
- » Keya Patton was a two-time All-American at Wabash Valley College (III.), where she scored over 1,000 points in two seasons and averaged 20.8 points, 6.8 rebounds and 6.4 steals as a sophomore. She scored a season-best 14 points vs. Gardner-Webb (12/1) and made her first Auburn start vs. Georgia (1/3).
- >> Alycia Reese joins the Tigers from just down the road at Chattahoochee Valley CC in Phenix City, where she led the team with 12.8 points/game last season. Reese scored 10 points and hit Auburn's only two 3-pointers at Houston (12/5). She made her first Auburn start at Mississippi State (2/23), then matched her season-high with 10 points at Tennessee (2/25).
- Sophomore Alaina Rice joined the Tigers in June after transferring from Florida A&M. Rice was MEAC Rookie of the Year in 2020 at FAMU where she averaged 10.3 points and 4.7 rebounds. Rice led Auburn with 5 assists in the season-opener and scored 9 points at Alabama. She had a career-high 9 assists at home against Alabama on Feb. 14.
- "The Tigers signed two freshmen during the offeseason: Romi Levy (6-2, F, Herzliya, Israel) and Aicha Coulibaly (6-0, F/G, Mali). Two others joined Auburn as walk-ons: Riley Donahue (5-10, G, Atlanta, Ga.) and Carsen McFadden (5-7, G, Fairview, Texas). Coulibaly scored a career-high 13 points against Alabama. McFadden played significant minutes in the win over South Alabama, sharing the team lead with three assists, and she played in her first road game at Florida.

#### **HONESTY IS OUR POLICY**

- "Honesty Scott-Grayson has topped the 20-point mark five times in SEC play: 30 vs. Missouri (2/7), 25 vs. Alabama (2/14), 24 at Mississippi State (2/23), 23 at Ole Miss (1/7) and 21 vs. Texas A&M (1/28). She averaged 16.7 points/game in SEC play.
- Her 30-point effort against Missouri was a career-high and the Tigers' first 30-point game since Unique Thompson scored 31 at TCU in the 2019-20 season. It was the seventh 30-point game of the Coach Flo era:

Date	Player	Opponent	<b>Points</b>
2/7/21	Honesty Scott-Grayso	n Missouri	30
12/5/19	Unique Thompson	at TCU	31
2/5/17	Katie Frerking	at Texas A&M	32
12/14/16	Katie Frerking	at Louisiana Tech	30
3/1/15	Brandy Montgomery	Alabama	30
11/17/14	Tra'Cee Tanner	Grambling	31
3/3/13	Blanche Alverson	Mississippi State	32

#### **UNIQUE LEADS THE WAY**

>> Through games of Feb. 28, Unique Thompson is 3rd nationally in rebounds per game (12.9), leads the nation in offensive rebounds per game (5.4), and is fifth nationally in double-doubles (15). She leads the SEC in both rebounding categories and in double-doubles; she missed the Tigers' first

- three games of SEC play and the next two were postponed.
- In addition to being the SEC and national active career leader in double-doubles, Unique Thompson is the SEC active leader in career rebounds (1,146) and career steals (184), and she is fourth among active SEC players in career scoring (1,526)
- >> Last season, Thompson was second in the SEC and 10th nationally in rebounding (11.4/game), led the SEC and was 8th nationally in offensive rebounds (4.4/game), and was third in the SEC and 15th nationally in field goal percentage (58.2%).

#### **SEEING DOUBLE**

- With 15 double-doubles this season, Unique Thompson has 57 career double-doubles, the alltime Auburn career record. She surpassed Auburn great DeWanna Bonner's record with her 41st double-double at Missouri on Feb. 27, 2020.
- She recorded her 57th double-double on Feb. 25 against Arkansas, moving into the SEC's all-time top 10. She is tied for 8th in SEC history with Armintie Price, Chamique Holdsclaw and Alaina Coates. Her next double-double will move her into a tie for 7th with Florida's Quientella Bonner.
- » In 2019-20, Thompson had 22 double-doubles to lead the SEC and finish second overall nationally. She is the nation's leading returner in doubledoubles.
- >> Thompson has averaged a double-double for two straight seasons and for her career, the first Auburn player to accomplish that feat. She will be the second player in Auburn history to average a double-double for her career (Marianne Merritt, 20.4 pts, 10.0 rebs; 1975-79).
- >> Thompson is first among active SEC players in career double-doubles (as of Feb. 25):

Player (School)	20-21	Career
Unique Thompson (Auburn)	15	57
N'dea Jones (Texas A&M)	14	40
Rennia Davis (Tennessee)	8	37
Aliyah Boston (South Carolina)	11	25
Shakira Austin (Ole Miss)	9	24

#### 20-20 VISION

- With 26 points and 23 rebounds at Houston (12/5), Thompson was the first Auburn player to record a 20-20 game since Lauretta Freeman had 30 points and 21 rebounds at Alabama on Feb. 17, 1993. Her 23 rebounds tied for the third-most in Auburn history.
- Thompson reprised the feat two weeks later with a 20-point, 23-rebound effort against Belmont at home.
- She is one of two players nationally to have two 20-20 games this season; the other is about 100 miles up the road (UAB's Zakiya Weathersby).
- Auburn women's basketball has now had seven 20-20 games in its history; Freeman was responsible for three of them, including two in back-to-back games in 1993:

Date	Player	Upponent	Stats
12/20/20	Unique Thompson	Belmont	20 pts/23 reb
12/5/20	<b>Unique Thompson</b>	at Houston	26 pts/23 reb
2/17/93	Lauretta Freeman	Alabama	30 pts/21 reb
2/14/93	Lauretta Freeman	at Florida	24 pts/20 reb
11/29/91	Lauretta Freeman	Wisconsin	20 pts/20 reb
11/26/89	Linda Godby	Oregon	25 pts/21 reb
2/28/88	Sharon Stewart	at Vanderbilt	28 pts/23 reb

#### HITTING THE ROAD = HITTING THE BOARDS

In her four seasons, Unique Thompson has put up 14 performances with at least 15 rebounds (four this season). Ten of those 14 have come away from Auburn Arena.

Rebs	Opponent (Location)	Date
23	at Houston	12/5/20
23	vs. Belmont	12/20/20
19	at Arkansas	1/31/21
19	at UAB	11/21/19
19	at New Mexico	11/11/18
19	vs. BYU (at Stanford)	3/23/19
18	vs. North Florida	12/17/20
18	vs. Arkansas	2/25/21
18	vs. North Carolina (at Myrtle Bea	ach) 12/20/18
17	vs. Oklahoma	12/2/18
16	at Virginia Tech	11/13/17
15	at TCU	12/7/19
15	at Kentucky	1/27/20
15	vs. Arkansas (at Greenville)	3/5/20

#### **AUBURN HONOR ROLL**

- .v Unique Thompson was a consensus preseason All-SEC First Team selection by the league's coaches and media.
- Thompson was also one of 20 players nationwide named to the Katrina McClain Award watch list, then she earned a spot on the McClain Award Top 10 released on Feb. 4. She was also named to the John R. Wooden Award Preseason Top 30 and Midseason Top 25, and she was named the 20th-best player in the country by ESPN in preseason rankings.
- Thompson is one of 30 players nominated for the Senior CLASS Award and one of 10 finalists.

#### **STARTING ON DAY ONE**

- Three players making their Auburn debuts were in the starting lineup for the season opener vs. USC Upstate on Nov. 25: true freshman Aicha Coulibaly, redshirt sophomore Honesty Scott-Grayson and junior Kira Lowery.
- Coulibaly became the eighth Auburn freshman since 2005 to earn a start in her collegiate debut. She was the fourth true freshman under Terri Williams-Flournoy to be in the starting lineup on night one.

5	OTICI		
Year	Freshman Starter	Opponent	Stats
2020	Aicha Coulibaly	USC Upstate	4 pts, 6 reb
2019	Annie Hughes	Wofford	10 pts, 4 ast
2017	Unique Thompson	@Va. Tech	9 pts, 16 reb
2013	Katie Frerking	Ga. Southern	8 pts, 3 reb
2011	Hasina Muhammad	@Mercer	12 pts, 2 reb
2008	Morgan Jennings	@Ala. A&M	4 pts, 4 reb
2005	Sherell Hobbs	UT Pan-Am.	6 pts, 5 reb
2005	DeWanna Bonner	UT Pan-Am.	19 pts, 4 reb

#### **TIGERS IN THE PROS**

DeWanna Bonner completed her 11th season in the WNBA in 2020, her first with the Connecticut Sun. It was one of her best in her pro career as she led the Sun to the WNBA semifinals while averaging 19.7 points and a career-best 7.8 rebounds per game. She was an all-WNBA second-team selection for the second time in her career. Bonner has gained North Macedonian citizenship and is competing with North Macedonia's national team in EuroBasket qualifying. She played several games for Elitzur Ramla in Israel and recently signed with Atomeromu KSC Szekszard in Hungary.
Daisa Alexander, who graduated in 2020, is playing for Etzella Ettelbruck in Luxembourg. This

is her first year as a professional.

#### **WORKING OVERTIME**

Auburn is 22-21 all-time in overtime games. The Tigers are 6-5 in the Coach Flo era when games have gone to an extra period.

#### **OVERTIME GAMES UNDER COACH FLO**

Date	Opponent	Location	Result
2/20/20	Mississippi St.	Auburn	L 85-92
11/30/19	Dayton	Estero, Fla.	W 76-74
2/3/19	Georgia	Auburn	W 59-58
12/20/18	North Carolina	Myrtle Beach, S.C.	W 86-81
2/20/17	Alabama	Auburn	L 61-63
12/18/16	Virginia Tech	Auburn	L 87-92
1/24/16	Arkansas	Auburn	W 71-60
12/13/15	Marquette	Milwaukee, Wis.	L 69-70
11/28/15	Minnesota	Guaynabo, P.R.	W 81-79
3/2/14	Ole Miss	Oxford, Miss.	L 71-73
2/27/14	Alabama	Auburn (20T)	W 70-65

#### THIS, THAT AND THE OTHER

- Auburn has utilized 10 different starting lineups in 2020-21. Of the 13 scholarship players on Auburn's roster, 12 have started at least one game this year.
- Nine players Aicha Coulibaly, Jala Jordan, Romi Levy, Kira Lowery, Keya Patton, Alycia Reese, Morgan Robinson-Nwagwu, Honesty Scott-Grayson and Sania Wells - have made their first Division I starts this season.
- Auburn's 97 points in the win over Gardner-Webb (12/1) tied for the highest-scoring output of the Terri Williams-Flournoy era. It was the eighth 90-point game for Auburn under Coach Flo. Auburn got its 9th 90-point game of the Coach Flo era with 94 points against North Florida.
- Auburn's last five women's basketball games played the same day as an Iron Bowl have been decided by a combined nine points - two-point wins over Samford (2020), Dayton (2019) and Minnesota (2015) along with a one-point loss to Northwestern (2017) and a two-point loss at Winthrop (2014).

#### Auburn in the SEC & NCAA Stats

Audurn in the SEC & NCAA Stats					
(Thru ga	ames of 2/2	8/21)			
Category	Value	SEC	NCAA		
Scoring Offense	65.3	13th	158th		
Scoring Defense	72.4	12th	295th		
Scoring Margin	-7.1	14th	268th		
Free Throw Pct.	.722	5th	110th		
Field Goal Pct.	.380	14th	255th		
Field Goal Pct. Def.	.451	14th	318th		
3-pt FG Pct.	.267	13th	301st		
3-pt FG Pct. Def.	.371	14th	330th		
Rebounds	37.6	10th	147th		
Rebound Margin	-0.7	10th	192nd		
Assists	11.6	11th	239th		
Assist/Turnover	0.7	12th	211th		
Blocks	2.3	12th	269th		
Turnover Margin	+2.3	4th	76th		
Turnovers Forced	18.0	3rd	70th		
Steals	10.6	1st	22nd		
Jiedis	10.0	131	ZZIIU		
INDIVIDUALS (All Game	s)				
Scoring	-,				
Unique Thompson	17.8	8th	75th		
Honesty Scott-Grayson	14.6	17th	216th		
Thoricaty acout diayaon	17.0	17 (11	210111		
Rebounding					
Unique Thompson	12.9	1st	3rd		
oqueepso		.50	5.0		
Field Goal Pct.					
Unique Thompson	.485	10th	85th		
Honesty Scott-Grayson	.413		219th		
Thoriesty Scott diayson	. 113		215011		
Free Throw Pct.					
Honesty Scott-Grayson	.767	11th	200th		
Unique Thompson	.756	13th	223rd		
onique mompson	./50	15011	ZZJIU		
Steals					
Unique Thompson	2.4	3rd	66th		
Honesty Scott-Grayson	2.1	7th	112th		
Thoricaty acout diayaon	2.1	7 (11	112111		
Offensive Rebounds					
Unique Thompson	5.4	1st	1st		
onique mompson	3.4	130	130		
Defensive Rebounds					
Unique Thompson	7.5	2nd	24th		
que mompson	,.5	LIIG	2-7011		
Double-Doubles					
Unique Thompson	15	1st	5th		
			5.11		
i e					

#### **Career Record Updates**

Auburn Career Scoring			
No.	Player	Years	Points
1.	DeWanna Bonner	2005-09	2,162
2.	Becky Jackson	1980-84	2,068
3.	Vickie Orr	1985-89	2,035
4.	Marianne Merritt	1975-79	1,979
5.	Carolyn Jones	1988-91	1,831
6.	Natasha Brackett	2001-05	1,716
7.	Janiah McKay	2015-19	1,647
8.	Brandy Montgomery	2013-17	1,644
9.	Mae Ola Bolton	1984-88	1,616
10.	Alli Smalley	2007-11	1,601
11.	Angie Hannah	1978-82	1,583
12.	Unique Thompson	2017-present	1,526
13.	Tyrese Tanner	2010-14	1,515
14.	Le'Coe Willingham	1999-03	1,475
15.	Lori Monroe	1979-83	1,415
16.	Tasha Hamilton	1997-01	1,402
17.	Sherell Hobbs	2005-09	1,372
18.	Linda Godby	1986-90	1,365
19.	Tra'Cee Tanner	2012-16	1,327
20.	Debra Larkin	1981-85	1,310
21.	C.C. Hayden	1989-92	1,306
22.	Katie Frerking	2013-17	1,271
23.	Conswella Sparrow	1997-00	1,249
24.	Blanche Alverson	2009-13	1,244
25.	Brenda Hill	1981-85	1,222
26.	Daisa Alexander	2016-20	1,215
27.	Monique Morehouse	1992-96	1,191
28.	Lauretta Freeman	1989-93	1,188
29.	Hasina Muhammad	2001-15	1,184
	Sharon Stewart	1984-88	1,184

Auburn Career Double-Doubles			
No.	Player	Years	D-Ds
1.	Unique Thompson	2017-present	57
2.	DeWanna Bonner	2005-09	40
3.	Lauretta Freeman	1989-93	38
4.	C.C. Hayden	1989-92	30
5.	Le'Coe Willingham	1999-04	29
6.	Vickie Orr	1985-89	27
7.	Monique Morehouse	1992-96	24
8.	Becky Jackson	1980-84	19
9.	Conswella Sparrow	1997-00	15
10.	Tra'Cee Tanner	2012-16	14
11.	Tasha Hamilton	1997-01	13
	Sharon Stewart	1984-88	13
13.	Daniellette Coleman	1992-94	12
	Marita Payne	2002-06	12
15.	Whitney Boddie	2005-09	11
	KeKe Carrier	2005-10	11

	Auburn Career Field Goals Made		
No.	Player	Years	FG
1.	Becky Jackson	1980-84	864
	Vickie Orr	1985-89	864
3.	Marianne Merritt	1975-79	837
4.	DeWanna Bonner	2005-09	744
5.	Angie Hannah	1979-82	735
6.	Mae Ola Bolton	1984-88	697
7.	Carolyn Jones	1988-91	645
8.	Natasha Brackett	2001-05	641
9.	Brandy Montgomery	2013-17	627
10.	Unique Thompson	2017-pres.	599
	Alli Smalley	2007-11	599

	SEC Career Double-Doubles			
No.	Player	Years	D-Ds	
1.	Sylvia Fowles, LSU	2004-08	86	
2.	Janet Harris, Georgia	1982-85	78	
3.	Teaira McCowan, Miss. State	2016-19	70	
4.	Julie Gross, LSU	1978-80	68	
5.	Valerie Still, Kentucky	1980-83	67	
6.	Murriel Page, Florida	1995-98	65	
7.	Quientella Bonner, Florida	1976-81	58	
8.	Unique Thompson, Auburn	2017-pres.	57	
	Alaina Coates, South Carolina	2013-17	57	
	Armintie Price, Ole Miss	2003-07	57	
	Chamique Holdsclaw, Tenn.	1996-99	57	
12.	Katrina McClain, Georgia	1984-87	56	

	Auburn Career Fi	ree Throws Made	
No.	Player	Years	FT
1.	DeWanna Bonner	2005-09	600
2.	Janiah McKay	2015-19	443
3.	Carolyn Jones	1988-91	438
4.	Tyrese Tanner	2010-14	376
5.	Conswella Sparrow	1997-00	346
	Le'Coe Willingham	1999-04	346
7.	Becky Jackson	1980-84	340
8.	Unique Thompson	2017-pres.	327
9.	Vickie Orr	1985-89	307
	Marianne Merritt	1975-79	305

Δuhurn	Career R	ehounding!

No.	Player	Years	Rebounds
1.	Unique Thompson	2017-presei	nt 1,146
2.	Becky Jackson	1980-84	1,118
3.	DeWanna Bonner	2005-09	1,047
4.	Lori Monroe	1979-83	1,015
5.	Vickie Orr	1985-89	1,006
6.	Lauretta Freeman	1989-93	976
7.	Marianne Merritt	1975-79	972
8.	Le'Coe Willingham	1999-03	927
9.	Monique Morehouse	1992-96	792
10.	Jordan Greenleaf	2006-11	761
	Charlene Thomas	1984-87	761
12.	Tra'Cee Tanner	2012-16	758
13.	Sharon Stewart	1984-88	757
14.	C.C. Hayden	1989-92	749
	Kendall Mago	1988-92	749
16.	Tasha Hamilton	1997-01	663
	Mae Ola Bolton	1984-88	653
18.	Marita Payne	2002-06	630
19.	Katie Frerking	2013-17	627
20.	Sherell Hobbs	2005-09	612
21.	Brenda Hill	1982-85	604
22.	Blanche Alverson	2009-13	602
23.	KeKe Carrier	2005-10	600
24.	Angie Hannah	1978-82	588
	Linda Godby	1986-90	580
26.	Tyrese Tanner	2010-14	572
	Conswella Sparrow	1997-00	572
28.	Diann McNeil	1984-88	498
29.	Samantha Williams	1991-96	495
	Hasina Muhammad	2011-15	494

No.	Player	Years	FG%
1.	Becky Jackson	1980-84	.602 (864-1435)
2.	Conswella Sparrow	1997-00	.590 (451-764)
3.	Vickie Orr	1985-89	.565 (864-1528)
4.	Tra'Cee Tanner	2012-16	.564 (540-957)
5.	KeKe Carrier	2005-10	.555 (417-751)
6.	Linda Godby	1986-90	.550 (590-1072)
7.	Sharon Stewart	1984-88	.543 (458-843)
8.	Charlene Thomas	1983-87	.536 (.428-799)
9.	Unique Thompson	2017-pres.	.531 (599-1129)
10.	Angie Hannah	1979-82	.527 (735-1396)

**Auburn Career Field Goal Percentage** 

	Auburn Career	Scoring Avera	ige
No.	Player	Years	FG%
1.	Marianne Merritt	1975-79	20.4
2.	Carolyn Jones	1988-91	18.3
3.	Becky Jackson	1980-84	17.8
4.	DeWanna Bonner	2005-09	17.2
5.	Vickie Orr	1985-89	15.5
6.	Conswella Sparrow	1997-2000	14.5
7.	Unique Thompson	2017-present	14.2
8.	Natasha Brackett	2001-05	14.0
9.	C.C. Hayden	1989-92	13.6
10.	Angie Hannah	1978-82	13.3
	Brenda Hill	1981-85	13.3

#### **Auburn SEC Tournament History**

Apperances 41
All-Time Record 39-39 (.500)
<b>Best Finish</b> Champions - 1981, 1987, 1990, 1997
<b>1980 - Knoxville, Tenn. (No. 5 seed)</b> defeated LSU70-64
lost to Tennessee
1981- Baton Rouge, La. (No. 2 seed) CHAMPIONS
defeated LSU
1982 - Lexington, Ky. (No. 2 seed) lost to Georgia
1983 - Knoxville, Tenn. (No. 6 seed) defeated Kentucky85-70
lost to Mississippi
lost to Tennessee (consolation)
<b>1984 - Athens, Ga. (No. 5 seed)</b> defeated Florida
lost to Georgia72-102
1005 Outed Miss (No. 4 seed)
1985 - Oxford, Miss. (No. 4 seed) defeated Florida83-64
defeated Georgia
lost to Tennessee 60-63
1986 - Athens, Ga. (No. 1 seed) lost to Vanderbilt79-89
1987- Albany, Ga. (No. 1 seed) CHAMPIONS
defeated Alabama
defeated Tennessee
defeated Georgia83-57 <b>1988 - Albany, Ga. (No. 1 seed)</b>
defeated Miss. State
defeated Mississippi
1989 - Albany, Ga. (No. 1 seed)
defeated Florida72-61
defeated LSU
1990 - Albany, Ga. (No. 2 seed)
CHAMPIONS defeated LSU
defeated Mississippi
defeated Tennessee
1001 Albania Ca (No. 2 and)
1991 - Albany, Ga. (No. 2 seed) defeated Mississippi76-50
lost to Tennessee
1992 - Albany, Ga. (No. 7 seed)
defeated Florida
<b>1993 - Chattanooga, Tenn. (No. 2 seed)</b> lost to Mississippi
1994 - Chattanooga, Tenn. (No. 6 seed)
defeated LSU

<b>1995 - Chattanooga, Tenn. (No. 8 seed)</b> ost to Kentucky	5
1996 - Chattanooga, Tenn. (No. 5 seed)	
lefeated Kentucky58-43	3
ost to Alabama59-65	,
d	
1997 - Chattanooga, Tenn. (No. 9 seed)	
CHAMPIONS	
defeated Mississippi72-64	
lefeated Georgia75-47	
defeated Tennessee61-59	)
defeated Florida52-47	1
1998 - Columbus, Ga. (No. 10 seed)	
ost to Arkansas	)
1999 - Chattanooga, Tenn. (No. 4 seed)	
ost to Alabama72-76	Ó
2000 - Chattanooga, Tenn. (No. 4 seed)	
ost to Mississippi State56-66	ί
2001 - Memphis, Tenn. (No. 9 seed)	
ost to Alabama	)
2002 - Nashville, Tenn. (No. 11 seed)	
defeated Florida70-57	1
ost to Vanderbilt39-55	,
2003 - North Little Rock, Ark. (No. 8 seed)	
defeated Kentucky68-62	2
ost to Tennessee51-66	
2004 - Nashville, Tenn. (No. 3 seed)	
ost to Vanderbilt74-76	ó
2005 - Greenville, S.C. (No. 8 seed)	
defeated Kentucky62-57	1
ost to Tennessee54-64	ļ
2006 - North Little Rock, Ark. (No. 10 seed)	
defeated South Carolina64-48	}
ost to Tennessee45-77	1
2007 - Duluth, Ga. (No. 9 seed)	
ost to South Carolina	,
2008 - Nashville, Tenn. (No. 6 seed)	
defeated Arkansas73-51	
ost to Vanderbilt44-49	)
2009 - North Little Rock, Ark. (No. 1 seed)	
lefeated Ole Miss71-65	
defeated Tennessee78-58	3
ost to Vanderbilt54-61	
2010 - Duluth, Ga. (No. 10 seed)	
defeated Florida74-61	
ost to Kentucky54-65	,
•	
2011 - Nashville, Tenn. (No. 6 seed)	
ost to Mississippi State47-49	)
•	
2012 - Nashville, Tenn. (No. 9 seed)	
ost to Florida60-70	)
2013 - Duluth, Ga. (No. 10 seed)	
ost to LSU62-65	,
2014 - Duluth, Ga. (No. 6 seed)	
defeated Ole Miss70-54	ļ

2015 - North Little Rock, Ark. (No. 13 seed) defeated Florida lost to Texas A&M	
2016 - Jacksonville, Fla. (No. 9 seed) defeated Missouri	
2017 - Greenville, S.C. (No. 9 seed) lost to Georgia	52-56
2018 - Nashville, Tenn. (No. 10 seed) lost to Tennessee	61-64
2019 - Greenville, S.C. (No. 6 seed) defeated Alabama	
2020 - Greenville, S.C. (No. 13 seed) defeated Vanderbilt	

SEC Tournament Record vs. Schools			
W-L	Pct.		
1-0	1.000		
5-1	.833		
8-2	.800		
6-3	.667		
5-3	.625		
3-3	.500		
3-3	.500		
1-2	.333		
1-2	.333		
1-2	.333		
4-10	.286		
1-5	.167		
0-3	.000		
39-39	.500		
	W-L  1-0 5-1 8-2 6-3 5-3 3-3 3-3 1-2 1-2 1-2 1-2 1-5 0-3		

SEC Tournament Record (By tournament site)			
City	State	W-L	Pct.
N. Little Rock	Ark.	4-3	.571
Jacksonville	Fla.	1-1	.500
Albany	Ga.	12-4	.750
Athens	Ga.	1-2	.333
Columbus	Ga.	0-1	.000
Duluth	Ga.	2-4	.333
Lexington	Ky.	0-1	.000
Baton Rouge	La.	3-0	1.000
0xford	Miss.	2-1	.667
Greenville	S.C.	3-4	.429
Chattanooga	Tenn.	6-6	.500
Knoxville	Tenn.	2-4	.333
Memphis	Tenn.	0-1	.000
Nashville Nashville	Tenn.	2-6	.250

#### **Auburn SEC Tournament Records**

TEAM RECORDS					
Points	D. S. J.	D-4			
1.	Points	<u>Date</u> May 4 1007			<u>Opponent</u>
2.	102 91	Mar. 6, 1987 Mar. 3, 1990			Tennessee LSU
3.	89	Mar. 5, 1987			Alabama
		Mul. J, 1707			Alubullu
1st Half	Points Points	Date			Opponent
1.	49	Mar. 6, 1987			Tennessee
2.	46	Mar. 5, 1987			Alabama
	46	Feb. 28, 198			Florida
2nd Hal	f Points				
	Points	Date			<u>Opponent</u>
1.	53	Mar. 6, 1987			Tennessee
2.	52	Mar. 7, 2009			Tennessee
3.	49	Mar. 3, 1990			LSU
	49	Mar. 5, 1989			LSU
	49	Mar. 3, 1983			Kentucky
Field Go	al Attempts	D .			
1	<u>FGA</u>	<u>Date</u> May 1 1004			Opponent Vandorbilt
1. 2.	77 75	Mar. 1, 1986			Vanderbilt LSU
۷.	75 75	Mar. 4, 1994			
	/5	Mar. 7, 1988			Tennessee*
Field Go	als Made	Duta			0
1.	<i>FGM</i> 39	<u>Date</u> Mar. 6, 1987			<i>Opponent</i> Tennessee
1.	39	Mar. 5, 1987			Alabama
3.	35	Mar. 3, 1990			LSU
J.	35	Mar. 1, 1990			Vanderbilt
	35	Feb. 28, 198			Florida
Field Go	al Percentage				
	FG%	FGM	FGA	Date	Opponent
1.	60.94	39	64	Mar. 6, 1987	Tennessee
2.	57.35	39	68	Mar. 5, 1987	Alabama
3.	54.72	29	53	Mar. 7, 1987	Georgia*
	54.72	29	53	Feb. 26, 1982	Georgia
3-Point	Field Goal Attempts				
	3FGA	Date			Opponent
1.	26	Mar. 5, 2020			Arkansas
2.	22	Mar. 2, 2017			Georgia
3.	20	Mar. 5, 1994			Florida
3-Point	Field Goals Made	ъ.			
1	<u> 3FGM</u>	<u>Date</u>			<u>Opponent</u>
1.	8	Mar. 4, 2020			Vanderbilt
2.	8 6	Mar. 4, 2010			Florida Florida*
۷.	6	Mar. 3, 1997 Mar. 1, 1997			Georgia
2-naint	Field Goal Persontage	·			
3-point	Field Goal Percentage 3FG%	FGM	FGA	Date	Opponent
1.	66.67	6	9	Mar. 1, 1997	Georgia
	66.67	2	3	Feb. 28, 1997	Ole Miss
3.	57.14	8	14	Mar. 4, 2010	Florida
Free Th	row Attempts				
	FTA .	Date			Opponent
1.	40	Mar. 6, 1987			Tennessee
2.	34	Mar. 5, 1989			LSU
3.	33	Mar. 7, 1987			Georgia*
Free Th	rows Made				
	FTM	Date			<u>Opponent</u>
1.	26	Mar. 5, 1989			LSU
2.	25	Mar. 7, 1987			Georgia*
3.	24	Mar. 6, 1987			Tennessee

Free Th	row Percentage				
	FT%	FGM	FGA	Date	Opponent
1.	100.00	5	5	Mar. 7, 1992	Ole Miss
2.	93.33	14	15	Mar. 3, 2005	Kentucky
3.	88.89	8	9	Mar. 8, 2009	Vanderbilt*
Rebound	ds				
	Reb	Date			Opponent
1.	52	Mar. 4, 19	994		LSU
2.	50	Mar. 5, 19			LSU
3.	49	Mar. 6, 20			Ole Miss
	49	Feb. 1, 19			Alabama
Assists					
	Assists	Date			Opponent
1.	21	Mar. 5, 19	988		Miss. State
2.	20	Mar. 4, 20			Vanderbilt
	20	Mar. 4, 19			Ole Miss
	20	Feb. 7, 19			LSU
Blocks					
	Blocks	Date			Opponent
1.	12	Feb. 1, 19	981		Alabama*
2.	9	Mar. 4, 20	005		Tennessee
3.	8	Mar. 6, 20			Ole Miss
	8	Mar. 3, 20	005		Kentucky
Steals					
	Steals	Date			Opponent
1.	17	Mar. 2, 19	984	·	Florida
2.	16	Mar. 7, 19			Georgia*
3.	15	Mar. 1, 20			Tennessee
	15	Mar. 2, 19			Ole Miss
	15	Mar. 1, 19			Vanderbilt
	15	Jan. 29, 1			LSU
		IMBIM	DIIAI DI	CORRC	

#### **INDIVIDUAL RECORDS**

Points			
	Points	Date	Individual/Opponent
1.	32	Mar. 6, 2009	DeWanna Bonner vs. Ole Miss
	32	Mar. 7, 1987	Vickie Orr vs. Georgia
3.	29	Mar. 4, 2010	Alli Smalley vs. Florida
Rebounds	5		
	Rebounds	Date	Individual/Opponent
1.	16	Mar. 5, 1989	Vickie Orr vs. LSU
2.	15	Mar. 4, 2020	Unique Thompson vs. Arkansas
	15	Mar. 3, 1985	Brenda Hill vs. Georgia
	15	Jan. 31, 1981	Becky Jackson vs. Kentucky
Assists			
	Assists	Date	Individual/Opponent
1.	12	Mar. 7, 1987	Helene Baroody vs. Georgia
2.	10	Mar. 6, 2009	Whitney Boddie vs. Ole Miss
	10	Mar. 4, 1990	Chantel Tremitiere vs. Ole Miss
	10	Mar. 6, 1987	Helene Baroody vs. Tennessee
Steals			
	Steals	Date	Individual/Opponent
1.	6	Mar. 1, 2018	Daisa Alexander vs. Tennessee
	6	Mar. 5, 1994	Kristen Mulligan vs. Florida
	6	Mar. 2, 1984	Cindy Sagrera vs. Florida
Blocks			
	Blocks	Date	Individual/Opponent
1.	7	Mar. 4, 2005	Marita Payne vs. Tennessee
	7	Feb. 1, 1981	Lori Monroe vs. Alabama
3.	5 5	Mar. 6, 2014	Hasina Muhammad vs. Ole Miss
	-	Mar. 1, 2008	KeKe Carrier vs. South Carolina

#### TIGERS' RECORD WHEN...

	2020-21	Under Coach Flo
At Home	5-9	82-49
On the Road	0-9	37-70
At a Neutral Site	0-0	21-18
When wearing white		82-46
When wearing blue "Auburn"		44-72
When wearing blue "Tigers"	0-2	0-2
When wearing orange	0-0	7-10
When wearing pink	0-1	7-7
Leading at the half	4-3	110-28
Trailing at the half	1-14	30-101
Tied at the half	0-1	0-8
Scores 100+ points	0-0	0-0
Scores 90-99 points		9-0
Scores 80-89 points		28-3
Scores 70-79 points		41-13
Scores 60-69 points		41-37
Scores fewer than 60 points		19-84
Holds opponent to 41-50 points		33-3
Holds opponent to 31-40 points		7-0
Holds opponent to under 30 points		2-0
Force 25 or more turnovers		54-11
Shoots 50% FG or better		36-4
Shoots 40-49% FG		69-38
Shoots 39.9% or under FG		34-95
Holds opponent under 30% FG		28-2
Shoots higher FG% than opponent		107-23
Shoots lower FG% than opponent		33-108
Shoots same FG% as opponent		0-4
Shoots higher FT% than opponent		61-51
Shoots lower FT% than opponent		76-83
Shoots same FT% as opponent		2-4
Out-rebounds opponent		88-40
Out-rebounded by opponent		48-96
Tied in rebounds		5-2
Versus ranked opponent		5-61
In overtime		6-5
		15-18
Games decided by 3 points or less Games decided by 4-5 points		14-19
Games decided by 6-10 points		33-34
Carries decided by 6-10 points	1-3	
Games decided by 11-20 points		39-40
Games decided by 21-30 points		23-17
Games decided by 30+ points		16-9
On Television/Digital		76-99
In November		35-16
In December		44-14
In January		18-51
In February		26-40
In March		14-15

Most points scored in the first quarter.  28 vs. Gardner-Webb (12/1)  Most points scored in the second quarter.  25 vs. Missouri Chost points scored in the first half  49 vs. Gardner-Webb (12/1)  Fewest points scored in the first half  39 vs. USC Upstate (11/25)  Most points allowed in the first half  39 vs. USC Upstate (11/25)  Most points allowed in the first half  47 vs. South Carolina (2/4)  Most FG % in the first half  514 vs. Gardner-Webb (12/1)  Most FG % in the first half  514 vs. Gardner-Webb (12/1)  Most FG % by an opponent in the first half  514 vs. Gardner-Webb (12/1)  Most FG % by an opponent in the first half  524 vs. South Carolina (2/4)  Most FG % by an opponent in the first half  525 vs. South Carolina (2/4)  Most FG % by an opponent in the first half  729 vs. South Carolina (2/4)  Most rebounds in the first half  729 vs. South Carolina (2/4)  Most rebounds in the first half  Most rebounds in the first half  Most rebounds by an opponent in the first half  Most points scored in the fourth quarter  28 vs. South Carolina (2/4/21) & at Ceorgia (2/11)  Most points scored in the fourth quarter  29 vs. Alabama (2/14)  Most points scored in the second half  Most points scored in an overtime period.  Most points scored in the second half  90 vs. South Carolina (2/4)  Most points allowed in the second half  91 vs. Alabama (2/14)  Most FG % by an opponent in the second half  92 vs. Alabama (2/14)  Most FG % by an opponent in the second half  93 vs. Alabama (2/14)  Most FG % by an opponent in the second half  94 vs. Alabama (2/14)  Most FG % by an opponent in the second half  95 vs. Alabama (2/14)  Most FG % by an opponent in the second half  95 vs. Alabama (2/14)  Most FG % by an opponent in the second half  95 vs. Alabama (2/14)  Most points allowed in the second half  97 vs. Gardner-Webb (12/1)  Most points allowed in the second half  97 vs. Gardner-Webb (12/1)  Most points allowed in the second half  97 vs. Gardner-Webb (12/1)  Most points allowed  97 vs. Gardner-Webb (12/1)  Most points allowed  97 vs	First Half	
Most points scored in the second quarter		28 vs. Gardner-Webb (12/1/2
dost points scored in the first half  "evenest points comed in the first half  "avenest points allowed in the first half  "avenest pool on the first half  "avenest points scored in the third quarter  "avenest points scored in the third quarter  "avenest points scored in the first half  "avenest points scored in the second half  "avenest points allowed		
revest points allowed in the first half.  9. Vs. USC Upstate (17/25) dost points allowed in the first half  Arvs. South Carolina (24) Rest FG % bit in the first half.  9. Vs. USC Worst FG % in the first half.  9. Vs. USC Worst FG % in the first half.  9. Vs. USC Upstate (17/25) dost FG % by an opponent in the first half.  9. Vs. Vs. Upstate (17/25) dost rebounds in when first half.  9. Vs. Vs. Upstate (17/25) dost rebounds in the first half.  9. Vs. Vs. Vs. Vs. Vs. Vs. Vs. Vs. Vs. Vs		
Most points allowed in the first half		
Sest FC % in the first half	Fewest points allowed in the first half	9 vs. USC Upstate (11/25/2
Worst FC % in the first half	Most points allowed in the first half	47 vs. South Carolina (2/4/
Sest FC 6 by an opponent in the first half   Sel Vs. Georgia (1/32) E vs. South Carolina (2/4 Most FC 86 by van opponent in the first half	Best FG % in the first half	514 vs. Gardner-Webb (12/1/2
Vorst EC % by an opponent in the first half  // Ag a Arkansas (13)  Second Half  Ag a Arkansas (13)  Agost points scored in the third quarter.  Agost points scored in the fourth quarter.  Agost points scored in the fourth quarter.  Agost points scored in the second half.  Fowest points scored in the second half.  Solvs Alabama (2/14)  Agost points scored in the second half.  Fowest points scored in the second half.  Solvs Alabama (2/14)  Agost points scored in the second half.  Solvs Alabama (2/14)  Agost points scored in the second half.  Solvs Alabama (2/14)  Agost points scored in the second half.  Solvs Alabama (2/14)  Agost points scored in the second half.  Solvs Alabama (2/14)  Agost points allowed in the second half.  Solvs Alabama (2/14)  Agost points allowed in the second half.  Agost points allowed.  Agost points allo		
## Advances (7.3) ## Advances (7.4) ## Advances		
Evenest rebounds in the first half	Worst FG % by an opponent in the first half	
Most rebounds by an opponent in the first half.  28 vs. South Carolina (2/4/21) 6 at Ceorgia (2/11) exevest rebounds by an opponent in the first half.  10 vs. Samford (11/28)  Second Half  Most points scored in the third quarter.  29 vs. Alabama (2/14)  Most points scored in the third quarter.  29 vs. Alabama (2/14)  Most points scored in an overtime period.  Most points scored in the second half.  51 vs. Alabama (2/14)  Most points scored in the second half.  52 vs. South Carolina (2/14)  Most points scored in the second half.  53 at Tennessee (2/28)  82 eff C % In the second half.  54 vs. Alabama (2/14)  Most PG % in the second half.  55 vs. Alabama (2/14)  Most PG % in the second half.  56 vs. Feas A Sem (1/28)  Most FG % by an opponent in the second half.  56 vs. Feas A Sem (1/28)  Most FG % by an opponent in the second half.  57 vs. Gardner-Webb (1/27)  Most RG who was a component in the second half.  57 vs. Gardner-Webb (1/27)  Most RG who was a component in the second half.  57 vs. Gardner-Webb (1/27)  Most RG who was a component in the second half.  57 vs. Gardner-Webb (1/27)  Most RG who was a component in the second half.  58 vs. Alabama (1/27)  Most RG who was a component in the second half.  59 vs. Alabama (1/27)  Most RG who was a component in the second half.  50 vs. Alabama (1/27)  Most RG who was a component in the second half.  50 vs. Alabama (1/27)  Most RG who was a component who was a component in the second half.  50 vs. Alabama (1/27)  Most RG who was a component who was a component in the second half.  50 vs. Alabama (1/27)  Most RG who was a component who		
Second Half  Vost points scored in the third quarter  Vost points scored in the third quarter  Vost points scored in the fourth quarter  Vost points scored in the fourth quarter  Vost points scored in the fourth quarter  Vost points scored in the second half  Vost points allowed in the second half  Vost points scored  Vost points allowed in the second half  Vost points scored  Vost points allowed in the second half  Vost points scored  Vost points		
Second Half		
Most point's scored in the third quarter	Fewest rebounds by an opponent in the first half	10 vs. Samford (11/28/2
Most points scored in the fourth quarter.  29 vs. Alabama (2/14 Most points scored in the second half.  51 vs. Alabama (2/14 Most points scored in the second half.  51 vs. South Carolina (2/14 Most points scored in the second half.  52 vs. South Carolina (2/14 Most points slowed in the second half.  53 at 01e Miss (1/72) 6 vs. South Carolina (2/14 Most points allowed in the second half.  54 vs. Alabama (2/14 Most points allowed in the second half.  55 at Tennessee (2/28 Worst FG % in the second half.  64 vs. Alabama (2/14 Most FG % in the second half.  65 vs. Vs. Georgia (1/3 Seet FG % by an opponent in the second half.  65 vs. Sandhard (2/14 Most FG % by an opponent in the second half.  65 vs. Sardhard (2/14 Most FG % by an opponent in the second half.  72 vs. Gardhard (2/14 Most Febounds in the second half.  73 vs. Gardhard (2/14 Most Febounds by an opponent in the second half.  74 vs. Sardhard (2/14 Most Febounds by an opponent in the second half.  75 at Eebounds by an opponent in the second half.  76 at Eebounds by an opponent in the second half.  77 vs. Gardhard (2/14 Most Febounds by an opponent in the second half.  78 vs. Gardhard (2/14 Most Febounds by an opponent in the second half.  79 vs. Gardhard (2/14 Most Febounds by an opponent in the second half.  79 vs. Gardhard (2/14 Most Febounds by an opponent in the second half.  79 vs. Gardhard (2/14 Most Febounds by an opponent in the second half.  79 vs. Gardhard (2/14 Most Febounds by an opponent in the second half.  79 vs. Gardhard (2/14 Most Febounds by an opponent in the second half.  79 vs. Gardhard (2/14 Most Febounds by an opponent in the second half.  79 vs. Gardhard (2/14 Most Febounds by an opponent.  70 vs. USC Upstate (1/12 Vs. Seet Febounds by an opponent.  70 vs. USC Upstate (1/12 Vs. Seet Febounds by an opponent.  71 vs. USC Upstate (1/12 Vs. Seet Febounds by an opponent.  72 vs. Gardhard (1/12 Vs. Seet Febounds by an opponent.  73 vs. Gardhard (1/12 Vs. Seet Febounds by an opponent.  74 vs. USC Upstate (1/12 Vs. Seet Febounds by an oppone	Second Half	
Most points scored in an overtime period	Most points scored in the third quarter	25 vs. South Alabama (12/13/2
Most points scored in the second half		
revest points scored in the second half		
revest points scored in the second half	Most points scored in the second half	51 vs. Alabama (2/14/
Most points allowed in the second half	Fewest points scored in the second half	16 at LSU (12/31/
Sest FG % in the second half	Fewest points allowed in the second half	30 at Ole Miss (1/7/21) & vs. South Carolina (2/4/
Sest FG % in the second half	Most points allowed in the second half	57 at Tennessee (2/28/
lest FG % by an opponent in the second half	Best FG % in the second half	
Worst FG % by an opponent in the second half	Worst FG % in the second half	
Most rebounds in the second half	Best FG % by an opponent in the second half	
Fewest rebounds in the second half		
Fewest rebounds in the second half		
Most rebounds by an opponent in the second half	Fewest rebounds in the second half	9 vs. Alabama (2/14/
Fewest rebounds by an opponent in the second half		
Most points allowed	Most points scored	
Fewest points allowed		
Sest FG %		
Norst FG %		
Best FG % by an opponent		
Norst FG % by an opponent		
Most rebounds	, ,,	· · ·
rewest rebounds		20C vs UCC Upstato (11/2F/
Most rebounds by an opponent		
Miscellaneous    dighest-scoring quarter.		50 at Arkansas (1/31/
Miscellaneous  dighest-scoring quarter	Fewest rebounds	50 at Arkansas (1/31) 24 vs. Alabama (2/14)
dighest-scoring quarter	Fewest rebounds Most rebounds by an opponent	50 at Arkansas (1/31) 24 vs. Alabama (2/14/ 54 at Georgia (2/11/
Lowest-scoring quarter	Fewest rebounds	50 at Arkansas (1/31) 24 vs. Alabama (2/14/ 54 at Georgia (2/11/
dighest-scoring opponent quarter 32, 4Q at Tennessee (2/28, 2, 10 vs. USC Upstate (11/25), argest margin in a single quarter 419 (28-9) vs. Gardner-Webb (12/1), argest margin of victory 41, vs. USC Upstate (11/25), argest margin of victory 22 vs. Samford (11/28), argest margin of defeat 34 at Tennessee (2/28, 34 at Tennessee (2/28, 34 at Tennessee (2/28, 34 at Tennessee (2/28, 35 and 16 time lead 4 at 01e Miss (1/7), argest halftime lead 51, vs. USC Upstate (11/25), argest halftime lead 15, vs. USC Upstate (11/25), argest halftime deficit 15, argest halftime deficit 16, argest halftime deficit 17, argest halftime deficit 18, argest rebounding margin 19, argest rebounding margin 19, argest rebounding margin 19, argest rebounding deficit 19, argest deficit 19, south Alabama (12/13), argest deficit overcome to win game 12 vs. South Alabama (12/13)	Fewest rebounds	
Lowest-scoring opponent quarter	Fewest rebounds	
Largest margin in a single quarter	Fewest rebounds	
Largest margin of victory	Fewest rebounds	
Smallest margin of victory	Fewest rebounds	
Largest margin of defeat	Fewest rebounds	
Smallest margin of defeat	Fewest rebounds	
Largest halftime lead	Most rebounds	
Smallest halftime lead	Fewest rebounds	
Times tied at halftime	Fewest rebounds	
Largest halftime deficit	Fewest rebounds  Most rebounds by an opponent  Fewest rebounds by an opponent  Miscellaneous  Highest-scoring quarter  Lowest-scoring opponent quarter  Lowest-scoring opponent quarter  Lowest-scoring opponent quarter  Lowest-scoring opponent quarter  Largest margin in a single quarter  Largest margin of victory  Largest margin of defeat  Largest margin of defeat  Largest halftime lead	
Smallest halftime deficit	Fewest rebounds	
argest rebounding margin	Fewest rebounds	
Smallest rebounding margin	Fewest rebounds  Most rebounds by an opponent  Fewest rebounds by an opponent  Miscellaneous  Highest-scoring quarter  Lowest-scoring opponent quarter  Lowest-scoring opponent quarter  Lowest-scoring opponent quarter  Lowest-scoring opponent quarter  Largest margin in a single quarter  Largest margin of victory  Largest margin of defeat  Largest margin of defeat  Largest halftime lead  Fimes tied at halftime  Largest halftime deficit	
ast time tied in rebounding23 at Georgia (2/11, argest rebounding deficit23 at Georgia (2/11, mallest rebounding deficit4 at LSU (12/31/ argest deficit overcome to win game	Fewest rebounds	
argest rebounding deficit23 at Georgia (2/11, 5mallest rebounding deficit4 at LSU (12/31).argest deficit overcome to win game	Fewest rebounds	
Smallest rebounding deficit4 at LSU (12/31) argest deficit overcome to win game	Fewest rebounds	
argest deficit overcome to win game12 vs. South Alabama (12/13/	Fewest rebounds  Most rebounds by an opponent  Fewest rebounds by an opponent  Miscellaneous  Highest-scoring quarter  Lowest-scoring opponent quarter  Lowest-scoring opponent quarter  Lowest-scoring opponent quarter  Largest margin in a single quarter  Largest margin of victory  Largest margin of victory  Largest margin of defeat  Smallest margin of defeat  Smallest halftime lead  Fimes tied at halftime  Largest halftime deficit  Largest rebounding margin  Smallest rebounding margin  Smallest rebounding margin  Last time tied in rebounding.	
	Fewest rebounds  Most rebounds by an opponent  Fewest rebounds by an opponent  Miscellaneous  Highest-scoring quarter  Lowest-scoring opponent quarter  Largest margin of victory  Largest margin of victory  Largest margin of defeat  Largest halftime lead  Limes tied at halftime  Largest talftime deficit  Largest rebounding margin  Last time tied in rebounding  Largest rebounding deficit  Largest rebounding deficit  Largest rebounding deficit	
	Fewest rebounds	

Game 24   Auburn vs. Florida   SEC Tournament   March 3, 2	nent   March 3. 2021	SEC Tournament	Auburn vs. Florida	Game 24
------------------------------------------------------------	----------------------	----------------	--------------------	---------

2020-21 AUBURN V	NOMEN'S	BASKET
MISCELLANEOUS STATISTIC Double-Doubles Unique Thompson	<b>Season</b> 15	<b>Career</b> 57
<b>30+ Point Games</b> Honesty Scott-Grayson Unique Thompson	<b>Season</b> 1 0	Career 1 1
<b>20+ Point Games</b> Unique Thompson Honesty Scott-Grayson	<b>Season</b> 9 5	<b>Career</b> 24 5
10+ Rebound Games Unique Thompson Romi Levy Kiyae' White	<b>Season</b> 15 2 0	<b>Career</b> 66 2 1
10+ Assist Games	Season	Career
<b>5+ Steal Games</b> Unique Thompson Romi Levy Honesty Scott-Grayson	<b>Season</b> 2 2 2 2	Career 2 2 2
<b>5+ Block Games</b> Unique Thompson	<b>Season</b> 0	Career 1
GAMES LED AUBURN IN Scoring Unique Thompson Honesty Scott-Grayson Alaina Rice Aicha Coulibaly Jala Jordan	<b>Season</b> 11 9 1 1 1	<b>Career</b> 36 9 1 1
Keya Patton	1	1

Neya Fatton	'	
Rebounding	Season	Career
Unique Thompson	20	94
Alaina Rice	2	2
Honesty Scott-Grayson	2	2
Romi Levy	1	1
Kiyae' White	0	1
Acciete	Forces	Career

Assists	Season	Career
Honesty Scott-Grayson	6	6
Alaina Rice	6	6
Unique Thompson	4	14
Romi Levy	4	4
Kira Lowery	4	4
Morgan Robinson-Nwagwu	1	4
Aicha Coulibaly	1	1
Jala Jordan	1	1
Carsen McFadden	1	1
Annie Hughes	0	2
Sania Wells	0	2
Kiyae' White	0	2
(includes games where lead w	as shared)	

#### 2020-21 DOUBLE-DOUBLES

Unique Thompson vs. Samford (16 pts, 11 reb) Unique Thompson vs. Gardner-Webb (21 pts, 12 reb) Unique Thompson vs. Gardner-Weed (21 pts, 12 re)
Unique Thompson at Houston (26 pts, 23 reb)
Unique Thompson vs S. Alabama (21 pts, 15 reb)
Unique Thompson vs. SFA (11 pts, 14 reb)
Unique Thompson vs. N. Florida (19 pts, 18 reb)
Unique Thompson vs. Belmont (20 pts, 23 reb) Unique Thompson at Florida (14 pts, 14 reb) Unique Thompson vs. Kentucky (22 pts, 10 reb) Unique Thompson at Alabama (10 pts, 10 reb) Unique Thompson at Arkansas (18 pts, 19 reb) Unique Thompson vs. Missouri (14 pts, 13 reb) Unique Thompson at Georgia (22 pts, 12 reb)
Unique Thompson at Mississippi St. (22 pts, 14 reb) Unique Thompson vs. Arkansas (22 pts, 18 reb)

Last Time an Auburn Team	
Scored 90 points in an SEC gamo	Auburn 95, Missouri 82, in Columbia, Mo. (Feb. 27, 202
	Auburn 102, Tennessee 96, SEC Tournament in Albany, Ga. (Mar. 6, 198
	Auburn 102, Tennessee 96, SEC Tournament in Albany, Ga. (Mar. 6, 196 Auburn 111, Vanderbilt 67, in Auburn, Ala. (Feb. 18, 198
	Auburn 103, Mercer 29, in Macon, Ga. (Feb. 23, 198
	Mississippi State 92, Auburn 85 [OT] in Auburn, Ala. (Feb. 20, 202
	Kentucky 91, Auburn 90 [20T], in Auburn, Ala. (Feb. 2, 198
Scored 100 points and lost	Nev
	51 (2nd half) vs. Alabama in Auburn, Ala. (Feb. 14, 20
	62 (2nd half) vs. Drake in New Orleans, La. (Dec. 21, 20
	44 - vs. Georgia in Auburn, Ala. (Jan. 3, 202
Scored 50 points or less and won	
	Georgia 63, Auburn 30, in Athens, Ga. (Jan. 28, 20
Scored less than 10 points in a quarter	
Scored less than 20 points in a 1st half	
Had 20+ rehound margin	
Attempted 30 free throws	
	31 - VS. MISSISSIPPI State III Auburn, Ala. (Feb. 20, 202 
Accempted 5 free tilrows of less	3 - at Texas A&M in College Station, Texas (Feb. 23, 202
DIU NOL ALLEMPL A TREE LATOW	Nev
	20 - vs. South Alabama in Auburn, Ala. (Dec. 13, 202
	28 - vs. Mississippi State in Auburn, Ala. (28-31) (Feb. 20, 202
	25 - vs. Ole Miss in Auburn, Ala. (Jan. 8, 20
	27 - vs. Georgia in Auburn, Ala. (Jan. 3, 202
Had 10 turnovers or less	7 - vs. Alabama in Auburn, Ala. (Feb. 14, 202
	Nev
	21 - vs. Georgia in Auburn, Ala. (Feb. 3, 20°
	Auburn 74, Dayton 72 [10T] in Estero, Fla. (Nov. 30, 20
	Auburn 70, Alabama 65 [20T] in Auburn, Ala. (Feb. 27, 20
	Nev
	70.4% (19-of-27), 2nd half at Elon in Elon, N.C. (Dec. 22, 20
	63.3% (38-of-60) at Elon in Elon, N.C. (Dec. 22, 20
Shot less than 30% for a game	28.1% (18-64) at Georgia in Athens, Ga. (Feb. 11, 20:
Shot 90-99.9% from the free throw line (min. 10 attempts)	
	100% (16-of-16) vs. Texas A&M in Auburn, Ala. (Jan. 7, 201
Shot 50% on 3-pointers (minimum 5 attempts)	50 0% (8-of-16) vs   SII in Auburn   Ala (Feb. 16, 202
Shot 20-20% in a half	
	25.0% (9-36), 1st half, at Tennessee in Knoxville, Tenn. (Feb. 28, 202
	25.0% (9-36), 1st half, at Tennessee in Knoxville, Tenn. (Feb. 28, 202
Shot less than 20% in a half	
Shot less than 20% in a half	
Shot less than 20% in a halfShot 55% or better and lost	25.0% (9-36), 1st half, at Tennessee in Knoxville, Tenn. (Feb. 28, 20; 19.4% (7-of-36), 1st half vs. South Carolina in Auburn, Ala. (Feb. 4, 20; 58.1% (25-of-43) vs. Tennessee (Jan. 20, 200; 10-of-35 vs. Texas A&M in Auburn, Ala. (Jan. 28, 20;
Shot less than 20% in a half	25.0% (9-36), 1st half, at Tennessee in Knoxville, Tenn. (Feb. 28, 20;19.4% (7-of-36), 1st half vs. South Carolina in Auburn, Ala. (Feb. 4, 20;
Shot less than 20% in a half	25.0% (g-36), 1st half, at Tennessee in Knoxville, Tenn. (Feb. 28, 20;19.4% (7-of-36), 1st half vs. South Carolina in Auburn, Ala. (Feb. 4, 20;
Shot less than 20% in a half	25.0% (9-36), 1st half, at Tennessee in Knoxville, Tenn. (Feb. 28, 20;19.4% (7-of-36), 1st half vs. South Carolina in Auburn, Ala. (Feb. 4, 20;58.1% (25-of-43) vs. Tennessee (Jan. 20, 200;
Shot less than 20% in a half	25.0% (9-36), 1st half, at Tennessee in Knoxville, Tenn. (Feb. 28, 20;19.4% (7-of-36), 1st half vs. South Carolina in Auburn, Ala. (Feb. 4, 20;58.1% (25-of-43) vs. Tennessee (Jan. 20, 200;
Shot less than 20% in a half	25.0% (9-36), 1st half, at Tennessee in Knoxville, Tenn. (Feb. 28, 20;19.4% (7-of-36), 1st half vs. South Carolina in Auburn, Ala. (Feb. 4, 20;58.1% (25-of-43) vs. Tennessee (Jan. 20, 200;
Shot less than 20% in a half	25.0% (9-36), 1st half, at Tennessee in Knoxville, Tenn. (Feb. 28, 20;19.4% (7-of-36), 1st half vs. South Carolina in Auburn, Ala. (Feb. 4, 20;58.1% (25-of-43) vs. Tennessee (Jan. 20, 200;
Shot less than 20% in a half	25.0% (9-36), 1st half, at Tennessee in Knoxville, Tenn. (Feb. 28, 20;19.4% (7-of-36), 1st half vs. South Carolina in Auburn, Ala. (Feb. 4, 20;58.1% (25-of-43) vs. Tennessee (Jan. 20, 200;
Shot less than 20% in a half	25.0% (9-36), 1st half, at Tennessee in Knoxville, Tenn. (Feb. 28, 20:19.4% (7-of-36), 1st half vs. South Carolina in Auburn, Ala. (Feb. 4, 20:58.1% (25-of-43) vs. Tennessee (Jan. 20, 20C
Shot less than 20% in a half	25.0% (9-36), 1st half, at Tennessee in Knoxville, Tenn. (Feb. 28, 20;19.4% (7-of-36), 1st half vs. South Carolina in Auburn, Ala. (Feb. 4, 20;
Shot less than 20% in a half	25.0% (g-36), 1st half, at Tennessee in Knoxville, Tenn. (Feb. 28, 20;19.4% (7-of-36), 1st half vs. South Carolina in Auburn, Ala. (Feb. 4, 20;58.1% (25-of-43) vs. Tennessee (Jan. 20, 200;
Shot less than 20% in a half	
Shot less than 20% in a half	
Shot less than 20% in a half	
Shot less than 20% in a half	
Shot less than 20% in a half	
Shot less than 20% in a half	
Shot less than 20% in a half	
Shot less than 20% in a half	
Shot less than 20% in a half	
Shot less than 20% in a half	
Shot less than 20% in a half	
Shot less than 20% in a half	
Shot less than 20% in a half	
Shot less than 20% in a half	
Shot less than 20% in a half	
Shot less than 20% in a half	
Shot less than 20% in a half	
Shot less than 20% in a half	
Shot less than 20% in a half	
Shot less than 20% in a half	
Shot less than 20% in a half	
Shot less than 20% in a half	
Shot less than 20% in a half	
Shot less than 20% in a half Shot 55% or better and lost.  Made 10+ 3-point field goals Failed to make a 3-point field goal Had 60+ rebounds. Had 50-59 rebounds.  Defeated a Top-25 opponent. Defeated a Top-25 opponent on the road  Last Time an Auburn Player Scored 25-29 points Scored 35 points Scored 35 points Scored 40 points. Had 15-19 rebounds. Had 10 assists Had 15 assists Had 10 assists Had 5 blocks. Had 7 blocks Had 7 blocks Had 10 blocks Had 10 tetals. Had 10 steals. Had 10 steals. Had 10 field goals Attempted 20-24 field goals Attempted 27-4 field goals Made 8 three-point field goals Made 8 three-point field goals Attempted 10 three-point field goals Attempted 10 three-point field goals Attempted 10 three-point field goals Made 10 free throws	

Shot 100% at the free throw line (min. 10 attempts) .......12-12 - Daisa Alexander vs. Mississippi State (Feb. 20, 2020)

#### 21 NCAA Tournaments • 3 Final Fours • 5 SEC Titles • 4 SEC Tournament Title

#### SEC PRESEASON POLL (Media Vote) Order of Finish

- 1. South Carolina
- 2. Mississippi State
- 3. Kentucky
- 4. Texas A&M
- 5. Arkansas
- 6. Tennessee
- 7. LSU
- 8. Georgia
- 9. Alabama
- 10. Florida
- 11. Missouri
- 12. Vanderbilt
- 13. Auburn
- 14. Ole Miss

#### Player of the Year

Rhyne Howard, Kentucky

#### All-SEC Team

Unique Thompson, Auburn Rhyne Howard, Kentucky Rickea Jackson, Mississippi State Aliyah Boston, South Carolina Rennia Davis, Tennessee N'dea Jones, Texas A&M

#### SEC PRESEASON POLL (Coaches' Vote) Order of Finish

- 1. South Carolina
- 2. Kentucky
- 3. Texas A&M
- 4. Arkansas
- 5. Mississippi State
- 6. Tennessee
- 7. LSU
- Alabama
   Georgia
- Georgia
   Missouri
- 11. Ole Miss
- 12. Florida
- 13. Vanderbilt
- 14. Auburn

#### Player of the Year

Rhyne Howard, Kentucky

#### **All-SEC First Team**

Chelsea Dungee, Arkansas Unique Thompson, Auburn Rhyne Howard, Kentucky Khayla Pointer, LSU Rickea Jackson, Mississippi State Aliyah Boston, South Carolina Rennia Davis, Tennessee N'dea Jones, Texas A&M

#### All-SEC Second Team

Jasmine Walker, Alabama
Destiny Slocum, Arkansas
Lavender Briggs, Florida
Shakira Austin, Ole Miss
Jessika Carter, Mississippi State
Aijha Blackwell, Missouri
Zia Cooke, South Carolina
Kayla Wells, Texas A&M

ALL 21 NCA/	A Tournaments • 3 Final Fours • 5 SEC Titles • 4 SEC Tournament Titles
Had a double-double	
Had 3 consecutive double-doubles	Unique Thompson: 14/14 at Florida, 22/10 vs. Kentucky, 10/10 at Alabama (Jan. 17-24, 2021)
	Unique Thompson: First vs. Samford; last at Alabama (Nov. 28, 2020-jan. 24, 2021)
	Lique Thompson: First vs. BYU; last at Vandy (March 23, 2019-Jan. 2, 2020). ecord)Lauretta Freeman: First vs. Furman, Last vs. Oral Roberts (Dec. 29, 1992-Feb. 23, 1993)
Had a double-double at halftime	
	nd assists
Two or more players scored 20 points	
	Benton (23), Howard (22), Alexander (21) at Missouri in Columbia, Mo. (Feb. 27, 2020)
Had 2 straight 25-noint games	Laticia Morris (33) & Tara Williams (30) vs. South Alabama (Jan. 14, 1997) 
	Janiah McKay: 25 pts vs. Texas A&M, 27 pts at South Carolina, 26 pts vs. Arkansas (Jan. 7-14, 2018)
Zero players scored in double figures	at Georgia in Athens, Ga. (Jan. 28, 2016)
Only one player scored in double figures	:
Six players scored in double figures	
Seven players scored in double figures	Carrier (19 pts.), Bonner (18 pts.), Smalley (16 pts.), Boddie (13 pts.)
T	
Played 40 or more minutes in OT game	Unique Thompson (43 mins.) vs. Georgia in Auburn, Ala. (Feb. 3, 2019)
Made a snot from half-court or beyond	Brooke Moore (end 2nd quarter) vs. Alabama State in Auburn, Ala. (Dec. 29, 2018)
Last Time an Auburn Opponent	
Shot less than 30% in a game (SEC)	Ole Miss - 27.4% (17-of-62) in Auburn, Ala. (Jan. 23, 2020)
Shot less than 30% in a game (Non-conf	)
Scored 100 points	
Scored 100 points at Auburn	Tuskegee 105, Auburn 98 (20T) (Feb. 12, 1979)
	2 - USC Upstate (1st quarter) in Auburn, Ala. (Nov. 25, 2020)
Scored less than 10 points in a quarter	9 - Arkansas (1st quarter) in Fayetteville, Ark. (Jan. 31, 2021)
Scored less than 10 points in all four quar	ters
Scored less than 10 points in a quarter	9 - USC Upstate (1st half) in Auburn, Ala. (Nov. 25, 2020)
Scored less than 20 points in a 1st half	19 - LSU in Baton Rouge, La. (Dec. 31, 2020)
	28 - Georgia in Athens, Ga. (Feb. 11, 2021)
Had 35+ turnovers	
Failed to make a 3-point field goal	LSU (0-6) in Baton Rouge, La. (Feb. 1, 2016)
Made 30 free throws	
	15 - Alabama in Auburn, Ala. (Feb. 14, 2021)
Scored 41-50 points in a game	41 - USC Upstate in Auburn, Ala. (Nov. 25, 2020)
Scored 25 points of less	
Last Time an Opposing Player	
	35 - Ajah Wayne of Old Dominion in Auburn, Ala. (Nov. 14, 2019) 41 - Jasmine Walker of Alabama in Auburn, Ala. (Feb. 14, 2021)
Scored 35+ points (all games)	41 - Jasmine Walker of Alabama in Auburn, Ala. (Feb. 14, 2021)
	41 - Jasmine Walker of Alabama in Auburn, Ala. (Feb. 14, 2021)
	by LSU in Baton Rouge, Chatman (22 pts), Johnson (21 pts) & Lowery (20 pts) (Jan. 12, 1991)
	Davis (23), Kushkituah (19), Burrell (14), Horson (12), Key (10) of Tennessee (Feb. 28, 2021)
	Williams (10), Lewis (13), Bonds (18), Peoples (10), Miller (12), Svete (12) of Florida (Jan. 26, 2014)
	nd assistsTyasha Harris (12 pts/11 ast) of South Carolina in Columbia, S.C. (Jan. 11, 2018)
Recorded a triple-double	
	R. Davis (23 pts/11 reb) & T. Key (10 pts/10 reb) of Tennessee (Feb. 28, 2021)
	10 - Shaquera Wade of Alabama in Greenville, S.C. (March 7, 2019) 15 - by N'dea Jones of Texas A&M in Auburn, Ala. (Jan. 24, 2019)
Had 20+ rebounds	21 - Áyana Mitchell of LSU in Baton Rouge, La. (March 3, 2019)
Had 10 assists	11 - Hannah Barber of Alabama in Auburn, Ala. (Feb. 14, 2021)
	Never
Had 5 steals	5 - N'dea Jones of Texas A&M in Auburn, Ala (Jan. 28, 2021)
Made to a house stein Rogiz	

#### 2020-21 Auburn Individual Highs...

#### First Half

Points20, Honesty Scott-Grayson vs. Missouri (2/7/21)
Field Goals Made7, Unique Thompson vs. Gardner-Webb (12/1/20)
Field Goal Attempts16, Unique Thompson at Georgia (2/11/21)
3-Point Field Goals Made4, Honesty Scott-Grayson vs. Missouri (2/7/21)
3-Point Field Goal Attempts
Free Throws Made
Free Throws Attempted
Rebounds11, Unique Thompson vs. Belmont (12/20/20) & vs. Arkansas (2/25/21)
Assists
Blocked Shots2, 4x; last, Honesty Scott-Grayson vs. Arkansas (2/25/21)
Steals4, Romi Levy at LSU (12/31/20)

#### Second Half

Points	22, Unique Thompson at Houston (12/5/20)
Field Goals Made	8, 2x; last, Unique Thompson vs. Kentucky (1/21/21)
Field Goal Attempts	13, Unique Thompson at Mississippi State (2/23/21)
3-Point Field Goals Made	3, Honesty Scott-Grayson at Ole Miss (1/7/21)
3-Point Field Goal Attempts	1, 4x; A. Rice/H. Scott-Grayson vs. Texas A&M (1/28/21)
Free Throws Made	9, Unique Thompson vs. South Alabama (12/13/20)
Free Throws Attempted	10, Unique Thompson vs. Arkansas (2/25/21)
Rebounds	15, Unique Thompson at Houston (12/5/20)
Assists	4, 2x; last, Honesty Scott-Grayson at Alabama (1/24/21)
Blocked Shots	2, 2x; last, Jala Jordan vs. North Florida (12/17/20)
Steals	x; last, Honesty Scott-Grayson vs. Texas A&M (1/28/21)

#### Game

Points30, Honesty Scott-Grayson vs. Missouri (2/7/21)
Field Goals Made10, 2x; last, Honesty Scott-Grayson vs. Missouri (2/7/21)
Field Goal Attempts25, Unique Thompson at Georgia (2/11/21)
3-Point Field Goals Made
3-Point Field Goal Attempts8, 2x; Honesty Scott-Grayson vs. Texas A&M (1/28/21)
Free Throws Made9, Unique Thompson vs. South Alabama (12/13/20)
Free Throws Attempted11, Unique Thompson at Georgia (2/11/21)
Rebounds23, Unique Thompson at Houston (12/5/20) & vs. Belmont (12/20/20)
Assists7, Romi Levy vs. Kentucky (1/21/21)
Blocked Shots3, Jala Jordan vs. South Alabama (12/13/20)
Steals6, Romi Levy vs. Georgia (1/3/21)

#### 2020-21 Auburn Team Highs...

#### First Half

Points	49 vs. Gardner-Webb (12/1/20)
Field Goals Made	19 vs. Gardner-Webb (12/1/20)
Field Goal Attempts	43 vs. North Florida (12/17/20)
3-Point Field Goals Made	7 vs. North Florida (12/17/20)
3-Point Field Goal Attempts	21 vs. Texas A&M (1/28/21
Free Throws Made	11 vs. Gardner-Webb (12/1/20)
Free Throws Attempted	16 vs. Gardner-Webb (12/1/20)
Rebounds27 at Houston (12,	/5/20) & vs. North Florida (12/17/20)
Assists9 vs. Samford (11/2	8/20) & vs. Gardner-Webb (12/1/20)
Blocked Shots	4 at Houston (12/5/20)
Steals	12 at Georgia (2/11/21)

#### Second Half

Points	50 vs. North Florida (12/17/20)
Field Goals Made	20 vs. Gardner-Webb (12/1/20)
Field Goal Attempts37	vs. North Florida (12/17/20) & vs. Kentucky (1/21/21)
3-Point Field Goals Made	5 at Ole Miss (1/7/21) & vs. Texas A&M (1/28/21)
3-Point Field Goal Attempts	14 vs. Texas A&M (1/28/21)
Free Throws Made	17 vs. South Alabama (12/13/20)
Free Throws Attempted	21 vs. South Alabama (12/13/20)
Rebounds	27 vs. Gardner-Webb (12/1/20)
Assists	11 vs. USC Upstate (11/25/20)
Blocked Shots	3 vs. SFA (12/16/20) & vs. North Florida (12/17/20)
Steals	8, 4x; last vs. Georgia (1/3/21)

#### Game

Points	97 vs. Gardner-Webb (12/1/20)
Field Goals Made	39 vs. Gardner-Webb (12/1/20)
Field Goal Attempts	80 vs. North Florida (12/17/20)
3-Point Field Goals Made	11 vs. North Florida (12/17/20)
3-Point Field Goal Attempts	35 vs. Texas A&M (1/28/21)
Free Throws Made	20 vs. South Alabama (12/13/20)
Free Throws Attempted	29 vs. Gardner-Webb (12/1/20)
Rebounds	50 at Arkansas (1/31/21)
Assists	19 vs. USC Upstate (11/25/20)
Blocked Shots	5 vs. Stephen F. Austin (12/16/20)
Steals16 vs. Gardner-Webb (12/1/20), vs. No	orth Florida (12/17/20), at Georgia (2/11/21)
Turnovers Forced	28 at Georgia (2/11/21)

#### **Specialty Statistics (Auburn-Opponent)**

Opponent	Points in the Paint	Points off Turnovers	2nd-Chance Points	Fast-Break Points	Bench Points	
USC Upstate	42-6	21-7	15-2	8-0	<b>51</b> -23	
Samford	28-28	22-16	15-5	11-5	24-1	
Gardner-Webb	<b>62</b> -18	25-14	<b>20</b> -18	14-7	43-24	
at Houston	34-30	19-21	19-9	7-6	29-25	
South Alabama	24-28	15-14	16-12	14-10	22-10	
Stephen F. Austin	28-30	18-18	7-7	10-5	12-17	
North Florida	40-38	<b>26</b> -17	19-4	15-12	29-13	
Belmont	30-34	15-31	9-14	6-8	12-19	
at LSU	22-30	7-22	12-16	6-12	19-25	
Georgia 30-42		14-26	4-15	12-14	14-32	
at Ole Miss	16-26	17-14	4-8	6-3	10-18	
at Florida	24-28	20-14	2-5	15-14	5-12	
Kentucky	38-28	16-17	12-6	10-10	27-27	
at Alabama	30-36	16-19	12-9	13-9	20-0	
Texas A&M	26-46	13-22	7-14	8-4	6-25	
at Arkansas	32-28	14-12	<b>20</b> -5	6-8	8-16	
South Carolina	28-44	11-5	6-16	0-9	12-25	
Missouri	36-48	14-16	7-7	13-9	14-27	
at Georgia	24-24	21-16	9-11	10-13	10-28	
Alabama	44-30	13-2	17-9	13-8	20-12	
at Mississippi State	34-48	19-22	6-23	20-22	10-19	
Arkansas	28-26	14-13	11-1	6-15	12-13	
at Tennessee	26- <b>54</b>	17-13	11-21	4-14	16-19	

#### **Lead-Deficit Comparison**

Opponent	Largest Lead	Largest Deficit	Lead Changes	Ties	Result
USC Upstate	43 (4th, 0:26)		0	0	W, 82-41
Samford	16 (3rd, 9:03)	3 (1st, 9:01)	3	1	W, 66-64
Gardner-Webb	36 (4th, 0:19)	3 (1st, 9:25)	1	0	W, 97-61
at Houston		17 (2nd, 3:53)	0	0	L, 61-71
South Alabama	12 (4th, 1:01)	12 (2nd, 6:04)	2	1	W, 74-66
Stephen F. Austin	7 (1st, 1:57)	13 (4th, 0:16)	3	7	L, 54-67
North Florida	17 (2nd, 9:05)	8 (1st, 7:09)	3	2	W, 94-81
Belmont	2 (1st, 9:16)	21 (4th, 0:23)	3	4	L, 57-78
at LSU	13 (3rd, 7:14)	13 (4th, 1:54)	2	2	L, 43-56
Georgia		37 (3rd, 1:43)	0	1	L, 44-76
at Ole Miss		13 (3rd, 5:49)	0	0	L, 58-62
at Florida		18 (3rd, 5:39)	0	0	L, 54-68
Kentucky	2 (1st, 6:02)	14 (3rd, 5:41)	8	3	L, 71-76
at Alabama		14 (3rd, 4:31)	0	0	L, 55-67
Texas A&M	1 (1st, 7:23)	15 (4th, 5:43)	4	3	L, 69-84
at Arkansas	13 (2nd, 7:44)	14 (4th, 5:17)	5	2	L, 67-77
South Carolina		32 (4th, 8:15)	0	0	L, 58-77
Missouri	1 (1st, 9:27)	19 (3rd, 5:47)	6	1	L, 75-85
at Georgia	4 (1st, 8:55)	23 (4th, 7:35)	3	0	L, 54-74
Alabama		20 (2nd, 7:00)	0	0	L, 78-92
at Mississippi State	10 (2nd, 3:49)	15 (4th, 0:26)	5	7	L, 68-81
Arkansas	10 (3rd, 5:22)	10 (2nd, 7:55)	6	3	L, 69-74
at Tennessee		34 (4th, 0:36)	0	0	L, 54-88

#### Scoring Breakdown

(Percentage of total points in parentheses)

Opponent	Front Court	Back Court	Sr.	Jr.	So.	Fr.	Starters	Bench
JSC Upstate	44	38	16	14	24	12	31	51
Samford	34	32	16	21	19	10	42	24
Gardner-Webb	51	46	21	19	35	22	54	43
at Houston	39	22	26	18	17	0	32	29
South Alabama	35	39	21	10	32	11	52	22
Stephen F. Austin	23	31	11	2	37	4	42	12
North Florida	44	50	19	2	59	14	65	29
Belmont	24	33	20	0	33	4	45	12
at LSU	25	18	-	5	18	20	24	19
Georgia	18	26	-	15	26	6	30	14
at Ole Miss	21	37	-	6	35	17	48	10
at Florida	16	38	14	0	38	2	49	5
Kentucky	45	26	22	3	34	12	44	27
at Alabama	26	29	10	12	25	8	35	20
Texas A&M	30	39	18	5	34	12	63	6
at Arkansas	30	37	18	14	23	12	59	8
South Carolina	23	35	10	6	29	13	46	12
Missouri	25	50	14	16	34	11	61	14
at Georgia	32	22	22	8	14	10	44	10
Alabama	37	41	24	12	29	13	58	20
at Mississippi State	31	37	22	4	33	9	58	10
Arkansas	32	37	22	0	37	10	57	12
at Tennessee	20	34	10	10	26	8	38	16

#### **Comparison Statistics (Auburn/Opponent)**

Opponent	1st	2nd	Score	Mar	Total FG	FG Pct	3-Pointers	3FG Pct	Free Throws	FT Pct	Reb.	Mar	Assist	TO	Bk	Stl	Fouls
USC Upstate	40-9	42-32	82-41	+41	30-65/14-49	.462/.286	8-20/7-21	.400/.333	14-17/6-6	.824/1.000	45/26	+19	19/13	14/25	1/0	13/9	7/19
Samford	38-26	28-38	66-64	+2	22-60/25-48	.367/.521	7-25/8-22	.280/.364	15-23/6-10	.652/.600	33/32	+1	11/14	12/21	1/2	14/7	14/19
Gardner-Webb	49-28	48-33	97-61	+36	39-73/20-68	.534/.294	2-11/9-37	.182/.243	12-17/17-29	.706/.586	47/41	+6	16/11	11/24	3/2	16/7	17/23
at Houston	17-34	44-37	61-71	(10)	22-61/26-64	.361/.406	2-12/10-30	.333/.167	15-20/9-12	.750/.750	45/34	+11	9/18	23/17	4/1	10/11	18/21
South Alabama	28-34	46-32	74-66	+8	23-65/21-56	.356/.375	8-22/7-19	.364/.368	20-26/17-27	.769/.630	44/37	+7	10/11	16/21	3/5	12/15	20/21
Stephen F. Austin	27-27	27-40	54-67	(13)	19-56/22-54	.339/.407	2-15/7-25	.133/.280	14-23/16-21	.609/.762	34/43	(9)	7/12	19/24	5/2	14/7	23/21
North Florida	44-32	50-47	94-81	+13	34-80/32-65	.425/.492	11-28/10-31	.393/.323	15-18/7-8	.833/.875	48/34	+14	16/17	15/22	3/0	16/8	16/18
Belmont	28-45	29-33	57-78	(21)	22-60/30-62	.367/.484	3-17/11-22	.176/.500	10-17/7-11	.588/.636	47/30	+17	13/18	27/16	1/0	8/21	12/19
at LSU	27-19	16-37	43-56	(13)	17-60/21-60	.283/.350	3-18/0-9	.167/.000	6-8/14-15	.750/.933	39/43	(4)	7/10	24/19	4/3	10/11	18/13
Georgia	23-43	21-33	44-76	(32)	16-52/31-62	.308/.500	1-11/5-14	.091/357	9-13/11-18	.611/.692	27/43	(16)	2/18	27/22	2/6	12/13	13/16
at Ole Miss	23-32	35-30	58-62	(4)	23-55/22-49	.418/.375	6-21/5-12	.286/.417	6-8/13-18	.750/.722	28/34	(6)	18/19	17/19	0/4	12/10	15/11
at Florida	21-35	33-33	54-68	(14)	19-68/25-59	.279/.424	4-23/7-22	.174/.318	12-15/11-14	.800/.786	44/41	+3	10/12	14/12	3/1	8/9	12/16
Kentucky	32-40	39-36	71-76	(5)	27-68/28-59	.397/.475	5-19/10-28	.263/.357	12-16/10-15	.750/.667	41/38	+3	13/20	14/15	2/2	7/9	15/14
at Alabama	22-31	33-36	55-67	(12)	22-62/26-56	.355/.464	4-19/7-21	.211/.333	7-8/8-10	.875/.800	38/33	+5	13/16	15/14	2/2	11/5	15/9
Texas A&M	27-33	42-51	69-84	(15)	26-63/31-60	.413/.517	10-35/8-18	.286/.444	7-8/14-18	.875/.778	28/41	(13)	15/15	14/16	0/1	9/8	19/14
at Arkansas	28-33	39-44	67-77	(10)	23-67/26-59	.343/.441	2-14/11-32	.143/.344	19-21/14-18	.905/.778	50/30	+20	8/17	13/9	0/2	6/5	18/19
South Carolina	18-47	40-30	58-77	(19)	23-66/31-63	.348/.492	7-15/6-12	.467/.500	5-10/9-14	.500/.643	29/51	(22)	11/15	9/17	3/6	7/4	15/12
Missouri	42-45	33-40	75-85	(10)	27-57/34-61	.474/.557	5-13/9-17	.385/.529	16-21/8-12	.762/.667	27/35	(8)	11/20	10/13	3/1	7/7	12/18
at Georgia	27-38	27-36	54-74	(20)	18-64/27-58	.281/.466	2-11/10-23	.182/.435	16-21/10-16	.762/.625	31/54	(23)	9/20	14/28	1/10	16/7	13/17
Alabama	27-39	51-53	78-92	(14)	32-63/30-59	.508/.508	6-15/15-28	.400/.536	8-11/17-22	.727/.773	24/40	(16)	18/25	7/13	3/1	7/3	20/11
at Mississippi St.	42-36	26-45	68-81	(13)	25-66/32-69	.379/.464	3-10/6-20	.300/.300	15-22/11-18	.682/.611	40/46	(6)	12/20	14/15	2/9	12/4	15/19
Arkansas	30-29	39-45	69-74	(5)	24-60/24-58	.400/.414	4-15/10-23	.267/.435	17-25/16-20	.680/.800	47/29	+18	7/7	18/13	3/4	5/6	16/19
at Tennessee	21-31	33-57	54-88	(34)	21-67/34-59	.313/.576	4-20/6-10	.200/.600	8-10/14-23	.800/.609	29/47	(18)	11/25	13/18	3/7	11/6	18/10

#### **Game-by-Game Leaders**

	Points	Rebounds	Assists	Steals	Blocked Shots
USC Upstate	16-Thompson/Jordan	7-Unique Thompson	5-Alaina Rice	4-M. Robinson-Nwagwu	1-Aicha Coulibaly
Samford	16-Unique Thompson	11-Unique Thompson	4-Kira Lowery	5-Unique Thompson	1-Jala Jordan
Gardner-Webb	21-Unique Thompson	12-Unique Thompson	4-Jala Jordan	5-Honesty Scott-Grayson	2-Romi Levy
at Houston	26-Unique Thompson	23-Unique Thompson	2-Thompson/Coulibaly	2-(four players)	2-Romi Levy
South Alabama	21-Unique Thompson	14-Unique Thompson	3-Levy/McFadden	5-Unique Thompson	3-Jala Jordan
Stephen F. Austin	16-Honesty Scott-Grayson	14-Unique Thompson	2-Honesty Scott-Grayson	4-Unique Thompson	2-Unique Thompson
North Florida	19-Unique Thompson	18-Unique Thompson	5-Kira Lowery	3-(three players)	2-Unique Thompson
Belmont	20-Unique Thompson	23-Unique Thompson	4-Honesty Scott-Grayson	3-Honesty Scott-Grayson	1-Annie Hughes
at LSU	12-Aicha Coulibaly	11-Romi Levy	2-(three players)	5-Romi Levy	1-(four players)
Georgia	12-Keya Patton	4-Rice/Scott-Grayson	1-Scott-Grayson/Lowery	6-Romi Levy	1-Jordan/Coulibaly
at Ole Miss	23-Honesty Scott-Grayson	5-Honesty Scott-Grayson	6-M. Robinson-Nwagwu	3-Scott-Grayon/RobNw.	(none)
at Florida	18-Honesty Scott-Grayson	14-Unique Thompson	4-Unique Thompson	2-Thompson/Scott-Grayso	n 2-Aicha Coulibaly
Kentucky	22-Unique Thompson	10-Unique Thompson	7-Romi Levy	3-Honesty Scott-Grayson	2-Unique Thompson
at Alabama	17-Honesty Scott-Grayson	10-Unique Thompson	4-Honesty Scott-Grayson	5-Honesty Scott-Grayson	1-Jordan/Hughes
Texas A&M	21-Honesty Scott-Grayson	7-Unique Thompson	5-Alaina Rice	3-Thompson/Scott-Grayso	n (none)
at Arkansas	18-Unique Thompson	19-Unique Thompson	3-Honesty Scott-Grayson	2-Patton/Lowery	(none)
South Carolina	15-Honesty Scott-Grayson	8-Unique Thompson	3-Romi Levy	3-Unique Thompson	1-(three players)
Missouri	30-Honesty Scott-Grayson	13-Unique Thompson	3-Unique Thompson	2-Thompson/Scott-Grayso	n 1-(three players)
at Georgia	22-Unique Thompson	12-Unique Thompson	4-Kira Lowery	4-Unique Thompson	1-Unique Thompson
Alabama	25-Honesty Scott-Grayson	6-Unique Thompson	9-Alaina Rice	2-Patton/Scott-Grayson	1-(three players)
at Mississippi State	24-Honesty Scott-Grayson	14-Unique Thompson	3-Alaina Rice	4-Thompson/Coulibaly	1-Levy/Coulibaly
Arkansas	22-Unique Thompson	18-Unique Thompson	3-Unique Thompson	2-Alaina Rice	3-H. Scott-Grayson
at Tennessee	11-Alaina Rice	5-Thompson/Rice	4-Alaina Rice	3-Coulibaly/Scott-Grayson	1-(three players)

#### 2020-21 Starting Lineups

	Point Guard (1)	Wing (2)	Wing (3)	Wing (4)	Post (5)
USC Upstate	Kira Lowery	Annie Hughes	Honesty Scott-Grayson	Aicha Coulibaly	Unique Thompson
Samford	Kira Lowery	Annie Hughes	Honesty Scott-Grayson	Aicha Coulibaly	Unique Thompson
Gardner-Webb	Kira Lowery	Annie Hughes	Honesty Scott-Grayson	Aicha Coulibaly	Unique Thompson
at Houston	Kira Lowery	Romi Levy	Honesty Scott-Grayson	Aicha Coulibaly	Unique Thompson
South Alabama	Kira Lowery	Annie Hughes	Honesty Scott-Grayson	Jala Jordan	Unique Thompson
Stephen F. Austin	Kira Lowery	Annie Hughes	Honesty Scott-Grayson	Jala Jordan	Unique Thompson
North Florida	Kira Lowery	Annie Hughes	Honesty Scott-Grayson	Jala Jordan	Unique Thompson
Belmont	Kira Lowery	Annie Hughes	Honesty Scott-Grayson	Jala Jordan	Unique Thompson
at LSU	Alaina Rice	Sania Wells	Honesty Scott-Grayson	Romi Levy	Jala Jordan
Georgia	Alaina Rice	Keya Patton	Honesty Scott-Grayson	Romi Levy	Jala Jordan
at Ole Miss	Alaina Rice	Keya Patton	Honesty Scott-Grayson	Romi Levy	Jala Jordan
at Florida	M.Robinson-Nwagwu	Annie Hughes	Honesty Scott-Grayson	Romi Levy	Unique Thompson
Kentucky	M.Robinson-Nwagwu	Annie Hughes	Honesty Scott-Grayson	Romi Levy	Unique Thompson
at Alabama	M.Robinson-Nwagwu	Annie Hughes	Honesty Scott-Grayson	Romi Levy	Unique Thompson
Texas A&M	Alaina Rice	Keya Patton	Honesty Scott-Grayson	Romi Levy	Unique Thompson
at Arkansas	Alaina Rice	Keya Patton	Honesty Scott-Grayson	Romi Levy	Unique Thompson
South Carolina	Alaina Rice	Keya Patton	Honesty Scott-Grayson	Romi Levy	Unique Thompson
Missouri	Alaina Rice	Keya Patton	Honesty Scott-Grayson	Romi Levy	Unique Thompson
at Georgia	Kira Lowery	Keya Patton	Honesty Scott-Grayson	Romi Levy	Unique Thompson
Alabama	Alaina Rice	Keya Patton	Honesty Scott-Grayson	Romi Levy	Unique Thompson
at Mississippi State	Alaina Rice	Alycia Reese	Honesty Scott-Grayson	Romi Levy	Unique Thompson
Arkansas	Alaina Rice	Alycia Reese	Honesty Scott-Grayson	Aicha Coulibaly	Unique Thompson
at Tennessee	Alaina Rice	Alycia Reese	Honesty Scott-Grayson	Aicha Coulibaly	Unique Thompson

#### Record by Starting Lineup



## Terri

## **WILLIAMS-FLOURNOY**

Head Coach

Ninth Season at Auburn • 17th as a Head Coach • 29th Season in coaching

Hampton, Va. • Penn State, 1991

- Has taken her teams to postseason appearances in nine of the last 12 years, including six NCAA Tournament appearances
- Has had seven players selected to All-SEC teams
- Auburn has forced an average of 20.0+ turnovers per game under Coach Flo
- Led Auburn to the postseason in five of eight seasons, advancing to WNIT Quarterfinals in 2013 and Third Round in 2014, along with NCAA Tournament in 2016, 2017 and 2019
- Won her 100th game at Auburn on Feb. 8, 2018, defeating LSU 70-62
- Picked up her 200th career head coaching victory Dec. 5, 2015 at home vs. East Carolina
- Won 250th career game at Xavier (La.) on Nov. 28, 2018
- Recorded her 400th career win as a collegiate coach in Auburn's 68-58 win over Hofstra on
- Won her 500th game as a collegiate coach with victory over Louisiana-Lafayette on Nov. 25, 2018
- Picked up first SEC win in 50-47 win over #23 Arkansas in 2013
- Earned second win over ranked opponent at Auburn and snapped 21-game skid to #16 Vanderbilt with 68-62 win in Nashville on Feb. 13, 2014
- Picked up first top-10 win with a 66-61 victory over #7 Kentucky on Jan. 3, 2016
- Has 283 wins as a head coach and 251 as an assistant for a .603 winning percentage over 29 years as a collegiate coach
- Has been part of six conference championships and 21 post-season appearances as an assistant and head coach
- 2010 Black Coaches Association Coach of the Year
- Served as an assistant coach for Team USA that won a gold medal at the 2011 World University Games in Shenzhen. China
- Coached teams to 15 NCAA Tournament appearances, nine as an assistant and six as a head coach
- Has coached 25 players that have gone on to the professional ranks, including seven in the
- As an assistant, helped coach Georgia to an NCAA Final Four appearance and two NCAA Elite Eight appearances
- Coached three Georgetown players to three all-conference honors and one All-America award
- Has a 622-392 record in 33 seasons as a head coach, assistant coach and player
- Helped coach Georgetown to a Big East title in 1992
- As an assistant coach at Southwest Missouri State, helped the team to two straight NCAA Tournaments and two consecutive Missouri Valley Conference Tournament titles

All-time record as player and coach:	622-392 (.613)	33 seasons
Record as collegiate player:	88-36 (.709)	4 seasons
Record as collegiate coach:	534-356 (.600)	29 seasons
Record as collegiate assistant coach:	251-117 (.683)	12 seasons
Record as collegiate head coach:	283-241 (.540)	17 seasons
Record as Auburn head coach:	140-137 (.505)	9 seasons

#### Williams-Flournoy Year-by-Year

Year	Record	Conf.	Other Information
1987-88	20-13	11-7	NCAA Second Round
1988-89	14-14	12-6	
1989-90	25-7	15-3	NCAA Second Round
1990-91	29-2	17-1	NCAA Second Round
Georaetov	vn. Assista	nt Coach (1992-96)	
Year	Record	Conf.	Other Information

Year	Record	Cont.	Other Information
1992-93	23-7	15-3	Big East Champions
			NCAA Sweet 16
1993-94	12-15	6-12	
1994-95	11-17	6-12	
1995-96	12-15	7-11	

Georgia, Assistant Coach (1996-2002)							
Year	Record	Conf.	Other Information				
1996-97	25-6	11-1	SEC Champions				
			NCAA Elite Eight				
1997-98	17-11	8-6	NCAA First Round				
1998-99	27-7	9-5	NCAA Final Four				
1999-2000	32-4	13-1	SEC Champions				
			NCAA Elite Eight				
2000-01	27-6	11-3	SEC Tournament Champions				
			NCAA Second Round				
2001 02	10 11		NCAA FLAD				

Southwes	t Missouri S	State, Assis	tant Coach (2002-04)
Year	Record	Conf.	Other Information
2002-03	18-13	11-7	MVC Tournament Champions
			NCAA First Round
2003-04	28-4	16-2	Missouri Valley Champions
			MVC Tournament Champions
			NCAA First Round

Year	Record	Conf.	Other Information
2004-05	12-16	7-9	
2005-06	10-17	3-13	
2006-07	13-16	3-13	
2007-08	15-14	5-11	
2008-09	20-14	7-9	WNIT Quarterfinals
2009-10	26-7	13-3	NCAA Second Round
2010-11	24-11	9-7	NCAA Sweet 16
2011-12	23-9	11-5	NCAA Second Round
Auburn, H	ead Coach	(2012-present)	
Year	Record	Conf.	Other Information
2012-13	19-15	5-11	WNIT Quarterfinals
2012_1/	10_15	7_0	WMIT Third Round

Year	Record	Conf.	Other Information
2012-13	19-15	5-11	WNIT Quarterfinals
2013-14	19-15	7-9	WNIT Third Round
2014-15	13-18	3-13	
2015-16	20-13	8-8	NCAA Second Round
2016-17	17-15	7-9	NCAA First Round
2017-18	14-15	5-11	
2018-19	22-10	9-7	NCAA First Round
2019-20	11-18	4-12	
2020-21	5-18	0-15	



## A*lycia* REESE



Junior • Guard • 5-9

Columbus, Ga.

Carver HS | Chattahoochee Valley CC (Ala.)

- Matched career-high with 10 points on 3-6 shooting at Tennessee (2/28)
- First Auburn start at Mississippi State (2/23)
- Hit a pair of 3-pointers and played 17 minutes vs. Alabama (2/14)
- Scored season-best 10 points on 4-6 shooting, hit Auburn's only two 3-pointers at Houston (12/5)
- Hit four free throws, had one rebound in Auburn debut vs. USC Upstate (11/25)
- Played two seasons at CVCC in Phenix City; appeared in all 24 games as a sophomore in 2019-20; first-team all-conference selection
- Led CVCC with 12.8 points along with 3.8 rebounds, 1.6 assists, 1.5 steals per game in 2019-20
- All-state selection at Carver HS as a junior in 2017; led team to state runner-up finish
- Has a 3-year-old son, Andrew

SAMFORD GARDNER-WEBB 9 1-1 0-0 0-0 0-0-0 0 0 1 0 1 0 0 0 1 1 0 0 0 1 1 0 0 0 1 1 0 0 0 1 1 0 0 0 0 1 1 0 0 0 0 1 1 0 0 0 0 1 1 0 0 0 0 1 1 0 0 0 0 1 1 0 0 0 0 1 1 0 0 0 0 0 1 1 0 0 0 0 0 1 1 0 0 0 0 0 0 0 0 0 0 0 0 0 0 0 0 0 0 0 0	onent	Start Min.	FG-A	3PT-A	FT-A	0-D-T	PF	Ast.	TO	Blk.	St.	Pts.
GARDNER-WEBB 9 1-1 0-0 0-0 0-0-0 0 0 1 0 0 0 at Houston 16 4-6 2-3 0-0 0-1-1 0 1 1 0 0 1 SOUTH ALABAMADNP STEPHEN F. AUSTIN NORTH FLORIDADNP BELMONTDNP at LSU 8 0-0 0-0 2-2 0-1-1 0 0 0 0 0 0 0 0 0 0 0 0 0 0 0 0 0	UPSTATE	4	0-1	0-1	4-4	0-1-1	1	0	0	0	0	4
at Houston 16 4-6 2-3 0-0 0-1-1 0 1 1 0 1 1 5 0 1 5 5 0 1 1 1 1 0 1 5 5 5 0 1 1 1 1	IFORD					DNP						
SOUTH ALABAMA	DNER-WEBB	9	1-1	0-0	0-0	0-0-0	0	0	1	0	0	2
STEPHEN F. AUSTIN  NORTH FLORIDA  BELMONT DNP  at LSU  8 0-0 0-0 2-2 0-1-1 0 0 0 0 0 0 0 0 0 0 0 0 0 0 0 0 0	ouston	16	4-6	2-3	0-0	0-1-1	0	1	1	0	1	10
NORTH FLORIDA  BELMONT  at LSU  8 0-0 0-0 2-2 0-1-1 0 0 0 0 0 0 0 0 0 0 0 0 0 0 0 0 0	TH ALABAMA					DNP						
BELMONT  at LSU  8 0-0 0-0 2-2 0-1-1 0 0 0 0 0 0 0 0 0 0 0 0 0 0 0 0 0	PHEN F. AUSTIN					DNP						
at LSU 8 0-0 0-0 2-2 0-1-1 0 0 0 0 0 0 0 0 0 0 0 0 0 0 0 0 0	TH FLORIDA					DNP						
GEORGIA 5 0-0 0-0 0-0 0-0 0-0-0 0 0 0 0 0 0 0 0	MONT					DNP						
at Ole Miss 4 0-2 0-2 0-0 0-0-0 0 1 0 0 0 0 0 0 0 0 0 0 0 0 0	5U	8	0-0	0-0	2-2	0-1-1	0	0	0	0	0	2
At Florida	RGIA	5	0-0	0-0	0-0	0-0-0	0	0	0	0	0	0
KENTUCKY 21 1-4 1-4 0-0 1-3-4 1 0 2 0 0 0 0 1 1 1 0 1 1 1 1 0 1 1 1 1	e Miss	4	0-2	0-2	0-0	0-0-0	0	1	0	0	0	0
at Alabama 19 1-6 1-5 0-0 1-0-1 3 0 1 0 1  TEXAS A&M 8 0-2 0-2 0-0 0-0-0 0 1 0 0 0  at Arkansas 4 0-0 0-0 0-0 0-0 1-0-1 0 0 0 0  SOUTH CAROLINA 4 0-0 0-0 0-0 0-0 0-0 1 0 0 0 0  MISSOURIDNP  at Georgia 17 2-4 2-3 0-0 0-0-0 2 1 0 0 0 1  at Mississippi State * 31 1-4 1-3 0-0 1-0-1 2 1 1 0 0 1  ARKANSAS * 18 0-3 0-3 0-0 1-1-2 2 0 0 0 0 0	orida					DNP						
TEXAS AGM 8 0-2 0-2 0-0 0-0-0 0 1 0 0 0 0 0 0 0 0 0 0 0 0 0	TUCKY	21	1-4	1-4	0-0	1-3-4	1	0	2	0	0	3
at Arkansas 4 0-0 0-0 0-0 1-0-1 0 0 0 0 0 0 0 0 0 0 0	abama	19	1-6	1-5	0-0	1-0-1	3	0	1	0	1	3
SOUTH CAROLINA       4       0-0       0-0       0-0       0-0-0       1       0       0       0       0       0       0       0       0       0       0       0       0       0       0       0       0       0       0       0       0       0       0       0       0       0       0       1       0       0       0       0       1       0       0       0       0       0       0       0       0       0       0       0       0       0       0       0       0       0       0       0       0       0       0       0       0       0       0       0       0       0       0       0       0       0       0       0       0       0       0       0       0       0       0       0       0       0       0       0       0       0       0       0       0       0       0       0       0       0       0       0       0       0       0       0       0       0       0       0       0       0       0       0       0       0       0       0       0       0       0       0 </td <td>AS A&amp;M</td> <td>8</td> <td>0-2</td> <td>0-2</td> <td>0-0</td> <td>0-0-0</td> <td>0</td> <td>1</td> <td>0</td> <td>0</td> <td>0</td> <td>0</td>	AS A&M	8	0-2	0-2	0-0	0-0-0	0	1	0	0	0	0
MISSOURIDNP at GeorgiaDNP ALABAMA 17 2-4 2-3 0-0 0-0-0 2 1 0 0 0 1 at Mississippi State * 31 1-4 1-3 0-0 1-0-1 2 1 1 0 1 ARKANSAS * 18 0-3 0-3 0-0 1-1-2 2 0 0 0 0 0	rkansas	4	0-0	0-0	0-0	1-0-1	0	0	0	0	0	0
at GeorgiaDNP ALABAMA 17 2-4 2-3 0-0 0-0-0 2 1 0 0 0 1 at Mississippi State * 31 1-4 1-3 0-0 1-0-1 2 1 1 0 0 1 ARKANSAS * 18 0-3 0-3 0-0 1-1-2 2 0 0 0 0 0	TH CAROLINA	4	0-0	0-0	0-0	0-0-0	1	0	0	0	0	0
ALABAMA 17 2-4 2-3 0-0 0-0-0 2 1 0 0 1 at Mississippi State * 31 1-4 1-3 0-0 1-0-1 2 1 1 0 1 ARKANSAS * 18 0-3 0-3 0-0 1-1-2 2 0 0 0 0 0	SOURI .					DNP						
at Mississippi State * 31 1-4 1-3 0-0 1-0-1 2 1 1 0 1 ARKANSAS * 18 0-3 0-3 0-0 1-1-2 2 0 0 0 0	eorgia					DNP						
ARKANSAS * 18 0-3 0-3 0-0 1-1-2 2 0 0 0	BAMA	17	2-4	2-3	0-0	0-0-0	2	1	0	0	1	6
ARKANSAS 16 0-5 0-5 1-1-2 2 0 0 0 0	ississippi State	* 31	1-4	1-3	0-0	1-0-1	2	1	1	0	1	3
at Tennessee * 26 3-6 2-4 2-2 0-1-1 2 0 1 0 0	ANSAS	* 18	0-3	0-3	0-0	1-1-2	2	0	0	0	0	0
	ennessee	* 26	3-6	2-4	2-2	0-1-1	2	0	1	0	0	10

SEASON/CAREER HIGHS					
Point	:S				
10	2x; last at Tennessee	2/28/21			
Rebo	unds				
4	vs. Kentucky	1/21/21			
Assists					

1 5x; last at Mississippi St. 2/23/21 Blocks

Steals 4x; last at Mississippi St. 2/23/21 Field Goals at Houston 12/5/20 Field Goal Attempts 2x; last at Alabama 1/24/21 3-Point Field Goals 2x; last vs. Alabama 2/14/21 3-Point FG Attempts at Alabama 1/24/21 Free Throws vs. USC Upstate 11/25/20 Free Throw Attempts vs. USC Upstate 11/25/20

#### **REESE'S CAREER STATISTICS (at Auburn)**

		1	Total		3-Point		F-Throv	rs		Rebo	unds								Scori	ng
Season	gp-gs	min/avg	fg-fga	pct	fg-fga	pct	ft-fta	pct	off	def	tot	avg	pf	fo	ast	to	blk	stl	pts	avg
2020-21 TOTAL	15-3 15-3	194/12.9 194/12.9	13-39 13-39	.333 .333	9-30 9-30	.300 .300	8-8 8-8	1.000 1.000	5 5	8 8	13 13	0.9 0.9	14 14	0	5 5	7 7	0	4 4	43 43	2.9 2.9



# **PATTON**



Junior • Guard • 5-6

Indianapolis, Ind.

Cathedral HS | Wabash Valley College (III.)

- Made first Auburn start vs. Georgia (1/3); scored 12 points in season-high 27 minutes
- Scored 14 points off the bench in win over Gardner-Webb (12/1)
- Scored 6 points, had 5 rebounds and 2 steals in Auburn debut vs. USC Upstate (11/25)
- Two-time NJCAA All-American at Wabash Valley College; first-team in 2020, third-team in 2019; 2020 regional player of the year
- Scored over 1,000 points in two junior college seasons; set school record with 46 points vs. Olney Central College
- · Averaged 20.8 points, 6.8 rebounds, 6.4 assists and 2.9 steals as a sophomore; had 10 double-doubles and a triple double
- Led Wabash Valley to 63-3 record in two seasons; sophomore postseason run cut short by pandemic
- Scored over 1,700 points in four-year high school career at Cathedral HS in Indianapolis; two-time first-team all-state selection

Opponent	Start Min.	FG-A	3PT-A	FT-A	0-D-T	PF	Ast.	TO	Blk.	St.	Pts.
USC UPSTATE	18	2-6	1-2	1-2	2-3-5	0	1	1	0	2	6
SAMFORD	20	3-9	3-7	0-0	0-1-1	2	0	1	0	0	9
GARDNER-WEBB	16	5-9	0-2	4-6	1-0-1	0	2	0	0	1	14
at Houston	22	2-10	0-2	2-2	1-0-1	2	1	2	0	2	6
SOUTH ALABAMA					DNP						
STEPHEN F. AUSTIN	11	0-2	0-0	0-0	0-2-2	1	0	0	0	0	0
NORTH FLORIDA	3	0-0	0-0	0-0	0-0-0	1	0	2	0	0	0
BELMONT	10	0-1	0-1	0-0	0-0-0	1	1	2	0	0	0
at LSU	24	1-4	1-3	0-0	1-1-2	3	0	2	0	1	3
GEORGIA	* 27	3-9	0-1	6-7	2-1-3	1	0	2	0	1	12
at Ole Miss	* 28	2-6	2-4	0-0	0-2-2	2	1	2	0	0	6
at Florida					DNP						
KENTUCKY					DNP						
at Alabama					DNP						
TEXAS A&M	* 30	1-8	0-7	3-3	0-1-1	0	2	0	0	0	5
at Arkansas	* 32	5-16	0-2	0-0	1-1-2	2	1	1	0	2	10
SOUTH CAROLINA	* 25	2-7	0-1	0-0	1-2-3	1	1	0	0	0	4
MISSOURI	* 30	3-6	0-1	2-3	0-1-1	3	1	1	1	1	8
at Georgia	* 27	3-8	2-4	0-0	0-3-3	0	0	1	0	1	8
ALABAMA	* 13	2-3	0-1	1-1	0-0-0	2	0	0	0	2	5
at Mississippi State					DNP						
ARKANSAS					DNP						
at Tennessee					DNP						

SEASON/CAREER HIGHS										
Point	ts									
14	vs. Gardner-Webb	12/1/20								
Rebo	ounds									
5	vs. USC Upstate	11/25/20								
Assis	sts									
2	2x; last vs. Texas A&M	1/28/21								
Block	<b>(S</b>									
1	vs. Missouri	2/7/21								
Stea	ls									
2	4x; last vs. Alabama	2/14/21								
Field	Goals									
5	2x; last at Arkansas	1/31/21								
Field	Goal Attempts									
16	at Arkansas	1/31/21								
3-Po	int Field Goals									
3	vs. Samford	11/28/20								
3-Po	int FG Attempts									
7	2x; last vs. Texas A&M	1/28/21								
Free	Throws									
6	vs. Georgia	1/3/21								
Free	Throw Attempts									
7	vs. Georgia	1/3/21								

#### PATTON'S CAREER STATISTICS (at Auburn)

			Total		3-Point	: [	F-Throw	s	Rebounds									Scoring		
Season	gp-gs	min/avg	fg-fga	pct	fg-fga	pct	ft-fta	pct	off	def	tot	avg	pf	fo	ast	to	blk	stl	pts	avg
2020-21	16-8	360/22.5	34-104	.327	9-38	.237	19-24	.792	9	18	27	1.7	21	0	11	17	1	13	96	6.0
TOTAL	16-8	360/22.5	34-104	.327	9-38	.237	19-24	.792	9	18	27	1.7	21	0	11	17	1	13	96	6.0



## Sania WELLS



Sophomore • Guard • 5-7

Moss Point, Miss.

East Central HS

- Career-high 11 points, 3-6 on 3FG in 25 minutes off the bench in win over South Alabama (12/13)
- Scored 7 points in season-opener vs. USC Upstate (11/25)
- Played in 25 games as a freshman, averaging 8.6 minutes/game
- Averaged 1.6 points, 0.8 rebounds, 0.5 assists in 2019-20
- Scored season-high 8 points at Mississippi State (1/30/20) in return to her home state; career-high 21 minutes off the bench
- Ranked as No. 27 point guard nationally out of high school by ESPN HoopGurlz
- USA Today All-Mississippi Team as HS senior
- Averaged 27 points, 5 rebounds, 4 steals as HS senior

Opponent	Start Min.	FG-A	3PT-A	FT-A	0-D-T	PF	Ast.	TO	Blk.	St.	Pts.
USC UPSTATE	12	3-6	1-3	0-0	0-0-0	0	1	0	0	0	7
SAMFORD	3	0-0	0-0	0-0	0-0-0	0	0	0	0	0	0
GARDNER-WEBB	14	0-2	0-1	2-2	0-1-1	3	2	2	0	1	2
at Houston	16	0-5	0-1	0-0	1-0-1	1	0	0	0	0	0
SOUTH ALABAMA	25	3-10	3-6	2-4	1-0-1	0	2	2	0	0	11
STEPHEN F. AUSTIN	19	1-6	0-3	2-4	0-0-0	3	0	1	0	1	4
NORTH FLORIDA	13	2-5	2-4	0-0	0-0-0	1	2	0	0	0	6
BELMONT	23	2-7	1-3	3-4	0-0-0	0	1	2	0	0	8
at LSU	* 16	0-5	0-3	0-0	0-2-2	2	1	2	0	1	0
GEORGIA	10	0-1	0-0	0-0	0-0-0	0	0	1	0	0	0
at Ole Miss	11	1-4	0-0	2-2	0-0-0	0	1	0	0	1	4
at Florida	26	2-11	0-2	1-2	2-3-5	1	0	2	0	1	5
KENTUCKY	13	0-4	0-2	0-0	0-0-0	0	0	1	0	0	0
at Alabama	9	0-4	0-1	0-0	0-2-2	1	0	1	0	0	0
TEXAS A&M	4	0-1	0-1	0-0	0-0-0	1	0	0	0	0	0
at Arkansas	7	0-1	0-0	0-0	1-0-1	4	1	1	0	0	0
SOUTH CAROLINA	15	2-4	2-3	0-2	0-1-1	2	1	2	1	1	6
MISSOURI	10	1-4	0-1	0-0	0-0-0	2	0	0	0	1	2
at Georgia	13	0-0	0-0	2-2	0-1-1	2	0	1	0	1	2
ALABAMA	20	0-2	0-1	0-0	1-0-1	4	2	0	0	1	0
at Mississippi State					DNP						
ARKANSAS	26	4-6	2-4	2-4	0-3-3	1	1	0	0	0	12
at Tennessee	20	2-6	0-2	2-2	0-0-0	4	2	0	0	0	6
1											

SEASON HIGHS	
Points	
12 vs. Arkansas	2/25/21
Rebounds	
5 at Florida	1/17/21
Assists	
2 4x; last at Tennessee	2/28/21
Blocks	
1 vs. South Carolina	2/4/21
Steals  1 8x: last at Georgia	7 /11 /71
1 8x; last at Georgia Field Goals	2/11/21
4 vs. Arkansas	2/25/21
Field Goal Attempts	2/25/21
11 at Florida	1/17/21
3-Point Field Goals	1/1//41
3 vs. South Alabama	12/13/20
3-Point FG Attempts	, .5, 20
6 vs. South Alabama	12/13/20
Free Throws	, -, -
3 vs. Belmont	12/20/20
Free Throw Attempts	
4 4x; last vs. Arkansas	2/25/21
CAREER HIGHS	
CAREER HIGHS Points	
	2/25/21
Points	2/25/21
Points 12 vs. Arkansas	2/25/21 1/17/21
Points 12 vs. Arkansas Rebounds	
Points 12 vs. Arkansas Rebounds 5 at Florida Assists 3 vs. Middle Tennessee	
Points 12 vs. Arkansas Rebounds 5 at Florida Assists 3 vs. Middle Tennessee Blocks	1/17/21
Points 12 vs. Arkansas Rebounds 5 at Florida Assists 3 vs. Middle Tennessee Blocks 1 vs. South Carolina	1/17/21
Points 12 vs. Arkansas Rebounds 5 at Florida Assists 3 vs. Middle Tennessee Blocks 1 vs. South Carolina Steals	1/17/21 11/29/19 2/4/21
Points 12 vs. Arkansas Rebounds 5 at Florida Assists 3 vs. Middle Tennessee Blocks 1 vs. South Carolina Steals 2 vs. Alabama	1/17/21
Points 12 vs. Arkansas Rebounds 5 at Florida Assists 3 vs. Middle Tennessee Blocks 1 vs. South Carolina Steals 2 vs. Alabama Field Goals	1/17/21 11/29/19 2/4/21 1/12/20
Points 12 vs. Arkansas Rebounds 5 at Florida Assists 3 vs. Middle Tennessee Blocks 1 vs. South Carolina Steals 2 vs. Alabama Field Goals 4 vs. Arkansas	1/17/21 11/29/19 2/4/21
Points 12 vs. Arkansas Rebounds 5 at Florida Assists 3 vs. Middle Tennessee Blocks 1 vs. South Carolina Steals 2 vs. Alabama Field Goals 4 vs. Arkansas Field Goal Attempts	1/17/21 11/29/19 2/4/21 1/12/20 2/25/21
Points 12 vs. Arkansas Rebounds 5 at Florida Assists 3 vs. Middle Tennessee Blocks 1 vs. South Carolina Steals 2 vs. Alabama Field Goals 4 vs. Arkansas Field Goal Attempts 11 at Florida	1/17/21 11/29/19 2/4/21 1/12/20
Points 12 vs. Arkansas Rebounds 5 at Florida Assists 3 vs. Middle Tennessee Blocks 1 vs. South Carolina Steals 2 vs. Alabama Field Goals 4 vs. Arkansas Field Goal Attempts 11 at Florida 3-Point Field Goals	1/17/21 11/29/19 2/4/21 1/12/20 2/25/21 1/17/21
Points 12 vs. Arkansas Rebounds 5 at Florida Assists 3 vs. Middle Tennessee Blocks 1 vs. South Carolina Steals 2 vs. Alabama Field Goals 4 vs. Arkansas Field Goal Attempts 11 at Florida 3-Point Field Goals 3 vs. South Alabama	1/17/21 11/29/19 2/4/21 1/12/20 2/25/21
Points 12 vs. Arkansas Rebounds 5 at Florida Assists 3 vs. Middle Tennessee Blocks 1 vs. South Carolina Steals 2 vs. Alabama Field Goals 4 vs. Arkansas Field Goal Attempts 11 at Florida 3-Point Field Goals 3 vs. South Alabama 3-Point FG Attempts	1/17/21 11/29/19 2/4/21 1/12/20 2/25/21 1/17/21 12/13/20
Points 12 vs. Arkansas Rebounds 5 at Florida Assists 3 vs. Middle Tennessee Blocks 1 vs. South Carolina Steals 2 vs. Alabama Field Goals 4 vs. Arkansas Field Goal Attempts 11 at Florida 3-Point Field Goals 3 vs. South Alabama 3-Point FG Attempts 6 vs. South Alabama	1/17/21 11/29/19 2/4/21 1/12/20 2/25/21 1/17/21
Points 12 vs. Arkansas Rebounds 5 at Florida Assists 3 vs. Middle Tennessee Blocks 1 vs. South Carolina Steals 2 vs. Alabama Field Goals 4 vs. Arkansas Field Goal Attempts 11 at Florida 3-Point Field Goals 3 vs. South Alabama 3-Point FG Attempts 6 vs. South Alabama Free Throws	1/17/21 11/29/19 2/4/21 1/12/20 2/25/21 1/17/21 12/13/20 12/13/20
Points 12 vs. Arkansas Rebounds 5 at Florida Assists 3 vs. Middle Tennessee Blocks 1 vs. South Carolina Steals 2 vs. Alabama Field Goals 4 vs. Arkansas Field Goal Attempts 11 at Florida 3-Point Field Goals 3 vs. South Alabama 3-Point FG Attempts 6 vs. South Alabama Free Throws 3 vs. Belmont	1/17/21 11/29/19 2/4/21 1/12/20 2/25/21 1/17/21 12/13/20
Points 12 vs. Arkansas Rebounds 5 at Florida Assists 3 vs. Middle Tennessee Blocks 1 vs. South Carolina Steals 2 vs. Alabama Field Goals 4 vs. Arkansas Field Goal Attempts 11 at Florida 3-Point Field Goals 3 vs. South Alabama 3-Point FG Attempts 6 vs. South Alabama Free Throws	1/17/21 11/29/19 2/4/21 1/12/20 2/25/21 1/17/21 12/13/20 12/13/20

#### **WELLS' CAREER STATISTICS**

			Total		3-Point		F-Throws	s		Rebo	unds								Scori	ng
Season	gp-gs	min/avg	fg-fga	pct	fg-fga	pct	ft-fta	pct	off	def	tot	avg	pf	fo	ast	to	blk	stl	pts	avg
2019-20	25-0	214/8.6	14-47	.298	3-17	.176	10-14	.714	5	15	20	0.8	26	0	13	17	0	5	41	1.6
2020-21	22-1	316/14.4	23-94	.245	11-41	.268	18-28	.643	6	13	19	0.9	32	0	17	18	1	9	75	3.4
TOTAL	47-1	530/11.3	37-141	.262	14-58	.241	28-42	.667	11	28	39	0.8	58	0	30	35	1	14	116	2.5



## Annie HUGHES



Sophomore • Guard • 5-9

Dutton, Ala.

Pisgah HS

- Career-high 17 points, 7 rebounds, 3 steals in win over North Florida (12/17)
- Season-high 11 points, career-high three 3-pointers in win over South Alabama (12/13)
- Scored 6 points in first five minutes vs. Gardner-Webb (12/1); also added 4 rebounds, 1 assists, 1 steal
- Appeared in all 29 games as a freshman, earning 7 starts
- Averaged 3.6 points, 1.3 rebounds, 0.7 assists, 0.5 steals while playing 16.8 minutes/game
- Shot 45.2% from the field (42-93) and 34.2% (13-38) from 3-point range as a freshman
- Earned start in first collegiate game vs. Wofford (11/6/19); scored 10 points along with 4 assists and 3 steals
- 2019 Alabama Miss Basketball, first to attend Auburn since Whitney Boddie in 2005
- Averaged 21.4 points, 7.0 rebounds, 4.2 assists, 3.5 steals as HS senior, led Pisgah HS to back-to-back state titles in '18 and '19

Opponent	Start	Min.	FG-A	3PT-A	FT-A	0-D-T	PF	Ast.	TO	Blk.	St.	Pts.
USC UPSTATE	*	10	0-1	0-0	0-0	1-0-1	0	0	0	0	0	0
SAMFORD	*	21	2-7	0-3	1-3	1-0-1	2	1	1	0	1	5
GARDNER-WEBB	*	20	2-4	0-0	2-2	1-3-4	1	1	1	0	1	6
at Houston		13	0-0	0-0	0-0	1-2-3	0	1	1	0	0	0
SOUTH ALABAMA	*	32	4-8	3-5	0-0	0-3-3	3	0	0	0	2	11
STEPHEN F. AUSTIN	*	25	2-4	0-2	1-2	3-0-3	2	0	0	0	2	5
NORTH FLORIDA	*	31	7-16	3-8	0-0	4-3-7	3	1	1	0	3	17
BELMONT	*	25	3-6	1-2	0-0	2-2-4	2	1	3	1	1	7
at LSU		6	1-1	0-0	0-0	0-0-0	0	0	2	0	0	2
GEORGIA		23	1-2	0-0	1-2	0-3-3	1	0	3	0	1	3
at Ole Miss		12	0-0	0-0	0-0	0-1-1	0	1	1	0	2	0
at Florida	*	30	2-10	1-5	1-2	1-2-3	1	1	0	0	1	6
KENTUCKY	*	17	1-2	0-1	1-1	0-0-0	1	0	0	0	1	3
at Alabama	*	18	0-0	0-0	0-0	2-1-3	0	1	1	1	0	0
TEXAS A&M		2	0-1	0-1	0-0	0-0-0	1	0	1	0	0	0
at Arkansas		5	0-0	0-0	0-0	0-1-1	0	0	0	0	0	0
SOUTH CAROLINA		13	0-2	0-0	0-0	0-2-2	0	1	0	0	1	0
MISSOURI		2	0-1	0-1	0-0	0-0-0	0	0	0	0	0	0
at Georgia		12	0-1	0-1	0-0	0-1-1	1	1	0	0	1	0
ALABAMA		9	0-3	0-1	0-0	0-0-0	0	1	0	0	0	0
at Mississippi State		14	1-1	0-0	0-0	1-1-2	1	1	0	0	1	2
ARKANSAS		11	0-2	0-1	0-0	3-0-3	1	0	1	0	0	0
at Tennessee		16	1-4	0-2	0-0	1-2-3	1	0	1	0	0	2
1												

SEASON HIGHS	
Points	
17 vs. North Florida	12/17/20
Rebounds	
7 vs. North Florida	12/17/20
Assists	
1 10x; last at Georgia	2/11/21
Blocks	4/24/24
1 2x; last at Alabama	1/24/21
Steals 3 vs. North Florida	12/17/20
Field Goals	12/17/20
7 vs. North Florida	12/17/20
Field Goal Attempts	12/1//20
16 vs. North Florida	12/17/20
3-Point Field Goals	12/1//20
3 2x; last vs. North Florida	12/17/20
3-Point FG Attempts	, , -
8 vs. North Florida	12/17/20
Free Throws	
2 vs. Gardner-Webb	12/1/20
Free Throw Attempts	
3 vs. Samford	11/28/20
CAREER HIGHS	· ·
Points	
Points 17 vs. North Florida	12/17/20
Points 17 vs. North Florida Rebounds	12/17/20
Points 17 vs. North Florida Rebounds 7 2x; last vs. North Florida	12/17/20
Points 17 vs. North Florida Rebounds 7 2x; last vs. North Florida Assists	12/17/20 12/17/20
Points 17 vs. North Florida Rebounds 7 2x; last vs. North Florida Assists 4 vs. Wofford	12/17/20
Points 17 vs. North Florida Rebounds 7 2x; last vs. North Florida Assists 4 vs. Wofford Blocks	12/17/20 12/17/20 11/6/19
Points 17 vs. North Florida Rebounds 7 2x; last vs. North Florida Assists 4 vs. Wofford Blocks 1 2x; last at Alabama	12/17/20 12/17/20
Points 17 vs. North Florida Rebounds 7 2x; last vs. North Florida Assists 4 vs. Wofford Blocks 1 2x; last at Alabama Steals	12/17/20 12/17/20 11/6/19 1/24/21
Points 17 vs. North Florida Rebounds 7 2x; last vs. North Florida Assists 4 vs. Wofford Blocks 1 2x; last at Alabama Steals	12/17/20 12/17/20 11/6/19
Points 17 vs. North Florida Rebounds 7 2x; last vs. North Florida Assists 4 vs. Wofford Blocks 1 2x; last at Alabama Steals 3 2x; last vs. North Florida	12/17/20 12/17/20 11/6/19 1/24/21 12/17/20
Points  17 vs. North Florida Rebounds  7 2x; last vs. North Florida Assists  4 vs. Wofford Blocks  1 2x; last at Alabama Steals  3 2x; last vs. North Florida Field Goals  7 vs. North Florida	12/17/20 12/17/20 11/6/19 1/24/21
Points  17 vs. North Florida Rebounds  7 2x; last vs. North Florida Assists  4 vs. Wofford Blocks  1 2x; last at Alabama Steals  3 2x; last vs. North Florida Field Goals	12/17/20 12/17/20 11/6/19 1/24/21 12/17/20
Points  17 vs. North Florida Rebounds  7 2x; last vs. North Florida Assists  4 vs. Wofford Blocks  1 2x; last at Alabama Steals  3 2x; last vs. North Florida Field Goals  7 vs. North Florida Field Goal Attempts	12/17/20 12/17/20 11/6/19 1/24/21 12/17/20 12/17/20
Points  17 vs. North Florida Rebounds  7 2x; last vs. North Florida Assists  4 vs. Wofford Blocks  1 2x; last at Alabama Steals  3 2x; last vs. North Florida Field Goals  7 vs. North Florida Field Goal Attempts  16 vs. North Florida	12/17/20 12/17/20 11/6/19 1/24/21 12/17/20 12/17/20
Points  17 vs. North Florida Rebounds  7 2x; last vs. North Florida Assists  4 vs. Wofford Blocks  1 2x; last at Alabama Steals  3 2x; last vs. North Florida Field Goals  7 vs. North Florida Field Goal Attempts  16 vs. North Florida 3-Point Field Goals  3 2x; last vs. North Florida 3-Point Field Goals  3 2x; last vs. North Florida 3-Point Fo Attempts	12/17/20 12/17/20 11/6/19 1/24/21 12/17/20 12/17/20 12/17/20
Points  17 vs. North Florida Rebounds  7 2x; last vs. North Florida Assists  4 vs. Wofford Blocks  1 2x; last at Alabama Steals  3 2x; last vs. North Florida Field Goals  7 vs. North Florida Field Goal Attempts  16 vs. North Florida 3-Point Field Goals  3 2x; last vs. North Florida 3-Point Field Goals  4 vs. North Florida 3-Point Fo Attempts  8 vs. North Florida	12/17/20 12/17/20 11/6/19 1/24/21 12/17/20 12/17/20
Points  17 vs. North Florida Rebounds  7 2x; last vs. North Florida Assists  4 vs. Wofford Blocks  1 2x; last at Alabama Steals  3 2x; last vs. North Florida Field Goals  7 vs. North Florida Field Goal Attempts  16 vs. North Florida 3-Point Field Goals  3 2x; last vs. North Florida 3-Point Field Goals  4 vs. North Florida 3-Point FG Attempts  8 vs. North Florida Free Throws	12/17/20 12/17/20 11/6/19 1/24/21 12/17/20 12/17/20 12/17/20 12/17/20
Points  17 vs. North Florida Rebounds  7 2x; last vs. North Florida Assists  4 vs. Wofford Blocks  1 2x; last at Alabama Steals  3 2x; last vs. North Florida Field Goals  7 vs. North Florida Field Goal Attempts  16 vs. North Florida 3-Point Field Goals  3 2x; last vs. North Florida 3-Point Field Goals  4 vs. North Florida 3-Point FG Attempts  8 vs. North Florida Free Throws  2 2x; last vs. Gardner-Webb	12/17/20 12/17/20 11/6/19 1/24/21 12/17/20 12/17/20 12/17/20 12/17/20
Points  17 vs. North Florida Rebounds  7 2x; last vs. North Florida Assists  4 vs. Wofford Blocks  1 2x; last at Alabama Steals  3 2x; last vs. North Florida Field Goals  7 vs. North Florida Field Goal Attempts  16 vs. North Florida 3-Point Field Goals  3 2x; last vs. North Florida 3-Point Field Goals  4 vs. North Florida 3-Point FG Attempts  8 vs. North Florida Free Throws	12/17/20 12/17/20 11/6/19 1/24/21 12/17/20 12/17/20 12/17/20 12/17/20

#### **HUGHES' CAREER STATISTICS**

			Total		3-Point		F-Throw	s		Rebo	unds								Scori	ng
Season	gp-gs	min/avg	fg-fga	pct	fg-fga	pct	ft-fta	pct	off	def	tot	avg	pf	fo	ast	to	blk	stl	pts	avg
2019-20	29-7	491/16.9	42-93	.452	13-38	.342	6-13	.462	20	17	37	1.3	29	0	19	21	0	14	103	3.6
2020-21	23-10	367/16.0	27-76	.355	8-33	.242	7-12	.583	21	27	48	2.1	21	0	12	17	2	18	69	3.0
TOTAL	52-17	858/16.5	69-169	.408	21-71	.296	13-25	.520	41	44	85	1.6	50	0	31	38	2	32	172	3.3

Pts. 0

3

0

Free Throws

Free Throw Attempts



## Riley DONAHUE



SEASON/CAREER HIGHS

Freshman • Guard • 5-10

Atlanta, Ga.

Marist School

- Hit first collegiate shot attempt, a 3-pointer, in final minute vs. Gardner-Webb (12/1)
- Made collegiate debut with one minute of action vs. USC Upstate (11/25)
- Joined Auburn as a walk-on in summer of 2020
- Was a GHSA first-team all-region selection as a senior

Opponent	Start Min.	FG-A	3PT-A	FT-A	0-D-T	PF	Ast.	TO	Blk.	St.
USC UPSTATE	1	0-0	0-0	0-0	0-0-0	0	0	0	0	0
SAMFORD					DNP					
GARDNER-WEBB	2	1-1	1-1	0-0	0-0-0	0	0	1	0	0
at Houston					DNP					
SOUTH ALABAMA	1	0-0	0-0	0-0	0-0-0	1	0	0	0	0
STEPHEN F. AUSTIN					DNP					
NORTH FLORIDA					DNP					
BELMONT					DNP					
at LSU					DNP					
GEORGIA					DNP					
at Ole Miss					DNP					
at Florida					DNP					
KENTUCKY					DNP					
at Alabama					DNP					
TEXAS A&M					DNP					
at Arkansas					DNP					
SOUTH CAROLINA					DNP					
MISSOURI					DNP					
at Georgia					DNP					
ALABAMA					DNP					
at Mississippi State					DNP					
ARKANSAS					DNP					

--DNP--

Points 3 vs. Gardner-Webb Rebounds	12/1/20
Assists	
Blocks	
Steals	
Field Goals	
1 vs. Gardner-Webb	12/1/20
Field Goal Attempts	
1 vs. Gardner-Webb	12/1/20
3-Point Field Goals	
1 vs. Gardner-Webb	12/1/20
3-Point FG Attempts	
1 vs. Gardner-Webb	12/1/20

#### **DONAHUE'S CAREER STATISTICS**

at Tennessee

			Total		3-Poin	t	F-Throw	s		Rebo	unds							- 1	Scori	ng
Season	gp-gs	min/avg	fg-fga	pct	fg-fga	pct	ft-fta	pct	off	def	tot	avg	pf	fo	ast	to	blk	stl	pts	avg
2020-21	3-0	2/0.7	1-1	1.000	1-1	1.000	0-0	.000	0	0	0	0.0	1	0	0	1	0	0	3	1.0
TOTAL	3-0	2/0.7	1-1	1.000	1-1	1.000	0-0	.000	0	0	0	0.0	1	0	0	1	0	0	3	1.0



## Aicha **COULIBALY**



Freshman • Guard/Forward • 6-0

Mali

IMG Academy (Fla.)

- Scored career-high 13 points vs. Alabama on 5-8 shooting; also had career-high 3 assists (2/14)
- Led Auburn with season-high 12 points along with 5 rebounds at LSU (12/31)
- Scored 10 points along with 6 rebounds in win over Gardner-Webb (12/1)
- Earned start in first collegiate game vs. USC Upstate (11/25); finished with 4 points, 6 rebounds, 2 assists
- Played for Mali's national team at FIBA U16 African Championships in 2017, leading her team to tournament championship
- Named tournament MVP after scoring 21.8 points/game in that event
- Played high school basketball at IMG Academy in Florida
- Is Auburn's third women's basketball player from Africa, along with Crispina Correia (Cape Verde, 2001-03) and Khady Dieng (Senegal, 2013-17)

Opponent	Start	Min.	FG-A	3PT-A	FT-A	0-D-T	PF	Ast.	TO	Blk.	St.	Pts.
USC UPSTATE	*	19	2-8	0-2	0-0	1-5-6	2	2	2	1	1	4
SAMFORD	*	15	2-5	0-2	0-0	2-2-4	1	1	0	0	0	4
GARDNER-WEBB	*	22	4-7	0-1	2-6	3-3-6	1	0	1	0	0	10
at Houston	*	12	0-2	0-0	0-2	1-2-3	3	2	1	1	0	0
SOUTH ALABAMA						DNP						
STEPHEN F. AUSTIN		19	2-5	0-2	0-1	0-4-4	1	1	2	1	1	4
NORTH FLORIDA		9	0-3	0-1	2-2	1-1-2	0	0	0	0	0	2
BELMONT		8	1-4	0-0	0-0	1-0-1	1	0	0	0	0	2
at LSU		24	4-8	1-3	3-4	2-3-5	1	0	1	0	0	12
GEORGIA		24	3-7	0-1	0-1	0-2-2	2	0	1	1	2	6
at Ole Miss		15	2-6	0-0	0-0	1-1-2	1	1	1	0	0	4
at Florida		16	0-1	0-1	0-0	1-0-1	0	0	2	2	1	0
KENTUCKY		17	3-4	0-0	1-2	2-2-4	2	1	1	0	0	7
at Alabama		13	0-2	0-1	0-0	0-3-3	3	0	2	0	0	0
TEXAS A&M		24	3-6	0-2	0-0	1-2-3	2	1	1	0	1	6
at Arkansas		19	1-3	0-0	2-2	0-4-4	2	0	0	0	0	4
SOUTH CAROLINA		18	2-7	0-0	0-0	0-2-2	3	1	1	0	1	4
MISSOURI		18	1-8	0-2	2-2	2-1-3	0	2	0	1	1	4
at Georgia		25	2-6	0-1	4-5	0-2-2	2	1	2	0	2	8
ALABAMA		23	5-8	1-2	2-3	2-1-3	3	3	0	1	0	13
at Mississippi State		24	2-9	1-2	2-2	0-3-3	1	1	2	1	4	7
ARKANSAS	*	24	3-6	1-2	3-5	1-3-4	1	1	2	0	1	10
at Tennessee	*	22	3-6	2-4	2-2	0-1-1	2	0	1	0	0	10

SEASON/CA	REER HIGHS	
Points		
13 vs. Al	abama	2/14/21
Rebounds		
6 vs. Ga	rdner-Webb	12/1/20
Assists		
3 vs. Al	abama	2/14/21
Blocks		
2 at Flo	rida	1/17/21
Steals		
4 at Mis	ssissippi St.	2/23/21
Field Goals		
5 vs. Al	abama	2/14/21
Field Goal At	tempts	
9 at Mis	ssissippi St.	2/23/21
3-Point Field	Goals	
2 at Ter	nnessee	2/28/21
3-Point FG A	ttempts	
4 at Ter	nnessee	2/28/21
Free Throws		
4 at Ge	orgia	2/11/21
Free Throw A		
6 vs. Ga	rdner-Webb	12/1/20

#### **COULIBALY'S CAREER STATISTICS**

			Total		3-Point		F-Throw	s		Rebo	unds								Scori	ng
Season	gp-gs	min/avg	fg-fga	pct	fg-fga	pct	ft-fta	pct	off	def	tot	avg	pf	fo	ast	to	blk	stl	pts	avg
2020-21	22-6	408/18.5	42-119	.353	4-29	.138	23-37	.622	21	48	69	3.1	34	0	19	23	10	18	111	5.0
TOTAL	22-6	408/18.5	42-119	.353	4-29	.138	23-37	.622	21	48	69	3.1	34	0	19	23	10	18	111	5.0



## Kiyae' WHITE



**SEASON HIGHS** 

vs. South Alabama

vs. St. Joseph's

Free Throw Attempts 8 vs. St. Joseph's 11/24/19

11/24/19

12/13/20

Points

Rebounds

Assists

Blocks Steals

Redshirt Junior • Forward • 6-2

Macungie, Pa.

Emmaus HS

- Made season debut vs. South Alabama; grabbed 3 rebounds in 4 minutes (12/13)
- Played in all 29 games as a redshirt sophomore, earning 14 starts; averaged 4.0 points, 4.8 rebounds in '19-20
- Shot 57.3% from the field (43-75) in 2019-20
- Scored career-high 15 points in season finale vs. Arkansas in 2020 SEC Tournament; also had 8 rebounds, 4 assists
- Had then-career high 12 points vs. St. Joseph's (11/24/19); was 3-4 from the field and 6-8 at FT line
- Career-high 11 rebounds in 2019-20 season-opener vs. Wofford while playing just 16 minutes
- Has two brothers that play in the NFL: Kevin White (49ers), Kyzir White (Chargers)

Opponent	Start	Min.	FG-A	3PT-A	FT-A	0-D-T	PF	Ast.	TO	Blk.	St.	Pts.	Steals
USC UPSTATE	Juit	1-11111	1071	31 1 71		DNP		7131.		Ditti	J.,	1 (3.	5116
SAMFORD						DNP							Field Goals
GARDNER-WEBB						DNP							Field Goal Attempts
at Houston						DNP							2 vs. South Alabama 12/13/20
SOUTH ALABAMA		4	0-2	0-0	0-0	1-2-3	1	0	0	0	0	0	3-Point Field Goals
STEPHEN F. AUSTIN						DNP							5 1 0 10.0 000.0
NORTH FLORIDA						DNP							3-Point FG Attempts
BELMONT						DNP							·
at LSU						DNP							Free Throws
GEORGIA						DNP							
at Ole Miss						DNP							Free Throw Attempts
at Florida						DNP							
KENTUCKY						DNP							CAREER HIGHS
at Alabama						DNP							Points
TEXAS A&M						DNP							15 vs. Arkansas 3/5/20
at Arkansas						DNP							Rebounds
SOUTH CAROLINA						DNP							11 vs. Wofford 11/6/19
MISSOURI						DNP							Assists
at Georgia						DNP							4 vs. Wofford 11/6/19
ALABAMA						DNP							Blocks
at Mississippi State						DNP							1 8x; last at Mississippi State 1/30/20
ARKANSAS						DNP							Steals
at Tennessee						DNP							3 2x; last vs. Tennessee 3/1/20 Field Goals
													7 vs. Arkansas 3/5/20 Field Goal Attempts
													9 vs. Arkansas 3/5/20
													3-Point Field Goals
													3 Tollie Tiela dodis
													3-Point FG Attempts
													1 at South Carolina 2/13/20
													Free Throws

#### WHITE'S CAREER STATISTICS

			Total		3-Point		F-Throw	s		Rebo	unds								Scori	ng
Season	gp-gs	min/avg	fg-fga	pct	fg-fga	pct	ft-fta	pct	off	def	tot	avg	pf	fo	ast	to	blk	stl	pts	avg
2018-19	29-0	199/6.9	15-39	.385	0-0	.000	8-14	.571	23	28	51	1.8	27	0	9	10	1	2	38	1.3
2019-20	29-14	532/18.3	43-75	.573	0-1	.000	29-56	.518	47	93	140	4.8	63	0	21	36	10	24	115	4.0
2020-21	1-0	4/4.0	0-2	.000	0-0	.000	0-0	.000	1	2	3	3.0	1	0	0	0	0	0	0	0.0
TOTAL	59-14	735/12.5	58-116	.500	0-1	.000	37-70	.529	71	123	194	3.3	91	0	30	46	11	26	153	2.6



## Romi LEVY



Freshman • Forward • 6-2

Herzliya, Israel

Hof Hasharon HS

- Pulled down career-high 12 rebounds; missed double-double by 2 points at Arkansas (1/31)
- Had career-high 7 assists vs. Kentucky (1/21), most by an Auburn player so far in 2020-21
- Made second start at LSU, led team with 11 rebounds and 5 steals along with 8 points (12/31)
- Career-high 6 steals vs. Georgia (1/3)
- Career-high 12 points along with 5 rebounds in win over North Florida (12/17)
- Made collegiate debut vs. USC Upstate (11/25); finished with 8 points, 3 rebounds, 2 assists, 2 steals
- Competed in 2018 U18 Women's European Championships with Israeli national team
- Helped lead team to bronze medal, scoring 14 points in win over Lithuania and 13 points vs. Albania
- Completed mandatory national service in Israel before enrolling at Auburn

Opponent	Start	Min.	FG-A	3PT-A	FT-A	0-D-T	PF	Ast.	TO	Blk.	St.	Pts.
USC UPSTATE		19	3-5	2-4	0-2	0-3-3	0	2	0	0	2	8
SAMFORD		26	2-5	1-3	1-2	1-2-3	2	1	2	0	3	6
GARDNER-WEBB		17	4-6	1-1	0-2	0-2-2	1	1	2	2	2	9
at Houston	*	15	0-2	0-1	0-0	0-1-1	2	0	2	2	0	0
SOUTH ALABAMA		24	3-6	0-2	2-2	4-3-7	1	3	2	0	3	8
STEPHEN F. AUSTIN		16	0-1	0-0	0-0	0-1-1	2	1	1	1	1	0
NORTH FLORIDA		19	5-11	2-4	0-0	2-3-5	2	1	1	0	1	12
BELMONT		14	1-4	0-2	0-0	2-1-3	2	0	2	0	1	2
at LSU	*	31	4-12	0-2	0-0	4-7-11	2	2	5	1	5	8
GEORGIA	*	34	0-7	0-4	0-0	0-3-3	2	0	2	0	6	0
at Ole Miss	*	33	6-10	1-5	0-0	0-4-4	3	2	0	0	2	13
at Florida	*	24	1-10	0-6	0-0	0-3-3	1	1	0	0	0	2
KENTUCKY	*	23	2-6	1-2	0-2	1-3-4	1	7	1	0	1	5
at Alabama	*	25	4-7	0-1	0-0	2-1-3	1	1	1	0	1	8
TEXAS A&M	*	16	2-6	2-5	0-0	1-3-4	4	2	0	0	0	6
at Arkansas	*	29	3-9	1-4	1-2	4-8-12	2	0	1	0	0	8
SOUTH CAROLINA	*	27	3-7	3-5	0-0	1-4-5	2	3	1	1	1	9
MISSOURI	*	25	3-5	1-2	0-0	0-1-1	3	1	1	1	0	7
at Georgia	*	19	1-4	0-1	0-0	0-5-5	3	0	0	0	1	2
ALABAMA	*	15	0-2	0-0	0-0	0-1-1	0	1	3	0	0	0
at Mississippi State	*	18	1-4	0-2	0-0	0-4-4	3	2	3	1	1	2
ARKANSAS						DNP						
at Tennessee		23	3-11	1-5	1-2	2-0-2	3	2	2	1	2	8

SEAS	ON/CAREER HIGHS	
Point	:S	
13	at Ole Miss	1/7/21
Rebo	unds	
12	at Arkansas	1/31/21
Assis	ts	
7	vs. Kentucky	1/21/21
Block	SS .	
2	2x; last at Houston	12/5/20
Steal	S	
6	vs. Georgia	1/2/21
Field	Goals	
6	at Ole Miss	1/7/21
Field	Goal Attempts	
12	at LSU	12/31/20
3-Poi	nt Field Goals	
3	vs. South Carolina	2/4/21
3-Poi	nt FG Attempts	
6	at Florida	1/17/21
Free	Throws	
2	2x; last vs. North Florida	12/17/20
Free	Throw Attempts	
2	6x; last at Arkansas	1/31/21

#### LEVY'S CAREER STATISTICS

			Total		3-Point		F-Throw	s		Rebo	unds								Scori	ng
Season	gp-gs	min/avg	fg-fga	pct	fg-fga	pct	ft-fta	pct	off	def	tot	avg	pf	fo	ast	to	blk	stl	pts	avg
2020-21 TOTAL	22-14 22-14	484/22.0 484/22.0	51-140 51-140	.364 .364	16-61 16-61	.262 .262	5-14 5-14	.357 .357	24 24	63 63	87 87	4.0 4.0	42 42	0	33 33	32 32	10 10	33 33	123 123	5.6 5.6



## Kira LOWERY



Junior • Guard • 5-6

Memphis, Tenn.

Southwind HS | Dyersburg State CC (Tenn.)

- Led Auburn with career-high 5 assists, 3 steals in win over North Florida (12/17)
- Scored 12 points with team-best 4 assists, hit clutch free throws in win over Samford (11/28)
- Earned start in first Division I game vs. USC Upstate (11/25); finished with 4 points, 5 rebounds, 4 assists in team-best 24 minutes
- Was a third-team NJCAA All-American in 2020 at Dyersburg State CC in Tennessee
- Ranked third nationally in scoring with 23.3 points/game; second in the nation in steals with 4.0 points/game
- Led DSCC to a 24-8 record and 3rd-place finish in Tennessee Community College Athletic Association; named TCCAA's top offensive player
- Played high school ball at Southwind High School in Memphis; scored over 1,000 career points

Opponent	Start	Min.	FG-A	3PT-A	FT-A	0-D-T	PF	Ast.	TO	Blk.	St.	Pts.
USC UPSTATE	*	24	1-2	0-0	2-2	0-5-5	0	4	4	0	0	4
SAMFORD	*	24	4-6	1-2	3-4	0-0-0	0	4	1	0	2	12
GARDNER-WEBB	*	19	1-4	0-0	1-1	1-0-1	0	0	1	0	0	3
at Houston	*	21	1-3	0-1	0-0	0-1-1	0	0	3	0	1	2
SOUTH ALABAMA	*	28	3-7	0-0	4-5	1-1-2	1	0	2	0	2	10
STEPHEN F. AUSTIN	*	20	1-2	0-0	0-0	0-1-1	4	1	4	1	2	2
NORTH FLORIDA	*	18	0-0	0-0	2-2	0-0-0	0	5	3	1	3	2
BELMONT	*	15	0-0	0-0	0-0	0-1-1	2	3	4	0	0	0
at LSU		2	0-0	0-0	0-0	0-0-0	0	0	2	0	0	0
GEORGIA		13	1-1	0-0	1-3	0-1-1	0	1	5	0	0	3
at Ole Miss		12	0-1	0-0	0-0	0-1-1	2	1	0	0	0	0
at Florida						DNP						
KENTUCKY						DNP						
at Alabama		5	0-0	0-0	0-0	0-1-1	1	1	1	0	1	0
TEXAS A&M		5	0-0	0-0	0-0	0-1-1	0	1	0	0	0	0
at Arkansas		15	2-4	0-1	0-0	0-0-0	2	1	1	0	2	4
SOUTH CAROLINA		10	1-2	0-1	0-0	0-0-0	0	1	1	0	0	2
MISSOURI		23	3-3	0-0	2-2	0-0-0	0	1	2	0	0	8
at Georgia	*	24	0-0	0-0	0-0	1-0-1	0	4	4	0	2	0
ALABAMA		15	0-2	0-0	1-2	0-3-3	0	0	0	0	0	1
at Mississippi State		12	0-0	0-0	1-2	0-1-1	1	2	0	0	0	1
ARKANSAS		12	0-0	0-0	0-0	0-3-3	0	0	2	0	0	0
at Tennessee		10	0-0	0-0	0-0	0-1-1	0	0	0	0	0	0

SEAS	ON/CAREER HIGHS	
Point	S	
12	vs. Samford	11/28/20
Rebo	unds	
5	vs. USC Upstate	11/25/20
Assis	ts	
5	vs. North Florida	12/17/20
Block	S	
1	2x; last vs. North Florida	12/17/20
Steal	S	
3	vs. North Florida	12/17/20
Field	Goals	
4	vs. Samford	11/28/20
	Goal Attempts	
	vs. South Alabama	12/13/20
	nt Field Goals	
	vs. Samford	11/28/20
	nt FG Attempts	
	vs. Samford	11/28/20
	Throws	
4	vs. South Alabama	12/13/20
	Throw Attempts	
5	vs. South Alabama	12/13/20

#### **LOWERY'S CAREER STATISTICS (at Auburn)**

			Total		3-Point		F-Throw	s		Rebo	unds								Scori	ng
Season	gp-gs	min/avg	fg-fga	pct	fg-fga	pct	ft-fta	pct	off	def	tot	avg	pf	fo	ast	to	blk	stl	pts	avg
2020-21	21-9	326/15.5	18-37	.486	1-5	.200	17-23	.739	3	21	24	1.1	13	0	30	39	2	15	54	2.6
TOTAL	21-9	326/15.5	18-37	.486	1-5	.200	17-23	.739	3	21	24	1.1	13	0	30	39	2	15	54	2.6
TOTAL	21-9	326/15.5	18-37	.486	1-5	.200	17-23	.739	3	21	24	1.1	13	0	30	39		15	54	



## **Jala JORDAN**



Redshirt Sophomore • Forward • 6-2

Philadelphia, Pa.

IMG Academy (Fla.) | West Virginia

- Made first career start vs. South Alabama (12/13); had career-high 3 blocks along with 6 points, 5 rebounds, 2 assists
- Led Auburn with 4 assists vs. Gardner-Webb; also scored 11 points and had 5 rebounds (12/1)
- Tied for team lead with 16 points off the bench in season-opener vs. USC Upstate (11/25); was 4-6 on 3-pointers
- Sat out 2019-20 season per NCAA rules after transferring to Auburn from West Virginia in the 2019 offseason
- Appeared in 25 games as a freshman for WVU, averaging 1.7 points and 1.4 rebounds while playing 6.4 minutes/game
- Had season-high 6 points and 2 blocks at Texas Tech
- Rated No. 14 wing in class of 2018 by ESPN HoopGurlz
- Graduated from IMG Academy; also played at St. Francis (Ga.) HS, leading them to two GHSA state titles

Onnoment	Ctout	Min	FC A	OUT V	FT A	0-D-T	DE	Λet	TO	DII	C+	Dta
Opponent	Start	Min.	FG-A	3PT-A	FT-A		PF	Ast.		Blk.	St.	Pts.
USC UPSTATE		20	5-9	4-6	2-2	3-0-3	0	0	2	0	1	16
SAMFORD		13	3-4	1-2	1-2	2-2-4	3	0	1	1	0	8
GARDNER-WEBB		23	5-10	0-4	1-1	1-4-5	4	4	0	1	1	11
at Houston		26	4-11	0-4	5-5	2-3-5	5	1	3	1	2	13
SOUTH ALABAMA	*	24	2-8	1-6	1-2	1-4-5	4	2	4	3	0	6
STEPHEN F. AUSTIN	*	12	3-8	1-2	1-1	1-1-2	0	0	0	0	0	8
NORTH FLORIDA	*	20	3-10	2-4	2-4	2-6-8	3	0	1	2	1	11
BELMONT	*	14	0-5	0-2	0-0	2-1-3	1	0	3	0	1	0
at LSU	*	20	1-10	0-5	1-2	1-3-4	3	0	1	1	0	3
GEORGIA	*	18	4-14	1-5	0-1	1-0-1	3	0	3	1	0	9
at Ole Miss	*	27	2-5	0-3	0-2	1-3-4	3	1	1	0	0	4
at Florida		7	0-2	0-1	0-0	0-1-1	1	0	1	0	0	0
KENTUCKY		12	4-9	3-5	0-0	0-1-1	1	0	0	0	0	11
at Alabama		13	3-6	2-3	0-0	0-2-2	2	3	3	1	1	8
TEXAS A&M		4	0-2	0-1	0-0	0-0-0	2	0	0	0	0	0
at Arkansas						DNP						
SOUTH CAROLINA						DNP						
MISSOURI						DNP						
at Georgia						DNP						
ALABAMA						DNP						
at Mississippi State						DNP						
ARKANSAS						DNP						
at Tennessee						DNP						

SEAS	ON HIGHS	
Points	5	
16	vs. USC Upstate	11/25/20
Rebou	unds	
8	vs. North Florida	12/17/20
Assist	is	
4	vs. Gardner-Webb	12/1/20
Blocks	5	
3	vs. South Alabama	12/13/20
Steals	;	
2	at Houston	12/5/20
Field (	Goals	
5	2x; last vs. Gardner-Webb	12/1/20
Field (	Goal Attempts	
14	vs. Georgia	1/2/21
3-Poir	nt Field Goals	
4	vs. USC Upstate	11/25/20
3-Poir	nt FG Attempts	
	2x; last vs. South Alabama	12/13/20
Free T	hrows	
5	at Houston	12/5/20
Free T	hrow Attempts	
5	at Houston	12/5/20

#### CAREER HIGHS (incl. 18-19 at WVU) Points 16 vs. USC Upstate 11/25/20 Rebounds vs. North Florida 12/17/20 Assists vs. Gardner-Webb 12/1/20 Blocks vs. South Alabama 3 12/13/20 Steals 2x; last at Houston 12/5/20 Field Goals 2x; last vs. Gardner-Webb 12/1/20 Field Goal Attempts 14 vs. Georgia 1/2/21 3-Point Field Goals vs. USC Upstate 11/25/20 3-Point FG Attempts 2x; last vs. South Alabama 12/13/20 Free Throws at Houston 12/5/20

12/5/20

Free Throw Attempts
5 at Houston

#### **IORDAN'S CAREER STATISTICS**

			T-1-1		0.0-1-4		E T1	pct         off         def         tot         avg           .688         8         21         29         1.1           .682         17         31         48         3.2						•				0		
			Total		3-Point		F-Throw	s		Rebo	unds								Scori	ng
Season	gp-gs	min/avg	fg-fga	pct	fg-fga	pct	ft-fta	pct	off	def	tot	avg	pf	fo	ast	to	blk	stl	pts	avg
2018-19*	27-0	163/6.0	14-40	.350	4-11	.364	11-16	.688	8	21	29	1.1	21	0	3	5	8	8	43	1.6
2020-21	15-7	249/16.6	39-113	.345	15-53	.283	15-22	.682	17	31	48	3.2	35	1	11	23	11	7	108	7.2
TOTAL	15-7	249/16.6	39-113	.345	15-53	.283	15-22	.682	17	31	48	3.2	35	1	11	23	11	7	108	7.2



# Unique THOMPSON



Senior • Forward • 6-3

\*\*2020 AP Honorable Mention All-American\*\*

Theodore, Ala.

\*\*2020 All-SEC First Team\*\*

Faith Academy

- Preseason All-SEC First Team (media & coaches); 2021 Katrina McClain Award Top 10; 2021 Wooden Award Midseason Top 25
- Auburn all-time leader with 57 career double-doubles and 1,146 career rebounds
- Broke Becky Jackson's career rebounding record at Mississippi State (2/23); 10th rebound of game gave her 1,119 for her career
- Leads nation in offensive rebounds (5.4/game); leads SEC and 3rd nationally in total rebounds (12.9/game)
- 15 double-doubles this season, 57 in her career (as of 2/28); is SEC and national leader in active career double-doubles
- 57th career double-double vs. Arkansas (2/25) tied her for 8th in SEC history with Chamique Holdsclaw, Armintie Price and Alaina Coates
- Had second 20-20 game of season with 20 points, 23 rebounds vs. Belmont (12/20); also grabbed 1,000th career rebound in game
- 26 points, 23 rebounds at Houston (12/5); first 20-20 game for Auburn since 2/17/1993 (Lauretta Freeman, 30 pts/21 rebs vs. Alabama)
- Career-high 5 steals vs. Samford (11/28) and South Alabama (12/13); added 4 more vs. Gardner-Webb (12/1)

Opponent	Start	Min.	FG-A	3PT-A	FT-A	0-D-T	PF	Ast.	TO	Blk.	St.	Pts
USC UPSTATE	*	22	7-9	0-0	2-2	4-3-7	3	0	1	0	2	16
SAMFORD	*	33	4-10	0-0	8-10	5-6-11	2	1	3	0	5	16
GARDNER-WEBB	*	20	9-12	0-0	3-4	5-7-12	2	0	1	0	4	21
at Houston	*	32	10-18	0-0	6-7	10-13-23	3	2	7	0	2	26
SOUTH ALABAMA	*	31	6-14	0-0	9-9	7-7-14	5	0	4	0	5	21
STEPHEN F. AUSTIN	*	34	3-9	0-0	5-8	3-11-14	3	1	1	2	4	11
NORTH FLORIDA	*	32	8-12	0-0	3-3	8-10-18	2	3	3	0	2	19
BELMONT	*	34	9-14	0-0	2-6	9-14-23	0	1	1	0	1	20
at LSU						DNP						
GEORGIA						DNP						
at Ole Miss						DNP						
at Florida	*	33	6-14	0-0	2-2	7-7-14	4	4	1	1	2	14
KENTUCKY	*	29	9-14	0-0	4-4	6-4-10	4	2	1	2	1	22
at Alabama	*	29	5-10	0-0	0-0	2-8-10	2	0	1	0	0	10
TEXAS A&M	*	36	7-10	1-1	3-3	3-4-7	3	0	6	0	3	18
at Arkansas	*	32	7-15	0-0	4-4	10-9-19	2	1	4	0	1	18
SOUTH CAROLINA	*	35	4-13	0-0	2-3	4-4-8	3	1	3	0	3	10
MISSOURI	*	37	5-12	0-0	4-5	2-11-13	2	3	1	0	2	14
at Georgia	*	35	7-25	0-0	8-11	10-2-12	3	0	2	1	4	22
ALABAMA	*	37	12-18	0-0	0-1	2-4-6	3	0	3	1	0	24
at Mississippi State	*	35	9-21	0-0	4-9	6-8-14	1	2	1	0	4	22
ARKANSAS	*	37	7-17	0-0	8-10	3-15-18	3	3	7	0	1	22
at Tennessee	*	31	4-15	0-0	2-2	2-3-5	2	1	1	1	1	10
1												

SEASON HIGHS	
Points	
26 at Houston	12/5/20
Rebounds	
23 2x; last vs. Belmont	12/20/20
Assists	
4 at Florida	1/17/21
Blocks 2 2x: last vs. Kentucky	1 /21 /21
2 2x; last vs. Kentucky Steals	1/21/21
5 2x; last vs. South Alabama	12/13/20
Field Goals	12/13/20
10 at Houston	12/5/20
Field Goal Attempts	
25 at Georgia	2/11/21
3-Point Field Goals	
1 vs. Texas A&M	1/28/21
3-Point FG Attempts	
1 vs. Texas A&M	1/28/21
Free Throws	
9 vs. South Alabama	12/13/20
Free Throw Attempts 11 at Georgia	2 /11 /21
ii at ueuigia	2/11/21
CAREER HIGHS	
Points	12/7/19
Points 31 at TCU	12/7/19
Points 31 at TCU Rebounds	
Points 31 at TCU Rebounds	12/7/19 12/20/20
Points 31 at TCU Rebounds 23 2x; last vs. Belmont	
Points 31 at TCU Rebounds 23 2x; last vs. Belmont Assists	12/20/20
Points 31 at TCU Rebounds 23 2x; last vs. Belmont Assists 6 vs. Arkansas Blocks 6 vs. Louisiana Tech	12/20/20
Points 31 at TCU Rebounds 23 2x; last vs. Belmont Assists 6 vs. Arkansas Blocks 6 vs. Louisiana Tech Steals	12/20/20 1/5/20 11/19/17
Points 31 at TCU Rebounds 23 2x; last vs. Belmont Assists 6 vs. Arkansas Blocks 6 vs. Louisiana Tech Steals 5 2x; last vs. South Alabama	12/20/20 1/5/20 11/19/17
Points 31 at TCU Rebounds 23 2x; last vs. Belmont Assists 6 vs. Arkansas Blocks 6 vs. Louisiana Tech Steals 5 2x; last vs. South Alabama Field Goals	12/20/20 1/5/20 11/19/17 12/13/20
Points 31 at TCU Rebounds 23 2x; last vs. Belmont Assists 6 vs. Arkansas Blocks 6 vs. Louisiana Tech Steals 5 2x; last vs. South Alabama Field Goals 12 at TCU	12/20/20 1/5/20 11/19/17
Points 31 at TCU Rebounds 23 2x; last vs. Belmont Assists 6 vs. Arkansas Blocks 6 vs. Louisiana Tech Steals 5 2x; last vs. South Alabama Field Goals 12 at TCU Field Goal Attempts	12/20/20 1/5/20 11/19/17 12/13/20 12/7/19
Points 31 at TCU Rebounds 23 2x; last vs. Belmont Assists 6 vs. Arkansas Blocks 6 vs. Louisiana Tech Steals 5 2x; last vs. South Alabama Field Goals 12 at TCU Field Goal Attempts 25 at Georgia	12/20/20 1/5/20 11/19/17 12/13/20
Points 31 at TCU Rebounds 23 2x; last vs. Belmont Assists 6 vs. Arkansas Blocks 6 vs. Louisiana Tech Steals 5 2x; last vs. South Alabama Field Goals 12 at TCU Field Goal Attempts	12/20/20 1/5/20 11/19/17 12/13/20 12/7/19 2/11/21
Points 31 at TCU Rebounds 23 2x; last vs. Belmont Assists 6 vs. Arkansas Blocks 6 vs. Louisiana Tech Steals 5 2x; last vs. South Alabama Field Goals 12 at TCU Field Goal Attempts 25 at Georgia 3-Point Field Goals 1 vs. Texas A&M	12/20/20 1/5/20 11/19/17 12/13/20 12/7/19
Points 31 at TCU Rebounds 23 2x; last vs. Belmont Assists 6 vs. Arkansas Blocks 6 vs. Louisiana Tech Steals 5 2x; last vs. South Alabama Field Goals 12 at TCU Field Goal Attempts 25 at Georgia 3-Point Field Goals	12/20/20 1/5/20 11/19/17 12/13/20 12/7/19 2/11/21
Points 31 at TCU Rebounds 23 2x; last vs. Belmont Assists 6 vs. Arkansas Blocks 6 vs. Louisiana Tech Steals 5 2x; last vs. South Alabama Field Goals 12 at TCU Field Goal Attempts 25 at Georgia 3-Point Field Goals 1 vs. Texas A&M 3-Point FG Attempts	12/20/20 1/5/20 11/19/17 12/13/20 12/7/19 2/11/21 1/28/21
Points 31 at TCU Rebounds 23 2x; last vs. Belmont Assists 6 vs. Arkansas Blocks 6 vs. Louisiana Tech Steals 5 2x; last vs. South Alabama Field Goals 12 at TCU Field Goal Attempts 25 at Georgia 3-Point Field Goals 1 vs. Texas A&M 3-Point FG Attempts 1 vs. Texas A&M	12/20/20 1/5/20 11/19/17 12/13/20 12/7/19 2/11/21 1/28/21
Points 31 at TCU Rebounds 23 2x; last vs. Belmont Assists 6 vs. Arkansas Blocks 6 vs. Louisiana Tech Steals 5 2x; last vs. South Alabama Field Goals 12 at TCU Field Goal Attempts 25 at Georgia 3-Point Field Goals 1 vs. Texas A&M 3-Point FG Attempts 1 vs. Texas A&M Free Throws	12/20/20 1/5/20 11/19/17 12/13/20 12/7/19 2/11/21 1/28/21 1/28/21

#### THOMPSON'S CAREER STATISTICS

			Total		3-Poin	t	F-Throw	s		Reb	ounds								Scori	ing
Season	gp-gs	min/avg	fg-fga	pct	fg-fga	pct	ft-fta	pct	off	def	tot	avg	pf	fo	ast	to	blk	stl	pts	avg
2017-18	27-27	811/30.0	131-271	.483	0-0	.000	49-87	.563	112	115	227	8.4	63	0	28	66	21	32	311	11.5
2018-19	32-32	996/31.1	153-272	.563	0-0	.000	83-136	.610	143	187	330	10.3	71	1	35	63	20	57	389	12.2
2019-20	29-29	948/32.7	177-304	.582	0-0	.000	116-168	.690	128	203	331	11.4	63	0	51	81	12	48	470	16.2
2020-21	20-20	636/31.8	138-282	.489	1-1	1.000	79-103	.767	108	150	258	12.9	52	1	25	52	8	47	356	17.8
TOTAL	108_108	3301/31 /	500_1120	531	1_1	1 000	327-404	662	101	655	11/16	10.6	2/10	2	130	262	61	19/	1526	1/11





## Alaina RICE



Sophomore • Guard • 5-8

Rockledge, Fla.

IMG Academy | Florida A&M

- Led Auburn with 11 points at Tennessee (2/28)
- Career-high 9 assists vs. Alabama (2/14); most by Auburn player since Daisa Alexander had 10 vs. LSU in 2020
- Made first Auburn start at LSU, finished with 5 points, 5 rebounds, 2 assists (12/31)
- Season-high 9 points, 2 steals, first two Auburn 3-pointers in win over North Florida (12/17)
- Matched career-high, led team with 5 assists in Auburn debut vs. USC Upstate (11/25)
- Transferred from Florida A&M to Auburn in 2020 offseason; granted immediate eligibility by NCAA in November 2020
- Named MEAC Rookie of the Year in 2020 after averaging 10.3 points, 4.7 rebounds, 2.4 assists in 27 games as a freshman
- Scored in double-figures 17 times, including a career-high 22 points at Howard

Onnament	Ctout	Min	FC A	ant A	FT A	0.0.7	DE	Λ <del>- +</del>	TO	DIL	C+	D÷c
Opponent	Start		FG-A	3PT-A	FT-A	0-D-T	PF	Ast.	TO 2	Blk.	St.	Pts.
USC UPSTATE		16	1-5	0-1	2-2	3-1-4	0	5	2	0	0	4
SAMFORD		11	0-1	0-0	1-2	2-0-2	0	1	1	0	0	1
GARDNER-WEBB		6	0-1	0-0	0-0	0-1-1	1	0	1	0	0	0
at Houston		3	0-1	0-0	0-0	0-0-0	0	0	0	0	0	0
SOUTH ALABAMA						DNP						
STEPHEN F. AUSTIN		20	0-3	0-1	4-4	0-0-0	4	1	6	0	1	4
NORTH FLORIDA		17	3-6	2-4	1-2	0-0-0	1	1	0	0	2	9
BELMONT		19	0-5	0-2	0-0	1-1-2	1	3	0	0	0	0
at LSU	*	24	2-6	1-1	0-0	4-1-5	3	2	4	0	1	5
GEORGIA	*	19	1-5	0-0	1-2	2-2-4	1	0	5	0	0	3
at Ole Miss	*	14	1-4	0-2	0-0	1-2-3	0	1	4	0	1	2
at Florida						DNP						
KENTUCKY		22	2-5	0-0	2-3	1-2-3	1	0	1	0	1	6
at Alabama		24	4-9	1-3	0-0	1-1-2	1	2	2	0	2	9
TEXAS A&M	*	32	5-11	3-7	0-0	0-3-3	3	5	1	0	2	13
at Arkansas	*	26	1-6	0-2	4-5	1-2-3	2	1	4	0	0	6
SOUTH CAROLINA	*	27	3-8	1-2	1-2	0-1-1	0	0	1	0	0	8
MISSOURI	*	15	1-1	0-0	0-0	0-0-0	1	2	4	0	0	2
at Georgia		16	0-5	0-2	0-0	1-0-1	1	2	1	0	3	0
ALABAMA	*	25	1-4	0-1	2-2	1-2-3	2	9	0	1	1	4
at Mississippi State	*	31	2-11	1-3	2-2	1-1-2	4	3	3	0	0	7
ARKANSAS	*	35	3-9	1-3	0-1	3-3-6	4	1	3	0	2	7
at Tennessee	*	33	5-12	1-2	0-0	4-1-5	0	4	2	0	2	11

SEASON HIGHS											
Points											
13 vs. Texas A&M	1/28/21										
Rebounds											
6 vs. Arkansas	2/25/21										
Assists											
9 vs. Alabama	2/14/21										
Blocks											
1 vs. Alabama 2/14/21											
Steals											
3 at Georgia	2/11/21										
Field Goals											
5 2x; last at Tennessee	2/28/21										
Field Goal Attempts											
12 at Tennessee	2/28/21										
3-Point Field Goals											
3 vs. Texas A&M	1/28/21										
3-Point FG Attempts	4/20/24										
7 vs. Texas A&M	1/28/21										
Free Throws	4 /24 /24										
4 2x; last at Arkansas	1/31/21										
Free Throw Attempts	1/21/21										
5 at Arkansas	1/31/21										
CAREER HIGHS (incl. 19-20 at I	AMU)										
I put at a											

#### Points 22 at Howard 1/25/20 Rebounds 11 at S.C. State 1/18/20 Assists 9 vs. Alabama 2/14/21 Blocks 2 at Howard 1/25/20 Steals vs. Coppin State 1/13/20 Field Goals at Bethune-Cookman 3/5/20 Field Goal Attempts vs. Morgan State 1/11/20 3-Point Field Goals at UMES 2/17/20 3-Point FG Attempts 8 at Howard 1/25/20 Free Throws 8 1/25/20 at Howard Free Throw Attempts at Howard 1/25/20

#### RICE'S CAREER STATISTICS

			Total		3-Point		F-Throw	s	Rebounds								Scori	ng		
Season	gp-gs	min/avg	fg-fga	pct	fg-fga	pct	ft-fta	pct	off	def	tot	avg	pf	fo	ast	to	blk	stl	pts	avg
2019-20*	27-23	731/27.1	91-286	.318	34-106	.321	63-99	.636	41	85	126	4.7	64	1	64	142	6	43	279	10.3
2020-21	21-11	435/20.7	35-118	.297	11-36	.306	20-27	.741	26	24	50	2.4	30	0	41	48	1	18	101	4.8
TOTAL	21-11	435/20.7	35-118	.297	11-36	.306	20-27	.741	26	24	50	2.4	30	0	41	48	1	18	101	4.8
All*	48-34	1166/24.3	126-404	.312	45-142	.317	83-126	.659	67	109	176	3.7	94	1	105	190	7	61	380	7.9



## Honesty SCOTT-GRAYSON



RS Sophomore • Guard • 5-8

Brick, N.J.

Paul VI HS | Baylor

- Career-high 30 points vs. Missouri (2/7); first 30-point home game by Auburn player since Brandy Montgomery vs. Alabama in 2015
- · Has topped 20-point mark five times in SEC play (30 vs. Missouri, 25 vs. Alabama, 24 at MSU, 23 at Ole Miss, 21 vs. Texas A&M)
- Scored 16 points in back-to-back games vs. SFA and North Florida (12/16-17)
- 14 points, 7 rebounds, 5 steals in win over Gardner-Webb (12/1)
- Sat out the 2019-20 season under NCAA rules after transferring to Auburn from Baylor
- Played in 28 games as a freshman at Baylor, averaging 6.9 minutes/game, 2.5 points, 0.9 rebounds, 0.9 assists
- 2018 McDonald's All-American & 2018 Jordan Brand Classic All-American
- Ranked as No. 20 overall player and No. 3 guard by ESPN out of high school

Opponent	Start	Min.	FG-A	3PT-A	FT-A	0-D-T	PF	Ast.	TO	Blk.	St.	Pts.
USC UPSTATE	*	17	3-8	0-0	1-1	0-1-1	0	2	1	0	1	7
SAMFORD	*	25	2-12	1-5	0-0	0-0-0	1	1	0	0	2	5
GARDNER-WEBB	*	21	6-13	0-1	2-5	2-5-7	3	3	0	0	5	14
at Houston	*	25	1-3	0-0	2-4	0-3-3	2	1	2	0	2	4
SOUTH ALABAMA	*	24	1-8	1-3	1-2	0-3-3	4	0	2	0	0	4
STEPHEN F. AUSTIN	*	25	7-16	1-5	1-3	1-2-3	3	2	4	0	2	16
NORTH FLORIDA	*	31	6-15	0-2	4-5	0-2-2	3	1	3	0	3	16
BELMONT	*	31	6-13	1-4	5-7	3-1-4	2	4	5	0	3	18
at LSU	*	34	4-12	0-0	0-0	2-7-9	3	2	1	1	2	8
GEORGIA	*	16	2-5	0-0	2-2	1-3-4	2	1	0	0	1	6
at Ole Miss	*	29	9-16	3-5	2-2	1-4-5	4	2	4	0	3	23
at Florida	*	31	6-14	2-5	4-4	1-4-5	1	2	1	0	2	18
KENTUCKY	*	29	4-16	0-4	2-2	2-6-8	4	1	3	0	3	10
at Alabama	*	34	5-16	0-4	7-8	0-3-3	1	4	1	0	5	17
TEXAS A&M	*	36	8-15	4-8	1-2	1-3-4	3	3	3	0	3	21
at Arkansas	*	32	4-13	1-5	8-8	0-4-4	2	3	1	0	1	17
SOUTH CAROLINA	*	24	6-14	1-3	2-3	2-2-4	3	1	0	1	0	15
MISSOURI	*	38	10-17	4-6	6-9	1-3-4	1	1	1	0	2	30
at Georgia	*	28	5-15	0-2	2-3	0-3-3	3	1	2	0	1	12
ALABAMA	*	27	10-17	3-6	2-2	1-2-3	4	1	1	0	2	25
at Mississippi State	*	35	9-16	0-0	6-7	0-7-7	2	0	4	0	1	24
ARKANSAS	*	38	7-17	0-2	4-5	1-5-6	4	1	1	3	1	18
at Tennessee	*	19	3-9	0-1	1-2	2-0-2	4	1	4	0	3	7

SEA	SON HIGHS	
Poin	ts	
30	vs. Missouri	2/7/21
Rebo	ounds	
9	at LSU	12/31/20
Assi	sts	
4	2x; last at Alabama	1/24/21
Bloc	KS	
	vs. Arkansas	2/25/21
Stea	ls	
5	2x; last at Alabama	1/24/21
Field	l Goals	
10	2x; last vs. Alabama	2/14/21
Field	Goal Attempts	
	3x; last vs. Arkansas	2/25/21
1	int Field Goals	
4	2x; last vs. Missouri	2/7/21
3-Po	int FG Attempts	
8		1/28/21
Free	Throws	
8	at Arkansas	1/31/21
	Throw Attempts	
9	vs. Missouri	2/7/21

#### CAREER HIGHS (incl. 18-19 at Baylor) Points 30 vs. Missouri 2/7/21 Rebounds 9 at LSU 12/31/20 Assists vs. St. Francis 11/8/18 Blocks 3 vs. Arkansas 2/25/21 Steals 2x; last at Alabama 1/24/21 Field Goals 10 vs. Missouri 2/7/21 Field Goal Attempts 3x; last vs. Arkansas 2/25/21 3-Point Field Goals 2x: last vs. Missouri 2/7/21 3-Point FG Attempts vs. Texas A&M 8 1/28/21 Free Throws at Arkansas 1/31/21 Free Throw Attempts vs. Missouri 2/7/211

#### SCOTT-GRAYSON'S CAREER STATISTICS

			Total		3-Point		F-Throw	'S	Rebounds								Scori	ng		
Season	gp-gs	min/avg	fg-fga	pct	fg-fga	pct	ft-fta	pct	off	def	tot	avg	pf	fo	ast	to	blk	stl	pts	avg
2018-19*	29-0	193/6.7	25-51	.490	5-11	.455	19-26	.731	10	15	25	0.9	26	1	24	24	3	9	74	2.6
2020-21	23-23	647/28.1	124-300	.413	22-71	.310	65-86	.756	21	73	94	4.1	58	0	38	44	5	48	335	14.6
TOTAL	23-23	647/28.1	124-300	.413	22-71	.310	65-86	.756	21	73	94	4.1	58	0	38	44	5	48	335	14.6
All*	52-23	840/16.2	149-351	.425	27-82	.329	84-112	.750	31	88	119	2.3	84	1	62	68	8	57	409	7.9



## Carsen **McFADDEN**

Freshman • Guard • 5-7

Fairview, Texas

Lovejoy HS

- Played 9 minutes vs. South Alabama; scored first 3 collegiate points and shared team lead with 3 assists (12/13)
- Made Auburn debut vs. USC Upstate (11/25); pulled down a rebound in final minute of game
- Joined Auburn as a walk-on in the summer of 2020
- · All-state selection at Lovejoy HS as a senior and two-year team captain
- Owns high school records for rebounds in a single game (19), season (340) and career (1,047) and steals in a game (15), season (145) and career (418)
- Also competed in track & field
- · Has a twin sister, Claire, who also attends Auburn

Opponent	Start Min.	FG-A	3PT-A	FT-A	0-D-T	PF	Ast.	TO	Blk.	St.	Pts.
USC UPSTATE	1	0-0	0-0	0-0	0-1-1	0	0	0	0	0	0
SAMFORD					DNP						
GARDNER-WEBB	2	0-0	0-0	0-0	1-0-1	0	1	0	0	0	0
at Houston					DNP						
SOUTH ALABAMA	9	1-2	0-0	1-2	0-0-0	0	3	0	0	0	3
STEPHEN F. AUSTIN					DNP						
NORTH FLORIDA	2	0-1	0-0	0-0	0-0-0	0	0	0	0	1	0
BELMONT					DNP						
at LSU					DNP						
GEORGIA	4	0-0	0-0	0-0	0-0-0	0	0	1	0	0	0
at Ole Miss					DNP						
at Florida	2	0-0	0-0	0-0	1-0-1	0	0	0	0	0	0
KENTUCKY					DNP						
at Alabama					DNP						
TEXAS A&M					DNP						
at Arkansas					DNP						
SOUTH CAROLINA					DNP						
MISSOURI					DNP						
at Georgia					DNP						
ALABAMA					DNP						
at Mississippi State					DNP						
ARKANSAS					DNP						
at Tennessee					DNP						

SEASON/CAREER HIGHS	
Points	
3 vs. South Alabama	12/13/20
Rebounds	
1 3x; last at Florida	1/17/21
Assists	
3 vs. South Alabama	12/13/20
Blocks	
s	
Steals	
1 vs. North Florida	12/17/20
Field Goals	
1 vs. South Alabama	12/13/20
Field Goal Attempts	
2 vs. South Alabama	12/13/20
3-Point Field Goals	
3-Point FG Attempts	
Free Throws	
1 vs. South Alabama	12/13/20
Free Throw Attempts	
2 vs. South Alabama	12/13/20

#### McFADDEN'S CAREER STATISTICS

			Total		3-Point		F-Throw	s		Rebo	unds								Scori	ng
Season	gp-gs	min/avg	fg-fga	pct	fg-fga	pct	ft-fta	pct	off	def	tot	avg	pf	fo	ast	to	blk	stl	pts	avg
2020-21	6-0	21/3.5	1-3	.333	0-0	.000	1-2	.500	2	1	3	0.5	0	0	4	1	0	1	3	0.5
TOTAL	6-0	21/3.5	1-3	.333	0-0	.000	1-2	.500	2	1	3	0.5	0	0	4	1	0	1	3	0.5



# *Morgan* **ROBINSON-NWAGWU**



Sophomore • Guard • 5-8

Norcross, Ga.

Norcross HS

- Scored career-high 9 points in first career start at Florida (1/17)
- · Missed 3 games with ankle injury suffered in pregame warmups at Houston; returned to action vs. North Florida
- Career-high 4 steals; tied career-high with 6 points, 4 rebounds off the bench vs. USC Upstate (11/25)
- Played in all 29 games as a freshman; averaged 1.3 points, 1.3 rebounds, 1.5 assists, 0.7 steals in 10.9 minutes/game
- Scored season-high 6 points vs. Bethune-Cookman (12/15) and Florida (1/9)
- Season-high 4 rebounds twice, vs. ODU (11/14) and vs. Alabama (1/12)
- Recorded 3 rebounds, 2 assists, 2 steals at Missouri (2/27)
- Season-high 4 assists at TCU (12/7)
- Ranked as No. 28 guard nationally by ESPN HoopGurlz; first-team all-state selection at Norcross HS by Atlanta Journal-Constitution

	c		FC 4	207.4			DE.			BII	٠.	ъ.
Opponent	Start	Min.	FG-A	3PT-A	FT-A	0-D-T	PF	Ast.	TO	Blk.	St.	Pts.
USC UPSTATE		17	3-5	0-1	0-0	0-4-4	1	2	1	0	4	6
SAMFORD		9	0-1	0-1	0-0	0-0-0	1	1	2	0	1	0
GARDNER-WEBB		10	1-3	0-0	0-0	0-2-2	1	2	1	0	1	2
at Houston						DNP						
SOUTH ALABAMA						DNP						
STEPHEN F. AUSTIN						DNP						
NORTH FLORIDA		6	0-1	0-1	0-0	0-1-1	0	2	1	0	0	0
BELMONT		6	0-1	0-1	0-0	0-1-1	0	1	2	0	1	0
at LSU		13	0-2	0-1	0-0	0-0-0	1	0	2	1	0	0
GEORGIA		9	1-1	0-0	0-0	0-1-1	1	0	3	0	1	2
at Ole Miss		13	0-1	0-0	2-2	0-0-0	0	6	2	0	3	2
at Florida	*	31	2-6	1-3	4-5	1-2-3	2	2	6	0	1	9
KENTUCKY	*	18	1-4	0-1	2-2	1-1-2	0	2	4	0	0	4
at Alabama	*	11	0-2	0-1	0-0	0-1-1	0	1	1	0	0	0
TEXAS A&M		2	0-1	0-0	0-0	0-0-0	0	0	2	0	0	0
at Arkansas						DNP						
SOUTH CAROLINA		3	0-2	0-0	0-0	0-0-0	0	1	0	0	0	0
MISSOURI		2	0-0	0-0	0-0	0-0-0	0	0	0	0	0	0
at Georgia						DNP						
ALABAMA						DNP						
at Mississippi State						DNP						
ARKANSAS						DNP						
at Tennessee						DNP						
						5.11						

SEASON HIGHS	
Points	
9 at Florida	1/17/21
Rebounds	
4 vs. USC Upstate	11/25/20
Assists 6 at Ole Miss	1 /7 / 21
6 at Ole Miss Blocks	1/7/21
1 at LSU	12/31/20
Steals	12/31/20
4 vs. USC Upstate	11/25/20
Field Goals	
3 vs. USC Upstate	11/25/20
Field Goal Attempts	
6 at Florida	1/17/21
3-Point Field Goals	
1 at Florida	1/17/21
3-Point FG Attempts	4 (47 (24
3 at Florida Free Throws	1/17/21
4 at Florida	1/17/21
4 al Fivilua	1/1//21
Free Throw Attempts	1/17/21
	1/17/21
Free Throw Attempts 5 at Florida	1/17/21
Free Throw Attempts 5 at Florida  CAREER HIGHS	1/17/21
Free Throw Attempts 5 at Florida  CAREER HIGHS Points	
Free Throw Attempts 5 at Florida  CAREER HIGHS Points 9 at Florida	1/17/21
Free Throw Attempts 5 at Florida  CAREER HIGHS Points 9 at Florida Rebounds	1/17/21
Free Throw Attempts 5 at Florida  CAREER HIGHS  Points 9 at Florida  Rebounds 4 3x; last vs. USC Upstate  Assists 6 at Ole Miss	1/17/21
Free Throw Attempts 5 at Florida  CAREER HIGHS  Points 9 at Florida  Rebounds 4 3x; last vs. USC Upstate  Assists 6 at Ole Miss  Blocks	1/17/21 11/25/20 1/7/21
Free Throw Attempts 5 at Florida  CAREER HIGHS Points 9 at Florida Rebounds 4 3x; last vs. USC Upstate Assists 6 at Ole Miss Blocks 1 3x; last at LSU	1/17/21 11/25/20
Free Throw Attempts 5 at Florida  CAREER HIGHS Points 9 at Florida Rebounds 4 3x; last vs. USC Upstate Assists 6 at Ole Miss Blocks 1 3x; last at LSU Steals	1/17/21 11/25/20 1/7/21 12/31/20
Free Throw Attempts 5 at Florida  CAREER HIGHS Points 9 at Florida Rebounds 4 3x; last vs. USC Upstate Assists 6 at Ole Miss Blocks 1 3x; last at LSU Steals 4 vs. USC Upstate	1/17/21 11/25/20 1/7/21
Free Throw Attempts 5 at Florida  CAREER HIGHS Points 9 at Florida Rebounds 4 3x; last vs. USC Upstate Assists 6 at Ole Miss Blocks 1 3x; last at LSU Steals 4 vs. USC Upstate Field Goals	1/17/21 11/25/20 1/7/21 12/31/20 11/25/20
Free Throw Attempts 5 at Florida  CAREER HIGHS  Points 9 at Florida  Rebounds 4 3x; last vs. USC Upstate  Assists 6 at Ole Miss  Blocks 1 3x; last at LSU  Steals 4 vs. USC Upstate  Field Goals 3 2x; last vs. USC Upstate	1/17/21 11/25/20 1/7/21 12/31/20
Free Throw Attempts 5 at Florida  CAREER HIGHS  Points 9 at Florida  Rebounds 4 3x; last vs. USC Upstate  Assists 6 at Ole Miss  Blocks 1 3x; last at LSU  Steals 4 vs. USC Upstate  Field Goals 3 2x; last vs. USC Upstate  Field Goal Attempts	1/17/21 11/25/20 1/7/21 12/31/20 11/25/20
Free Throw Attempts 5 at Florida  CAREER HIGHS  Points 9 at Florida  Rebounds 4 3x; last vs. USC Upstate  Assists 6 at Ole Miss  Blocks 1 3x; last at LSU  Steals 4 vs. USC Upstate  Field Goals 3 2x; last vs. USC Upstate  Field Goal Attempts 12 vs. Florida	1/17/21 11/25/20 1/7/21 12/31/20 11/25/20
Free Throw Attempts 5 at Florida  CAREER HIGHS  Points 9 at Florida  Rebounds 4 3x; last vs. USC Upstate  Assists 6 at Ole Miss  Blocks 1 3x; last at LSU  Steals 4 vs. USC Upstate  Field Goals 3 2x; last vs. USC Upstate  Field Goal Attempts	1/17/21 11/25/20 1/7/21 12/31/20 11/25/20
Free Throw Attempts 5 at Florida  CAREER HIGHS  Points 9 at Florida  Rebounds 4 3x; last vs. USC Upstate  Assists 6 at Ole Miss  Blocks 1 3x; last at LSU  Steals 4 vs. USC Upstate  Field Goals 3 2x; last vs. USC Upstate  Field Goal Attempts 12 vs. Florida 3-Point Field Goals	1/17/21 11/25/20 1/7/21 12/31/20 11/25/20 11/25/20
Free Throw Attempts 5 at Florida  CAREER HIGHS  Points 9 at Florida  Rebounds 4 3x; last vs. USC Upstate  Assists 6 at Ole Miss  Blocks 1 3x; last at LSU  Steals 4 vs. USC Upstate  Field Goals 3 2x; last vs. USC Upstate  Field Goal Attempts 12 vs. Florida 3-Point Field Goals 1 3x; last at Florida	1/17/21 11/25/20 1/7/21 12/31/20 11/25/20 11/25/20
Free Throw Attempts 5 at Florida  CAREER HIGHS  Points 9 at Florida  Rebounds 4 3x; last vs. USC Upstate  Assists 6 at Ole Miss  Blocks 1 3x; last at LSU  Steals 4 vs. USC Upstate  Field Goals 3 2x; last vs. USC Upstate  Field Goal Attempts 12 vs. Florida  3-Point Field Goals 1 3x; last at Florida  3-Point FG Attempts	1/17/21 11/25/20 1/7/21 12/31/20 11/25/20 11/25/20 1/9/20
Free Throw Attempts 5 at Florida  CAREER HIGHS  Points 9 at Florida  Rebounds 4 3x; last vs. USC Upstate  Assists 6 at Ole Miss  Blocks 1 3x; last at LSU  Steals 4 vs. USC Upstate  Field Goals 3 2x; last vs. USC Upstate  Field Goal Attempts 12 vs. Florida  3-Point Field Goals 1 3x; last at Florida  3-Point FG Attempts 5 vs. Florida	1/17/21 11/25/20 1/7/21 12/31/20 11/25/20 11/25/20 1/9/20
Free Throw Attempts 5 at Florida  CAREER HIGHS  Points 9 at Florida  Rebounds 4 3x; last vs. USC Upstate  Assists 6 at Ole Miss  Blocks 1 3x; last at LSU  Steals 4 vs. USC Upstate  Field Goals 3 2x; last vs. USC Upstate  Field Goal Attempts 12 vs. Florida  3-Point Field Goals 1 3x; last at Florida  3-Point FG Attempts 5 vs. Florida  Free Throws	1/17/21 11/25/20 1/7/21 12/31/20 11/25/20 11/25/20 1/9/20 1/17/21

#### **ROBINSON-NWAGWU'S CAREER STATISTICS**

			Total		3-Point		F-Throw	s		Rebo	unds								Scori	ng
Season	gp-gs	min/avg	fg-fga	pct	fg-fga	pct	ft-fta	pct	off	def	tot	avg	pf	fo	ast	to	blk	stl	pts	avg
2019-20	29-0	314/10.8	13-64	.203	2-10	.200	11-21	.524	13	25	38	1.3	32	1	44	46	2	19	39	1.3
2020-21	14-3	151/10.8	8-30	.267	1-10	.100	8-9	.889	2	13	15	1.1	7	0	20	27	1	12	25	1.8
TOTAL	43-3	465/10.8	21-94	.223	3-20	.150	19-30	.633	15	38	53	1.2	39	1	64	73	3	31	64	1.5

#### Game 1: Nov. 25, 2020 Auburn 82, USC Upstate 41 Auburn Arena Auburn, Ala.

#### 

**AUBURN**-- The new-look Auburn women's basketball team showcased its depth, speed and balance in their season-opener, running away with an 82-41 win over USC Upstate Wednesday night at Auburn Arena.

All 14 players on the roster saw action for the Tigers (1-0), 11 of the 14 found the scoresheet, and 12 players grabbed at least one rebound. Auburn's trademark defense was back, too, turning 25 USC Upstate (0-1) turnovers into 21 points.

Senior Unique Thompson and redshirt sophomore Jala Jordan shared the team lead with 16 points apiece. Thompson also pulled down seven rebounds to lead the Tigers, but the Tigers' 45 rebounds were spread amongst 13 players as Auburn did a great job crashing the boards.

Auburn's newcomers made an immediate impact. Along with Jordan's 16 points and three rebounds, freshman Romi Levy turned some heads with eight points, three rebounds, two assists and two steals. Sophomore transfer Honesty Scott-Grayson finished with seven points and two assists in her Auburn debut. And fellow newcomers Keya Patton, Kira Lowery, Aicha Coulibaly, Alaina Rice and Alycia Reese all found their way onto the scoresheet. Rice was the team's assist leader with five on the night, and Coulibaly had Auburn's only blocked shot.

Among the returners, sophomore Morgan Robinson-Nwagwu matched a career-high with six points along with four rebounds and a team-leading four steals, a career-best. And Sania Wells finished with seven points, one shy of her career-high.

As a team, Auburn shot 46.2 percent from the floor (30-65) and hit 8-of-20 3-point attempts (40%). The Tigers also knocked down 12-of-17 attempts at the line (82.4%). The Tigers outrebounded the Spartans 45-26.

Auburn never trailed, jumping out to a 16-0 lead before the Spartans got on the board late in the first quarter to make it 16-2 after one period. That lead would balloon to 31 points at the end of the first half as the Tigers led 40-9; it's the first time Auburn has held an opponent to single digits since the 2016-17 season when Jacksonville scored just eight in the opening 20 minutes.

#### Game 2: Nov. 28, 2020 Auburn 66, Samford 64 Auburn Arena Auburn, Ala.

Sai	olal Basketball Box Score – 6 mford vs Auburn /28/20 6:00 pm at A			al Statistic	38										
Sa	mford 64 • 0-2,0-0	SoCor	1												
			Total	3-Ptr		Reb	oun	ds							
	Player		FG-FGA	FG-FGA	FT-FTA	Off	Def	Tot	PF	TP	Α	TO	Blk	StI	Min
14	Annie Ramil	f	2-7	0-0	0-0	0	6	6	3	4	3	4	0	2	34
45	Natalie Armstrong		5-7	0-1	0-0	2	4	6	5	10	0	- 1	2	1	26
03	Shauntai Battle		8-12	2-6	1-2	1	3	4	0	19	1	6	0	0	40
21	Katie Allen	q	6-11	6-10	3-4	1	5	6	1	21	2	2	0	3	35
22	Rayen Omar	q	4-8	0-2	1-2	1	2	3	5	9	8	5	0	1	37
12	Mallory Hampton	,	0-1	0-1	0-0	0	1	1	2	0	0	1	0	0	8
33	Makaila Woolard		0-2	0-2	1-2	0	3	3	3	1	0	î	0	ñ	20
,,,	Team		0.2	0.2		2	1	3	_			1			
-	Totals		25-48	8-22	6-10	7	25	32	19	64	14	21	2	7	200
	- FG %: 7-12 S8.3% 2nd 3FG %: 2-5 40.0% FT %: 0-0 0.0%	0-2 2-4	44.4% 0.0% 50.0%	3rd: 6-12 1-4 3-4	50.0% 25.0% 75.0%	4th:	8-15 5-11 1-2	- 4	3.3% 5.5% 0.0%	Game	8: 25 8- 6-	22 :	52.1% 36.4% 60.0%		Deadball ebounds 4
Au	burn 66 • 2-0,0-0 S	EC	Total	3-Ptr			nun								
					I					1					
12	Player			FG-FGA			Def			TP		TO		Stl	Min
0	Unique Thompson	f	4-10	0-0	8-10	5	6	11	2	16	1	3	0	5	33
13	Annie Hughes	g	2-7	0-3	1-3	1	0	1	2	5	1	1	0	1	20
15	Aicha Coulibaly	g	2-5	0-2	0-0	2	2	4	1	4	1	0	0	0	15
3	Kira Lowery	9	4-6	1-2	3-4	0	0	0	0	12	4	1	0	2	24
13	H. Scott-Grayson	9	2-12	1-5	0-0	0	0	0	1	5	1	0	0	2	26
1	Keya Patton		3-9	3-7	0-0	0	1	1	2	9	0	1	0	0	20
12	Sania Wells		0-0	0-0	0-0	0	0	0	0	0	0	0	0	0	4
1	Romi Levy		2-5	1-3	1-2	1	2	3	2	6	1	2	0	3	25
4	Jala Jordan		3-4	1-2	1-2	2	2	4	3	8	0	1	1	0	13
2	Alaina Rice		0-1	0-0	1-2	2	0	2	0	1	1	1	0	0	10
0	M. Robinson-Nwagwu	ı	0-1	0-1	0-0	0	0	7	1	0	1	2	0	1	10
	Team Totals		22-60	7-25	15-23	18	15	33	14	66	11	12	1	14	200
1st	- FG %: 8-12 66.7% 2nd 3FG %: 5-7 71.4% FT %: 1-2 50.0%	6-19 1-6 3-6	31.6% 16.7% 50.0%	3rd: 4-14 0-7 4-5	28.6% 0.0% 80.0%		4-15 1-5 7-10	2	6.7% 0.0% 0.0%	Gam		25	36.7% 28.0% 65.2%		Deadball ebounds 3,1
ecl	cials: Saif Esho,Maggie Tien nnical fouls: Samford-None. ndance: 540 0-21 Women's Basketball. I	Aubur	n-None.		ord. Play	ed at i	Aubu	m A	ren						
Sco	re by periods		2nd 3rd		Total				In	0		2nd		ist	
Sar	nford	16	10 16	22	64		Point	s	Paint 28	T/		hanc 5	e Bn	eak 5	Bench 1
Aut	ourn	22	16 12	16	66		AU		28	2		15		1	24
arg	FG - SU 4th-00:07, AU 4th-00 est lead - SU by 3 1st-09:01, ed for 00:37. AU led for 37:54	AU by 1								core ti					

**AUBURN**-- Senior Unique Thompson picked up her first double-double of the season, and Auburn was able to fend off a late 3-point flurry from Samford to pick up a 66-64 win Saturday night at Auburn Arena.

The Tigers (2-0) led by as many as 16 early in the second half. But Samford (0-2) chipped away over the final 20 minutes – led by five 3-pointers from the Bulldogs' Katie Allen in the fourth quarter, three of them in the final 79 seconds – to put major pressure on the Tigers.

A pair of key shots from redshirt sophomore Jala Jordan kept the Bulldogs at bay, and clutch free throws from Thompson and junior Kira Lowery secured the win as Samford missed a final 3-point heave at the buzzer.

Thompson led Auburn with 16 points for the second straight game and pulled down 11 rebounds for her first double-double of the season and 43rd of her career. She also led the Tigers with five steals. Lowery added 12 points on 4-of-6 shooting and had a team-leading four assists in her second game as a Tiger. She also added a pair of steals.

The Tigers led 22-16 after one on the strength of hitting five of their first seven 3-point attempts of the night. But they would only make 2-of-18 from long range the rest of the way. Crashing the offensive glass in the second quarter helped pad the lead to 38-26 at the break.

It would be 42-26 less than a minute into the third on back-to-back buckets from Lowery, but from there, Auburn began to cool as Samford heated up. The Tigers saw their lead shrink to 50-42 at the end of three, then an 8-4 Bulldog run over the first three minutes of the fourth cut it to 54-50.

Auburn would make just two more field goals the rest of the way – both clutch shots from Jordan in the final three minutes. Her second, a 3-pointer with under a minute to play, pushed the lead to five at 61-56. From there, Allen sank two treys in a 10-second stretch, sandwiched around four free throws from Thompson and Lowery, to make it a 1-point game at 65-64. Lowery was fouled again, made one of two, and a long-range heave from Samford's Makaila Woolard was off the mark.

# Game 3: Dec. 1, 2020 Auburn 97, Gardner-Webb 61 Auburn Arena Auburn, Ala.

		T)	otal	3-Ptr		Reb									
	Player	IFG	-FGA	FG-FGA	FT-FTA	Off	Def :	Tot	PF	TP	А	TO	Blk	Stl	Mi
34	Alexis Hueston	f 1	-7	1-3	0-0	0	4	4	2	3	0	2	0	0	2
24	Lyrissa Deans		-3	0-0	0-0	1	0	1	3	4	1	o	1	0	1.
01	Ki'Ari Cain		-11	3-8	2-2	0	1	1	3	13	4	3	Ô	1	3
12	Jhessyka Williams		-10	1-6	2-3	0	6	6	2	7	3	5	1	2	3
30	Alasia Smith		1-6	1-4	3-5	3	4	7	3	10	0	0	0	0	1
00	Micahla Funderhurk		-2	1-4	0-0	0	0	ó	1	3	1	0	0	0	-
00	Lauren Bevis		-7	1-6	0-0	3	1	4	1	3	1	8	0	0	1
02	Cierra Bell		-9	0-3	2-2	2	2	4	4	4	0	2	0	2	1
13	Laura Kozo		-1	0-0	0-0	1	0	1	0	2	0	0	0	0	
22			1-0	0-0	0-0	1	0	1	0	0	0	0	0	0	1
31	Emily Gillis		1-0	0-0	0-0	0	0	0	1	0	1	0	0	2	
			-11	1-5	3-5	4	3	7	3	12	0	2	0	0	
33	Emma Capps														
42	Gabrielle Caponegro	- 1	0-0	0-0	0-0	0	0	0	0	0	0	1	0	0	
	Team					3	2	5				1	_	_	_
	Totals	20	-68	9-37	12-17	18	23	41	23	61	11	24	2	7	20
	FT %: 1-2 50.0% 2	7 42.	7% 9% 7%	3rd: 5-19 2-10 3-5	26.3% 20.0% 60.0%	4th:	5-19 2-9 6-7	22	5.3% 2.2% 5.7%	Game	9- 12-	37 :	29.4% 24.3% 70.6%	- 6	Dead leboi
Au	burn 97 • 3-0,0-0 SEC	_	ntal	3-Ptr			nune								
										- 1					
00	Player	FG	-FGA	FG-FGA	FT-FTA		Def '	Tot	PF	TP	A	TO	Blk	Stl	M
20	Unique Thompson	f 9	-12	0-0	3-4	5	7	12	2	21	0	1	0	4	- 3
03	Annie Hughes	9 2	-4	0-0	2-2	1	3	4	1	6	1	1	0	1	
05	Aicha Coulibaly	0 4	1-7	0-1	2-6	3	3	6	1	10	0	1	0	0	- :
13	Kira Lowery	9 1	-4	0-0	1-1	1	0	1	0	3	0	0	0	0	
23	H. Scott-Gravson		-13	0-1	2-5	2	5	7	3	14	3	0	0	5	
00	Alvcia Reese	1	-1	0-0	0-0	0	0	0	0	2	0	1	0	0	
01	Keya Patton		-9	0-2	4-6	1	0	1	0	14	2	0	0	1	
02	Sania Wells	10	1-2	0-1	2-2	0	1	1	3	2	2	2	0	1	
04	Riley Donahue	1	-1	1-1	0-0	0	0	0	0	3	0	1	0	0	
11	Romi Levy	- 4	1-6	1-1	0-2	0	2	2	1	9	1	2	2	2	
14	Jala Jordan	5	-10	0-4	1-1	1	4	5	4	11	4	0	1	1	
22	Alaina Rice		)-1	0-0	0-0	0	1	1	1	0	0	1	0	0	ľ
24	Carsen McFadden	1 6	0-0	0-0	0-0	1	0	1	0	ő	1	0	0	0	
								2	1	2	2	1	0	1	
30	M. Robinson-Nwagwu	1 1	-3	0-0	0-0	0	2								
30	M. Robinson-Nwagwu Team	1	-3	0-0	0-0	0	2	4	1	- 2	- 2	1	0	1	
30			-3 )-73	2-11	0-0 17-29				17	97	16	11	3	16	

**AUBURN**-- Five Auburn players scored in double-figures, and Auburn's defense helped lead the charge as the Tigers ran away from Gardner-Webb with a 97-61 victory Tuesday night at Auburn Arena.

The Tigers (3-0) shot better than 50 percent in all four quarters, finishing at 53.4 percent for the game, and turned 24 turnovers by Gardner-Webb (0-2) into 25 points. All 14 players dressed saw the floor for Auburn, and 12 of 14 found their way onto the scoresheet.

Auburn's 97 points equaled its highest scoring output of the Terri Williams-Flournoy era, matching a 97-point effort in the season opener against Grambling State in

Thompson led Auburn with 21 points and 12 rebounds for her second double-double in as many games; she now has 44 in her career. She also had four steals on the night.

Redshirt sophomore Honesty Scott-Grayson and junior Keya Patton both had their best Auburn performances to date as both tallied 14 points. Scott-Grayson also pulled down a season-best seven rebounds along with a team-best five steals and three assists. Jala Jordan hit double-digits for the second time this season with an 11-point night along with a team-best four assists, and freshman Aicha Coulibaly finished with a season-best 10 points and six rebounds.

Freshman Romi Levy just missed double-digits with a nine-point effort that also included grab two rebounds, two steals and two blocks, one of which saw her sprint from half-court after a turnover to reject an otherwise open layup for the Runnin' Bulldogs. Annie Hughes added six points, all in the first few minutes. And freshman walk-on Riley Donahue scored her first collegiate points, hitting a 3-pointer in the final minute off an offensive rebound and assist from fellow freshman walk-on Carsen McFadden.

After Gardner-Webb hit the first basket of the game, Auburn pulled away early and never looked back, leading 28-9 after one period and 49-28 at the half. The Tigers kept up the pressure throughout, holding the Runnin' Bulldogs to a 29.4 percent shooting effort.

#### Game 4: Dec. 5, 2020 Houston 71, Auburn 61 Fertitta Center Houston, Texas

#### Official Basketball Box Score – Game Totals – Final Statistics Auburn vs Houston 12/05/20 12:00 pm at Houston, TX Auburn 61 • 3-1,0-0 SEC Player Romi Levy Unique Thompson Aicha Coulibaly Kira Lowery H. Scott-Grayson 14 32 12 22 25 16 22 15 13 26 3 0 26 0 2 4 10 6 0 0 0-1 0-0 0-1 0-0 2-3 0-2 0-1 0-0 0-4 0-0 6-7 0-2 0-0 2-4 0-0 2-2 0-0 0-0 5-5 0-0 H. Scott-Gray. Alycia Reese Keya Patton Sania Wells Annie Hughes Jala Jordan Alaina Rice 1st - FG %: 3-12 25.0% 2nd: 4-17 23.5% 3FG %: 0-1 0.0% 0-5 0.0% FT %: 3-6 50.0% 0-0 0.0% 3rd: 7-14 50.0% 1-2 50.0% 8-10 80.0% 4th: 8-18 44.4% 1-4 25.0% 4-4 100.0% Game: 22-61 36.1% 2-12 16.7% 15-20 75.0% Houston 71 • 2-1,0-0 AAC Total 3-Ptr Rebounds | Rebounds | Ref-GA | Ref-G Player Bria Patterson Tatyana Hill Dymond Gladney Britney Onyeje Julia Blackshell-Fai Eryka Sidney Miya Crump Laila Blair Daphane White Jazmaine Lewis Team PF TP 3 2 5 8 2 18 3 15 2 3 1 2 1 8 0 5 4 10 0 0 Team Totals 71 18 17 1 11 200 1st -FG %: 9-23 39.1% 2nd: 5-14 35.7% 3nd: 8-17 47.1% 4th: 4-10 40.0% 3RG %: 3-11 27.3% 2-6 33.3% 4-10 40.0% 1-3 33.3% FF %: 1-2 50.0% 0-0 0.0% 0-0 0.0% 8-10 80.0% Officials: Pualani Spurlock-Welsh,Tom Danaher,Joseph Vaszily Technical fouls: Auburn-None. Houston-None. Attendance: 509 2020-21 Women's Basketball. Round: 0. Auburn vs Houston. Played at Fertitta Ce Score by periods 1st 2nd 3rd 4th Total 9 8 23 21 61 22 12 20 17 71 In Off 2nd Fast Points Paint T/O Chance Break Bench AU 34 17 19 7 29 UH 30 21 9 6 25 Last FG - AU 4th-00:55, UH 4th-00:43. Largest lead - AU None, UH by 17 2nd-03:53. AU led for 00:00. UH led for 38:15. Game, was tied for 01:26.

**HOUSTON**-- Auburn senior Unique Thompson scored 26 points and had 23 rebounds, but the Tigers were unable to climb out of a deep first-half hole as Auburn fell for the first time this season, 71-61 at Houston.

The Tigers (3-1) had turnover trouble early, went cold for a large portion of the second quarter, and dealt with foul trouble to key contributors as Houston (2-1) took a 34-17 halftime lead. But Auburn fought back in the second half, cutting the deficit to as few as six points before running out of time to complete the comeback.

Thompson's career night was the first 20-point, 20-rebound game by an Auburn player since 1993, when Lauretta Freeman had 30 points and 21 rebounds against Alabama. Thompson's 23 rebounds tied for the thirdmost in a game in Auburn history, the most since Sharon Stewart had 23 against Vanderbilt in 1988. She now has three double-doubles in four games this year and 45 for her career.

But the rest of Auburn's offense struggled as the Tigers shot 36 percent for the game (22-of-61) and hit just two 3-pointers. Both of those treys came from junior Alycia Reese, the Chattahoochee Valley CC transfer, who scored 10 points off the bench. Jala Jordan added 13 points and five rebounds, hitting 5-of-5 free throws.

Auburn turned the ball over 10 times in the first quarter and finished with 23 for the game, which turned into 21 Houston points. The Cougars led 22-9 after one, then with Thompson on the bench in foul trouble, both teams went cold to start the second before Houston took a 34-17 lead to the break.

The Tigers started chipping away, cutting the deficit to 14 at the end of the quarter and getting within single digits with 6:47 to play. It would be as close as six points at 59-53 with 4:18 to play after a Jordan layup. But every time Auburn threatened to get within striking distance, Houston answered. The Cougars hit four of their final five shots in the game to extinguish Auburn's comeback hopes.

# Game 5: Dec. 13, 2020 Auburn 74, South Alabama 66 Auburn Arena Auburn, Ala.

So	uth Alabama 66 • 3-	2,0-0	Sun B	elt											
			Total	3-Ptr			oun								
	Player		FG-FGA	FG-FGA	FT-FTA	Off	Def	Tot	PF	TP	Α	TO	Blk	Stl	Min
22	Jaylen Mallard	f	3-4	0-1	2-2	1	3	4	4	8	0	0	0	1	28
35	Antoinette Lewis	c	5-13	0-1	5-10	5	5	10	5	15	2	6	3	2	31
03	Jayla Morrow	g	2-5	2-4	1-2	0	2	2	2	7	2	4	0	3	35
04	Mahogany Vaught	g	4-13	1-2	4-5	0	5	5	3	13	6	4	0	8	38
45	Devyn Lowe	g	4-13	4-9	1-2	1	2	3	3	13	0	2	0	1	36
02	Serin Dunne		0-0	0-0	0-0	0	2	2	0	0	1	1	0	0	7
10	Janelle Jones		0-2	0-2	0-0	0	0	0	2	0	0	1	0	0	4
11	Jadona Davis		3-6	0-0	4-6	1	4	5	2	10	0	2	2	0	20
34	Ashanti Lavergne		0-0	0-0	0-0	0	0	0	0	0	0	0	0	0	1
	Team					3	3	6				1			
	Totals		21-56	7-19	17-27	11	26	37	21	66	11	21	5	15	200
	3FG %: 4-4 100.0% FT %: 1-2 50.0%	5-13 3-5 4-6	38.5% 60.0% 66.7%	3rd: 7-18 0-4 2-5	38.9% 0.0% 40.0%	4th:	3-13 0-6 10-1		3.1% 3.0% 1.4%	Game	7: 17:	19	37.5% 36.8% 63.0%		Deadba eboun 7
Au	burn 74 • 4-1,0-0 SE	:C	Total	3-Ptr		Dok	noun	de							
	eu.			FG-FGA			Def		PF	TP	А		Blk		
22	Player lala lordan	-	2-8	1-6	1-2	1	<u>0er</u>	1ot	4	6	A	4	3 BIK	Stl	Min 23
14		f	6-14	0-0	9-9	7	7	14	5		0	4	0	5	31
20	Unique Thompson Annie Hughes	f	4-8	3-5	0-0	6	3	3	3	21	0	0	0	2	31
		9	3-7	0-0	4-5	1	1	2	1	10	0	2	0	2	28
13	Kira Lowery H. Scott-Gravson	9	1-8	1-3	1-2	0	3	3	4	4	0	2	0	0	24
	Sania Wells	9	3-10	3-6	2-4	1	0	1	0	11	2	2	0	0	25
			0-0	0-0	0-0	0	0	0	1	0	0	0	0	0	0+
02						1	2	3	1	0	0	0	0	0	4
02	Riley Donahue		0-2	0-0											
02 04 10	Riley Donahue Kiyae' White		0-2	0-0	0-0				4		2		0	2	
02 04 10	Riley Donahue Kiyae' White Romi Levy		3-6	0-2	2-2	4	3	7	1	8	3	2	0	3	24
02 04 10	Riley Donahue Kiyae' White Romi Levy Carsen McFadden					4	3	7	0	8	3	0	0	0	24
02 04 10 11 24	Riley Donahue Kiyae' White Romi Levy Carsen McFadden Team		3-6 1-2	0-2 0-0	2-2 1-2	4 0 3	3 0 3	7 0 6	ō	3	3	0	ō	Ō	9
02 04 10 11 24	Riley Donahue Kiyae' White Romi Levy Carsen McFadden Team Totals  - FG %: 5-20 25.0% 2md: 3FG %: 6-6 0.0% FT %: 2-3 66.7%	5-15 5-10 1-2	3-6 1-2 23-65 33.3% 50.0% 50.0%	0-2 0-0 8-22 3rd: 8-16 1-3 8-10	2-2 1-2 20-26 50.0% 33.3% 80.0%	4 0 3	3	7 0 6 44		74	3	16		12	9
02 04 10 11 24 1st Offi Ted Atte 202	Riley Donahue Kiyae' White Romi Levy Carsen McFadden Team Totals	5-10 1-2 Overs None.	3-6 1-2 23-65 33.3% 50.0% 50.0% street, Bev Auburn-I	0-2 0-0 8-22 3rd: 8-16 1-3 8-10 rerly Robe None. n vs South	2-2 1-2 20-26 50.0% 33.3% 80.0%	4 0 3 18 4th:	3 0 3 26 5-14 2-3 9-11	7 0 6 44	0 20 5.7% 5.7% 1.8%	74	3 10 :: 23- 8- 20-	16	3 35.4% 36.4% 76.9%	12	200 Deadb

**AUBURN**-- A shorthanded Auburn women's basketball team fought its way back from an early double-digit deficit to earn a 74-66 win over South Alabama Sunday afternoon at Auburn Arena.

Led by 21 points and 14 rebounds from senior Unique Thompson, four players scored in double-figures as the Tigers (4-1) trailed by as many as 12 and led by as many as 12 in a game that was truly a tale of two halves.

A flurry of 3-pointers to open the game gave South Alabama (3-2) an early lead, and a cold streak by the Tigers to open the second period pushed the Jaguars' lead to as many as 12 points at 24-12 with 6:04 to play in the half. But Auburn knocked down five straight 3-pointers in the final four minutes of the period to cut the halftime deficit to just six at 34-28.

With the Jaguars still holding the lead as the teams traded buckets the first six minutes of the second half, Auburn turned USA turnovers into points in a 9-0 run that spanned 82 seconds late in the quarter to take a 49-46 lead, its first since it was 2-0 to start the game. The Tigers would never trail again. pushing their lead to as many as 12 points with just over a minute to play.

Thompson's double-double was her fourth of the season and 46th of her career; she's totaled 47 points and 37 rebounds over her last two games. Sophomore Sania Wells added a career-high 11 points, knocking down three 3-pointers and a pair of free throws to go along with a pair of assists.

Sophomore Annie Hughes also poured in 11 points with a career-high three 3-pointers, and junior Kira Lowery added 10 points on the night. Freshman Romi Levy also had a strong performance with 8 points, 7 rebounds, 3 assists and 3 steals.

Auburn missed its first 11 3-point attempts of the night but made eight of its final 11 to finish at 36 percent. Overall, Auburn was 23-of-65 (35%) from the field and had a strong night at the free-throw line, going 20-for-26 (77%). The Tigers out-rebounded the Jags 44-37 and turned 21 USA turnovers into 15 points. Meanwhile, the Jags hit their first five 3-point attempts of the night but went just 2-of-14 from long range the rest of the way.

#### Game 6: Dec. 16, 2020 Stephen F. Austin 67, Auburn 54 Auburn Arena Auburn, Ala.

SF	A 67 • 6-2,0-0 Souti	nlan													
			Total	3-Ptr			ound								
80	Player			FG-FGA	FT-FTA	Off I	Def T	ot	PF	TP		TO	Blk	Stl	Min
21	Aiyana Johnson	f	1-4	0-0	2-4	3		12	3	4	3	2	1	0	29
02	Alyssa Mayfield	9	7-12	1-2	4-4	0	4	4	2	19	1	2	0	1	29
13	Stephanie Visscher	q	6-13	3-8	0-0	0	7	7	3	15	1	1	1	2	40
14	Marissa Banfield	9	1-10	1-10	0-0	0	0	0	0	3	2	1	0	1	25
22	Zya Nugent	9	3-4	1-2	2-3	0	2	2	3	9	2	8	0	1	23
05	Tasharian Robinson		0-1	0-1	0-0	1	1	2	3	0	0	2	0	0	8
10	BriAnna Mitchell		2-5	1-2	8-9	1	1	2	2	13	3	3	0	1	24
11	Avery Brittingham		2-4	0-0	0-1	1	3	4	3	4	0	2	0	1	18
33	Aaliyah Johnson		0-1	0-0	0-0	1	1	2	2	0	0	1	0	0	4
	Team					5	3	8				2	_	_	
	Totals		22-54	7-25	16-21	12	31 4	13	21	67	12	24	2	7	200
	- FG %: 4-11 36.4% 2nd 3FG %: 1-5 20.0% FT %: 3-4 75.0% burn 54 • 4-2.0-0 Si	6-17 3-8 0-1	35.3% 37.5% 0.0%	3rd: 7-13 2-6 2-3	53.8% 33.3% 66.7%	4th:	5-13 1-6 11-13	38. 16. 84.	7%	Game	7-2 16-	15 2	10.7% 18.0% 76.2%		ebound 1
мu	Durii 54 • 4-2,0-0 5	EC	Total	3-Ptr		0-6	ound	_							
	est.			IFG-FGA			ouna Def T		PF	- I				٠١	
8.0	Player		3-8	1-2						TP 8	A 0		Blk	Stl	Min
14	Jala Jordan	f	3-8	0-0	1-1 5-8	1 3	1 11 1	2	0	11	1	1	0	4	12
20	Unique Thompson Annie Hughes	f	2-4	0-0	1-2	3	0	3	2	11	0	0	0	2	25
13	Kira Lowery	9	1-2	0-2	0-0	0	1	1	4	2	1	4	1	2	20
23	H. Scott-Gravson	9	7-16	1-5	1-3	1	2	3	2	16	2	4	U	2	25
01	Keva Patton	9	0-2	0-0	0-0	0	2	2	1	0	0	0	0	0	12
01	Sania Wells		1-6	0-3	2-4	0	0	0	3	4	0	1	0	1	20
02	Aicha Coulibaly		2-5	0-3	0-1	0	4	4	1	4	1	2	1	1	18
11	Romi Levy		0-1	0-0	0-0	0	1	1	2	o o	1	1	1	1	15
22	Alaina Rice		0-3	0-1	4-4	0	0	ô	4	4	1	6	0	1	20
	Team					2	2	4		- 1	-	-	-	-1	
	Totals		19-56	2-15	14-23	10	24 3	34	22	54	7	19	5	14	200
1st	- FG %: 6-14 42.9% 2nd 3FG %: 2-5 40.0% FT %: 3-6 50.0%	4-13 0-2 2-6	30.8% 0.0% 33.3%	3rd: 5-13 0-4 8-8	38.5% 0.0% 100.0%	4th:	4-16 0-4 1-3	25. 0. 33.	0%	Game	2-1 14-	5 1	3.9% 13.3% 50.9%		Deadball ebound 5
tte	cials: Karen Preato,Gina Cro nnical fouls: SFA-None. Aub ndance: 445 D-21 Women's Basketball. I	urn-N	one.	n vs SFA.	Played at	Aubur	m Are	na.							
Sco	re by periods	1 st	2nd 3re	1 4th	Total				In	O	4	2nd	Fa	et	
SFA		12	15 18		67		Points		Paint	T/	o c	hance	e Bre	ak	Bench
Aub	um	17	10 18	9	54		SFA All		30 28	20		7	1		17
	FG - SFA 4th-04:12. AU 4th-0									ore ti		time		-	

**AUBURN**-- Auburn and Stephen F. Austin traded blows for 35-plus minutes Wednesday night, but the Tigers went cold over the final five as the Ladyjacks pulled away late for a 67-54 win at Auburn Arena.

The Tigers (4-2) led throughout much of the first half, fell behind in the third period and briefly regained the lead midway through the fourth. But a tie game with less than five minutes to play got away from Auburn as SFA (6-2), the preseason pick to win the Southland Conference, ended the game on a 13-0 run.

Redshirt sophomore Honesty Scott-Grayson led the Tigers with a career-high 16 points and a pair of assists. Senior Unique Thompson picked up her fifth straight double-double with 11 points and 14 rebounds; she also led Auburn with four steals and a pair of blocks.

But baskets were tough to come by as the Tigers shot a season-low 33.9 percent (19-of-56), including 2-of-15 (13.3%) from 3-point range. Normally steady at the charity stripe, Auburn also struggled at the free-throw line, hitting 14-of-23 attempts (60.9%). Auburn was also out-rebounded for the first time this season, 43-34. The Tigers were able to force SFA into 24 turnovers, converting those into 18 points.

Auburn jumped out to a 6-0 lead and led 17-12 at the end of one. Both teams were ice cold for the next several minutes, but SFA started clawing its way back late in the half with three straight 3-pointers over a 90-second stretch to cut into the Tigers' lead. A Ladyjack layup at the buzzer would tie the game 27-27 at the half.

SFA took the lead early in the third and led 45-39 with a minute to play. But Auburn picked up the pressure and ended the quarter on a 6-0 run to tie it up 45-45 headed to the fourth. The Tigers moved back ahead 52-51 with 5:46 to play on an old-fashioned 3-point play by Scott-Grayson, but the Tigers would manage just one basket the rest of the way, missing their final eight shots of the game.

#### Game 7: Dec. 17, 2020 Auburn 94. North Florida 81 **Auburn Arena** Auburn, Ala.

#### Official Basketball Box Score – Game Totals – Final North Florida vs Auburn 12/17/20 6:00 pm at Auburn, AL North Florida 81 • 2-4,0-0 ASUN Player 11 Jazz Bond 14 Erin Jones 40 Emma Bro 04 Marissa Ma 13 Rhetta Mo 00 Elise Harde Jazz Bond Erin Jones Emma Broermann Marissa Mackins Rhetta Moore Elise Harden Nubia Bendedith Summah Evans Team 32-65 10-31 7-8 5 29 34 18 81 17 22 0 8 200 1st - FG %: 7-17 41.2% 2nd: 7-13 53.8% 3FG %: 2-8 25.0% 2-6 33.3% FT %: 0-1 0.0% 0-0 0.0% 3rd: 7-16 43.8% 4th: 11-19 57.9% 5-12 41.7% 1-5 20.0% 2-2 100.0% 5-5 100.0% otal 3-Per Rebounds (FFATR) of Def Tot | PFATR | OFFATR | ## Player 14 Jala Jordan 20 Unique Thompson 20 Annie Hughes 31 Kira Lowers 21 H. Scott-Grayson 32 Keya Patton 33 Kara Lowers 34 Keya Patton 35 Samia Wells 36 Maria Wells 40 Robinson-Nwagwu Team Team Stl Min 1 17 2 28 3 30 3 16 3 29 0 25 0 8 0 8 1 18 2 15 1 2 0 4 3 11 2 19 3 17 0 2 3 16 1 0 1 6 0 2 2 12 1 9 0 0 0-0 6-15 0-0 2-5 0-3 5-11 3-6 0-1 0-1 34-80 11-28 15-18 19 29 1st - FG %: 9-18 50.0% 2nd: 7-25 28.0% 3rd: 9-20 45.0% 3FG %: 4-7 57.1% 3-10 30.0% 2-6 33.3% FF %: 5-7 71.4% 0-0 0.0% 2-2 100.0% 4th: 9-17 52.9% 2-5 40.0% 8-9 88.9% Officials: Kristen Bell,Blanca Burns,Felicia Grinter Technical fouls: North Florida-None. Auburn-None. Attendance: 449 2020-21 Women's Basketball. Round: 0. Auburn vs North Florida. Played at Aubur In Off 2nd Fast Paint T/O Chance Break Bench 38 14 4 12 13 40 26 19 15 29 Last FG - UNF 4th-01:19, AU 4th-00:56. Largest lead - UNF by 8 1st-07:09, AU by 17 2nd-09:05. UNF led for 04:20. AU led for 34:20. Game was tied for 01:20.

**AUBURN**-- Five Tigers scored in double-figures as Auburn topped the 90-point mark for the second time this season with a 94-81 win over North Florida Thursday night at Auburn Arena.

The Tigers (5-2) were able to bounce back from tough offensive night Wednesday in their loss to SFA with their second-highest scoring total of the season, getting big nights from senior Unique Thompson and sophomore Annie Hughes to lead the way.

Thompson led Auburn with 19 points and 18 rebounds, her sixth straight double-double and the 48th of her career. Her 18 rebounds were the most in a home game in her Auburn career; she also contributed three assists and two steals. Hughes hit for a career-high 17 points and matched a career-high with seven rebounds, knocking down three 3-pointers for the second time in three games. She also shared the team lead with three steals.

Redshirt sophomore Honesty Scott-Grayson scored 16 points for the second straight night, matching her career high from Wednesday's game. She also had three steals. Freshman Romi Levy also had a career-high 12 points along with five rebounds, and Jala Jordan came up just short of her first career double-double with 11 points and eight rebounds. Alaina Rice added nine points off the bench, her best at Auburn, and Kira Lowery led the Tigers with five assists and a career-best three steals.

Auburn shot 42.5 percent for the game, hitting 34 of a season-high 80 shots. The Tigers also hit a season-best 11 3-pointers, three from Hughes and two each from Jordan, Levy, Rice and Sania Wells. It was also a much-improved night at the free-throw line as the Tigers hit 15-of-18 attempts (83.3%). Auburn out-rebounded UNF 48-34 and forced the Ospreys into 22 turnovers, leading to 26 points.

Auburn maintained its double-digit lead throughout the third as the Ospreys kept launching 3-pointers, but the Tigers increased their lead by one more point to 66-53 headed to the fourth. Taking advantage of tired legs on the part of Auburn, UNF cut the lead to as few as seven points, shooting 58 percent in the fourth. But Auburn got big buckets from Thompson, Levy and Rice down the stretch to hold off the Ospreys' comeback bid.

#### Game 8: Dec. 20, 2020 Belmont 78. Auburn 57 **Auburn Arena** Auburn, Ala.

Official Basketball Box Score – Gam Belmont vs Auburn 12/20/20 2:00 pm at Aul		nal Statistics								Au	olal Basketball Box Score – G burn vs LSU /31/20 6:00 pm at B				lice
Belmont 78 • 4-2,1-0 OV	С									۸.	ıburn 43 • 5-4.0-1 SE	-			
	Total	3-Ptr	Rebounds	5						~	150111 45 4 5-4,0-1 31			3-Ptr	
## Player	FG-FGA	FG-FGALFT	-FTA Off Def To	ot PF	TP	АТ	O BII	k St	Min				Total FG-FGA		
10 Allison Luly	f 3-6	0-0 0	1-0 3 2	5 2	6	0	0 0	0 0	23	**	Player			FG-FG/	A.
20 Conley Chinn	f 9-15			6 2	21			D 1		11	Romi Levy	f	4-12	0-2	-
oo Tuti Jones	g 5-10	3-4 0		4 4	13		1 (			14	Jala Jordan Sania Wells	f	1-10 0-5	0-5	-
11 Destinee Wells	g 5-12	1-3 4	-5 1 4	5 1	15	6	3 (	0 4	33	02		9	2-6	1-1	-
14 Jamilyn Kinney	g 2-7	0-2 0	-0 0 3	3 0	4	5	2 (	0 11	34	22	Alaina Rice	9	4-12	0-0	-
01 Madison Treece	0-0	0-0 0	-2 0 0	0 1	0	0	0 (	0 0	1	23	H. Scott-Grayson Alvcia Reese	9	0-0	0-0	-
03 Madison Bartley	0-1	0-0 0		0 1	0		0 0	0 0	3	00	Keva Patton		1-4	1-3	1
os Whitney Hay	1-3	1-2 2	-2 1 1	2 2	5	2	1 (	0 1	14		Annie Hughes		1-1	0-0	-
21 Blair Schoenwald	0-0	0-0 1		0 0	1	0	0 (	0 0	1	03	Aicha Coulibaly		4-8	1-3	1
22 Maddie Cook	1-1	0-0 0		0 3	2		1 (				Kira Lowery		0-0	0-0	1
23 Nikki Baird	4-6	3-5 0	-0 0 2	2 3	11		3 (	0 2	18	13	M. Robinson-Nwagwu		0-0	0-0	1
34 Cam Browning	0-1	0-0 0	-0 1 1	2 0	0	0	0 (	0 0	1	30			0-2	0-1	-
Team			0 1	1						_	Team Totals		17-60	3-18	+
Totals	30-62	11-22 7	-11 10 20 3	0 19	78 1	18 1	6 (	0 21	200		Totals		17-00	3-10	1
	14 50.0% 1-4 75.0% 1-4 50.0%	2-4 5	3.8% 4th: 5-14 3.0% 2-6 3.0% 3-4	35.7% 33.3% 75.0%	Game:	30-62 11-22 7-11	48.4 50.0 63.6	66 I	Deadball Rebounds		3FG %: 1-6 16.7% FT %: 3-4 75.0%	5-16 1-3 2-2	31.3% 33.3% 100.0%	3rd: 4-1	7
Auburn 57 • 5-3.0-0 SEC										LS	U 56 • 3-4,1-0 SEC				
Aubum 57 - 5 5/6 6 5E6	Total	3-Ptr	Rehounds										Total	3-Ptr	
## Player			-FTA Off Def To		TP	АТ	о ві	k St	Min	**	Player		FG-FGA		A
14 Jala Jordan	f 0-5			3 1	0		3 (		15	00	Awa Trasi	f	2-6	0-1	Т
20 Unique Thompson	f 9-14		-6 9 14 2		20		1 (			24	Faustine Aifuwa	c	2-10	0-0	П
ns Annie Hughes				4 2	7		3 .		25	03	Khayla Pointer	9	5-13	0-4	Т
13 Kira Lowery				1 2	ó		4 (			21	Domonique Davis	9	1-4	0-0	П
23 H. Scott-Gravson	g 0-0 g 6-13			4 2	18		5 (			25	Rakell Spencer	9	1-4	0-0	Т
01 Keva Patton	0-13			0 1	0		2 (			01	Jailin Cherry		3-6	0-1	П
nz Sania Wells	2-7			0 0	8		2 (			02	Tiara Young		3-6	0-0	Т
os Aicha Coulibaly	1-4		-0 1 0	1 1	2		0 0			14	Sarah Shematsi		0-3	0-2	П
11 Romi Levy	1-4		1-0 2 1	3 2	5		2 (		14	15	Ajae Petty		2-3	0-0	1
22 Alaina Rice	0-5			2 1	ō		3 (			23	Karli Seay		1-2	0-0	-
30 M. Robinson-Nwagwu	0-1			1 0	0		2 (		6	35	Sharna Ayres		1-3	0-1	1
Team	0.1	0 1   0	2 3	5	ď	-	- '	_			Team				4
Totals	22-60	3-17 10	-17 22 25 4	7 12	57 1	13 2	7 .	1 8	200		Totals		21-60	0-9	П
1st - FG %: 5-14 35.7% 2nd: 5 3FG %: 0-2 0.0% 1	,	3rd: 7-15 4r 2-5 4l	5.7% 4th: 5-19 3.0% 0-7 3.0% 0-1	26.3%	Game:		36.7 17.6	%	Deadball Rebounds	16	t - FG %: 3-15 20.0% 2nd: 3FG %: 0-4 0.0% FT %: 2-2 100.0%	5-13 0-2 1-2	38.5% 0.0% 50.0%	3rd: 8-1 0- 4-	2
Officials: Carmen Portorreal,Marcu Technical fouls: Belmont-None. Au Attendance: 515 2020-21 Women's Basketball. Rou	s Clayton,Do burn-None.	uglas Knight				10-17	30.0		3	Tec Att	cials: Saif Esho,Maggie Tiem hnical fouls: Auburn-None. L endance: 687 0-21 Women's Basketball. R	SU-N	one.	n vs LSU	J. F
B	. la .la				Off	21		Fast		Sc	ore by periods	1st	2nd 3rd	4th	Т
	st 2nd 3n 6 19 18			In Paint				Fast Break	Bench	Au	burn	14	13 10	6	_
	4 14 19		BEL	34	31	1		8	19	LS	J	8	11 20	17	
Last FG - BEL 4th-01:14, AU 4th-02:0 Largest lead - BEL by 21 4th-00:23, A BEL led for 35:03. AU led for 02:52. G	8. U by 2 1st-09:	:16.	LI AU		15 icore tied ead char		imes.	es.	12	Lan	FG - AU 4th-01:06, LSU 4th-0: est lead - AU by 13 3rd-07:14, led for 23:59. LSU led for 12:49	LSU b	y 13 4th-01 e was tied	1:54. for 03:1:	2.

AUBURN -- Auburn senior Unique Thompson had 20 points, 23 rebounds and hit a major milestone with her 1,000th career rebound, but the Tigers could not overcome turnover troubles in a 78-57 loss to Belmont Sunday afternoon at Auburn Arena.

Thompson became the fifth player at Auburn to surpass the 1,000-rebound mark for her career with her 13th board of the day. With 23 rebounds in the contest, Thompson now sits fourth in career rebounds with 1,010, passing Vickie Orr (1,006).

But Auburn (5-3), playing its third game in five days, turned the ball over a season-high 27 times, leading to 31 points for Belmont (4-2). The Tigers also saw the Bruins hit 11 3-pointers and shoot 50 percent from long range.

Thompson's effort was her second 20-point, 20-rebound game of the season; Auburn had only had five such games in program history heading into the year. Her 23 rebounds tied her career-high, which also ranks as the third-most in a single game in Auburn history. It was also her seventh straight double-double and 49th of her career as she continues to lead the nation in that category.

Redshirt sophomore Honesty Scott-Grayson also had her third straight strong performance with a career-high 18 points along with four rebounds, four assists and a team-leading three steals. Sania Wells added eight points, and Annie Hughes had seven.

The Tigers out-rebounded Belmont 47-30, but the Bruins controlled nearly every other statistical category. Auburn shot 37 percent (22-60) from the field and just 3-of-17 (18%) from 3-point range.

Auburn fell behind 26-14 after one quarter, thanks in large part to 10 turnovers in the first 10 minutes. The Tigers would get as close as eight points, but seemingly every time the Tigers would chip away, Belmont would answer with a big shot of its own. The Bruins led 45-28

Conley Chinn led four Bruins in double figures with 21 points while Destinee Wells added 15. Jamilyn Kinney added 11 steals.

#### Game 9: Dec. 31, 2020 LSU 56. Auburn 43 **Pete Maravich Assembly Center** Baton Rouge, La.

	es.		Total	3-Ptr FG-FGA		Ret			PF	TP			Blk	0	
22	Player														Mi
11	Romi Levy	f	4-12	0-2	0-0	4	7	11	2	8	2	5	1	5	3
14	Jala Jordan Sania Wells	f	1-10 0-5	0-5	1-2 0-0	1 0	3	4	2	3	0	1 2	1	0	1
02	Sania Wells Alaina Rice	9	2-6	1-1	0-0	4	1	5	3	5	2	4	0	1	2
22	H. Scott-Gravson	9	4-12	0-0	0-0	2	7	9	3	8	2	1	1	1	3
23	Alvcia Reese	9	0-0	0-0	2-2	0	1	1	0	2	0	0	0	0	3
00	Keya Patton		1-4	1-3	0-0	1	1	2	3	3	0	2	0	1	2
01	Annie Hughes		1-1	0-0	0-0	0	0	0	0	2	0	2	0	0	-
05	Aicha Coulibaly		4-8	1-3	3-4	2	3	5	1	12	0	1	0	0	-
13	Kira Lowery		0-0	0-0	0-0	0	0	0	0	0	0	2	0	0	- 1
30	M. Robinson-Nwagwu		0-0	0-0	0-0	0	0	0	1	0	0	2	1	0	1
30	Team		0-2	0-1	0-0	0	0	0	-	۳	0	2	-		- 1
	Totals		17-60	3-18	6-8	14	25	39	18	43	7	24	4	10	20
	Totals		117-00	3-10	0-0	1 14	23	ادد	10	45	,	27	-	10	20
1st	- FG %: 5-15 33.3% 2nd: 5 3FG %: 1-6 16.7% 1	-16 1-3	31.3%	3rd: 4-17 1-7	23.5%	4th:	3-12	2 2	5.0%	Game	17- 3-:	60	28.3% 16.7%		Deac ebo
	FT %: 3-4 75.0% 2	2-2	100.0%	1-2	50.0%		0-0		0.0%		6-	8	75.0%	К	200
00	Awa Trasi	f	2-6	FG-FGA 0-1	3-3	5	1	6	4	7	1	TO 0	Blk 0	1	
	Faustine Aifuwa Khayla Pointer Domonique Davis Rakell Spencer Jailin Cherry Tiara Young Sarah Shematsi Ajae Petty Karil Seay Sharna Ayres	f c g g	2-6 2-10 5-13 1-4 1-4 3-6 3-6 0-3 2-3 1-2 1-3		3-3 2-2 4-4 0-0 0-0 2-2 2-2 0-0 1-2 0-0 0-0	3 2 0 0 1 0 0 1 0 0	7 3 2 7 0 3 0 2 0	10 5 2 7 1 3 0 3 0	4 2 2 2 1 1 0 0 1 0	7 6 14 2 8 8 0 5 2	1 0 4 0 2 2 0 0 0 0			1 2 2 1 1 2 1 0 0	2 2 2 1 2 1
00 24 03 21 25 01 02 14 15 23	Faustine Aifuwa Khayla Pointer Domonique Davis Rakell Spencer Jailin Cherry Tiara Young Sarah Shematsi Ajae Petty Karli Seay	9 9	2-10 5-13 1-4 1-4 3-6 3-6 0-3 2-3 1-2	0-1 0-0 0-4 0-0 0-0 0-1 0-0 0-2 0-0	2-2 4-4 0-0 0-0 2-2 2-2 0-0 1-2 0-0	3 2 0 0 1 0 0 1 0	7 3 2 7 0 3 0 2 0	10 5 2 7 1 3 0 3	2 2 2 1 1 0 0 1 0	6 14 2 2 8 8 0 5 2	0 4 0 2 2 0 0 0 0	0 3 4 5 0 4 2 1 0	0 1 0 0 0 0 0 0	1 2 1 1 2 1 0 0	2 2 3 2 2 1 1 1 1
00 24 03 21 25 01 02 14 15 23 35	Faustine Affuwa Khayla Pointer Domonique Davis Rakell Spencer Jailin Cherry Tiara Young Sarah Shematsi Ajae Pettv Karil Seay Sharna Ayres Team Totals	g g g g g-2 1-2 1-2 J-No	2-10 5-13 1-4 1-4 3-6 0-3 2-3 1-2 1-3 21-60 38.5% 50.0% by Smith one.	0-1 0-0 0-4 0-0 0-1 0-0 0-1 0-2 0-0 0-1 0-9 3rd: 8-17 0-2 4-4	2-2 4-4 0-0 0-0 2-2 2-2 0-0 1-2 0-0 0-0 14-15	3 2 0 0 1 0 0 1 0 0 2 14	7 3 2 7 0 3 0 2 0 1 3 29 5-11 0-1 7-7	10 5 2 7 1 3 0 3 0 1 5 43	2 2 2 2 1 1 0 0 0 1 0 0 0 1 3 3 3 3 3 0 0 0 0 0	6 14 2 2 8 8 0 5 2 2	0 4 0 2 2 0 0 0 1	0 3 4 5 0 4 2 1 0 0 0	0 1 0 0 0 0 0 0 2 0	1 2 2 1 1 2 1 0 0 0	2 2 2 1 2 1 1
00 24 03 21 25 01 02 14 15 23 35 1st Office Tech	Faustine Affuwa Khayla Pointer Domonique Davis Khayla Pointer Jailin Cherry Tiara Young Sarah Shemats Alae Petty Karli Seay Starna Ayres Teal Totals	g g g g g-2 1-2 1-2 J-No	2-10 5-13 1-4 1-4 3-6 3-6 0-3 2-3 1-2 1-3 21-60 38.5% 50.0% by Smith one.	0-1 0-0 0-4 0-0 0-0 0-1 0-0 0-2 0-0 0-1 0-9 3rd: 8-17 4-4	2-2 4-4 0-0 0-0 2-2 2-2 0-0 1-2 0-0 0-0 14-15	3 2 0 0 1 0 0 1 0 0 2 14	7 3 2 7 0 3 0 2 0 1 3 29 5-11 0-1 7-7	10 5 2 7 1 3 0 3 0 1 5 43	2 2 2 1 1 0 0 0 1 0 0 0 1 3 3.3% 0.0%	6 14 2 2 8 8 0 5 2 2 2 Game	0 4 0 2 2 0 0 0 0 1 10 0: 21- 0- 14-	0 3 4 5 0 4 2 1 0 0 0 19	0 1 0 0 0 0 0 0 0 0 0 0 0 0 0 0 0 0 0 0	1 2 2 1 1 2 1 0 0 0	2 2 2 2 1 1 1 1 1 1 1 2 2 2 2 2 2 2 2 2
00 24 03 21 25 01 02 14 15 23 35 1st Office Tech	Faustine Affuwa Khayla Pointer Domonique Davis Rakell Spencer Jalim Cherry Titara Young Sarah Shemats Sarah Shemats Sarah Shemats Sarah Shemats Sarah Shemats Totala Totala Totala Totala Links Saf Each Agoja Teman Annical folia: Auburn-Hone LSD Jana Shemats Saf	g g g g g g-13 3-2 1-2 J-No	2-10 5-13 1-4 1-4 3-6 3-6 0-3 2-3 1-2 1-3 21-60 38.5% 50.0% by Smith one. 0. Aubur	0-1 0-0 0-4 0-0 0-0 0-1 0-0 0-2 0-0 0-1 0-9 3rd: 8-17 0-2 4-4	2-2 4-4 0-0 0-0 2-2 2-2 0-0 1-2 0-0 0-0 14-15	3 2 0 0 1 0 0 1 0 0 2 14	7 3 2 7 0 3 0 2 0 1 3 29 5-11 0-1 7-7	10 5 2 7 1 3 0 3 0 1 5 43	2 2 2 2 1 1 0 0 0 1 0 0 0 1 3 3 3 3 3 0 0 0 0 0	6 14 2 2 8 8 8 0 5 5 2 2 56 Game	0 4 0 2 2 0 0 0 0 0 1	0 3 4 5 0 4 2 1 0 0 0	0 1 0 0 0 0 0 0 0 0 2 0 0 0 3 3 335.0%	1 2 2 1 1 2 1 0 0 0 111 R	2 3 2 2 2 1 1 1 1 1 2 2 0 0 0 0 0 0 0 0 0 0
00 24 03 21 25 01 02 14 15 23 35 1st Office Tech	Faustine Affuwa Khayla Pointer Domonique Davis Rakell Spencer Jallin Cherry Jallin Cherry Sarah Shematsi Ajae Petty Karli Seay Sharna Ayres Team Team Tolan Team Team Team Tolan Team Team Team Tolan Team Team Team Team Team Team Team Team	g g g g g-2 1-2 1-2 J-No	2-10 5-13 1-4 1-4 3-6 3-6 0-3 2-3 1-2 1-3 21-60 38.5% 50.0% by Smith one.	0-1 0-0 0-4 0-0 0-1 0-0 0-1 0-2 0-0 0-1 0-9 3rd: 8-17 0-2 4-4	2-2 4-4 0-0 0-0 2-2 2-2 0-0 1-2 0-0 0-0 14-15	3 2 0 0 1 0 0 1 0 0 2 14	7 3 2 7 0 3 0 2 0 1 3 29 5-11 0-1 7-7	10 5 2 7 1 3 0 3 0 1 5 43	2 2 2 2 1 1 0 0 0 1 0 0 0 1 3 3.3%	6 14 2 2 8 8 8 0 5 5 2 2 56 Game	0 4 0 2 2 2 0 0 0 0 1 1 0 0 1 4 1 1 1 1 1 1 1 1 1 1	0 3 4 5 0 4 2 1 0 0 0 0	0 1 0 0 0 0 0 0 0 0 0 0 0 0 0 0 0 0 0 0	1 2 2 1 1 2 1 0 0 0 111 R	2 2 2 1 1 1 1 2 2 2 2 2 1 1 1 1 1 1 1 1

**BATON ROUGE, La.**-- Auburn got strong play from its freshmen in their first SEC road game, but second-half turnover troubles plagued Auburn in a 56-43 loss at LSU Thursday night.

Auburn (5-4, 0-1 SEC) led by eight at halftime and got a combined 20 points and 16 rebounds from freshmen Romi Levy and Aicha Coulibaly, but relentless pressure from LSU (3-4, 1-0) led to 24 turnovers that LSU converted into 22 points.

Coulibaly led Auburn with a career-high 12 points. Levy added eight points and a career-high 11 rebounds, along with 5 steals.

As a team, Auburn shot a season-low 28.3 percent from the field (17-60) and 3-of-18 (16.7%) from 3-point range. Auburn pulled down 39 rebounds to LSU's 43 and forced LSU into 19 turnovers.

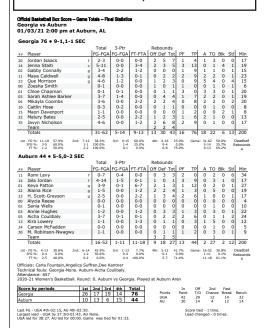
The Auburn rookies contributed more than half of the team's first-half points as Auburn took a 27-19 lead at the break. Levy had six points and nine rebounds in the opening half while Coulibaly had 10 points, including her first career 3-pointer. Auburn also forced LSU into 12 first-half turnovers.

But in the second half, Auburn struggled to get the ball across half court with 13 turnovers leading to 17 LSU points. A seven-point lead quickly turned into a two-point deficit late in the third quarter as Auburn went nearly six minutes without a basket, and LSU continued to turn up the pressure in the fourth as Auburn again struggled to score.

Auburn was without the services of leading scorer and rebounder Unique Thompson, who missed the game for medical reasons

Khayla Pointer led LSU with 14 points. Tiara Young and Jailin Cherry added eight apiece.

#### Game 10: Jan. 3, 2021 Georgia 76, Auburn 44 Auburn Arena Auburn, Ala.



**AUBURN**-- Georgia's size and depth were too much to overcome for the Auburn women's basketball team Sunday afternoon as the Tigers fell 76-44 to the Lady Bulldogs at Auburn Arena.

The Tigers (5-5, 0-2 SEC), without leading scorer and rebounder Unique Thompson for the second straight game, were unable to get much going on offense and turned the ball over a season-high 27 times. Georgia (9-1, 1-1) converted those turnovers into 26 points and had seven players score at least eight points in the game.

Junior Keya Patton was Auburn's only player in double figures with 12 points, going 6-of-7 at the free-throw line. Jala Jordan added nine points. Romi Levy added a career-best six steals, the most by an Auburn player this season. Alaina Rice and Honesty Scott-Grayson were the Tigers' top rebounders with four apiece.

Auburn shot 30.8 percent from the field (16-52) and hit just one 3-pointer on 11 tries. Georgia shot 50 percent on the day (31-62) and out-rebounded the Tigers 43-27.

Jenna Staiti led the Lady Bulldogs with 13 points and four blocks. Gabby Connally, Maya Caldwell, Que Morrison and Javyn Nicholson all added nine points; Nicholson was the Dawgs' top rebounder with eight.

#### Game 11: Jan. 7, 2021 Ole Miss 62, Auburn 58 The Pavilion at Ole Miss Oxford, Miss.

Au	burn 58 • 5-6,0-3 SEG	С													
			Total	3-Ptr			ounc								
0.0	Player			FG-FGA	FT-FTA	Off	Def 1		PF	TP		TO	Blk	Stl	Min
11	Romi Levy	f	6-10	1-5	0-0	0	4	4	3	13	2	0	0	2	33
14	Jala Jordan	f	2-5	0-3	0-2	1	3	4	3	4	1	1	0	0	27
01	Keya Patton	q	2-6	2-4	0-0	0	2	2	2	6	1	2	0	0	28
22	Alaina Rice	9	1-4	0-2	0-0	1	2	3	0	2	1	4	0	1	14
23	H. Scott-Grayson	q	9-16	3-5	2-2	1	4	5	4	23	2	4	0	3	30
00	Alycia Reese		0-2 1-4	0-2	0-0 2-2	0	0	0	0	0	1	0	0	0	11
02	Sania Wells			0-0				1	0	0	1				
03	Annie Hughes Aicha Coulibaly		0-0 2-6	0-0	0-0	0	1	2	1	4	1	1	0	2	12
			0-1	0-0	0-0	0	1	1	2	0	1	0	0	0	12
13	Kira Lowery M. Robinson-Nwagwu		0-1	0-0	2-2	0	0	0	0	2	6	2	0	3	14
30	Team		0-1	0-0	2"2	2	4	6	U	- 4	0	2	U	٥	1.
_	Totals	_	23-55	6-21	6-8	6		28	15	58	18	17	0	12	200
1st	3FG %: 0-6 0.0%	1-6	16.7%	3-6	50.0%		2-3	66	.7% .7%	-	: 23-	21 2	1.8%	В	
	3FG %: 0-6 0.0% FT %: 0-0 0.0% e Miss 62 • 7-1,1-1 SE	0-0	0.0%	2-4	50.0% 50.0%	Pol	4-4	100				21 2		R	
Ole	FT%: 0-0 0.0% e Miss 62 • 7-1,1-1 SE	0-0	0.0% Total	2-4 3-Ptr	50.0%		4-4 iound	66 100	.7% 1.0%	трІ	6-1	8 7	18.6% 15.0%		
Ole	FT %: 0-0 0.0%	0-0	0.0% Total	2-4	50.0%		4-4 lound Def 1	66 100	.7%	TP 25	6-1	21 2	18.6% 15.0%	Sti	ebour
	FT%: 0-0 0.0% e Miss 62 • 7-1,1-1 SE Player	ēC	Total	3-Ptr FG-FGA	50.0%	Off	4-4 lound Def 1	ds Tot	7% 10% PF		6-: 6-	TO	8.6% '5.0% Blk		ebour 1 Mir
<b>Ole</b>	e Miss 62 • 7-1,1-1 SE  Player  Shakira Austin	eC f	Total FG-FGA 10-17	3-Ptr FG-FGA 1-2	FT-FTA 4-5	Off 2	4-4 lound Def 1	ds Tot	7% 10% PF 2	25	6-: 6-: A 2	TO 2	8.6% 5.0% Blk	Stl 3	Mir 34
Ole	e Miss 62 • 7-1,1-1 SE  Player  Shakira Austin  Iyanla Kitchens	ō-ō EC	Total FG-FGA 10-17 3-4	3-Ptr FG-FGA 1-2 0-0	FT-FTA 4-5 0-2	Off 2	ound Def 1	ds Tot 10	PF 2 3	25 6	A 2	TO 2 2	8.6% 5.0% Blk 0	Sti 3 0	Mir 34 18 28
01e	e Miss 62 • 7-1,1-1 SE  Player Shakira Austin Iyanla Kitchens Mimi Reid	f f	Total FG-FGA 10-17 3-4 2-5	3-Ptr FG-FGA 1-2 0-0 1-1	50.0% FT-FTA 4-5 0-2 0-0	Off 2 1 0	4-4 Def 1 8 2 2 2 3	1s Tot 10 3 2 3	PF 2 3 1 0 0 0	25 6 5 7	A 2 1 6 6 2	TO 2 2 6 3 1	Blk 0 0 0 1	Stl 3 0 0 1 1 2	Mir 34
01e	e Miss 62 • 7-1,1-1 SE  Player  Shakira Austin  Iyanla Kitchens  Mimi Reid  Donnetta Johnson	f f g	Total FG-FGA 10-17 3-4 2-5 2-5	3-Ptr FG-FGA 1-2 0-0 1-1 0-1	FT-FTA 4-5 0-2 0-0 3-3	Off 2 1 0	8 2 2 3	1s Tot 10 3 2	PF 2 3 1 0	25 6 5 7 1	A 2 1 6	TO 2 2 6 3	Blk 0 0 0	Stl 3 0 0 1	Mir 34 18 28 34
00 32 02 03 21	FT %: 0-0 0.0%  a Miss 62 • 7-1,1-1 SE  Player  Shakira Austin  Iyanla Kitchens Mimi Reid  Donnetta Johnson  Taylor Smith  Valerie Nesbitt  Snudda Collins	f f g	0.0% Total FG-FGA 10-17 3-4 2-5 2-5 0-5 1-2 3-8	3-Ptr FG-FGA 1-2 0-0 1-1 0-1 0-1 0-0 3-7	FT-FTA 4-5 0-2 0-0 3-3 1-2	Off 2 1 0 0 1 0 0 0 0	8 2 2 3 1 0 7	1s Tot 10 3 2 3 2 0 7	PF 2 3 1 0 0 4	25 6 5 7 1 7 9	A 2 1 6 6 2 2	TO 2 2 6 3 1 2 1	Blk 0 0 0 1 0 0 3	Stl 3 0 0 1 2 3 0	Mir 34 18 28 34 23 18 30
00 ## 00 32 02 03 21 04	Frisc. 00 0.0%  e Miss 62 • 7-1,1-1 SE  Player  Shakira Austin Iyania Kitchens Mimi Reid Donnetta Johnson Taylor Smith Valerie Nesbitt Snudda Collins Tiya Douglas	f f g	0.0% Total FG-FGA 10-17 3-4 2-5 2-5 0-5 1-2	3-Ptr FG-FGA 1-2 0-0 1-1 0-1 0-1 0-0	50.0% FT-FTA 4-5 0-2 0-0 3-3 1-2 5-6	Off 2 1 0 0 1 0 0 0	8 2 2 3 1 0 7 1	ds Tot 10 3 2 3 2 0 7	PF 2 3 1 0 0 0	25 6 5 7 1	A 2 1 6 6 2 2	TO 2 2 6 3 1 2	Blk 0 0 0 1 0	Stl 3 0 0 1 2 3	Mir 34 18 28 34 23
01e ## 00 32 02 03 21 04 05	FT%: 0-0 0.0%  e Miss 62 • 7-1,1-1 SE  Player  Shakira Austin  Iyania Kitchens  Mimi Reid  Donnetta Johnson  Taylor Smith  Valerie Nesbitt  Snudda Collins  Tiya Douglas  Team	f f g	Total FG-FGA 10-17 3-4 2-5 2-5 0-5 1-2 3-8 1-3	3-Ptr FG-FGA 1-2 0-0 1-1 0-1 0-1 0-0 3-7 0-0	FT-FTA 4-5 0-2 0-0 3-3 1-2 5-6 0-0 0-0	Off 2 1 0 0 1 0 0 0 3	8 2 2 3 1 0 7 1 3	100 100 100 100 100 100 100 100 100 100	PF 2 3 1 0 0 0 4 1	25 6 5 7 1 7 9	A 2 1 6 6 2 2 0 0	TO 2 2 6 3 1 2 1 2	Blk 0 0 0 1 0 0 3	Stl 3 0 0 1 2 3 0 1	Mir 32 18 28 34 23 18 30
01e ## 00 32 02 03 21 04 05	Frisc. 00 0.0%  e Miss 62 • 7-1,1-1 SE  Player  Shakira Austin Iyania Kitchens Mimi Reid Donnetta Johnson Taylor Smith Valerie Nesbitt Snudda Collins Tiya Douglas	f f g	0.0% Total FG-FGA 10-17 3-4 2-5 2-5 0-5 1-2 3-8	3-Ptr FG-FGA 1-2 0-0 1-1 0-1 0-1 0-0 3-7	50.0% FT-FTA 4-5 0-2 0-0 3-3 1-2 5-6 0-0	Off 2 1 0 0 1 0 0 0	8 2 2 3 1 0 7 1 3	ds Tot 10 3 2 3 2 0 7	PF 2 3 1 0 0 4	25 6 5 7 1 7 9	A 2 1 6 6 2 2	TO 2 2 6 3 1 2 1	Blk 0 0 0 1 0 0 3	Stl 3 0 0 1 2 3 0	Min 34 18 28 34 2: 18 30 1!
000 32 02 03 21 04 05 25	Ff%: 0 0.0% b Miss 62 e 7-1,1-1 SE Player Shakira Austin Jyanla Kitchens Mimi Reid Donnetta Johnson Taylor Smith Valerie Nesbitt Srudda Collins Sudda Collins Totals Totals 10 % 6.12 50.0% 20d. 20d. 370 % 6.14 50.0% 20d. 20d.	f f g g g g 6-13 2-4 2-3	Total FG-FGA 10-17 3-4 2-5 2-5 0-5 1-2 3-8 1-3 22-49	3-Ptr FG-FGA 1-2 0-0 1-1 0-1 0-1 0-0 3-7 0-0 5-12	FT-FTA 4-5 0-2 0-0 3-3 1-2 5-6 0-0 0-0	Off 2 1 0 0 1 0 0 0 3	8 2 2 3 1 0 7 1 3 27	ds Fot 100 3 2 3 2 0 7 1 6 3 3 4	PF 2 3 1 0 0 0 4 1	25 6 5 7 1 7 9 2	A 2 1 6 6 2 2 0 0	TO 2 2 6 3 1 2 1 2 1 9 49 49 49 49	Blk 0 0 0 1 0 0 3	Stl 3 0 0 1 2 3 0 1 1 10	Mi 34 22 34 22 14 30 12 20 00 00 00 00 00 00 00 00 00 00 00 00
000 32 02 03 21 04 05 25	Ff Mc 0 0.0%  Miss 62 • 7-1,1-1 SE  Player  Shakira Austin  Iyania Kitchens  Shakira Austin  Iyania Kitchens  Dominetta  Johnson  Taylor Smith  Valerie Nesbitt  Snudda Collins  Tiya Douglas  Team  T	6-13 9 9 9	Total FG-FGA 10-17 3-4 2-5 2-5 1-2 3-8 1-3 22-49 46.2% 50.0% 66.7% Gina Cross-None.	3-Ptr FG-FGA 1-2 0-0 1-1 0-1 0-0 3-7 0-0 5-12 3rd: 7-16 1-2 1-1	FT-FTA 4-5 0-2 0-0 3-3 1-2 5-6 0-0 0-0 13-18 43.8% 50.0%	Off 2 1 0 0 1 0 0 3 7 4th:	4-4 sounce Def 1 8 2 2 3 1 0 7 1 3 27 3-8 0-2 8-12	ds Tot 10 3 2 3 2 0 7 1 6 3 3 4	PF 2 3 1 0 0 0 4 1 11 11 11 15%	25 6 5 7 1 7 9 2	A 2 1 6 6 2 2 0 0 0 19	TO 2 2 6 3 1 2 1 2 1 9 49 49 49 49	Bik 0 0 0 0 1 0 0 3 0	Stl 3 0 0 1 2 3 0 1 1 10	Miii 34 28 34 2: 18 30 1! 200 Deadth
000 32 02 03 21 04 05 25	Miss 62 o 7-1,1-1 SE  Player Shakira Austin Iyania Kitchens Iyania Kitchens Donnetta Johnson Taylor Smith Valerie Nesbitt Srudda Collins Tiyar Douglas Totals Light State Collins Tiyar Douglas Light State Collins Totals Light State Collins L	f f g g g g G-13 dorris le Mis	Total FG-FGA 10-17 3-4 2-5 0-5 1-2 3-8 1-3  22-49  46-2% 50.0% 66-7% Gina Cross-None.  0. Auburn 2nd 3rd 3rd	3-Ptr FG-FGA 1-2 0-0 1-1 0-1 0-1 0-0 3-7 0-0  5-12 3rd: 7-16 1-2 1-1 is	FT-FTA 4-5 0-2 0-0 3-3 1-2 5-6 0-0 0-0 13-18 43.8% 50.0%	Off 2 1 0 0 1 0 0 3 7 4th:	4-4 sound Def 1 8 2 2 3 1 0 7 1 3 27 3-8 6-2 8-12	ds Fot 10 3 2 3 2 0 7 1 6 3 3 4 3 3 7 6 6 6 6 6 6 6 6 6 6 6 6 6 6 6 6 6	PF 2 3 1 0 0 0 4 1 1 1 1 1 1 1 1 1 1 1 1 1 1 1	25 6 5 7 1 7 9 2 62 Game	A 2 1 6 6 2 2 0 0 19 13 13 13 13	TO 2 2 6 3 1 2 1 2 2 19 49 49 49 49 49 49 49 49 49 49 49 49 49	8.6% 5.0% 0 0 0 1 0 0 0 3 0 0 4 4.9% 11.7%	Sti 3 0 0 1 2 3 0 1 1 10 R	Mirr 34 18 28 34 23 18 30 15 200 Deadbebour 3
000 32 02 03 21 04 05 25 1st Office Atte	Miss 62 e 7-1,1-1 SE  Player Shakira Austin Iyania Kitchens Minn Reid Minn R	6-13 2-4 2-3 lorris, le Mis	Total FG-FGA 10-17 3-4 2-5 0-5 1-2 3-8 1-3 22-49 46.2% 66.7% Gina Cross-None. 0. Auburn	3-Ptr FG-FGA 1-2 0-0 1-1 0-1 0-1 0-0 3-7 0-0  5-12 3rd: 7-16 1-2 1-1 is	FT-FTA 4-5 0-2 0-0 3-3 1-2 5-6 0-0 0-0 13-18 43.8% 50.0%	Off 2 1 0 0 1 0 0 3 7 4th:	4-4 sounce Def 1 8 2 2 3 1 0 7 1 3 27 3-8 0-2 8-12	ds Fot 10 3 2 3 2 0 7 1 6 3 3 4 3 3 7 6 6 6 6 6 6 6 6 6 6 6 6 6 6 6 6 6	PF 2 3 1 0 0 0 4 1 1 11 1 1 1 1 1 1 1 1 1 1 1	25 6 5 7 1 7 9 2 62 Game	A 2 1 6 6 2 2 0 0 0 19 13 13	TO 2 2 6 3 1 2 1 2 1 9 49 49 49 122 4	8.6% 5.0% 0 0 0 1 0 0 0 3 0 0 4 4.9% 11.7%	Stil 3 0 0 1 2 3 0 1 1 10 IR	Mir 34 18 28 34 23 18 30 15 200 Deadb

**OXFORD, Miss.**-- Auburn sophomore Honesty Scott-Grayson scored a career-high 23 points, but the Tigers' best effort so far in SEC play came up just short in a 62-58 loss at Ole Miss Thursday night.

The Tigers trailed by as many as 12 points late in the third quarter, but opened the fourth on a 7-0 run and got within two in the final minute of the game. But Ole Miss made a pair of free throws in the closing seconds to secure the victory.

Scott-Grayson was 9-of-16 from the field and hit three times from 3-point range; she also led the Tigers with five rebounds and shared the team lead with three steals. Romi Levy added 13 points, and Morgan Robinson-Nwagwu equaled Scott-Grayson's steals total with three of her own.

As a team, Auburn shot 41.8 percent (23-55) and was 6-of-21 from 3-point range (28.6%). But the fourth quarter saw the Tigers hit 8-of-12 shots as they nearly completed the comeback. Ole Miss outrebounded Auburn 34-28, but the Tigers turned 19 Rebel turnovers into 17 points, their best showing in the turnover department in SEC play.

A slow start saw Ole Miss take a 16-8 lead after one, but the Tigers never led the Rebels pull away; it was 32-23 at the half. Auburn then made three straight 3-pointers in the third to pull within four, but the Rebels ended the quarter on an 8-0 run to take a 12-point lead to the fourth. Auburn answered with a 7-0 run to start the final period, but Ole Miss got its lead back up to 10 at 59-49 with 3:13 to play. But over the next two-and-a-half minutes, Auburn got a 3-pointer from Scott-Grayson, a layup from Aicha Coulibaly, and a pair of jumpers from Scott-Grayson and Levy for a 9-1 run to get within two at 60-58 with 39 seconds to play. But the Tigers were unable to force another Rebel turnover, and a foul under the basket gave Ole Miss two clinching free throws with 14 seconds left.

Shakira Austin led Ole Miss with 25 points and 10 rebounds. The Rebels shot 44.9 percent for the game and went 13-for-18 at the free-throw line.

Game 12: Jan. 17, 2021 Florida 68, Auburn 54 Stephen C. O'Connell Center Gainesville, Fla.

AU	burn 54 • 5-7,0-4 SE		Total	3-Ptr		0-6	nun								
	Diamen			J-Ptr FG-FGA	ler eral				PF	TP			Blk	Stl	Min
22	Player	-	1-10	0-6	0-0	011	3	3	1	2	1	0	O IK	0	23
11 20	Romi Levy Unique Thompson	f	6-14	0-6	2-2	7	7	14	4	14	4	1	1	2	33
03	Annie Hughes		2-10	1-5	1-2	1	2	3	1	6	1	0	0	1	31
23	H. Scott-Grayson	9	6-14	2-5	4-4	1	4	5	1	18	2	1	0	2	30
30	M. Robinson-Nwagwu	9	2-6	1-3	4-5	1	2	3	2	9	2	6	0	1	31
02	Sania Wells	4	2-11	0-2	1-2	2	3	5	1	5	0	2	0	1	26
05	Aicha Coulibaly		0-1	0-1	0-0	1	0	1	0	0	0	2	2	1	17
14	Jala Jordan		0-2	0-1	0-0	0	1	1	1	0	0	1	0	0	7
24	Carsen McFadden		0-0	0-0	0-0	1	0	1	0	0	0	0	0	0	2
	Team					6	2	8							
	Totals		19-68	4-23	12-15	20	24	44	11	54	10	13	3	8	200
1st	- FG %: 3-17 17.6% 2nd: 3FG %: 0-6 0.0% FT %: 2-2 100.0%	4-19 1-6 4-4	21.1% 16.7% 100.0%	3rd: 6-17 3-7 2-4	35.3% 42.9% 50.0%	4th:	6-15 0-4 4-5		0.0% 0.0% 0.0%	Game	19- 4-2 12-	23 :	27.9% 17.4% 30.0%		Deadbai lebound 2
et.		_													
riu	orida 68 • 8-6,1-5 SE	C	Total	3-Ptr		Ret	oun	ds							
		C		3-Ptr FG-FGA	FT-FTA				PF	те	А	то	Blk	Stl	Min
	Player Faith Dut	c f			FT-FTA				PF 2	TP 8	A 0	TO 1	Blk 0	Stl 0	Min 21
## 25	Player		FG-FGA	FG-FGA		Off	Def 1	Tot							
## 25 01	Player Faith Dut Kiara Smith Lavender Briggs	f	FG-FGA 4-5	FG-FGA 0-0 1-3 2-5	0-0	Off 1 3 1	Def 1 10 2	Tot 2 13 3	2 0 1	8 22 18	0	1 3 0	0	0 5 0	21 35 39
25 01 03 14	Player Faith Dut Kiara Smith Lavender Briggs Kristina Moore	f 9 9	FG-FGA 4-5 9-14 6-17 0-5	0-0 1-3 2-5 0-3	0-0 3-3 4-5 2-2	Off 1 3 1	Def 1 10 2 2	Tot 2 13 3 2	2 0 1 3	8 22 18 2	0 4 3 1	1 3 0 1	0 0 0	0 5 0	21 35 39 15
25 01 03 14 15	Player Faith Dut Kiara Smith Lavender Briggs Kristina Moore Nina Rickards	f g	FG-FGA 4-5 9-14 6-17 0-5 2-6	FG-FGA 0-0 1-3 2-5 0-3 2-4	0-0 3-3 4-5 2-2 0-0	Off 1 3 1 0 2	Def 1 10 2 2 2 5	Tot 2 13 3 2 7	2 0 1 3 4	8 22 18 2 6	0 4 3 1	1 3 0 1 2	0 0 0 0	0 5 0 0	21 35 39 15 30
25 01 03 14 15	Player Faith Dut Kiara Smith Lavender Briggs Kristina Moore Nina Rickards Danielle Rainey	f 9 9	FG-FGA 4-5 9-14 6-17 0-5 2-6 2-3	FG-FGA 0-0 1-3 2-5 0-3 2-4 1-2	0-0 3-3 4-5 2-2 0-0 0-0	Off 1 3 1 0 2	Def 1 10 2 2 5 0	Tot 2 13 3 2 7	2 0 1 3 4	8 22 18 2 6 5	0 4 3 1 1	1 3 0 1 2	0 0 0 0 1	0 5 0 0 1	21 35 39 15 30 6
25 01 03 14 15 10	Player Faith Dut Kiara Smith Lavender Briggs Kristina Moore Nina Rickards Danielle Rainey Jordyn Merritt	f 9 9	FG-FGA 4-5 9-14 6-17 0-5 2-6 2-3 1-5	FG-FGA 0-0 1-3 2-5 0-3 2-4 1-2 0-2	0-0 3-3 4-5 2-2 0-0 0-0 1-2	Off 1 3 1 0 2 0 3	Def 1 10 2 2 5 0 5	Tot 2 13 3 2 7 0 8	2 0 1 3 4 1	8 22 18 2 6 5 3	0 4 3 1 1 0	1 3 0 1 2 1 0	0 0 0 0 1	0 5 0 0 1 0	21 35 39 15 30 6 22
25 01 03 14 15 10 12	Player Faith Dut Kiara Smith Lavender Briggs Kristina Moore Nina Rickards Danielle Rainey Jordyn Merritt Floor Toonders	f 9 9	FG-FGA 4-5 9-14 6-17 0-5 2-6 2-3 1-5 0-1	FG-FGA 0-0 1-3 2-5 0-3 2-4 1-2 0-2 0-0	0-0 3-3 4-5 2-2 0-0 0-0 1-2 1-2	Off 1 3 1 0 2 0 3 0	Def 1 10 2 2 5 0 5	Tot 2 13 3 2 7 0 8 2	2 0 1 3 4 1 1 2	8 22 18 2 6 5 3	0 4 3 1 1 0 1 2	1 3 0 1 2 1 0 2	0 0 0 0 1 0 0	0 5 0 0 1 0 0 2	21 35 39 15 30 6 22 22
25 01 03 14 15 10 12 13	Player Faith Dut Kiara Smith Lavender Briggs Kristina Moore Nina Rickards Danielle Rainey Jordyn Merritt Floor Toonders Brynn Farrell	f 9 9	FG-FGA 4-5 9-14 6-17 0-5 2-6 2-3 1-5 0-1 0-0	FG-FGA 0-0 1-3 2-5 0-3 2-4 1-2 0-2 0-0 0-0	0-0 3-3 4-5 2-2 0-0 0-0 1-2 1-2 0-0	Off 1 3 1 0 2 0 3 0 0 0	Def 1 10 2 2 5 0 5 2	Tot 2 13 3 2 7 0 8 2	2 0 1 3 4 1 1 2 0	8 22 18 2 6 5 3 1	0 4 3 1 1 0 1 2 0	1 3 0 1 2 1 0 2	0 0 0 0 1	0 5 0 0 1 0 0 2	21 35 39 15 30 6 22 22 2
25 01 03 14 15 10 12 13	Player Faith Dut Kiara Smith Lavender Briggs Kristina Moore Nina Rickards Danielle Rainey Jordyn Merritt Floor Toonders Brynn Farrell Yasmeen Chang	f 9 9	FG-FGA 4-5 9-14 6-17 0-5 2-6 2-3 1-5 0-1	FG-FGA 0-0 1-3 2-5 0-3 2-4 1-2 0-2 0-0	0-0 3-3 4-5 2-2 0-0 0-0 1-2 1-2	Off 1 3 1 0 2 0 3 0 0 0 0	Def 1 10 2 2 5 0 5 2 0 2	Tot 2 13 3 2 7 0 8 2 0 2	2 0 1 3 4 1 1 2	8 22 18 2 6 5 3	0 4 3 1 1 0 1 2	1 3 0 1 2 1 0 2	0 0 0 0 1 0 0	0 5 0 0 1 0 0 2	21 35 39 15 30 6 22 22
## 25 01 03 14 15 10 12 13 22 24	Player Faith Dut Kiara Smith Lavender Briggs Kristina Moore Nina Rickards Danielle Rainey Jordyn Merritt Floor Toonders Brynn Farrell	f 9 9	FG-FGA 4-5 9-14 6-17 0-5 2-6 2-3 1-5 0-1 0-0	FG-FGA 0-0 1-3 2-5 0-3 2-4 1-2 0-2 0-0 0-0	0-0 3-3 4-5 2-2 0-0 0-0 1-2 1-2 0-0	Off 1 3 1 0 2 0 3 0 0 0 0	Def 1 10 2 2 5 0 5 2	Tot 2 13 3 2 7 0 8 2	2 0 1 3 4 1 1 2 0	8 22 18 2 6 5 3 1 0 3	0 4 3 1 1 0 1 2 0	1 3 0 1 2 1 0 2 1	0 0 0 0 1 0 0	0 5 0 0 1 0 0 2	21 35 39 15 30 6 22 22 2 8
25 01 03 14 15 10 12 13 22 24	Player Faith Dut Kiara Smith Lavender Briggs Kristina Moore Nina Rickards Danielle Rainey Jordyn Merritt Floor Toonders Brynn Farrell Yasmeen Chang Team Totals	f 9 9	FG-FGA 4-5 9-14 6-17 0-5 2-6 2-3 1-5 0-1 0-0 1-3	FG-FGA 0-0 1-3 2-5 0-3 2-4 1-2 0-2 0-0 0-0 1-3	0-0 3-3 4-5 2-2 0-0 0-0 1-2 1-2 0-0 0-0	Off 1 3 1 0 2 0 3 0 0 0 1 11	Def 1 10 2 2 5 0 5 2 0 2	Tot 2 13 3 2 7 0 8 2 0 2 2 41 5 10 10 10 10 10 10 10 10 10 10 10 10 10	2 0 1 3 4 1 1 2 0 2	8 22 18 2 6 5 3 1 0 3	0 4 3 1 1 0 1 2 0	1 3 0 1 2 1 0 2 1 1 1	0 0 0 0 1 0 0 0 0	0 5 0 0 1 0 0 2 0 1	21 35 39 15 30 6 22 22 2 8 200 Deadba
25 01 03 14 15 10 12 13 22 24 1st Dffic Tech	Player Faith Dut Faith Surface Frequency Faith Surface Frequency Kiras Rindra Surface Jordyn Merritt Floor Toorders Brynn Farrel 10041 50 50 50 50 50 50 50 50 50 50 50 50 50	f g g g g g g g g g S-17 2-7 2-3 v Ove	FG-FGA 4-5 9-14 6-17 0-5 2-6 2-3 1-5 0-1 0-0 1-3 25-59 29.4% 66.7% ostreet,La-None.	FG-FGA 0-0 1-3 2-5 0-3 2-4 1-2 0-0 0-0 1-3 7-22 3rd: 6-14 2-6 1-2 ura Morri	0-0 3-3 4-5 2-2 0-0 0-0 1-2 1-2 0-0 0-0 11-14 42.9% 50.0%	Off 1 3 1 0 2 0 3 0 0 0 1 11 4th:	Def 1 10 2 2 5 0 5 2 0 2 1 30	Tot 2 13 3 2 7 0 8 2 0 2 2 41 5 100 8 8	2 0 1 3 4 1 1 2 0 2	8 22 18 2 6 5 3 1 0 3 68 Games	0 4 3 1 1 0 1 2 0 0 0	1 3 0 1 2 1 0 2 1 1 1 1 1 2 1 1 1 1 2 1 1	0 0 0 0 0 1 0 0 0 0 0 0 0 1 1 1 1 2 2 4 8 1 8 1 8 1 8 1 8 1 8 1 8 1 8 1 8 1 8	0 5 0 0 1 0 0 2 0 1	21 35 39 15 30 6 22 22 2 8 200
25 01 03 14 15 10 12 13 22 24 1st Dfffic Tech Atte 2020	Player Faith Dut Kiara Smith Lavender Briggs Kristina Moore Nina Rickards Danielle Rainey Jordyn Merritt Parent Brynn Farrell Yasmeen Chang Team Totals 10.65 % 6.17 42.1% 200: 71.76 % 6.10.10.00 % 200: 71.76 % 1.10.00 % 200: 71.76 % 1.10.00 % 200: 71.76 % 1.10.00 % 200: 71.76 % 1.10.00 % 200: 71.76 % 1.10.00 % 200: 71.76 % 1.10.00 % 200: 71.76 % 1.10.00 % 200: 71.76 % 1.10.00 % 200: 71.76 % 1.10.00 % 200: 71.76 % 1.10.00 % 200: 71.76 % 1.10.00 % 200: 71.76 % 1.10.00 % 200: 71.76 % 1.10.00 % 200: 71.76 % 1.10.00 % 200: 71.76 % 1.10.00 % 200: 71.76 % 1.10.00 % 200: 71.76 % 1.10.00 % 200: 71.76 % 1.10.00 % 200: 71.76 % 1.10.00 % 200: 71.76 % 1.10.00 % 200: 71.76 % 1.10.00 % 200: 71.76 % 1.10.00 % 200: 71.76 % 1.10.00 % 200: 71.76 % 1.10.00 % 200: 71.76 % 1.10.00 % 200: 71.76 % 1.10.00 % 200: 71.76 % 1.10.00 % 200: 71.76 % 1.10.00 % 200: 71.76 % 1.10.00 % 200: 71.76 % 1.10.00 % 200: 71.76 % 1.10.00 % 200: 71.76 % 1.10.00 % 200: 71.76 % 1.10.00 % 200: 71.76 % 1.10.00 % 200: 71.76 % 1.10.00 % 200: 71.76 % 1.10.00 % 200: 71.76 % 1.10.00 % 200: 71.76 % 1.10.00 % 200: 71.76 % 1.10.00 % 200: 71.76 % 1.10.00 % 200: 71.76 % 1.10.00 % 200: 71.76 % 1.10.00 % 200: 71.76 % 1.10.00 % 200: 71.76 % 1.10.00 % 200: 71.76 % 1.10.00 % 200: 71.76 % 1.10.00 % 200: 71.76 % 1.10.00 % 200: 71.76 % 1.10.00 % 200: 71.76 % 1.10.00 % 200: 71.76 % 1.10.00 % 200: 71.76 % 1.10.00 % 200: 71.76 % 1.10.00 % 200: 71.76 % 1.10.00 % 200: 71.76 % 1.10.00 % 200: 71.76 % 1.10.00 % 200: 71.76 % 1.10.00 % 200: 71.76 % 1.10.00 % 200: 71.76 % 1.10.00 % 200: 71.76 % 1.10.00 % 200: 71.76 % 1.10.00 % 200: 71.76 % 1.10.00 % 200: 71.76 % 1.10.00 % 200: 71.76 % 1.10.00 % 200: 71.76 % 1.10.00 % 200: 71.76 % 1.10.00 % 200: 71.76 % 1.10.00 % 200: 71.76 % 1.10.00 % 200: 71.76 % 1.10.00 % 200: 71.76 % 1.10.00 % 200: 71.76 % 1.10.00 % 200: 71.76 % 1.10.00 % 200: 71.76 % 1.10.00 % 200: 71.76 % 1.10.00 % 200: 71.76 % 1.10.00 % 200: 71.76 % 1.10.00 % 200: 71.76 % 1.10.00 % 200: 71.76 % 1.10.00 % 200: 71.76 % 1.10.00 % 200: 71.76 % 1.10.00 % 200: 71.76 % 1.10.00 % 200: 71.7	f g g g g g g g g 5-17 2-7 2-3 v Ove	FG-FGA 4-5 9-14 6-17 0-5 2-6 2-3 1-5 0-0 1-3 25-59 29.4% 66.7% street,La-None.	FG-FGA 0-0 1-3 2-5 0-3 2-4 1-2 0-2 0-0 0-0 1-3 7-22 3rd: 6-14 2-6 1-2 ura Morri	0-0 3-3 4-5 2-2 0-0 0-0 1-2 1-2 0-0 0-0 11-14 42.9% 33.3% 50.0%	Off 1 3 1 0 2 0 3 0 0 0 1 11 4th:	Def 1 10 2 2 5 0 5 2 0 2 1 30	Tot 2 13 3 2 7 0 8 2 0 2 2 41 5-100 8 8 2 100 8 8 2 100 8 8 2 100 8 8 2 100 8 8 2 100 8 8 2 100 8 8 2 100 8 8 2 100 8 8 2 100 8 8 2 100 8 8 2 100 8 8 2 100 8 8 2 100 8 8 2 100 8 8 2 100 8 8 2 100 8 8 2 100 8 8 2 100 8 8 2 100 8 8 2 100 8 8 2 100 8 8 2 100 8 8 2 100 8 8 2 100 8 100 8 100 8 100 8 100 8 100 8 100 8 100 8 100 8 100 8 100 8 100 8 100 8 100 8 100 8 100 8 100 8 100 8 100 8 100 8 100 8 100 8 100 8 100 8 100 8 100 8 100 8 100 8 100 8 100 8 100 8 100 8 100 8 100 8 100 8 100 8 100 8 100 8 100 8 100 8 100 8 100 8 100 8 100 8 100 8 100 8 100 8 100 8 100 8 100 8 100 8 100 8 100 8 100 8 100 8 100 8 100 8 100 8 100 8 100 8 100 8 100 8 100 8 100 8 100 8 100 8 100 8 100 8 100 8 100 8 100 8 100 8 100 8 100 8 100 8 100 8 100 8 100 8 100 8 100 8 100 8 100 8 100 8 100 8 100 8 100 8 100 8 100 8 100 8 100 8 100 8 100 8 100 8 100 8 100 8 100 8 100 8 100 8 100 8 100 8 100 8 100 8 100 8 100 8 100 8 100 8 100 8 100 8 100 8 100 8 100 8 100 8 100 8 100 8 100 8 100 8 100 8 100 8 100 8 100 8 100 8 100 8 100 8 100 8 100 8 100 8 100 8 100 8 100 8 100 8 100 8 100 8 100 8 100 8 100 8 100 8 100 8 100 8 100 8 100 8 100 8 100 8 100 8 100 8 100 8 100 8 100 8 100 8 100 8 100 8 100 8 100 8 100 8 100 8 100 8 100 8 100 8 100 8 100 8 100 8 100 8 100 8 100 8 100 8 100 8 100 8 100 8 100 8 100 8 100 8 100 8 100 8 100 8 100 8 100 8 100 8 100 8 100 8 100 8 100 8 100 8 100 8 100 8 100 8 100 8 100 8 100 8 100 8 100 8 100 8 100 8 100 8 100 8 100 8 100 8 100 8 100 8 100 8 100 8 100 8 100 8 100 8 100 8 100 8 100 8 100 8 100 8 100 8 100 8 100 8 100 8 100 8 100 8 100 8 100 8 100 8 100 8 100 8 100 8 100 8 100 8 100 8 100 8 100 8 100 8 100 8 100 8 100 8 100 8 100 8 100 8 100 8 100 8 100 8 100 8 100 8 100 8 100 8 100 8 100 8 100 8 100 8 100 8 100 8 100 8 100 8 100 8 100 8 100 8 100 8 100 8 100 8 100 8 100 8 100 8 100 8 100 8 100 8 100 8 100 8 100 8 100 8 100 8 100 8 100 8 100 8 100 8 100 8 100 8 100 8 100 8 100 8 100 8 100 8 100 8 100 8 100 8 100 8 100 8 100 8 100 8 100 8 100 8 100 8 100 8 100 8 100 8 100 8 100 8 100 8 100 8 100 8 100 8 100 8 100 8 100	2 0 1 3 4 1 1 2 0 2	8 22 18 2 6 5 3 1 0 3	0 4 3 1 1 0 1 2 0 0 0	1 3 0 1 2 1 0 2 1 1 1 1 1 1 2 1 1 1 1 1 2 1 1 1 1	0 0 0 0 1 0 0 0 0 0	0 5 0 0 1 0 0 2 0 1	21 35 39 15 30 6 22 22 2 8 200 Deadba

**GAINESVILLE, Fla.**-- A shorthanded Auburn women's basketball team stayed within striking distance of Florida throughout, but the Tigers could not overcome a poor shooting first half in a 68-54 loss Sunday at the O'Connell Center.

The Tigers traveled just eight scholarship players and one walk-on to Florida after a week that saw two games postponed due to COVID-19 protocols. But despite trailing by as many as 18 in the third quarter, Auburn cut the deficit to as few as seven midway through the fourth.

Unique Thompson, playing for the first time in four weeks, picked up where she left off with her eighth double-double of the season, posting 14 points and 14 rebounds. She also led Auburn with four assists and shared the team lead with two steals. Honesty Scott-Grayson led the Tigers with 18 points, and Morgan Robinson-Nwagwu added a career-high nine points in her first collegiate start.

Despite numerous good looks at the basket, the Tigers shot a season-low 27.9 percent from the field (19-68) while Florida was 25-of-59 (42.4%). The Tigers' defense came up big, especially in the second half, turning 12 Florida turnovers into 20 points. But despite out-rebounding the Gators 44-41, including 20 offensive rebounds, Auburn was only able to eke out two second-chance points.

The Tigers trailed 21-8 after one quarter, but the final 30 minutes only saw the Gators outscore Auburn by one point. It was 35-21 at halftime, but Auburn opened up the third quarter on an 8-0 run to cut it to a six-point game. Auburn, however, would get no closer.

Kiara Smith led Florida with 22 points and 13 rebounds, and Lavender Briggs added 18 points.

#### Game 13: Jan. 21, 2021 #12 Kentucky 76, Auburn 71 Auburn Arena Auburn, Ala.

## 

**AUBURN**-- Auburn battled the nation's 12th-ranked team for a full 40 minutes Thursday night, but a late rally fell just short in a 76-71 loss to No. 12 Kentucky at Auburn Arena.

The Tigers got 22 points from senior Unique Thompson – 13 of them in the fourth quarter – and never let the Wildcats out of their sights in Auburn's most complete effort so far in SEC play.

Auburn was nearly at full strength with 12 players dressed for Thursday's game, and the added depth was readily apparent as the Tigers' bench scored 27 points, their most since dropping 29 against North Florida on Dec. 17

Thompson led all scorers with 22 points and picked up her ninth straight double-double with 10 rebounds as well. Jala Jordan had her best performance in SEC play with 11 points, and Honesty Scott-Grayson added 10 points and eight rebounds. Romi Levy contributed a career-high seven assists, the most by an Auburn player this year, along with five points and four rebounds.

Auburn shot 40 percent from the field (27-68) and hit five 3-pointers, in addition to going 12-of-16 at the freethrow line. The Tigers forced Kentucky into 15 turnovers, converting those into 16 points, and Auburn out-rebounded the Wildcats 41-38. Auburn scored 38 of its 71 points in the paint and turned 17 offensive rebounds into 12 second-chance points.

Kentucky, however, had the hot hand early, finishing at 47 percent for the game (28-59), including 10 3-pointers that proved to be the difference.

The teams traded leads throughout the first quarter with Kentucky going on an 11-3 run late that gave the Wildcats a 22-17 lead after 10 minutes. The lead grew to as many as 11, but Auburn cut it to eight at the half, holding UK to just one bucket in the final 2:30 of the half to make it 40-32 at the break.

Kentucky's lead grew as large as 14 in the third quarter, but Thompson took over in the fourth, willing Auburn back into the ballgame with a personal 5-0 run over a 30-second stretch to cut a 10-point deficit to 72-67 with just over a minute to play.

#### Game 14: Jan. 24, 2021 Alabama 67, Auburn 55 Coleman Coliseum Tuscaloosa, Ala.

Au	del Besketbell Box Score – G burn vs Alabama /24/21 1:00 pm at T				28										
	burn 55 • 5-9.0-6 SE		110050, 1												
Au	Duin 33 • 3-9,0-0 31		Total	3-Ptr		Pol	bounc	te							
	Player			FG-FGA	CT.CTA				PF	TP	l a	то	Blk	Stl	Min
11	Romi Levv	f	4-7	0-1	0-0	2	1	3	1	8	1	1	0	1	25
20	Unique Thompson	f	5-10	0-0	0-0	2		10	2	10	ñ	1	0	0	28
03	Annie Hughes	9	0-0	0-0	0-0	2	1	3	0	0	1	1	1	0	17
23	H. Scott-Gravson	9	5-16	0-4	7-8	ő	3	3	1	17	4	1	Ô	5	34
30	M. Robinson-Nwagwu	9	0-2	0-1	0-0	0	1	1	Ô	0	1	1	0	0	12
00	Alycia Reese	9	1-6	1-5	0-0	1	0	1	3	3	ñ	1	0	1	20
02	Sania Wells		0-4	0-1	0-0	0	2	2	1	0	0	1	0	0	9
05	Aicha Coulibaly		0-2	0-1	0-0	0	3	3	3	ő	n	2	0	0	13
13	Kira Lowery		0-0	0-0	0-0	0	1	1	1	0	1	1	0	1	5
14	Jala Jordan		3-6	2-3	0-0	0	2	2	2	8	3	3	1	1	14
22	Alaina Rice		4-9	1-3	0-0	1	1	2	1	9	2	2	0	2	23
	Team		1 '	1 3		6	1	7	-		ı ~	-		-	
_	Totals		22-62	4-19	7-8	14	24	38	15	55	13	15	2	11	200
1st	- FG %: 6-13 46.2% 2nd: 3FG %: 2-6 33.3% FT %: 0-0 0.0%	2-15 0-5 4-4	13.3% 0.0% 100.0%	3rd: 6-17 1-4 3-4	35.3% 25.0% 75.0%	4th	8-17 1-4 0-0	25	7.1% 5.0% 0.0%	Gam	e: 22- 4- 7-	19	35.5% 21.1% 87.5%		Deadba Reboun
Ala	abama 67 • 12-2,5-2	SEC													
			Total	3-Ptr		Re	bounc	ds .							
**	Player		FG-FGA	FG-FGA	FT-FTA	Off	Def 1	Γot	PF	TP	Α	TO	Blk	Stl	Min
22	Ariyah Copeland	f	8-13	0-0	3-4	2	3	5	1	19	0	0	1	1	34
40	Jasmine Walker	f	7-17	3-7	0-0	2	7	9	1	17	3	1	1	1	39
01	Megan Abrams	g	2-7	0-3	2-3	0	7	7	2	6	3	7	0	0	37
03	Jordan Lewis	9	7-13	2-5	3-3	1	7	8	0	19	8	3	0	1	40
05	Hannah Barber	g	2-6	2-6	0-0	0	1	1	2	6	2	3	0	1	36
11	Destiny Rice		0-0	0-0	0-0	0	0	0	0	0	0	0	0	0	4
12	Allie Craig Cruce		0-0	0-0	0-0	1	0	1	2	0	0	0	0	1	6
15	Myra Gordon		0-0	0-0	0-0	0	0	0	0	0	0	0	0	0	1
24	De'Sha Benjamin		0-0	0-0	0-0	0	0	0	1	0	0	0	0	0	3
_	Team					1	1	2							
	Totals		26-56	7-21	8-10	7		33	9	67	16	14	2	5	
1st	- FG %: 9-14 64.3% 2nd: 3FG %: 2-5 40.0% FT %: 1-1 100.0%	3-13 1-7 3-3	23.1% 14.3% 100.0%	3rd: 6-15 1-4 1-2	40.0% 25.0% 50.0%	4th	8-14 3-5 3-4	61	7.1% 0.0% 5.0%	Gam	e: 26- 7- 8-	21	46.4% 33.3% 80.0%	. 8	Deadba Rebound 1
Tech	cials: Pualani Spurlock-Wels nnical fouls: Auburn-None. A ndance: 922			en,Gina C	ross										
	ndance: 922 0-21 Women's Basketball. R	ound:	0. Alabar	na vs Aut	urn. Play	ed at	Colen	nan	Col						
	re by periods	1st	2nd 3rd		Total				In	c		2nd		ast	
Aut	urn	14	8 16		55		Points	5	Paint 30		10 C	hanc 12		eak 3	Bench 20
Ala	bama	21	10 14	22	67		BAMA	L	36		2	7		9	0
Larg	FG - AU 4th-00:04, BAMA 4th- est lead - AU None, BAMA by 1 ed for 00:00, BAMA led for 39:	4 3rd-l	04:31.	nd for 00:2	5.						ied - i				

**TUSCALOOSA**-- Auburn's Honesty Scott-Grayson scored 17 points, but Alabama started fast and pulled away late for a 67-55 women's basketball win Sunday afternoon at Coleman Coliseum.

The Tigers once again dug themselves an early hole, fought back to keep within striking distance, but could not finish off the comeback in the first of two meetings with the Crimson Tide this season.

Scott-Grayson's 17 points included a 7-for-8 day at the free throw line; she was the only Auburn player to attempt a free throw in the game. She also led the Tigers with four assists and matched a career-high with five steals. Unique Thompson picked up her 10th straight double-double and 52nd of her career with 10 points and 10 rebounds on the day. Alaina Rice matched a season-high with nine points, and Jala Jordan and Romi Levy added eight apiece.

Shots would not fall for the Tigers early as Auburn finished the day at 35 percent from the floor (22-62) and just 4-of-19 on 3-pointers (21%). Alabama, meanwhile, hit 26-of-56 from the floor (46%) and knocked down seven treys. Auburn out-rebounded Alabama 38-33 and turned 14 offensive rebounds into 12 second-chance points, and the Tigers got 20 points off their bench.

Alabama hit six of its first seven shots to jump out to an 11-0 lead, but the Tigers righted the ship and got within seven after one quarter, 21-14. It would get as close as a two-point game at 24-22 late in the second quarter before the Tide finished the period on 7-0 run to take a 31-22 lead at the break.

An 8-2 Auburn run to close the third quarter cut the Alabama lead to 45-38, and buckets from Jordan and Scott-Grayson got Auburn within four at 49-45. But moments later, a foul on a made layup at the other end, an offensive rebound and a corner 3-pointer from Jasmine Walker gave Alabama a five-point possession and a nine-point lead.

#### Game 15: Jan. 28, 2021 #8 Texas A&M 84, Auburn 69 Auburn Arena Auburn, Ala.

Te	xas A&M 84 • 15-1,6-1 S													
		Total	3-Ptr FG-FGA			boun Def			TP	١.				
0.0	Player											Blk		Mi 3
31	N'dea Jones f	11-14	0-0	1-3	4	8	12	2	23	1	2	1	5	
40	Ciera Johnson c	5-9	0-0	4-4	3	6	9	2	14	2	1	0	0	3
02	Aaliyah Wilson 9	1-5	1-3	0-0	1	5	6	3	3	3	3	0	0	1
05	Jordan Nixon g	2-6	2-3	1-2	0	1	1	2	7	0	2	0	0	2
11	Kayla Wells g	3-7	0-2	6-7	0	0	0	2	12	5	1	0	1	3
00	Ella Tofaeono	0-0	0-0	0-0	0	0	0	0	0	0	0	0	0	
01	Zaay Green	2-5	0-1	0-0	0	1	1	0	4	0	1	0	0	_
03	Destiny Pitts	5-9	4-8	0-0	1	4	5	0	14	2	3	0	2	2
23	McKinzie Green	0-0	0-0	0-0	0	0	0	0	0	0	0	0	0	
24	Sahara Jones	0-0	0-0	0-0	0	0	0	0	0	0	1	0	0	
45	Alexis Morris	2-5	1-1	2-2	0	0	0	3	7	2	2	0	0	
	Team				2	5	7							
ist	Totals 1-FG %: 3-18 16.7% 2nd: 8-13 3FG %: 1-4 25.0% 2-6 FT %: 4-4 100.0% 4-4	61.5% 33.3% 100.0%	3rd: 10-1 3-5 3-3	60.0%	4th	30 10-1 2-3 3-7	6	3.3% 5.7% 2.9%		15 e: 31 8- 14	18	1 51.7% 54.4% 77.8%		Dead
	FG %: 3-18 16.7% 2nd: 8-13 3FG %: 1-4 25.0% 2-6 FT %: 4-4 100.0% 4-4	61.5%	3rd: 10-1 3-5	7 58.8%		10-1	2 8	3.3%		e: 31- 8-	60	51.7%	-	Dead lebou
	:-FG %: 3-18 16.7% 2nd: 8-13 3FG %: 1-4 25.0% 2-6	61.5%	3rd: 10-1 3-5	7 58.8%	4th	10-1	2 8 6 4	3.3%		e: 31- 8-	60	51.7%	-	Dead
Au	1-FG %: 3-18 16.7% 2nd: 8-13 3FG %: 1-4 25.0% 2-6 FT %: 4-4 100.0% 4-4 sburn 69 • 5-10,0-7 SEC	61.5% 33.3% 100.0%	3rd: 10-1 3-5 3-3	7 58.8% 60.0% 100.0%	4th	10-1 2-3 3-7	2 8 6 4 ds	3.3% 5.7% 2.9%	Gam	e: 31: 8- 14	60 18 18	51.7% 14.4% 77.8%	F	Dead lebo
Au	1-FG %: 3:18 16.7% 2nd: 8-13 3FG %: 1-4 25.0% 2-6 FT %: 4-4 100.0% 4-4 uburn 69 • 5-10,0-7 SEC	61.5% 33.3% 100.0% Total FG-FGA	3rd: 10-1 3-5 3-3 3-Ptr FG-FGA	7 58.8% 60.0% 100.0%	4th Rei	10-1 2-3 3-7 boun	2 8 6 4 4 ds	3.3% 5.7% 2.9% PF	Gam	e: 31- 8- 14-	60 18 18	51.7% 14.4% 177.8%	Sti	Dead tebo
<b>Au</b>	1- FG %: 3-18 16.7% 2nd: 8-13 3FG %: 1-4 25.0% 2-6 FT %: 4-4 100.0% 4-4 eburn 69 • 5-10,0-7 SEC  Player Romi Levy f	61.5% 33.3% 100.0% Total FG-FGA 2-6	3rd: 10-1 3-5 3-3 3-Ptr FG-FGA 2-5	7 58.8% 60.0% 100.0% FT-FTA 0-0	Rel	10-1 2-3 3-7 boun Def	ds Tot	3.3% 5.7% 2.9% PF 4	Gam TP	e: 31- 8- 14	60 18 18 18	51.7% 14.4% 177.8% Blk	Sti 0	Dead lebo
## 11 20	1- FG %: 3-18 16.7% 2nd: 8-13 3FG %: 1-4 25.0% 2-6 FF %: 4-4 10.00% 4-6 burn 69 • 5-10,0-7 SEC  Player  Romi Levy f  Unique Thompson f	61.5% 33.3% 100.0% Total FG-FGA 2-6 7-10	3rd: 10-1 3-5 3-3 3-Ptr FG-FGA 2-5 1-1	7 58.8% 60.0% 100.0% FT-FTA 0-0 3-3	Rel Off	10-1 2-3 3-7 boun Def 3	ds Tot 4	9.3% 6.7% 2.9% PF 4 3	TP 6 18	e: 31- 8- 14- A 2	TO 0	51.7% 14.4% 177.8% Blk 0	Sti 0	M
<b>Au</b>	1- FG %: 3-18 16.7% 2nd: 8-13 3FG %: 1-4 25.0% 2-6 FT %: 4-4 10.00% 4-6 burn 69 • 5-10,0-7 SEC  Player Romi Levy f Unique Thompson f Keya Patton 9	61.5% 33.3% 100.0% Total FG-FGA 2-6	3rd: 10-1 3-5 3-3 3-Ptr FG-FGA 2-5	7 58.8% 60.0% 100.0% FT-FTA 0-0	Rel	10-1 2-3 3-7 boun Def 3 4	ds Tot 4	93.3% 5.7% 2.9% PF 4 3 0	Gam TP	e: 31- 8- 14	TO 0 6 0	51.7% 14.4% 177.8% Blk 0 0	Sti 0 3 0	Dead lebo
## 11 20 01 22	1-16 %: 3-18 16.7% 2nd: 8-13 370 %: 1-4 25.0% 2-6 77 %: 2-4 10.00 %: 2-6 77 %: 2-4 10.00 %: 2-6 77 %: 2-4 10.00 %: 2-6 77 %: 2-4 10.00 %: 2-6 77 %: 2-4 10.00 %: 2-6 77 %: 2-4 10.00 %: 2-6 77 %: 2-6 77 %: 2-6 77 %: 2-6 77 %: 2-6 77 %: 2-6 77 %: 2-6 77 %: 2-6 77 %: 2-6 77 %: 2-6 77 %: 2-6 77 %: 2-6 77 %: 2-6 77 %: 2-6 77 %: 2-6 77 %: 2-6 77 %: 2-6 77 %: 2-6 77 %: 2-6 77 %: 2-6 77 %: 2-6 77 %: 2-6 77 %: 2-6 77 %: 2-6 77 %: 2-6 77 %: 2-6 77 %: 2-6 77 %: 2-6 77 %: 2-6 77 %: 2-6 77 %: 2-6 77 %: 2-6 77 %: 2-6 77 %: 2-6 77 %: 2-6 77 %: 2-6 77 %: 2-6 77 %: 2-6 77 %: 2-6 77 %: 2-6 77 %: 2-6 77 %: 2-6 77 %: 2-6 77 %: 2-6 77 %: 2-6 77 %: 2-6 77 %: 2-6 77 %: 2-6 77 %: 2-6 77 %: 2-6 77 %: 2-6 77 %: 2-6 77 %: 2-6 77 %: 2-6 77 %: 2-6 77 %: 2-6 77 %: 2-6 77 %: 2-6 77 %: 2-6 77 %: 2-6 77 %: 2-6 77 %: 2-6 77 %: 2-6 77 %: 2-6 77 %: 2-6 77 %: 2-6 77 %: 2-6 77 %: 2-6 77 %: 2-6 77 %: 2-6 77 %: 2-6 77 %: 2-6 77 %: 2-6 77 %: 2-6 77 %: 2-6 77 %: 2-6 77 %: 2-6 77 %: 2-6 77 %: 2-6 77 %: 2-6 77 %: 2-6 77 %: 2-6 77 %: 2-6 77 %: 2-6 77 %: 2-6 77 %: 2-6 77 %: 2-6 77 %: 2-6 77 %: 2-6 77 %: 2-6 77 %: 2-6 77 %: 2-6 77 %: 2-6 77 %: 2-6 77 %: 2-6 77 %: 2-6 77 %: 2-6 77 %: 2-6 77 %: 2-6 77 %: 2-6 77 %: 2-6 77 %: 2-6 77 %: 2-6 77 %: 2-6 77 %: 2-6 77 %: 2-6 77 %: 2-6 77 %: 2-6 77 %: 2-6 77 %: 2-6 77 %: 2-6 77 %: 2-6 77 %: 2-6 77 %: 2-6 77 %: 2-6 77 %: 2-6 77 %: 2-6 77 %: 2-6 77 %: 2-6 77 %: 2-6 77 %: 2-6 77 %: 2-6 77 %: 2-6 77 %: 2-6 77 %: 2-6 77 %: 2-6 77 %: 2-6 77 %: 2-6 77 %: 2-6 77 %: 2-6 77 %: 2-6 77 %: 2-6 77 %: 2-6 77 %: 2-6 77 %: 2-6 77 %: 2-6 77 %: 2-6 77 %: 2-6 77 %: 2-6 77 %: 2-6 77 %: 2-6 77 %: 2-6 77 %: 2-6 77 %: 2-6 77 %: 2-6 77 %: 2-6 77 %: 2-6 77 %: 2-6 77 %: 2-6 77 %: 2-6 77 %: 2-6 77 %: 2-6 77 %: 2-6 77 %: 2-6 77 %: 2-6 77 %: 2-6 77 %: 2-6 77 %: 2-6 77 %: 2-6 77 %: 2-6 77 %: 2-6 77 %: 2-6 77 %: 2-6 77 %: 2-6 77 %: 2-6 77 %: 2-6 77 %: 2-6 77 %: 2-6 77 %: 2-6 77 %: 2-6 77 %: 2-6 77 %: 2-6 77 %: 2-6 77 %: 2-6 77 %: 2-6 77 %: 2-6 77 %: 2-6 77 %: 2-6 77 %: 2-6 77 %: 2-6 77 %: 2-6 77 %: 2-6 77 %: 2-6 77 %: 2-6 77 %: 2-6 77 %: 2-6 77 %: 2-	61.5% 33.3% 100.0% Total FG-FGA 2-6 7-10 1-8 5-11	3rd: 10-1; 3-5; 3-3 3-Ptr FG-FGA 2-5; 1-1; 0-7; 3-7	FT-FTA 0-0 3-3 3-3 0-0	4th  Rel  Off  1  3  0  0	boun Def 3 4 1	ds Tot 4 7 1	PF 4 3 0 3	TP 6 18 5 13	A 2 0 2 5	TO 0 6 0 1	Blk 0 0 0	Stl 0 3 0 2	Dead lebo
## 11 20 01 22 23	F6 %: 3+8 16.7% 2nd: 8-13 376 %: 1-4 25.0% 2-6 376 %: 1-4 25.0% 2-6 776 %: 4-3 10.00% 4-6 40.00 %: 4-6 40.00 %: 4-6 40.00 %: 4-6 40.00 %: 4-6 40.00 %: 4-6 40.00 %: 4-6 40.00 %: 4-6 40.00 %: 4-6 40.00 %: 4-6 40.00 %: 4-6 40.00 %: 4-6 40.00 %: 4-6 40.00 %: 4-6 40.00 %: 4-6 40.00 %: 4-6 40.00 %: 4-6 40.00 %: 4-6 40.00 %: 4-6 40.00 %: 4-6 40.00 %: 4-6 40.00 %: 4-6 40.00 %: 4-6 40.00 %: 4-6 40.00 %: 4-6 40.00 %: 4-6 40.00 %: 4-6 40.00 %: 4-6 40.00 %: 4-6 40.00 %: 4-6 40.00 %: 4-6 40.00 %: 4-6 40.00 %: 4-6 40.00 %: 4-6 40.00 %: 4-6 40.00 %: 4-6 40.00 %: 4-6 40.00 %: 4-6 40.00 %: 4-6 40.00 %: 4-6 40.00 %: 4-6 40.00 %: 4-6 40.00 %: 4-6 40.00 %: 4-6 40.00 %: 4-6 40.00 %: 4-6 40.00 %: 4-6 40.00 %: 4-6 40.00 %: 4-6 40.00 %: 4-6 40.00 %: 4-6 40.00 %: 4-6 40.00 %: 4-6 40.00 %: 4-6 40.00 %: 4-6 40.00 %: 4-6 40.00 %: 4-6 40.00 %: 4-6 40.00 %: 4-6 40.00 %: 4-6 40.00 %: 4-6 40.00 %: 4-6 40.00 %: 4-6 40.00 %: 4-6 40.00 %: 4-6 40.00 %: 4-6 40.00 %: 4-6 40.00 %: 4-6 40.00 %: 4-6 40.00 %: 4-6 40.00 %: 4-6 40.00 %: 4-6 40.00 %: 4-6 40.00 %: 4-6 40.00 %: 4-6 40.00 %: 4-6 40.00 %: 4-6 40.00 %: 4-6 40.00 %: 4-6 40.00 %: 4-6 40.00 %: 4-6 40.00 %: 4-6 40.00 %: 4-6 40.00 %: 4-6 40.00 %: 4-6 40.00 %: 4-6 40.00 %: 4-6 40.00 %: 4-6 40.00 %: 4-6 40.00 %: 4-6 40.00 %: 4-6 40.00 %: 4-6 40.00 %: 4-6 40.00 %: 4-6 40.00 %: 4-6 40.00 %: 4-6 40.00 %: 4-6 40.00 %: 4-6 40.00 %: 4-6 40.00 %: 4-6 40.00 %: 4-6 40.00 %: 4-6 40.00 %: 4-6 40.00 %: 4-6 40.00 %: 4-6 40.00 %: 4-6 40.00 %: 4-6 40.00 %: 4-6 40.00 %: 4-6 40.00 %: 4-6 40.00 %: 4-6 40.00 %: 4-6 40.00 %: 4-6 40.00 %: 4-6 40.00 %: 4-6 40.00 %: 4-6 40.00 %: 4-6 40.00 %: 4-6 40.00 %: 4-6 40.00 %: 4-6 40.00 %: 4-6 40.00 %: 4-6 40.00 %: 4-6 40.00 %: 4-6 40.00 %: 4-6 40.00 %: 4-6 40.00 %: 4-6 40.00 %: 4-6 40.00 %: 4-6 40.00 %: 4-6 40.00 %: 4-6 40.00 %: 4-6 40.00 %: 4-6 40.00 %: 4-6 40.00 %: 4-6 40.00 %: 4-6 40.00 %: 4-6 40.00 %: 4-6 40.00 %: 4-6 40.00 %: 4-6 40.00 %: 4-6 40.00 %: 4-6 40.00 %: 4-6 40.00 %: 4-6 40.00 %: 4-6 40.00 %: 4-6 40.00 %: 4-6 40.00 %: 4-6 40.00 %: 4-6 40.00 %: 4-6 40.00 %: 4-6 40.00	61.5% 33.3% 100.0% Total FG-FGA 2-6 7-10 1-8 5-11 8-15	3rd: 10-1' 3-5 3-3 3-Ptr FG-FGA 2-5 1-1 0-7 3-7 4-8	FT-FTA 0-0 3-3 3-3 0-0 1-2	4th  Rel  Off  1  3  0  1	boun Def 3 4 1 3	ds Tot 7 1 3	PF 4 3 0 3 3 3 3	TP 6 18 5 13 21	A 2 0 2 5 3	TO 0 6 0 1 3	Blk 0 0 0 0	Stl 0 3 0 2 3	M 1
## 11 20 01 22 23 00		61.5% 33.3% 100.0% Total FG-FGA 2-6 7-10 1-8 5-11 8-15 0-2	3rd: 10-1; 3-5 3-3 3-3 3-9tr FG-FGA 2-5 1-1 0-7 3-7 4-8 0-2	FT-FTA 0-0 3-3 3-3 0-0 1-2 0-0	4th  Rei  Off  1  3  0  1  0	boun Def 3 4 1 3 0	ds Tot 4 7 1 3 4	PF 4 3 0 3 0	TP 6 18 5 13 21 0	A 2 0 2 5 3 1	TO 0 6 0 1 3 0	Blk 0 0 0 0	Sti 0 3 0 2 3 0	M 1
## 11 20 01 22 23 00 02	## 18	61.5% 33.3% 100.0% Total FG-FGA 2-6 7-10 1-8 5-11 8-15 0-2 0-1	3rd: 10-1 3-5 3-3 3-9 Tr FG-FGA 2-5 1-1 0-7 3-7 4-8 0-2 0-1	7 S8.8% 60.0% 100.0% FT-FTA 0-0 3-3 3-3 0-0 1-2 0-0 0-0	4th Rei Off 1 3 0 0 1 0 0	boun Def 3 4 1 3 0 0	ds Tot 4 7 1 3 4 0 0	PF 4 3 0 3 3 0 1	TP 6 18 5 13 21 0 0	A 2 0 2 5 3 1 0	TO 0 6 0 1 3 0 0	Blk 0 0 0 0 0 0	Stl 0 3 0 0 2 3 0 0 0	M 1
## 11 20 01 22 23 00 02 03	1.00   1.00   1.00   1.00   1.00   1.00   1.00   1.00   1.00   1.00   1.00   1.00   1.00   1.00   1.00   1.00   1.00   1.00   1.00   1.00   1.00   1.00   1.00   1.00   1.00   1.00   1.00   1.00   1.00   1.00   1.00   1.00   1.00   1.00   1.00   1.00   1.00   1.00   1.00   1.00   1.00   1.00   1.00   1.00   1.00   1.00   1.00   1.00   1.00   1.00   1.00   1.00   1.00   1.00   1.00   1.00   1.00   1.00   1.00   1.00   1.00   1.00   1.00   1.00   1.00   1.00   1.00   1.00   1.00   1.00   1.00   1.00   1.00   1.00   1.00   1.00   1.00   1.00   1.00   1.00   1.00   1.00   1.00   1.00   1.00   1.00   1.00   1.00   1.00   1.00   1.00   1.00   1.00   1.00   1.00   1.00   1.00   1.00   1.00   1.00   1.00   1.00   1.00   1.00   1.00   1.00   1.00   1.00   1.00   1.00   1.00   1.00   1.00   1.00   1.00   1.00   1.00   1.00   1.00   1.00   1.00   1.00   1.00   1.00   1.00   1.00   1.00   1.00   1.00   1.00   1.00   1.00   1.00   1.00   1.00   1.00   1.00   1.00   1.00   1.00   1.00   1.00   1.00   1.00   1.00   1.00   1.00   1.00   1.00   1.00   1.00   1.00   1.00   1.00   1.00   1.00   1.00   1.00   1.00   1.00   1.00   1.00   1.00   1.00   1.00   1.00   1.00   1.00   1.00   1.00   1.00   1.00   1.00   1.00   1.00   1.00   1.00   1.00   1.00   1.00   1.00   1.00   1.00   1.00   1.00   1.00   1.00   1.00   1.00   1.00   1.00   1.00   1.00   1.00   1.00   1.00   1.00   1.00   1.00   1.00   1.00   1.00   1.00   1.00   1.00   1.00   1.00   1.00   1.00   1.00   1.00   1.00   1.00   1.00   1.00   1.00   1.00   1.00   1.00   1.00   1.00   1.00   1.00   1.00   1.00   1.00   1.00   1.00   1.00   1.00   1.00   1.00   1.00   1.00   1.00   1.00   1.00   1.00   1.00   1.00   1.00   1.00   1.00   1.00   1.00   1.00   1.00   1.00   1.00   1.00   1.00   1.00   1.00   1.00   1.00   1.00   1.00   1.00   1.00   1.00   1.00   1.00   1.00   1.00   1.00   1.00   1.00   1.00   1.00   1.00   1.00   1.00   1.00   1.00   1.00   1.00   1.00   1.00   1.00   1.00   1.00   1.00   1.00   1.00   1.00   1.00   1.00   1.00   1.00   1.00   1.00   1.00	70tal FG-FGA 2-6 7-10 1-8 5-15 0-2 0-1 0-1	3rd: 10-1 3-5 3-3 3-Ptr FG-FGA 2-5 1-1 0-7 3-7 4-8 0-2 0-1 0-1	7 S8.8% 60.0% 100.0% FT-FTA 0-0 3*3 3-3 0-0 1-2 0-0 0-0 0-0	4th  Rei  Off  1  3  0  0  1  0  0  0	boun Def 3 4 1 3 0 0	ds Tot 4 7 1 3 4 0 0 0	PF 4 3 0 3 3 0 1 1	TP 6 18 5 13 21 0 0 0	A 2 0 2 5 3 1 0 0	TO 0 6 0 1 3 0 0 1	Blk 0 0 0 0 0 0	Stl 0 3 0 0 2 3 0 0 0	M 1
## 11 20 01 22 23 00 02 03 05	Player Romi Levy Unique Thompson Keya Patton Alyschaeses Alyschaeses Alyschaeses Alyschaeses Alyschaeses Alyschaeses Alyschaeses Sania Wells Annie Hughes Alcha Coulibaly	61.5% 33.3% 100.0% Total FG-FGA 2-6 7-10 1-8 5-11 8-15 0-2 0-1 3-6	3rd: 10-1 3-5 3-3 3-9tr FG-FGA 2-5 1-1 0-7 3-7 4-8 0-2 0-1 0-2	FT-FTA 0-0 3-3 3-3 0-0 1-2 0-0 0-0 0-0	Rel Off 1 3 0 0 1 0 0 0	boun Def 3 4 1 3 0 0 0	ds Tot 4 7 1 3 4 0 0 0 3	PF 4 3 0 3 3 0 1 1 2	TP 6 18 5 13 21 0 0 0 6	A 2 0 2 5 3 1 0 0 1	TO 0 6 0 1 3 0 0 1 1 1	51.7% 44.4% 777.8% 0 0 0 0 0 0 0	Sti 0 3 0 0 2 3 0 0 0 1	M 1
## 11 20 01 22 23 00 02 03 05 13	10	61.5% 33.3% 100.0% Total FG-FGA 2-6 7-10 1-8 5-11 8-15 0-2 0-1 0-1 3-6 0-0	3rd: 10-1; 3-5; 3-3; 3-Ptr FG-FGA 2-5; 1-1; 0-7; 3-7; 4-8; 0-2; 0-1; 0-1; 0-2; 0-0	FT-FTA 0-0 3-3 3-3 0-0 1-2 0-0 0-0 0-0 0-0	4th  Rei  Off  1  3  0  0  1  0  0  0	bounn Def 3 4 1 3 3 0 0 0 2 1	ds Tot 4 7 1 3 4 0 0 0 3 1	PF 4 3 0 3 3 3 0 1 1 2 0	TP 6 18 5 13 21 0 0 0 6 0	A 2 0 2 5 3 1 0 0 1 1	TO 0 6 0 1 3 0 0 1 1 0 0	51.7% 44.4% 777.8% Blk 0 0 0 0 0 0 0 0	Sti 0 3 0 2 3 0 0 0 1 0	M 1
## 11 20 01 22 23 00 02 03 05 13	1	61.5% 33.3% 100.0% Total FG-FGA 2-6 7-10 1-8 5-11 8-15 0-2 0-1 0-1 3-6 0-0 0-0	3rd: 10-1; 3-5; 3-3; 3-9tr FG-FGA 2-5; 1-1; 0-7; 3-7; 4-8; 0-2; 0-1; 0-1; 0-2; 0-0; 0-1;	7 SS.8% 60.0% 100.0% 100.0% FT-FTA 0-0 3-3 3-3 0-0 1-2 0-0 0-0 0-0 0-0 0-0	Rel Off 1 3 0 0 1 0 0 0 1 0 0 0 0 0 0 0 0 0 0 0	bounn Def 3 4 1 3 3 0 0 0 0 2 1	ds Tot 4 7 1 3 4 0 0 0 3 1 0	PF 4 3 0 3 3 3 0 1 1 2 0 2	TP 6 18 5 13 21 0 0 0 6 0 0 0	A 2 0 2 5 3 1 0 0 1 1 0 0	TO 0 6 0 1 3 0 0 1 1 0 0 0	Blk 0 0 0 0 0 0 0 0 0	Stil 0 3 0 2 3 0 0 0 1 0 0 0	Dead lebo
## 11 20 01 22 23 00 02 03 05	10	61.5% 33.3% 100.0% Total FG-FGA 2-6 7-10 1-8 5-11 8-15 0-2 0-1 0-1 3-6 0-0	3rd: 10-1; 3-5; 3-3; 3-Ptr FG-FGA 2-5; 1-1; 0-7; 3-7; 4-8; 0-2; 0-1; 0-1; 0-2; 0-0	FT-FTA 0-0 3-3 3-3 0-0 1-2 0-0 0-0 0-0 0-0	Rel Off 1 3 0 0 1 0 0 0 1	bounn Def 3 4 1 3 3 0 0 0 2 1	ds Tot 4 7 1 3 4 0 0 0 3 1	PF 4 3 0 3 3 3 0 1 1 2 0	TP 6 18 5 13 21 0 0 0 6 0	A 2 0 2 5 3 1 0 0 1 1	TO 0 6 0 1 3 0 0 1 1 0 0	51.7% 44.4% 777.8% Blk 0 0 0 0 0 0 0 0	Sti 0 3 0 2 3 0 0 0 1 0	Dead lebo

Officials: Eric Koch,Carla Fountain,Roy Gulbeyan Technical fouls: Texas A&M-None. Auburn-None. Attendance: 572 2020-21 Women's Basketball. Round: 0. Auburn vs Texas A&M. Played at Auburn Ar

Score by periods	1st	2nd	3rd	4th	Total		In	Off	2nd	Fast	
Texas A&M	11	22	26	25	84	Points TAMU	Paint 46	T/O	Chance 12	Break 4	Beni 25
Auburn	- 8	19		18	69	AU	26	13		8	6

1st -FG %: 3-16 18.8% 2nd: 7-14 50.0% 3rd 9-19 47.4% 4th: 7-14 50.0% Game: 26-63 41.3% Deadball 3rd %: 2-12 16.7% 3-9 33.3% 3-7 42.9% 2-7 28.6% 10-35 28.6% Rebounds FT %: 0-0 0.0% 2-3 66.7% 3-3 100.0% 2-2 100.0% 7-8 87.5%

**AUBURN**-- Auburn got 21 points from Honesty Scott-Grayson and 18 from Unique Thompson, but No. 8 Texas A&M shot lights-out in the second half as the Tigers fell 84-69 Thursday night at Auburn Arena.

The Tigers kept the Aggies in their sights through three-plus quarters and had one of their best shooting nights in SEC play, but A&M shot 69 percent in the second half and 83 percent in the fourth quarter to pull away in the closing minutes.

For the night, Auburn shot 41.3 percent (26-63) and hit 10 3-pointers, their best in SEC play. But Texas A&M hit for 51.7 percent (31-60), including 67 percent from the second quarter on. The Aggies also made the most of 18 trips to the free-throw line, knocking down 14; Auburn was 7-for-8.

Scott-Grayson topped the 20-point mark for the second time in SEC play; she had a career-high 23 at Ole Miss. She and Thompson shared the Auburn lead with three steals apiece. Thompson saw her streak of 10 straight double-doubles come to an end but led the Tigers with seven rebounds. She also made her first career 3-pointer late in the fourth quarter for Auburn's final points of the night.

Thompson moved into second place all-time at Auburn in rebounds, passing DeWanna Bonner with her fourth rebound of the night. She now has 1,051 career rebounds, 67 shy of the all-time Auburn record.

Sophomore Alaina Rice had a season-best 13 points and led the Tigers with five assists as she moved back into the starting lineup.

#### Game 16: Jan. 31, 2021 #19 Arkansas 77, Auburn 67 Bud Walton Arena Fayetteville, Ark.

Au	burn 67 • 5-11.0-8	SEC													
			Total	3-Ptr		Reb	oun	ds							
	Player		FG-FGA	FG-FGA	FT-FTA	Off	Def	Tot	PF	TP	Α	TO	Blk	Stl	Mir
11	Romi Levv	f	3-9	1-4	1-2	4	8	12	2	8	0	1	0	0	29
20	Unique Thompson	f	7-15	0-0	4-4	10	9	19	2	18	1	4	0	1	32
01	Keva Patton	a	5-16	0-2	0-0	1	1	2	2	10	1	1	0	2	32
22	Alaina Rice	g	1-6	0-2	4-5	1	2	3	2	6	1	4	0	0	27
23	H. Scott-Grayson	9	4-13	1-5	8-8	0	4	4	2	17	3	1	0	1	33
00	Alycia Reese		0-0	0-0	0-0	1	0	1	0	0	0	0	0	0	3
02	Sania Wells		0-1	0-0	0-0	1	0	1	4	0	1	1	0	0	€
03	Annie Hughes		0-0	0-0	0-0	0	1	1	0	0	0	0	0	0	5
05	Aicha Coulibaly		1-3	0-0	2-2	0	4	4	2	4	0	0	0	0	18
13	Kira Lowery Team		2-4	0-1	0-0	0	0	0	2	4	1	1	0	2	15
	Totals		23-67	2-14	19-21	20	30	50	18	67	8	13	0	6	200
1st	3FG %: 1-4 25.0%	: 4-21 0-5	19.0%	3rd: 7-18 0-2	0.0%	4th:	6-13 1-3	31	6.2%	Game	23-	67 3	4.3% 14.3%		Deadb
	FT %: 5-6 83.3%		100.0%	4-5	80.0%		8-8	100	0.0%				10.5%		1,1
Ar	FT%: 5-6 83.3% kansas 77 • 13-6,3-		:		80.0%	Dob			0.0%						
	kansas 77 • 13-6,3-		Total	3-Ptr			ooun	ds .		тоІ	19-	21 9	10.5%		1,1
	kansas 77 • 13-6,3-	5 SEC	Total FG-FGA	3-Ptr FG-FGA	FT-FTA	Off	oun Def	ds Tot	PF	TP	19-	21 9 TO	10.5% Blk	Stl	1,1 Mir
## 24	Player Taylah Thomas	5 SEC	Total FG-FGA 2-3	3-Ptr FG-FGA 0-0	FT-FTA	Off 2	ooun Def	ds Tot	PF 4	5	19- A 2	TO 0	Blk 1	Stl 0	1,1 Mir 26
## 24 12	Ransas 77 • 13-6,3-1 Player Taylah Thomas Destiny Slocum	5 SEC	Total FG-FGA 2-3 5-10	3-Ptr FG-FGA 0-0 2-5	FT-FTA 1-2 2-2	Off 2 0	Def 7 4	ds Tot 9	PF 4 3	5 14	A 2 3	TO 0 3	Blk 1 0	Sti 0 0	1,1 Mir 26 33
## 24 12 23	Player Taylah Thomas Destiny Slocum Amber Ramirez	f g q	Total FG-FGA 2-3 5-10 7-17	3-Ptr FG-FGA 0-0 2-5 5-15	FT-FTA 1-2 2-2 0-0	Off 2 0 2	Def 7 4 2	ds Tot 9 4 4	PF 4 3 3	5 14 19	A 2 3 3	TO 0 3 0	Blk 1 0 1	Sti 0 0	1,1 Mir 26 33 37
## 24 12	Player Taylah Thomas Destiny Slocum Amber Ramirez Chelsea Dungee	f g g	Total FG-FGA 2-3 5-10	3-Ptr FG-FGA 0-0 2-5	FT-FTA 1-2 2-2	Off 2 0	Def 7 4	ds Tot 9	PF 4 3	5 14 19 16	A 2 3	TO 0 3	Blk 1 0	Sti 0 0	1,1 Mir 26 33 37 35
24 12 23 33	Rayer Taylah Thomas Destiny Slocum Amber Ramirez Chelsea Dungee Makayla Daniels	f g q	Total FG-FGA 2-3 5-10 7-17 5-14	3-Ptr FG-FGA 0-0 2-5 5-15 1-5	FT-FTA 1-2 2-2 0-0 5-7	Off 2 0 2 1	Def 7 4 2 4	ds Tot 9 4 4 5	PF 4 3 3 1	5 14 19	A 2 3 3 3	TO 0 3 0 2	Blk 1 0 1	Sti 0 0 0	1,1 Mir 26 33 37 35 23
24 12 23 33 43	Player Taylah Thomas Destiny Slocum Amber Ramirez Chelsea Dungee	f g g	Total FG-FGA 2-3 5-10 7-17 5-14 1-5	3-Ptr FG-FGA 0-0 2-5 5-15 1-5 1-3	FT-FTA 1-2 2-2 0-0 5-7 4-4	Off 2 0 2 1	7 4 2 4	ds Tot 9 4 4 5	PF 4 3 3 1 4	5 14 19 16 7	A 2 3 3 0	TO 0 3 0 2 3	Blk 1 0 1 0 0 0	Stl 0 0 0 1 2	1,1 Mir 26 33 37 35 23
24 12 23 33 43	Player Taylah Thomas Destiny Slocum Amber Ramirez Chelsea Dungee Makayla Daniels Marquesha Davis	f g g	Total FG-FGA 2-3 5-10 7-17 5-14 1-5 1-1	3-Ptr FG-FGA 0-0 2-5 5-15 1-5 1-3 0-0	FT-FTA 1-2 2-2 0-0 5-7 4-4 2-2	Off 2 0 2 1 0	7 4 2 4 1	ds Tot 9 4 4 5 1	PF 4 3 3 1 4 0	5 14 19 16 7 4	A 2 3 3 0 0	TO 0 3 0 2 3 0	Blk 1 0 1 0 0 0 0	Stl 0 0 0 1 2	1,1 Mir 26 33 37 35 23
24 12 23 33 43 01	Ransas 77 • 13-6,3-  Player  Taylah Thomas  Destiny Slocum  Amber Ramirez  Chelsea Dungee  Makayla Daniels  Marquesha Davis  Erynn Barnum	f g g	Total FG-FGA 2-3 5-10 7-17 5-14 1-5 1-1 2-3	3-Ptr FG-FGA 0-0 2-5 5-15 1-5 1-3 0-0 0-0	FT-FTA 1-2 2-2 0-0 5-7 4-4 2-2 0-1	Off 2 0 2 1 0 0	7 4 2 4 1 1	ds Tot 9 4 4 5 1 1	PF 4 3 3 1 4 0 3	5 14 19 16 7 4	A 2 3 3 0 0 2	TO 0 3 0 2 3 0 1	Blk 1 0 1 0 0 0	Stl 0 0 0 1 2 0	1,1 Mir 26 33 37 35 23 9
24 12 23 33 43 01 04	kansas 77 ● 13-6,3-  Player  Taylah Thomas Destiny Slocum Amber Ramirez Chelsea Dungee Makayla Daniels Marquesha Davis Erynn Barnum Rylee Langerman	f g g	Total FG-FGA 2-3 5-10 7-17 5-14 1-5 1-1 2-3 0-0	3-Ptr FG-FGA 0-0 2-5 5-15 1-5 1-3 0-0 0-0	FT-FTA 1-2 2-2 0-0 5-7 4-4 2-2 0-1 0-0	0 0 0 0 0 0	7 4 2 4 1 1 0	ds Tot 9 4 4 5 1 1 0	PF 4 3 3 1 4 0 3 1	5 14 19 16 7 4 4	A 2 3 3 0 0 0 2 0	TO 0 3 0 2 3 0 1 0	Blk 1 0 0 0 0 0 0 0 0	Stl 0 0 0 1 2 0 0	1,1 Mir 26 33 37 35 23 9
24 12 23 33 43 01 04	Ransas 77 ● 13-6,3-  Player  Taylah Thomas Destiny Slocum  Amber Ramirez Chelsea Dungee Makayla Daniels Marquesha Davis Erynn Barnum Rylee Langerman Jailyn Mason	f g g	Total FG-FGA 2-3 5-10 7-17 5-14 1-5 1-1 2-3 0-0	3-Ptr FG-FGA 0-0 2-5 5-15 1-5 1-3 0-0 0-0 0-0 2-4	FT-FTA 1-2 2-2 0-0 5-7 4-4 2-2 0-1 0-0	Off 2 0 2 1 0 0 0 0	Def 7 4 2 4 1 1 0 5	ds Tot 9 4 4 5 1 0 0 5	PF 4 3 3 1 4 0 3 1	5 14 19 16 7 4 4	A 2 3 3 0 0 0 2 0	TO 0 3 0 2 3 0 1 0	Blk 1 0 0 0 0 0 0 0 0	Stl 0 0 0 1 2 0 0	1,1 Min 26 33 35 23 14 21
24 12 23 33 43 01 04 11	Ransas 77 • 13-6,3- Player Taylah Thomas Destiny Slocum Amber Ramirez Chelsea Dungee Makayla Daniels Marquesha Davis Erynn Barnum Marquesha Davis Teynn Barnum Totals Totals 1-6 %: 4-15 26-7% 2nd 370 %: 1-8 12-5% 27% 2nd	f 9 9 9 9	Total FG-FGA 2-3 5-10 7-17 5-14 1-5 1-1 2-3 0-0 3-6 26-59 66.7% 75.0% 25.0%	3-Ptr FG-FGA 0-0 2-5 5-15 1-5 0-0 0-0 2-4 11-32 3rd: 6-15 3-10 4-4	FT-FTA 1-2 2-2 0-0 5-7 4-4 2-2 0-1 0-0 0-0	Off 2 0 2 1 0 0 0 0 0	Def 7 4 2 4 1 1 0 0 5	ds Tot 9 4 4 5 1 1 0 0 5 1 30	PF 4 3 3 1 4 0 3 1 0	5 14 19 16 7 4 4 0 8	A 2 3 3 3 0 0 2 0 4	TO 0 3 0 2 3 0 1 0 0 0 9	Blk 1 0 1 0 0 0 0	Sti 0 0 0 1 2 0 0 0 2 5	1,1 Mir 26 33 37 35 23 9 14 21
24 12 23 33 43 01 04 11 14	kansas 77 • 13-6,3-  Player Tavlah Thomas Destiny Slocum Amber Ramirez Chelsea Dungee Makayla Daniels Marquesha Davis Erynn Barnum Rylee Langerman Jailyn Mason Team Totals 162 54: 455 56: 25% 2nd 3165 56: 183 2.5% 2nd	f g g g g g g s :: 10-15 3-4 1-4 to, Brian Thom	Total FG-FGA 2-3 5-10 7-17 5-14 1-5 1-1 2-3 0-0 3-6 26-59 66.7% 75.0% and Garland pson. Arking and Garland pson. Arking for the first form of the following form of the first	3-Ptr FG-FGA 0-0 2-5 5-15 1-5 1-3 0-0 0-0 2-4 11-32 3rd: 6-15 3-10 4-4	FT-FTA 1-2 2-2 0-0 5-7 4-4 2-2 0-1 0-0 0-0 14-18	Off 2 0 2 1 0 0 0 0 0 0 5 4th:	Docum 7 4 2 4 1 0 0 5 1 25 6-14 4-16 9-10	ds Tot 9 4 4 5 1 1 0 0 5 1 30	PF 4 3 3 1 4 0 3 1 0 19 19 19 19 10 10 10 10 10 10 10 10 10 10 10 10 10	5 14 19 16 7 4 4 0 8	A 2 3 3 3 0 0 2 2 0 4 17 117	TO 0 3 0 2 3 0 1 0 0 0 9	Blk 1 0 1 1 0 0 0 0 0 0 0 0 0 0 0 0 0 0 0	Sti 0 0 0 1 2 0 0 0 2 5	1,1 Mir 26 33 37 35 23 9 14 21 200 Deadb
24 12 23 33 43 01 04 11 14 1st Office Fech	Rayse T7 • 13-6,3- Player Taylah Thomas Destiny Slocum Amber Ramirez Chelsea Dungee Makayla Daniels Marquesha Davis Erynn Barnum Rylee Langerman Team Totals - 1-6 % 4.15 % 2.7% 2nd 376 % 1-8 12.5% 17 % 0.00 cm Presa Desti	f g g g g g g s :: 10-15 3-4 1-4 to, Brian Thom	Total FG-FGA 2-3 5-10 7-17 5-14 1-5 1-1 2-3 0-0 3-6 26-59 66.7% 75.0% and Garland pson. Arking and Garland pson. Arking for the first form of the following form of the first	3-Ptr FG-FGA 0-0 2-5 5-15 1-3 0-0 0-0 2-4 11-32 2rd: 6-15 3-10 4-4 ensas-Ery sas vs Aut	FT-FTA 1-2 2-2 0-0 5-7 4-4 2-2 0-1 0-0 0-0 14-18	Off 2 0 2 1 0 0 0 0 0 0 5 4th:	7 4 2 4 1 1 0 0 5 1 25 6-14 9-10 Bud	ds Tot 9 4 4 5 1 1 0 0 5 1 30	PF 4 3 3 1 4 4 0 3 3 1 0 19 2.9% 0.0% 0.0%	5 14 19 16 7 4 4 0 8	19- A 2 3 3 3 0 0 2 0 4 117 114 114 114	TO 0 3 3 0 2 3 0 0 0 0 9 9 2 2nd	BIK 1 0 1 0 0 0 0 0 0 0 2 14.1%	Sti 0 0 0 1 2 0 0 0 2 5 F	1,1 Mir 26 33 37 35 23 9 14 2 21 200 Deadbebour 1
24 12 23 33 43 01 04 11 14 1st Office Attee 202	kansas 77 • 13-6,3- Player Taylah Thomas Taylah Thomas Taylah Thomas Taylah Thomas Amber Ramirez Chelsea Dungee Makayla Daniels Marquesha Davis Marquesha Davi	f f g g g g g g s :: 10-15 3-4 1-4 to,Brias Thom	Total FG-FGA 2-3 5-10 7-17 5-14 1-5 1-1 2-3 0-0 3-6 26-59 66.7% 75.0% an Garland pson. Arkan:	3-Ptr FG-FGA 0-0 2-5 5-15 1-5 1-3 0-0 0-0 2-4 11-32 2rd: 6-15 3-10 4-4 ensas-Ery, sas vs Aub	FT-FTA  1-2 2-2 0-0 5-7 4-4 2-2 0-1 0-0 0-0  14-18	Off 2 0 2 1 0 0 0 0 0 0 5 4th:	Docum 7 4 2 4 1 0 0 5 1 25 6-14 4-16 9-10	ds Tot 9 4 4 5 1 1 0 0 5 1 30	PF 4 3 3 1 1 4 0 3 1 1 0 1 9 1 9 1 9 1 9 1 9 1 9 1 9 1 9 1	5 14 19 16 7 4 4 0 8	A 2 3 3 3 0 0 0 2 0 4 4 17 14 14 14 14 14 14 14 14 14 14 14 14 14	TO 0 3 3 0 2 3 0 0 0 0 9 9 2 2nd	Blk 1 0 1 1 0 0 0 0 0 0 0 0 0 0 0 0 0 0 0	Sti 0 0 0 1 2 0 0 0 2 5 F R	1,1 Mir 26 33 37 35 23 9 14 21 200 Deadb

**FAYETTEVILLE, Ark.**-- Unique Thompson finished with 18 points and 19 rebounds, but a great start for Auburn gave way to a hot-shooting Arkansas team as the Tigers fell to the 19th-ranked Razorbacks 77-67 Sunday afternoon.

The Tigers led by as many as 13 points midway through the first half, but a big run by the Razorbacks in the second quarter gave Arkansas a lead it would not relinquish.

Thompson's 18-point, 19-rebound effort was her 11th double-double of the season and 53rd of her career. Honesty Scott-Grayson added 17 points and led Auburn with three assists, and Keya Patton scored 10. Romi Levy had a career-high 12 rebounds along with eight points.

The Tigers pulled down a season-high 50 rebounds to Arkansas' 30 and turned 20 offensive boards into 20 second-chance points, both season-highs. But the Tigers shot 34 percent from the floor (23-67) while Arkansas was at 44 percent (26-59), and the Razorbacks hit 11 3-pointers to Auburn's two. Auburn had a great night at the free-throw line, hitting 19-of-21.

Auburn held the Hogs to their lowest-scoring quarter of the season to open the game with an 18-9 lead, and led 24-11 with 7:44 to play in the second quarter. But the Razorbacks went on a 17-2 run over the next five minutes to take a 28-26 lead, and after a Kira Lowery jumper tied it at 28-28, the Hogs scored the final five points of the period to take a 33-28 halftime lead. The Tigers would keep the margin in single digits through the third quarter, trailing 52-46 after three, but Arkansas kept up their hot shooting and pulled away in the fourth.

Amber Ramirez led Arkansas with 19 points and hit five 3-pointers. Chelsea Dungee added 16 and Destiny Slocum had 14.

#### Game 17: Feb. 4, 2021 #2/1 South Carolina 77, Auburn 58 Auburn Arena Auburn, Ala.

Official Basketball Box Score - Game Totals - Final Statistics

Last FG - USC 4th-02:45, AU 4th-02:07. Largest lead - USC by 32 4th-08:15, AU None. USC lad for 39:39. AU lad for 00:00. Game, was find for 00:31.

02/	ith Carolina vs Auburn 104/21 6:00 pm at Aubu ith Carolina 77 • 15-1,1	•												
		Total	3-Ptr		Rel	ooune	ds							
	Player	FG-FGA	FG-FGA	FT-FTA	Off	Def '	Tot	PF	TP	Α	TO	Blk	Stl	Min
04	Alivah Boston f	7-8	0-0	0-0	1	7	8	3	14	1	2	0	0	25
05	Victaria Saxton	4-9	0-0	3-3	1	6	7	0	11	0	1	1	3	23
01	Zia Cooke	6-11	3-7	2-3	0	2	2	1	17	2	1	0	0	25
03	Destanni Henderson	2-4	0-1	0-0	0	4	4	0	4	9	0	0	0	25
12	Brea Beal	3-5	0-0	0-0	2	3	5	1	6	1	0	1	0	21
00	Olivia Thompson	0-0	0-0	0-0	0	0	0	1	0	0	0	0	0	5
02	Eniya Russell	1-5	1-2	0-0	0	1	1	0	3	0	1	0	0	13
11	Destiny Littleton	2-2	2-2	0-0	0	4	4	1	6	2	1	1	1	17
15	Laeticia Amihere	2-9	0-0	2-6	3	6	9	3	6	0	5	2	0	23
24	LeLe Grissett	4-8	0-0	2-2	4	0	4	1	10	0	4	1	0	14
32	Elysa Wesolek	0-2	0-0	0-0	1	2	3	1	0	0	1	0	0	9
	Team				3	1	4				1			
	Totals	31-63	6-12	9-14	15	36	51	12	77	15	17	6	4	200
	FG %: 11-17 64.7% 2nd: 7-14 3FG %: 3-5 60.0% 2-3 FT %: 1-1 100.0% 5-8	50.0% 66.7% 62.5%	3rd: 8-15 0-2 2-2	53.3% 0.0% 100.0%	4th	5-17 1-2 1-3	51	9.4% 0.0% 3.3%	Game	6-: 9-:	12	19.2% 50.0% 54.3%		Deadba teboun 2
Au	burn 58 • 5-12,0-9 SEC	Total	3-Ptr			ooune	ds .							
	Player	FG-FGA	FG-FGA	FT-FTA	Off	Def '	Tot	PF	TP	Α	TO	Blk	Stl	Min
11	Romi Levy f	3-7	3-5	0-0	1	4	5	2	9	3	1	1	1	27
20	Unique Thompson	4-13	0-0	2-3	4	4	8	3	10	1	3	0	3	35
01	Keya Patton	2-7	0-1	0-0	1	2	3	1	4	1	0	0	0	25
22	Alaina Rice	3-8	1-2	1-2	0	1	1	0	8	0	1	0	0	28
23	H. Scott-Grayson	6-14	1-3	2-3	2	2	4	3	15	1	0	1	0	24
00	Alycia Reese	0-0	0-0	0-0	0	0	0	1	0	0	0	0	0	4
02	Sania Wells	2-4	2-3	0-2	0	1	1	2	6	1	2	1	1	14
03	Annie Hughes	0-2	0-0	0-0	0	2	2	0	0	1	0	0	1	13
05	Aicha Coulibaly	2-7	0-0	0-0	0	2	2	3	4	1	1	0	1	18
13	Kira Lowery	1-2	0-1	0-0	0	0	0	0	2	1	1	0	0	9
30	M. Robinson-Nwagwu	0-2	0-0	0-0	0	0	0	0	0	1	0	0	0	3
	Team				1	2	3		-			_		
	Totals	23-66	7-15	5-10	9		29	15	58	11	9	3	7	
1st	- FG %: 2-21 9.5% 2nd: 5-15 3FG %: 1-6 16.7% 2-3 FT %: 1-2 50.0% 0-0	33.3% 66.7% 0.0%	3rd: 8-14 3-3 2-4	57.1% 100.0% 50.0%	4th:	8-16 1-3 2-4	3.	0.0% 3.3% 0.0%	Game	7: 5:	15 .	34.8% 46.7% 50.0%	R	Deadba teboun 3
Tech Atte 2020	ials: Ashlee Goode, Pualani Spuri nical fouls: South Carolina-None idance: 608 I-21 Women's Basketball. Round re by periods	. Auburn-N	ione. n vs Souti		ı. Play			In	Of		2nd		est	
	th Carolina 26	21 18 12 21		77 58		Point USC AU	s	Paint 44 28	T/4 6		hand 16 6	-	eak 9 0	Bench 25 12

**AUBURN**-- Auburn outscored the nation's top-ranked team in the second half, but a tough first quarter was too much to overcome as the Tigers fell to No. 2/1 South Carolina 77-58 Thursday night at Auburn Arena.

Score tied - 0 times. Lead changed - 0 time

The Tigers couldn't get much of anything to fall in the first 15 minutes or so as South Carolina took advantage of Auburn's misfires and built a big early lead. But Auburn followed its worst shooting half in SEC play (19.4%) with its best (53.3%), outscoring the Gamecocks by 10 after halftime.

Honesty Scott-Grayson led Auburn with 15 points while also pulling down four rebounds. Unique Thompson added 10 points and eight rebounds along with a team-leading three steals. And Romi Levy was 3-of-5 from 3-point range for a nine-point effort; she also had five rebounds and led Auburn with three assists. Alaina Rice added eight points.

A disastrous first 14 minutes saw Auburn make just two of its first 28 shots as the Gamecocks – who were 14-of-22 (63.6%) over that same stretch - led by more than 30 midway through the second quarter. But from the 6:00 mark of the second quarter on, the Tigers hit 21-of-38 shots (55.3%).

Auburn had its best day of the season taking care of the basketball, committing a season-low nine turnovers while forcing the Gamecocks into 17. The Tigers also hit 7-of-15 3-pointers (46.7%), its best percentage so far in SEC play. South Carolina pulled down 51 rebounds to Auburn's 29 and scored 44 points in the paint to the Tigers' 28.

Zia Cooke led South Carolina with 17 points. Aliyah Boston added 14 and Victaria Saxton had 11.

#### Game 18: Feb. 7, 2021 Missouri 85, Auburn 75 Auburn Arena Auburn, Ala.

	ssouri 85 • 7-7,3-6 S	EC												
			Total	3-Ptr			ounds							
22	Player			FG-FGA					TP			Blk		Min
00	Ladazhia Williams	f	9-17	0-0	1-2	2	4 6		19	0	0	1	0	35
43	Hayley Frank	f	4-6	0-0	4-6	1	4 5		12	2	2	0	0	27
04	Mama Dembele	9	0-1	0-0	2-2	0	0 0		2	4	0	0	4	24
13	Haley Troup	9	5-7	3-4	0-0	1	1 2		13	5	2	0	0	28
33	Aijha Blackwell	9	5-9	1-2	1-2	4	6 10		12	3	2	0	1	29
01	Lauren Hansen		3-7	3-6	0-0	0	0 0		9	2	1	0	0	16
05	Shannon Dufficy		2-3	1-2	0-0	0	3 3		5	2	1	0	0	16
12	Shug Dickson		6-11	1-3	0-0	0	5 5		13	2	4	0	2	25
	Team					1	3 4				1	-		
	Totals		34-61	9-17	8-12	9	26 35	18	85	20	13	1	7	200
1st	- FG %: 12-16 75.0% 2nd:	6-16	37.5%	3rd: 10-15	66.7%	4th:	6-14	12.9%	Game	: 34-	61 5	55.7%		Deadba
	3FG %: 4-5 80.0% FT %: 3-4 75.0%	2-4	50.0%	3-4 5-8	75.0% 62.5%		0-4	0.0%		9-1		52.9%	R	eboun 2
_										-				-
Au	burn 75 • 5-13,0-10	SEC												
			Total	3-Ptr			ounds							
22	Player			FG-FGA					TP	A	TO		Stl	Min
11	Romi Levy	f	3-5	1-2	0-0	0	1 1		7	1	1	1	0	24
20	Unique Thompson	f	5-12	0-0	4-5		11 13		14	3	1	0	2	37
01	Keya Patton	9	3-6	0-1	2-3	0	1 1		8	1	1	1	1	31
	Alaina Rice	9	1-1	0-0	0-0	0	0 0		2	2	4	0	0	14
			10-17	4-6	6-9	1	3 4		30	1	1	0	2	38
23	H. Scott-Grayson	9												
23	Sania Wells	9	1-4	0-1	0-0	0	0 0		2	0	0	0	1	9
23 02 03	Sania Wells Annie Hughes	9	1-4 0-1	0-1 0-1	0-0	0	0 0	0	0	ō	ō	ō	0	2
23 02 03 05	Sania Wells Annie Hughes Aicha Coulibaly	9	1-4 0-1 1-8	0-1 0-1 0-2	0-0 2-2	0 0 2	0 0	0	0	0	0	0	0	19
23 02 03 05 13	Sania Wells Annie Hughes Aicha Coulibaly Kira Lowery	9	1-4 0-1 1-8 3-3	0-1 0-1 0-2 0-0	0-0 2-2 2-2	0 0 2 0	0 0	0 0	0 4 8	2	0 0 2	0 1 0	0 1 0	19 24
23 02 03 05 13	Sania Wells Annie Hughes Aicha Coulibaly Kira Lowery M. Robinson-Nwagwu	9	1-4 0-1 1-8	0-1 0-1 0-2	0-0 2-2	0 0 2 0 0	0 0	0 0 0	0	0	0	0	0	19 24
23 02 03 05 13	Sania Wells Annie Hughes Aicha Coulibaly Kira Lowery M. Robinson-Nwagwu Team	9	1-4 0-1 1-8 3-3 0-0	0-1 0-1 0-2 0-0 0-0	0-0 2-2 2-2 0-0	0 0 2 0 0 2	0 0 1 3 0 0 0 0 3 5	0 0 0	0 4 8 0	0 2 1 0	0 0 2 0	0 1 0 0	0 1 0 0	19 24 2
23 02 03 05 13 30	Sania Wells Annie Hughes Aicha Coulibaly Kira Lowery M. Robinson-Nwagwu Team Totals		1-4 0-1 1-8 3-3 0-0	0-1 0-1 0-2 0-0 0-0	0-0 2-2 2-2 0-0	0 0 2 0 0 2 7	0 0 0 0 0 0 3 5 20 27	0 0 0 0	0 4 8 0	0 2 1 0	0 0 2 0	0 1 0 0	0 1 0 0	2 19 24 2 200
23 02 03 05 13 30	Sania Wells Annie Hughes Aicha Coulibaly Kira Lowery M. Robinson-Nwagwu Team Totals	9-14	1-4 0-1 1-8 3-3 0-0 27-57	0-1 0-1 0-2 0-0 0-0 5-13	0-0 2-2 2-2 0-0 16-21	0 0 2 0 0 2 7	0 0 0 0 0 0 3 5 20 27	0 0 0 0	0 4 8 0	0 2 1 0	0 0 2 0	0 1 0 0	0 1 0 0	2 19 24 2 200
23 02 03 05 13 30	Sania Wells Annie Hughes Aicha Coulibaly Kira Lowery M. Robinson-Nwagwu Team Totals		1-4 0-1 1-8 3-3 0-0	0-1 0-1 0-2 0-0 0-0	0-0 2-2 2-2 0-0	0 0 2 0 0 2 7	0 0 0 0 0 0 3 5 20 27	0 0 0 0	0 4 8 0	0 2 1 0	0 0 2 0	0 1 0 0	0 1 0 0	2 19 24 2 200 Deadba
23 02 03 05 13 30	Sania Wells Annie Hughes Aicha Coulibaly Kira Lowery M. Robinson-Nwagwu Team Totals  FG %: 5-15 33.3% 2nd: 37G %: 3-6 50.0% 2nd: 77 %: 4-4 100.0%	9-14 2-4 5-7	1-4 0-1 1-8 3-3 0-0 27-57 64.3% 50.0% 71.4%	0-1 0-1 0-2 0-0 0-0 5-13	0-0 2-2 2-2 0-0 16-21 43.8% 0.0% 71.4%	0 0 2 0 0 2 7	0 0 0 0 0 0 3 5 20 27	0 0 0 0 0 12	0 4 8 0	0 2 1 0	0 0 2 0	0 1 0 0 3	0 1 0 0	2 19 24 2 200
23 02 03 05 13 30	Sania Wells Annie Hughes Aicha Coulibaly Kira Lowery M. Robinson-Nwagwu Team Totals -FG %: 5-15 33.3% 2md: 376 %: 3-6 50.0%	9-14 2-4 5-7 w Over	1-4 0-1 1-8 3-3 0-0 27-57 64.3% 50.0% 71.4%	0-1 0-1 0-2 0-0 0-0 5-13	0-0 2-2 2-2 0-0 16-21 43.8% 0.0% 71.4%	0 0 2 0 0 2 7	0 0 0 0 0 0 3 5 20 27	0 0 0 0 0 12	0 4 8 0	0 2 1 0	0 0 2 0	0 1 0 0 3	0 1 0 0	2 19 24 2 200 200 200 200
Offic Tech	Sania Wells Annie Hughes Aicha Coulibaly Kira Lowery M. Robinson-Nwagwu Team Totals  -F0 %: 5-15 33.3% 2nd: 376 %: 3-6 50.0% FF %: 4-4 100.0% Laist: Kylie Galloway, Meadonical Flouis: Missouri-None. ndance: S39	9-14 2-4 5-7 w Over Aubur	1-4 0-1 1-8 3-3 0-0 27-57 64.3% 50.0% 71.4% rstreet, Lar	0-1 0-1 0-2 0-0 0-0 5-13 3rd: 7-16 0-1 5-7	0-0 2-2 2-2 0-0 16-21 43.8% 0.0% 71.4%	0 0 2 0 0 2 7	0 0 0 0 0 0 0 0 0 0 0 0 0 0 0 0 0 0 0	0 0 0 0 12 12 50.0% 0.0% 56.7%	0 4 8 0	0 2 1 0	0 0 2 0	0 1 0 0 3	0 1 0 0	2 19 24 2 200 200 200 200
23 02 03 05 13 30 1st Offic Tech	Sania Wells Annie Hughes Aicha Coulibaly Kira Lowery M. Robinson-Nwagwu Team Totals - FG %: 5-15 33.3% 2nd: 3FG %: 3-6 50.0% 7F %: 4-4 10.0% Meadoninical fouis: Nissouri-None.	9-14 2-4 5-7 w Over Aubur	1-4 0-1 1-8 3-3 0-0 27-57 64.3% 50.0% 71.4% rstreet, Lar	0-1 0-1 0-2 0-0 0-0 5-13 3rd: 7-16 0-1 5-7	0-0 2-2 2-2 0-0 16-21 43.8% 0.0% 71.4%	0 0 2 0 0 2 7	0 0 0 0 0 0 0 0 0 0 0 0 0 0 0 0 0 0 0	0 0 0 0 12 12 50.0% 0.0% 56.7%	0 4 8 0	0 2 1 0	0 0 2 0	0 1 0 0 3	0 1 0 0	2 19 24 2 200 200 200 200
23 02 03 05 13 30 1st Dffid Tech	Sania Wells Annie Hughes Aicha Coulibaly Kira Lowery M. Robinson-Nwagwu Team Totals - 160 % 5-15 33.3% 2nd; - 200 % 5-16 50.0% Ff %: 4-4 100.0% - 100 ks. Missouri-None. ndance: 539 0-21 Women's Basketball. R	9-14 2-4 5-7 w Over Aubur	1-4 0-1 1-8 3-3 0-0 27-57 64.3% 50.0% 71.4% rstreet,Lan-None. 0. Auburn	0-1 0-1 0-2 0-0 0-0 5-13 3rd: 7-16 0-1 5-7 ura Morris	0+0 2-2 2-2 0+0 16-21 43.8% 71.4%	0 0 2 0 0 2 7	0 0 0 0 0 0 0 0 0 0 0 0 0 0 0 0 0 0 0	0 0 0 0 12 12 50.0% 0.0% 56.7%	0 4 8 0	0 2 1 0 11 :: 27- 5-: 16-	0 0 2 0 10	0 1 0 0 3 47.4% 88.5% 76.2%	0 1 0 0	2 19 24 2 200 Deadba
23 02 03 05 13 30 1st Dfffie Tech Atte	Sania Wells Annie Hughes Aicha Coulibaly Kira Lowery M. Robinson-Nwagwu Teat Totals  - F40 %: 545 33.3% - 2nd: 350 50.0% F7 %: 44 100.0% Alical Kyde Galloway, Meadou nical fouls: Missouri-None.  - D-21 Women's Baskeball. R	9-14 2-4 5-7 w Over Aubur cound:	1-4 0-1 1-8 3-3 0-0 27-57 64.3% 50.0% 71.4% rstreet,Lan-None. 0. Aubun	0-1 0-1 0-2 0-0 0-0 5-13 3rd: 7-16 0-1 5-7 sura Morris	0-0 2-2 2-2 0-0 16-21 43.8% 0.0% 71.4%	0 0 2 0 0 2 7	0 0 0 0 0 0 0 0 0 0 0 0 0 0 0 0 0 0 0	0 0 0 0 12 12 50.0% 0.0% 56.7%	75 Game	0 2 1 0 11 11: 27- 5-: 16-	0 0 2 0 10 57 43 21	0 1 0 0 0 3 87.4% 88.5% 76.2%	0 1 0 0 7	2 19 24 2 200 Deadba ebourn 2
23 02 03 05 13 30 1st Tech Atte 202 Scc Mis	Sania Wells Annie Hughes Aicha Coulibaly Kira Lowery M. Robinson-Nwagwu Team Totals - 160 % 5-15 33.3% 2nd; - 200 % 5-16 50.0% Ff %: 4-4 100.0% - 100 ks. Missouri-None. ndance: 539 0-21 Women's Basketball. R	9-14 2-4 5-7 w Over Aubur	1-4 0-1 1-8 3-3 0-0 27-57 64.3% 50.0% 71.4% rstreet,Lan-None. 0. Aubun	0-1 0-1 0-2 0-0 0-0 5-13 3rd: 7-16 0-1 5-7 ura Morris	0+0 2-2 2-2 0+0 16-21 43.8% 71.4%	0 0 2 0 0 2 7	0 0 0 0 0 0 0 0 0 0 0 0 0 0 0 0 0 0 0	0 0 0 0 12 12 50.0% 56.7%	0 4 8 0 75 Game	0 2 1 0 11 11: 27- 5-: 16-	0 0 2 0 10	0 1 0 0 3 3 77.4% 88.5% 76.2%	0 1 0 0 7	2 19 24 2 200 Seadba eboun 2

**AUBURN**-- Sophomore Honesty Scott-Grayson scored a career-high 30 points, but Missouri's sharpshooters were too much for Auburn in an 85-75 loss Sunday afternoon at Auburn Arena.

Auburn put up its highest point total and best shooting percentage in an SEC game this season, but Missouri was even better, knocking down shots from both outside the arc and in the paint to hold off Auburn in the second half.

Scott-Grayson's 30-point effort was the top scoring performance by an Auburn player this season and the most since Unique Thompson had 31 at TCU last season. It was Auburn's best scoring effort in an SEC game since 32 points by Katie Frerking at Texas A&M in 2017, and the most points by an Auburn player in a home game since Brandy Montgomery scored 30 against Alabama on March 1, 2015.

Thompson shook off a slow start to pick up her 12th double-double of the year and 54th of her career with 14 points and 13 rebounds. She led Auburn with three assists, and she and Scott-Grayson also had two steals apiece.

Auburn shot 47 percent from the field (27-57), their best in SEC play and second-best overall this season, and were also 16-of-21 (76.2%) at the free-throw line. But Mizzou was 34-of-61 from the floor (55.7%), the best by an Auburn opponent this year. Missouri also out-rebounded Auburn 35-27 and won the battle in the paint 48-36.

Five players scored in double figures for Missouri, led by 19 points from Ladazhia Williams. Aijha Blackwell added 12 points and 10 rebounds.

#### Game 19: Feb. 11, 2021 #24 Georgia 74, Auburn 54 Stegeman Coliseum Athens, Ga.

#### Official Basketball Box Score — Game Totals — Final Statistic Auburn vs Georgia 02/11/21 7:00 pm at Athens, GA Auburn 54 • 5-14,0-11 SEC Total 3-Per Rebounds Ferral Off Def Tot PF TD FERFORD Player Romi Levy Unique Thompson Keya Patton Kira Lowery Honesty Scott-Grayso Sania Wells Annie Hughes Aicha Coulibaly Alaina Rice Team 19 35 27 24 27 13 13 26 16 Team 18-64 2-11 16-21 13 18 31 15 54 9 14 1 16 200 1st - FG %: 4-16 25.0% 2nd: 5-14 35.7% 3rd: 5-18 27.8% 4th: 4-16 25.0% Game: 18-64 28.1% Deadball 3FG %: 0-1 0.0% 1-3 33.3% 0-3 0.0% 1-4 25.0% 2-11 18.2% Rebounds FF %: 1-2 50.0% 7-8 87.5% 0-0 0.0% 8-11 72.7% 16-21 76.2% Georgia 74 • 15-4,7-4 SEC Total 3-Ptr FG-FGA FG-FGA 0-3 0-0 3-9 1-2 4-10 3-7 4-10 3-6 4-7 2-5 3-7 0-1 0-0 0-0 1-2 1-2 0-0 0-0 3-4 0-0 5-6 0-0 25 Player 20 Jordan Isaacs 14 Jenna Staiti 20 Gabby Connally 11 Maya Caldwell 21 Que Morrison 20 Zoesha Smith 4 Mikavla Coombs 10 Caitlin Hose 11 Maori Davenport 22 Malury Bates 35 Javyn Nicholson Team Team Totals 2 0 2 27-58 10-23 10-16 17 37 54 18 74 20 28 10 7 200 1st -FG %: 6-14 42.9% 2nd: 7-15 46.7% 3rd: 7-17 41.2% 4th: 7-12 58.3% Game: 27-58 46.6% Deadball 3FG %: 2-6 33.3% 3-8 37.5% 2-4 50.0% 3-5 60.0% 10-12 43.5% Rebounds FT %: 4-5 80.0% 3-6 50.0% 3-4 75.0% 0-1 0.0% 10-16 62.5% 2 Officials: Saif Esho, Karleer Technical fouls: Auburn-No Attendance: 835 2020-21 Women's Baskett Score by periods

**ATHENS, Ga.**-- Auburn's Unique Thompson led all scorers with 22 points, but a big Georgia run to end the third quarter put the game out of reach as the Tigers fell 74-54 Thursday night at Stegeman Coliseum.

Thompson finished with 22 points and 12 rebounds for her 13th double-double of the season and 55th of her career. She also added a team-high four steals. Thompson topped the 1,100-rebound mark for her career and now has 1,103; she is 15 shy of the Auburn career record of 1,118 held by Becky Jackson. Her next double-double will tie her with former Georgia star Katrina McClain for 11th in SEC history.

Honesty Scott-Grayson shook off a slow start to finish with 12 points; she also had three rebounds. Keya Patton and Aicha Coulibaly had eight points apiece. Kira Lowery moved back into the starting lineup at point guard and led the Tigers with four assists.

The Tigers forced Georgia into 28 turnovers, the most by an Auburn opponent this season, converting those into 21 points. But it was another rough shooting night for the Tigers as Auburn finished 18-of-64 (28%) from the floor and made just 2-of-11 3-point attempts. Georgia shot 47 percent (27-58) and controlled the boards, out-rebounding Auburn 54-31.

Thompson had 15 of Auburn's 27 first-half points as Georgia led 38-27 at the break. Georgia opened up a 16-point lead early in the third quarter, but an 8-2 Auburn run cut the deficit to 10 at 45-35. From there, though, Auburn made just one basket over the next six minutes and Georgia extended their lead to 20 by the end of the third.

Four players scored in double figures for Georgia, led by Que Morrison with 14. Maya Caldwell added 13 points and 10 rebounds.

#### Game 20: Feb. 14, 2021 Alabama 92, Auburn 78 Auburn Arena Auburn, Ala.

Official Basketball Box Score - Game Totals - Final Statistics

Ala	ıbama 92 • 13-6,6-	·6 SEC													
			Total	3-Ptr			ound								
z	Player			FG-FGA					PF	TP		TO			
2	Ariyah Copeland	f	8-14	0-0	5-6	7		11	0	21	0	2	0	0	30
0	Jasmine Walker	f	14-23	7-13	6-6	3		15	0	41	2	2	1	0	35
)1	Megan Abrams	9	0-3	0-2	1-2	1	3	4	1	1	2	5	0	0	33
03	Jordan Lewis	9	2-5	2-4	2-2	0	1	1	2	8	7	0	0	0	32
)5	Hannah Barber	9	3-9	3-6	0-0	0	1	1	3	9	11	3	0	2	38
14	Taylor Sutton		1-2	1-1	0-0	0	0	0	1	3	1	0	0	1	9
1	Destiny Rice		0-1	0-0	1-2	1	1	2	1	1	1	0	0	0	8
12	Allie Craig Cruce		2-2	2-2	2-4	0	3	3	2	8	1	0	0	0	14
15	Myra Gordon		0-0	0-0	0-0	0	0	0	1	0	0	0	0	0	1
	Team					2	1	3				1			
	Totals		30-59	15-28	17-22	14	26	40	11	92	25	13	1	3	200
	3FG %: 5-8 62.5% FT %: 1-2 50.0%	nd: 5-14 3-6 4-6	35.7% 50.0% 66.7%	3rd: 10-1: 4-7 4-4	7 58.8% 57.1% 100.0%	4th:	7-12 3-7 8-10	42	1.3% 1.9% 1.0%	Game	e: 30- 15- 17-	28 5	0.8% 3.6% 7.3%		Deadba eboun 3
١u	burn 78 • 5-15,0-1	2 SEC													
			Total	3-Ptr		Reb	ound	ds							
	Player			3-Ptr FG-FGA	FT-FTA		ound Def		PF	TP	A	то	Blk	StI	Min
_	Player Romi Levy	f			FT-FTA 0-0	Off I		Tot 1	0	TP 0	A 1	3	Blk 0	Stl 0	Min 14
1		f	FG-FGA	FG-FGA		Off I	Def '	Tot 1 6	0	0				0	
11	Romi Levy		FG-FGA 0-2	FG-FGA 0-0	0-0	Off I	Def '	Tot 1 6 0	0 3 2	0	1	3	0	0	14
1 0 1	Romi Levy Unique Thompson Keya Patton Alaina Rice	f	FG-FGA 0-2 12-18	FG-FGA 0-0 0-0	0-0 0-1	Off 1	Def 1	1 6 0 3	0 3 2 2	0	1	3	0	0 0 2 1	14 37
1 10 11 12	Romi Levy Unique Thompson Keya Patton	f g	FG-FGA 0-2 12-18 2-3	FG-FGA 0-0 0-0 0-1	0-0 0-1 1-1	Off I 0 2 0 1	Def 1 4 0 2	Tot 1 6 0 3	0 3 2 2 4	0 24 5	1 0 0	3 0	0 1 0	0 0 2	14 37 13
11 20 01 22 23	Romi Levy Unique Thompson Keya Patton Alaina Rice	f 9 9	0-2 12-18 2-3 1-4	0-0 0-0 0-1 0-1	0-0 0-1 1-1 2-2	0 2 0 1	Def 1 4 0 2	1 6 0 3	0 3 2 2	0 24 5 4	1 0 0 9	3 3 0 0	0 1 0 1	0 0 2 1	14 37 13 25
11 20 01 22 23	Romi Levy Unique Thompson Keya Patton Alaina Rice H. Scott-Grayson	f 9 9	FG-FGA 0-2 12-18 2-3 1-4 10-17	FG-FGA 0-0 0-0 0-1 0-1 3-6	0-0 0-1 1-1 2-2 2-2	0 2 0 1 1 0	Def 1 4 0 2	Tot 1 6 0 3 3 0	0 3 2 2 4 2 4	0 24 5 4 25	1 0 0 9	3 0 0	0 1 0 1	0 0 2 1 2 1	14 37 13 25 26
1 10 11 12 13 10 12	Romi Levy Unique Thompson Keya Patton Alaina Rice H. Scott-Grayson Alycia Reese	f 9 9	0-2 12-18 2-3 1-4 10-17 2-4	FG-FGA 0-0 0-0 0-1 0-1 3-6 2-3	0-0 0-1 1-1 2-2 2-2 0-0	Off I 0 2 0 1 1	Def ' 1 4 0 2 2 0	Tot 1 6 0 3 3 0 1	0 3 2 2 4 2	0 24 5 4 25 6	1 0 0 9 1	3 0 0 1	0 1 0 1 0 0	0 0 2 1 2	14 37 13 25 26 17
1 1 1 1 2 1 3 1 0 1 2 1 3	Romi Levy Unique Thompson Keya Patton Alaina Rice H. Scott-Grayson Alycia Reese Sania Wells	f 9 9	FG-FGA 0-2 12-18 2-3 1-4 10-17 2-4 0-2	FG-FGA 0-0 0-0 0-1 0-1 3-6 2-3 0-1	0-0 0-1 1-1 2-2 2-2 0-0 0-0	0 2 0 1 1 0	Def 1 4 0 2 2 0 0 0	Tot 1 6 0 3 3 0 1 0	0 3 2 2 4 2 4	0 24 5 4 25 6	1 0 0 9 1 1 2	3 3 0 0 1 0	0 1 0 1 0 0 0	0 0 2 1 2 1	14 37 13 25 26 17 20
1 10 11 12 13 10 12 13 15	Romi Levy Unique Thompson Keya Patton Alaina Rice H. Scott-Grayson Alycia Reese Sania Wells Annie Hughes Aicha Coulibaly	f 9 9	FG-FGA 0-2 12-18 2-3 1-4 10-17 2-4 0-2 0-3	FG-FGA 0-0 0-0 0-1 0-1 3-6 2-3 0-1 0-1	0-0 0-1 1-1 2-2 2-2 0-0 0-0 0-0	0 2 0 1 1 0 1 0 2 0 0	Def ' 1 4 0 2 2 0 0 1 3	Tot 1 6 0 3 3 0 1 0 3	0 3 2 2 4 2 4 0	0 24 5 4 25 6 0	1 0 0 9 1 1 2	3 0 0 1 0 0	0 1 0 1 0 0 0 0	0 0 2 1 2 1 1 0	14 37 13 25 26 17 20 10
1 0 1 2 3 0 2 3 5	Romi Levy Unique Thompson Keya Patton Alaina Rice H. Scott-Grayson Alycia Reese Sania Wells Annie Hughes Aicha Coulibaly	f 9 9	FG-FGA 0-2 12-18 2-3 1-4 10-17 2-4 0-2 0-3 5-8	FG-FGA 0-0 0-1 0-1 3-6 2-3 0-1 0-1 1-2	0-0 0-1 1-1 2-2 2-2 0-0 0-0 0-0 2-3	0 2 0 1 1 0 1 0 2	Def 1 4 0 2 2 0 0 0	Tot 1 6 0 3 3 0 1 0	0 3 2 2 4 2 4 0 3	0 24 5 4 25 6 0 0	1 0 0 9 1 1 2 1 3	3 3 0 0 1 0 0 0	0 1 0 1 0 0 0 0	0 0 2 1 2 1 1 0 0	14 37 13 25 26 17 20 10 23
1 0 1 2 3 0 2 3 5	Romi Levy Unique Thompson Keya Patton Alaina Rice H. Scott-Grayson Alycia Reese Sania Wells Annie Hughes Aicha Coulibaly Kira Lowery	f 9 9	FG-FGA 0-2 12-18 2-3 1-4 10-17 2-4 0-2 0-3 5-8	FG-FGA 0-0 0-1 0-1 3-6 2-3 0-1 0-1 1-2	0-0 0-1 1-1 2-2 2-2 0-0 0-0 0-0 2-3	0 2 0 1 1 0 1 0 2 0 0	Def ' 1 4 0 2 2 0 0 1 3 4	Tot 1 6 0 3 3 0 1 0 3	0 3 2 2 4 2 4 0 3	0 24 5 4 25 6 0 0	1 0 0 9 1 1 2 1 3	3 3 0 0 1 0 0 0	0 1 0 1 0 0 0 0	0 0 2 1 2 1 1 0 0	14 37 13 25 26 17 20 10 23 15
1 10 11 12 13 10 12 13 15 .3	Romi Levy Unique Thompson Keya Patton Alaina Rice H. Scott-Grayson Alycia Reese Sania Wells Annie Hughes Aicha Coulibaly Kira Lowery Team Totals	f 9 9	FG-FGA 0-2 12-18 2-3 1-4 10-17 2-4 0-2 0-3 5-8 0-2	FG-FGA 0-0 0-1 0-1 3-6 2-3 0-1 0-1 1-2 0-0	0-0 0-1 1-1 2-2 2-2 0-0 0-0 0-0 2-3 1-2	Off I	Def ' 1 4 0 2 2 0 0 1 3 4	Tot 1 6 0 3 3 3 0 1 0 3 3 3 4 24	0 3 2 2 4 2 4 0 3	0 24 5 4 25 6 0 0 13 1	1 0 0 9 1 1 2 1 3	3 3 0 0 1 0 0 0 0 7	0 1 0 1 0 0 0 0 0	0 0 2 1 1 2 1 1 0 0	14 37 13 25 26 17 20 10 23 15
1 1 1 1 2 1 3 1 1 1 2 1 3 1 5 1 3 1 5 1 5 1 5 1 5 1 5 1 5 1 5	Romi Levy Unique Thompson Keya Patton Alaina Rice H. Scott-Grayson Alycia Reese Sania Wells Annie Hughes Aicha Coulibaly Kira Lowery Team Totals	f g g g g g g g g g g g g g g g g g g g	FG-FGA 0-2 12-18 2-3 1-4 10-17 2-4 0-2 0-3 5-8 0-2 32-63 42.9% 100.0% 75.0% na Napier rn-None.	FG-FGA 0-0 0-0 0-1 0-1 3-6 2-3 0-1 1-2 0-0 6-15 3rd: 10-11	0-0 0-1 1-1 2-2 2-2 0-0 0-0 0-0 2-3 1-2 8-11	Off 1 0 2 0 1 1 1 0 1 0 2 0 0 7	Def ' 1 4 0 2 2 0 0 1 3 4 17 12-15 3-5 2-3	Tot 1 6 0 3 3 0 1 0 3 3 4 24	0 3 2 2 4 2 4 0 3 0	0 24 5 4 25 6 0 0 13 1	1 0 0 9 1 1 2 1 3 0	3 3 0 0 1 0 0 0 0 7	0 1 0 1 0 0 0 0 0 1 0 0	0 0 2 1 1 2 1 1 0 0	14 37 13 25 26 17 20 10 23 15 200 Deadba
officech ech tte 02	Romi Levy Unique Thompson Keya Patton Alaina Rice H. Scott-Grayson Alycia Reese Sania Wells Annie Hughes Aicha Coulibaly Kira Lowery Team Totals Totals Totals 1048-1048-1048-1048-1048-1048-1048-1048-	f g g g g g g g g g g g g g g g g g g g	FG-FGA 0-2 12-18 2-3 1-4 10-17 2-4 0-2 0-3 5-8 0-2 32-63 42.9% 100.0% 75.0% na Napier rn-None.	FG-FGA 0-0 0-0 0-1 3-6 2-3 0-1 1-2 0-0 6-15 3rd: 10-1:	0-0 0-1 1-1 2-2 2-2 0-0 0-0 0-0 2-3 1-2 8-11	Off 1 0 2 0 1 1 0 0 2 0 0 0 7 4th:	Def ' 1	Tot 1 6 0 3 3 0 1 0 3 3 4 24	0 3 2 2 4 4 2 4 0 3 0 20 20 20 20 1.0%	0 24 5 4 25 6 0 0 13 1	1 0 0 9 1 1 2 1 3 0 1 8:32-6:1 8:1	3 3 0 0 1 0 0 0 0 0 0 7 7	0 1 0 1 0 0 0 0 0 1 0 0 3	0 0 2 1 2 1 1 0 0 0	144 377 133 255 266 177 200 100 233 15 200 Deadba ebounce 1
11 20 01 22 23 00 02 33 35 13 1st officients	Romi Levy Unique Thompson Keya Patton Alaina Rice H. Scott-Grayson Alycia Reese Sania Wells Alycia Reese Sania Wells Kira Lowery Team Totals Totals Totals Totals 16.5 26.7% 22.7% 22.7% 22.7% 22.36.8.7% 22.7% 22.7% 22.7% 22.7% 22.7% 22.7% 22.7% 22.7% 22.7% 22.7% 22.7% 22.7% 22.7% 22.7% 22.7% 22.7% 22.7% 22.7% 22.7% 22.7% 22.7% 22.7% 22.7% 22.7% 22.7% 22.7% 22.7% 22.7% 22.7% 22.7% 22.7% 22.7% 22.7% 22.7% 22.7% 22.7% 22.7% 22.7% 22.7% 22.7% 22.7% 22.7% 22.7% 22.7% 22.7% 22.7% 22.7% 22.7% 22.7% 22.7% 22.7% 22.7% 22.7% 22.7% 22.7% 22.7% 22.7% 22.7% 22.7% 22.7% 22.7% 22.7% 22.7% 22.7% 22.7% 22.7% 22.7% 22.7% 22.7% 22.7% 22.7% 22.7% 22.7% 22.7% 22.7% 22.7% 22.7% 22.7% 22.7% 22.7% 22.7% 22.7% 22.7% 22.7% 22.7% 22.7% 22.7% 22.7% 22.7% 22.7% 22.7% 22.7% 22.7% 22.7% 22.7% 22.7% 22.7% 22.7% 22.7% 22.7% 22.7% 22.7% 22.7% 22.7% 22.7% 22.7% 22.7% 22.7% 22.7% 22.7% 22.7% 22.7% 22.7% 22.7% 22.7% 22.7% 22.7% 22.7% 22.7% 22.7% 22.7% 22.7% 22.7% 22.7% 22.7% 22.7% 22.7% 22.7% 22.7% 22.7% 22.7% 22.7% 22.7% 22.7% 22.7% 22.7% 22.7% 22.7% 22.7% 22.7% 22.7% 22.7% 22.7% 22.7% 22.7% 22.7% 22.7% 22.7% 22.7% 22.7% 22.7% 22.7% 22.7% 22.7% 22.7% 22.7% 22.7% 22.7% 22.7% 22.7% 22.7% 22.7% 22.7% 22.7% 22.7% 22.7% 22.7% 22.7% 22.7% 22.7% 22.7% 22.7% 22.7% 22.7% 22.7% 22.7% 22.7% 22.7% 22.7% 22.7% 22.7% 22.7% 22.7% 22.7% 22.7% 22.7% 22.7% 22.7% 22.7% 22.7% 22.7% 22.7% 22.7% 22.7% 22.7% 22.7% 22.7% 22.7% 22.7% 22.7% 22.7% 22.7% 22.7% 22.7% 22.7% 22.7% 22.7% 22.7% 22.7% 22.7% 22.7% 22.7% 22.7% 22.7% 22.7% 22.7% 22.7% 22.7% 22.7% 22.7% 22.7% 22.7% 22.7% 22.7% 22.7% 22.7% 22.7% 22.7% 22.7% 22.7% 22.7% 22.7% 22.7% 22.7% 22.7% 22.7% 22.7% 22.7% 22.7% 22.7% 22.7% 22.7% 22.7% 22.7% 22.7% 22.7% 22.7% 22.7% 22.7% 22.7% 22.7% 22.7% 22.7% 22.7% 22.7% 22.7% 22.7% 22.7% 22.7% 22.7% 22.7% 22.7% 22.7% 22.7% 22.7% 22.7% 22.7% 22.7% 22.7% 22.7% 22.7% 22.7% 22.7% 22.7% 22.7% 22.7% 22.7% 22.7% 22.7% 22.7% 22.7% 22.7% 22.7% 22.7% 22.7% 22.7% 22.7% 22.7% 22.7% 22.7% 22.7% 22.7% 22.7% 22.7% 22.7% 22.7% 22.7% 22.7% 22.7% 22.7% 22.7% 22.7% 22.7% 22.7% 22.7% 22.7% 22.7% 22	f g g g g g g g g nd: 6-14 2-2 3-4 ewton,Tie. Aubu	FG-FGA 0-2 12-18 2-3 1-4 10-17 2-4 0-2 0-3 5-8 0-2 32-63 42.9% 100.0% 75.0% na Napier rn-None. 0. Alaba	FG-FGA 0-0 0-0 0-1 0-1 3-6 2-3 0-1 0-1 1-2 0-0 6-15 3rd: 10-1: 1-1 1-1 1-1 1-2 1-1	0-0 0-1 1-1 2-2 0-0 0-0 0-0 0-2-3 1-2 8-11 0 52.6% 50.0% 100.0%	Off 1 0 2 0 1 1 0 1 0 2 0 0 7 4th:	Def ' 1 4 0 2 2 0 0 1 3 4 17 12-15 3-5 2-3	Tot 1 6 0 3 3 0 1 0 3 3 4 24 66 66 66 66 66 66 66 66 66 66 66 66 66	0 3 2 2 4 2 4 0 3 0 20 20 20 8.0%	0 24 5 4 25 6 0 0 13 1	1 0 0 0 9 1 1 2 1 3 0 0 18 8 1 8 1 8 1 8 1	3 3 0 0 1 0 0 0 0 0 7 7	0 1 0 1 0 0 0 0 0 1 0 0 3	0 0 2 1 2 1 1 0 0 0 7 1 R	14 37 13 25 26 17 20 10 23 15 200 Deadba

**AUBURN**-- A combined 49 points from Unique Thompson and Honesty Scott-Grayson were part of Auburn's best offensive night of SEC play, but Alabama's outside game was too much in a 92-78 Auburn loss Sunday at Auburn Arena.

The Tigers shot 50.8 percent from the field and had a season-low seven turnovers, but Alabama – led by 41 points from senior Jasmine Walker – hit 15 3-pointers and controlled the glass to earn its second win over Auburn this season.

Scott-Grayson led Auburn with 25 points, giving her a combined 55 points in her last two home games after a 30-point effort against Missouri last Sunday. Thompson added 24 points on 12-of-18 shooting, along with a teamhigh six rebounds.

With 1,109 rebounds in her career, Thompson now needs 10 more to set the Auburn career rebounding record. Becky Jackson holds the current mark of 1,118; the record has stood since 1984.

Freshman Aicha Coulibaly also contributed a season-high 13 points on 5-of-8 shooting; it was her second SEC game in double figures. Alaina Rice, back in the starting lineup, dished out a career-high nine assists.

Auburn hit 32 of 63 attempts from the floor (50.8%) for its best shooting night in SEC play and second-best overall this season. Alabama matched Auburn's overall percentage at 50.8 percent (30-of-59), but was 15-of-28 from 3-point range (53.6%) and out-rebounded the Tigers 40-24, a season-low in rebounds for Auburn.

Two Alabama players recorded double-doubles. Walker finished with 41 points – including 7 3-pointers - and 15 rebounds, and Ariyah Copeland had 21 points and 11 rebounds.

# Game 21: Feb. 23, 2021 Mississippi State 81, Auburn 68 Humphrey Coliseum Starkville, Miss.

f f g g g g g oon g g g g g g g g g g g g g	Total FG-FGA 1-4 9-21 1-4 2-11 9-16 1-1 2-9 0-0 25-66	3-Ptr FG-FGA 0-2 0-0 1-3 1-3 0-0 0-0 1-2 0-0 3-10	0-0 4-9 0-0 2-2 6-7 0-0 2-2 1-2 15-22	0 6 1 1 0 1 0 0 5	0 1 7 1 3 1		TP 2 22 3 7 24 2 7 1	2 : 2 : 1 : 3 : 0 :	0 0 0 0 2 1	Sti 1 4 1 0 1 1 1 4 0 0
son f g g g g g g g g g g g g g g g g g g	1-4 9-21 1-4 2-11 9-16 1-1 2-9 0-0 25-66	0-2 0-0 1-3 1-3 0-0 0-0 1-2 0-0	0-0 4-9 0-0 2-2 6-7 0-0 2-2 1-2 15-22	0 6 1 1 0 1 0 5	4 8 1 0 1 7 1 3 1	4 3 14 1 1 2 2 4 7 2 2 1 3 1 1 1	2 22 3 7 24 2 7	2 : 2 : 1 : 3 : 0 : 1 :	3 1 1 0 1 0 3 0 4 0 0 0	1 4 1 0 1 1 4
son f g g g g g g g g g g g g g g g g g g	9-21 1-4 2-11 9-16 1-1 2-9 0-0 25-66	0-0 1-3 1-3 0-0 0-0 1-2 0-0 3-10	4-9 0-0 2-2 6-7 0-0 2-2 1-2 15-22	6 1 1 0 1 0 0 5	8 1 0 1 7 1 3 1	14 1 1 2 2 4 7 2 2 1 3 1 1 1	22 3 7 24 2 7	2 : 2 : 1 : 3 : 0 : 1 :	3 1 1 0 1 0 3 0 4 0 0 0	1 4 1 0 1 1 4
9 9 9 9 9 9 9 9 9 9 9 9 9 9 9 9 9 9 9	1-4 2-11 9-16 1-1 2-9 0-0 25-66	1-3 1-3 0-0 0-0 1-2 0-0 3-10	0-0 2-2 6-7 0-0 2-2 1-2 15-22	1 0 1 0 0 5	0 1 7 1 3 1	14 1 1 2 2 4 7 2 2 1 3 1 1 1	22 3 7 24 2 7	2 1 3 0 1 1	0 0 0 0 2 1	4 1 0 1 1 4
9 9 9 9 9 9 9 9 9 9 9 9 9 9 9 9 9 9 9	1-4 2-11 9-16 1-1 2-9 0-0 25-66	1-3 1-3 0-0 0-0 1-2 0-0 3-10	0-0 2-2 6-7 0-0 2-2 1-2 15-22	1 0 1 0 0 5	0 1 7 1 3 1	1 2 2 4 7 2 2 1 3 1 1 1	3 7 24 2 7	1 3 0 1	0 0 0 0 2 1	1 0 1 1 4
9 2nd: 7-16 2:3 8:9	2-11 9-16 1-1 2-9 0-0 25-66	1-3 0-0 0-0 1-2 0-0 3-10	2-2 6-7 0-0 2-2 1-2 15-22	1 0 1 0 0 5	1 7 1 3 1	2 4 7 2 2 1 3 1 1 1	7 24 2 7	3 1 0 4	3 0 4 0 0 0 2 1	0 1 1 4
on 9	9-16 1-1 2-9 0-0 25-66	0-0 0-0 1-2 0-0 3-10	6-7 0-0 2-2 1-2 15-22	0 1 0 0 5	7 1 3 1	7 2 2 1 3 1 1 1	24 2 7	1 1	0 0	1 1 4
2nd: 7-16	1-1 2-9 0-0 25-66 43.8% 66.7%	0-0 1-2 0-0 3-10	0-0 2-2 1-2 15-22	1 0 0 5	1 3 1	2 1 3 1 1 1	7	1 (	0 0	1
2nd: 7-16 2-3 8-9	2-9 0-0 25-66 43.8% 66.7%	1-2 0-0 3-10	2-2 1-2 15-22	0 0 5	3 1 1	3 1 1 1 6	7	1	2 1	4
2nd: 7-16 2-3 8-9	0-0 25-66 43.8% 66.7%	0-0 3-10 3rd: 4-16	1-2 15-22 25.0%	0	1	1 1				
2-3 8-9	25-66 43.8% 66.7%	3-10 3rd: 4-16	15-22	5	1	6	1	2 1		
2-3 8-9	43.8% 66.7%	3rd: 4-16	25.0%				- 1			0
2-3 8-9	43.8% 66.7%	3rd: 4-16	25.0%	14	20 -		68	12 14	1 2	12 2
2-3 8-9	66.7%	3rd: 4-16	25.0%			10  13	00	12 1	7 2	14 4
8-9				4th:	6-16	37.5%	Game	: 25-66	37.9%	De
		0-1	0.0%		6-10	0.0%		3-10 15-22	30.0%	Reb
	Total	3-Ptr			ound					
	FG-FGA	FG-FGA	FT-FTA	Off I	Def T	ot PF	TP	A TO	) Blk	Stl
f	7-14	0-0	3-4	5	3	8 5	17	2 :	1 3	0
ı f	9-16	0-1	2-5	3	6	9 0	20		3 0	1
f	4-10	1-2	0-0	1	3	4 5	9		2	o
	4-7	2-4	2-2	0	5	5 1	12	5	1	3
	2-5	0-2	0-0	0	4	4 1	4	1 1	3 2	0
	1-3	0-1	2-5	2	3	5 2	4			o
	5-11	3-9	2-2	2	4	6 2	15			0
	0-2	0-1	0-0	0	0					0
										0
										0
ilbaoii	0-0	0.0	0.0				۰	0 .	. 0	0
	22-60	6-20	11-10				91	20 1	. 0	4 2
	1 22-69	0-20	11-18	12	J1 4	+ol 19	01	20 1	, 9	4 4
	56.3%	3rd: 8-17	47.1%	4th:		42.9%	Game		46.4%	De
3-7	42.9%	1-5	20.0%		1+5	20.0%		6-20	30.0%	Reb
Y L	n f f g g g g g g g g g g g g g g g g g	f 7-14 n f 9-16 n f 9-16 f 4-10 g 4-7 s 9 2-5 Young 1-3 u 5-11 0-2 is 0-16 is 0-1 inpson 32-69 b 2nd: 9-16 56-3% b 0-1 0.0%	r 7-14 0-0 n f 9-16 0-1 s 9-4-7 2-4 Voung 1-3 0-1 is 0-1 0-0 mpson 0-0 1 32-69 6-20	r f 7:14 0-0 3-4 n f 9:16 0-1 2-0 3-4 n f 9:16 0-1 3-1 3-1 3-1 3-1 3-1 3-1 3-1 3-1 3-1 3	r 7-14 0-0 3-4 5 7 7 1 7 1 7 1 7 1 7 1 7 1 7 1 7 1 7 1	1	r 7-14 0-0 3-4 5 3 8 5 0 0 0 1 0 0 0 0 0 0 0 0 0 0 0 0 0 0 0	1	r   7-14   0-0   3-4   5 3 8 5 17   2 1	1

**STARKVILLE, Miss.** -- Auburn senior Unique Thompson set the all-time career rebounding record for Auburn and had a 22-point, 14-rebound night, but the Tigers let a halftime lead slip away in an 81-68 loss at Mississippi State Tuesday night.

Thompson's 1,119th career rebound came with 5:28 to play in the third quarter, moving her past Becky Jackson for the top spot in the Auburn record book. She will head into her Senior Night with 1,123 career boards.

Thompson's big night, along with a 24-point performance from Honesty Scott-Grayson, kept the Tigers in the game until late. But fatigue set in for the shorthanded Tigers – who dressed just eight players as a result of injuries and suspensions – and the Bulldogs pulled away late.

The Tigers led by as many as 10 in the second quarter and held a 42-36 lead at the half. But MSU outscored Auburn 21-8 in the third quarter to take a 57-50 lead after three. The Tigers would get as close as three points at 67-64 with 5:22 to play as they cut into a 10-point deficit with a 9-2 run. But Auburn would make just one field goal over the final five-plus minutes.

Auburn shot 38 percent from the field (25-66) to MSU's 46 percent (32-69). State out-rebounded Auburn 46-40 and had 23 second-chance points on 15 offensive rebounds.

Four players hit double-figures for Mississippi State, led by 20 points and nine rebounds from Rickea Jackson. Jessika Carter added 17.

#### Game 22: Feb. 25, 2021 #16 Arkansas 74, Auburn 69 Auburn Arena Auburn, Ala.

# | Control | Cont

**AUBURN**-- It was a Senior Night to remember for Auburn's Unique Thompson, who scored 22 points and had 18 rebounds, but the Tigers let a fourth-quarter lead slip away in a 74-69 loss to No. 16 Arkansas Thursday night at Auburn Arena.

The Tigers trailed by as many as 10 in the second quarter, flipped that to a 10-point lead in the third quarter, and were still ahead with less than five minutes to play. But the Razorbacks found their shooting stroke in the final minutes, and Auburn was unable to keep pace down the stretch.

Thompson's 22-point, 18-rebound effort was her 15th double-double of the season. It was also the 57th of her career, which moves her into a tie for eighth place all-time in Southeastern Conference history, alongside SEC greats Chamique Holdsclaw (Tennessee), Armintie Price (Ole Miss) and Alaina Coates (South Carolina).

She had help on the offensive end as three other Tigers hit for double figures. Honesty Scott-Grayson had 18 points and six rebounds, along with a career-high three blocks. Sania Wells dropped a career-high 12 points, knocking down a pair of 3-pointers, and Aicha Coulibaly scored 10 points and pulled down four rebounds.

The Tigers dominated on the boards, out-rebounding Arkansas 47-29. For much of the game, Auburn was also out-shooting the SEC's top-scoring team, but a big fourth quarter for the Razorbacks gave them the edge, 41.4% to 40.0%. Arkansas also knocked down 10 3-pointers, five of them in the fourth quarter.

The first five minutes of the second half saw the Tigers go on a 14-5 run, ending with Wells drawing a charge then knocking down a 3-pointer at the other end to give Auburn a 44-34 lead. It would be 52-47 after three as Arkansas free throws in the closing minutes cut into the Auburn lead. But the longball that had eluded Arkansas through the first 30 minutes finally started falling in the fourth quarter, and the Tigers went cold at the same time as the Razorbacks took their first lead since the second quarter, 66-65, on an Amber Ramirez 3 with 4:16 to play. Auburn was unable to make another field goal the rest of the way, and the Razorbacks held on for the win.

Game 23: Feb. 28, 2021 #20 Tennessee 88, Auburn 54 Thompson-Boling Arena Knoxville, Tenn.

Αu	burn 54 • 5-18.0-15														
			Total	3-Ptr		Reb	oun	ds							
	Player		FG-FGA	FG-FGA	FT-FTA	Off	Def	Tot	PF	TP	A	TO	Blk	Stl	Min
20	Unique Thompson	f	4-15	0-0	2-2	2	3	5	2	10	1	1	1	1	31
00	Alycia Reese	g	3-6	2-4	2-2	0	1	1	2	10	0	1	0	0	26
05	Aicha Coulibaly	9	0-4	0-4	0-0	0	2	2	2	0	1	1	1	3	22
22	Alaina Rice	g	5-12	1-2	0-0	4	1	5	0	11	4	2	0	2	34
23	H. Scott-Grayson	9	3-9	0-1	1-2	2	0	2	4	7	1	4	0	3	19
02	Sania Wells	,	2-6	0-2	2-2	0	0	0	4	6	2	0	0	0	19
03	Annie Hughes		1-4	0-2	0-0	1	2	3	1	2	ō	1	0	0	17
11	Romi Levy		3-11	1-5	1-2	2	0	2	3	8	2	2	1	2	23
13	Kira Lowery		0-0	0-0	0-0	0	1	1	0	0	0	ñ	n	ñ	9
	Team		0.0	0.0	0.0	3	5	8		ď	_	1		Ĭ	
	Totals		21-67	4-20	8-10	14	15	29	18	54	11	13	3	11	200
1st	3FG %: 0-6 0.0%	6-18 0-4	33.3%	3rd: 6-15 1-2	50.0%	4th:	6-16 3-8 2-2	37	7.5% 7.5% 0.0%	Game	21-	20 3	31.3%		Deadbal
	FT %: 2-2 100.0%	1-2	50.0%	3-4											1
							2-2	100	1.0%		8-	10 1	30.0%		-
Ге	nnessee 88 • 15-6,9		EC Total	3-Ptr		Reb	oun		1.0%		8-	10 1	30.0%		1
			Total		FT-FTA		oun	ds .	PF	тр	8- A		80.0% Blk	Stl	Min
,,	Player	-4 SI	Total FG-FGA	FG-FGA		Off	oun	ds Tot	PF		A	то	Blk	Stl 1	Min
00	Player Rennia Davis	-4 SI	FG-FGA 9-14		5-5	Off I	oun	ds .	PF 1	23	A 1	TO 3	Blk 0	1	
00	Player Rennia Davis Rae Burrell	-4 SI	Total FG-FGA	FG-FGA 0-0		Off I	Def 6 4	ds Tot 11 4	PF 1 2	23 14	A 1 4	TO 3 3	Blk 0 0	1	Min 30 27
00	Player Rennia Davis Rae Burrell Kasiyahna Kushkituah	f f	Total FG-FGA 9-14 5-11 8-12	FG-FGA 0-0 2-4 0-0	5-5 2-2 3-7	Off I	Def 6 4 6	Tot 11 4 8	PF 1 2 1	23 14 19	A 1 4 1	TO 3 3 1	Blk 0 0 2	1 1 1	Min 30 27 25
00 12 11 20	Player Rennia Davis Rae Burrell Kasiyahna Kushkituah Tamari Key	f f	FG-FGA 9-14 5-11	0-0 2-4 0-0 0-0	5-5 2-2	0ff   5 0 2 4	Def 6 4 6	11 4 8 10	PF 1 2 1 2 2	23 14 19 10	A 1 4 1 2	TO 3 3 1 0	Blk 0 0 2 4	1 1 1 1	Min 30 27 25 24
00 12 11 20 04	Player Rennia Davis Rae Burrell Kasiyahna Kushkituah Tamari Key Jordan Walker	f f	Total FG-FGA 9-14 5-11 8-12 5-5 1-4	FG-FGA 0-0 2-4 0-0	5-5 2-2 3-7 0-3	Off   5 0 2 4 0	Def 6 4 6 6 5	11 4 8 10 5	PF 1 2 1 2 0	23 14 19 10 3	A 1 4 1 2 4	TO 3 3 1 0 3	Blk 0 0 2 4	1 1 1 0	Min 30 27 25 24 23
00 12 11 20 04 02	Player Rennia Davis Rae Burrell Kasiyahna Kushkituah Tamari Key Jordan Walker Destiny Salary	f f	Total FG-FGA 9-14 5-11 8-12 5-5 1-4 1-1	0-0 2-4 0-0 0-0 0-0 1-1 0-0	5-5 2-2 3-7 0-3 0-0 0-0	0 0 2 4 0 0	Def 6 4 6 6 5 2	11 4 8 10 5	PF 1 2 1 2 0 1 1	23 14 19 10 3 2	A 1 4 1 2 4 3	TO 3 3 1 0 3 1	Blk 0 0 2 4 0	1 1 1 1 0 1	Min 30 27 25 24 23 16
000 12 11 11 120 04 02 10	Player Rennia Davis Rae Burrell Kasiyahna Kushkituah Tamari Key Jordan Walker Destiny Salary Jessie Rennie	f f	Total FG-FGA 9-14 5-11 8-12 5-5 1-4 1-1 0-0	FG-FGA 0-0 2-4 0-0 0-0 1-1 0-0 0-0	5-5 2-2 3-7 0-3 0-0 0-0 0-0	5 0 2 4 0 0	6 4 6 6 5 2	11 4 8 10 5 2	PF 1 2 1 2 0 1 1 1	23 14 19 10 3 2 0	A 1 4 1 2 4 3 0	TO 3 3 1 0 3 1 1	Blk 0 0 2 4 0 0	1 1 1 1 0 1	Min 30 27 25 24 23 16 5
000 112 111 120 104 100 211	Player Rennia Davis Rae Burrell Kaslyahna Kushkituah Tamari Key Jordan Walker Destiny Salary Jessie Rennie Tess Darby	f f	Total FG-FGA 9-14 5-11 8-12 5-5 1-4 1-1	0-0 2-4 0-0 0-0 0-0 1-1 0-0	5-5 2-2 3-7 0-3 0-0 0-0	0 0 2 4 0 0	Def 6 4 6 6 5 2	11 4 8 10 5	PF 1 2 1 2 0 1 1	23 14 19 10 3 2	A 1 4 1 2 4 3	TO 3 3 1 0 3 1	Blk 0 0 2 4 0	1 1 1 1 0 1	Min 30 27 25 24 23 16
000 12 11 12 10 004 10 21 10 10	Player Rennia Davis Rae Burrell Kasiyahna Kushkituah Tamari Key Jordan Walker Destiny Salary Jessie Rennie	f f	Total FG-FGA 9-14 5-11 8-12 5-5 1-4 1-1 0-0 1-2	FG-FGA 0-0 2-4 0-0 0-0 1-1 0-0 0-0 1-2	5-5 2-2 3-7 0-3 0-0 0-0 0-0	5 0 2 4 0 0 1	Def 6 4 6 6 5 2 0 0	11 4 8 10 5 2 1	PF 1 2 1 2 0 1 1 1	23 14 19 10 3 2 0 3 12	A 1 4 1 2 4 3 0 1	TO 3 3 1 0 3 1 1 1	Blk 0 0 2 4 0 0 0	1 1 1 0 1 0 0	Min 30 27 25 24 23 16 5
000 12 11 11 000 04 10 21 10 10 10 10 10 10 10 10 10 10 10 10 10	Player Rennia Davis Rae Burrell Kasiyahna Kushkituah Tamari Key Jordan Walker Destiny Salary Jessie Rennie Tess Darby Jordan Horston	f f	Total FG-FGA 9-14 5-11 8-12 5-5 1-4 1-1 0-0 1-2 3-5	FG-FGA 0-0 2-4 0-0 0-0 1-1 0-0 0-0 1-2 2-2	5-5 2-2 3-7 0-3 0-0 0-0 0-0 0-0 4-6	5 0 2 4 0 0 1	6 4 6 6 5 2 0	111 4 8 10 5 2 1 0 0	PF 1 2 1 2 0 1 1 1 0 2	23 14 19 10 3 2 0 3	A 1 4 1 2 4 3 0 1 0	TO 3 3 1 0 3 1 1 1 1 3	Blk 0 0 2 4 0 0 0	1 1 1 0 1 0 0	Min 30 27 25 24 23 16 5 8 30
100 2 1 100 14 12 10 11 15 11	Player Rennia Davis Rae Burrell Kasiyahna Kushkituah Tamari Key Jordan Walker Destiny Salary Jessie Rennie Tess Darby Jordan Horeton Emily Saunders Marta Suarez	f f	Total FG-FGA 9-14 5-11 8-12 5-5 1-4 1-1 0-0 1-2 3-5 1-2	FG-FGA 0-0 2-4 0-0 0-0 1-1 0-0 0-0 1-2 2-2 0-0	5-5 2-2 3-7 0-3 0-0 0-0 0-0 0-0 4-6 0-0	5 0 2 4 0 0 1 0 0	6 4 6 6 5 2 0 0	ds Tot 11 4 8 10 5 2 1 0 0 0 2	PF 1 2 1 2 0 1 1 1 0 2 0	23 14 19 10 3 2 0 3 12 2	A 1 4 1 2 4 3 0 1 0	TO 3 3 1 0 3 1 1 1 1 2 0	Blk 0 0 2 4 0 0 0 0	1 1 1 0 1 0 0 1	Min 30 27 25 24 23 16 5 8 30 3
100 2 1 100 14 12 10 11 15 11	Player Rennia Davis Rae Burrell Kaslyahna Kushkituah Tamari Key Jordan Walker Destiny Salary Jessie Rennie Tess Darby Jordan Horston Emily Saunders	f f	Total FG-FGA 9-14 5-11 8-12 5-5 1-4 1-1 0-0 1-2 3-5 1-2	FG-FGA 0-0 2-4 0-0 0-0 1-1 0-0 0-0 1-2 2-2 0-0	5-5 2-2 3-7 0-3 0-0 0-0 0-0 0-0 4-6 0-0	0 0 1 0 0 0 2 0 0 0 0 0 0 0 0 0 0 0 0 0	00uni 00uni 6 4 6 6 5 2 0 0 0 0 0 1 2	ds Tot 11 4 8 10 5 2 1 0 0 2	PF 1 2 1 2 0 1 1 1 0 2 0	23 14 19 10 3 2 0 3 12 2	A 1 4 1 2 4 3 0 1 0	TO 3 3 1 0 3 1 1 1 1 1 2 3 0 1	Blk 0 0 2 4 0 0 0 0	1 1 1 0 1 0 0 0 1	Min 30 27 25 24 23 16 5 8 30 3
00 12 11 10 04 02 10 21 10 21 31 33	Player Rennia Davis Rae Burrell Kasiyahna Kushkituah Tamari Key Jordan Walker Destiny Salary Jessie Rennie Tess Darby Jordan Horeton Emily Saunders Marta Suarez Team Totals  10 0 1 0 1 0 1 0 1 0 1 0 1 0 1 0 1 0 1	-4 SI f f f c c c	Total FG-FGA 9-14 5-11 8-12 5-5 1-4 1-1 0-0 1-2 3-5 1-2 0-3	FG-FGA 0-0 2-4 0-0 0-0 1-1 0-0 0-0 1-2 2-2 0-0 0-1	5-5 2-2 3-7 0-3 0-0 0-0 0-0 4-6 0-0 0-0	Off   5	Def 6 4 6 6 5 2 0 0 0 1 2 32 13-18	ds Tot 111 4 8 10 5 2 1 1 0 0 2 1 3 47	PF 1 2 1 2 0 1 1 1 0 2 0 0 0 1 1 1 0 0 2 2 2 1 1 1 0 0 0 0	23 14 19 10 3 2 0 3 12 2 0	A 1 4 1 1 2 4 3 0 0 0 0 0 25	TO 3 3 1 1 1 1 2 3 0 1 1 1 1 1 8 59 10 10 10 10 10 10 10 10 10 10 10 10 10	Blk 0 0 2 2 4 0 0 0 0 1 0 0 0 7 7 57.6%	1 1 1 1 1 0 0 0 0 1 0 0 0	Min 30 27 25 24 23 16 5 8 30 3 9
100 2 11 100 14 11 11 13	Player Rennia Davis Rae Burrell Kasiyahna Kushkituah Tamari Key Jordan Walker Destiny Salary Jessie Rennie Tess Darby Jordan Horeton Emily Saunders Marta Suarez Team Totals	-4 SI	Total FG-FGA 9-14 5-11 8-12 5-5 1-4 1-1 0-0 1-2 3-5 1-2 0-3	FG-FGA 0-0 2-4 0-0 0-0 1-1 0-0 0-0 1-2 2-2 0-0 0-1 6-10 3rd: 8-13	5-5 2-2 3-7 0-3 0-0 0-0 0-0 4-6 0-0 0-0	Off   5	Def 6 4 6 6 5 2 0 0 0 0 1 2 32 13-11	ds Tot 111 4 8 10 5 2 1 1 0 0 2 1 3 47	PF 1 2 1 2 0 1 1 0 2 0 0 0 10	23 14 19 10 3 2 0 3 12 2 0	A 1 4 1 2 4 3 0 0 0 0 0	TO 3 3 1 1 1 1 2 3 0 1 1 1 1 1 8 59 10 10 10 10 10 10 10 10 10 10 10 10 10	Blk 0 0 2 4 0 0 0 0 0 1 0 0 0 7 7	1 1 1 1 1 0 0 0 0 1 0 0 0	Min 30 27 25 24 23 16 5 8 30 3 9
000 12 111 000 04 02 10 021 06 33 1st	Player Rennia Davis Ren Burrell Kasiyahna Kushkituah Tamari Key Jordan Walker Jordan Walker Jessic Rennie Tess Darby Jordan Horeton Emily Saunders Marta Suarez Team Totals  1 - 6 - 8 - 7 - 15 - 4 - 8 - 9 - 2 - 6 - 6 - 7 - 8 - 7 - 8 - 2 - 7 - 8 - 7 - 8 - 3 - 5 - 5 - 8 - 7 - 8 - 3 - 5 - 5 - 8 - 7 - 8 - 3 - 5 - 5 - 8 - 8 - 7 - 8 - 3 - 5 - 5 - 8 - 8 - 7 - 8 - 3 - 5 - 5 - 8 - 8 - 7 - 8 - 3 - 5 - 5 - 8 - 7 - 8 - 3 - 5 - 5 - 8 - 7 - 8 - 3 - 5 - 5 - 8 - 7 - 8 - 3 - 5 - 5 - 8 - 7 - 8 - 3 - 5 - 5 - 8 - 7 - 8 - 3 - 5 - 5 - 8 - 7 - 8 - 3 - 5 - 5 - 8 - 7 - 8 - 3 - 5 - 5 - 8 - 7 - 8 - 3 - 5 - 5 - 8 - 7 - 8 - 3 - 5 - 5 - 8 - 7 - 8 - 3 - 5 - 5 - 8 - 7 - 8 - 3 - 5 - 5 - 8 - 7 - 8 - 3 - 5 - 5 - 8 - 7 - 8 - 3 - 5 - 5 - 8 - 7 - 8 - 7 - 8 - 7 - 8 - 7 - 8 - 7 - 8 - 7 - 8 - 7 - 8 - 7 - 8 - 7 - 8 - 7 - 8 - 7 - 8 - 7 - 8 - 7 - 8 - 7 - 8 - 7 - 8 - 7 - 8 - 7 - 8 - 7 - 8 - 7 - 8 - 7 - 8 - 7 - 8 - 7 - 8 - 7 - 8 - 7 - 8 - 7 - 8 - 7 - 8 - 7 - 8 - 7 - 8 - 7 - 8 - 7 - 8 - 7 - 8 - 7 - 8 - 7 - 8 - 7 - 8 - 7 - 8 - 7 - 8 - 7 - 8 - 7 - 8 - 7 - 8 - 7 - 8 - 7 - 8 - 7 - 8 - 7 - 8 - 7 - 8 - 7 - 8 - 7 - 8 - 7 - 8 - 7 - 8 - 7 - 8 - 7 - 8 - 7 - 8 - 7 - 8 - 7 - 8 - 7 - 8 - 7 - 8 - 7 - 8 - 7 - 8 - 7 - 8 - 7 - 8 - 7 - 8 - 7 - 8 - 7 - 8 - 7 - 8 - 7 - 8 - 7 - 8 - 7 - 8 - 7 - 8 - 7 - 8 - 7 - 8 - 7 - 8 - 7 - 8 - 7 - 8 - 7 - 8 - 7 - 8 - 7 - 8 - 7 - 8 - 7 - 8 - 7 - 8 - 7 - 8 - 7 - 8 - 7 - 8 - 7 - 8 - 7 - 8 - 7 - 8 - 7 - 8 - 7 - 8 - 7 - 8 - 7 - 8 - 7 - 8 - 7 - 8 - 7 - 8 - 7 - 8 - 7 - 8 - 7 - 8 - 7 - 8 - 7 - 8 - 7 - 8 - 7 - 8 - 7 - 8 - 7 - 8 - 7 - 8 - 7 - 8 - 7 - 8 - 7 - 8 - 7 - 8 - 7 - 8 - 7 - 8 - 7 - 8 - 7 - 8 - 7 - 8 - 7 - 8 - 7 - 8 - 7 - 8 - 7 - 8 - 7 - 8 - 7 - 8 - 7 - 8 - 7 - 8 - 7 - 8 - 7 - 8 - 7 - 8 - 7 - 8 - 7 - 8 - 7 - 8 - 7 - 8 - 7 - 8 - 7 - 8 - 7 - 8 - 7 - 8 - 7 - 8 - 7 - 8 - 7 - 8 - 7 - 8 - 7 - 8 - 7 - 8 - 7 - 8 - 7 - 8 - 7 - 8 - 7 - 8 - 7 - 8 - 7 - 8 - 7 - 8 - 7 - 8 - 7 - 8 - 7 - 8 - 7 - 8 - 7 - 8 - 7 - 8 - 7 - 8 - 7 - 8 - 7 - 8 - 7 - 8 - 7 - 8 - 7 - 8 - 7 - 8 - 7 - 8 - 7 - 8 - 7 - 8 - 7 - 8 - 7 - 8 - 7 - 8 - 7 - 8 - 7 - 8 - 7 - 8 - 7 - 8 - 7 - 8 - 7 -	-4 SI f f f c c g	Total FG-FGA 9-14 5-11 8-12 5-5 1-4 1-1 0-0 1-2 3-5 1-2 0-3 34-59 50.0% 0.0% 40.0% Beverly F	FG-FGA 0-0 2-4 0-0 0-0 1-1 0-0 0-0 1-2 2-2 0-0 0-1 6-10 3rd: 8-13 3-4 3-6 Roberts	5-5 2-2 3-7 0-3 0-0 0-0 0-0 4-6 0-0 0-0	Off   5	Def 6 4 6 6 5 2 0 0 0 1 2 32 13-18	ds Tot 111 4 8 10 5 2 1 1 0 0 2 1 3 47	PF 1 2 1 2 0 1 1 1 0 2 0 0 0 10 10 10 10 10 10 10 10 10 10 10	23 14 19 10 3 2 0 3 12 2 0	A 1 4 1 1 2 4 3 0 0 0 0 0 25 25	TO 3 3 1 1 1 1 2 3 0 1 1 1 1 1 8 59 10 10 10 10 10 10 10 10 10 10 10 10 10	Blk 0 0 2 2 4 0 0 0 0 1 0 0 0 7 7 57.6%	1 1 1 1 1 0 0 0 0 1 0 0 0	Min 30 27 25 24 23 16 5 8 30 3 9
000 12 11 12 10 04 02 10 21 10 13 13 13 15 15	Player Rennia Davis Rae Burrell Kasiyahna Kushkituah Tamari Key Jordan Walker Jordan Walker Jessier Rennie Jordan Horston Emily Saunders Marta Suarez Team Totals 1-16 % 1-16 % 1-16 % 1-16 % 1-16 % 1-16 % 1-16 % 1-16 % 1-16 % 1-16 % 1-16 % 1-16 % 1-16 % 1-16 % 1-16 % 1-16 % 1-16 % 1-16 % 1-16 % 1-16 % 1-16 % 1-16 % 1-16 % 1-16 % 1-16 % 1-16 % 1-16 % 1-16 % 1-16 % 1-16 % 1-16 % 1-16 % 1-16 % 1-16 % 1-16 % 1-16 % 1-16 % 1-16 % 1-16 % 1-16 % 1-16 % 1-16 % 1-16 % 1-16 % 1-16 % 1-16 % 1-16 % 1-16 % 1-16 % 1-16 % 1-16 % 1-16 % 1-16 % 1-16 % 1-16 % 1-16 % 1-16 % 1-16 % 1-16 % 1-16 % 1-16 % 1-16 % 1-16 % 1-16 % 1-16 % 1-16 % 1-16 % 1-16 % 1-16 % 1-16 % 1-16 % 1-16 % 1-16 % 1-16 % 1-16 % 1-16 % 1-16 % 1-16 % 1-16 % 1-16 % 1-16 % 1-16 % 1-16 % 1-16 % 1-16 % 1-16 % 1-16 % 1-16 % 1-16 % 1-16 % 1-16 % 1-16 % 1-16 % 1-16 % 1-16 % 1-16 % 1-16 % 1-16 % 1-16 % 1-16 % 1-16 % 1-16 % 1-16 % 1-16 % 1-16 % 1-16 % 1-16 % 1-16 % 1-16 % 1-16 % 1-16 % 1-16 % 1-16 % 1-16 % 1-16 % 1-16 % 1-16 % 1-16 % 1-16 % 1-16 % 1-16 % 1-16 % 1-16 % 1-16 % 1-16 % 1-16 % 1-16 % 1-16 % 1-16 % 1-16 % 1-16 % 1-16 % 1-16 % 1-16 % 1-16 % 1-16 % 1-16 % 1-16 % 1-16 % 1-16 % 1-16 % 1-16 % 1-16 % 1-16 % 1-16 % 1-16 % 1-16 % 1-16 % 1-16 % 1-16 % 1-16 % 1-16 % 1-16 % 1-16 % 1-16 % 1-16 % 1-16 % 1-16 % 1-16 % 1-16 % 1-16 % 1-16 % 1-16 % 1-16 % 1-16 % 1-16 % 1-16 % 1-16 % 1-16 % 1-16 % 1-16 % 1-16 % 1-16 % 1-16 % 1-16 % 1-16 % 1-16 % 1-16 % 1-16 % 1-16 % 1-16 % 1-16 % 1-16 % 1-16 % 1-16 % 1-16 % 1-16 % 1-16 % 1-16 % 1-16 % 1-16 % 1-16 % 1-16 % 1-16 % 1-16 % 1-16 % 1-16 % 1-16 % 1-16 % 1-16 % 1-16 % 1-16 % 1-16 % 1-16 % 1-16 % 1-16 % 1-16 % 1-16 % 1-16 % 1-16 % 1-16 % 1-16 % 1-16 % 1-16 % 1-16 % 1-16 % 1-16 % 1-16 % 1-16 % 1-16 % 1-16 % 1-16 % 1-16 % 1-16 % 1-16 % 1-16 % 1-16 % 1-16 % 1-16 % 1-16 % 1-16 % 1-16 % 1-16 % 1-16 % 1-16 % 1-16 % 1-16 % 1-16 % 1-16 % 1-16 % 1-16 % 1-16 % 1-16 % 1-16 % 1-16 % 1-16 % 1-16 % 1-16 % 1-16 % 1-16 % 1-16 % 1-16 % 1-16 % 1-16 % 1-16 % 1-16 % 1-16 % 1-16 % 1-16 % 1-16 % 1-16 % 1-16 % 1-16 % 1-16 % 1-16 % 1-16 % 1-16 % 1-16 % 1-16 % 1	-4 SI f f f c c g	Total FG-FGA 9-14 5-11 8-12 5-5 1-4 1-1 0-0 1-2 3-5 1-2 0-3 34-59 50.0% 0.0% 40.0% Beverly F	FG-FGA 0-0 2-4 0-0 0-0 1-1 0-0 0-0 1-2 2-2 0-0 0-1 6-10 3rd: 8-13 3-4 3-6 Roberts	5-5 2-2 3-7 0-3 0-0 0-0 0-0 4-6 0-0 0-0	Off   5	Def 6 4 6 6 5 2 0 0 0 1 2 32 13-18	ds Tot 111 4 8 10 5 2 1 1 0 0 2 1 3 47	PF 1 2 1 2 0 1 1 1 0 2 0 0 0 10 10 10 10 10 10 10 10 10 10 10	23 14 19 10 3 2 0 3 12 2 0	A 1 4 1 1 2 4 3 0 0 0 0 0 25 25	TO 3 3 1 1 1 1 2 3 0 1 1 1 1 1 8 59 10 10 10 10 10 10 10 10 10 10 10 10 10	Blk 0 0 2 2 4 0 0 0 0 1 0 0 0 7 7 57.6%	1 1 1 1 1 0 0 0 0 1 0 0 0	Min 30 27 25 24 23 16 5 8 30 3 9
00 12 11 10 04 02 10 21 10 21 33 133	Player Rennia Davis Ren Burrell Kasiyahna Kushkituah Tamari Key Jordan Walker Jordan Walker Jessic Rennie Tess Darby Jordan Horeton Emily Saunders Marta Suarez Team Totals  1 - 6 - 8 - 7 - 15 - 4 - 8 - 9 - 2 - 6 - 6 - 7 - 8 - 7 - 8 - 2 - 7 - 8 - 7 - 8 - 3 - 5 - 5 - 8 - 7 - 8 - 3 - 5 - 5 - 8 - 7 - 8 - 3 - 5 - 5 - 8 - 8 - 7 - 8 - 3 - 5 - 5 - 8 - 8 - 7 - 8 - 3 - 5 - 5 - 8 - 8 - 7 - 8 - 3 - 5 - 5 - 8 - 7 - 8 - 3 - 5 - 5 - 8 - 7 - 8 - 3 - 5 - 5 - 8 - 7 - 8 - 3 - 5 - 5 - 8 - 7 - 8 - 3 - 5 - 5 - 8 - 7 - 8 - 3 - 5 - 5 - 8 - 7 - 8 - 3 - 5 - 5 - 8 - 7 - 8 - 3 - 5 - 5 - 8 - 7 - 8 - 3 - 5 - 5 - 8 - 7 - 8 - 3 - 5 - 5 - 8 - 7 - 8 - 3 - 5 - 5 - 8 - 7 - 8 - 3 - 5 - 5 - 8 - 7 - 8 - 3 - 5 - 5 - 8 - 7 - 8 - 3 - 5 - 5 - 8 - 7 - 8 - 7 - 8 - 7 - 8 - 7 - 8 - 7 - 8 - 7 - 8 - 7 - 8 - 7 - 8 - 7 - 8 - 7 - 8 - 7 - 8 - 7 - 8 - 7 - 8 - 7 - 8 - 7 - 8 - 7 - 8 - 7 - 8 - 7 - 8 - 7 - 8 - 7 - 8 - 7 - 8 - 7 - 8 - 7 - 8 - 7 - 8 - 7 - 8 - 7 - 8 - 7 - 8 - 7 - 8 - 7 - 8 - 7 - 8 - 7 - 8 - 7 - 8 - 7 - 8 - 7 - 8 - 7 - 8 - 7 - 8 - 7 - 8 - 7 - 8 - 7 - 8 - 7 - 8 - 7 - 8 - 7 - 8 - 7 - 8 - 7 - 8 - 7 - 8 - 7 - 8 - 7 - 8 - 7 - 8 - 7 - 8 - 7 - 8 - 7 - 8 - 7 - 8 - 7 - 8 - 7 - 8 - 7 - 8 - 7 - 8 - 7 - 8 - 7 - 8 - 7 - 8 - 7 - 8 - 7 - 8 - 7 - 8 - 7 - 8 - 7 - 8 - 7 - 8 - 7 - 8 - 7 - 8 - 7 - 8 - 7 - 8 - 7 - 8 - 7 - 8 - 7 - 8 - 7 - 8 - 7 - 8 - 7 - 8 - 7 - 8 - 7 - 8 - 7 - 8 - 7 - 8 - 7 - 8 - 7 - 8 - 7 - 8 - 7 - 8 - 7 - 8 - 7 - 8 - 7 - 8 - 7 - 8 - 7 - 8 - 7 - 8 - 7 - 8 - 7 - 8 - 7 - 8 - 7 - 8 - 7 - 8 - 7 - 8 - 7 - 8 - 7 - 8 - 7 - 8 - 7 - 8 - 7 - 8 - 7 - 8 - 7 - 8 - 7 - 8 - 7 - 8 - 7 - 8 - 7 - 8 - 7 - 8 - 7 - 8 - 7 - 8 - 7 - 8 - 7 - 8 - 7 - 8 - 7 - 8 - 7 - 8 - 7 - 8 - 7 - 8 - 7 - 8 - 7 - 8 - 7 - 8 - 7 - 8 - 7 - 8 - 7 - 8 - 7 - 8 - 7 - 8 - 7 - 8 - 7 - 8 - 7 - 8 - 7 - 8 - 7 - 8 - 7 - 8 - 7 - 8 - 7 - 8 - 7 - 8 - 7 - 8 - 7 - 8 - 7 - 8 - 7 - 8 - 7 - 8 - 7 - 8 - 7 - 8 - 7 - 8 - 7 - 8 - 7 - 8 - 7 - 8 - 7 - 8 - 7 - 8 - 7 - 8 - 7 - 8 - 7 - 8 - 7 - 8 - 7 - 8 - 7 - 8 - 7 - 8 - 7 - 8 - 7 - 8 - 7 - 8 - 7 - 8 - 7 - 8 - 7 - 8 - 7 - 8 - 7 - 8 - 7 - 8 - 7 - 8 - 7 - 8 - 7 - 8 - 7 - 8 - 7 -	-4 SI  f f f c c g	Total FG-FGA 9-14 5-11 8-12 5-5 1-4 1-1 0-0 1-2 3-5 1-2 0-3 34-59 50.0% 40.0%	FG-FGA 0-0 2-4 0-0 0-0 1-1 0-0 0-0 1-2 2-2 0-0 0-1 6-10 3rd: 8-13 3-4 6-9 Roberts	5-5 2-2 3-7 0-3 0-0 0-0 0-0 4-6 0-0 0-0 14-23 66.7%	Off   5	00uni 00uni 00uni 00uni 00uni 00uni 00uni 00uni 00uni 00uni 00uni 00uni 00uni 00uni 00uni 00uni 00uni 00uni 00uni 00uni 00uni 00uni 00uni 00uni 00uni 00uni 00uni 00uni 00uni 00uni 00uni 00uni 00uni 00uni 00uni 00uni 00uni 00uni 00uni 00uni 00uni 00uni 00uni 00uni 00uni 00uni 00uni 00uni 00uni 00uni 00uni 00uni 00uni 00uni 00uni 00uni 00uni 00uni 00uni 00uni 00uni 00uni 00uni 00uni 00uni 00uni 00uni 00uni 00uni 00uni 00uni 00uni 00uni 00uni 00uni 00uni 00uni 00uni 00uni 00uni 00uni 00uni 00uni 00uni 00uni 00uni 00uni 00uni 00uni 00uni 00uni 00uni 00uni 00uni 00uni 00uni 00uni 00uni 00uni 00uni 00uni 00uni 00uni 00uni 00uni 00uni 00uni 00uni 00uni 00uni 00uni 00uni 00uni 00uni 00uni 00uni 00uni 00uni 00uni 00uni 00uni 00uni 00uni 00uni 00uni 00uni 00uni 00uni 00uni 00uni 00uni 00uni 00uni 00uni 00uni 00uni 00uni 00uni 00uni 00uni 00uni 00uni 00uni 00uni 00uni 00uni 00uni 00uni 00uni 00uni 00uni 00uni 00uni 00uni 00uni 00uni 00uni 00uni 00uni 00uni 00uni 00uni 00uni 00uni 00uni 00uni 00uni 00uni 00uni 00uni 00uni 00uni 00uni 00uni 00uni 00uni 00uni 00uni 00uni 00uni 00uni 00uni 00uni 00uni 00uni 00uni 00uni 00uni 00uni 00uni 00uni 00uni 00uni 00uni 00uni 00uni 00uni 00uni 00uni 00uni 00uni 00uni 00uni 00uni 00uni 00uni 00uni 00uni 00uni 00uni 00uni 00uni 00uni 00uni 00uni 00uni 00uni 00uni 00uni 00uni 00uni 00uni 00uni 00uni 00uni 00uni 00uni 00uni 00uni 00uni 00uni 00uni 00uni 00uni 00uni 00uni 00uni 00uni 00uni 00uni 00uni 00uni 00uni 00uni 00uni 00uni 00uni 00uni 00uni 00uni 00uni 00uni 00uni 00uni 00uni 00uni 00uni 00uni 00uni 00uni 00uni 00uni 00uni 00uni 00uni 00uni 00uni 00uni 00uni 00uni 00uni 00uni 00uni 00uni 00uni 00uni 00uni 00uni 00uni 00uni 00uni 00uni 00uni 00uni 00uni 00uni 00uni 00uni 00uni 00uni 00uni 00uni 00uni 00uni 00uni 00uni 00uni 00uni 00uni 00uni 00uni 00uni 00uni 00uni 00uni 00uni 00uni 00uni 00uni 00uni 00uni 00uni 00uni 00uni 00uni 00uni 00uni 00uni 00uni 00uni 00uni 00uni 00uni 00uni 00uni 00uni 00uni 00uni 00uni 00uni 00uni 00uni 00uni 00uni 00uni 00uni 00uni 00uni 00uni 00uni 00uni	111 4 8 10 5 2 1 1 0 0 2 1 3 47	PF 1 2 1 2 0 0 1 1 1 0 0 0 0 0 1 1 0 1 0 0 0 0	23 14 19 10 3 2 0 3 12 2 0	A 1 4 1 1 2 4 3 0 0 0 0 0 25 25	TO 3 3 1 1 1 1 2 3 0 1 1 1 1 1 8 59 10 10 10 10 10 10 10 10 10 10 10 10 10	Blk 0 0 2 2 4 0 0 0 0 1 0 0 0 7 7 57.6%	1 1 1 1 1 0 0 0 0 1 0 0 0	Min 30 27 25 24 23 16 5 8 30 3 9
000 12 11 10 00 04 00 21 10 21 10 21 10 21 10 10 10 10 10 10 10 10 10 10 10 10 10	Player Rennia Davis Rae Burrell Kasiyahna Kushkituah Tamari Keyer Jordan Wayer Jordan Wayer Jordan Horston Emily Saunders Marta Suarez Team Totals 10 2 0 0 0 0 0 0 0 0 0 0 0 0 0 0 0 0 0 0	-4 SI  f f f c c g	Total FG-FGA 9-14 5-11 8-12 5-5 1-4 1-1 0-0 1-2 3-5 1-2 0-3 34-59 50.0% 40.0%	FG-FGA 0-0 2-4 0-0 0-0 1-1 0-0 1-2 2-2 0-0 0-1 6-10 3nd: 8-13 3-4 6-9 Roberts	5-5 2-2 3-7 0-3 0-0 0-0 0-0 4-6 0-0 0-0 14-23 66.7%	Off   5	00uni 00uni 00uni 00uni 00uni 00uni 00uni 00uni 00uni 00uni 00uni 00uni 00uni 00uni 00uni 00uni 00uni 00uni 00uni 00uni 00uni 00uni 00uni 00uni 00uni 00uni 00uni 00uni 00uni 00uni 00uni 00uni 00uni 00uni 00uni 00uni 00uni 00uni 00uni 00uni 00uni 00uni 00uni 00uni 00uni 00uni 00uni 00uni 00uni 00uni 00uni 00uni 00uni 00uni 00uni 00uni 00uni 00uni 00uni 00uni 00uni 00uni 00uni 00uni 00uni 00uni 00uni 00uni 00uni 00uni 00uni 00uni 00uni 00uni 00uni 00uni 00uni 00uni 00uni 00uni 00uni 00uni 00uni 00uni 00uni 00uni 00uni 00uni 00uni 00uni 00uni 00uni 00uni 00uni 00uni 00uni 00uni 00uni 00uni 00uni 00uni 00uni 00uni 00uni 00uni 00uni 00uni 00uni 00uni 00uni 00uni 00uni 00uni 00uni 00uni 00uni 00uni 00uni 00uni 00uni 00uni 00uni 00uni 00uni 00uni 00uni 00uni 00uni 00uni 00uni 00uni 00uni 00uni 00uni 00uni 00uni 00uni 00uni 00uni 00uni 00uni 00uni 00uni 00uni 00uni 00uni 00uni 00uni 00uni 00uni 00uni 00uni 00uni 00uni 00uni 00uni 00uni 00uni 00uni 00uni 00uni 00uni 00uni 00uni 00uni 00uni 00uni 00uni 00uni 00uni 00uni 00uni 00uni 00uni 00uni 00uni 00uni 00uni 00uni 00uni 00uni 00uni 00uni 00uni 00uni 00uni 00uni 00uni 00uni 00uni 00uni 00uni 00uni 00uni 00uni 00uni 00uni 00uni 00uni 00uni 00uni 00uni 00uni 00uni 00uni 00uni 00uni 00uni 00uni 00uni 00uni 00uni 00uni 00uni 00uni 00uni 00uni 00uni 00uni 00uni 00uni 00uni 00uni 00uni 00uni 00uni 00uni 00uni 00uni 00uni 00uni 00uni 00uni 00uni 00uni 00uni 00uni 00uni 00uni 00uni 00uni 00uni 00uni 00uni 00uni 00uni 00uni 00uni 00uni 00uni 00uni 00uni 00uni 00uni 00uni 00uni 00uni 00uni 00uni 00uni 00uni 00uni 00uni 00uni 00uni 00uni 00uni 00uni 00uni 00uni 00uni 00uni 00uni 00uni 00uni 00uni 00uni 00uni 00uni 00uni 00uni 00uni 00uni 00uni 00uni 00uni 00uni 00uni 00uni 00uni 00uni 00uni 00uni 00uni 00uni 00uni 00uni 00uni 00uni 00uni 00uni 00uni 00uni 00uni 00uni 00uni 00uni 00uni 00uni 00uni 00uni 00uni 00uni 00uni 00uni 00uni 00uni 00uni 00uni 00uni 00uni 00uni 00uni 00uni 00uni 00uni 00uni 00uni 00uni 00uni 00uni 00uni 00uni 00uni 00uni 00uni 00uni 00uni 00uni 00uni 00uni	111 4 8 10 5 2 1 1 0 0 2 1 3 47	PF 1 2 1 2 0 0 1 1 1 0 0 0 0 0 1 1 0 1 0 0 0 0	23 14 19 10 3 2 0 3 12 2 0	A 1 4 1 2 4 3 0 0 0 0 0 25	TO 3 3 1 1 1 1 2 3 0 1 1 1 1 1 8 59 10 10 10 10 10 10 10 10 10 10 10 10 10	Blk 0 0 2 4 4 0 0 0 0 1 0 0 0 7 7 7 57.6% 50.0%	1 1 1 1 1 0 0 0 0 1 0 0 0	Min 30 27 25 24 23 16 5 8 30 3 9
000 112 111 120 004 002 110 021 100 211 033 133 134 135 156 160 160 160 160 160 160 160 160 160 16	Player Rennia Davis Rae Burrell Kasiyahna Kushiktuah Tamari Key Jordan Walker Destiny Salary Jessie Rennie Jessie Rennie Jerdan Horston Emily Saunders Marta Suarez Team Totals  19 10 1 1 1 1 1 1 1 1 1 1 1 1 1 1 1 1 1	f f f c c c g g	Total FG-FGA 9-14 5-11 8-12 5-5 1-4 1-1 0-0 1-2 3-5 1-2 0-3 34-59 50.0% 60.0% 60.0% 60.0% 60.0% 60.0% 60.0% 60.0% 60.0% 60.0% 60.0% 60.0% 60.0% 60.0% 60.0% 60.0% 60.0% 60.0% 60.0% 60.0% 60.0% 60.0% 60.0% 60.0% 60.0% 60.0% 60.0% 60.0% 60.0% 60.0% 60.0% 60.0% 60.0% 60.0% 60.0% 60.0% 60.0% 60.0% 60.0% 60.0% 60.0% 60.0% 60.0% 60.0% 60.0% 60.0% 60.0% 60.0% 60.0% 60.0% 60.0% 60.0% 60.0% 60.0% 60.0% 60.0% 60.0% 60.0% 60.0% 60.0% 60.0% 60.0% 60.0% 60.0% 60.0% 60.0% 60.0% 60.0% 60.0% 60.0% 60.0% 60.0% 60.0% 60.0% 60.0% 60.0% 60.0% 60.0% 60.0% 60.0% 60.0% 60.0% 60.0% 60.0% 60.0% 60.0% 60.0% 60.0% 60.0% 60.0% 60.0% 60.0% 60.0% 60.0% 60.0% 60.0% 60.0% 60.0% 60.0% 60.0% 60.0% 60.0% 60.0% 60.0% 60.0% 60.0% 60.0% 60.0% 60.0% 60.0% 60.0% 60.0% 60.0% 60.0% 60.0% 60.0% 60.0% 60.0% 60.0% 60.0% 60.0% 60.0% 60.0% 60.0% 60.0% 60.0% 60.0% 60.0% 60.0% 60.0% 60.0% 60.0% 60.0% 60.0% 60.0% 60.0% 60.0% 60.0% 60.0% 60.0% 60.0% 60.0% 60.0% 60.0% 60.0% 60.0% 60.0% 60.0% 60.0% 60.0% 60.0% 60.0% 60.0% 60.0% 60.0% 60.0% 60.0% 60.0% 60.0% 60.0% 60.0% 60.0% 60.0% 60.0% 60.0% 60.0% 60.0% 60.0% 60.0% 60.0% 60.0% 60.0% 60.0% 60.0% 60.0% 60.0% 60.0% 60.0% 60.0% 60.0% 60.0% 60.0% 60.0% 60.0% 60.0% 60.0% 60.0% 60.0% 60.0% 60.0% 60.0% 60.0% 60.0% 60.0% 60.0% 60.0% 60.0% 60.0% 60.0% 60.0% 60.0% 60.0% 60.0% 60.0% 60.0% 60.0% 60.0% 60.0% 60.0% 60.0% 60.0% 60.0% 60.0% 60.0% 60.0% 60.0% 60.0% 60.0% 60.0% 60.0% 60.0% 60.0% 60.0% 60.0% 60.0% 60.0% 60.0% 60.0% 60.0% 60.0% 60.0% 60.0% 60.0% 60.0% 60.0% 60.0% 60.0% 60.0% 60.0% 60.0% 60.0% 60.0% 60.0% 60.0% 60.0% 60.0% 60.0% 60.0% 60.0% 60.0% 60.0% 60.0% 60.0% 60.0% 60.0% 60.0% 60.0% 60.0% 60.0% 60.0% 60.0% 60.0% 60.0% 60.0% 60.0% 60.0% 60.0% 60.0% 60.0% 60.0% 60.0% 60.0% 60.0% 60.0% 60.0% 60.0% 60.0% 60.0% 60.0% 60.0% 60.0% 60.0% 60.0% 60.0% 60.0% 60.0% 60.0% 60.0% 60.0% 60.0% 60.0% 60.0% 60.0% 60.0% 60.0% 60.0% 60.0% 60.0% 60.0% 60.0% 60.0% 60.0% 60.0% 60.0% 60.0% 60.0% 60.0% 60.0% 60.0% 60.0% 60.0% 60.0% 60.0% 60.0% 60.0% 60.0% 60.0% 60.0% 60.0% 60.0% 60.0% 60.0% 60.0% 60.0% 60.0% 60.0% 60.0% 60.0% 60.0% 60.0%	FG-FGA 0-0 2-4 0-0 0-0 1-1 0-0 0-0 1-2 2-2 0-0 0-1 6-10 3-d: 8-13 3-4 6-9 Roberts	5-5 2-2 3-7 0-3 0-0 0-0 0-0 4-6 0-0 0-0 14-23 66.7%	Off   5	00uni 00uni 00uni 00uni 00uni 00uni 00uni 00uni 00uni 00uni 00uni 00uni 00uni 00uni 00uni 00uni 00uni 00uni 00uni 00uni 00uni 00uni 00uni 00uni 00uni 00uni 00uni 00uni 00uni 00uni 00uni 00uni 00uni 00uni 00uni 00uni 00uni 00uni 00uni 00uni 00uni 00uni 00uni 00uni 00uni 00uni 00uni 00uni 00uni 00uni 00uni 00uni 00uni 00uni 00uni 00uni 00uni 00uni 00uni 00uni 00uni 00uni 00uni 00uni 00uni 00uni 00uni 00uni 00uni 00uni 00uni 00uni 00uni 00uni 00uni 00uni 00uni 00uni 00uni 00uni 00uni 00uni 00uni 00uni 00uni 00uni 00uni 00uni 00uni 00uni 00uni 00uni 00uni 00uni 00uni 00uni 00uni 00uni 00uni 00uni 00uni 00uni 00uni 00uni 00uni 00uni 00uni 00uni 00uni 00uni 00uni 00uni 00uni 00uni 00uni 00uni 00uni 00uni 00uni 00uni 00uni 00uni 00uni 00uni 00uni 00uni 00uni 00uni 00uni 00uni 00uni 00uni 00uni 00uni 00uni 00uni 00uni 00uni 00uni 00uni 00uni 00uni 00uni 00uni 00uni 00uni 00uni 00uni 00uni 00uni 00uni 00uni 00uni 00uni 00uni 00uni 00uni 00uni 00uni 00uni 00uni 00uni 00uni 00uni 00uni 00uni 00uni 00uni 00uni 00uni 00uni 00uni 00uni 00uni 00uni 00uni 00uni 00uni 00uni 00uni 00uni 00uni 00uni 00uni 00uni 00uni 00uni 00uni 00uni 00uni 00uni 00uni 00uni 00uni 00uni 00uni 00uni 00uni 00uni 00uni 00uni 00uni 00uni 00uni 00uni 00uni 00uni 00uni 00uni 00uni 00uni 00uni 00uni 00uni 00uni 00uni 00uni 00uni 00uni 00uni 00uni 00uni 00uni 00uni 00uni 00uni 00uni 00uni 00uni 00uni 00uni 00uni 00uni 00uni 00uni 00uni 00uni 00uni 00uni 00uni 00uni 00uni 00uni 00uni 00uni 00uni 00uni 00uni 00uni 00uni 00uni 00uni 00uni 00uni 00uni 00uni 00uni 00uni 00uni 00uni 00uni 00uni 00uni 00uni 00uni 00uni 00uni 00uni 00uni 00uni 00uni 00uni 00uni 00uni 00uni 00uni 00uni 00uni 00uni 00uni 00uni 00uni 00uni 00uni 00uni 00uni 00uni 00uni 00uni 00uni 00uni 00uni 00uni 00uni 00uni 00uni 00uni 00uni 00uni 00uni 00uni 00uni 00uni 00uni 00uni 00uni 00uni 00uni 00uni 00uni 00uni 00uni 00uni 00uni 00uni 00uni 00uni 00uni 00uni 00uni 00uni 00uni 00uni 00uni 00uni 00uni 00uni 00uni 00uni 00uni 00uni 00uni 00uni 00uni 00uni 00uni 00uni 00uni 00uni 00uni 00uni	10 5 2 1 0 0 0 2 1 3 47 100 100 100 100 100 100 100 100 100 10	PF 1 2 1 2 0 0 1 1 1 0 0 0 0 0 0 1 1 0 0 0 0	23 14 19 10 3 2 0 3 12 2 0	A 1 4 1 2 4 4 3 0 0 0 0 0 25 34 6-14	TO 3 3 1 1 0 3 3 1 1 1 1 3 0 1 1 1 1 1 8 59 1 1 2 2 3 1 1 2 2 3 1 1 2 2 3 1 1 2 2 3 1 1 2 3 1 1 1 1	Blk 0 0 0 2 4 4 0 0 0 0 0 1 1 0 0 0 7 7 57.6% 50.9%	1 1 1 1 0 0 0 0 0 0 0	Min 30 27 25 24 23 16 5 8 30 3 9

**KNOXVILLE, Tenn.**-- Three Tigers scored in double figures, but No. 20 Tennessee's size and speed were too much in an 88-54 loss Sunday afternoon at Thompson-Boling Arena.

The Tigers will be the No. 13 seed in this week's SEC Tournament and will face Florida in the first round. Game time is 3 p.m. CT Wednesday in Greenville, S.C.

Alaina Rice led Auburn with 11 points and four assists and shared the team lead with five rebounds. Unique Thompson also had five rebounds along with 10 points, and Alycia Reese matched a season-high with 10 points as well. Romi Levy added eight points, and Honesty Scott-Grayson and Aicha Coulibaly each had three steals.

Tennessee shot 58 percent from the field, a season-high by an Auburn opponent, hitting 34-of-59 shots. Auburn was 21-of-67 (31%). The Tigers forced the Lady Vols into 18 turnovers, converting those into 17 points, but UT out-rebounded Auburn 47-29.

Rennia Davis scored 23 points to lead Tennessee, and Kasi Kushkituah added 19.

## 2020-21 Auburn Women's Basketball Auburn Combined Team Statistics (as of Feb 28, 2021) All games

RECORD:	OVERALL	HOME	AWAY	NEUTRAL
ALL GAMES	5-18	5-9	0-9	0-0
CONFERENCE	0-15	0-7	0-8	0-0
NON-CONFERENCE	5-3	5-2	0-1	0-0

					Total		3-Poir	nt	F-Thro	w		Rebou	ınds									
##	Player	gp-gs	min	avg	fg-fga	fg%	3fg-fga	3fg%	ft-fta	ft%	off	def	tot	avg	pf	dq	а	to	blk	stl	pts	avg
20	Unique Thompson	20-20	636	31.8	138-282	.489	1-1	1.000	79-103	.767	108	150	258	12.9	52	1	25	52	8	47	356	17.8
23	H. Scott-Grayson	23-23	647	28.1	124-300	.413	22-71	.310	65-86	.756	21	73	94	4.1	58	0	38	44	5	48	335	14.6
14	Jala Jordan	15-7	249	16.6	39-113	.345	15-53	.283	15-22	.682	17	31	48	3.2	35	1	11	23	11	7	108	7.2
01	Keya Patton	16-8	360	22.5	34-104	.327	9-38	.237	19-24	.792	9	18	27	1.7	21	0	11	17	1	13	96	6.0
11	Romi Levy	22-14	484	22.0	51-140	.364	16-61	.262	5-14	.357	24	63	87	4.0	42	0	33	32	10	33	123	5.6
05	Aicha Coulibaly	22-6	408	18.5	42-119	.353	4-29	.138	23-37	.622	21	48	69	3.1	34	0	19	23	10	18	111	5.0
22	Alaina Rice	21-11	435	20.7	35-118	.297	11-36	.306	20-27	.741	26	24	50	2.4	30	0	41	48	1	18	101	4.8
02	Sania Wells	22-1	316	14.4	23-94	.245	11-41	.268	18-28	.643	6	13	19	0.9	32	0	17	18	1	9	75	3.4
03	Annie Hughes	23-10	367	16.0	27-76	.355	8-33	.242	7-12	.583	21	27	48	2.1	21	0	12	17	2	18	69	3.0
00	Alycia Reese	15-3	194	12.9	13-39	.333	9-30	.300	8-8	1.000	5	8	13	0.9	14	0	5	7	0	4	43	2.9
13	Kira Lowery	21-9	326	15.5	18-37	.486	1-5	.200	17-23	.739	3	21	24	1.1	13	0	30	39	2	15	54	2.6
30	M. Robinson-Nwagwu	14-3	151	10.8	8-30	.267	1-10	.100	8-9	.889	2	13	15	1.1	7	0	20	27	1	12	25	1.8
04	Riley Donahue	3-0	2	0.7	1-1	1.000	1-1	1.000	0-0	.000	0	0	0	0.0	1	0	0	1	0	0	3	1.0
24	Carsen McFadden	6-0	21	3.5	1-3	.333	0-0	.000	1-2	.500	2	1	3	0.5	0	0	4	1	0	1	3	0.5
10	Kiyae' White	1-0	4	4.0	0-2	.000	0-0	.000	0-0	.000	1	2	3	3.0	1	0	0	0	0	0	0	0.0
	Team										54	53	107					10				
	Total	23	4600		554-1458	.380	109-409	.267	285-395	.722	320	545	865	37.6	361	2	266	359	52	243	1502	65.3
	Opponents	23	4600		612-1357	.451	184-496	.371	258-358	.721	246	636	882	38.3	380	-	373	413	71	192	1666	72.4

TEAM STATISTICS	AU	OPP
SCORING	1502	1666
Points per game	65.3	72.4
Scoring margin	-7.1	-
FIELD ĞOALS-ATT	554-1458	612-1357
Field goal pct	.380	.451
3 POINT FG-ATT	109-409	184-496
3-point FG pct	.267	.371
3-pt FG made per game	4.7	8.0
FREE THROWS-ATT	285-395	258-358
Free throw pct	.722	.721
F-Throws made per game	12.4	11.2
REBOUNDS	865	882
Rebounds per game	37.6	38.3
Rebounding margin	-0.7	-
ASSISTS	266	373
Assists per game	11.6	16.2
TURNOVERS	359	413
Turnovers per game	15.6	18.0
Turnover margin	+2.3	-
Assist/turnover ratio	0.7	0.9
STEALS	243	192
Steals per game	10.6	8.3
BLOCKS	52	71
Blocks per game	2.3	3.1
ATTENDANCE	7873	10716
Home games-Avg/Game	14-562	9-1191
Neutral site-Avg/Game	-	0-0

Score by Periods	1st	2nd	3rd	4th	Totals
Auburn	320	361	404	417	1502
Opponents	397	369	452	448	1666

	Date	Opponent		Score	Att.
	11/25/20	USC UPSTATE	W	82-41	588
	11/28/20	SAMFORD	W	66-64	540
	12/01/20	GARDNER-WEBB	W	97-61	487
	12/05/20	at Houston	L	61-71	509
	12/13/20	SOUTH ALABAMA	W	74-66	520
	12/16/20	SFA	L	54-67	445
	12/17/20	NORTH FLORIDA	W	94-81	449
	12/20/20	BELMONT	L	57-78	515
×	12/31/20	at LSU	L	43-56	687
×	01/03/21	GEORGIA	L	44-76	657
×	01/07/21	at Ole Miss	L	58-62	851
×	01/17/21	at Florida	L	54-68	702
×	01/21/21	KENTUCKY	L	71-76	578
×	01/24/21	at Alabama	L	55-67	922
×	01/28/21	TEXAS A&M	L	69-84	578
×	01/31/21	at Arkansas	L	67-77	2133
×	02/04/21	SOUTH CAROLINA	L	58-77	608
×	02/07/21	MISSOURI	L	75-85	539
×	02/11/21	at Georgia	L	54-74	835
×	02/14/21	ALABAMA	L	78-92	841
×	02/23/21	at Mississippi St.	L	68-81	1000
×	02/25/21	ARKANSAS	L	69-74	528
×	02/28/21	at Tennessee	L	54-88	3077

<sup>\* -</sup> Conference game

#### 2020-21 Auburn Women's Basketball Auburn Combined Team Statistics (as of Feb 28, 2021) Conference games only

RECORD:	OVERALL	HOME	AWAY	NEUTRAL
ALL GAMES	0-15	0-7	0-8	0-0
CONFERENCE	0-15	0-7	0-8	0-0
NON-CONFERENCE	0-0	0-0	0-0	0-0

					Total		3-Poir	nt	F-Thro	w		Rebou	ınds									
##	Player	gp-gs	min	avg	fg-fga	fg%	3fg-fga	3fg%	ft-fta	ft%	off	def	tot	avg	pf	dq	а	to	blk	stl	pts	avg
20	Unique Thompson	12-12	404	33.7	82-184	.446	1-1	1.000	41-54	.759	57	79	136	11.3	32	0	17	31	6	22	206	17.2
23	H. Scott-Grayson	15-15	449	29.9	92-212	.434	18-51	.353	49-59	.831	15	56	71	4.7	41	0	24	27	5	30	251	16.7
01	Keya Patton	9-8	237	26.3	22-67	.328	5-24	.208	12-14	.857	5	12	17	1.9	14	0	6	9	1	8	61	6.8
22	Alaina Rice	14-11	345	24.6	31-96	.323	9-28	.321	12-17	.706	20	21	41	2.9	23	0	32	35	1	15	83	5.9
05	Aicha Coulibaly	15-2	305	20.3	31-85	.365	4-21	.190	19-26	.731	12	31	43	2.9	25	0	13	17	7	16	85	5.7
11	Romi Levy	14-13	338	24.1	33-100	.330	10-44	.227	2-6	.333	15	47	62	4.4	30	0	24	20	5	20	78	5.6
14	Jala Jordan	7-3	100	14.3	14-48	.292	6-23	.261	1-5	.200	3	10	13	1.9	15	0	4	9	3	1	35	5.0
02	Sania Wells	14-1	196	14.0	12-53	.226	4-20	.200	9-14	.643	4	12	16	1.1	24	0	9	11	1	7	37	2.6
00	Alycia Reese	12-3	165	13.8	8-31	.258	7-26	.269	4-4	1.000	5	6	11	0.9	13	0	4	5	0	3	27	2.3
30	M. Robinson-Nwagwu	9-3	104	11.6	4-19	.211	1-6	.167	8-9	.889	2	5	7	0.8	4	0	12	20	1	5	17	1.9
13	Kira Lowery	13-1	158	12.2	7-13	.538	0-2	.000	5-9	.556	1	12	13	1.0	6	0	13	18	0	5	19	1.5
03	Annie Hughes	15-3	192	12.8	7-30	.233	1-13	.077	3-5	.600	8	14	22	1.5	8	0	7	10	1	8	18	1.2
24	Carsen McFadden	2-0	7	3.5	0-0	.000	0-0	.000	0-0	.000	1	0	1	0.5	0	0	0	1	0	0	0	0.0
	Team										36	33	69					9				
	Total	15	3000		343-938	.366	66-259	.255	165-222	.743	184	338	522	34.8	235	0	165	222	31	140	917	61.1
	Opponents	15	3000		422-891	.474	115-289	.398	178-246	.724	166	439	605	40.3	219	-	259	243	59	107	1137	75.8

TEAM STATISTICS	AU	OPP
SCORING	917	1137
Points per game	61.1	75.8
Scoring margin	-14.7	-
FIELD GOALS-ATT	343-938	422-891
Field goal pct	.366	.474
3 POINT FG-ATT	66-259	115-289
3-point FG pct	.255	.398
3-pt FG made per game	4.4	7.7
FREE THROWS-ATT	165-222	178-246
Free throw pct	.743	.724
F-Throws made per game	11.0	11.9
REBOUNDS	522	605
Rebounds per game	34.8	40.3
Rebounding margin	-5.5	-
ASSISTS	165	259
Assists per game	11.0	17.3
TURNOVERS	222	243
Turnovers per game	14.8	16.2
Turnover margin	+1.4	-
Assist/turnover ratio	0.7	1.1
STEALS	140	107
Steals per game	9.3	7.1
BLOCKS	31	59
Blocks per game	2.1	3.9
ATTENDANCE	4329	10207
Home games-Avg/Game	7-618	8-1276
Neutral site-Avg/Game	-	0-0

Score by Periods	1st	2nd	3rd	4th	Totals
Auburn	175	235	240	267	917
Opponents	277	254	305	301	1137

		_		_	
_	Date	Opponent		Score	Att.
*	12/31/20	at LSU	L	43-56	687
*	01/03/21	GEORGIA	L	44-76	657
*	01/07/21	at Ole Miss	L	58-62	851
*	01/17/21	at Florida	L	54-68	702
*	01/21/21	KENTUCKY	L	71-76	578
*	01/24/21	at Alabama	L	55-67	922
*	01/28/21	TEXAS A&M	L	69-84	578
*	01/31/21	at Arkansas	L	67-77	2133
*	02/04/21	SOUTH CAROLINA	L	58-77	608
*	02/07/21	MISSOURI	L	75-85	539
*	02/11/21	at Georgia	L	54-74	835
*	02/14/21	ALABAMA	L	78-92	841
*	02/23/21	at Mississippi St.	L	68-81	1000
*	02/25/21	ARKANSAS	L	69-74	528
*	02/28/21	at Tennessee	L	54-88	3077

<sup>\* -</sup> Conference game



**Alycia Reese** Junior • G • 5-9 Columbus, Ga. Chattahoochee Valley CC



**Keya Patton**Junior • G • 5-6 Indianapolis, Ind. Wabash Valley CC



Sania Wells Sophomore • G • 5-7 Moss Point, Miss. East Central HS



**Annie Hughes** Sophomore • G • 5-9 Dutton, Ala. Pisgah HS



**Riley Donahue** Freshman • G • 5-10 Atlanta, Ga. Marist School



**Aicha Coulibaly** Freshman • G/F • 6-0 Mali IMG Academy (Fla.)



**Kiyae' White** RS Junior • F • 6-2 Macungie, Pa. Emmaus HS



Romi Levy Freshman • F • 6-2 Herzliya, Israel Hof Hasharon HS



Kira Lowery Junior • G • 5-6 Memphis, Tenn. Dyersburg State CC




Jala Jordan RS Sophomore ● F ● 6-2 Philadelphia, Pa. West Virginia



**Unique Thompson** Senior ● F ● 6-3 Theodore, Ala. Faith Academy



Alaina Rice Sophomore ● G ● 5-8 Rockledge, Fla. Florida A&M



**Honesty Scott-Grayson** RS Sophomore ● G ● 5-9 Brick, N.J. Baylor



Carsen McFadden Freshman • G • 5-7 Lucas, Texas Lovejoy HS



Morgan Robinson-Nwagwu Sophomore • G • 5-8 Norcross, Ga. Norcross HS



**Terri Williams-Flournoy Head Coach** Penn State (1991) Ninth Season



Clarisse Garcia **Assistant Coach** Villanova (2007) Fourth Season



La'Keshia Frett Meredith **Assistant Coach** Georgia (1997) Second Season