

## **2020-21 AUBURN MEN'S BASKETBALL**

## SCHEDULE/RESULTS

Overall: 12-13 • Home: 7-5 • Away: 3-7 • Neutral: 2-1 SEC: 6-10 • Home: 3-5 • Away: 3-5

DATE	OPPONENT	TIME/RESULT
Nov. 26	! vs. Saint Joseph's (FS1)	W, 96-91 (OT)
Nov. 27	! vs. #1 Gonzaga (FOX)	L, 90-67
Nov. 30	at UCF (ESPN+)	L, 63-55
Dec. 4	South Alabama (SECN)	W, 90-81
Dec. 12	% vs. Memphis (ESPNU)	W, 74-71
Dec. 15	Texas Southern (SECN+)	W, 80-63
Dec. 19	Troy (SECN)	W, 77-41
Dec. 22	Appalachian State (SECN)	W, 67-53
Dec. 30	* Arkansas (ESPN2)	L, 97-85
Jan. 2	* at Texas A&M (SECN)	L, 68-66
Jan. 6	* at Ole Miss (SECN)	L, 72-61
Jan. 9	* Alabama (ESPN2)	L, 94-90
Jan. 13	* at Georgia (SECN)	W, 95-77
Jan. 16	* Kentucky (ESPN)	W, 66-59
Jan. 20	* at Arkansas (SECN)	L, 75-73
Jan. 23	* at South Carolina (ESPN2)	W, 109-85
Jan. 26	* #12 Missouri (ESPN2)	W, 88-82
Jan. 30	^ at #2 Baylor (ESPN)	L, 84-72
Feb. 2	* Georgia (SECN)	L, 91-86
Feb. 6	* Ole Miss (ESPN2)	L, 86-84 (OT)
Feb. 9	* at Vanderbilt (SECN)	W, 73-67
Feb. 13	* at Kentucky (CBS)	L, 82-80
Feb. 16	* Mississippi State (ESPNU)	PPD
Feb. 20	* at LSU (ESPN)	L, 104-80
Feb. 23	* Florida (ESPN)	L, 74-57
Feb. 27	* #25 Tennessee (ESPN)	W, 77-72
Mar. 2	* at #8 Alabama (ESPN2)	6:00 pm
Mar. 6	* Mississippi State (SECN)	12:00 pm

All times Central // Schedule subject to change

- \* Southeastern Conference Game
- ! Fort Myers Tip-Off (Fort Myers, Fla.) % - Holiday Hoopsgiving (Atlanta, Ga.)
- ^ Big 12/SEC Challenge (Waco, Texas)

#### **MATCHUP**



#### Auburn Tigers (12-13, 6-10 SEC)

Head Coach: Bruce Pearl, 26th season (599-236), 7th season at AU (137-91)





#8/5 Alabama Crimson Tide (19-6, 14-2 SEC)
Head Coach: Nate Oats, 6th season (131-64), 2nd season at UA (35-21)

, –	March 2, 2021 / 6:00 pm CT sa, Ala. / Coleman Coliseum (15,383)	Serie	s History
TV	ESPN2  Kevin Fitzgerald Dane Bradshaw J Sports Network / 93.9 FM / TuneIn Andy Burcham Sonny Smith Paul Ellen	Overall In Auburn In Tuscaloosa Neutral Site Last Meeting Streak	UA leads 98-65 AU leads 33-28 UA leads 50-10 AU leads 22-20 UA, 94-90 (1/9/21) Alabama W1

- The Tigers and Crimson Tide are set to meet on the hardwood for the 164th time Tuesday night. Alabama leads the all-time series, 98-65, but Auburn has won six of the last
- After winning in 2017 and 2019, Bruce Pearl is one of only three coaches to lead Auburn to multiple wins at Alabama, joining Bill Lynn (three) and Jeff Lebo (two).
- With a win last Saturday against his former employer Tennessee, Bruce Pearl is just one win away from the 600th of his career. Pearl needs just one win to become the 63rd coach in NCAA Division I history to achieve 600 victories.
- Auburn is on pace to average 78 points per game for the fifth consecutive season. That has has only been accomplished one time in program history from the 1973-74 season through the 1977-78 campaign.
- The Tigers lead the nation with 150 blocks and blocks per game at 6.2. Auburn has totaled at least nine blocks in a game five times: 14 at Georgia (Jan. 13), 14 vs. Missouri (Jan. 26), 10 vs. Alabama (Jan. 9), nine at Arkansas (Jan. 20) and nine at LSU (Feb. 20).
- Auburn is the only team in the SEC to have six players averaging double figures in league play. Sharife Cooper leads the way at 20.6 points per game, followed by Allen Flanigan (14.7), Jamal Johnson (10.3), Devan Cambridge (10.3), JT Thor (10.1) and Jaylin Williams (10.1). No other team in the league even has five players in league action. Alabama, Arkansas, Florida, Kentucky and LSU each have four.

## PROBABLE AUBURN STARTERS (BASED ON LAST GAME)

Pos.	No.	Name	Ht.	Wt.	CI.	Hometown (Last School)	PPG	RPG	APG	Blk	Stl	FG%	FT%
G	1	Jamal Johnson	6-4	195	Jr.	Birmingham, Ala. (Memphis)	9.2	2.5	0.9	3	18	.360	.720
F	10	JT Thor	6-10	205	Fr.	Anchorage, Alaska (Norcross HS (Ga.))	9.4	4.8	0.8	34	20	.451	.747
G	22	Allen Flanigan	6-6	215	So.	Little Rock, Ark. (Parkview Magnet HS)	14.2	5.4	3.0	5	24	.457	.774
F	23	Jaylin Williams	6-8	230	So.	Nahunta, Ga. (Brantley County HS)	10.6	4.8	2.1	37	18	.510	.610
G	35	Devan Cambridge	6-6	215	So.	Nashville, Tenn. (Hillcrest Prep (Ariz.))	9.1	3.6	0.7	16	12	.380	.583
G	2	Sharife Cooper	6-1	180	Fr.	Powder Springs, Ga. (McEachern HS)	20.2	4.3	8.1	3	12	.391	.825
F	4	Javon Franklin	6-7	220	Jr.	Little Rock, Ark. (Holmes CC)	1.4	1.6	0.2	11	3	.407	.500
F	5	Chris Moore	6-6	240	Fr.	West Memphis, Ark. (West Memphis HS)	2.9	2.0	0.5	6	8	.581	.647
С	13	Babatunde Akingbola	6-10	245	So.	Ogun, Nigeria (McEachern HS (Ga.))	2.0	2.6	0.3	24	9	.488	.348
G	24	Justin Powell	6-6	205	Fr.	Prospect, Ky. (North Oldham HS)	11.7	6.1	4.7	0	9	.429	.765
С	44	Dylan Cardwell	6-11	250	Fr.	Augusta, Ga. (McEachern HS)	3.7	3.6	0.5	16	12	.709	.538

#### PROBABLE ALABAMA STARTERS (BASED ON LAST GAME)

Pos.	No.	Name	Ht.	Wt.	CI.	Hometown (Last School)	PPG	RPG	APG	Blk	Stl	FG%	FT%
G	1	Herbert Jones	6-8	210	Sr.	Greensboro, Ala. (Hale County HS)	11.0	6.0	3.0	26	42	.449	.747
F	2	Jordan Bruner	6-9	205	Gr.	Columbia, S.C. (Yale)	7.3	5.2	1.7	18	23	.456	.704
G	5	Jaden Shackelford	6-3	200	So.	Hesperia, Calif. (Hesperia HS)	14.1	4.0	2.1	2	20	.401	.761
G	14	Keon Ellis	6-6	170	Jr.	Eustis, Fla. (Florida SW State)	4.9	3.5	1.1	7	26	.470	.781
G	23	John Petty Jr.	6-5	195	Sr.	Huntsville, Ala. (Mae Jemison HS)	12.8	5.0	2.1	13	28	.442	.761
F	3	Alex Reese	6-9	230	Sr.	Pelham, Ala. (Pelham HS)	5.6	3.1	0.7	13	12	.352	.786
F	4	Juwan Gary	6-6	218	R-Fr.	Columbia, S.C. (West Charlotte HS)	3.1	2.1	0.1	8	10	.492	.455
G	11	Joshua Primo	6-6	190	Fr.	Toronto, Ontario (Royal Crown Academic School)	8.3	3.3	0.9	6	17	.440	.744
G	13	Jahvon Quinerly	6-1	175	So.	Hackensack, N.J. (Villanova)	12.1	1.9	2.9	1	16	.470	.690
F	33	James Rojas	6-8	220	Jr.	Jamestown, N.Y. (Hutchinson CC)	3.3	3.2	0.4	6	12	.324	.667

#### **MEDIA SPOT CHART**

(probable starters in orange based on last game)





## **2020-21 NUMERICAL ROSTER**

<b>No.</b>	<b>Name</b> Jamal Johnson	Pos.	<b>Ht</b> . 6-4	<b>Wt.</b> 195	<b>CI.</b> Jr.	Hometown (Last School) Birmingham, Ala. (Memphis)
2	Sharife Cooper	Ğ	6-1	180	Fr.	Powder Springs, Ga. (McEachern HS)
4	Javon Franklin	F	6-7	220	Jr.	Little Rock, Ark. (Holmes CC)
5	Chris Moore	F	6-6	240	Fr.	West Memphis, Ark. (West Memphis HS)
10	JT Thor	F	6-10	205	Fr.	Anchorage, Alaska (Norcross HS (Ga.))
12	Lior Berman	G	6-4	215	So.	Birmingham, Ala. (Mountain Brook HS)
13	Babatunde Akingbo	ola C	6-10	245	So.	Ogun, Nigeria (McEachern HS (Ga.))
14	Preston Cook	G	6-4	205	Jr.	Auburn, Ala. (Auburn HS)
20	Carter Sobera	G	6-5	187	Fr.	Birmingham, Ala. (Mountain Brook HS)
21	Ty Cressman	F	6-7	244	So.	Greensboro, N.C. (Bishop McGuinness HS)
22	Allen Flanigan	G	6-6	215	So.	Little Rock, Ark. (Parkview Magnet HS)
23	Jaylin Williams	F	6-8	230	So.	Nahunta, Ga. (Brantley County HS)
24	Justin Powell	G	6-6	205	Fr.	Prospect, Ky. (North Oldham HS)
25	Chandler Leopard	G	6-3	195	So.	Athens, Ala. (Athens HS)
33	Chase Maasdorp	G	6-0	175	R-So.	Lakewood Ranch, Fla. (The Out-of-Door Academy)
35	Devan Cambridge	G	6-6	215	So.	Nashville, Tenn. (Hillcrest Prep (Ariz.))
44	Dylan Cardwell	С	6-11	250	Fr.	Augusta, Ga. (McEachern HS)

Head Coach: Bruce Pearl (7th season)
Assistant Coach: Ira Bowman (3rd season)
Assistant Coach: Wes Flanigan (3rd season)
Assistant Coach: Steven Pearl (7th season)

**Director of Operations:** Chad Prewett (7th season)

Assistant Director of Operations: Mike Burgomaster (5th season)

Athletic Trainer: Clark Pearson (12th season)

**Strength & Conditioning Coach:** Damon Davis (12th season) **Director of Player Development:** Marquis Daniels (3rd season)

Video Coordinator: Ian Borders (3rd season)

#### 2020-21 ALPHABETICAL ROSTER

No.	Name	Pos.	Ht.	Wt.	CI.	Hometown (Last School)
13	Babatunde Akingbo	la C	6-10	245	So.	Ogun, Nigeria (McEachern HS (Ga.))
12	Lior Berman	G	6-4	215	So.	Birmingham, Ala. (Mountain Brook HS)
35	Devan Cambridge	G	6-6	215	So.	Nashville, Tenn. (Hillcrest Prep (Ariz.))
44	Dylan Cardwell	С	6-11	250	Fr.	Augusta, Ga. (McEachern HS)
14	Preston Cook	G	6-4	205	Jr.	Auburn, Ala. (Auburn HS)
2	Sharife Cooper	G	6-1	180	Fr.	Powder Springs, Ga. (McEachern HS)
21	Ty Cressman	F	6-7	244	So.	Greensboro, N.C. (Bishop McGuinness HS)
22	Allen Flanigan	G	6-6	215	So.	Little Rock, Ark. (Parkview Magnet HS)
4	Javon Franklin	F	6-7	220	Jr.	Little Rock, Ark. (Holmes CC)
1	Jamal Johnson	G	6-4	195	Jr.	Birmingham, Ala. (Memphis)
25	Chandler Leopard	G	6-3	195	So.	Athens, Ala. (Athens HS)
33	Chase Maasdorp	G	6-0	175	R-So.	Lakewood Ranch, Fla. (The Out-of-Door Academy)
5	Chris Moore	F	6-6	240	Fr.	West Memphis, Ark. (West Memphis HS)
24	Justin Powell	G	6-6	205	Fr.	Prospect, Ky. (North Oldham HS)
20	Carter Sobera	G	6-5	187	Fr.	Birmingham, Ala. (Mountain Brook HS)
10	JT Thor	F	6-10	205	Fr.	Anchorage, Alaska (Norcross HS (Ga.))
23	Jaylin Williams	F	6-8	230	So.	Nahunta, Ga. (Brantley County HS)

## **ROSTER BY CLASS**

**Freshmen (6) -** Dylan Cardwell, Sharife Cooper, Chris Moore, Justin Powell, Carter Sobera, JT Thor

**Sophomores (8)** - Babatunde Akingbola, Lior Berman, Devan Cambridge, Ty Cressman, Allen Flanigan, Chandler Leopard, Chase Maasdorp, Jaylin Williams

**Juniors (3) -** Preston Cook, Javon Franklin, Jamal Johnson

Seniors (0)

## **PRONUNCIATION GUIDE**

#### **BABATUNDE AKINGBOLA**

bah-bah-TOON-d	lay AH-king-boh-luh
LIOR Berman	LEE-oar
<b>DEVAN</b> Cambridge	DEV-in
SHARIFE Cooper	SHUH-reef
JAVON Franklin	JAY-vahn

## **QUICK FACTS**

HIMIN	/FDCIT\	/ INFO	DM	ΔΤΙΩΝ

Location	Auburn, Ala.
Founded	1856
Enrollment _	30,700
Nickname	Tigers
Colors	Burnt Orange and Navy Blue
Conference	Southeastern (SEC)

#### **ADMINISTRATION**

President	Dr. Jay Gogue
Director of Athletics	Allen Greene
Athletics Phone	855-282-2010

#### **BASKETBALL STAFF INFORMATION**

Head Coach	Bruce Pearl
Alma Mater	Boston College '82
Career Record	
Seasons	
Record at Auburn	
Seasons	6
Assistant Coach	Ira Bowman
Alma Mater	Penn '96
Assistant Coach	Wes Flanigan
Alma Mater	Auburn '97
Assistant Coach	Steven Pearl
Alma Mater	Tennessee '10
Director of Operations	
Alma Mater	Troy State '94
Assistant Director of Ops	
Alma Mater	Miami '16
Athletic Trainer	Clark Pearson
Alma Mater	Kentucky '96
Strength & Conditioning Coa	ach Damon Davis
Alma Mater	_Western Illinois '03
Director of Player Developme	
Alma Mater	Auburn '03
Video Coordinator	Ian Borders
Alma Mater	Louisville '07

#### PROGRAM INFORMATION

First Year of Basketball	1905-06
All-Time Record	_ 1404-1225-1 (.534)
All-Time SEC Record	628-758 (.453)
SEC Championships	_3 (1960, 1999, 2018)
SEC Tournament Titles	2 (1985, 2019)
NCAA Tournament Appeara	ances 10
NCAA Tournament Record	17-10
All-Americans	13
All-SEC Selections	93

#### **TEAM INFORMATION**

2019-20 Record	26-5
SEC Record / Finish	12-6 / 2nd
Home / Away / Neutral	_16-1 / 5-5 / 4-0
Associated Press Final Ranking_	20
USA Today Final Ranking	20
Letterwinners Returning / Lost _	10 / 8
Starters Returning / Lost	0/5
Newcomers	8

#### ATHLETICS COMMUNICATIONS

Associate AD	_Kirk Sampson
Associate Director (MBB Contact	:)Cody Voga
Cell	334-750-9023
Emailvog	ga@auburn.edu

#### SOCIAL MEDIA

@AuburnMBB\_\_\_\_\_#WarEagle

#### **BRUCE PEARL**

Head Coach 7th year at Auburn • 137-91 26th year overall • 599-236



- 7 National Coach of the Year Awards, 2006 Basketball Times, CBSsportsline, Sporting News National Coach of the Year
- $\, \cdot \, 2006 \, \& \, 2008$  AP SEC Coach of the Year, 2008 SEC Co-Coach of the Year
- 2008 Rupp Cup Co-winner
- Has advanced to postseason play in 20 of 25 years as a head coach. Following a second-place finish in the SEC with a 25-6 record, including 12-6 in league play, that would be 21 of 25 had the postseason not been canceled due to COVID
- Set single-season wins records at four different schools (29 at Southern Indiana in 1995; 26 at Wisconsin-Milwaukee in 2005; 31 at Tennessee in 2008; 30 at Auburn in 2019)
- Pearl has achieved a top-5 national ranking at Southern Indiana, Tennessee and Auburn. He has been in the top five in 10 seasons (1994-2001 at Southern Indiana, 2007-08 at Tennessee, 2019-20 at Auburn)
- Bruce Pearl's teams have led their conference in scoring 17 of the 25 years that he has been a head coach. His squads were the SEC's scoring champion in four of his six seasons at Tennessee, averaging 77.4 ppg while allowing 70.5 ppg
- One of 12 coaches to lead three different DI programs to the Sweet 16, joining Rick Barnes, Gene Bartow, John Calipari, Lon Kruger, Frank McGuire, Ralph Miller, Rick Pitino, Bill Self, Tubby Smith, Eddie Sutton and Bruce Weber. Including his stint at DII Southern Indiana, Pearl is one of only three coaches to take four programs (with three at the DI level) to the Sweet 16, joining Lon Kruger and Eddie Sutton
- With the win over Kentucky that sent Auburn to its first Final Four in program history, Pearl notched his 100th win as head coach of the Tigers. He is the first coach in Auburn history to have 100 wins in his first five seasons
- Bruce Pearl is the 11th coach in SEC history to win four conference crowns (overall or division) in a 10-year span. He is on the same list as Adolph Rupp (UK), Babe McCarthy (MSU), Billy Donovan (UF), Dale Brown (LSU), Joe Hall (UK), John Calipari (UK), Nolan Richardson (ARK), Rick Pitino (UK), Rick Stansbury (MSU) and Tubby Smith (UK)
- Auburn sold out of season tickets for the sixth straight time in 2019-20, all under Pearl, to continue the school record streak. Prior to Pearl, the only other time the Tigers sold out of season tickets came was 1999-2000
- $\bullet$  In 25 full years as a head coach, Bruce Pearl's teams have finished either first or second in conference play 17 times
- At the Division I level, Pearl's teams have topped the 100-point mark 21 times, including a high of 124 in 2009 as well as 121 in the 2007 NCAA Tournament. In his second year as a coach at Southern Indiana the team averaged 101.7 ppg
- In the past four seasons, Auburn has the best non-conference record in the SEC during the regular season at 47-5 (.904), while scheduling regular NCAA Tournament teams in Arizona, Davidson, Dayton, Duke, Iowa State, Middle Tennessee, Murray State, Oklahoma, Texas Tech, UConn and Xavier

	HEAD COA	CHING REC	CORD
Year	School	Record	Postseason
1992-93	Southern Indiana	22-7	NCAA Region 3rd Place
1993-94	Southern Indiana	28-4	NCAA Runner-Up
1994-95	Southern Indiana	29-4	NCAA Champions
1995-96	Southern Indiana	25-4	NCAA Sweet 16
1996-97	Southern Indiana	23-5	NCAA First Round
1997-98	Southern Indiana	27-6	NCAA Sweet 16
1998-99	Southern Indiana	26-6	NCAA Sweet 16
1999-00	Southern Indiana	25-6	NCAA Sweet 16
2000-01	Southern Indiana	26-4	NCAA First Round
	Total	231-46	
2001-02	Milwaukee	16-13	-
2002-03	Milwaukee	24-8	NCAA First Round
2003-04	Milwaukee	20-11	NIT First Round
2004-05	Milwaukee	26-6	NCAA Sweet 16
	Total	86-38	
2005-06	Tennessee	22-8	NCAA Second Round
2006-07	Tennessee	24-11	NCAA Sweet 16
2007-08	Tennessee	31-5	NCAA Sweet 16
2008-09	Tennessee	21-13	NCAA First Round
2009-10	Tennessee	28-9	NCAA Elite Eight
2010-11	Tennessee	19-15	-
	Total	145-61	
2014-15	Auburn	15-20	-
2015-16	Auburn	11-20	-
2016-17	Auburn	18-14	-
2017-18	Auburn	26-8	NCAA Second Round
2018-19	Auburn	30-10	NCAA Final Four
2019-20	Auburn	25-6	(Canceled)
2020-21	Auburn	12-13	
	Total	137-91	
	Career	599-236	

- His teams have been just as successful off the court as Auburn has had 29 graduates in six years the most in the SEC. In 2018, Auburn received an Academic Progress Rate Public Recognition Award marking the first time the Tigers have been honored since the award began tracking data in 2004. The NCAA annually honors teams earning multiyear Academic Progress Rates in the top 10 percent of all squads in each sport
- Auburn recently secured its fourth perfect APR score of 1,000 in mid-May, something that has never been accomplished in program history
- In the past five years, Auburn men's basketball has averaged an APR of 995 (out of 1,000). In the previous four seasons before Pearl and his staff arrived, Auburn's APR average score was 940
- Pearl started AUTLIVE at Auburn in 2015-16 to benefit cancer patients in the fight to beat cancer. AUTLIVE raises the awareness of cancer prevention and detection while t-shirt sales and donations raise money to benefit cancer patients. He initiated the OUTLIVE program in 2009 at Tennessee in recognition of former Vol Chris Lofton, who beat testicular cancer through early diagnosis and treatment and went on to play the entire 2007-08 season while recovering from his battle with the disease
- On Dec. 19, 2019, Children's Harbor in Birmingham, Ala. dedicated their on-site basketball court in honor of the charitible work done by Coach Pearl and the Pearl family over the last six years.
- Bruce Pearl has raised over \$1.2 million in only six golf tournaments at Auburn. Pearl and his wife, Brandy, have remarkably raised \$770,000 in the last three years benefitting Children's Harbor in Birmingham through the Bruce Pearl Fore the Children Golf Classic. The mission of Children's Harbor is to help children with serious illness and their families
- The Bruce Pearl Family Foundation in conjunction with L5 Foundation, an organization dedicated to addressing the essential and basic needs of cancer patients, donated \$20,000 to five charities in a ceremony in Knoxville in August 2015
- The Pearl family announced on Feb. 27, 2007, a \$100,000 donation to endow a scholarship in the name of former Tennessee player Dane Bradshaw. The Dane Bradshaw Athletic Scholarship Endowment is awarded to the male or female student-athlete at UT who best epitomizes the characteristics of the 2006-07 senior captain

### TOP PERFORMANCES UNDER PEARL AT AUBURN

#### MOST POINTS TEAM

- 119, vs. Northwestern State (Nov. 27, 2015)
  - 119, vs. Winthrop (Nov. 24, 2017)
- 117, vs. Coastal Carolina (Dec. 15, 2016) 3.
- 116, vs. CSUN (Nov. 15, 2019)
- 109, at South Carolina (Jan. 23, 2021)

#### **MOST POINTS INDIVIDUAL**

- 34, Bryce Brown vs. Dayton (Dec. 8, 2018)
- 33, Samir Doughty vs. CSUN (Nov. 15, 2019)
- 32, Samir Doughty at Tennessee (Mar. 7, 2020) 3.
- 31, Bryce Brown vs. Norfolk State (Nov. 10, 2017)
  - 31, Mustapha Heron vs. Winthrop (Nov. 24, 2017)
  - 31, Jared Harper at UAB (Dec. 15, 2018)

#### **MOST REBOUNDS TEAM**

- 66, vs. Mississippi College (Nov. 14, 2018)
- 60, vs. Alabama (Feb. 12, 2020)
- 56, vs. Saint Joseph's (Nov. 26, 2020) 3.
- 52, vs. Gardner-Webb (Dec. 6, 2017) 52, vs. CSUN (Nov. 15, 2019)

#### MOST REBOUNDS INDIVIDUAL

- 19, Cinmeon Bowers at Middle Tennessee (Dec. 12, 2015)
- 18, Cinmeon Bowers vs. Alabama (Jan. 19, 2016)
  - 18, Cinmeon Bowers vs. Ole Miss (Feb. 20, 2016)
- 17, Cinmeon Bowers vs. Milwaukee (Nov. 14, 2014)
  - 17, Cinmeon Bowers vs. Winthrop (Dec. 17, 2014)
  - 17, Cinmeon Bowers vs. Mississippi State (Jan. 21, 2015)
  - 17, Horace Spencer vs. Mississippi College (Nov. 14, 2018)
  - 17, Austin Wiley vs. Alabama (Feb. 12, 2020)

#### **MOST 3-POINTERS TEAM**

- 22, vs. South Alabama (Dec. 4, 2020)
- 21, vs. Coastal Carolina (Dec. 15, 2016)
- 18, vs. South Alabama (Nov. 6, 2018) 3.
  - 18, vs. LSU (Feb. 8, 2020)
- 17, vs. Northwestern State (Nov. 27, 2015)
  - 17, vs. Vanderbilt (Feb. 3, 2018)
    - 17, vs. Arkansas (Feb. 20, 2019)
  - 17, vs. North Carolina (Mar. 29, 2019)
  - 17, vs. CSUN (Nov. 15, 2019)

#### **MOST 3-POINTERS INDIVIDUAL**

- 9, Bryce Brown at Arkansas (Feb. 17, 2016)
- 8, Kareem Canty at Middle Tennessee (Dec. 12, 2015)
  - 8, Bryce Brown vs. South Carolina (Mar. 3, 2018)
  - 8, Samir Doughty at Tennessee (Mar. 7, 2020) 7, KT Harrell vs. Coastal Carolina (Dec. 5, 2014)
- 7, Bryce Brown at Ole Miss (Jan. 9, 2019)
  - 7, Bryce Brown vs. Kansas (Mar. 23, 2019)
  - 7, Justin Powell vs. South Alabama (Dec. 4, 2020)

#### **MOST FT MADE TEAM**

- **36, vs. Missouri (Jan. 26, 2021)** 33, vs. Kentucky (Feb. 1, 2020)
- 31, vs. Arkansas (Feb. 10, 2015)
- 31, at Arkansas (Feb. 27, 2018)
- 30, at South Carolina (Feb. 17, 2018)
- 30, at Missouri (Feb. 15, 2020)

#### MOST FT MADE INDIVIDUAL

- 18, Sharife Cooper vs. Missouri (Jan. 26, 2021)
- 15, KT Harrell vs. Georgia (Mar. 3, 2015)
  - 15, Jared Harper at UAB (Dec. 15, 2018)
- 14, Jared Harper vs. Ole Miss (Jan. 7, 2017)
  - 14, Samir Doughty vs. Kentucky (Feb. 1, 2020)

#### **MOST FT ATTEMPTED TEAM**

- 46, at Missouri (Feb. 15, 2020)
- 44, vs. Kentucky (Feb. 1, 2020)
  - 44, vs. Missouri (Jan. 26, 2021)
- 43, vs. Saint Joseph's (Nov. 26, 2020)
- 42, vs. Eastern Kentucky (Nov. 17, 2016)
  - 42, vs. Alabama (Jan. 21, 2017)

#### MOST FT ATTEMPTED INDIVIDUAL

- 21, Sharife Cooper vs. Missouri (Jan. 26, 2021)
- 2. 18, Cinmeon Bowers vs. Missouri (Jan. 10, 2015)
  - 18, KT Harrell vs. LSU (Mar. 13, 2015)
  - 18, Austin Wiley vs. Alabama (Jan. 21, 2017)
- 17, Jared Harper vs. Ole Miss (Jan. 7, 2017)

#### **MOST ASSISTS TEAM**

- 27, vs. CSUN (Nov. 15, 2019)
- 25, vs. Saint Peter's (Nov. 28, 2018)
- 3. 24, vs. South Alabama (Nov. 6, 2018)
  - 24, vs. South Alabama (Dec. 4, 2020)
  - 23, vs. Northwestern State (Nov. 27, 2015)
  - 23, vs. USC Upstate (Nov. 29, 2016) 23, at TCU (Jan. 28, 2017)
  - 23, vs. North Florida (Dec. 29, 2018)
  - 23, vs. Ole Miss (Feb. 6, 2021)

#### **MOST ASSISTS INDIVIDUAL**

- 16, J'Von McCormick vs. CSUN (Nov. 15, 2019)
- 14, Jared Harper vs. Vanderbilt (Feb. 3, 2018) 2.
  - 14, Sharife Cooper vs. Ole Miss (Feb. 6, 2021)
- 13, Jared Harper vs. South Alabama (Nov. 6, 2018)
- 13, Jared Harper vs. North Carolina (Mar. 29, 2019) 4. 5.
- 12, Sharife Cooper at Georgia (Jan. 13, 2021) 12, Sharife Cooper at South Carolina (Jan. 23, 2021)
- 7. 10, Kareem Canty vs. Northwestern State (Nov. 27, 2015)
  - 10, Jared Harper vs. Gardner-Webb (Dec. 6, 2017)
  - 10, Jared Harper vs. Murray State (Dec. 22, 2018)
  - 10, Jared Harper vs. North Florida (Dec. 29, 2018)
  - 10, J'Von McCormick vs. Texas A&M (Mar. 4, 2020)

#### **MOST STEALS TEAM**

- 20, vs. North Florida (Dec. 29, 2018)
- 18, vs. Tennessee (Feb. 22, 2020)
- 16, vs. Saint Peter's (Nov. 28, 2018) 3.
- 14, vs. Georgia (Jan. 20, 2018)
  - 14, vs. Alabama (Feb. 21, 2018)
  - 14, vs. Mississippi College (Nov. 14, 2018)
  - 14, vs. Florida (Mar. 16, 2019)
  - 14, vs. Tennessee (Mar. 17, 2019)
  - 14, vs. New Mexico (Nov. 25, 2019)

#### **MOST STEALS INDIVIDUAL**

- 5, K.C. Ross-Miller vs. Oregon State (Nov. 26, 2014) 5, K.C. Ross-Miller vs. Middle Tennessee (Dec. 29, 2014) 5, Antoine Mason at LSU (Feb. 5, 2015)

  - 5, Malik Dunbar vs. UNC Asheville (Dec. 4, 2018)
  - 5, Chuma Okeke vs. Murray State (Dec. 22, 2018)
  - 5, Chuma Okeke vs. North Florida (Dec. 29, 2018) 5, J'Von McCormick vs. Tennessee (Feb. 22, 2020)

#### MOST BLOCKS TEAM

- 14, at Georgia (Jan. 13, 2021)
- 14, vs. Missouri (Jan. 26, 2021)
- 3. 12, at Missouri (Jan. 10, 2017)
  - 12, vs. UNC Asheville (Dec. 4, 2018)
- 5. 11, vs. Boston College (Dec. 12, 2016) 11, vs. CSUN (Nov. 15, 2019)

## MOST BLOCKS INDIVIDUAL

- 7, Horace Spencer at Arkansas (Feb. 17, 2016)
- 6, Horace Spencer vs. Oklahoma State (Jan. 30, 2016)
  - 6, Horace Spencer vs. Boston College (Dec. 12, 2016)
  - 6, Anfernee McLemore vs. Gardner-Webb (Dec. 6, 2017)
  - 6, Anfernee McLemore at Missouri (Jan. 24, 2018) 6, Anfernee McLemore vs. Lehigh (Dec. 21, 2019)

#### **AUBURN VS. ALABAMA SERIES**

- » The Tigers and Crimson Tide are set to meet on the hardwood for the 164th time Tuesday night. Alabama leads the all-time series, 98-65, but Auburn has won six of the last 10 in the series.
- » Auburn is 10-50 at Alabama all-time, but has taken two of the last four meetings in Tuscaloosa. The Tigers' win in 2017 snapped a 7-game losing skid at Alabama. Auburn is 4-16 against Alabama in the last 20 matchups inside Coleman Coliseum, dating back to 2001.
- » The Crimson Tide handed the Tigers their first loss of the season in Tuscaloosa in the first meeting between the two sides last year on Jan. 15, 83-64. Despite starting the season 15-0, Auburn had 21 turnovers and was limited to 32 percent shooting from the floor.
- » Auburn head coach Bruce Pearl is 12-10 in his head coaching career against Alabama, which includes 4-5 inside Coleman Coliseum. Pearl is one of only three coaches to lead Auburn to multiple wins at Alabama, joining Bill Lynn (three) and Jeff Lebo (two).

#### **PEARL APPROACHING 600**

- » With a win last Saturday against his former employer Tennessee, Bruce Pearl is just one win away from the 600th of his career. Pearl needs just one win to become the 63rd coach in NCAA Division I history to achieve 600 victories.
- » Pearl won 231 games at Southern Indiana from 1992-2001, 86 at Milwaukee from 2001-05, 145 at Tennessee from 2005-11 and has 137 at Auburn from 2014 until now.

#### By Victories (All-Time)

61.	Jay Wright	1994-P	609
62.	Bob McKillop	1989-P	606
63.	Bruce Pearl	1992-P	599
	Slats Gill	1928-64	599
64.	Tom Davis	1977-2007	598
66.	Abe Lemons	1955-76	597
67.	John Thompson	1972-99	596
68.	Guy Lewis	1956-86	592
69.	Joe Hutton	1931-65	591

#### **By Victories (Active)**

18.	Mark Few	1999-P	623
19.	Jay Wright	1994-P	609
20.	Bob McKillop	1989-P	606
21.	Bruce Pearl	1992-P	599
	Bruce Pearl Lennie Acuff	<b>1992-P</b> 1990-P	<b> 599</b> 588
22.			

- » Pearl became the sixth-fastest coach in NCAA history to reach 100 career wins (118 games), third-fastest to reach 200 career wins (240 games) and tied for the seventh-fastest to 300 career wins (382 games).
- » Pearl recently passed his mentor Dr. Tom Davis, who he spent 14 seasons with at various stops that included Boston College, Stanford and lowa

#### **SCORCHING THE NETS**


- » Auburn has consistently been one of the highest-scoring teams in the SEC under head coach Bruce Pearl. At 77.9 points per game, the Tigers are fourth in the league in scoring.
- » Auburn is nearly on pace to average 78 points per game for the fifth consecutive season. That has has only been accomplished one time ever from the 1973-74 season through the 1977-78 campaign. The Tigers averaged 78 points per game last season, 79.7 in 2018-19, 81.9 in 2017-18 and 80.4 in 2016-17.
- » Auburn has amassed five 90-point games so far this season, which is tied for the 18th-most in college basketball and tied with Arkansas for second-most in the SEC. LSU leads the league with six. It is also tied for the 13th-most 90-point games in a season in the Auburn record books.
- » Auburn's record of 90-point games in one season is eight held by five teams: 2018-19, 2017-18, 1998-99, 1991-92 and 1970-71.

#### 80-PIECE

» The Tigers have eclipsed the 80-point plateau 99 times under head coach Bruce Pearl, which is the 17th-most in college basketball since the 2014-15 season.

#### **PLAYER TO WATCH: JAMAL JOHNSON**

Against Tennessee, Jamal Johnson stepped up to play point guard in the absense of Sharife Cooper, a position he hadn't played more than a few minutes, and filled in admirably. He had 14 points, three rebounds, three assists and just one turnover while leading the Tigers to score 77 points on the Vols, who were only allowing 63 points per game.



## TALE OF THE TAPE





Scoring Offense	_ 77.9	79.6
Scoring Defense	_76.9	70.4
Scoring Margin	_ +1.0	+9.2
FG Pct	438	.430
FG Pct. Defense	439	.407
3-pt. FG Pct	329	.355
3-pt. FG Pct. Defense	332	.287
FT Pct.	706	.721
Rebounds Per Game	_39.3	40.4
Opp. Rebounds Per Game	_36.2	38.6
Rebound Margin	+3.1	+1.8
Assists Per Game	_ 15.0	14.2
Turnovers Per Game	16.3	14.3
Opp. Turnovers Per Game	14.2	15.6
Turnover Margin	2.1	+1.3
Assist/Turnover Ratio	0.9	1.0
Steals Per Game	6.4	8.4
Blocks Per Game	6.2	4.1

## **LAST 10/SERIES HISTORY**

Date	H/A/N	Result
Jan. 21, 2017	H	W, 84-64
Feb. 4, 2017	A	W, 82-77
Jan. 17, 2018	A	L, 76-71
Feb. 21, 2018	H	W, 90-71
Mar. 9, 2018	N	L, 81-63
Feb. 2, 2019	H	W, 84-63
Mar. 5, 2019	A	W, 66-60
Jan. 15, 2020	A	L, 83-64
Feb. 12, 2020	H	_ W, 95-91 (OT)
Jan. 9, 2021	H	L, 94-90

All Games at Auburn: Auburn leads 33-28
All Games at Auburn Arena: Auburn leads 7-4
All Games at BEMC: Auburn leads 22-20
All Games at Alabama: Alabama leads 50-10
All Games at Coleman Coliseum: Alabama leads 43-9
Bruce Pearl vs. Alabama: 12-10
Nate Oats vs. Auburn: 2-1
All Games at Neutral Sites: Auburn leads 22-20
All Games at Birmingham: Auburn leads 4-3
All Games at Montgomery: Auburn leads 17-9
SEC Tournament Games: Alabama leads 8-2
Longest Auburn Streak: 8 ('57-'58/'60-'61)
Longest Alabama Streak: 11 ('75-'76/'80-'81)

All Games: Alabama leads 98-65

» Over the last three-plus seasons, Auburn has scored over 80 points in a game 65 times in 130 games (50 percent) since the start of the 2017-18 campaign. That mark is tied for sixth-best in the country in that span with Marshall and is second among major college basketball behind only Duke. The Tigers lead the SEC in the span, ahead of LSU (58), Alabama (49), Arkansas (49) and Tennessee (44).

#### Games w/ 80 Pts Since 2017-18

Team	Games with 80+
Gonzaga	95
Buffalo	75
Duke	73
Belmont	69
South Dakot	ta State 68
Auburn	65
Marshall	65
North Caroli	ina 60
	Gonzaga Buffalo Duke Belmont South Dakot Auburn

9.	LSU	58
10.	BYU	57
	Central Michigan	57
	Creighton	57
	Green Bay	57
	lowa	57
35.	Alabama	49
	Arkansas	49
62.	Tennessee	44

» Auburn has scored more than 80 points in six of the last nine SEC games. The Tigers are averaging 81.6 points in their last nine league games.

#### **BALANCED OFFENSE**

- » Auburn is the only team in the SEC to have six players averaging double figures in league play. Sharife Cooper leads the way at 20.6 points per game, followed by Allen Flanigan (14.7), Jamal Johnson (10.3), Devan Cambridge (10.3), JT Thor (10.1) and Jaylin Williams (10.1).
- » No other team in the league even has five players in league action. Alabama, Arkansas, Florida, Kentucky and LSU each have four.

#### **FIREWORKS IN COLUMBIA**

- » Speaking of offense, Auburn produced one of the best offensive performances not only in recent memory but also in program history.
- » The Tigers had 109 points on 52 percent from the floor, including 52 percent from 3, and 94 percent from the charity stripe.
- » Auburn's 109 points are the most the Tigers have ever scored in an SEC road game and the sixth-most they have scored against an SEC opponent at any location. It is the Tigers' first 100-point game in an SEC game since a 102-61 victory over Alabama on Feb. 13, 1999, and their first in an SEC road game since a 100-89 win at No. 8 Arkansas on Jan. 23, 1993.

#### Most Points in a SEC Game All-Time

<b>Points</b>	Opponent	Date	Result
121	Alabama	Feb. 14, 1970	W, 121-78
115	LSU	Feb. 14, 1959	W, 115-67
111	LSU	Feb. 12, 1994	W, 111-83
110	Ole Miss	Feb. 29, 1992	W, 110-84
110	LSU	Feb. 24, 1975	W, 110-94
109	S. Carolina	Jan. 23, 2021	W, 109-86
107	Tennessee	Mar. 6, 1978	W, 107-94

- » The 109 points are the fifth-most points the Tigers have scored in a game under head coach Bruce Pearl. It also marked the eighth time Auburn has reached triple digits under Pearl, which is 13 percent of the Tigers' total 100-point games (61).
- » Since the start of the 2010-11 season, it was only the second time the Tigers have shot 50 percent from the field, 50 percent from 3-point range and 90 percent from the free-throw line and first time since Jan. 26, 2019 at Mississippi State (53% FG, 52% 3-pt, 91% FT).

#### **LET IT FLY**

» Auburn set a program record with 22 3-pointers vs. South Alabama in the first home game of the season on Dec. 4. The Tigers are third in the SEC and are 33rd in the nation at 9.1 makes from downtown per game.

» Below are all the games Auburn has hit at least 15 3-pointers as a team.

#### All-Time Games with 15+ 3-Pointers

21         Coastal Carolina         Dec. 15, 2016           18         LSU         Feb. 8, 2020           18         South Alabama         Nov. 6, 2018           18         Temple         Nov. 19, 2004           17         CSUN         Nov. 15, 2019           17         North Carolina         March 29, 2019           17         Vanderbilt         Feb. 20, 2016           17         Northwestern State         Nov. 27, 2015           16         LSU         Feb. 9, 2019           16         Missouri         Jan. 30, 2016           15         Arkansas         Dec. 30, 2020           15         Tennessee         March 17, 2016           15         Saint Peter's         Nov. 28, 2018           15         Alabama         Feb. 4, 201           15         Arkansas         Feb. 17, 2016           15         Nicholls State         Nov. 24, 2004           15         Arkansas         Jan. 6, 1996	3s	Opponent	Date
18         LSU         Feb. 8, 2020           18         South Alabama         Nov. 6, 2018           18         Temple         Nov. 19, 2004           17         CSUN         Nov. 15, 2019           17         North Carolina         March 29, 2019           17         Vanderbilt         Feb. 20, 2018           17         Northwestern State         Nov. 27, 2015           16         LSU         Feb. 9, 2019           16         Missouri         Jan. 30, 2019           15         Arkansas         Dec. 30, 2020           15         Tennessee         March 17, 2019           15         Saint Peter's         Nov. 28, 2018           15         Alabama         Feb. 4, 201           15         Arkansas         Feb. 17, 2016           15         Nicholls State         Nov. 24, 2004           15         Arkansas         Jan. 6, 1996	22	South Alabama	Dec. 4, 2020
18         South Alabama         Nov. 6, 2018           18         Temple         Nov. 19, 2004           17         CSUN         Nov. 15, 2019           17         North Carolina         March 29, 2019           17         Arkansas         Feb. 20, 2019           17         Vanderbilt         Feb. 3, 2018           17         Northwestern State         Nov. 27, 2019           16         LSU         Feb. 9, 2019           16         Missouri         Jan. 30, 2019           15         Arkansas         Dec. 30, 2020           15         Saint Peter's         Nov. 28, 2018           15         Alabama         Feb. 4, 201           15         Arkansas         Feb. 17, 2016           15         Arkansas         Feb. 17, 2016           15         Nicholls State         Nov. 24, 2004           15         Arkansas         Jan. 6, 1996	21	Coastal Carolina	Dec. 15, 2016
18         Temple         Nov. 19, 2004           17         CSUN         Nov. 15, 2019           17         North Carolina         March 29, 2019           17         Arkansas         Feb. 20, 2019           17         Vanderbilt         Feb. 3, 2018           17         Northwestern State         Nov. 27, 2015           16         LSU         Feb. 9, 2019           16         Missouri         Jan. 30, 2019           15         Arkansas         Dec. 30, 2020           15         Tennessee         March 17, 2019           15         Saint Peter's         Nov. 28, 2018           15         Alabama         Feb. 4, 2017           15         Arkansas         Feb. 17, 2016           15         Nicholls State         Nov. 24, 2004           15         Arkansas         Jan. 6, 1996	18	LSU	Feb. 8, 2020
17         CSUN         Nov. 15, 2019           17         North Carolina         March 29, 2019           17         Arkansas         Feb. 20, 2019           17         Vanderbilt         Feb. 3, 2018           17         Northwestern State         Nov. 27, 2015           16         LSU         Feb. 9, 2019           16         Missouri         Jan. 30, 2019           15         Arkansas         Dec. 30, 2020           15         Tennessee         March 17, 2019           15         Saint Peter's         Nov. 28, 2018           15         Alabama         Feb. 4, 2017           15         Arkansas         Feb. 17, 2016           15         Nicholls State         Nov. 24, 2004           15         Arkansas         Jan. 6, 1996	18	South Alabama	Nov. 6, 2018
17         North Carolina         March 29, 2019           17         Arkansas         Feb. 20, 2019           17         Vanderbilt         Feb. 3, 2018           17         Northwestern State         Nov. 27, 2019           16         LSU         Feb. 9, 2019           16         Missouri         Jan. 30, 2019           15         Arkansas         Dec. 30, 2020           15         Tennessee         March 17, 2019           15         Saint Peter's         Nov. 28, 2018           15         Alabama         Feb. 4, 2017           15         Arkansas         Feb. 17, 2016           15         Nicholls State         Nov. 24, 2004           15         Arkansas         Jan. 6, 1996	18	Temple	Nov. 19, 2004
17       Arkansas       Feb. 20, 2019         17       Vanderbilt       Feb. 3, 2018         17       Northwestern State       Nov. 27, 2019         16       LSU       Feb. 9, 2019         16       Missouri       Jan. 30, 2019         15       Arkansas       Dec. 30, 2020         15       Tennessee       March 17, 2019         15       Saint Peter's       Nov. 28, 2018         15       Alabama       Feb. 4, 2017         15       Arkansas       Feb. 17, 2016         15       Nicholls State       Nov. 24, 2004         15       Arkansas       Jan. 6, 1996	17	CSUN	Nov. 15, 2019
17       Vanderbilt       Feb. 3, 2018         17       Northwestern State       Nov. 27, 2015         16       LSU       Feb. 9, 2019         16       Missouri       Jan. 30, 2019         15       Arkansas       Dec. 30, 2020         15       Tennessee       March 17, 2019         15       Saint Peter's       Nov. 28, 2018         15       Alabama       Feb. 4, 2017         15       Arkansas       Feb. 17, 2016         15       Nicholls State       Nov. 24, 2004         15       Arkansas       Jan. 6, 1996	17	North Carolina	March 29, 2019
17         Northwestern State         Nov. 27, 2015           16         LSU         Feb. 9, 2019           16         Missouri         Jan. 30, 2019           15         Arkansas         Dec. 30, 2020           15         Tennessee         March 17, 2019           15         Saint Peter's         Nov. 28, 2018           15         Alabama         Feb. 4, 2017           15         Arkansas         Feb. 17, 2016           15         Nicholls State         Nov. 24, 2004           15         Arkansas         Jan. 6, 1996	17	Arkansas	Feb. 20, 2019
16         LSU         Feb. 9, 2019           16         Missouri         Jan. 30, 2019           15         Arkansas         Dec. 30, 2020           15         Tennessee         March 17, 2019           15         Saint Peter's         Nov. 28, 2018           15         Alabama         Feb. 4, 2017           15         Arkansas         Feb. 17, 2016           15         Nicholls State         Nov. 24, 2004           15         Arkansas         Jan. 6, 1996	17	Vanderbilt	Feb. 3, 2018
16     Missouri     Jan. 30, 2016       15     Arkansas     Dec. 30, 2020       15     Tennessee     March 17, 2019       15     Saint Peter's     Nov. 28, 2018       15     Alabama     Feb. 4, 2017       15     Arkansas     Feb. 17, 2016       15     Nicholls State     Nov. 24, 2004       15     Arkansas     Jan. 6, 1996	17	Northwestern State	Nov. 27, 2015
15         Arkansas         Dec. 30, 2020           15         Tennessee         March 17, 2019           15         Saint Peter's         Nov. 28, 2018           15         Alabama         Feb. 4, 2017           15         Arkansas         Feb. 17, 2016           15         Nicholls State         Nov. 24, 2004           15         Arkansas         Jan. 6, 1996	16	LSU	Feb. 9, 2019
15         Tennessee         March 17, 2019           15         Saint Peter's         Nov. 28, 2018           15         Alabama         Feb. 4, 2017           15         Arkansas         Feb. 17, 2016           15         Nicholls State         Nov. 24, 2004           15         Arkansas         Jan. 6, 1996	16	Missouri	Jan. 30, 2019
15         Saint Peter's         Nov. 28, 2018           15         Alabama         Feb. 4, 201           15         Arkansas         Feb. 17, 2016           15         Nicholls State         Nov. 24, 2004           15         Arkansas         Jan. 6, 1996	15	Arkansas	Dec. 30, 2020
15       Alabama       Feb. 4, 2017         15       Arkansas       Feb. 17, 2016         15       Nicholls State       Nov. 24, 2004         15       Arkansas       Jan. 6, 1996	15	Tennessee	March 17, 2019
15         Arkansas         Feb. 17, 2016           15         Nicholls State         Nov. 24, 2004           15         Arkansas         Jan. 6, 1996	15	Saint Peter's	Nov. 28, 2018
15 Nicholls State Nov. 24, 2004 15 Arkansas Jan. 6, 1996	15	Alabama	Feb. 4, 2017
15 Arkansas Jan. 6, 1996	15	Arkansas	Feb. 17, 2016
	15	Nicholls State	Nov. 24, 2004
•	15	Arkansas	Jan. 6, 1996
	15	West Florida	Dec. 12, 1994

» Auburn has the most games of 15 or more 3s since Coach Pearl took over prior to the 2014-15 season. The Tigers have 16 games of 15 or more 3s since 2014-15, while the rest of the league has 45 combined (as of games through Feb. 25).

#### Games with 15+ 3-Pointers Since 2014-15

ieam	Games
Auburn	16
Florida	10
Alabama	10
Mississippi State	3
Missouri	3
South Carolina	3
Arkansas	2
LSU	2
Ole Miss	1
Tennessee	1
Texas A&M	1
Georgia/Kentucky/Vand	erbilt 0

### **KENPOM.COM**

Adjus	ted Efficiency N	1argin
Value	SEC	NCAA
+13.3	9th	65th
	ed Offensive Eff cored per 100 poss	
Value	SEC	NCAA
111.8	5th	40th
Points a	ed Defensive Eff llowed per 100 pos	sessions
Value	SEC	NCAA
98.4	11th	101st

- » Auburn's 16 games of 15 or more 3-pointers since 2014-15 is tied for 11th in the country with Furman. The Tigers trail only Citadel (36), Villanova (28), Belmont (26), Central Michigan (26), North Florida (25), Savannah State (22), VMI (20), Winthrop (19), Akron (18) and IPFW (18).
- » Auburn has two players in the top 15 in the SEC in total 3-pointers made so far this season. Jamal Johnson is fourth at 50, while Allen Flanigan is 14th at 41 makes from 3.
- » Auburn has finished either first or second in the SEC in 3-pointers made in five of six seasons under Pearl, including setting a conference record with 454 in 2018-19 en route to a run to the Final Four. Last season, Auburn finished third in the league with 8.1 makes from behind the arc.

#### FLANIGAN ONE OF SEC'S MOST IMPROVED

» With the departure of the five seniors and Isaac Okoro, who went No. 5 in the 2020 NBA Draft, there was plenty of opportunity for those that returned. Enter: Allen Flanigan. The Little Rock, Ark. native is one of Auburn's top scorers at 14.2 points per game after averaging just 3.2 points per contest a season ago. That mark stands at 14th in the SEC. Below is a chart of the most improved players in the SEC, which also includes Jaylin Williams.

#### CLASS OF THE SEC: MOST GRADUATES SINCE 2014

When it comes to graduating players, nobody in the SEC has done it better than head coach Bruce Pearl and Auburn. Since 2014, the Tigers have had 31 student-athletes walk across the graduation stage and earn their degrees, which is the highest number in the SEC. Pictured below is recent graduate Anfernee McLemore, who earned two degrees in his four seasons with the Tigers.



Player	20-21	19-20	Diff.
Allen Flanigan (AU)	14.2	3.2	+11.0
Iverson Molinar (MS)	16.3	5.9	+10.4
Tre Mann (UF)	14.7	5.3	+9.4
Scottie Pippen Jr. (VU)	20.5	12.0	+8.5
Emanuel Miller (AM)	14.8	6.4	+8.4
Jaylin Williams (AU)	10.6	2.4	+8.2
D.J. Stewart Jr. (MS)	16.5	8.5	+8.0

- » Flanigan has reached double figures in 21 of 25 games this season, including 19 of the last 22 contests. Flanigan has eclipsed the 20-point plateau five times: vs. No. 1 Gonzaga (20), vs. Kentucky (21), at South Carolina (24), at Kentucky (23) and vs. No. 25 Tennessee (23).
- » Flanigan's 21 double-digit scoring outputs is tied for 30th among all players in the country and is tied for the most in the SEC with Moses Moody (Arkansas), D.J. Stewart (Mississippi State), Cameron Thomas (LSU).

#### THERE'S A NEW SHARIFE IN TOWN

- » In his first 12 career games, Sharife Cooper has scored or assisted on 471 of Auburn's 996 points (47.2 percent.).
- » Auburn has averaged 83 points on 44.2 percent shooting in Cooper's 12 games in the lineup. The Tigers have recorded 15.4 assists per game and are 217-of-275 (78.9 percent) from the free-throw line in those contests. In the other 13 games, Auburn is averaging 73.2 points and 14.6 assists per game while shooting 177-of-283 (62.5 percent) from the charity stripe.
- » Cooper is one of three freshman in the nation with five games of 25 or more points. The Powder Springs, Ga. native is tied with Oklahoma State's Cade Cunningham for second behind only LSU's Cameron Thomas, who has 13.
- » Cooper's impressive display of passing and his vision has contributed to 97 assists in just 12 games, which has already vaulted him to third in the SEC and 70th in the country. While he ranks eighth in total assists among freshmen nationally, his 8.1 assists per game is tied for second-best among all players in the entire country during the 2020-21 campaign.

### **NEW BLOODS VS. BLUE BLOODS**

							Conf.	Tourn.	
	<b>′17-18</b>	<b>′18-19</b>	19-20	'20-21	Overall	Trophies	Titles	Titles	vs. AU
Auburn	26-8	30-10	25-6	12-13	93-37	4	1	1	_
Kentucky	26-11	30-7	25-6	8-13	89-37	4	1	1	4-4
Kansas	31-8	26-10	28-3	18-8	103-29	6	2	1	0-1
North Carolina	26-11	29-7	14-18	15-8	82-44	1	1	0	0-1
Duke	29-8	32-6	25-6	11-9	97-29	3	0	1	1-0
Michigan State	30-5	32-7	22-9	13-9	97-30	7	3	1	0-0
						Trophies,	titles and	vs. AU sind	ce 2017-18

Player	Team	APG
Jalen Moore (Jr.)	Oakland	8.4
Sharife Cooper (Fr.)	Auburn	8.1
Cam Mack (Jr.)	Prairie View A&M	8.1
Kendric Davis (Jr.)	SMU	7.6
Jason Preston (Jr.)	Ohio	7.6

- » Cooper scored 202 points and dished out 87 assists in his first 10 career games. The only other freshman over the last decade to average 20 points and eight assists over any 10-game stretch is Trae Young (Oklahoma), according to ESPN Stats & Info.
- » Cooper made his highly-anticipated debut in an Auburn uniform vs. Alabama, and it will go down as one of the best debuts by a freshman in program history. The consensus 5-star signee had 26 points, nine assists, four rebounds and three steals in 33 minutes for the Tigers.
- » Cooper's 26 points tied Eddie Johnson for the most points scored by a freshman in his first game in program history. Johnson had 26 points vs. Clemson on Nov. 30, 2973. Cooper is one of three freshmen in the Auburn record books to score at least 20 points in their debut, joining Johnson and Jay Heard, who had 20 points vs. Southeastern Louisiana on Nov. 13, 1998.

Player	Year	Орр.	Stats
Eddie Johnson	1973	Clemson	26p/8r
Wesley Person	1990	Texas So.	14p/7r
Scott Pohlman	1997	Temple	14p/3r
Jay Heard	1998	SE Louisiana	20p/5r
David Hamilton	1998	SE Louisiana	11p/10r

- Marquis Daniels1999PR-Mayaguez16p/6rToney Douglas2004Temple15p/9rJustin Powell2020Saint Joe's17p/7rSharife Cooper2020Alabama26p/9a
- » In addition, Cooper matched Justin Powell and Eddie Johnson for the most points scored by a freshman in their first home game. Cooper's nine dimes tied Powell for the record in a home debut by a freshman in program history.
- » For his efforts, Cooper was named the SEC Freshman of the Week after competing in his first competitive basketball game in 315 days.
- » Cooper followed up his first career game with a sensational performance at Georgia. The Powder Springs, Ga. native had 28 points and dished out 12 assists to go along with five boards and two steals.
- » Cooper had 16 points and 12 assists in a 109-86 rout at South Carolina. He had a double-double in the first half with 10 points and 11 assists.
- » More recently, Cooper had 15 points and 14 assists vs. Ole Miss. It is the third point-assist double-double in his first nine career games. He has three of the four point-assist double-doubles accomplished by a freshman at Auburn since the assist became an official statistic prior to the 1983-84 season. Assistant coach Wes Flanigan has the only other one at Tennessee on Jan. 22, 1994
- » Cooper is the first Auburn player with a points-assists double-double since Jared Harper had 12 points and 10 assists against Murray State on Dec. 22, 2018. He is the first Tiger with a 20-point, 10-assist game since Harper had 20 points and 13 assists against South Alabama on Nov. 6, 2018, in the 2018-19 season opener.
- » Cooper is one of two Tigers to have three point-assist double-doubles in a season since the assist became an official NCAA statistic prior to the 1983-84 season. Moochie Norris had three such games during the 1994-95 season.
- » Cooper's three point-assist double-doubles are tied for the fifth-most among all players in the country and trailing only Oakland's Jalen Moore (nine), Georgia's Sahvir Wheeler (six), SMU's Kendric Davis (four) and Little Rock's Markquis Nowell (four).
- » Against Missouri, Cooper had 28 points, eight rebounds and seven assists. He is one of only four in the country to have such a stat line this season, joining Hayden Brown (Citadel), DeVante Carter (Hampton) and Anthony Tarke (Coppin State).

#### GAMEDAY EXPERIENCE: AUBURN ARENA

Built at a cost of \$86 million, Auburn Arena seats 9,121 fans for basketball games. Auburn Arena replaced the old Beard-Eaves Memorial Coliseum as the home of Tiger basketball for the 2010-11 season. The furthest seat in Auburn Arena is just 43 feet away from the court. Two-thirds of the seats are less than 27 feet in elevation from courtside offering a home environment that is unrivaled.



## **SEC STANDINGS (AS OF FEB. 28)**

	SEC	Pct.	Н	Α	Overall	Pct.	н	Α	N	Strk
Alabama	14-2	.875	8-0	6-2	19-6	.760	11-1	6-3	2-2	W1
Arkansas	11-4	.733	7-1	4-3	19-5	.792	15-1	4-4	0-0	W6
Florida	9-5	.643	5-2	4-3	13-6	.684	6-2	5-4	2-0	W3
LSU	9-6	.600	6-1	3-5	14-8	.636	10-2	3-6	1-0	L2
Tennessee	9-7	.563	5-3	4-4	16-7	.696	12-3	4-4	0-0	L1
Ole Miss	8-8	.500	4-3	4-5	13-10	.565	8-4	5-6	0-0	L1
Missouri	7-7	.500	3-3	4-4	14-7	.667	8-3	5-4	1-0	L1
Kentucky	7-8	.467	3-4	4-4	8-14	.364	4-6	4-5	0-3	L1
Mississippi State	7-9	.438	3-6	4-3	13-12	.520	9-6	4-3	0-3	L1
Georgia	7-10	.412	5-4	2-6	14-10	.583	12-4	2-6	0-0	L1
Auburn	6-10	.375	3-5	3-5	12-13	.480	7-5	3-7	2-1	W1
South Carolina	4-10	.286	2-5	2-5	6-12	.333	3-5	2-6	1-1	W1
Texas A&M	2-6	.250	1-3	1-3	8-7	.533	6-3	2-3	0-1	W1
Vanderbilt	3-11	.214	2-6	1-5	7-13	.350	6-7	1-6	0-0	W1

» In that same game, Cooper set an Auburn record after going 18-of-21 from the charity stripe. Cooper's mark bested the 17 that was set by John Mengelt vs. Kentucky (March 2, 1970), Wally Tinker vs. Vanderbilt (Jan. 15, 1968) and Ray Groover vs. Florida State (Dec. 10, 1960). Cooper's 21 free throw attempts tied the single-game record with Ray Groover vs. Florida State (Dec. 10, 1960) and Bryant Smith vs. Georgia (Jan. 3, 1998).

#### JAY-WILL SHOWCASING HIS TALENT

- » In his second season in the program, Jaylin Williams is showcasing why he is one of the top talents in the Southeastern Conference.
- » Williams is one of only four players in the country with at least 50 assists, 30 blocks and 15 steals this season.
- » In addition, Williams is one of just 11 underclassmen forwards in the country to average 10.5 points, 4.5 rebounds and 2.0 assists per game this season.
- » Williams made a statement in his first collegiate start against Saint Joseph's on Nov. 26 when he had 18 points and 11 rebounds, good for his first career double-double.
- » Over his last 10 games, the Nahunta, Ga. native is averaging 11.4 points per game on 51 percent from the floor (44-of-87), including 36 percent from 3 (14-of-39). Williams is also chipping in a team-best 5.7 rebounds per tilt during that stretch. Defensively, Williams has 15 blocks and three steals in that span.

#### **CAMBRIDGE STAYING HOT**

- » In the last 14 games, Cambridge has reached double figures 10 times en route to averaging 10.4 points per game. He's shooting 42.4 percent from the floor (53-of-125) and he's playing 25.9 minutes per game.
- » Cambridge reached double figures three times in the 11 games prior to that and averaged 7.4 points per contest while shooting 31.8 percent from the field (28-of-88) in 22.7 minutes per game.

#### JOHNSON LEADING BY EXAMPLE

» As one of just two upperclassmen on the roster, junior Jamal Johnson has stepped up and provided a scoring punch for the Tigers this year.

- » Against Tennessee, Johnson stepped up to play point guard in the absense of Sharife Cooper, a position he hadn't played more than a few minutes, and filled in admirably. He had 14 points, three rebounds, three assists and just one turnover while leading the Tigers to score 77 points on the Vols, who were only allowing 63 points per game.
- » Johnson produced back-to-back 20-point outings with a career-best 21 vs. Arkansas and 20 at Texas A&M, both coming off the bench.
- » Johnson is the first Auburn player to have consecutive 20-point games off the bench since Rasheem Barrett, who scored 28 vs. Jacksonville State on Dec. 31, 2005 and 21 vs. Southern Miss on Jan. 4. 2006.
- » Against Ole Miss, Johnson earned his first start as an Auburn Tiger and his first since playing Cincinnati in the American Athletic Conference Tournament semifinals on March 10, 2018 as a member of the Memphis Tigers.
- » At Vanderbilt, Johnson saw the rim as wide as the ocean. The junior had 19 points on 5-of-10 from the floor, including 5-of-8 from downtown. At one point, Johnson scored 12 consecutive points for Auburn.
- » Prior to the first Kentucky matchup, Johnson had scored in double figures in six consecutive games to extend a career-best streak. His previous best streak was two games, which he accomplished twice in his freshman season at Memphis.
- » Following an internship in the fall with 107.5 The Ticket, an ESPN affiliated radio station in Montgomery, Johnson earned bachelor's degree from the School of Communication and proudly wears an SEC Graduate patch. Johnson is now working towards a master's degree from the School of Communication.

#### THOR HAS WHALE OF A GAME AT UK

» JT Thor had a career game at Kentucky last Saturday with 24 points on 8-of-11 from the floor, including 5-of-6 from downtown, and added nine rebounds and two blocks.

### **OKORO MAKES HISTORY**

Dreams became reality for former Auburn star Isaac Okoro Wednesday night when he was chosen with the No. 5 overall selection in the 2020 NBA Draft by the Cleveland Cavaliers.

Okoro's selection is tied for the third-highest selection in program history behind only Chris Morris (No. 4, 1988) and Chuck Person (No. 4, 1986). Charles Barkley was also chosen No. 5 in the 1984 NBA Draft.

The Powder Springs, Ga. native became the first one-and-done player in program history.

Okoro was just the sixth player in Southeastern Conference history to be named All-SEC, All-Defensive and All-Freshman in the same season.

Following Okoro's No. 5 selection and Chuma Okeke's No. 16 pick in the 2019 NBA Draft, Auburn has produced back-to-back first round draft picks for the first time in program history.

Okoro averaged 12.9 points, 4.4 rebounds, two assists, 0.9 steals and 0.9 blocks in 31.5 minutes per game while starting 28 games as a first-year player in senior-laden lineup. The Tigers posted a 25-6 record during the 2019-20 campaign.

Okoro scored in double figures 20 times and was named the SEC Freshman of the Week twice, becoming just the fourth freshman in program history to earn the conference distinction two times in a season.

Okoro is the second Tiger to be drafted by the Cavaliers, joining Mike Mitchell, who was taken with the 15th selection of the 1978 NBA Draft. Along with Mitchell (1978-82), former lettermen Eddie Johnson (1985-86) and Wesley Person (1997-2002) all played for the Cavs.

#### **Auburn NBA Draft Facts**

» Auburn and Florida State are the only two programs in the country to have consecutive first round picks that have improved their ranking by at least 30

Isaac Okoro 40 to 5 = 35 Chuma Okeke 50 to 16 = 34

Mfiondu Kabengele 243 to 27 = 216 Devin Vassell 200 to 11 = 189

- » Auburn is one of seven programs to have back-to-back first round picks in the last two drafts (Auburn, Florida State, Kentucky, North Carolina, USC, Vanderbilt, Washington)
- » Auburn is one of four SEC programs to have top-16 picks in back-to-back drafts (Auburn (2019-20), Florida (2007-08), Kentucky (1996-97 & 2010-19) and Vanderbilt (2019-20))

- » Thor became the only freshman in the last decade to post a stat line of 24 points and nine rebounds in Rupp Arena. He is one of just four players overall to do that since at least 2010, joining ETSU's Isiah Brown, UT Arlington's Brandon Edwards and LSU's Trendon Watford.
- » A 5-star in the class of 2021, Thor should still be in high school as a senior at Norcross High School in Norcross, Ga., but decided to reclassify and join Auburn this past summer.

#### **BLOCK PARTY**

- » The Tigers lead the nation with 154 blocks and are second in blocks per game at 6.2, trailing only Kentucky.
- » The Tigers have posted the two highest block totals by any team in the country this season with 14 at Georgia and vs. Missouri. Those marks are the most by an Auburn team in a SEC game in program history. The next highest total of blocks by a team this season is 13 accomplished by UC Irvine at Cal State Fullerton (Feb. 20).
- » Auburn has totaled at least nine blocks in a game five times: 14 at Georgia (Jan. 13), 14 vs. Missouri (Jan. 26), 10 vs. Alabama (Jan. 9), nine at Arkansas (Jan. 20) and nine at LSU (Feb. 20).
- » At Georgia, Jaylin Williams and Devan Cambridge each racked up five swats, a career high for both players. It is the first time two Tigers blocked at least five shots in a game since Rob Chubb and Willy Kouassi each blocked five shots against Nicholls State on Nov. 25, 2011.
- » Against Missouri, Babatunde Akingbola blocked a career-best five shots in only eight minutes. He is the only player in the country to have at least five blocks in eight or fewer minutes this season and is one of just five players to accomplish the feat in the last decade, joining Johndre Jefferson (South Carolina, 2011), Ajdin Penava (Marshall, 2018), Len Springs (Northern Arizona, 2014) and Nicholas West (Alabama A&M, 2014).

#### YOUNG SOUAD GAINING EXPERIENCE

- » In terms of experience, the Auburn Tigers are the youngest team in head coach Bruce Pearl's career. The team averages 0.75 years of experience, which ranks as the youngest team in the country to play a game this season.
- » Auburn has 44 starts combined by freshmen this season, which is eighth in the country behind only Kentucky (65), Kansas State (62), Washington State (61), Duke (53) and North Carolina (49), Arizona (48) and Montana (45) through games played through Feb. 27.

#### **KNOCKING DOWN THE FREEBIES**

- » Auburn has improved tremendously since Jan. 1 in its free throw shooting. In the last 16 games, the Tigers are shooting 76.4 percent (269-of-352) from the free throw line.
- » Auburn's 76.4 free throw percentage is third in the SEC since the turn of the new year behind Kentucky is next at 77.6 percent (243-of-313) and Florida at 77 percent (194-of-252).
- » In the first nine games of 2020-21, Auburn shot just 60.7 percent (125-of-206) from the charity stripe.

#### THE REPLACEMENTS

» Auburn is having to replace over 84 percent of its scoring from last season. That mark stands as the fifth-highest in the country.

Team	Pct. of Pts Lost
Kentucky	94.0%
Rider	87.6%
Radford	85.7%
South Alabama	84.9%
Auburn	84.1%
Arkansas	83.5%
Tulane	82.3%
Utah Valley	79.8%
Central Michiga	n 79.4%
Georgia Souther	n 79.1%

» Auburn and Kentucky are the only two SEC programs to not return a player that averaged five or more points per game from a season ago.

#### **DOUBLE-DOUBLES**

#### Sharife Cooper (3)

28 pts, 12 ast at Georgia (Jan. 13) 16 pts, 12 ast at South Carolina (Jan. 23) 15 pts, 14 ast vs. Ole Miss (Feb. 6)

#### Devan Cambridge (1)

13 pts, 10 reb vs. Saint Joseph's (Nov. 25)

#### Allen Flanigan (1)

19 pts, 10 reb vs. Arkansas (Dec. 30)

#### Jaylin Williams (1)

18 pts, 11 reb vs. Saint Joseph's (Nov. 25)

- » The Tigers have to replace the winningest class in program history as the 2020 seniors amassed 99 wins, besting the previous mark of 88 set by the 2001 seniors.
- » The 2020 class also hold the most wins in a 3-year span with 81, most in a 2-year span with 56 and most in a single year with 30 in 2019.

#### WHOLE LOTTA HEIGHT

- » Auburn boasts the ninth-tallest team in the country, averaging 78.7 inches per player nearly 6-foot-7.
- » Auburn's average height of 78.7 inches on the 2020-21 roster is the tallest the Tigers have had over the last 15 seasons.
- » Since 2007, Auburn has boasted an average height of 77 inches or more just four times: 77.1 in 2010–11, 77.9 in 2015–16, 77.3 in 2019–20 and 78.7 in 2020–21.
- » Auburn's average height over the last 15 seasons is ranked in the middle of the pack nationally (160.5). The Tigers have had a roster in the top 100 in the country in terms of height just three times since 2007: 93rd in 2010-11, 48th in 2015-16 and ninth in 2020-21.

#### TIGERS IN OVERTIME


- » Auburn is 58-53 in overtime games all-time, including a 9-1 mark since the start of the 2018-19 season. The Tigers defeated Saint Joseph's in overtime in the season opener, but fell to Ole Miss on a buzzer beater in its most recent game that went to overtime
- » The Tigers are 12-3 in overtime under head coach Bruce Pearl.
- » Auburn had a 9-game winning streak in overtime snapped when Ole Miss' Devontae Shuler hit a fadeaway buzzer beater on Feb. 6. The Tigers' streak was the second-longest active overtime winning streak behind Florida State (10).

#### STABILITY ON THE BENCH

» Auburn head coach Bruce Pearl is in his seventh season on the bench for the Tigers. He currently sits as the third-longest-tenured coach in the league behind only Kentucky's John Calipari (12) and South Carolina's Frank Martin (nine). No other current coach has been in the SEC in 13 of the last 16 seasons other than Pearl.

#### NBA DEBUTS: CHUMA OKEKE AND ISAAC OKORO

Former Auburn standouts Chuma Okeke and Isaac Okoro made their professional debuts as the 2020-21 NBA season officially tipped off on Nov. 23. Okeke and Okoro become the 24th and 25th players in program history to play in the NBA. The duo became the first pair of former Tigers to play in the same season since Marquis Daniels (Indiana) and Pat Burke (Phoenix) in 2006-07.



## **AUBURN POINTS-ASSISTS DOUBLE-DOUBLES ALL-TIME**

Season	Player	Points	Assists	Date	Opponent
2020-21	*Sharife Cooper	28	12	Jan. 13, 2021	at Georgia
	*Sharife Cooper	16	12	Jan. 23, 2021	at South Carolina
	*Sharife Cooper	15	14	Feb. 6, 2021	Ole Miss
2018-19	Jared Harper	20	13	Nov. 6, 2018	South Alabama
	Jared Harper	12	10	Dec. 22, 2018	Murray State
2017-18	Jared Harper	14	14	Feb. 3, 2018	Vanderbilt
2015-16	Kareem Canty	17	10	Nov. 27, 2015	Northwestern State
2000-01	Jamison Brewer	10	11	Dec. 4, 2000	Louisiana
1998-99	Doc Robinson	14	10	Jan. 16, 1999	Florida
1995-96	Wes Flanigan	10	11	Nov. 30, 1995	Jacksonville State
	Wes Flanigan	15	10	Jan. 6, 1996	Arkansas
1994-95	Moochie Norris	10	10	Nov. 26, 1994	Lynn
	Moochie Norris	21	10	Dec. 17, 1994	Alabama State
	Moochie Norris	17	10	Jan. 8, 1995	Ole Miss
1993-94	*Wes Flanigan	13	10	Jan. 22, 1994	at Tennessee
1989-90	Derrick Dennison	17	10	Nov. 25, 1989	vs. UConn
1987-88	Terrance Howard	14	12	Dec. 12, 1987	at Illinois
	Johnny Lynn	11	10	Mar. 2, 1988	Ole Miss
1986-87	Johnny Lynn	10	12	Dec. 11, 1986	Austin Peay
	Gerald White	17	10	Mar. 12, 1987	vs. Indiana (NCAA Tournament)
1985-86	Gerald White	12	10	Mar. 22, 1986	vs. Louisville (NCAA Tournament)
1984-85	Gerald White	11	10	Feb. 16, 1985	at Alabama
* freshman			Ass	sists became an official l	NCAA statistic prior to the 1983-84 season

- » Pearl has won six titles in 12 full seasons in the SEC, which includes three division titles, two regular season championships and one league tournament crown.
- » Since 2014-15, there have been 13 coaching changes among the 14 programs in the SEC. Only Auburn, Kentucky and South Carolina have kept the same head coach in the SEC.
- » In the six seasons Pearl was at Tennessee (2005-11), there were nine coaching changes among the 12 teams in the SEC. Only Florida, Mississippi State, Tennessee and Vanderbilt had the same head coach from 2005-11.

#### PEARL RISING IN SEC RECORD BOOK

» Through his tenures as head coach at two SEC schools - Auburn and Tennessee - Bruce Pearl has won a ton of games. Below is where he stands in the SEC coaching ranks all-time:

By Victories	(SEC	Schools	Only)
loo B Hall			HK

297
293
282
278
278
265
265

#### **SEC Regular Season Games**

14.	Norm Sloan	UK	126
15.	Joel Eaves	AU	124
16.	Bruce Pearl	AU/UT _	123
17.	Rick Stansbury	MS _	122
18.	Hank Crisp	UA	112
19.	Don DeVoe	UT/UF _	110
20.	Nolan Richardson	AR	109

#### **PEARL ON AUBURN ALL-TIME WINS LIST**

» In his seventh season on The Plains, head coach Bruce Pearl is among the greatest to ever toe the bench area in program history.

Head Coach	Years	Record
Joel Eaves	1949-63	213-100
Cliff Ellis	1994-2004	186-125
Sonny Smith	1978-89	173-154
Bruce Pearl	2014-P	136-85
Bill Lynn	1963-73	130-124
Jeff Lebo	2004-10	96-93

#### IMPRESSIVE DUO COMING NEXT SEASON

- » Auburn signed consensus five-star and top-5 player Jabari Smith, as well as four-star Trey Alexander to join the Tigers next season on the Plains.
- » Smith, a Tyrone, Ga. native, was named a McDonald's All-American on Feb. 23 just the fourth of which to sign with Auburn, joining Sharife Cooper (2020), Korvotney Barber (2005) and Frank Ford (1983).
- » With the signing of Smith and Cooper, the Tigers have signed McDonald's All-Americans in consecutive seasons for the first time in program history.
- » Smith was also named a finalist for the Jersey Mike's Naismith High School Trophy for Boys Player of the Year earlier this month.
- » Alexander is the consensus No. 1 player from the state of Oklahoma and has earned recognition as a top-100 player from all the major recruiting service. He was tabbed as a McDonald's All-American candidate, along with Smith.

#### **AUBURN VS. TOP-25 OPPONENTS**

- » Auburn is 72-216 against teams from the AP Top 25 all-time. In 2018-19, the Tigers set a program record by defeating six top-25 teams, including five in a row from the SEC Tournament title to a trip to the Final Four.
- » Auburn has won nine of its last 13 games against the AP Top 25, which is the best stretch in program history by far. The next-closest similar streak was when the Tigers defeated six of nine ranked foes between the 1984-85 and 1985-86 seasons. Auburn is 2-2 against the top 25 this year, dropping a 90-67 decision vs. No. 1 Gonzaga in Fort Myers and an 84-72 result at No. 2 Baylor. Auburn defeated No. 12 Missouri by a score of 88-82 and No. 25 Tennessee, 77-72.

### 2020-21 TEAM LEADERS

Led Auburn in Scoring Allen Flanigan Sharife Cooper Jaylin Williams Jamal Johnson Devan Cambridge Justin Powell JT Thor	7 6 6 4 2 2 1	\$EC 4 6 3 3 2 0 1
Led Auburn in Rebounds Allen Flanigan JT Thor Jaylin Williams Justin Powell Dylan Cardwell Devan Cambridge Babatunde Akingbola Sharife Cooper Javon Franklin Jamal Johnson Chris Moore	Overall	55 5 2 0 1 2 1 1 1 0
Led Auburn in Assists Sharife Cooper Allen Flanigan Justin Powell Jaylin Williams Jamal Johnson Dylan Cardwell	Overall 10 7 6 3 1	10 4 1 1 1 0
Led Auburn in Steals Devan Cambridge Allen Flanigan Babatunde Akingbola Jamal Johnson Jaylin Williams JT Thor Sharife Cooper Justin Powell Dylan Cardwell Javon Franklin Dylan Cardwell Chris Moore	9 8 6 4 4 4 3 3 3 2 1 1 1 1 1	7 7 3 4 3 2 3 1 1 1 0 0 0
Led Auburn in Blocks Jaylin Williams JT Thor Babtunde Akingbola Dylan Cardwell Devan Cambridge Javon Franklin Allen Flanigan Sharife Cooper Jamal Johnson Chris Moore	Overall 13 10 7 4 3 3 2 1 1 1	5EC 7 7 5 1 3 3 1 1 1 0 0
Led Auburn in FT Made Allen Flanigan Sharife Cooper Jaylin Williams Justin Powell Jamal Johnson JT Thor Babatunde Akingbola Devan Cambridge	Overall 10 9 3 3 2 2 1 1	5 9 2 0 1 1 0 1

» Auburn is 13-20 vs. the Top 25 under head coach Bruce Pearl, while Pearl is 38-45 all-time against ranked teams.

#### TOP OF THE PACK

» Auburn is at the top of the SEC in terms of non-conference wins. The Tigers were the only team in the league to have won at least 10 non-conference regular season games from 2016-20. Auburn's 47 non-league victories from 2016-2020 are a school record in a 4-year span.

Team	<b>16-17</b>	<b>'17-18</b>	′18-19	<b>'19-20</b>	′20-21	Total
ΑU	11-2	12-1	11-2	13-0	6-2	53-7
AR	11-2	11-2	9-4	12-1	8-0	51-9
MS	9-3	12-1	12-1	9-4	5-3	47-12
UT	8-5	10-2	12-1	8-5	6-0	44-13
GA	9-4	9-3	9-4	10-3	7-0	44-14
UK	10-3	11-2	11-2	10-3	1-6	43-16
LS	8-4	9-3	10-3	9-4	5-1	41-15
OM	9-4	7-6	10-3	9-4	5-1	40-18
UA	7-5	9-4	9-4	8-5	5-3	39-20
UF	10-3	9-4	8-5	8-5	3-1	38-18
MU	5-7	10-3	9-3	8-5	6-0	38-18
AM	8-4	11-2	7-5	6-6	5-1	37-18
VU	7-6	6-7	9-4	8-5	4-2	34-24
SC	10-3	9-4	5-8	8-5	1-2	33-22

» The Tigers have earned wins vs. notable opponents in Arizona, Dayton (twice), Davidson, Iowa State, Memphis, Middle Tennessee, Murray State (twice), NC State, Oklahoma, TCU, Texas Tech, UConn (twice), Washington and Xavier (twice).

#### **CLASS OF THE SEC**

» In the last three seasons, no team in the SEC has won more than Auburn as the Tigers are one of just three programs to amass 70 wins. Listed below are the records of all 14 SEC teams from the 2017-18 season until now.

Team Auburn	′17-18 26-8	'18-19 30-10	′19-20 25-6	Total 81-24
Kentucky	26-11	30-7	25-6	81-24
Tennessee	26-9	31-6	17-14	74-29
Miss. State	25-12	23-11	20-11	68-34
LSU	18-15	28-7	21-10	67-32
Arkansas	23-12	18-16	20-12	61-40
Florida	21-13	20-16	19-12	60-41
Alabama	20-16	18-16	16-15	54-47
Texas A&M	22-13	14-18	16-14	52-45
S. Carolina	17-16	16-16	18-13	51-45
Missouri	20-13	15-17	15-16	50-46
Ole Miss	12-20	20-13	15-17	47-50
Georgia	18-15	11-21	16-16	45-52
Vanderbilt	12-20	9-23	11-21	32-64

#### ONE OF THE NATION'S BEST

» Auburn has won at the 12th-best rate in all of college basketball over the last three seasons.

Team	<b>'17-18</b>	′18-19	19-20	Total Pct.
Gonzaga	32-5	33-4	31-2	96-11 .897
Virginia	31-3	35-3	23-7	89-13 .873
NMSU	28-6	30-5	25-6	83-17 .830
Duke	29-8	32-6	25-6	86-20 .811
Houston	27-8	33-4	23-8	83-20 .806
Villanova	36-4	26-10	24-7	86-21.804
Kansas	31-8	26-10	28-3	85-21 .802
Michigan St.	30-5	32-7	22-9	84-21.800
Murray State	26-6	28-5	23-9	77-20 .794
Vermont	27-8	27-7	26-7	80-22 .784
Cincinnati	31-5	28-7	20-10	79-22 .782
Auburn	26-8	30-10	25-6	81-24 .771

Kentucky 26-11 30-7 25-6 81-24 .771 UNCG 27-8 29-7 23-9 79-24 .767 Buffalo 27-9 32-4 20-12 79-25 .760

#### TOGETHER WE WILL

- » In collaboration with the Auburn Athletics Task Force on Inclusion and Race Relations, Auburn Athletics announced the Together We Will initiative in September. Auburn Athletics has teamed up with the Office of Inclusion and Diversity with the goal of supporting and advancing the Auburn Family in its quest to shape a more diverse, inclusive and equitable campus community, championed by head coach Bruce Pearl.
- » The Together We Will Scholarship was created to support the University's efforts to achieve a robust and diverse enrollment of students while enhancing access, affordability and academic quality.
- » Auburn raised over \$285,000 for the scholarship on the annual Tiger Giving Day on Wednesday, Feb. 24.

#### **RPI IMPROVEMENT**

» In the four seasons before 2014-15, the Tigers held an average final RPI of 202. Since that point, Auburn has averaged a final RPI of 71.8, including 19 over the last three seasons. Here are the final RPI/NET rankings in the last nine seasons.

(Under Coach Pearl)
(Under Coach Pearl)

#### DROUGHT BUSTERS

» Under head coach Bruce Pearl, Auburn has snapped a significant streak held by nearly every team in the SEC.

Team	Streak	Ended
UA	L, 7 at Alabama	W, 82-77 (2/4/17)
ARK	L, 8 overall	W, 90-86 (2/17/16)
UF	L, 11, 21 of 22 overall	W, 76-62 (2/5/19)
UGA	L, 6 of 7 at Georgia	W, 69-68 (2/14/15)
UK	L, 18, 32 of 33 overall	W, 75-70 (1/16/16)
MSU	L, 6 at Miss. St.	W, 76-68 (1/13/18)
MIS	L, 3 at Missouri	W, 77-72 (1/10/17)
OM	L, 8 at Ole Miss	W, 79-70 (1/30/18)
UT	L, 10 at Tennessee	W, 94-84 (1/2/18)
VU	L, 13 overall	W, 93-81 (2/3/18)

#### **ANOTHER 20-WIN SEASON**

- » The Tigers have recorded three straight 20-win seasons for the second time all-time after first accomplishing the feat from 1983-84 to 1985-86. After a win against LSU last year, Auburn secured its third consecutive 21-win season, a first in program history for the Tigers.
- » Bruce Pearl joins Cliff Ellis and Sonny Smith as the only head coaches to lead Auburn to three 20-win seasons.

» In the 25 seasons that Bruce Pearl has been a head coach, including the 2019-20 campaign, his teams have amassed 20 20-win seasons. In simple math, Coach Pearl has won at least 20 games in a season in 80 percent of his seasons as the head coach.

#### PEARL COACHES IN 200TH GAME AT AU

» Against Ole Miss on Feb. 25 last season, head coach Bruce Pearl coached his 200th game at Auburn. Below are the best records through 200 games in Auburn history:

Head Coach	Years	Record
Cliff Ellis	1994-2000	128-72
Bruce Pearl	2014-P	124-76
Joel Eaves	1949-1958	122-78
Bill Lynn	1963-1971	113-87
Sonny Smith	1978-1985	101-99
Bruce Pearl Joel Eaves Bill Lynn	<b>2014-P</b> 1949-1958 1963-1971	<b>124-7</b> 122-7 113-8

#### **BURCHAM ON THE CALL**

- » Andy Burcham assumed his new role as Voice of the Auburn Tigers last season, taking the lead as the play-by-play radio broadcaster for the Auburn men's basketball, football and baseball programs. Burcham took over as Auburn's lead announcer this fall following the death in May of his best friend and baseball broadcast partner, Rod Bramblett.
- » After calling Auburn women's basketball games for 31 seasons, Burcham made his debut as the primary men's basketball announcer in the season-opening win vs. Georgia Southern on Nov. 5 what would have been Bramblett's 54th birthday.
- » Over the years, Burcham handled playby-play for a few men's basketball games when Bramblett was unavailable, most recently the season opener in 2013.
- » Burcham is joined on the call with former Auburn head coach Sonny Smith. Smith was the head coach for 11 seasons from 1978-89 and led the Tigers to a 173-154 record in that span that included five straight NCAA Tournament appearances from 1984-88.

#### MAKE ROOM IN THE TROPHY CASE

- » Since the 2017-18 season, Auburn has won four trophies: 2018 SEC title, 2019 SEC Tournament crown, 2019 NCAA Midwest Regional championship and the 2019 Legends Classic.
- » The Tigers lead the SEC in trophies in the last two-plus seasons. As a whole, the league has amassed 11 trophies through league championships, conference tournament championships, NCAA regional championships and in-season tournament championships. Auburn has four and Kentucky has three, while Florida, LSU, Tennessee and Texas A&M have all won one.

## **STAT RANKINGS**

	Value	SEC	NCAA
Winning Pct.	480 _	11th	199th
Scoring Offense Scoring Defense	77.9 76.9	4tn 12+h	45th 301st
Scoring Margin	+1.0	12t11 9th	182nd
Field Goal Pct.	.438	9th	188th
Field Goal Pct Field Goal Pct. Def.	439	10th_	_202nd
3-pt. FG Per Game	9.1	3rd	33rd
3-pt. FG Pct	329	8th	225th
3-pt. FG Pct. Def Free Throw Pct	332 706	9th 	148th 174th
Free Throw Made_	700 394	/tii 1st	6th
Free Throws Att	558	1st	5th
Rebounds	39.3	3rd	5th 31st 95th
Rebound Margin_	+3.1	4th	95th
Off. Rebounds Def. Rebounds	12.9	2nd	20th
Assists	20.4	4tn 1c+	100th
Assists Assist/Turnover	13.0	13t 7th	07th
Turnover Margin	-2.1	12th	283rd
Turnovers Forced_	14.2	9th	111th
Blocks	6.2	2nd	2nd
Steals	6.4	13th	172nd
INDIVIDUAL			
3-Point FG Attem	pts		
Jamal Johnson	140	4th	83rd
Devan Cambridge Allen Flanigan	130	7th	125th
Allen Flanigan	119	11th	183rd
3-Point FG Per Ga			
Jamal Johnson	ı <b>me</b> 2 ∩	7th	225th
3dilidi 301113011	2.0	/	
<b>Blocks Per Game</b>			
Jaylin Williams	1.5	6th	84th
JT Thor	1.4	9th	106th
Double-Doubles			
Sharife Cooper	3	10th	185th
. —			
Free Throws Made			
Allen Flanigan	89	4th	57th
Sharife Cooper	85	5th	/3rd
Free Throw Attem	pts		
Allen Flanigan	115	5th	66th
Allen Flanigan Sharife Cooper	103	9th	103rd
Total 3-Point FG M		/1+h	04+6
Jamal Johnson Allen Flanigan	5U ⊿1	4tn 14th	227th
/ men i lanigan			
Total Assists			
Sharife Cooper Allen Flanigan	97	3rd	70th
Allen Flanigan	75	7th	199th
Total Blocks	37	5th	15+h
JT Thor	3/	Stri 7th	62nd
Jaylin Williams JT Thor Babatunde Akingb	ola 24	14th	140th
			•
Total Minutes			
Allen Flanigan	_759:27	6th	116th
Total Points			
Allen Flanigan	356	7th	118th
/cirr idiligari	550	/[[]_	1.001

## WINS/LOSSES

Category	Wins	Losses
Scoring Offense	82.7	73.5
Scoring Defense	70.3	83.1
Scoring Margin	+12.4	-9.6
Field Goal Pct.	.465	.414
Field Goal Pct. Def.	.412	.463
3-pt. FG Per Game	9.0	9.2
3-pt. FG Pct.	.345	.315
3-pt. FG Pct. Def.	.313	.348
Free Throw Pct.	.707	.705
Free Throws Made	18.5	13.2
Opp. Free Throws Made	13.2	14.7
Rebounds	41.5	37.3
Rebound Margin	+8.3	-1.8
Off. Rebounds	13.0	12.8
Def. Rebounds	28.5	24.5
Assists	15.5	14.5
Assist/Turnover	1.0	0.8
Turnover Margin	-0.9	-3.2
Turnovers Forced	14.4	13.9
Steals	5.8	7.0
Blocks	6.2	6.2

## **CURRENT STREAKS**

Overall	Won 1
vs. Unranked	Lost 3
vs. Ranked	Won 1
Home	
vs. SEC	Won 1
vs. Non-SEC	Won 33
vs. Ranked	Won 5
vs. Unranked	Lost 2
Road	Lost 2
vs. SEC	Lost 1
vs. Non-SEC	
vs. Ranked	Lost 5
vs. Unranked	
Neutral	Won 1
vs. Ranked	Lost 2
vs. Unranked	

#### **CONSECUTIVE GAMES WITH A 3-POINTER**

Jamai Johnson	_ /
Devan Cambridge	_3
Jaylin Williams	_2

#### **CONSECUTIVE GAMES WITH 10+ POINTS**

Sharite Cooper	12
JT Thor	4
Devan Cambridge	2
Jamal Johnson	2
Jaylin Williams	2

## **AUBURN IN THE RANKINGS**

Date	AP	Coaches	NET
Preseason	RV	-	-
Nov. 30	-	-	-
Dec. 7	-	-	-
Dec. 14	-	-	-
Dec. 21	-	-	-
Dec. 28	-	-	-
Jan. 4	-	-	76
Jan. 11	-	-	90
Jan. 18	-	-	78
Jan. 25	-	-	64
Feb. 1	-	-	60
Feb. 8	-	-	66
Feb. 15	-	-	65
Feb. 22	-	-	71
Mar. 1	-	-	70

### **AP POLL**

Rank	School (50)	Record	Points
1	* Gonzaga (59)	24-0	1,571
2	Michigan (4)	18-1	1,512
3	* Baylor	18-1	1,450
4	Illinois	18-6	1,350
5	lowa	18-7	1,266
6	West Virginia	17-6	1,210
7	Ohio State	18-7	1,163
8	* Alabama	19-6	1,130
9	Houston	20-3	1,109
10	Villanova	15-4	942
11	Florida State	14-4	897
12	* Arkansas	19-5	847
13	Kansas	18-8	785
14	Creighton	17-6	669
15	Texas	14-7	650
16	Oklahoma	14-7	584
17	Oklahoma State	16-6	553
18	Texas Tech	15-8	494
19	San Diego State	19-4	406
20	Loyola Chicago	21-4	367
21	Virginia	15-6	362
22	Virginia Virginia Tech	15-5	335
	Purdue	16-8	192
23			
24	Colorado	19-7	150
25	Wisconsin	16-9	106

Others receiving votes: BYU 101, USC 88, Clemson 47, \*Florida 24, \*Tennessee 19, St. Bonaventure 16, Oregon 15, \*Missouri 13, Wichita State 11, Maryland 9, Toledo 8, UConn 5, Belmont 5, Winthrop 4, North Carolina 4, UCLA 2, Louisville 2, UC Santa Barbara 1, Drake 1

\* - Auburn opponent

## **USA TODAY COACHES POLL**

Rank	School	Record	Points
1	* Gonzaga (31)	24-0	799
2	Michigan (1)	18-1	764
3	* Baylor	18-1	733
4	Illinois	18-6	670
5	West Virginia	17-6	576
5	* Alabama	19-6	576
7	Houston	20-3	556
8	lowa	18-7	554
9	Villanova	15-4	541
10	Ohio State	18-7	517
11	Florida State	14-4	485
12	Creighton	17-6	385
13	* Arkansas	19-5	376
14	Kansas	18-8	359
15	Oklahoma	14-7	323
16	Texas	14-7	252
17	Oklahoma State	16-6	248
18	Texas Tech	15-8	240
19	Virginia Tech	15-5	224
20	Virginia	15-6	217
21	San Diego State	19-4	183
22	Loyola Chicago	21-4	179
23	Purdue	16-8	130
24	USC	19-6	119
25	Oregon	16-5	97

Others receiving votes: Wisconsin 43, Colorado 43, UCLA 25, BYU 25, Wichita State 21, Maryland 21, Drake 19, Clemson 18, \*Florida 14, UConn 14, \*Missouri 12, Belmont 11, \*Tennessee 9, Winthrop 6, North Carolina 6, Rutgers 3, Xavier 2, Louisville 2, Toledo 1, St. Bonaventure 1, Michigan State 1

<sup>\* -</sup> Auburn opponent

## **AUBURN'S RECORD**

Overall	12-13
Home	7-5
Away	3-7
Neutral	2-1
Conference	6-10
Home	3-5
Away	3-5
Non-Conference	6-3
Home	4-0 0-2
AwayNeutral	2-1
Overtime	
Ranked opponents	2-2
Unranked opponents	10-11
Wearing white uniforms	8-5
Wearing navy uniforms	2-5
Wearing orange uniforms	2-3 8-3
Leading at half Trailing at half	
Tied at half	0-0
Leading with 5:00 remaining in second half	11-1
Trailing with 5:00 remaining in second half	0-11
Tied with 5:00 remaining in second half	1-1
Has more rebounds than opponent	
Has fewer rebounds than opponent	1-8
Same rebounds as opponent Commits more turnovers than opponent	0-2 7-11
Causes more turnovers than opponent	
Same turnovers as opponent	
Has more FT attempts than opponent	8-5
Has fewer FT attempts than opponent	4-7
Same FT attempts as opponent	0-1
Shoots 40% or better from field	
Shoots less than 40% from field	2-5 8-12
Opponent shoots 40% or better from field Opponent shoots less than 40% from field	4-1
Shoots better than opponent	
Opponent shoots better	
Same FG percentage	0-0
Auburn bench outscores opponent's bench	4-6
Opponent's bench outscores Auburn bench	
Same points off the bench	1.0
Auburn scores 100 or more	
Auburn scores between 80-89	2-5
Auburn scores between 70-79	4-2
Auburn scores between 60-69	2-3
Auburn scores less than 60	
Opponent scores 100 or more	
Opponent scores between 90-99	1-4
Opponent scores between 80-89Opponent scores between 70-79	3-3
Opponent scores between 60-69	
Opponent scores less than 60	
On Sunday	
On Monday	0-1
On Tuesday	4-2
On Wednesday	1-3
On Thursday	
On FridayOn Saturday	
In November	1-2
In December	
In January	4-5
In February	2-5
In March	0-0
In April	0-0
Five-plus players score in double-figures Four players score in double figures	
Three players score in double figures	2-3 4-3
Two players score in double figures	1-3
One player scores in double figures	0-1

## **MISCELLANEOUS STATISTICS**

Largest margin of victory	36, vs. Troy (12/19/20)
Smallest margin of victory	3, vs. Memphis (12/12/20)
Largest margin of defeat	24, at LSU (2/20/21)
Smallest margin of defeat	2 (4x), last at Kentucky (2/13/21)
Biggest rebound margin +1	7 (2x), last vs. Appalachian State (12/22/20)
Biggest rebound deficit	12, vs. #1 Gonzaga (11/27/20)
Average margin of victory/defea	at+12.4/-9.3
Largest halftime lead	33, vs. Troy (12/19/20)
Largest halftime lead blown	12, at Arkansas (1/20/21)
Largest halftime deficit	22, vs. Florida (2/23/21)
Largest halftime deficit overcon	ne to win4, vs. Kentucky (1/16/21)
Largest overall lead	38, vs. Troy (2H) (12/19/20)
Largest overall lead blown	19, at Arkansas (1H) (1/20/21)
Largest overall deficit	30, vs. #1 Gonzaga (2H) (11/27/20)
Largest deficit overcome to win	9, vs. Appalachian State (1H) (12/22/20)

## **TEAM EXTREMES**

Most points scored	109, at South Carolina (1/23/21)
Fewest points scored	
Most rebounds	56, vs. Saint Joseph's (11/26/20)
Fewest rebounds	
Most assists	24, vs. South Alabama (12/4/20)
Fewest assists	
Most turnovers	22, at UCF (11/30/20)
Fewest turnovers	9, vs. Texas Southern (12/15/20)
Most steals	11, at Georgia (1/13/21)
Fewest steals	2, vs. #12 Missouri (1/26/21)
	14 (2x), last vs. #12 Missouri (1/26/21)
	2, at Ole Miss (1/6/21)
	571 (28-49), vs. Troy (12/19/20)
Worst shooting percentage	323 (20-62), at UCF (11/30/20)
Best 3-pt. percentage	537 (22-41), vs. South Alabama (12/4/20)
Worst 3-pt. percentage	174 (4-23), vs. Texas Southern (12/15/20)
Best FT percentage	938 (15-16), at South Carolina (1/23/21)
Worst FT percentage	364 (8-22), at UCF (11/30/20)
Most points (1st half)	57, at South Carolina (1/23/21)
Fewest points (1st half)	
Most points (2nd half)	56, vs. Georgia (2/2/21)
Fewest points (2nd half)	
	12 (2x), last vs. Ole Miss (2/6/21)
	12 (2x), last vs. Ole Miss (2/6/21)

## **STARTING LINEUPS**

#### Record when starting lineup is:

Cambridge, Flanigan, Jones, Thor, Williams	1-2
Cambridge, Flanigan, Johnson, Thor, Williams	1-2
Cambridge, Flanigan, Powell, Thor, Williams	5-2
Cambridge, Cooper, Flanigan, Thor, Williams	1-3
Cooper, Flanigan, Johnson, Thor, Williams	4-4

#### Record when starts (Career):

Devan Cambridge	8-9 (8-9)
Sharife Cooper	5-7 (5-7)
Allen Flanigan	12-13 (13-15)
Jamal Johnson	5-6 (5-6)
Justin Powell	5-2 (5-2)
JT Thor	12-13 (12-13)
Jaylin Williams	12-13 (12-13)

## AUBURN INDIVIDUAL GAME HIGHS

Points	28, Sharife Cooper at Georgia (1/13/21)
<u></u>	28, Sharife Cooper vs. #12 Missouri (1/26/21)
Field Goals Made	9, Sharife Cooper at LSU (2/20/21)
	9, Jaylin Williams vs. Georgia (2/2/21)
	9, Sharife Cooper at Arkansas (1/20/21)
	9, Sharife Cooper at Georgia (1/13/21)
	9, Justin Powell vs. Memphis (12/12/20)
Field Goal Att	23, Sharife Cooper at Kentucky (2/13/21)
	22, Sharife Cooper at Georgia (1/13/21)
	1.000 (4-4), Chris Moore vs. #12 Missouri (1/26/21)
3-Point FG Made	7, Justin Powell vs. South Alabama (12/4/20)
	6, Jaylin Williams at Ole Miss (1/6/21)
3-Point FG Att.	14, Jamal Johnson at Texas A&M (1/2/21)
	12, Jamal Johnson at UCF (11/30/20)
3-Pt FG Pct	_ 1.000 (3-3), Chris Moore vs. #12 Missouri (1/26/21)
Free Throws Made	18, Sharife Cooper vs. #12 Missouri (1/26/21)
	10, Sharife Cooper at Vanderbilt (2/9/21)
	10, Sharife Cooper at Georgia (1/13/21)
Free Throw Att	21, Sharife Cooper vs. #12 Missouri (1/26/21)
	12, Sharife Cooper at Georgia (1/13/21)
FT Pct	1.000 (8-8), Allen Flanigan vs. Kentucky (1/16/21)
	1.000 (7-7), JT Thor vs. #1 Gonzaga (11/27/20)
Rebounds	11, Jaylin Williams vs. Saint Joseph's (11/26/20)
	12, Sharife Cooper at South Carolina (1/23/21)
	12, Sharife Cooper at Georgia (1/13/21)
Steals	
Blocked Shots	5, Babatunde Akingbola vs. #12 Missouri (1/26/21)
	5, Devan Cambridge at Georgia (1/13/21)
	5, Jaylin Williams at Georgia (1/13/21)
Turnovers	
Fouls	5 (3x), last Dylan Cardwell at Kentucky (2/13/21)
	40, Sharife Cooper vs. Ole Miss (OT) (2/6/21)

## **OPPONENT INDIVIDUAL GAME HIGHS**

Points	30, Romello White vs. Ole Miss (2/6/21)
	29, Michael Flowers vs. South Alabama (12/4/20)
Field Goals Made	14, Romello White vs. Ole Miss (2/6/21)
	11, Michael Flowers vs. South Alabama (12/4/20)
	11, Drew Timme vs. #1 Gonzaga (11/27/20)
	11, Taylor Funk vs. Saint Joseph's (11/26/20)
Field Goal Att	25, Devontae Shuler vs. Ole Miss (2/6/21)
	20, Michael Flowers vs. South Alabama (12/4/20)
	20, Ryan Daly vs. Saint Joseph's (11/26/20)
FG Pct	833 (5-6), Khadim Sy at Ole Miss (1/6/21)
3-Point FG Made	6, AJ Lawson at South Carolina (1/23/21)
3-Point FG Att	10, Devontae Shuler vs. Ole Miss (2/6/21)
3-Pt FG Pct	1.000 (3-3), Khadim Sy at Ole Miss (1/6/21)
Free Throws Made	e10, Cameron Thomas at LSU (2/20/21)
Free Throw Att	13, Toumani Camara at Georgia (1/13/21)
FT Pct	1.000 (8-8) (2x), last Dru Smith vs. #12 Missouri (1/26/21)
Rebounds	14, Moussa Cisse vs. Memphis (12/12/20)
Assists	10, Devontae Shuler at Ole Miss (1/6/21)
Steals	5 (2x), last Scottie Lewis vs. Florida (2/23/21)
	6, Jeremiah Tilmon vs. #12 Missouri (1/26/21)
Turnovers	6 (2x), last Dylan Disu at Vanderbilt (2/9/21)
Fouls	_5 (15x), last Victor Bailey Jr. vs. #25 Tennessee (2/27/21)
Minutes	42, Ryan Daly vs. Saint Joseph's (OT) (11/26/20)

## THE LAST TIME - TEAM

Derealed a fallked lealif at flottle	vs. #25 leffilessee (2/2//21)
Defeated a ranked team on the road $\_$	at #23 Tennessee (1/2/18)
Defeated a ranked team at a neutral s	itevs. #7 Kentucky (3/31/19)
Defeated a top-10 team at home	vs. #5 Tennessee (3/9/19)
Defeated a top-10 team on the road_	
	tevs. #7 Kentucky (3/31/19)
	Saint Joseph's, 96-91 (OT) (11/26/20)
	vs. Ole Miss, 86-84 (OT) (2/6/21)
Won in double overtime	at Ole Miss, 83-82 (2OT) (1/28/20)
Lost in double overtime	at Arkansas, 88-80 (20T) (1/16/13)
	_at Arkansas, W 79-76 (OT) (2/5/20)
	vs. LSU, W 91-90 (OT) (2/8/20)
	vs. Alabama, W 95-91 (OT) (2/12/20)
Played in three straight overtime games	_at Arkansas, W 79-76 (OT) (2/5/20)
	vs. LSU, W 91-90 (OT) (2/8/20)
	vs. Alabama, W 95-91 (OT) (2/12/20)
	vs. Georgia (SECT) (4OT) (3/1/79)
	75.0% (18-24) vs. Troy (1st) (12/19/20)
	72.7% (16-22) at Ole Miss (2/22/03)
	61.8% (42-68) vs. Winthrop (11/24/17)
Shot 60% for a game (SEC)	61.1% (33-54) at Arkansas (2/17/16)
Shot less than 30% for game	25.8% (17-66) vs. Clemson (3/18/18)
•	(6-6) vs. Long Beach State (12/23/11)
Shot 60% from 3-point line	_65.4% (17-26) vs. Vanderbilt (2/3/18)
	1.2% (8-33) vs. Kentucky (1st) (1/16/21)
	3.2% (6-33) vs. Clemson (1st) (3/18/18)
	8.3% (2-24) vs. LSU (1st) (1/8/11)
Attempted 50 free throws	52 vs. Vanderbilt (2/6/54)
Attempted 40 free throws	44 vs. #12 Missouri (1/26/21)
Attempted 30 free throws in half	30 vs. #12 Missouri (2nd) (1/26/21)
Made 30 free throws	36 vs. #12 Missouri (1/26/21)
Made 30 free throws (SEC)	36 vs. #12 Missouri (1/26/21)
Made at least 10 3-point field goals	 11 at Kentucky (2/13/21)
Made at least 15 3-point field goals	15 vs. Arkansas (12/30/20)
Failed to make 3-point field goal	vs. Kentucky (0-15) (1/19/13)
Had at least 50 rebounds	
Had less than 20 rebounds	17 vs. Florida (3/16/19)
Had at least 25 assists	27 vs. CSUN (11/15/19)
Had at least 20 assists	23 vs. Ole Miss (2/6/21)
Had at least 15 steals	18 vs. Tennessee (2/22/20)
Had at least 10 blocks	14 at Georgia (1/13/21)
Had at least 15 blocks	17 vs. Nicholls State (11/25/11)
Had at least 25 lead changes	27 at Arkansas (1/16/13)
Scored 50 points in a half	50 at Vanderbilt (2nd) (2/9/21)
Scored 50 points in a half (SEC)	50 at Vanderbilt (2nd) (2/9/21)
Scored 60 points in a half	66 vs. CSUN (1st) (11/15/19)
Scored 60 points in a half (SEC)	64 at Tennessee (2nd) (2/15/06)
Scored 70 points in a half72 v	s. Northwestern State (2nd) (11/27/15)
Scored 100 points	109 at South Carolina (1/23/21)
Scored 100 points (SEC)	109 at South Carolina (1/23/21)
	19 vs. Clemson (3/18/18)
	14 vs. Tulsa (11/24/14)
	6 vs. LSU (1st) (1/8/11)
Scored 35 or under points in a game	35 vs. Tulsa (11/24/14)
Scored under 50 points in game	45 at Tennessee (2/9/16)
	2) 45 at Tennessee (2/9/16)
	.,,,

## THE LAST TIME - INDIVIDUAL

Scored at least 30 points	Samir Doughty (32) at Tennessee (3/7/20)
Scored at least 35 points	
Scored at least 40 points	Wesley Person (44) vs. UAB (12/16/93)
Had two players with at least 20 points	JT Thor (24), Allen Flanigan (23) at Kentucky (2/13/21 Samir Doughty (26), J'Von McCormick (23), Devan Cambridge (21) vs. LSU (2/8/20)
Had three players with at least 20 points	Samir Doughty (26), J'Von McCormick (23), Devan Cambridge (21) vs. LSU (2/8/20)
	Bryce Brown (26), Jared Harper (25) vs. Xavier (OT) (11/19/18)
Had two players with 25 points (SEC)	Chris Denson (30), KT Harrell (26) vs. Mississippi State (2/14/14
	Sharife Cooper (21, 2nd) vs. #12 Missouri (1/26/21
Scored 20 points in 1st half	Bryce Brown (20) at Texas A&M (1/16/19
Scored 20 points in 2nd half	Sharife Cooper (21) vs. #12 Missouri (1/26/21
Scored 25 points in a half	Bryce Brown (25, 2nd) vs. Kentucky (1/19/19
A player had back-to-back 20-point games	Sharife Cooper (26) vs. Alabama (1/9/21); (28) at Georgia (1/13/21
A player had back-to-back 20-point SEC games	Sharife Cooper (26) vs. Alabama (1/9/21); (28) at Georgia (1/13/21)
A player had back-to-back 25-point SEC games	Sharife Cooper (26) vs. Alabama (1/9/21); (28) at Georgia (1/13/21)
A player had three straight 25-point SEC games	Chris Denson (29) at LSU (2/8/14)
	(26) vs. Kentucky (2/12/14); (30) vs. Mississippi State (2/15/14)
A player had four straight 25-point SEC games	Chris Denson (25) at South Carolina (2/5/14); (29) at LSU (2/8/14)
	(26) vs. Kentucky (2/12/14); (30) vs. Mississippi State (2/15/14)
A player had five straight 25-point SEC games	Keenan Carpenter (44) vs. LSU (1/8/89); (28) vs. Mississippi State (2/11/89)
	(33) at Florida (2/15/89); (32) at Ole Miss (2/18/89); (29) vs. Kentucky (2/20/89)
A player had back-to-back 20-point games off the bench	Jamal Johnson (21) at Arkansas (12/30/20); (20) at Texas A&M (1/2/21)
Zero players scored in double figures	at Vanderbilt (1/7/12
Only one player scored in double figures	Jamal Johnson (18) at UCF (11/30/20)
Five players scored in double figures	
· · · · · · · · · · · · · · · · · · ·	Jamal Johnson (14), Jaylin Williams (13), JT Thor (10) vs. Tennessee (2/27/21)
Five players scored in double figures (SEC)	
	Jamal Johnson (14), Jaylin Williams (13), JT Thor (10) vs. Tennessee (2/27/21)
All five starters scored in double figures	
<u> </u>	Jamal Johnson (14), Jaylin Williams (13), JT Thor (10) vs. Tennessee (2/27/21)
Six players scored in double figures	Sharife Cooper (28), Devan Cambridge (14), Allen Flanigan (11)
· · · · · · · · · · · · · · · · · · ·	JT Thor (11), Jaylin Williams (11), Jamal Johnson (10) at Georgia (1/13/21)
Six players scored in double figures (SEC)	Sharife Cooper (28), Devan Cambridge (14), Allen Flanigan (11)
	JT Thor (11), Jaylin Williams (11), Jamal Johnson (10) at Georgia (1/13/21
	Austin Wiley (17) vs. Alabama (2/12/20
Had at least 15 rebounds (SEC)	Austin Wiley (17) vs. Alabama (2/12/20
Had at least 20 rebounds	Kelvin Ardister (20) vs. Tennessee (1/4/89)
Had at least 25 rebounds	D E   1 / 1/05   10   M: /1///50
Had at least 20 pts & 20 reb	Kelvin Ardister (22 pts, 20 reb) vs. Tennessee (1/4/89)
Had at least three players with 10 rebounds	Jaylin Williams (11) and Devan Cambridge (10) vs. Saint Joseph's (11/26/20) Korvotney Barber (13), Quantez Robertson (10), Lucas Hargrove (10) at Virginia (12/20/08)
Had a double-double	Sharife Cooper (15 pts, 14 ast) vs. Ole Miss (OT) (2/6/21
	Austin Wiley (15 pts, 11 reb) vs. Ole Miss (2/25/20); (10 pts, 12 reb) at Kentucky (2/29/20)
Had three straight double-doubles	
	(18 pts, 17 reb) vs. Alabama (2/12/20); (22 pts, 10 reb) at Missouri (2/15/20)
Had four straight double-doubles Cinme	on Bowers (19 pts, 19 reb) vs. Middle Tennessee (12/12/15); (13 pts, 12 reb) vs. Mercer (12/15/15)
	(12 pts, 11 reb) at Xavier (12/19/15); (12 pts, 12 reb) vs. New Mexico (12/22/15)
Had five straight double-doubles	
	. Georgia (3/11/88); (13 pts, 13 reb) vs. Bradley (3/17/88); (22 pts, 11 reb) vs. Oklahoma (3/19/88)
Had two players with a double-double	evan Cambridge (13 pts, 10 reb) and Jaylin Williams (18 pts, 11 reb) vs. Saint Joseph's (11/26/20)
Had a double-double with points and assists	Sharife Cooper (15 pts, 14 ast) vs. Ole Miss (OT) (2/6/21)
Had a triple-double	Kenny Gabriel (24 pts, 13 reb, 10 blk) vs. Bethune-Cookman (1/2/12)
Had 10 assists	Sharife Cooper (14) vs. Ole Miss (OT) (2/6/21)
Had 15 assists	J'Von McCormick (16) vs. CSUN (11/15/19)
Had two players with at least five blocks	
Had 10 blocks	Kenny Gabriel (10) vs. Bethune-Cookman (1/2/12
Had five steals	J'Von McCormick (5) vs. Tennessee (2/22/20)
Had five steals (SEC)	
Made 25 straight free throws	
Hit huzzar-hastar shot to win a same	Danjel Purifoy (27) (11/23/16-12/18/16 T.J. Dunans vs. Mercer (3-pt FG, 76-74) (12/18/16
Plaved more than 40 minutes	
LIGAECTUCIE (LIGH AC HILLIATE)	Jailii Duuqiity (41) vs. Alabailid (O1) (2/12/20

		~ A			~ A	
TEA	M	GΑ	ME-	· 15 Y -	GΑ	ME

Opponent	PTS	FG-A	Pct.	3FG-A	Pct.	FT-A	Pct.	O-D-TOT	PF	Α	то	BLK	STL
Auburn	96	29-68	.426	9-32	.281	29-43	.674	21-35-56	25	16	18	5	5
vs. Saint Joseph's	91	32-74	.432	12-40	.300	15-23	.652	13-26-39	32	20	13	2	3
Auburn	67	22-59	.373	11-35	.314	12-15	.800	9-23-32	17	12	17	7	9
vs. #1 Gonzaga	90	36-68	.529	6-21	.286	12-17	.706	13-31-44	17	19	14	7	7
Auburn	55	20-62	.323	7-34	.206	8-22	.364	19-29-48	20	12	22	5	8
at UCF	63	21-57	.368	7-24	.292	14-19	.737	9-31-40	20	11	19	2	12
Auburn	90	30-54	.556	22-41	.537	8-14	.571	9-25-34	15	24	18	4	6
vs. South Alabama	81	30-58	.517	7-23	.304	14-18	.778	5-18-23	18	9	11	1	12
Auburn	74	27-60	.450	6-24	.250	14-26	.538	13-24-37	18	12	18	3	4
vs. Memphis	71	27-71	.380	6-21	.286	11-23	.478	24-23-47	25	14	18	1	12
Auburn	80	28-61	.459	4-23	.174	20-32	.625	15-22-37	11	9	9	6	8
vs. Texas Southern	63	25-51	.490	5-11	.455	8-9	.889	5-23-28	23	12	18	2	4
Auburn	77	28-49	.571	7-20	.350	14-20	.700	9-30-39	19	19	18	5	9
vs. Troy	41	15-47	.319	3-15	.200	8-16	.500	7-16-23	22	8	19	1	7
Auburn	67	25-52	.481	11-28	.393	6-10	.600	11-27-38	17	17	13	4	3
vs. Appalachian State	53	15-46	.326	6-23	.261	17-21	.810	5-16-21	15	6	7	0	5
Auburn	85	28-54	.519	15-29	.517	14-24	.583	11-23-34	20	18	19	5	6
vs. Arkansas	97	32-65	.492	9-28	.321	24-31	.774	13-21-34	16	13	10	4	13
Auburn	66	24-57	.421	11-33	.333	7-9	.778	8-22-30	14	16	18	3	9
at Texas A&M	68	25-56	.446	9-28	.321	9-11	.818	10-26-36	13	11	19	2	7
Auburn	61	22-61	.361	10-30	.333	7-9	.778	13-24-37	14	13	16	2	7
at Ole Miss	72	27-59	.458	7-23	.304	11-13	.846	8-27-35	15	17	11	5	11
Auburn	90	29-62	.468	8-27	.296	24-28	.857	8-31-39	22	17	20	10	9
vs. Alabama	94	30-73	.411	10-32	.313	24-29	.828	15-27-42	25	14	17	5	15
Auburn	95	35-62	.565	5-20	.250	20-26	.769	10-30-40	23	19	21	14	11
at Georgia	77	28-67	.418	4-10	.400	17-34	.500	17-21-38	25	8	18	3	13
Auburn	66	23-60	.383	5-24	.208	15-21	.714	16-25-41	19	11	14	4	7
vs. Kentucky	59	23-57	.404	4-17	.235	9-16	.563	15-23-38	20	7	18	6	10
Auburn	73	25-58	.431	7-23	.304	16-24	.667	11-23-34	18	10	17	9	7
at Arkansas	75 75	30-65	.462	4-15	.267	11-15	.733	13-23-36	20	16	16	5	8
Auburn	109	40-77	.519	14-27	.519	15-16	.938	14-32-46	19	21	14	6	4
at South Carolina	86	28-68	.412	9-24	.375	21-29	.724	12-22-34	16	14	13	4	9
Auburn	88	23-55	.418	6-21	.286	36-44	.818	8-38-46	21	14	12	14	2
vs. #12 Missouri	82	29-76	.382	6-25	.240	18-27	.667	14-25-39	31	12	9	7	7
Auburn	72	28-68	.412	6-25	.240	10-15	.667	17-26-43	16	17	13	4	3
at #2 Baylor	84	31-72	.431	11-30	.367	11-18	.611	17-26-43	15	17	9	7	7
Auburn	86	29-60	.483	8-27	.296	20-26	.769	7-25-32	20	18	14		9
vs. Georgia	91	33-67	.493	7-16	.438	18-24	.750	13-27-40	21	14	13		7
Auburn	84	30-63	.475 .476	12-29	.414	12-18	.667	13-21-34	17	23	17	1 5	7
vs. Ole Miss	86	33-66	.500	6-19	.316	14-17	.824	12-23-35	18	13 15	14 17	5	9
Auburn	73 47	21-59	.356	10-27	.370	21-25	.840	14-29-43	18			5	
at Vanderbilt	67	24-55	.436	8-22	.364	11-22	.500	8-26-34	21	9	16	7	8
Auburn	80	30-73	.411	11-30	.367	9-10	.900	20-24-44	21	12 15	17	8	5
at Kentucky	82	27-63	.429	11-24	.458	17-25	.680	15-21-36	15	15	13	10	8
Auburn	80	27-73	.370	7-28	.250	19-22	.864	18-21-39	19	8	12	9	6
at LSU	104	39-73	.534	11-22	.500	15-22	.682	18-29-47	19	13	12	5	6
Auburn	57	18-51	.353	7-31	.226	14-22	.636	12-27-39	16	13	21	6	6
vs. Florida	74	28-63	.444	7-20	.350	11-16	.688	13-27-40	20	12	14	3	11
Auburn	77	22-55	.400	9-26	.346	24-37	.649	16-25-41	16	9	12	4	8
vs. #25 Tennessee	72	26-63	.413	11-28	.393	9-10	.900	11-23-34	24	14	13	5	6
Auburn													

Auburn

at Alabama

Auburn

vs. Mississippi State

## **TEAM GAME-BY-GAME (SPECIALTY STATS)**

Opponent	BENCH	PAINT	P.O.T.	2ND CH PTS	FTBRK	DUNKS	TIME LEADING	TIME TRAILING	TIME TIED
Auburn	35	40	19	30	19	6	34:16	6:15	4:29
vs. Saint Joseph's	19	34	21	16	12	2	6:15	34:16	4:29
Auburn	25	16	15	2	18	3	0:25	39:04	0:31
vs. #1 Gonzaga	14	52	22	19	23	3	39:04	0:25	0:31
Auburn	36	22	14	8	14	6	0:00	38:49	1:11
at UCF	26	20	14	8	17	1	38:49	0:00	1:11
Auburn	15	14	9	12	5	3	39:48	0:00	0:12
vs. South Alabama	18	42	18	8	18	1	0:00	39:48	0:12
Auburn	15	36	18	11	11	4	10:18	23:35	6:07
vs. Memphis	28	36	21	16	18	2	23:35	10:18	6:07
Auburn	17	40	21	22	12	5	35:44	3:00	1:16
vs. Texas Southern	21	34	13	6	9	3	3:00	35:44	1:16
Auburn	33	32	24	8	22	7	39:33	0:00	0:27
vs. Troy	10	20	8	6	6	3	0:00	39:33	0:27
Auburn	24	26	13	11	21	5	28:22	7:12	4:26
vs. Appalachian State	26	16	11	6	6	0	7:12	28:22	4:26
Auburn	29	20	11	14	20	4	0:19	38:33	1:08
vs. Arkansas	25	36	27	16	22	3	38:33	0:19	1:08
Auburn	26	22	18	14	10	4	2:15	33:25	4:20
at Texas A&M	25	22	17	12	10	1	33:25	2:15	4:20
Auburn	9	22	14	11	6	2	0:00	39:41	0:19
at Ole Miss	34	28	13	11	9	2	39:41	0:00	0:19
Auburn	16	38	13	9	10	8	4:09	31:15	4:36
vs. Alabama	12	40	21	16	14	3	31:15	4:09	4:36
Auburn	24	58	23	6	29	6	39:21	0:00	0:39
at Georgia	30	44	19	16	13	1	0:00	39:21	0:39
Auburn	17	32	20	12	8	4	13:02	19:45	7:13
vs. Kentucky	30	36	12	15	6	3	19:45	13:02	7:13
Auburn	18	32	21	12	12	4	25:17	10:47	3:56
at Arkansas	42	48	20	12	15	4	10:47	25:17	3:56
Auburn	32	46	15	21	16	5	36:46	1:57	1:17
at South Carolina	33	30	11	9	16	3	1:57	36:46	1:17
Auburn	34	34	7	7	23	7	30:02	5:09	4:49
vs. #12 Missouri	22	44	12	16	11	6	5:09	30:02	4:49
Auburn	16	44	15	15	4	6	1:01	35:27	3:32
at #2 Baylor	38	32	14	20	12	2	35:27	1:01	3:32
Auburn	17	34	10	14	12	2	0:00	39:38	0:22
vs. Georgia	23	52	13	14	10	2	39:38	0:00	0:22
Auburn	13	36	10	18	11	5	33:02	8:44	3:14
vs. Ole Miss	5	44	17	14	6	1	8:44	33:02	3:14
Auburn	27	18	16	12	11	3	19:25	17:58	2:37
at Vanderbilt	12	32	19	10	4	1	17:58	19:25	2:37
Auburn	8	32	19	21	7	0	21:33	16:29	1:57
at Kentucky	20	26	24	14	15	6	16:29	21:33	1:57
Auburn	19	38	18	21	13	2	3:13	36:03	0:44
at LSU	20	50	21	18	25	4	36:03	3:13	0:44
Auburn	6	20	10	3	11	3	1:41	37:00	1:19
vs. Florida	22	40	19	11	14	5	37:00	1:41	1:19
Auburn	2	22	10	19	3	2	29:41	5:59	4:20
vs. #25 Tennessee	6	26	18	12	7	0	5:59	29:41	4:20
V3. 11 E3 10111103300								-/. !!	1.20

at Alabama

vs. Mississippi State

#### JAMAL JOHNSON 6-4 • 195 Jr. • G Birmingham, Ala. (Memphis)



**2020-21 (Junior):** Appeared in all 25 games with 11 starts ... scored in double figures 12 times, including nine of 16 SEC games ... posted back-to-back 20-point performances off the bench against Arkansas and Texas A&M to begin conference play ... 21 points against Arkansas on Dec. 30 was a career high ... averaging 10.3 points per game in SEC play ... leads the team and tied for fourth in the SEC with 50 3-pointers made on the season ... knocked down three or more 3s in eight games this season ... made five 3s in a game four times this season, most recently against Vanderbilt on Feb. 9.

**2019-20 (Sophomore):** Averaged 3.5 points, 1.3 rebounds, 0.4 assists and 0.3 steals in 11.1 minutes per game ... appeared in all 31 games off the bench ... team's best 3-point shooter at 38.6 percent (27-of-70) ... knocked down a 3 in 14 games ... made multiple 3s eight times, including three SEC games ... team was 7-1 in those games ... reached double figures three times ... played double-digit minutes in 17 games ... pulled down a season-high five rebounds in the 2019-20 opener vs. Georgia Southern (Nov. 5) ... scored season-best 14 points at South Alabama (Nov. 12) and home against Lipscomb (Dec. 29) ... finished with 10 points on 3 of 5 shooting at Alabama (Jan. 15) in the same arena where his father, Buck, played.

**2018-19:** Took a redshirt and has three seasons of eligibility remaining after transferring from Memphis.

**BEFORE AUBURN:** Averaged 6.9 points and 3.3 rebounds in 34 games for the Memphis Tigers as a freshman during the 2017-18 season ... started 27 contests ... buried 47 3-pointers, good for second on the team ... drained 70 percent of his attempts from the charity stripe ... racked up 22 steals and 16 blocks ... reached double figures 11 times, including his first career game against Alabama ... team was 9-2 when he scored 10-plus points ... tabbed American Athletic Conference Freshman of the Week (Dec. 11) earned American Athletic Conference All-Academic Team honors ... made first career start vs. Bryant (Dec. 9) where he scored 18 points on six makes from downtown to go along with four rebounds and three assists in 33 minutes ... matched his season-high of 18 points in road tilts at USF (Jan. 31) and UConn (Feb. 25) during American Athletic Conference play ... nailed the game-winning 3-point play to take down Samford (Dec. 5) as time expired.

HIGH SCHOOL AND PERSONAL: Tabbed as the No. 8 combo guard in the country by 247Sports ... ranked No. 111 by Rivals and No. 151 by 247Sports ... named First Team All-State by the Alabama Sports Writers Association ... averaged 24.8 points, 7.1 rebounds, and 2.7 assists per game during senior season ... as a junior, averaged 18.1 points. 7.1 rebounds and 4.3 assists per contest ... tabbed Second Team All-State following junior season and was named an Alabama Boys Basketball North All-Star with All-Academic Team ... was also selected to the All-Area and All-Metro Team ... played with the Atlanta Xpress in the Under Armour Association before teaming with Team Carroll in the Adidas Gauntlet Circuit ... son of Alfonso "Buck" and Felicia Johnson ... has two siblings: Alfonso III and Trey Johnson ... father, Buck, was the 20th overall pick in the 1986 NBA Draft and played seven seasons in the professional ranks with the Houston Rockets and Washington Bullets ... enrolled in the College of Liberal Arts.

	CAREER HIGHS
Points	21 vs. Arkansas (12/30/20)
Rebounds	8 (2x) last at UConn (2/25/18)
Field Goals	7 vs. Arkansas (12/30/20)
Field Goals Att	16 at Texas A&M (1/2/21)
3-Pt. Field Goals	6 vs. Bryant (12/9/17)
3-Pt. Field Goals Att	14 at Texas A&M (1/2/21)
Free Throws	6 (3x) last vs. Tennessee (2/27/21)
Free Throws Att	8 (3x) last vs. Tennessee (2/27/21)
Assists	3 (5x) last vs. Tennessee (2/27/21)
Blocks	3 vs. Tulsa (1/6/18)
Steals	3 vs. Arkansas (12/30/20)
Minutes	40 vs. Cincinnati (3/10/18)

	2	202 <u>0</u>	-21 J	OHNS	SON (	GAME-	BY-	-G/	ME			
Opp. St	art	Min.	FG-A	3FG-A	FT-A	O-D-T	PF	Α	TO	BLK	STL	PTS
Saint Joe's		15	1-6	0-4	2-2	0-0-0	2	1	0	0	0	4
Gonzaga		22	4-12	3-11	0-0	0-2-2	1	1	1	0	0	11
UCF		29	6-14	5-12	1-3	2-3-5	4	2	0	0	0	18
S. Alabama	ì	22	3-6	2-5	0-0	2-2-4	1	0	1	0	1	8
Memphis		22	0-4	0-2	1-4	0-3-3	2	1	1	0	0	1
Texas So.		21	1-5	0-2	4-5	0-0-0	0	1	0	0	1	6
Troy		22	1-3	0-2	2-3	1-2-3	0	1	0	0	1	4
App. State		25	5-9	3-6	1-1	0-2-2	4	1	2	0	0	14
Arkansas		23	7-11	5-7	2-2	0-1-1	3	0	0	0	3	21
Texas A&M		26	6-16	5-14	3-3	0-0-0	1	0	1	1	1	20
Ole Miss	*	34	4-14	3-9	0-0	1-3-4	2	1	0	0	1	11
Alabama	*	26	3-6	2-4	2-3	0-2-2	4	1	2	0	1	10
Georgia	*	34	3-6	2-5	2-2	1-3-4	2	2	1	1	2	10
Kentucky	*	29	2-7	0-4	0-0	0-1-1	1	0	0	0	0	4
Arkansas	*	24	3-6	2-3	1-2	1-2-3	4	0	0	0	0	9
S. Carolina	*	27	2-8	1-4	0-0	0-1-1	2	0	0	0	1	5
Missouri	*	26	0-7	0-4	0-0	0-3-3	1	0	1	1	0	0
Baylor	*	21	0-4	0-1	0-0	2-2-4	2	1	0	0	0	2
Georgia	*	25	4-11	2-8	3-4	1-5-6	0	1	1	0	2	13
Ole Miss		21	1-4	1-2	0-0	0-2-2	1	0	2	0	0	3
Vanderbilt		25	5-10	5-8	4-5	1-2-3	3	1	0	0	0	19
Kentucky		23	2-7	2-5	0-0	1-1-2	1	1	0	0	1	6
LSU		21	3-8	2-5	1–1	0-0-0	3	0	1	0	1	9
Florida	*	31	3-11	3-10	1-2	1-3-4	3	3	3	0	0	10
Tennessee	*	31	3-5	2-3	6-8	0-3-3	4	3	1	0	2	14
Alabama												
Miss. State												

JOHNSON'S M	ISCELLA	NEOUS S	TATS	
	2017-18	2019-20	2020-21	Career
Games with 10+ Pts	11	3	12	26
Games with 20+ Pts	0	0	2	2
Games 5+3s	1	0	4	5
Games with 5+ Reb	7	1	2	10
Games with 10+ Reb	0	0	0	0
Games with 5+ Ast	0	0	0	0
Games with 10+ Ast	0	0	0	0
Games with 5+ Blk	0	0	0	0
Games with 5+ Stl	0	0	0	0
Double-Doubles	0	0	0	0

#### **JOHNSON'S CAREER STATISTICS**

Year	GP-GS	Min-Avg	FG-FGA	Pct	3FG-A	Pct	FT-FTA	Pct	Off-Def-TotAvg	PF-FO	Ast	TO	Blk	Stl	Pts	Avg
2017-18	* 34-27	901-26.5	70-200	.350	47-141	.333	46-66	.697	25-86-1113.3	65-0	35	32	16	22	233	6.9
2019-20	31-0	347-11.2	29-82	.354	27-70	.386	22-32	.688	15-24-391.3	35-0	11	13	2	9	107	3.5
2020-2	1 25-11	616-24.6	72-200	.360	50-140	.357	36-50	.720	14-48-622.5	51-0	22	18	3	18	230	9.2
TOTAL	90-38	1864-20.7	171-482	.355	124-351	.353	104-148	.703	54-158-2122.4	151-0	68	63	21	49	570	6.3

<sup>\*</sup> while at Memphis

#### **SHARIFE COOPER**

6-1 • 180 Fr. • G Powder Springs, Ga. (McEachern HS)



2020-21 (Freshman): Played in and started 12 games ... leads the SEC in assists per game (8.1) and is third in scoring with 20.2 points per game ... on pace to be one of only three players since 2010 to average 20 points, eight assists and four rebounds per game (Ja Morant, Murray State, 2018-19 and Kay Felder, Oakland, 2015-16) ... has scored or assisted on 47.2 percent of Auburn's points since entering the lineup (471 of 996) ... one of only three freshmen nationally to score 25 or more points at least five times this season ... joined the likes of Eric Gordon, Tajuan Porter, Chris Humphries and Carmelo Anthony as only major conference players with three 25-point games in their first four career games ... only Michael Beasley had more (four) ... made Auburn debut against Alabama on Jan. 9 and finished with 26 points, nine assists, four rebounds and three steals in 33 minutes ... with 26 points, tied Eddie Johnson for the most points scored by a freshman in his first game in program history ... posted career-high 28 points in second career game at Georgia on Jan. 13 ... dished out 12 or more assists three times, including a career-high 14 assists against Ole Miss on Jan. 6 ... 14 assists are the most by an SEC player in a game this season and second most in a game by a freshman ... first Auburn player with a points-assists double-double since Jared Harper on Dec. 22, 2018 ... only player in the country with multiple games of 15 points, 12 assists and five rebounds this season ... broke Auburn record for free throws in a game with 18 (18 of 21) against Missouri on Jan. 26 ... shooting team-best 82.5 percent (85 of 103) from the charity stripe and is fourth in the SEC with 85 free throws made ... named SEC Freshman of the Week on Jan. 11.

HIGH SCHOOL AND PERSONAL: Consensus 5-star and top-20 prospect ... highest rated signee in program history, according to 247Sports ... ranked as the 19th player in the country by 247Sports and ESPN and 20th by Rivals ... tabbed as the No. 2 player in the state of Georgia by 247Sports and ESPN ... labeled as the No. 3 point guard nationally by 247Sports and the No. 5 floor general in the country by Rivals and ESPN ... became the third McDonald's All-American signee in program history, joining Frank Ford (1983) and Korvotney Barber (2005) ... tabbed a Sports Illustrated First Team All-American following his senior season ... also was a Third Team Naismith All-American ... played at McEachern High School ... averaged 30.6 points, 7.8 assists and 3.6 steals per game as a senior ... became McEachern High School's all-time leader scorer, eclipsing 2,000 career points on senior night ... guided team to second straight state Final Four ... voted First Team All-Metro ... as a junior, averaged 28.6 points, 8.7 assists, 6.0 rebounds and 4.1 steals per game ... named the 2018-19 USA Today National Player of the Year after leading McEachern to a 32-0 record and a state title his junior year ... was also named MaxPreps Basketball Player of the Year and Georgia Gatorade Player of the Year ... took part in the 2019 USA Basketball Men's Junior National Team July minicamp ... on the AAU circuit, played for Athletes of Tomorrow ... named the Offensive Player of the Year in the Nike EYBL ... averaged 25.3 points, 8.6 assists and 4.9 rebounds per game in Nike EYBL.

	CAREER HIGHS
Points	28 (2x) last vs. Missouri (1/26/21)
Rebounds	8 vs. Missouri (1/26/21)
Field Goals	9 (3x) last at LSU (2/20/21)
Field Goals Att	23 at Kentucky (2/13/21)
3-Pt. Field Goals	3 vs. Ole Miss (2/6/21)
3-Pt. Field Goals Att	8 (2x) last at Kentucky (2/13/21)
Free Throws	18 vs. Missouri (1/26/21)
Free Throws Att	21 vs. Missouri (1/26/21)
Assists	14 vs. Ole Miss (2/6/21)
Blocks	2 at South Carolina (1/23/21)
Steals	3 (2x) last vs. Ole Miss (2/6/21)
Minutes	40 vs. Ole Miss (2/6/21)

		202	0-21	COOP	ER G	AME-	BY-	GΑ	ME			
Орр.	Start	Min.	FG-A	3FG-A	FT-A	O-D-T	PF	Α	TO	BLK	STL	PTS
Saint Joe	s's	-dnp-										
Gonzaga	1	-dnp-										
UCF		-dnp-										
S. Alaban	na	-dnp-										
Memphis	5	-dnp-										
Texas So.		-dnp-										
Troy		-dnp-										
App. Stat	:e	-dnp-										
Arkansas		-dnp-										
Texas A&	Μ	-dnp-										
Ole Miss		-dnp-										
Alabama		33			9-10	1-3-4	3	9	5	0	3	26
Georgia	*	35	9-22		10-12	0-5-5	3	12	5	0	2	28
Kentucky	<b>/</b> *	34	3-13	0-5	5-10	0-3-3	0	8	4	0	1	11
Arkansas	*	37	9-19	2-6	5-6	1-3-4	2	4	4	0	0	25
S. Carolir	na *	27	4-10	2-3	6-7	1-5-6	4	12	3	2	0	16
Missouri	*	28	5-12		18-21	1-7-8	4	7	3	0	0	28
Baylor	*	34		1-5	2-2	1-6-7	1	5	4	0	0	15
Georgia	*	35	5-10	1-2		0-1-1	5	9	4	0	2	19
Ole Miss	*	40	4-13	3-8	4-5	0-1-1	2	14	6	0	3	15
Vanderbi	ilt *	29	4-9		10-11	0-3-3	3	7	0	0	0	19
Kentucky		36	6-23	2-8		2-4-6	2	8	6	1	0	14
LSU	*	33	9-17	0-4	8-9	1-2-3	3	2	6	0	1	26
Florida		-dnp-										
Tennesse		-dnp-										
Alabama												
Miss. Stat	te											

COOPER'S MISCELLANEOUS S	TATS	
	2020-21	Career
Games with 10+ Pts	12	12
Games with 20+ Pts	5	5
Games 5+3s	0	0
Games with 5+ Reb	5	5
Games with 10+ Reb	0	0
Games with 5+ Ast	10	10
Games with 10+ Ast	3	3
Games with 5+ Blk	0	0
Games with 5+ Stl	0	0
Double-Doubles	3	3

#### **COOPER'S CAREER STATISTICS**

Year	GP-GS	Min-Avg	FG-FGA	Pct	3FG-A	Pct	FT-FTA	Pct	Off-Def-TotAvg	PF-FO	Ast	TO	Blk	Stl	Pts	Avg
2020-21	12-12	396-33.0	72-184	.391	13-57	.228	85-103	.825	8-43-514.3	32-1	97	50	3	12	242	20.2
TOTAL	12-12	396-33.0	72-184	.391	13-57	.228	85-103	.825	8-43-514.3	32-1	97	50	3	12	242	20.2

## JAVON FRANKLIN 6-7 • 220 Jr. • F Little Rock, Ark. (Holmes CC)



**2020-21 (Junior):** Appeared in 21 games off the bench ... scored his first career points with a dunk against Gonzaga on Nov. 27 ... put up a career-high eight points against Arkansas on Jan. 20 ... made first two career 3-pointers in same game ... grabbed at least one rebound in 14 of his 21 games, including six games with three or more boards ... posted a career high in rebounds (7), blocks (3) and minutes (15) against LSU on Feb. 20.

**2019-20 (Sophomore):** Averaged 0.2 rebounds and 0.2 assists in 1.2 minutes per game ... appeared in five games off the bench ... first action in an Auburn uniform came against CSUN (Nov. 15) ... pulled down a rebound vs. Georgia (Jan. 11).

**BEFORE AUBURN:** Played one season at Holmes CC (Miss.) ... averaged 10.8 points and 8.2 rebounds as a freshman ... suffered season-ending leg injury one game into his sophomore season ... finished 19th in the country with a 63.2 field goal percentage in 2017-18 ... was 15th in the NJCAA with 72 blocks ... reached double figures in scoring 16 times and nine times in rebounds, while totaling seven double-doubles.

HIGH SCHOOL AND PERSONAL DATA: Labeled as a three-star by both Rivals and 247Sports ... chosen as the No. 23 JUCO player in the country by 247Sports ... also the No. 1 JUCO player from Arkansas ... attended Parkview Magnet High School where he averaged 16.0 points, 8.7 rebounds, 2.1 blocks, 1.9 assists and 1.8 steals as a senior in 2016-17 ... led team to 28-6 record and was named the 2017 Full Court Award Player of the Year ... tabbed the 6A McDonald's Arkansas Player of the Year and the state championship MVP ... son of Gavonna Washington ... enrolled in the College of Liberal Arts.

CARE	ER HIGHS
Points	8 at Arkansas (1/20/21)
Rebounds	7 at LSU (2/20/21)
Field Goals	3 at Arkansas (1/20/21)
Field Goals Att.	5 at LSU (2/20/21)
3-Pt. Field Goals	2 at Arkansas (1/20/21)
3-Pt. Field Goals Att	2 at Arkansas (1/20/21)
Free Throws	4 at LSU (2/20/21)
Free Throws Att	4 at LSU (2/20/21)
Assists	2 vs. Arkansas (12/30/20)
Blocks	3 at LSÚ (2/20/21)
Steals	1 (2x) last at LSU (2/20/21)
Minutes	15 at LSU (2/20/21)

	2	2020	-21 F	RANK	LIN (	GAME-	BY-	-G/	<b>AME</b>			
Орр.	Start	Min.	FG-A	3FG-A	FT-A	O-D-T	PF	Α	TO	BLK	STL	PTS
Saint Joe	e's -	dnp-										
Gonzaga	ı	9	1–1	0-0	0-0	0-1-1	0	0	1	1	0	2
UCF		5	0-0	0-0	0-0	0-1-1	0	0	0	0	1	0
S. Alabar	na -	dnp-										
Memphis	3	5	1-2	0-0	0-0	2-2-4	1	0	0	0	0	2
Texas So.		1	0-0	0-0	0-0	0-0-0	1	0	0	0	0	0
Troy		10	0-0	0-0	0-1	0-1-1	2	1	0	1	0	0
App. Stat	:e -	dnp-										
Arkansas	;	3	0-1	0-1	0-2	0-0-0	0	2	0	0	0	0
Texas A&	Μ	9	0-2	0-0	0-0	0-1-1	0	0	0	1	0	0
Ole Miss		3	0-1	0-0	0-0	0-0-0	0	0	0	0	0	0
Alabama		6	0-1	0-0	0-0	0-1-1	0	0	0	0	0	0
Georgia		3	0-0	0-0	0-0	0-1-1	0	0	1	0	0	0
Kentucky	/	3	0-0	0-0	0-0	1-1-2	0	0	1	0	0	0
Arkansas	;	12	3-4	2-2	0-0	1-3-4	1	0	1	2	0	8
S. Carolir	na	12	2-3	0-0	0-0	1-2-3	1	0	2	0	0	4
Missouri		4	2-3	0-1	0-0	0-0-0	1	0	0	0	0	4
Baylor		5	0-0	0-0	0-0	0-0-0	1	0	1	0	0	0
Georgia		3	0-0	0-0	0-0	0-0-0	0	0	0	1	0	0
Ole Miss	-	dnp-										
Vanderb	ilt	7	1-3	0-1	1-1	1-2-3	0	0	0	1	0	3
Kentucky	/	6	0-1	0-0	0-0	1-3-4	0	0	1	1	0	0
LSU		15	1-5	0-1	4-4	6-1-7	0	0	1	3	1	6
Florida		4	0-0	0-0	0-0	0-0-0	0	1	0	0	0	0
Tennesse	ee	3	0-0	0-0	0-2	1-0-1	0	0	0	0	0	0
Alabama												
Miss. Sta	te											

FRANKLIN'S MISCELLA	ANEOUS S	TATS	
	2019-20	2020-21	Career
Games with 10+ Pts	0	0	0
Games with 20+ Pts	0	0	0
Games 5+3s	0	0	0
Games with 5+ Reb	0	1	1
Games with 10+ Reb	0	0	0
Games with 5+ Ast	0	0	0
Games with 10+ Ast	0	0	0
Games with 5+ Blk	0	0	0
Games with 5+ Stl	0	0	0
Double-Doubles	0	0	0

#### FRANKLIN'S CAREER STATISTICS

)	/ear	GP-GS	Min-Avg	FG-FGA	Pct	3FG-A	Pct	FT-FTA	Pct	Off-Def-TotAvg	PF-FO	Ast	TO	Blk	Stl	Pts	Avg
2	2019-20	5-0	5-1.0	0-0	.000	0-0	.000	0-0	.000	0-1-10.2	0-0	1	1	0	0	0	0.0
2	2020-21	21-0	118-5.6	11-27	.407	2-6	.333	5-10	.500	14-20-341.6	8-0	4	9	11	3	29	1.4
ī	ΓΟΤΑL	26-0	123-4.7	11-27	.407	2-6	.333	5-10	.500	14-21-351.3	8-0	5	10	11	3	29	1.1

#### CHRIS MOORE 6-6 • 240 Fr. • F West Memphis, Ark. (West Memphis HS)



**2020-21 (Freshman):** Appeared in 23 games off the bench ... second on the team shooting 58.1 percent (25 of 43) from the field ... field-goal percentage ranks 10th in the SEC among players with 40 or more shot attempts ... scored in 17 of 23 games he's played in ... first career points came via an And-1 against St. Joseph's on Nov. 26 ... posted career-high 11 points in 14 minutes against Missouri on Jan. 26 ... pulled down four-plus rebounds in four games, including career-best six rebounds against Troy on Dec. 19.

HIGH SCHOOL AND PERSONAL: Labeled as a four-star prospect by Rivals and a three-star prospect by 247Sports and ESPN ... ranked as the 103rd player in the country by Rivals and 122nd by 247Sports ... tabbed as the No. 3 player out of the state of Arkansas by 247Sports and No. 5 by ESPN ... named the Arkansas Player of the Year following senior season ... played at West Memphis High School ... voted all-state four times, including a first team nod in his final campaign ... became the school's all-time leader in points and rebounds ... is the only player in school history to play four seasons on the varsity squad ... guided West Memphis to the Arkansas state championship game, averaging 18.7 points and 16.3 rebounds per game during the playoffs ... guided team to the No. 1 overall rank in Arkansas ... is a four-time all-conference player ... named the 5A East Player of the Year following junior season in which he averaged 17.2 points, 13 rebounds, 4.9 assists and 1.5 blocks per game while shooting 63 percent ... played for Woodz Elite in the Nike EYBL ... averaged 17.7 points, 6.1 rebounds, 1.3 assists and 1.1 blocks per game on the AAU circuit ... led team to No. 1 national ranking as a sophomore.

	CAREER HIGHS
Points	11 vs. Missouri (1/26/21)
Rebounds	6 vs. Troy (12/19/20)
Field Goals	4 (2x) last vs. Missouri (1/26/21)
Field Goals Att	5 vs. Troy (12/19/20)
3-Pt. Field Goals	3 vs. Missouri (1/26/21)
3-Pt. Field Goals Att	3 vs. Missouri (1/26/21)
Free Throws	3 vs. Saint Joseph's (11/26/20)
Free Throws Att	3 (2x) last at Baylor (1/30/21)
Assists	2 (2x) last vs. Georgia (2/2/21)
Blocks	1 (6x) last vs. Florida (2/23/21)
Steals	3 vs. Troy (12/19/20)
Minutes	18 vs. Tennessee (2/27/21)

	202	20-21	MOO	RE G	AME-E	SY-C	IA	ME			
Opp. Star	t Min.	FG-A	3FG-A		O-D-T	PF	Α	TO	BLK	STL	
Saint Joe's	13	2-2	0-0	3-3	2-0-2	1	2	1	0	0	7
Gonzaga	14	0-2	0-0	1-2	2-2-4	2	0	2	0	0	1
UCF	4	0-1	0-1	0-0	0-0-0	0	0	0	0	1	0
S. Alabama	13	2-4	1-2	0-0	2-3-5	1	0	3	1	1	5
Memphis	8	1-2	0-1	0-0	1-0-1	1	0	0	0	0	2
Texas So.	12	2-2	0-0	0-1	0-1-1	1	0	0	1	0	4
Troy	14	4-5		0-1	4-2-6	3	0	2	0	3	8
App. State	16	1-2	0-0	0-0	1-0-1	2	0	1	0	0	2
Arkansas	16	0-1		2-2	1-1-2	1	0	0	0	0	2
Texas A&M	12	0-1	0-0	0-0	0-0-0	1	0	0	0	0	0
Ole Miss	16	2-2	0-0	0-0	0-1-1	0	1	0	0	0	4
Alabama	3	0-0	0-0	0-0	0-1-1	0	0	2	0	0	0
Georgia	-dnp-										
Kentucky	-dnp-										
Arkansas	13	1-3	0-0	1-3	2-1-3	0	1	0	0	0	3
S. Carolina	10	1-1		0-0	1-0-1	2	1	0	0	0	2
Missouri	14	4-4		0-0	1-0-1	0	0	0	0	0	11
Baylor	7	1-1	0-0	2-3	2-0-2	0	0	0	0	0	4
Georgia	14	2-3		0-0	1-2-3	3	2	2	0	1	5
Ole Miss	8	0-0	0-0	0-0	0-0-0	1	1	0	1	0	0
Vanderbilt	11	1-3		0-0	1-0-1	2	0	3	0	0	3
Kentucky	8	1-1	0-0	0-0	2-0-2	1	1	0	1	0	2
LSU	10	0-1		0-0	0-4-4	1	1	0	1	0	0
Florida	17	0-1		2-2	1-1-2	2	0	0	1	1	2
Tennessee	18	0-1	0-0	0-0	1-1-2	1	1	1	0	1	0
Alabama											
Miss. State											

MOORE'S MISCELLANEOUS S	TATS	
	2020-21	Career
Games with 10+ Pts	1	1
Games with 20+ Pts	0	0
Games 5+3s	0	0
Games with 5+ Reb	2	2
Games with 10+ Reb	0	0
Games with 5+ Ast	0	0
Games with 10+ Ast	0	0
Games with 5+ Blk	0	0
Games with 5+ Stl	0	0
Double-Doubles	0	0

#### **MOORE'S CAREER STATISTICS**

Year	GP-GS	Min-Avg	FG-FGA	Pct	3FG-A	Pct	FT-FTA	Pct	Off-Def-TotAvg	PF-FO	Ast	TO	Blk	Stl	Pts	Avg
2020	-21 23-0	257-11.2	25-43	.581	6-14	.429	11-17	.647	25-20-452.0	26-0	11	17	6	8	67	2.9
TOTA	L 23-0	257-11.2	25-43	.581	6-14	.429	11-17	.647	25-20-452.0	26-0	11	17	6	8	67	2.9

JT THOR
6-10 • 205
Fr. • F
Anchorage, Alaska
(Norcross HS)



**2020-21 (Freshman):** Started all 25 games as a freshman ... scored in double figures 14 times, including 10 of his last 14 games ... posted career-high 24 points with nine rebounds against Kentucky on Feb. 13 ... only freshman in the last decade to have at least 24 points and nine rebounds in a road game at Rupp Arena ... averaging 13.5 points, 6.8 rebounds and 2.5 blocks over his last four games ... with 15 points, nine rebounds four blocks, three steals and two assists against Alabama on Jan. 9, became just the third Division I player and only freshman to record that stat line in a game this season ... blocked a shot in 16 of his last 20 games and has 11 games with two-plus blocks on the season ... 34 total blocks is seventh in the SEC and second among all SEC freshmen ... pulled down five-plus rebounds in 13 of his last 16 games ... one of six freshmen in the country with at least 200 points, 100 rebounds and 30 blocks this season ... third on the team with 59 free throws made and fourth in free throw percentage (74.7).

HIGH SCHOOL AND PERSONAL: Consensus four-star prospect ... ranked as the No. 45 player in the country by ESPN, No. 51 overall by 247Sports and No. 56 nationally by Rivals ... tabbed as the third-best player in the state of Georgia by ESPN and No. 4 by 247Sports ... labeled as the No. 8 power forward by 247Sports and ESPN and the No. 10 power forward by Rivals ... earned all-state honors from the Georgia Athletic Coaches Association and all-county honors from the Daily Post and the Gwinnett Tipoff Club ... played for Norcross High School and averaged a team-best 14.9 points per game to go along with 6.6 rebounds per contest ... was born in Nebraska, grew up in Alaska and played two seasons at Huntington Prep (W.Va.) before transferring to Norcross for final high school season ... averaged 8.6 points, 6.4 rebounds and 1.7 blocks between the Nike and adidas circuits ... didn't start playing basketball until the seventh grade.

	CAREER HIGHS
Points	24 at Kentucky (2/13/21)
Rebounds	9 (2x) last at Kentucky (2/13/21)
Field Goals	8 at Kentucky (2/13/21)
Field Goals Att	11 at Kentucky (2/13/21)
3-Pt. Field Goals	5 at Kentucky (2/13/21)
3-Pt. Field Goals Att	6 at Kentucky (2/13/21)
Free Throws	7 vs. Gonzaga (11/27/20)
Free Throws Att	7 (3x) last vs. Florida (2/23/21)
Assists	4 vs. South Alabama (12/4/20)
Blocks	4 (3x) last at LSU (2/20/21)
Steals	3 (3x) last at Arkansas (1/20/21)
Minutes	32 vs. Florida (2/23/21)

		20	20-21	ТНО	R GA	ME-B	/-G	٩M	Ε			
Opp. St	art	Min.	FG-A3	FG-A	FT-A	O-D-T	PF	Α	TO	BLK	STL	PTS
Saint Joe's	*	16	2-6	1-4	2-4	1-0-1	5	0	3	0	0	7
Gonzaga	*	16	2-4	0-2	7-7	1-2-3	3	2	3	0	1	11
UCF	*	17	1-6	0-4	1-2	1-0-1	3	1	4	0	0	3
S. Alabama	*	27	3-6	2-4	2-2	1-3-4	1	4	1	0	1	10
Memphis	*	18	3-7	1-2	0-1	0-3-3	2	0	2	0	0	7
Texas So.	*	24	2-6	0-1	3-4	5-2-7	1	0	0	2	3	7
Troy	*	20	4-6	0-1	2-2	0-2-2	1	0	1	2	1	10
App. State	*	24	2-4	1-2	1-2	0-2-2	0	1	2	1	0	6
Arkansas	*	19	1-4	0-2	3-6	2-1-3	1	2	0	2	0	5
Texas A&M	*	29	5-8	0-1	0-0	2-3-5	2	1	2	0	1	10
Ole Miss	*	25	3-9	1-2	2-3	2-3-5	2	1	1	0	1	9
Alabama	*	24	4-7	1-3	6-7	1-8-9	3	2	0	4	3	15
Georgia	*	16	3-3	1-1	4-7	0-8-8	4	1	1	0	0	11
Kentucky	*	23	2-9	0-4	2-2	3-3-6	3	0	1	1	2	6
Arkansas	*	25	3-8	1-3	5-6	2-3-5	2	0	3	2	3	12
S. Carolina	*	23	5-10	1-2	3-3	3-4-7	2	0	0	2	0	14
Missouri	*	28	4-9	3-5	1-2	0-5-5	1	0	1	4	0	12
Baylor	*	25	6-9	1-3	0-0	1-3-4	3	0	1	2	1	13
Georgia	*	25	2-7	0-3	0-0	2-2-4	1	1	1	0	0	4
Ole Miss	*	28	3-8	0-2	2-3	1-2-3	2	2	2	1	1	8
Vanderbilt	*	21	1-6	0-2	0-0	1-5-6	1	0	1	1	0	2
Kentucky	*	28	8-11	5-6	3-3	4-5-9	3	1	1	2	1	24
LSU	*	23	2-7	0-3	6-6	1-4-5	3	0	1	4	0	10
Florida	*	32	3-5	0-1	4-7	2-6-8	1	2	5	1	1	10
Tennessee	*	31	4-8	2-5	0-0	2-3-5	0	0	2	3	0	10
Alabama												
Miss. State												

THORKS MISSELL ANEOUS	CTATC	
THOR'S MISCELLANEOUS	2020-21	Career
Games with 10+ Pts	2020-21 14	14
Games with 20+ Pts	1	1
Games 5+3s	1	1
Games with 5+ Reb	14	14
Games with 10+ Reb	0	0
Games with 5+ Ast	0	0
Games with 10+ Ast	0	0
Games with 5+ Blk	0	0
Games with 5+ Stl	0	0
Double-Doubles	0	0

#### THOR'S CAREER STATISTICS

Year	GP-GS	Min-Avg	FG-FGA	Pct	3FG-A	Pct	FT-FTA	Pct	Off-Def-TotAvg	PF-FO	Ast	TO	Blk	Stl	Pts	Avg
2020-21	25-25	575-23.0	78-173	.451	21-68	.309	59-79	.747	38-82-1204.8	50-1	21	39	34	20	236	9.4
TOTAL	25-25	575-23.0	78-173	.451	21-68	.309	59-79	.747	38-82-1204.8	50-1	21	39	34	20	236	9.4

#### **BABATUNDE AKINGBOLA**

6-10 • 245 So. • C Ogun, Nigeria (McEachern HS)



**2020-21 (Sophomore):** Appeared in all 25 games off the bench ... blocked a shot in 14 games, including five games with two or more blocked shots ... swatted a career-high five shots in only eight minutes against Missouri on Jan. 26 ... only player in the country to have at least five blocks in eight or fewer minutes this season and one of just five players to accomplish the feat in the last decade ... set career highs in points (7), rebounds (8), and minutes played (26) in season opener against St. Joseph's. on Nov. 26 ... grabbed two or more rebounds in 11 of his last 14 games.

**2019-20 (Freshman):** Averaged 0.2 points, 0.3 rebounds and 0.4 blocks in 2.3 minutes per game ... appeared in 13 games off the bench, including five in SEC play ... blocked a pair of shots in the first minute his career minute at South Alabama (Nov. 12) ... pulled down a pair of rebounds in five minutes of action vs. New Mexico (Nov. 25) ... scored his first career points with a dunk against Lipscomb (Dec. 29) ... saw a career-high six minutes in regular-season finale at Tennessee (March 7) and blocked a shot.

HIGH SCHOOL AND PERSONAL DATA: Labeled as a four-star prospect by Rivals and a three-star by 247Sports and ESPN ... tabbed as the No. 15 player in Georgia by 247Sports and ESPN ... played at McEachern High School ... was a two-time all-state selection ... team made the Final Four ... averaged 6.0 points, 6.1 rebounds, 3.0 blocks and 1.1 assists per game ... competed with Athletes of Tomorrow on the Nike EYBL circuit ... had 70 rebounds to go along with 27 blocks and shot 56 percent from the floor in 10 games for AOT during Nike 17U circuit ... led team to third-place finish at the 45th annual City of Palms Classic ... son of Akintayo and Temitayo Akingbola ... has four sisters: Yinka, Laide, Kemi and Lola ... goes by the nickname "Stretch" ... enrolled in the Harbert College of Business.

C	AREER HIGHS
Points	7 vs. Saint Joseph's (11/26/20)
Rebounds	8 vs. Saint Joseph's (11/26/20)
Field Goals	2 (5x) last at Georgia (1/13/21)
Field Goals Att	4 (2x) last vs. Tennessee (2/27/21)
3-Pt. Field Goals	1 vs. Saint Joseph's (11/26/20)
3-Pt. Field Goals Att	1 (4x) last at Georgia (1/13/21)
Free Throws	2 (3x) last vs. Memphis (12/12/20)
Free Throws Att	5 vs. Saint Joseph's (11/26/20)
Assists	2 vs. Appalachian State (12/22/20)
Blocks	5 vs. Missouri (1/26/21)
Steals	2 (2x) last vs. Memphis (12/12/20)
Minutes	26 vs. Saint Joseph's (11/26/20)

	2020	-21 <u>A</u> l	KINGE	BOLA	GAME	E-B)	/-G	AM	E		
Opp. Sta	rt Min	. FG-A	3FG-A	FT-A	O-D-T	PF	Α	TO	BLK	STL	PTS
Saint Joe's	26	2-3	1-1	2-5	5-3-8	4	1	1	3	2	7
Gonzaga	19	2-3	0-1	0-1	2-2-4	2	0	2	1	0	4
UCF	21	1-4	0-0	2-3	4-1-5	2	0	2	1	0	4
S. Alabama	12	2 1–1	0-0	0-0	0-0-0	1	0	0	1	0	2
Memphis	17	7 1-2	0-1	2-2	1-1-2	2	0	1	1	2	4
Texas So.	12	1-1	0-0	0-0	0-0-0	2	0	2	0	0	2
Troy	12	2-3	0-0	1-2	0-1-1	1	0	0	1	0	5
App. State	17	7 0-3	0-0	0-1	1-2-3	2	2	0	0	1	0
Arkansas	13			0-0	0-1-1	3	0	0	3	0	2
Texas A&M	13	3 2-2	0-0	0-2	1-0-1	0	0	1	1	0	4
Ole Miss	8	0-0	0-0	0-0	0-0-0	3	0	1	1	0	0
Alabama	5	0-1	0-0	0-0	0-2-2	2	0	0	0	0	0
Georgia	16	2-3	0-1	0-0	2-3-5	3	0	1	2	0	4
Kentucky	7	7 0-0	0-0	0-0	1-1-2	4	0	0	0	0	0
Arkansas	10	1–1	0-0	0-1	2-2-4	0	0	1	2	0	2
S. Carolina	12	1-2	0-0	0-0	0-2-2	1	0	0	1	1	_
Missouri	8	3 1-1	0-0	1-2	1-3-4	2	0	2	5	1	3
Baylor	7	7 0-0	0-0	0-2	2-1-3	1	0	0	0	0	0
Georgia	9	0-0	0-0	0-0	1-1-2	2	0	2	0	1	0
Ole Miss	7	7 0-0	0-0	0-0	0-1-1	3	0	0	0	0	0
Vanderbilt	8	0-1	0-0	0-0	1-1-2	2	0	0	0	0	0
Kentucky	11	0-2	0-0	0-0	1-0-1	2	0	0	1	0	0
LSU	9	1-2	0-0	0-2	3-0-3	2	0	0	0	1	2
Florida	7	' 1–1	0-0	0-0	0-1-1	1	0	0	0	0	2
Tennessee	9	0-4	0-0	0-0	5-2-7	2	1	1	0	0	0
Alabama											
Miss. State											

AKINGBOLA'S MISCEL	_ANEOUS :	STATS	
	2019-20	2020-21	Career
Games with 10+ Pts	0	0	0
Games with 20+ Pts	0	0	0
Games 5+3s	0	0	0
Games with 5+ Reb	0	4	4
Games with 10+ Reb	0	0	0
Games with 5+ Ast	0	0	0
Games with 10+ Ast	0	0	0
Games with 5+ Blk	0	1	1
Games with 5+ Stl	0	0	0
Double-Doubles	0	0	0

#### **AKINGBOLA'S CAREER STATISTICS**

Year	GP-GS	Min-Avg	FG-FGA	Pct	3FG-A	Pct	FT-FTA	Pct	Off-Def-TotAvg	PF-FO	Ast	TO	Blk	Stl	Pts	Avg
2019-2	0 13-0	30-2.3	1-4	.250	0-1	.000	0-0	.000	1-3-40.3	7-0	2	3	5	0	2	0.2
2020-	21 25-0	284-11.4	20-41	.488	1-4	.250	8-23	.348	33-31-642.6	48-0	5	15	24	9	49	2.0
TOTAL	38-0	314-8.3	21-45	.467	1-5	.200	8-23	.348	34-34-681.8	55-0	7	18	29	9	51	1.3

#### **ALLEN FLANIGAN**

6-6 • 215 So. • G Little Rock, Ark. (Parkview Magnet HS)



2020-21 (Sophomore): Started all 25 games and taken over as one of the team's primary scoring options ... arguably one of the most improved players in the SEC ... second on the team and 14th in the conference with 14.2 points per game ... averaging 15.5 points per game on 50 percent shooting (58 of 116) in Auburn Arena ... scored in double figures in 21 of team's 25 games, including five games with 20 or more points ... put up a career high 24 points against South Carolina on Jan. 23 ... averaging 14.7 points, 5.8 rebounds and 3.1 assists per game in league play, putting him in the top 20 among SEC players in every category ... posted first career double-double with 19 points and 10 rebounds in SEC opener against Arkansas on Dec. 28 ... ranks top 10 in the SEC in total points (356) and assists (75) and is top 15 in field goals made (113) and rebounds (136) ... leads the team in rebounds (136) and steals (24) ... knocked down 41 3-pointers, 14th-most in the SEC ... leads the team and fourth in the conference with 89 free throws made ... shooting 80.8 percent (63 of 78) from the charity stripe in league play ... one of two underclassmen nationally and only player in the SEC with at least 350 points, 100 rebounds and 75 assists.

**2019-20 (Freshman):** Averaged 3.2 points, 2.7 rebounds, 0.4 assists and 0.3 steals in 13.7 minutes per game ... appeared in all 31 games ... earned first career start at Missouri (Feb. 15) ... third-best rebounding guard on the team at 2.7 boards per contest ... pulled down at least four rebounds 10 times, including seven times in SEC play ... was a perfect 4-for-4 and scored eight points in 12 minutes vs. Furman (Dec. 5) ... recorded career-highs in points (12) and rebounds (6) against Georgia (Jan. 11) ... matched career high with six boards in home win vs. Alabama (Feb. 12) ... followed up with six rebounds and hit season-best five free throws at Missouri (Feb. 15) ... posted nine points and five rebounds in 22 minutes at Tennessee (March 7).

HIGH SCHOOL AND PERSONAL DATA: Labeled as a four-star by ESPN and a three-star by Rivals and 247Sports ... selected as the No. 1 player in Arkansas by ESPN and No. 3 by 247Sports ... attended Parkview Magnet High School where he played for his grandfather and local legend Alfred Flanigan ... won two state championships ... named the 5A Gatorade Arkansas Player of the Year ... also chosen as the district's top athlete ... played for the Joe Johnson Hawks in the adidas Gauntlet circuit, averaging 8.4 points, 3.6 rebounds and 1.2 assists per game ... led Hawks to 21–5 record and age division title in the Real Deal in the Rock ... son of Wes and Katrina Flanigan ... has two siblings: Collin and Mike ... father, Wes, was a four-year starter at point guard at Auburn from 1993–97 and is in the top 25 in program history with 1,228 career points ... father, Wes, was also an All-SEC selection in 1996 and is currently an assistant coach at Auburn ... enrolled in the College of Education.

	CAREER HIGHS
Points	24 at South Carolina (1/23/21)
Rebounds	10 vs. Arkansas (12/30/20)
Field Goals	8 at Kentucky (2/13/21)
Field Goals Att	14 (4x) last vs. Tennessee (2/27/21)
3-Pt. Field Goals	4 (4x) last at South Carolina (1/23/21)
3-Pt. Field Goals Att	7 (4x) last at LSU (2/20/21)
Free Throws	8 vs. Kentucky (1/16/21)
Free Throws Att	11 vs. Tennessee (2/27/21)
Assists	6 (2x) last at Baylor (1/30/21)
Blocks	1 (7x) last vs. Alabama (1/9/21)
Steals	4 at Arkansas (1/20/21)
Minutes	37 vs. Tennessee (2/27/21)

	2	2020	-21 F	LANIG	AN (	GAME-	-BY-	-GA	<b>AME</b>			
Opp. S	tart	Min.	FG-A	3FG-A	FT-A	O-D-T	PF	Α	TO	BLK	STL	PTS
Saint Joe's	s *	35	3-8	0-2	6-7	3-2-5	4	2	1	0	0	12
Gonzaga	*	30	7-11	4-7	2-3	1-4-5	0	1	1	0	1	20
UCF	*	31	1-6	1-5	0-1	1-6-7	2	3	3	0	1	3
S. Alabama	a *	23	5-8	4-6	0-0	1-1-2	1	2	2	0	2	14
Memphis	*	32	5-10	1-5	5-8	1-3-4	0	1	0	0	1	16
Texas So.	*	25	6-12	2-6	4-7	1-2-3	2	0	0	0	2	18
Troy	*	26	4-7	1-4	5-5	0-3-3	3	4	7	1	0	14
App. State	*	31	5-8	3-6	0-0	1-5-6	2	6	1	0	0	13
Arkansas	*	30	6-11	3-7	4-5	3-7-10	3	3	5	0	0	19
Texas A&№	1 *	36	6-11	4-7	0-0	0-3-3	1	4	6	0	2	16
Ole Miss	*	35	2-8	0-4	0-0	1-5-6	1	5	8	1	2	4
Alabama	*	35	6-12	3-6	4-5	3-5-8	2	4	3	1	1	19
Georgia	*	26	4-8	1-4	2-2	0-4-4	4	3	1	0	0	11
Kentucky	*	32	6-14	1-3	8-8	3-6-9	2	1	2	0	0	21
Arkansas	*	25	2-7	0-4	3-4	0-4-4	4	1	4	0	4	7
S. Carolina	*	33	7-12	4-6	6-6	2-4-6	3	4	4	1	1	24
Missouri	*	26	3-8	0-3	5-6	0-4-4	3	3	3	0	0	11
Baylor	*	34	3-14	1-6	4-6	1-7-8	1	6	5	0	1	11
Georgia	*	29	4-8	0-3	4-6	0-4-4	4	2	3	0	0	12
Ole Miss	*	29	6-8	2-3	2-4	1-3-4	3	2	5	0	2	16
Vanderbilt	*	29	2-9	0-2	6-8	0-7-7	2	5	5	0	2	10
Kentucky	*	31	8-13	1-5	6-7	0-5-5	2	0	5	0	0	23
LSU	*	35	5-14	3-7	0-0	1-2-3	1	5	1	0	1	13
Florida	*	36	0-6	0-3	6-6	0-9-9	4	4	7	0	2	6
Tennessee	* •	37	7-14	2-5	7-11	2-5-7	2	3	2	0	1	23
Alabama												
Miss. State	9											

FLANIGAN'S MISCELLANEOUS STATS										
	2019-20	2020-21	Career							
Games with 10+ Pts	1	20	21							
Games with 20+ Pts	0	5	5							
Games 5+3s	0	0	0							
Games with 5+ Reb	6	14	20							
Games with 10+ Reb	0	1	1							
Games with 5+ Ast	0	5	5							
Games with 10+ Ast	0	0	0							
Games with 5+ Blk	0	0	0							
Games with 5+ Stl	0	0	0							
Double-Doubles	0	1	1							

#### **FLANIGAN'S CAREER STATISTICS**

Year	GP-GS	Min-Avg	FG-FGA	Pct	3FG-A	Pct	FT-FTA	Pct	Off-Def-TotAvg	PF-FO	Ast	TO	Blk	Stl	Pts	Avg
2019-20	31-3	429-13.8	39-99	.394	5-35	.143	17-37	.459	24-59-832.7	52-0	11	25	4	8	100	3.2
2020-2	1 25-25	758-30.3	113-247	.457	41-119	.345	89-115	.774	26-110-1365.4	59-0	75	85	5	24	356	14.2
TOTAL	56-28	1187-21.2	152-346	.439	46-154	.299	106-152	.697	50-169-2193.9	111-0	86	110	9	32	456	8.1

# JAYLIN WILLIAMS 6-8 • 230 So. • F Nahunta, Ga. (Brantley County HS)



**2020-21 (Sophomore):** Joined the starting lineup this year, starting all 25 games ... fourth on the team with 10.6 points per game ... scored a career-high 24 points against Ole Miss on Jan. 6 ... scored in double figures 14 times, including eight games with 15 or more points and two games with 20-plus points ... posted first career double-double with 18 points and 11 rebounds against St. Joseph's on Nov. 26 ... 11 boards was a career high ... shooting 51 percent (104 of 204) from the field, which ranks second in the SEC among players who have attempted 200 or more shots ... leads the team in blocks (37) and is third in assists (52) ... has a block or steal in 23 of 25 games ... blocked two or more shots in 13 games, including nine of his last 14 ... five blocked shots against Georgia on Jan. 13 was a new career high ... ranks fifth in the SEC with 37 blocks and sixth in blocks per game (1.5) ... one of six players in the country with at least 50 assists, 35 blocks and 15 steals.

**2019-20 (Freshman):** Averaged 2.4 points, 1.8 rebounds, 0.4 assists, 0.4 blocks and 0.4 assists in 7.1 minutes per game ... appeared in 14 games off the bench, including eight in SEC play ... was top contributor off the bench in the final five games of the season, averaging 4.2 points and three rebounds per game while shooting at 53 percent clip in 13 minutes per contest ... recorded first career block in first career game vs. Colgate (Nov. 18) ... made career-long outing with 16 minutes and pulled down six rebounds to go along with two steals and an assist at Georgia (Feb. 19) ... scored career-high eight points and added three steals vs. Tennessee (Feb. 22) ... knocked down first career 3-pointer at Kentucky (Feb. 29).

**HIGH SCHOOL AND PERSONAL DATA:** Labeled as a four-star by both Rivals and 247Sports ... tabbed as the No. 109 prospect nationally by Rivals and No. 120 by 247Sports ... selected as the No. 4 player in the state of Georgia by 247Sports ... played for Brantley County High School where he was a First Team All-State selection as a junior and a senior ... averaged 25 points and 14 rebounds per game ... also played football as a wide receiver ... played for Game Elite on the adidas circuit, averaging 11.9 points, 4.9 rebounds and 1.9 assists while shooting 63 percent from the floor ... produced stat lines of 31 points, 14 assists and 11 rebounds, as well as 27 points, 13 rebounds and four blocks for Game Elite ... son of Shantel Williams ... is an only child ... enrolled in the College of Education.

	CAREER HIGHS
Points	24 at Ole Miss (1/6/21)
Rebounds	11 vs. Saint Joseph's (11/26/20)
Field Goals	9 vs. Georgia (2/2/21)
Field Goals Att	14 (2x) last vs. Georgia (2/2/21)
3-Pt. Field Goals	6 at Ole Miss (1/6/21)
3-Pt. Field Goals Att	10 at Ole Miss (1/6/21)
Free Throws	8 vs. Tennessee (2/27/21)
Free Throws Att	10 vs. Tennessee (2/27/21)
Assists	8 vs. Memphis (12/12/20)
Blocks	5 at Georgia (1/13/21)
Steals	3 vs. Tennessee (2/22/20)
Minutes	37 vs. Saint Joseph's (11/26/20)

	2	2020	-21 <u>V</u>	VILL <u>I</u> A	MS	GAME-	BY-	GA	ME			
Opp. St	art	Min.	FG-A	3FG-A	FT-A	O-D-T	PF	Α	TO	BLK	STL	PTS
Saint Joe's	*	37	8-13	1-3	1-3	3-8-11	1	3	5	1	2	18
Gonzaga	*	21	0-3	0-1	0-0	1-1-2	4	0	1	2	1	0
UCF	*	24	3-5	0-1	2-4	2-6-8	2	2	1	2	1	8
S. Alabama	*	31	5-8	2-3	1-4	0-4-4	4	4	2	1	1	13
Memphis	*	27	3-8	0-2	0-0	1-2-3	4	8	1	2	0	6
Texas So.	*	27	6-12	0-4	3-4	2-4-6	0	0	2	2	2	15
Troy	*	17	5-6	1-2	0-0	0-6-6	3	2	3	0	2	11
App. State	*	24	6-12	3-8	0-1	1-3-4	2	1	0	1	0	15
Arkansas	*	30	5-8	2-2	1-4	1-1-2	2	2	5	0	0	13
Texas A&M	*	20	1-3	1-3	0-0	1-1-2	3	7	2	0	2	3
Ole Miss	*	30	7-14	6-10	4-4	1-3-4	3	4	3	0	2	24
Alabama	*	21	2-6	0-4	0-0	0-1-1	4	0	4	2	0	4
Georgia	*	33	5-7	0-1	1-2	1-3-4	2	0	2	5	1	11
Kentucky	*	27	3-7	1-3	0-0	0-1-1	3	2	2	2	1	7
Arkansas	*	24	1-5	0-2	0-0	1-3-4	2	2	0	2	0	2
S. Carolina	*	24	8-12	2-3	0-0	2-5-7	2	2	1	0	0	18
Missouri	*	23	0-4	0-1	3-4	0-7-7	4	3	0	2	1	3
Baylor	*	30	7-10	3-6	0-0	3-5-8	4	2	0	2	0	17
Georgia	*	32	9-14	2-5	1-1	2-3-5	0	0	1	3	0	21
Ole Miss	*	28	6-11	4-7	0-0	3-3-6	2	3	0	1	1	16
Vanderbilt	*	29	2-7	0-3	0-0	3-7-10	4	2	5	1	0	4
Kentucky	*	27	3-8	1-4	0-0	2-2-4	3	1	2	2	0	7
LSU	*	22	2-4	0-0	0-0	2-3-5	0	0	0	1	0	4
Florida	*	29	5-12	1-7	0-0	1-2-3	1	2	3	3	0	11
Tennessee	*	27	2-5	1-3	8-10	0-2-2	1	0	2	0	1	13
Alabama												
Miss. State												

WILLIAMS' MISCELLA	NEOUS ST	TATS	
	2019-20	2020-21	Career
Games with 10+ Pts	0	14	14
Games with 20+ Pts	0	2	2
Games 5+3s	0	1	1
Games with 5+ Reb	2	11	13
Games with 10+ Reb	0	2	2
Games with 5+ Ast	0	2	2
Games with 10+ Ast	0	0	0
Games with 5+ Blk	0	1	1
Games with 5+ Stl	0	0	0
Double-Doubles	0	1	1

#### WILLIAMS' CAREER STATISTICS

Year	GP-GS	Min-Avg	FG-FGA	Pct	3FG-A	Pct	FT-FTA	Pct	Off-Def-TotAvg	PF-FO	Ast	TO	Blk	Stl	Pts	Avg
2019-20	14-0	100-7.1	15-28	.536	1-9	.111	3-3	1.000	8-17-251.8	12-0	6	6	5	6	34	2.4
2020-2	25-25	653-26.1	104-204	.510	31-88	.352	25-41	.610	33-86-1194.8	60-0	52	47	37	18	264	10.6
TOTAL	39-25	753-19.3	119-232	.513	32-97	.330	28-44	.636	41-103-1443.7	72-0	58	53	42	24	298	7.6

#### JUSTIN POWELL 6-6 • 205 Fr. • G Prospect, Ky. (North Oldham HS)



**2020-21 (Freshman):** Played in the first 10 games with seven starts ... missed the last 15 games due to injury ... tied Auburn record with 26 points in his home debut against South Alabama on Dec. 4 ... scored 26 in back-to-back games vs. South Alabama and Memphis ... one of four freshmen in the SEC to score 20 or more points in a game twice this season ... currently third on the team with 11.7 points per game ... leads the team in rebounds per game (6.1) and second in assists per game (4.7) ... pulled down six or more rebounds in seven of 10 games he's played in ... shooting 76.5 percent (26-34) from the free throw line, good for third on the team.

HIGH SCHOOL AND PERSONAL: Labeled as a four-star prospect by ESPN and a three-star prospect by 247Sports and Rivals ... tabbed as the No. 76 player in the country by ESPN and No. 151 by 247Sports ... selected as the top player from the state of Kentucky by ESPN and the second ranked by 247Sports ... tabbed all-state and all-league as a senior after averaging 24.7 points and 8.7 rebounds per game ... also shot 59 percent from the floor ... was named MVP of King of Bluegrass Holiday Classic ... played two years at Trinity High School in Louisville before transferring to Montverde Academy in Florida ... played with Indy Heat in the Nike EYBL circuit ... averaged 13.2 points and shot 50 percent from the floor including 55 percent from 3 ... also averaged 2.8 rebounds and 2.6 assists.

	CAREER HIGHS
Points	26 (2x) last vs. Memphis (12/12/20)
Rebounds	8 (2x) last vs. Appalachian State (12/22/20)
Field Goals	9 vs. Memphis (12/12/20)
Field Goals Att	13 vs. Memphis (12/12/20)
3-Pt. Field Goals	7 vs. South Alabama (12/4/20)
3-Pt. Field Goals Att	9 vs. South Alabama (12/4/20)
Free Throws	6 vs. Saint Joseph's (11/26/20)
Free Throws Att	6 (3x) last vs. Memphis (12/12/20)
Assists	9 (2x) last vs. Arkansas (12/30/20)
Blocks	<del>_</del>
Steals	2 (3x) last at Texas A&M (1/2/21)
Minutes	33 (2x) last vs. Arkansas (12/30/20)

		202	0-21	POWE	ELL G	AME-	BY-	GΑ	ME			
Opp. Sta	art	Min.	FG-A	3FG-A	FT-A	O-D-T	PF	Α	TO	BLK	STL	PTS
Saint Joe's		28	4-10	3-5	6-6	1-6-7	1	0	0	0	0	17
Gonzaga		22	3-8	1-3	0-0	1-5-6	0	3	2	0	1	7
UCF		24	3-11	1-7	1-4	0-7-7	4	3	3	0	2	8
S. Alabama	*	31	7-9	7-9	5-6	0-4-4	2	9	1	0	0	26
Memphis	*	33	9-13	4-6	4-6	1-7-8	0	2	5	0	1	26
Texas So.	*	32	6-11	1-4	2-2	2-5-7	1	6	3	0	0	15
Troy	*	23	1-4	1-1	0-0	0-4-4	1	8	1	0	0	3
App. State	*	32	2-5	1-2	4-5	1-7-8	0	5	3	0	1	9
Arkansas	*	33	1-8	0-3	2-3	2-4-6	2	9	7	0	2	4
Texas A&M	*	21	0-5	0-3	2-2	1-3-4	0	2	1	0	2	2
Ole Miss	-	dnp-										
Alabama	-	dnp-										
Georgia	-	dnp-										
Kentucky		dnp-										
Arkansas	_	dnp-										
S. Carolina		dnp-										
Missouri	-	dnp-										
Baylor	-	dnp-										
Georgia	-	dnp-										
Ole Miss	-	dnp-										
Vanderbilt		dnp-										
Kentucky	-	dnp-										
LSU	-	dnp-										
Florida	-	dnp-										
Tennessee	_	dnp-										
Alabama												
Miss. State												

POWELL'S MISCELLANEOUS S	TATS	
	2020-21	Career
Games with 10+ Pts	4	4
Games with 20+ Pts	2	2
Games 5+3s	1	1
Games with 5+ Reb	7	7
Games with 10+ Reb	0	0
Games with 5+ Ast	5	5
Games with 10+ Ast	0	0
Games with 5+ Blk	0	0
Games with 5+ Stl	0	0
Double-Doubles	0	0

#### **POWELL'S CAREER STATISTICS**

Year	GP-GS	Min-Avg	FG-FGA	Pct	3FG-A	Pct	FT-FTA	Pct	Off-Def-TotAvg	PF-FO	Ast	TO	Blk	Stl	Pts	Avg
2020-21	10-7	275-27.5	36-84	.429	19-43	.442	26-34	.765	9-52-616.1	11-0	47	26	0	9	117	11.7
TOTAL	10-7	275-27.5	36-84	.429	19-43	.442	26-34	.765	9-52-616.1	11-0	47	26	0	9	117	11.7

#### **DEVAN CAMBRIDGE**

6-6 • 215 So. • G Nashville, Tenn. (Hillcrest Prep)



**2020-21 (Sophomore):** Appeared in all 25 games with 17 starts ... scored in double figures 13 times, including 10 of his last 14 games ... averaging 11.4 points per game over his last seven ... posted season-high 16 points against Ole Miss on Feb. 6 ... scoring 10.8 points per game in Auburn Arena where he's shooting 36.2 percent from 3 and 42.2 percent from the field ... third on the team with 37 3-pointers made ... knocked down three or more 3s in a game five times this season with four of the five coming at home ... posted first career double-double with 13 points and a career-high 10 rebounds against St. Joseph's on Nov. 26 ... blocked a career-high five shots in win over Georgia on Jan. 13 ... with Jaylin Williams, only set of teammates in Division I to block at least five shots in the same game this season.

**2019-20 (Freshman):** Averaged 4.2 points, 2.3 rebounds, 0.4 blocks and 0.4 steals in 13.2 minutes per game ... played in all 31 games off the bench ... led team in blocks and steals three times and scoring once ... played 10-plus minutes 17 times ... was team's second-best three-point shooter at 37 percent (27-of-73) ... scored career-high 26 points on 10-of-14 shooting vs. South Carolina (Jan. 22) ... 26 points were the most points scored by an Auburn freshman since Danjel Purifoy scored 27 points in back-to-back games in 2016 ... knocked down career-high seven 3-pointers en route to 21 points against LSU (Feb. 8) ... scored four or more points in 12 games and had at least eight points in four of his last eight games ... pulled down four or more rebounds in seven games with five heading into SEC play ... racked up a block or a steal 15 times ... named to AD Honor Roll after maintaining a 3.5 or higher combined GPA for the previous spring and fall semesters.

HIGH SCHOOL AND PERSONAL DATA: Labeled as a three-star by both Rivals and 247Sports ... tabbed as the No. 8 player in the state of Arizona by 247Sports ... averaged 13 points, 6.5 rebounds, 2.3 blocks and 1.7 steals in 22 games during senior season for Hillcrest Prep in Phoenix, Ariz ... Shot 49 percent from the field, including 38 percent from three ... played on the Nike EYBL circuit with Athletes of Tomorrow, averaging 15.1 points, 5.1 rebounds, 1.3 assists and 1.3 blocks per game in 13 games ... son of Desmond Cambridge and Teon Cotton ... has six siblings: Desmond Jr., Jalon, Jaloni, Jasiah, Jordyn and Kennedy ... father, Desmond Sr., was an all-conference player at Alabama A&M where he set the NCAA record for steals in a season with 160 – a record that still stands after the 2018–19 season – while also averaging 20.7 points per game ... brother, Desmond Jr., is a junior on the basketball team at Nevada ... enrolled in the College of Education.

	CAREER HIGHS
Points	26 vs. South Carolina (1/22/20)
Rebounds	10 vs. Saint Joseph's (11/26/20)
Field Goals	10 vs. South Carolina (1/22/20)
Field Goals Att.	17 vs. Tennessee (2/27/21)
3-Pt. Field Goals	7 vs. LSU (2/8/20)
3-Pt. Field Goals Att	11 vs. South Alabama (12/4/20)
Free Throws	4 (3x) last vs. Ole Miss (2/6/21)
Free Throws Att	8 vs. Saint Joseph's (11/26/20)
Assists	3 at Baylor (1/30/21)
Blocks_	5 at Georgia (1/13/21)
Steals	3 (3x) last vs. Georgia (2/2/21)
Minutes	38 vs. Ole Miss (2/6/21)

	2	020-	21 CA	MBRI	DGE	GAME	E-B\	<mark>/-G</mark>	AM	Ε		
Opp. Sta	art	Min.	FG-A	3FG-A	FT-A	O-D-T	PF	Α	TO	BLK	STL	PTS
Saint Joe's	*	30	4-12	1-9	4-8	2-8-10	2	2	2	0	0	13
Gonzaga	*	21	2-8	2-5	0-0	0-1-1	1	1	3	0	3	6
UCF	*	18	2-9	0-3	0-2	2-2-4	0	1	2	0	0	4
S. Alabama	*	23	4-11	4-11	0-2	1-1-2	1	2	2	0	2	12
Memphis	*	21	2-7	0-4	0-1	1-0-1	2	0	1	0	0	4
Texas So.	*	26	2-7	1-5	3-7	0-3-3	2	0	0	0	0	8
Troy	*	19	2-6	2-4	0-0	0-1-1	1	0	1	0	0	6
App. State	*	15	0-4	0-4	0-0	2-2-4	1	0	1	0	0	0
Arkansas	*	21	5-6	5-6	0-0	0-4-4	3	0	0	0	1	15
Texas A&M	*	28	3-8	1-5	2-2	0-6-6	3	2	2	0	1	9
Ole Miss	*	32	2-10	0-5	0-0	2-3-5	2	1	2	0	1	4
Alabama		25	4-6	1-3	1-1	0-2-2	3	1	2	1	0	10
Georgia		26	6-10	1-4	1-1	2-2-4	1	1	4	5	3	14
Kentucky		26	5-8	3-5	0-0	2-3-5	3	0	1	1	2	13
Arkansas		24	0-3	0-3	1-2	0-1-1	1	2	1	0	0	1
S. Carolina		19	4-8	2-5	0-0	1-2-3	1	0	0	0	1	10
Missouri		28	3-5	0-2	2-2	1-4-5	1	0	1	1	0	8
Baylor		26	4-11	0-4	2-2	2-2-4	0	3	2	0	0	10
Georgia		19	3-7	2-4	4-5	0-2-2	3	1	0	1	3	12
Ole Miss	*	38	5-12	2-7	4-4	2-5-7	1	0	2	2	0	16
Vanderbilt	*	28	4-9	3-6	0-0	2-1-3	0	0	1	1	0	11
Kentucky	*	24	2-7	0-2	0-0	2-2-4	1	0	0	0	2	4
LSU	*	19	3-9	2-6	0-0	1-0-1	4	0	1	0	1	8
Florida	*	33	5-13	3-8	1-3	2-0-2	3	1	1	1	1	14
Tennessee	*	33	5-17	2-10	3-6	1-5-6	2	0	0	1	2	15
Alabama												
N4: C+-+-												

Miss. State


CAMBRIDGE'S MISCEL	LANEOUS	STATS	
	2019-20	2020-21	Career
Games with 10+ Pts	4	13	17
Games with 20+ Pts	2	0	2
Games 5+3s	2	1	3
Games with 5+ Reb	3	7	10
Games with 10+ Reb	0	1	1
Games with 5+ Ast	0	0	0
Games with 10+ Ast	0	0	0
Games with 5+ Blk	0	1	1
Games with 5+ Stl	0	0	0
Double-Doubles	0	1	1

#### **CAMBRIDGE'S CAREER STATISTICS**

Year	GP-GS	Min-Avg	FG-FGA	Pct	3FG-A	Pct	FT-FTA	Pct	Off-Def-TotAvg	PF-FO	Ast	TO	Blk	Stl	Pts	Avg
2019-20	31-0	408-13.2	49-115	.426	27-79	.342	5-18	.278	20-51-712.3	34-0	4	22	11	12	130	4.2
2020-2	25-17	610-24.4	81-213	.380	37-130	.285	28-48	.583	28-62-903.6	42-0	18	32	14	23	227	9.1
TOTAL	56-17	1018-18.2	130-328	.396	64-209	.306	33-66	.500	48-113-1612.9	76-0	22	54	25	35	357	6.4

#### **DYLAN CARDWELL**

6-11 • 250 Fr. • C Augusta, Ga. (McEachern HS)



**2020-21 (Freshman):** Appeared in all 25 games off the bench ... shooting 70.9 percent (39 of 55) from the field, which leads the team and is tops in the SEC among players who have attempted at least 50 shots ... scored career-high 10 points on 5 of 7 shooting against Ole Miss on Feb. 6 ... put up eight or more points in four games ... leads the team with 44 offensive rebounds ... pulled down four-plus rebounds in 12 games, including a career-high eight boards against Kentucky on Jan. 16 ... ranks fourth among SEC freshmen with 16 blocks ... recorded career-high three steals vs. Georgia on Jan. 13 ... one of six players nationally, only freshman, shooting better than 70 percent with at least 80 rebounds and 15 blocks.

**HIGH SCHOOL AND PERSONAL:** Tabbed as a 4-star prospect by Rivals and a 3-star prospect by 247Sports and ESPN ... ranked 125th overall in the 2020 class by Rivals and 151st by 247Sports ... chosen as a top-15 player in the state of Georgia by 247Sports (13) and ESPN (14) ... listed as the No. 15 center by Rivals and the No. 25 center by 247Sports ... tabbed as the 56th-best player in his region by ESPN ... played two seasons at Oak Hill Academy (Va.) before transferring back to McEachern High School (Ga.) for senior season ... averaged 3.8 points and 3.8 rebounds, while shooting 68 percent from the floor as a junior ... on the AAU circuit, played for Athletes of Tomorrow ... averaged 6.7 points, 8.7 rebounds and 2.2 blocks per game on the Nike EYBL circuit ... at the 2019 Peach Jam, averaged 5.2 points, seven rebounds and 2.5 blocks per contest.

	CAREER HIGHS
Points	10 vs. Ole Miss (2/6/21)
Rebounds	8 vs. Kentucky (1/16/21)
Field Goals	5 vs. Ole Miss (2/6/21)
Field Goals Att	7 (2x) last vs. Ole Miss (2/6/21)
3-Pt. Field Goals	
3-Pt. Field Goals Att.	-
Free Throws	6 vs. Missouri (1/26/21)
Free Throws Att.	7 vs. Missouri (1/26/21)
Assists	3 vs. Saint Joseph's (11/26/20)
Blocks	2 (5x) last vs. Georgia (2/2/21)
Steals	3 at Georgia (1/13/21)
Minutes	29 vs. Ole Miss (2/6/21)

2	2020	-21 C/	ARDW	/ELL	GAME	-BY	-G	AMI	Ε		
Opp. Start	Min.	FG-A	3FG-A	FT-A	O-D-T	PF	Α	TO	BLK	STL	PTS
Saint Joe's	11	0-0	0-0	0-0	3-1-4	3	3	3	1	0	0
Gonzaga	14	0-0	0-0	0-0	1-3-4	2	1	1	2	1	0
UCF	15	3-4	0-0	0-0	1-0-1	3	0	4	2	0	6
S. Alabama	11	0-0	0-0	0-0	1-5-6	0	1	2	0	0	0
Memphis	15	1-2	0-0	0-2	4-1-5	2	0	1	0	0	2
Texas So.	18	1-2	0-0	1-2	4-3-7	1	1	1	1	0	3
Troy	21	2-2	0-0	4-6	0-1-1	0	0	0	0	1	8
App. State	16	3-4	0-0	0-0	3-2-5	4	1	1	2	1	6
Arkansas	16	2-3	0-0	0-0	1-3-4	2	0	1	0	0	4
Texas A&M	11	1-1	0-0	0-0	3-3-6	3	0	1	0	0	2
Ole Miss	16	2-2	0-0	1-2	1-4-5	1	0	1	0	0	5
Alabama	26	2-4	0-0	2-2	1-3-4	1	0	2	2	1	6
Georgia	14	3-3	0-0	0-0	1-0-1	4	0	4	1	3	6
Kentucky	22	2-2	0-0	0-1	4-4-8	3	0	2	0	1	4
Arkansas	12	2-2	0-0	0-0	1-0-1	2	0	2	1	0	4
S. Carolina	12	4-7	0-0	0-0	2-0-2	1	0	2	0	0	8
Missouri	19	1-2	0-0	6-7	0-3-3	4	1	1	1	0	8
Baylor	14	1-2	0-0	0-0	1-0-1	2	0	0	0	1	2
Georgia	13	0-0	0-0	0-0	0-3-3	2	2	0	2	0	0
Ole Miss	29	5-7	0-0	0-2	4-2-6	2	1	0	0	0	10
Vanderbilt	17	1-2	0-0	0-0	2-1-3	1	0	1	1	0	2
Kentucky	11	0-0	0-0	0-0	2-0-2	5	0	1	0	1	0
LSU	13	1-2	0-0	0-0	1-2-3	2	0	1	0	0	2
Florida	10	1-1	0-0	0-2	1-1-2	1	0	2	0	1	2
Tennessee	13	1-1	0-0	0-0	2-0-2	3	1	2	0	1	2
Alabama											

**CARDWELL'S MISCELLANEOUS STATS** 2020-21 Career Games with 10+ Pts Games with 20+ Pts 0 0 0 Games 5+3s Games with 5+ Reb Games with 10+ Reb 0 Games with 5+ Ast 0 0 Games with 10+ Ast 0 0 Games with 5+ Blk 0 0 0 0 Games with 5+Stl Double-Doubles

#### **CARDWELL'S CAREER STATISTICS**

Miss. State

Year	GP-GS	Min-Avg	FG-FGA	Pct	3FG-A	Pct	FT-FTA	Pct	Off-Def-TotAvg	PF-FO	Ast	TO	Blk	Stl	Pts	Avg
2020-21	25-0	380-15.2	39-55	.709	0-0	.000	14-26	.538	44-45-893.6	54-1	12	36	16	12	92	3.7
TOTAL	25-0	380-15.2	39-55	.709	0-0	.000	14-26	.538	44-45-893.6	54-1	12	36	16	12	92	3.7

## **SEASON STATS**



## 2020-21 Auburn Men's Basketball Combined Team Statistics All games

Page 1/1 as of Feb 27, 2021

**Game Records** 

Record	Overall	Home	Away	Neutral
ALL GAMES	12-13	7-5	3-7	2-1
CONFERENCE	6-10	3-5	3-5	0-0
NON-CONFERENCE	6-3	4-0	0-2	2-1

Score by Periods
------------------

	Team	1st	2nd	ОТ	тот
l	Auburn	882	1042	24	1948
l	Opponents	880	1022	21	1923

NI -	Diaman				Tota	ı	3-Poi	nt	F-Thro	w		Rebo	unds									
NO.	Player	GP-GS	MIN	AVG	FG-FGA	FG%	3FG-FGA	3FG%	FT-FTA	FT%	OFF	DEF	TOT	AVG	PF	DQ	Α	TO	BLK	STL	PTS	AVG
2	COOPER, Sharife	12-12	398:13	33.2	72-184	.391	13-57	.228	85-103	.825	8	43	51	4.3	32	1	97	50	3	12	242	20.2
22	FLANIGAN, Allen	25-25	759:27	30.4	113-247	.457	41-119	.345	89-115	.774	26	110	136	5.4	59	0	75	85	5	24	356	14.2
24	POWELL, Justin	10-7	275:11	27.5	36-84	.429	19-43	.442	26-34	.765	9	52	61	6.1	11	0	47	26	0	9	117	11.7
23	WILLIAMS, Jaylin	25-25	652:56	26.1	104-204	.510	31-88	.352	25-41	.610	33	86	119	4.8	60	0	52	47	37	18	264	10.6
10	THOR, JT	25-25	575:17	23.0	78-173	.451	21-68	.309	59-79	.747	38	82	120	4.8	50	1	21	39	34	20	236	9.4
1	JOHNSON, Jamal	25-11	614:34	24.6	72-200	.360	50-140	.357	36-50	.720	14	48	62	2.5	51	0	22	18	3	18	230	9.2
35	CAMBRIDGE, Devan	25-17	611:35	24.5	81-213	.380	37-130	.285	28-48	.583	28	62	90	3.6	42	0	18	32	14	23	227	9.1
44	CARDWELL, Dylan	25-0	379:28	15.2	39-55	.709	0-0	.000	14-26	.538	44	45	89	3.6	54	1	12	36	16	12	92	3.7
0	JONES, Tyrell	7-3	79:56	11.4	6-24	.250	3-13	.231	8-12	.667	0	9	9	1.3	9	0	8	14	1	4	23	3.3
5	MOORE, Chris	23-0	258:08	11.2	25-43	.581	6-14	.429	11-17	.647	25	20	45	2.0	26	0	11	17	6	8	67	2.9
13	AKINGBOLA, Babatunde	25-0	282:57	11.3	20-41	.488	1-4	.250	8-23	.348	33	31	64	2.6	48	0	5	15	24	9	49	2.0
4	FRANKLIN, Javon	21-0	117:35	5.6	11-27	.407	2-6	.333	5-10	.500	14	20	34	1.6	8	0	4	9	11	3	29	1.4
12	BERMAN, Lior	9-0	24:06	2.7	3-11	.273	3-10	.300	0-0	.000	0	2	2	0.2	0	0	0	0	0	0	9	1.0
25	LEOPARD, Chandler	3-0	04:18	1.4	1-2	.500	1-2	.500	0-0	.000	1	0	1	0.3	0	0	0	0	0	0	3	1.0
33	MAASDORP, Chase	3-0	03:12	1.1	1-1	1.000	0-0	.000	0-0	.000	0	2	2	0.7	0	0	1	0	0	0	2	0.7
14	COOK, Preston	7-0	13:08	1.9	1-4	.250	0-0	.000	0-0	.000	1	3	4	0.6	2	0	2	2	0	1	2	0.3
Tea	ım										48	46	94					17				
Tot	:al	25	5050		663-1513	.438	228-694	.329	394-558	.706	322	661	983	39.3	452	3	375	407	154	161	1948	77.9
Op	ponents	25	5050		694-1580	.439	186-561	.332	349-505	.691	305	601	906	36.2	505	17	318	354	97	217	1923	76.9

#### **Team Statistics**

	AUB	OPP
Scoring	1948	1923
Points per game	77.9	76.9
Scoring margin	+1.0	-
Field goals-att	663-1513	694-1580
Field goal pct	.438	.439
3 point fg-att	228-694	186-561
3-point FG pct	.329	.332
3-pt FG made per game	9.1	7.4
Free throws-att	394-558	349-505
Free throw pct	.706	.691
F-Throws made per game	15.8	14.0
Rebounds	983	906
Rebounds per game	39.3	36.2
Rebounding margin	+3.1	-
Assists	375	318
Assists per game	15.0	12.7
Turnovers	407	354
Turnovers per game	16.3	14.2
Turnover margin	-2.1	-
Assist/turnover ratio	0.9	0.9
Steals	161	217
Steals per game	6.4	8.7
Blocks	154	97
Blocks per game	6.2	3.9
Winning streak	1	-
Home win streak	1	-
Attendance	21888	20896
Home games-Avg/Game	12-1824	10-2090
Neutral site-Avg/Game	-	3-162

## **Team Results**

Date	Opponent		Score	Att.
11/26/2020	vs Saint Joseph's	Wot	96-91	198
11/27/2020	vs Gonzaga	L	67-90	288
11/30/2020	at UCF	L	55-63	1944
12/04/2020	South Alabama	W	90-81	1824
12/12/2020	vs Memphis	w	74-71	0
12/15/2020	Texas Southern	w	80-63	1824
12/19/2020	Troy	w	77-41	1824
12/22/2020	Appalachian St.	W	67-53	1824
12/30/2020	Arkansas	L	85-97	1824
01/02/2021	at Texas A&M	L	66-68	907
01/06/2021	at Ole Miss	L	61-72	853
01/09/2021	Alabama	L	90-94	1824
01/13/2021	at Georgia	w	95-77	1638
01/16/2021	Kentucky	W	66-59	1824
01/20/2021	at Arkansas	L	73-75	4400
01/23/2021	at South Carolina	W	109-86	3250
01/26/2021	Missouri	W	88-82	1824
01/30/2021	at Baylor	L	72-84	2350
02/02/2021	Georgia	L	86-91	1824
02/06/2021	Ole Miss	Lot	84-86	1824
02/09/2021	at Vanderbilt	W	73-67	95
02/13/2021	at Kentucky	L	80-82	3075
02/20/2021	at LSU	L	80-104	2384
02/23/2021	Florida	L	57-74	1824
02/27/2021	Tennessee	W	77-72	1824

## **SEC STATS**



## 2020-21 Auburn Men's Basketball Combined Team Statistics In Conference games

Page 1/1 as of Feb 27, 2021

**Game Records** 

Record	Overall	Home	Away	Neutral
ALL GAMES	6-10	3-5	3-5	0-0
CONFERENCE	6-10	3-5	3-5	0-0
NON-CONFERENCE	0-0	0-0	0-0	0-0

Score by Periods

Team	1st	2nd	ОТ	тот
Auburn	552	706	12	1270
Opponents	579	693	14	1286

**Team Box Score** 

Na	Diavor				Tota		3-Poi	nt	F-Thre	ow		Rebo	unds	3								
NO.	Player	GP-GS	MIN	AVG	FG-FGA	FG%	3FG-FGA	3FG%	FT-FTA	FT%	OFF	DEF	TOT	AVG	PF	DQ	Α	то	BLK	STL	PTS	AVG
2	COOPER, Sharife	11-11	364:15	33.1	66-167	.395	12-52	.231	83-101	.822	7	37	44	4.0	31	1	92	46	3	12	227	20.6
22	FLANIGAN, Allen	16-16	496:50	31.1	74-163	.454	24-72	.333	63-78	.808	16	77	93	5.8	41	0	49	64	3	18	235	14.7
1	JOHNSON, Jamal	16-10	419:29	26.2	51-137	.372	37-95	.389	25-32	.781	7	32	39	2.4	35	0	13	13	3	15	164	10.3
35	CAMBRIDGE, Devan	16-9	416:35	26.0	59-138	.428	27-81	.333	19-26	.731	18	42	60	3.8	32	0	9	18	14	18	164	10.3
10	THOR, JT	16-16	392:03	24.5	53-119	.445	15-45	.333	41-55	.745	28	65	93	5.8	31	0	13	22	27	13	162	10.1
23	WILLIAMS, Jaylin	16-16	419:05	26.2	61-127	.480	21-58	.362	18-25	.720	20	47	67	4.2	36	0	30	32	24	9	161	10.1
44	CARDWELL, Dylan	16-0	248:43	15.5	28-39	.718	0-0	.000	9-16	.563	26	29	55	3.4	37	1	5	23	8	8	65	4.1
24	POWELL, Justin	2-2	53:18	26.7	1-13	.077	0-6	.000	4-5	.800	3	7	10	5.0	2	0	11	8	0	4	6	3.0
5	MOORE, Chris	14-0	161:03	11.5	12-22	.545	5-9	.556	5-7	.714	11	12	23	1.6	15	0	9	8	4	3	34	2.4
4	FRANKLIN, Javon	15-0	84:43	5.6	9-24	.375	2-6	.333	5-9	.556	12	15	27	1.8	3	0	3	7	9	2	25	1.7
13	AKINGBOLA, Babatunde	16-0	144:24	9.0	10-21	.476	0-1	.000	1-7	.143	18	20	38	2.4	32	0	1	9	16	4	21	1.3
12	BERMAN, Lior	6-0	16:25	2.7	2-8	.250	2-7	.286	0-0	.000	0	2	2	0.3	0	0	0	0	0	0	6	1.0
14	COOK, Preston	4-0	08:06	2.0	0-2	.000	0-0	.000	0-0	.000	1	2	3	0.8	1	0	2	1	0	0	0	0.0
Tea	im										32	33	65					10				
Tot	al	16	3225		426-980	.435	145-432	.336	273-361	.756	199	420	619	38.7	296	2	237	261	111	106	1270	79.4
Op	ponents	16	3225		462-1036	.446	123-353	.348	239-341	.701	207	391	598	37.4	318	12	202	226	77	148	1286	80.4

#### **Team Statistics**

	AUB	OPF
Scoring	1270	1286
Points per game	79.4	80.4
Scoring margin	-1.0	-
Field goals-att	426-980	462-1036
Field goal pct	.435	.446
3 point fg-att	145-432	123-353
3-point FG pct	.336	.348
3-pt FG made per game	9.1	7.7
Free throws-att	273-361	239-341
Free throw pct	.756	.701
F-Throws made per game	17.1	14.9
Rebounds	619	598
Rebounds per game	38.7	37.4
Rebounding margin	+1.3	-
Assists	237	202
Assists per game	14.8	12.6
Turnovers	261	226
Turnovers per game	16.3	14.1
Turnover margin	-2.2	-
Assist/turnover ratio	0.9	0.9
Steals	106	148
Steals per game	6.6	9.3
Blocks	111	77
Blocks per game	6.9	4.8
Winning streak	1	
Home win streak	1	-
Attendance	14592	16602
Home games-Avg/Game	8-1824	8-2075
Neutral site-Avg/Game	-	0-0

#### **Team Results**

	Ta .		_	
Date	Opponent		Score	Att.
12/30/2020	Arkansas	L	85-97	1824
01/02/2021	at Texas A&M	L	66-68	907
01/06/2021	at Ole Miss	L	61-72	853
01/09/2021	Alabama	L	90-94	1824
01/13/2021	at Georgia	w	95-77	1638
01/16/2021	Kentucky	W	66-59	1824
01/20/2021	at Arkansas	L	73-75	4400
01/23/2021	at South Carolina	W	109-86	3250
01/26/2021	Missouri	W	88-82	1824
02/02/2021	Georgia	L	86-91	1824
02/06/2021	Ole Miss	Lot	84-86	1824
02/09/2021	at Vanderbilt	W	73-67	95
02/13/2021	at Kentucky	L	80-82	3075
02/20/2021	at LSU	L	80-104	2384
02/23/2021	Florida	L	57-74	1824
02/27/2021	Tennessee	W	77-72	1824

## **LAST 5 GAMES**



## 2020-21 Auburn Men's Basketball Combined Team Statistics Specific games

Page 1/1 as of Feb 27, 2021

Game Records
Record

Record	Overall	Home	Away	Neutral
ALL GAMES	2-3	1-1	1-2	0-0
CONFERENCE	2-3	1-1	1-2	0-0
NON-CONFERENCE	0-0	0-0	0-0	0-0

Score	by	Periods

Team	1st	2nd	ОТ	тот
Auburn	149	218	0	367
Opponents	179	220	0	399

#### **Team Box Score**

No.	Player			Total		3-Point		F-Throw		Rebounds												
		GP-GS	MIN	AVG	FG-FGA	FG%	3FG-FGA	3FG%	FT-FTA	FT%	OFF	DEF	тот	AVG	PF	DQ	Α	то	BLK	STL	PTS	AVG
2	COOPER, Sharife	3-3	97:03	32.3	19-49	.388	3-15	.200	18-20	.900	3	9	12	4.0	8	0	17	12	1	1	59	19.7
22	FLANIGAN, Allen	5-5	165:38	33.1	22-56	.393	6-22	.273	25-32	.781	3	28	31	6.2	11	0	17	20	0	6	75	15.0
1	JOHNSON, Jamal	5-2	129:28	25.9	16-41	.390	14-31	.452	12-16	.750	3	9	12	2.4	14	0	8	5	0	4	58	11.6
10	THOR, JT	5-5	131:54	26.4	18-37	.486	7-17	.412	13-16	.813	10	23	33	6.6	8	0	3	10	11	2	56	11.2
35	CAMBRIDGE, Devan	5-5	135:15	27.1	19-55	.345	10-32	.313	4-9	.444	8	8	16	3.2	10	0	1	3	3	6	52	10.4
23	WILLIAMS, Jaylin	5-5	132:24	26.5	14-36	.389	3-17	.176	8-10	.800	8	16	24	4.8	9	0	5	12	7	1	39	7.8
4	FRANKLIN, Javon	5-0	32:07	6.4	2-9	.222	0-2	.000	5-7	.714	9	6	15	3.0	0	0	1	2	5	2	9	1.8
44	CARDWELL, Dylan	5-0	61:57	12.4	4-6	.667	0-0	.000	0-2	.000	8	4	12	2.4	12	1	1	7	1	3	8	1.6
5	MOORE, Chris	5-0	60:42	12.1	2-7	.286	1-3	.333	2-2	1.000	5	6	11	2.2	7	0	3	4	3	2	7	1.4
13	AKINGBOLA, Babatunde	5-0	41:38	8.3	2-10	.200	0-0	.000	0-2	.000	10	4	14	2.8	9	0	1	1	1	1	4	0.8
14	COOK, Preston	3-0	05:19	1.8	0-2	.000	0-0	.000	0-0	.000	1	2	3	1.0	1	0	0	0	0	0	0	0.0
12	BERMAN, Lior	3-0	06:36	2.2	0-3	.000	0-3	.000	0-0	.000	0	1	1	0.3	0	0	0	0	0	0	0	0.0
Tea	m										12	10	22					3				
Total		5	1000		118-311	.379	44-142	.310	87-116	.750	80	126	206	41.2	89	1	57	79	32	28	367	73.4
Op	Opponents		1000		144-317	.454	48-116	.414	63-95	.663	65	126	191	38.2	98	2	63	68	30	39	399	79.8

#### **Team Statistics**

	AUB	OPF
Scoring	367	399
Points per game	73.4	79.8
Scoring margin	-6.4	-
Field goals-att	118-311	144-317
Field goal pct	.379	.454
3 point fg-att	44-142	48-116
3-point FG pct	.310	.414
3-pt FG made per game	8.8	9.6
Free throws-att	87-116	63-95
Free throw pct	.750	.663
F-Throws made per game	17.4	12.6
Rebounds	206	191
Rebounds per game	41.2	38.2
Rebounding margin	+3.0	-
Assists	57	63
Assists per game	11.4	12.6
Turnovers	79	68
Turnovers per game	15.8	13.6
Turnover margin	-2.2	-
Assist/turnover ratio	0.7	0.9
Steals	28	39
Steals per game	5.6	7.8
Blocks	32	30
Blocks per game	6.4	6.0
Winning streak	1	
Home win streak	1	-
Attendance	3648	5554
Home games-Avg/Game	2-1824	3-1851
Neutral site-Avg/Game	-	0-0

#### **Team Results**

Date	Opponent		Score	Att.
02/09/2021	at Vanderbilt	W	73-67	95
02/13/2021	at Kentucky	L	80-82	3075
02/20/2021	at LSU	L	80-104	2384
02/23/2021	Florida	L	57-74	1824
02/27/2021	Tennessee	W	77-72	1824