

#### 2020-21 AUBURN WOMEN'S BASKETBALL

AUBURN ATHLETICS COMMUNICATIONS: 392 SOUTH DONAHUE DRIVE || AUBURN, AL 36830 || AUBURNTIGERS.COM || @AUBURNWBB

#### 2020-21 SCHEDULE/RESULTS

5-16, 0-13 SEC

DATE	OPPONENT	TIME/1	V/RESULT
Nov. 25	USC UPSTATE	W	82-41
Nov. 28	SAMFORD	W	66-64
Dec. 1	GARDNER-WEBB	W	97-61
Dec. 5	at Houston	L	61-71
Dec. 8	BELMONT		PPD
Dec. 13	SOUTH ALABAMA	W	74-66
Dec. 16	STEPHEN F. AUSTIN	L	<u>54-67</u>
Dec. 17	NORTH FLORIDA	W	94-81
Dec. 20	BELMONT	L	57-78
Dec. 31	*at LSU	L	43-56
Jan. 3	*GEORGIA	L	44-76
Jan. 7	*at Ole Miss	L	58-62
Jan. 10	*MISSOURI		PPD
Jan. 14	*#12 KENTUCKY		PPD
Jan. 17	*at Florida	L	54-68
Jan. 21	*#12 KENTUCKY	L	. 71-76
Jan. 24	*at Alabama	L	. 55-67
Jan. 28	*#8/7 TEXAS A&M	L	. 69-84
Jan. 31	*at #19/18 Arkansas	L	67-77
Feb. 4	*#2/1 SOUTH CAROLINA	<u>۱</u> ۱	. 58-77
Feb. 7	*MISSOURI	L	. 75-85
Feb. 11	*at #24/25 Georgia	L	54-74
Feb. 14	*ALABAMA	L	. 78- <u>92</u>
Feb. 18	*at Mississippi State		PPD
Feb. 21	*VANDERBILT		Canceled
Feb. 23	*at Mississippi State	L	. 68-81
Feb. 25	*#16 ARKANSAS	SECN	1 8 pm
Feb. 28	*at #20 Tennessee	SECN	<u>1 pm</u>
Mar. 3-7	SEC Tournament		Greenville
M19-22	NCAA First-Second Rour	ıds	TBD
M26-29	NCAA Regionals		TBD
<u>Apr 2-4</u>	Women's Final Four	S	an Antonio

All times Central. Home Games in **BOLD CAPS**.

- \* SEC Game
- + = SEC Network + / ESPN3.com

#### **AUBURN ATHLETICS COMMUNICATIONS**

WES TODDAssis	tant Director/WBB Contact
	wlt0006@auburn.edu
	C: 334-750-5682
KIRK SAMPSON	Associate AD
	kirk@auburn.edu

Web	AuburnTigers.com
	@AuburnWBB
Facebook	/AuburnWBB
Instagram	@AuburnWBB
	(334) 844-9800



## **22**

#### #16 Arkansas (17-7, 7-6)

Thursday, Feb. 25, 2021 • 8 p.m. CT Senior Night



	Auburn, Ala. Auburn Arena
TV	SEC Network (Eric Frede, Tamika Catchings)
	WQSI 93.9 FM (Brit Bowen, Larry DiChiara)
Audio Webcast	AuburnTigers.com / Auburn Athletics app
Live Stats	StatBroadcast
	@AuburnWBB
Series Record	Auburn leads 23-18
	Auburn leads 11-7
Last Meeting	#19 Arkansas 77, Auburn 67 (Jan. 31, 2021, in Fayetteville)

#### **GAMEDAY BREAKDOWN**

#### **AUBURN TIGERS**

RankingsAP 2020-21 RecordAP	
SEC	0-13
Home	5-8
Away	0-8
Neutral	0-0
Streak	L14
Head Coach Terri	Williams-Flournoy
Record at AU (Yrs.)	140-135 (9th)
Overall Record (Yrs.)	283-239 (17th)
Record vs. Arkansas	4-6

#### **ARKANSAS RAZORBACKS**

Rankings 2020-21 Record	
SEC	7-6
Home	
Away	5-5
Neutral	1-1
Streak	
Head Coach	Mike Neighbors
Record at ARK (Yrs.)	76-48 (4th)
Overall Record (Yrs.)	174-89 (8th)
Record vs. Auburn	4-1

#### AUBURN PROJECTED STARTERS (based on last game)



ALYCIA
REESE
G•JR•5-9
Columbus, Ga.
PPG: 2.5
RPG: 0.8
APG: 0.4



**ROMI LEVY**F • FR • 6-2
Herzliya, Israel

PPG: 5.5
RPG: 4.0
APG: 1.5



**UNIQUE THOMPSON**F • SR • 6-3
Theodore, Ala.

PPG: 18.0

RPG: 13.1

APG: 1.2



**ALAINA RICE**G • SO • 5-8
Rockledge, Fla.

PPG: 4.4
RPG: 2.1
APG: 1.9



HONESTY SCOTT-GRAYSON G • R-SO • 5-8 Brick, N.J. PPG: 14.8 RPG: 4.1

1.7

APG:

	OFF THE BENCH						
No.	Pos.	Name	Ht.	Year	PPG	RPG	Hometown
1	G	Keya Patton	5-6	Jr.	6.0	1.7	Indianapolis, Ind.
2	G	Sania Wells	5-7	So.	2.9	0.8	Moss Point, Miss.
3	G	Annie Hughes	5-9	So.	3.2	2.0	Dutton, Ala.
4	G	Riley Donahue	5-10	Fr.	1.0	0.0	Atlanta, Ga.
5	F	Aicha Coulibaly	6-0	Fr.	5.1	3.2	Mali
10	F	Kiyae' White	6-2	R-Jr.	0.0	3.0	Macungie, Pa.
13	G	Kira Lowery	5-6	Jr.	2.8	1.1	Memphis, Tenn.
14	F	Jala Jordan	6-2	R-So.	7.2	3.2	Philadelphia, Pa.
24	G	Carsen McFadden	5-7	Fr.	0.5	0.5	Lucas, Texas
30	G	Morgan Robinson-Nwagwu	5-8	So.	1.8	1.1	Norcross, Ga.

Head Coach: Terri Williams-Flournoy

**Assistants**: La'Keshia Frett Meredith, Clarisse Garcia, Reneisha Hobbs



AuburnTigers.com



@AuburnWBB | @AuburnTigers @AUCoachFlo



**GENERAL INFORMATION** 

/AuburnWBB /AuburnTigers

#### TEAM SCHEDULE AND MEDIA AVAILABILITY >> FEBRUARY 22-28 (times Central unless noted otherwise)

MONDAY	TUESDAY	WEDNESDAY	THURSDAY	FRIDAY	SATURDAY	SUNDAY
February 22	February 23	February 24	February 25	February 26	February 27	February 28
PRACTICE	GAME	PRACTICE	GAME	PRACTICE	PRACTICE	GAME
2-4 pm	5:00 Auburn at	2:30-6 pm	8:00 Auburn vs.	2:30-5 pm	11 am-2 pm	1:00 Auburn at
Auburn Arena	Mississippi State	Auburn Arena	Arkansas	Auburn Arena	Auburn Arena	Tennessee
			(Senior Night)			
TRAVEL	Interviews Postgame				TRAVEL	Interviews Postgame
to Starkville, Miss.	via Zoom		Interviews Postgame		to Knoxville, Tenn.	via Zoom
	Return to Auburn		via Zoom			Return to Auburn

#### AUBURN ATHLETICS COMMUNICATIONS SERVICES (COVID-19 EDITION)

#### AUBURNTIGERS.COM

For updated game notes, statistics and all the latest information on Auburn basketball and gameday activities, go to AuburnTigers.com.

#### **INTERVIEW POLICIES**

- --Coach Williams-Flournoy, assistant coaches and selected athletes are available for phone and virtual interviews by contacting Wes Todd in the athletic communications office.
- --Following home games, interviews with Coach Flo and selected players will be conducted **via Zoom** following a 10-minute cooling-off period. Visiting coaches and players, if requested, will be available.
- --Interviews following road contests will be conducted via Zoom; the visiting SID will send out links beforehand.
- --Practices are closed to the public and media until further notice.

#### CREDENTIALS

Anyone wishing to cover Auburn women's basketball should contact Wes Todd in the communications office at least one day in advance in order to make the proper arrangements. Game credentials will be held at media will call, which will be at the north main entrance for the 2020-21 season. There will be no season credentials. Parking passes are not needed.

#### **GAME DAY SERVICES**

- --Printed flip cards will be available at each media seat. All other information (game notes, stats, etc.) will be available on AuburnTigers.com and StatBroadcast.com. Wireless internet is available in the Arena.
- --Media will only be permitted to access the concourse level of the arena. With the exception of an extremely limited number of photographers/videographers, access to the playing floor by persons not subject to the SEC's COVID-19 testing protocol is strictly prohibited.
- --Pool photos and video will be available on the SEC FTP site following all home games.

#### **VIDEO SERVICES**

FTP feeds of selected Auburn basketball highlights are available for the media. Highlights and postgame press conference video will be posted following each game to ImagenCloud and the SEC FTP site.

#### **COMMUNICATIONS STAFF**

Wes Todd Women's Basketball contact
cell: 334-750-5682
email: wlt0006@auburn.edu
Kirk Sampson Associate AD
cell: 334-750-1385

email: sampska@auburn.edu

#### GAMEDAY EXPERIENCE: AUBURN ARENA

>> Auburn Arena is in its 11th season as home of Auburn Basketball. The Tigers are 98-61 since moving to the Arena in 2010-11. The facility seats 9,121 for basketball and also hosts Auburn volleyball and gymnastics.



#### **QUICK FACTS**

Location......Auburn, Ala.

Founded
Enrollment30,440
Nickname
ColorsBurnt Orange and Navy Blue
Facility (Capacity)Auburn Arena (9,121)
2020-21 Reduced Capacity1,438
President
Director of AthleticsAllen Greene
Sr. Assoc. AD/SWAMonique Holland
311 7 330ct 7 to 7 3 v 7 tillimininininininininininininininininini
WOMEN'S BASKETBALL HISTORY
First Year of Women's Basketball1971
All-Time Record (Years)952-513 (50th)
All-Time SEC Record (since 1981) 240-261
All-Time Home Record445-132
at Auburn Arena (since 2010)98-61
NCAA Tournament Appearances21
Last NCAA App./Result2019 - First Round
SEC Regular-Season Championships5
1981, 1987, 1988, 1989, 2009
SEC Tournament Championships4
1981, 1987, 1990, 1997
COACHING & SUPPORT STAFF
Head CoachTerri Williams-Flournoy
Alma Mater, YearPenn State, 1991

Auburn Record .......140-135 (.509) / 9th year Assistant Coach (Year) .....La'Keshia Frett Meredith (2nd) Alma Mater, Year ......Georgia (1997)

Assistant Coach (Year at Auburn) ..... Clarisse Garcia (5th)

Alma Mater, Year......Villanova (2007)

Overall: 5-16 SEC	N TIGENS SPEED CHANT ::0-13	omi Levy - RO-mee LEV-ee Ki	organ Robinson-Nwagwu - WAH-goo nia Wells - sa-NYE-uh yae' White - kye-YAY rri Williams-Flournoy - Fluh-NOY
0	ALYCIA REESE G•5-9•Jr.•Columbus, Ga.•Chattahoochee Valley CC	Season High   10   4   1   1   -     -	AST GAME (at MSU): 3 pts, 1 reb, 1 ast, 1 stl First career start at MSU (2/23) 10 pts, 2-3 3FG in 16 mins at Houston (12/5) 4 points in Auburn debut vs. USC Upstate (11/25) Played 2 seasons at CVCC in Phenix City; avg. 12.8p, 3.8r AST GAME (at MSU): DNP
1	<b>KEYA PATTON</b> G•5-6•Jr.•Indianapolis, Ind.•Wabash Valley College	Season High	Season-high 14 points in win over Gardner-Webb Fwo-time NJCAA All-American; 1st team in 2020 Avg. 20.8 pts, 6.8 reb, 6.4 ast, 2.9 stl as JC sophomore Scored 1,000+ points in two JC seasons
2	SANIA WELLS G • 5-7 • So. • Moss Point, Miss. • East Central HS	Season High	AST GAME (at MSU): DNP Career-high 5 rebounds at Florida (1/17) Career-high 11 points w/ 3 3FG vs. S. Alabama (12/13) Played in 25 games as freshman; 8.6 mins/game Scored 4 points in Auburn debut at UAB
3	ANNIE HUGHES G•5-9•So.•Dutton, Ala.•Pisgah HS	Season High	AST GAME (at MSU): 2 pts, 2 reb, 1 ast, 1 stl Career-high 17 pts, 7 reb, 3 stl vs. North Florida (12/17) Scored SEC-best 8 points at Missouri (2/27/20) Played in all 29 games in '19-20; started 7
4	RILEY DONAHUE G • 5-10 • Fr. • Atlanta, Ga. • Marist School	Season High   3   -   -   -   -     -	AST GAME (at MSU): DNP Scored first AU points on 3FG in last minute vs. GWU loined Tigers as walk-on in August First-team GHSA all-region selection as HS senior
5	AICHA COULIBALY G/F • 6-0 • Fr. • Mali • IMG Academy (Fla.)	Season High         13         6         3         4         2         -           Career High         13         6         3         4         2         -           PPG         RPG         APG         FG         3FG         FT         -           20-21         5.1         3.2         0.9         358         .130         .625	AST GAME (at MSU): 7 pts, 3 reb, 1 ast, 4 stl, 1 blk Career-hi 13 pts, 3 ast vs. Alabama (2/14) Started 1st 3 gms; 10 pts, 6 reb vs. GWU Played for Mali U16 National Team at '17 African Champ. Brd AU WBB player from Africa (C. Correia; K. Dieng)
10	<b>KIYAE' WHITE</b> F•6-2•R-Jr.•Macungie, Pa.•Emmaus HS	Season High	AST GAME (at MSU): DNP Wade '20-21 debut vs. South Alabama, 3 rebs in 4 mins Played all 29 games, started 14 in 2019-20 Gareer-high 15 points in SEC Tourn. vs. Arkansas Career-high 11 rebs in '19-20 opener vs. Wofford
11	<b>ROMILEVY</b> F•6-2•Fr.•Herzliya, Israel•Hof Hasharon HS	Season High         12         12         7         6         2         - 6           Career High         12         12         7         6         2         - 7           PPG         RPG         APG         FG         3FG         FT         - 9           20-21         5.5         4.0         1.5         372         268         333         - 9	AST GAME (at MSU): 2 pts, 4 reb, 2 ast, 1 stl, 1 blk B pts, season-hi 12 reb at Arkansas (1/31) 7 assists vs. Kentucky (1/21); most by AU player in 20-21 Season-high 13 pts at Ole Miss (1/7) First AU WBB player from Israel
13	KIRA LOWERY G•5-6•Jr.•Memphis, Tenn.•Dyersburg State CC	Season High         12         5         5         3         1         I           Career High         12         5         5         3         1         I           PPG         RPG         APG         FG         3FG         FT         I           20-21         2.8         1.1         1.6         .486         .200         .739         I	AST GAME (at MSU): 1 pt, 1 reb, 2 ast  Missed UF, UK games; returned at Alabama (1/24)  Led AU w/ 5 assists, 3 steals in win over UNF (12/17)  12 points in 2nd AU game vs. Samford (11/28)  Third-team NJCAA All-American in '20
14	JALA JORDAN F•6-2•R-So.•Philadelphia, Pa.•West Virginia	Season High         16         8         4         2         3         - (           Career High         16         8         4         2         3         - (           PPG         RPG         APG         FG         3FG         FT         - (           20-21         7.2         3.2         0.7         .345         .283         .682         - (	AST GAME (at MSU): DNP Career-hi 3 blocks in 1st career start vs. S. Ala. (12/13) Shared AU lead w/ 16 pts in season-opener vs. USCU Redshirted 2019-20 season after transfer from WVU Appeared in 25 games as freshman at WVU
20	UNIQUE THOMPSON F•6-3•Sr.•Theodore, Ala.•Faith Academy	Season High         26         23         3         5         2         • 1           Career High         31         23         6         5         6         • 2         • 2           PPG         RPG         SPG         FG         3FG         FT         • 2           20-21         18.0         13.1         2.5         .508         1.000         .758         • 1	AST GAME (at MSU): 22 pts, 14 reb, 2 ast, 4 stl Preseason All-SEC; McClain, Wooden Watch Lists 20-20 gms: 26/23 at HOU (12/5), 20/23 vs. BEL (12/20) AU career leader in rebs (1,123), double-doubles (56) NCAA leader in off. rebs (5.7), 2nd rebounds (13.1)
22	ALAINA RICE G • 5-8 • So. • Rockledge, Fla. • Florida A&M	Season High         13         4         9         2         1         - C           Career High         22         11         9         5         2         - S           PPG         RPG         APG         FG         3FG         FT         - 2           20-21         4.4         2.1         1.9         278         .290         .769         - F	IST GAME (at MSU): 7 pts, 2 reb, 3 ast Career-high 9 assists vs. Alabama (2/14) Heason-high 13 pts, 5 ast, 2 stl vs. Texas A&M (1/28) Heason-Bookie of the Year at FAMU Elveraged 10.3 pts, 4.7 reb., 2.4 ast. as freshman in '20
23	HONESTY SCOTT-GRAYSON G • 5-8 • R-So. • Brick, N.J. • Baylor	Season High         30         7         4         5         1         C           Gareer High         30         7         5         5         1         A           PPG         RPG         APG         FG         3FG         FT         S           20-21         14.8         4.1         1.7         .416         .324         .759         - R	ST GAME (at MSU): 24 pts, 7 reb, 1 stl, 9-16 FG, 6-7 FT areer-high 30 pts vs. Mizzou (2/7); 1st 30-pt AU gm of yr vg. 27.5 pts in last 2 home gms (30 vs MIZ, 25 vs ALA) EC play: 17.4 ppg, 4.8 rpg, 2.0 spg, 1.7 apg, 37.5% 3FG edshirted '19-20 after transfer from Baylor
24	<b>CARSEN McFADDEN</b> G • 5-7 • Fr. • Fairview, Texas • Lovejoy HS	Season High         3         1         3         1         -         -1           Career High         3         1         3         1         -	ST GAME (at MSU): DNP st AU points, led AU w/3 ast vs. S. Ala. (12/13) lad a rebound and an assist in final minute vs. GWU oined Tigers as walk-on in August lad 1,047 rebounds and 418 steals in HS career
30	MORGAN ROBINSON-NWAGWU G • 5-8 • So. • Norcross, Ga. • Norcross HS	Season High   9   4   6   4   1   -1	IST GAME (at MSU): DNP  Ist career start at UF; scored career-high 9 pts (1/17)  Career-high 6 assists at Ole Miss (1/7)  Career-high 4 steals in season-opener vs. USC Upstate  Played in all 29 games as a freshman; 10.9 mins/game

#### Inside the Matchup

#### Auburn vs. Arkansas 23-18 (.561)

In Auburn: 11-7 -- At Auburn Arens

--At Auburn Arena: 2-4 In Fayetteville: 10-9 Neutral Sites: 2-2

Trend: Arkansas has won 4 of the last 5

l			c c . = . /==\
Nov. 24, 1984	W	70-65	Sanford, Fla. (37)
Dec. 14, 1989	W	84-69	Fayetteville, Ark.
Jan. 11, 1992	L	56-67	Fayetteville,Ark.
Jan. 9, 1993	W	68-49	Auburn
Jan. 22, 1994	W	66-57	Fayetteville, Ark.
Jan. 22, 1995	L	73-80	Auburn
Feb. 20, 1996	L	72-73 (OT)	Fayetteville, Ark.
Feb. 9, 1997	W	85-77	Auburn
Feb. 8, 1998	L	63-71	Favetteville, Ark.
Feb. 26, 1998	L	43-59	Columbus, Ga.*
Feb. 7, 1999	W	66-46	Auburn
Feb. 17, 2000	W	73-56	Auburn
Feb. 24, 2000	W	71-58	Fayetteville, Ark.
Jan. 28, 2001	L	68-77	Fayetteville, Ark.
Feb. 22, 2001	W	68-60	Auburn
Feb. 17, 2002	L	65-88	Favetteville, Ark.
Jan. 26, 2003	W	64-36	Auburn
Jan. 25, 2004	W	71-44	Fayetteville, Ark.
Feb. 3, 2005	W	62-51	Auburn
Jan. 12, 2006	L	60-64	Fayetteville, Ark.
lan. 14, 2007	L	62-65	Auburn
Feb. 10, 2008	W	73-68	Fayetteville, Ark.
Mar. 2, 2008	W	74-57	Auburn
Mar. 6, 2008	W	73-51	Nashville, Tenn.*
Jan. 18, 2009	W	70-61	Fayetteville, Ark.
March 1, 2009	W	94-57	Auburn
Feb. 11, 2010	L	58-73	Auburn
Feb. 13, 2011	W	64-59	Fayetteville, Ark.
Jan. 15, 2012	L	39-59	Fayetteville, Ark.
Feb. 12, 2012	L	48-51	Auburn
Jan. 6, 2013	W	50-47	Auburn
Feb. 2, 2014	W	56-48	Fayetteville, Ark.
Jan. 29, 2015	L	47-52	Fayetteville, Ark.
Feb. 15, 2015	L	36-54	Auburn
Jan. 24, 2016	W	71-60 (OT)	Auburn
Feb. 26, 2017	W	70-64	Fayetteville, Ark.
Jan. 14, 2018	L	58-68	Auburn
Feb. 10, 2019	W	75-72	Fayetteville, Ark.
Jan. 5, 2020	L	70-86	Auburn
March 5, 2020	L	68-90	Greenville, S.C.*
Jan. 31, 2021	L	67-77	Fayetteville, Ark.

<sup>\*</sup>SEC Tournament

#### **Auburn Women's Basketball Quick Hitters**

- Auburn and Arkansas are meeting for the 42nd time in women's basketball
- Auburn leads the series 23-18, but Arkansas has won 4 of the last 5
- The Razorbacks won this season's earlier meeting, 77-67, in Fayetteville on Jan. 31
- Unique Thompson broke Becky Jackson's all-time career rebounding record Feb. 23 at Mississippi State, pulling down her 1,119th career rebound with 5:28 left in the third quarter
- Thompson is the nation's active career leader in double-doubles (56) and the SEC's active leader in rebounds (1,123) and steals (182)
- Thompson needs one double-double to move into the SEC's all-time top 10, tying for 8th with Chamique Holdsclaw, Armintie Price and Alaina Coates
- Thompson leads the nation in offensive rebounds per game (5.7) and is 2nd in rebounds per game (13.1)
- Thompson's 26-point, 23-rebound game at Houston was Auburn's first 20-20 game since Lauretta Freeman had 30 points, 21 rebounds vs. Alabama on Feb. 17, 1993; she followed that up with 20 points, 23 rebounds vs. Belmont (12/20); she is one of just two players nationwide with two 20-20 games this season
- Thompson's 23 rebounds at Houston and vs. Belmont were a career-high and tied for the third-most in Auburn history (Sharon Stewart, 23 at Vanderbilt, Feb. 28, 1988)
- · Honesty Scott-Grayson had a career-high 30 points against Missouri, Auburn's first 30-point effort of the season
- Scott-Grayson's 30 points vs. Missouri were the most by an Auburn player at home since Brandy Montgomery had 30 against Alabama in 2015
- Scott-Grayson has topped the 20-point mark five times in SEC play: 30 vs. Missouri, 25 vs. Alabama, 24 at Mississippi State, 23 at Ole Miss, 21 vs. Texas A&M
- In SEC play, Scott-Grayson averages 17.4 points, 4.8 rebounds, 2.0 steals and 1.7 assists per game
- Freshman Aicha Coulibaly had a career-high 13 points against Alabama
- Sophomore Alaina Rice's 9 assists vs. Alabama were a career-high and the most by an Auburn player since Daisa Alexander had 10 vs. LSU last season
- Freshman Romi Levy had a career-high 12 rebounds at Arkansas, most by a player not named Unique Thompson this season; she also had career-highs 7 assists vs. Kentucky and 13 points at Ole Miss
- Auburn has utilized nine different starting lineups through 21 games; 12 of 13 scholarship players have started at least one game and 9 players have made their first Division I starts
- Annie Hughes scored a career-high 17 points with 7 rebounds in the win over North Florida
- Auburn's 97 points in their win over Gardner-Webb tied the most scored by the Tigers under Terri Williams-Flournoy
- The Gardner-Webb win was Auburn's eighth 90-point game in the Williams-Flournoy era; the UNF win was the 9th
- Auburn's 41-point margin of victory over USC Upstate was its largest since a 56-point win at Elon (96-44) on Dec. 22, 2018; it tied for the fifth-largest winning margin at Auburn Arena

#### Moving On Up (Auburn Career Milestone Watch). . .

- Unique Thompson has 56 career double-doubles, is Auburn's all-time leader and SEC and NCAA active career leader
- **Unique Thompson** needs 1 double-double to tie for 10th in SEC history (Alaina Coates, Chamique Holdsclaw, Armintie Price, 57)
- **Unique Thompson** has 1,123 career rebounds, is Auburn's all-time leader and SEC active career leader
- Unique Thompson is 1st in career rebounding average at 10.6; Marianne Merritt (1975-79) is 2nd at 10.0
- Unique Thompson is 13th in career scoring with 1,494 points; needs 21 to tie for 12th (Tyrese Tanner, 1,515)
- Unique Thompson is 8th in career free throws made with 317; needs 23 to tie for 7th (Becky Jackson, 340)
- Unique Thompson has 588 career made field goals; needs 11 to enter the Auburn top 10 (Alli Smalley, 599)

#### 

#### **OPENING TIP**

- " It's Senior Night at Auburn Arena as the Tigers host No. 16 Arkansas Thursday. Game time is 8 p.m. CT with a national broadcast on SEC Network.
- » Auburn is 5-16 overall, 0-13 in SEC play. The Tigers fell at Mississippi State 81-68 on Tuesday.
- >> Arkansas is 17-7 overall, 7-6 in SEC play. The Razorbacks beat LSU 74-64 on Sunday.

#### **LAST TIME OUT**

- » Auburn senior Unique Thompson set the all-time career rebounding record for Auburn and had a 22-point, 14-rebound night, but the Tigers let a halftime lead slip away in an 81-68 loss at Mississippi State Tuesday night.
- "> Thompson's 1,119th career rebound came with 5:28 to play in the third quarter, moving her past Becky Jackson for the top spot in the Auburn record book. She will head into her Senior Night with 1,123 career hoards.
- >> Thompson's big night, along with a 24-point performance from Honesty Scott-Grayson, kept the Tigers in the game until late. But fatigue set in for the shorthanded Tigers who dressed just eight players as a result of injuries and suspensions and the Bulldogs pulled away late.
- The Tigers led by as many as 10 in the second quarter and held a 42-36 lead at the half. But MSU outscored Auburn 21-8 in the third quarter to take a 57-50 lead after three. The Tigers would get as close as three points at 67-64 with 5:22 to play as they cut into a 10-point deficit with a 9-2 run. But Auburn would make just one field goal over the final five-plus minutes.
- Auburn shot 38 percent from the field (25-66) to MSU's 46 percent (32-69). State out-rebounded Auburn 46-40 and had 23 second-chance points on 15 offensive rebounds.

#### **UP NEXT**

» Auburn closes out the 2020-21 regular season Sunday on the road, traveling to Knoxville to face the 20th-ranked Tennessee Lady Volunteers. Game time is 1 p.m. CT with a national broadcast on SEC Network.

#### AN AUBURN WIN WOULD...

- » Improve Auburn to 7-2 on Senior Day under Coach Flo.
- » Be the 99th women's basketball victory at Auburn Arena.

#### **AUBURN-ARKANSAS SERIES**

Auburn is 23-18 all-time against Arkansas, including an 11-7 edge in Auburn. The Razorbacks have won the last three meetings between the teams and three of the last four at Auburn Arena.

#### LAST MEETING: Jan. 31, 2021, in Fayetteville #19 Arkansas 77, Auburn 67

- " Unique Thompson finished with 18 points and 19 rebounds, but a great start for Auburn gave way to a hot-shooting Arkansas team as the Tigers fell to the 19th-ranked Razorbacks 77-67 Sunday afternoon.
- The Tigers led by as many as 13 points midway through the first half, but a big run by the Razorbacks in the second quarter gave Arkansas a lead it would not relinquish.
- Thompson's 18-point, 19-rebound effort was her 11th double-double of the season and 53rd of her career. Honesty Scott-Grayson added 17 points

and led Auburn with three assists, and Keya Patton scored 10. Romi Levy had a career-high 12 rebounds along with eight points.

"> The Tigers pulled down a season-high 50 rebounds to Arkansas' 30 and turned 20 offensive boards into 20 second-chance points, both season-highs. But the Tigers shot 34 percent from the floor (23-67) while Arkansas was at 44 percent (26-59), and the Razorbacks hit 11 3-pointers to Auburn's two. Auburn had a great night at the free-throw line, hitting 19-of-21.

#### **SCOUTING ARKANSAS**

- Arkansas is 17-7 overall, 7-6 in SEC play. The Razorbacks have one of the season's signature wins in women's basketball with a victory over UConn on Jan. 28.
- Arkansas leads the SEC and ranks 6th nationally in scoring offense with 84.0 points/ game. They're the nation's 7th-best team in 3-point shooting (39.2%) and third-best in fewest turnovers per game (10.6).
- Chelsea Dungee leads the SEC and is 13th nationally with 22.5 points/game; she's the nation's leader in free throws made (155) and attempted (194). Four Razorbacks average doubledigit scoring.

#### **SCOUTING AUBURN**

- Senior forward Unique Thompson leads the SEC and is 2nd in the nation with 13.1 rebounds per game this year, and she leads Auburn with 18.0 points/game. She has 14 double-doubles on the season, which leads the SEC and is fourth nationally. Thompson pulled down her 1,000th career rebound against Belmont on Dec. 20 and is one of two active players nationally with over 1,000 career rebounds.
- She set the Auburn career record in rebounds with her 1,119th on Feb. 23 at Mississippi State. The previous record of 1,118 by Becky Jackson had stood since 1984.
- Thompson was unavailable the first three games of SEC play with medical issues, but made her return at Florida Jan. 17 and has recorded double-doubles in seven of 10 games since.
- » Redshirt sophomore Honesty Scott-Grayson, a Baylor transfer who sat out 2019-20, has started all 21 games, averaging 14.8 points/game. She had a career-high 30 points against Missouri, added 25 against Alabama and has topped the 20-point mark five times. In SEC play, Scott-Grayson averages 17.4 points, 4.8 rebounds, 2.0 steals and 1.8 assists per game.
- >> Freshman Romi Levy and sophomore Alaina Rice have worked their way into the starting lineup. Levy averages 5.5 points and 4.0 rebounds; she had 12 rebounds the last meeting with Arkansas. Rice averages 5.4 points and a team-leading 2.3 assists in SEC play, including a career-high 9 assists vs. Alabama.

#### **ALL THE NEW FACES**

- » Of the 15 players on the roster, 10 of them wore an Auburn uniform for the first time in game action vs. USC Upstate. All 10 newcomers saw the floor in the Tigers' 82-41 win on Nov. 25 and again vs. Gardner-Webb on Dec. 1.
- » Auburn added three junior college transfers during the offseason, including two NJCAA All-Americans:
- >> Kira Lowery came to Auburn from Dyersburg

<b>SEC STAN</b>	DINGS &	<b>SCHEDULE</b>

(thru games of Feb. 23)							
	SEC	Gar	nes	All	All Games		
	W	L	Pct.	W	L	Pct.	
South Carolina	13	1	.929	18	3	.857	
Texas A&M	11	1	.917	20	1	.952	
Georgia	9	4	.692	17	4	.810	
Tennessee	7	4	.636	13	6	.684	
Kentucky	8	5	.615	15	6	.714	
Alabama	8	6	.571	15	6	.714	
Arkansas	7	6	.538	17	7	.708	
LSU	6	7	.462	8	11	.421	
Mississippi St.	4	6	.400	9	7	.562	
Missouri	4	8	.333	8	9	.471	
Ole Miss	3	9	.250	9	9	.500	
Florida	3	10	.231	10	11	.476	
Auburn	0	13	.000	5	16	.238	
^Vanderbilt	0	3	.000	4	4	.500	

#### Thursday, Feb. 18

Alabama 77, Florida 70 Tennessee 75, South Carolina 67

#### Friday, Feb. 19

Arkansas 84, Ole Miss 74

#### Sunday, Feb. 21

Mississippi State 71, Alabama 63 Georgia 57, Tennessee 55 Arkansas 74, LSU 64 Texas A&M 66, Ole Miss 55 Missouri 96, Florida 80 South Carolina 76, Kentucky 55

#### Tuesday, Feb. 23

Mississippi State 81, Auburn 68

#### Thursday, Feb. 25

\*Noon - Ole Miss at South Carolina (+)

\*6:00 - Texas A&M at Alabama (+)

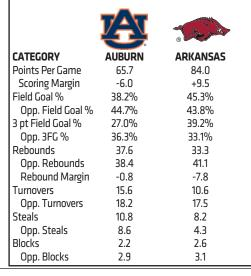
\*6:00 - Kentucky at Georgia (SEC Network)

\*6:00 - Mississippi State at LSU (+)

\*7:00 - Tennessee at Missouri (+)

\*8:00 - Arkansas at Auburn (SEC Network)

#### **Inside the Numbers**



#### Associated Press Top 25

	(Week 13: Feb. 22)			
Rk	Team	Record	Prev	
1	Connecticut (28)	18-1	1	
2	NC State	15-2	4	
3	Texas A&M (1)	20-1	5	
4	Stanford (1)	20-2	6	
5	South Carolina	18-3	2	
6	Louisville	20-2	3	
7	Baylor	17-2	7	
8	Maryland	16-2	9	
9	Arizona	15-2	10	
10	UCLA	13-4	8	
11	Indiana	14-4	14	
12	Michigan	13-2	11	
13	South Florida	13-1	12	
14	Oregon	13-6	13	
15	Ohio State	13-4	15	
16	Arkansas	17-7	18	
17	Georgia	17-4	22	
18	West Virginia	17-3	19	
19	Kentucky	15-6	17	
20	Tennessee	13-6	21	
21	Gonzaga	19-3	16	
22	South Dakota State	19-2	23	
23	Missouri State	15-2	25	
24	DePaul	13-5	19	
25	Rutgers	10-3	NR	

**Also receiving votes**: Oklahoma State, Northwestern, Florida Gulf Coast, **Stephen F. Austin**, Virginia Tech, South Dakota, Georgia Tech, Marquette.

#### USA TODAY Coaches' Top 25

	USA TUDAT CO	acnes Top 25		
	(Week 13: Feb. 23)			
Rk	Team	Record	Prev	
1	Connecticut (30)	18-1	1	
2	Stanford	21-2	4	
3	Texas A&M (2)	20-1	5	
4	NC State	15-2	6	
5	Louisville	20-2	2	
6	South Carolina	18-3	3	
7	Baylor	17-2	8	
8	Maryland	16-2	10	
9	Arizona	15-3	7	
10	UCLA	13-4	9	
11	Indiana	14-4	12	
12	Michigan	13-2	11	
13	South Florida	13-1	15	
14	Ohio State	13-4	13	
15	Oregon	13-6	13	
16	Arkansas	17-7	18	
17	Kentucky	15-6	17	
18	Georgia	17-4	23	
19	Missouri State	15-2	20	
19	Gonzaga	19-3	16	
21	Tennessee	13-6	21	
22	West Virginia	17-3	24	
23	DePaul	13-5	19	
24	South Dakota State	19-2	25	
25	Northwestern	12-5	22	

**Also receiving votes**: Florida Gulf Coast, Rutgers, Iowa, Oregon State, **Mississippi State**, Washington State, Texas, Oklahoma State, Georgia Tech, Dayton, Rice, Marquette, **Alabama**. State CC (Tenn.) where she ranked third in the nation in scoring (23.3 ppg) and second in steals (4.0/game) and was an NJCAA All-American in 2020. Lowery has started eight games at PG.

- » Keya Patton was a two-time All-American at Wabash Valley College (III.), where she scored over 1,000 points in two seasons and averaged 20.8 points, 6.8 rebounds and 6.4 steals as a sophomore. She scored a season-best 14 points vs. Gardner-Webb (12/1) and made her first Auburn start vs. Georgia (1/3).
- Alycia Reese joins the Tigers from just down the road at Chattahoochee Valley CC in Phenix City, where she led the team with 12.8 points/game last season. Reese scored 10 points and hit Auburn's only two 3-pointers at Houston (12/5).
- Sophomore Alaina Rice joined the Tigers in June after transferring from Florida A&M. Rice was MEAC Rookie of the Year in 2020 at FAMU where she averaged 10.3 points and 4.7 rebounds. Rice led Auburn with 5 assists in the season-opener and scored 9 points at Alabama. She had a career-high 9 assists at home against Alabama on Feb. 14.
- >> The Tigers signed two freshmen during the offeseason: Romi Levy (6-2, F, Herzliya, Israel) and Aicha Coulibaly (6-0, F/G, Mali). Two others joined Auburn as walk-ons: Riley Donahue (5-10, G, Atlanta, Ga.) and Carsen McFadden (5-7, G, Fairview, Texas). Coulibaly scored a career-high 13 points against Alabama. McFadden played significant minutes in the win over South Alabama, sharing the team lead with three assists, and she played in her first road game at Florida.

#### **HONESTY IS OUR POLICY**

- >> Through 13 games of SEC play, redshirt sophomore Honesty Scott-Grayson is second on the team in scoring (17.4 ppg), rebounds (4.8/gm) and assists (1.7/gm) and shares the team lead in steals (2.0/gm).
- >> She has topped the 20-point mark five times in SEC play: 30 vs. Missouri (2/7), 25 vs. Alabama (2/14), 24 at Mississippi State (2/23), 23 at Ole Miss (1/7) and 21 vs. Texas A&M (1/28).
- Her 30-point effort against Missouri was a career-high and the Tigers' first 30-point game since Unique Thompson scored 31 at TCU in the 2019-20 season. It was the seventh 30-point game of the Coach Flo era:

Player	Opponent	<b>Points</b>
Honesty Scott-Grayso	n Missouri	30
Unique Thompson	at TCU	31
Katie Frerking	at Texas A&M	32
Katie Frerking	at Louisiana Tech	30
Brandy Montgomery	Alabama	30
Tra'Cee Tanner	Grambling	31
Blanche Alverson	Mississippi State	32
	Honesty Scott-Grayso Unique Thompson Katie Frerking Katie Frerking Brandy Montgomery Tra'Cee Tanner	Honesty Scott-Grayson Missouri Unique Thompson at TCU Katie Frerking at Texas A&M Katie Frerking at Louisiana Tech Brandy Montgomery Alabama Tra'Cee Tanner Grambling

#### **UNIQUE LEADS THE WAY**

- >> Through games of Feb. 23, Unique Thompson is 2nd nationally in rebounds per game (13.1), leads the nation in offensive rebounds per game (5.7), and is fourth nationally in double-doubles (14). She leads the SEC in both rebounding categories and in double-doubles; she missed the Tigers' first three games of SEC play and the next two were postponed.
- In addition to being the SEC and national active career leader in double-doubles, Unique Thompson is the SEC active leader in career rebounds (1,123) and career steals (182), and she is fourth among active SEC players in career scoring

(1,495).

" Last season, Thompson was second in the SEC and 10th nationally in rebounding (11.4/game), led the SEC and was 8th nationally in offensive rebounds (4.4/game), and was third in the SEC and 15th nationally in field goal percentage (58.2%).

#### **SEEING DOUBLE**

- With 14 double-doubles this season, Unique Thompson has 56 career double-doubles, the alltime Auburn career record. She surpassed Auburn great DeWanna Bonner's record with her 41st double-double at Missouri on Feb. 27, 2020.
- ... Unique needs 1 more double-double to enter the SEC's all-time top 10.
- In 2019-20, Thompson had 22 double-doubles to lead the SEC and finish second overall nationally. She is the nation's leading returner in doubledoubles.
- >> Thompson has averaged a double-double for two straight seasons and for her career, the first Auburn player to accomplish that feat. She will be the second player in Auburn history to average a double-double for her career (Marianne Merritt, 20.4 pts. 10.0 rebs: 1975-79).
- >> Thompson is first among active SEC players in career double-doubles (as of Feb. 23):

Player (School)	20-21	Career
Unique Thompson (Auburn)	14	56
N'dea Jones (Texas A&M)	12	38
Rennia Davis (Tennessee)	7	36
Aliyah Boston (South Carolina)	10	24
Shakira Austin (Ole Miss)	8	23

#### 20-20 VISION

- With 26 points and 23 rebounds at Houston (12/5), Thompson was the first Auburn player to record a 20-20 game since Lauretta Freeman had 30 points and 21 rebounds at Alabama on Feb. 17, 1993. Her 23 rebounds tied for the third-most in Auburn history.
- Thompson reprised the feat two weeks later with a 20-point, 23-rebound effort against Belmont at home
- She is one of two players nationally to have two 20-20 games this season; the other is about 100 miles up the road (UAB's Zakiya Weathersby).
- Auburn women's basketball has now had seven 20-20 games in its history; Freeman was responsible for three of them, including two in back-to-back games in 1993:

vate	Player	upponent	Stats
12/20/20	Unique Thompsor	n Belmont	20 pts/23 reb
12/5/20	<b>Unique Thompsor</b>	1 at Houston	26 pts/23 reb
2/17/93	Lauretta Freeman	Alabama	30 pts/21 reb
2/14/93	Lauretta Freeman	at Florida	24 pts/20 reb
11/29/91	Lauretta Freeman	Wisconsin	20 pts/20 reb
11/26/89	Linda Godby	Oregon	25 pts/21 reb
2/28/88	Sharon Stewart	at Vanderbilt	28 pts/23 reb

#### HITTING THE ROAD = HITTING THE BOARDS

In her four seasons, Unique Thompson has put up 13 performances with at least 15 rebounds (four this season). Ten of those 13 have come away from Auburn Arena.

Rebs	Opponent (Location)	Date
23	at Houston	12/5/20
23	vs. Belmont	12/20/20
19	at Arkansas	1/31/21
19	at UAB	11/21/19
19	at New Mexico	11/11/18
19	vs. BYU (at Stanford)	3/23/19

#### 2020-21 AUBURN WOMEN'S BASKETBALL

18	vs. North Florida	12/17/20
18	vs. North Carolina (at Myrtle	Beach) 12/20/18
17	vs. Oklahoma	12/2/18
16	at Virginia Tech	11/13/17
15	at TCU	12/7/19
15	at Kentucky	1/27/20
15	vs. Arkansas (at Greenville)	3/5/20

#### **AUBURN HONOR ROLL**

- ›› Unique Thompson was a consensus All-SEC First Team selection by the league's coaches and media.
- >> Thompson was also one of 20 players nationwide named to the Katrina McClain Award watch list, then she earned a spot on the McClain Award Top 10 released on Feb. 4. She was also named to the John R. Wooden Award Preseason Top 30 and Midseason Top 25, and she was named the 20th-best player in the country by ESPN in preseason rankings.
- >> Thompson is one of 30 players nominated for the Senior CLASS Award and one of 10 finalists.

#### **STARTING ON DAY ONE**

- Three players making their Auburn debuts were in the starting lineup for the season opener vs. USC Upstate on Nov. 25: true freshman Aicha Coulibaly, redshirt sophomore Honesty Scott-Grayson and junior Kira Lowery.
- Coulibaly became the eighth Auburn freshman since 2005 to earn a start in her collegiate debut. She was the fourth true freshman under Terri Williams-Flournoy to be in the starting lineup on night one.

Year	Freshman Starter	Opponent	Stats
2020	Aicha Coulibaly	USC Upstate	4 pts, 6 reb
2019	Annie Hughes	Wofford	10 pts, 4 ast
2017	Unique Thompson	@Va. Tech	9 pts, 16 reb
	Katie Frerking	Ga. Southern	8 pts, 3 reb
2011	Hasina Muhammad	@Mercer	12 pts, 2 reb
2008	Morgan Jennings	@Ala. A&M	4 pts, 4 reb
2005	Sherell Hobbs	UT Pan-Am.	6 pts, 5 reb
2005	DeWanna Bonner	UT Pan-Am.	19 pts, 4 reb

#### **ON THIS DATE**

Auburn is 6-3 all-time on Feb. 25. The Tigers' last game on this date was a 60-55 win over Ole Miss in 2018. The last 3 games on Feb. 25 have all been against Ole Miss, for some reason.

#### **TIGERS IN THE PROS**

- » DeWanna Bonner completed her 11th season in the WNBA in 2020, her first with the Connecticut Sun. It was one of her best in her pro career as she led the Sun to the WNBA semifinals while averaging 19.7 points and a career-best 7.8 rebounds per game. She was an all-WNBA second-team selection for the second time in her career. Bonner has gained North Macedonian citizenship and is competing with North Macedonia's national team in EuroBasket qualifying. She played several games for Elitzur Ramla in Israel and recently signed with Atomeromu KSC Szekszard in Hungary.
- » Daisa Alexander, who graduated in 2020, is playing for Etzella Ettelbruck in Luxembourg. This is her first year as a professional.

#### **WORKING OVERTIME**

Auburn is 22-21 all-time in overtime games. The Tigers are 6-5 in the Coach Flo era when games have gone to an extra period.

#### **OVERTIME GAMES UNDER COACH FLO**

Date	Opponent	Location	Result
2/20/20	Mississippi St.	Auburn	L 85-92
11/30/19	Dayton	Estero, Fla.	W 76-74
2/3/19	Georgia	Auburn	W 59-58
12/20/18	North Carolina	Myrtle Beach, S.C.	W 86-81
2/20/17	Alabama	Auburn	L 61-63
12/18/16	Virginia Tech	Auburn	L 87-92
1/24/16	Arkansas	Auburn	W 71-60
12/13/15	Marquette	Milwaukee, Wis.	L 69-70
11/28/15	Minnesota	Guaynabo, P.R.	W 81-79
3/2/14	Ole Miss	Oxford, Miss.	L 71-73
2/27/14	Alabama	Auburn (20T)	W 70-65

#### THIS, THAT AND THE OTHER

- Auburn has utilized nine different starting lineups in 2020-21. Of the 13 scholarship players on Auburn's roster, 12 have started at least one game this year.
- Nine players Aicha Coulibaly, Jala Jordan, Romi Levy, Kira Lowery, Keya Patton, Alycia Reese, Morgan Robinson-Nwagwu, Honesty Scott-Grayson and Sania Wells - have made their first Division I starts this season.
- Auburn's 97 points in the win over Gardner-Webb (12/1) tied for the highest-scoring output of the Terri Williams-Flournoy era. It was the eighth 90-point game for Auburn under Coach Flo. Auburn got its 9th 90-point game of the Coach Flo era with 94 points against North Florida.
- Auburn's last five women's basketball games played the same day as an Iron Bowl have been decided by a combined nine points - two-point wins over Samford (2020), Dayton (2019) and Minnesota (2015) along with a one-point loss to Northwestern (2017) and a two-point loss at Winthrop (2014).

#### Auburn in the SEC & NCAA Stats

Aubuili ili tile JEC a NCAA Jtats				
(Thru games of 2/15/21)				
Category	Value	SEC	NCAA	
Scoring Offense	65.7	13th	156th	
Scoring Defense	71.6	12th	281st	
Scoring Margin	-6.0	14th	245th	
Free Throw Pct.	.722	5th	104th	
Field Goal Pct.	.382	14th	249th	
Field Goal Pct. Def.	.447	14th	314th	
3-pt FG Pct.	.270	13th	289th	
3-pt FG Pct. Def.	.363	14th	325th	
Rebounds	37.6	10th	159th	
Rebound Margin	-0.8	10th	191st	
Assists	11.8	11th	233rd	
Assist/Turnover	0.8	12th	196th	
Blocks	2.2	13th	274th	
Turnover Margin	+2.6	4th	68th	
Turnovers Forced	18.2	3rd	66th	
Steals	10.2	1st	19th	
Jicais	10.0	130	וווכו	
INDIVIDUALS (All Games Scoring				
Unique Thompson	18.0	7th	74th	
Honesty Scott-Grayson	14.8	18th	207th	
<b>Rebounding</b> Unique Thompson	13.1	1st	2nd	
Field Goal Pct.				
Unique Thompson	.508	4th	59th	
o inque mompson	.500	1611	33611	
Free Throw Pct.				
Honesty Scott-Grayson	.759	13th	213th	
Unique Thompson	.758	14th	217th	
Compact of the contract of t	50			
Steals				
Unique Thompson	2.5	2nd	47th	
Honesty Scott-Grayson	2.1	6th	116th	
Thoriesty Scott didyson	2.1	Oth	110011	
Offensive Rebounds				
Unique Thompson	5.7	1st	1st	
onique mompson	J./	130	130	
Defensive Rebounds				
Unique Thompson	7.3	4th	28th	
onique mompson	7.5	401	20111	
Double-Doubles				
Unique Thompson	14	1st	4th	
Ollique HioHipsoil	I <del>**</del>	121	401	
I				

#### **Career Record Updates**

Auburn Career Scoring				
No.	Player	Years	Points	
1.	DeWanna Bonner	2005-09	2,162	
2.	Becky Jackson	1980-84	2,068	
3.	Vickie Orr	1985-89	2,035	
4.	Marianne Merritt	1975-79	1,979	
5.	Carolyn Jones	1988-91	1,831	
6.	Natasha Brackett	2001-05	1,716	
7.	Janiah McKay	2015-19	1,647	
8.	Brandy Montgomery	2013-17	1,644	
9.	Mae Ola Bolton	1984-88	1,616	
10.	Alli Smalley	2007-11	1,601	
11.	Angie Hannah	1978-82	1,583	
12.	Tyrese Tanner	2010-14	1,515	
13.	Unique Thompson	2017-present	1,494	
14.	Le'Coe Willingham	1999-03	1,475	
15.	Lori Monroe	1979-83	1,415	
16.	Tasha Hamilton	1997-01	1,402	
17.	Sherell Hobbs	2005-09	1,372	
18.	Linda Godby	1986-90	1,365	
19.	Tra'Cee Tanner	2012-16	1,327	
20.	Debra Larkin	1981-85	1,310	
21.	C.C. Hayden	1989-92	1,306	
22.	Katie Frerking	2013-17	1,271	
23.	Conswella Sparrow	1997-00	1,249	
24.	Blanche Alverson	2009-13	1,244	
25.	Brenda Hill	1981-85	1,222	
26.	Daisa Alexander	2016-20	1,215	
27.	Monique Morehouse	1992-96	1,191	
28.	Lauretta Freeman	1989-93	1,188	
29.	Hasina Muhammad	2001-15	1,184	
	Sharon Stewart	1984-88	1,184	
I				

Auburn Career Double-Doubles			
No.	Player	Years	D-Ds
1.	Unique Thompson	2017-present	56
2.	DeWanna Bonner	2005-09	40
3.	Lauretta Freeman	1989-93	38
4.	C.C. Hayden	1989-92	30
5.	Le'Coe Willingham	1999-04	29
6.	Vickie Orr	1985-89	27
7.	Monique Morehouse	1992-96	24
8.	Becky Jackson	1980-84	19
9.	Conswella Sparrow	1997-00	15
10.	Tra'Cee Tanner	2012-16	14
11.	Tasha Hamilton	1997-01	13
	Sharon Stewart	1984-88	13
13.	Daniellette Coleman	1992-94	12
	Marita Payne	2002-06	12
15.	Whitney Boddie	2005-09	11
	KeKe Carrier	2005-10	11

	Auburn Career Field Goals Made			
No.	Player	Years	FG	
1.	Becky Jackson	1980-84	864	
	Vickie Orr	1985-89	864	
3.	Marianne Merritt	1975-79	837	
4.	DeWanna Bonner	2005-09	744	
5.	Angie Hannah	1979-82	735	
6.	Mae Ola Bolton	1984-88	697	
7.	Carolyn Jones	1988-91	645	
8.	Natasha Brackett	2001-05	641	
9.	Brandy Montgomery	2013-17	627	
10.	Alli Smalley	2007-11	599	
	Unique Thompson	2017-pres.	588	

	SEC Career Double-Doubles			
No.	Player	Years	D-Ds	
1.	Sylvia Fowles, LSU	2004-08	86	
2.	Janet Harris, Georgia	1982-85	78	
3.	Teaira McCowan, Miss. State	2016-19	70	
4.	Julie Gross, LSU	1978-80	68	
5.	Valerie Still, Kentucky	1980-83	67	
6.	Murriel Page, Florida	1995-98	65	
7.	Quientella Bonner, Florida	1976-81	58	
8.	Alaina Coats, South Carolina	2013-17	57	
	Armintie Price, Ole Miss	2003-07	57	
	Chamique Holdsclaw, Tenn.	1996-99	57	
11.	Unique Thompson, Auburn	2017-pres.	56	
	Katrina McClain, Georgia	1984-87	56	

	Auburn Career Free Throws Made			
No.	Player	Years	FT	
1.	DeWanna Bonner	2005-09	600	
2.	Janiah McKay	2015-19	443	
3.	Carolyn Jones	1988-91	438	
4.	Tyrese Tanner	2010-14	376	
5.	Conswella Sparrow	1997-00	346	
	Le'Coe Willingham	1999-04	346	
7.	Becky Jackson	1980-84	340	
8.	Unique Thompson	2017-pres.	317	
9.	Vickie Orr	1985-89	307	
	Marianne Merritt	1975-79	305	

Διιhiirn	Career	⊋ehour	ıdino

No.	Player	Years	Rebounds
1.	Unique Thompson	2017-preser	1t 1,123
2.	Becky Jackson	1980-84	1,118
3.	DeWanna Bonner	2005-09	1,047
4.	Lori Monroe	1979-83	1,015
5.	Vickie Orr	1985-89	1,006
6.	Lauretta Freeman	1989-93	976
7.	Marianne Merritt	1975-79	972
8.	Le'Coe Willingham	1999-03	927
9.	Monique Morehouse	1992-96	792
10.	Jordan Greenleaf	2006-11	761
	Charlene Thomas	1984-87	761
12.	Tra'Cee Tanner	2012-16	758
13.	Sharon Stewart	1984-88	757
14.	C.C. Hayden	1989-92	749
	Kendall Mago	1988-92	749
16.	Tasha Hamilton	1997-01	663
	Mae Ola Bolton	1984-88	653
18.	Marita Payne	2002-06	630
19.	Katie Frerking	2013-17	627
20.	Sherell Hobbs	2005-09	612
21.	Brenda Hill	1982-85	604
22.	Blanche Alverson	2009-13	602
23.	KeKe Carrier	2005-10	600
24.	Angie Hannah	1978-82	588
	Linda Godby	1986-90	580
26.	Tyrese Tanner	2010-14	572
	Conswella Sparrow	1997-00	572
28.	Diann McNeil	1984-88	498
29.	Samantha Williams	1991-96	495
	Hasina Muhammad	2011-15	494

Auburn Career Field Goal Percentage			
No.	Player	Years	FG%
1.	Becky Jackson	1980-84	.602 (864-1435

l.	Decky Jackson	1300-04 .002 (004-1433
2.	Conswella Sparrow	1997-00 .590 (451-764
3.	Vickie Orr	1985-89 .565 (864-1528
4.	Tra'Cee Tanner	2012-16 .564 (540-957
5.	KeKe Carrier	2005-10 .555 (417-751
6.	Linda Godby	1986-90 .550 (590-1072
7.	Sharon Stewart	1984-88 .543 (458-843
8.	Unique Thompson	2017-pres536 (588-1097
9.	Charlene Thomas	1983-87 .536 (.428-799
10.	Angie Hannah	1979-82 .527 (735-1396

	Auburn Career Scoring Average				
No.	Player	Years	FG%		
1.	Marianne Merritt	1975-79	20.4		
2.	Carolyn Jones	1988-91	18.3		
3.	Becky Jackson	1980-84	17.8		
4.	DeWanna Bonner	2005-09	17.2		
5.	Vickie Orr	1985-89	15.5		
6.	Conswella Sparrow	1997-2000	14.5		
7.	Unique Thompson	2017-present	14.1		
8.	Natasha Brackett	2001-05	14.0		
9.	C.C. Hayden	1989-92	13.6		
10.	Angie Hannah	1978-82	13.3		
	Brenda Hill	1981-85	13.3		

#### TIGERS' RECORD WHEN...

2	020-21	Under Coach Flo
At Home	5-8	82-48
On the Road	0-8	37-69
At a Neutral Site		21-18
When wearing white	5-9	82-45
When wearing blue "Auburn"	0-5	44-72
When wearing blue "Tigers"	0-1	0-1
When wearing orange		7-10
When wearing pink		7-7
Leading at the half		110-27
Trailing at the half		30-100
Tied at the half	0-1	0-8
Scores 100+ points	0-0	0-0
Scores 90-99 points	2-0	9-0
Scores 80-89 points		28-3
Scores 70-79 points		41-13
Scores 60-69 points		41-36
Scores fewer than 60 points		19-83
Holds opponent to 41-50 points		33-3
Holds opponent to 31-40 points		7-0
Holds opponent to under 30 points		2-0
Force 25 or more turnovers		54-11
Shoots 50% FG or better	1-1	36-4
Shoots 40-49% FG	2-3	69-37
Shoots 39.9% or under FG		34-94
Holds opponent under 30% FG		28-2
Shoots higher FG% than opponent		107-23
Shoots lower FG% than opponent		33-106
Shoots same FG% as opponent		0-4
Shoots higher FT% than opponent		61-50
Shoots lower FT% than opponent		76-82
Shoots same FT% as opponent		2-4
Out-rebounds opponent		88-39
Out-rebounded by opponent		48-95
Tied in rebounds		5-2
Versus ranked opponent	0-5	5-59
In overtime		6-5
Games decided by 3 points or less		15-18
Games decided by 4-5 points		14-18
Games decided by 6-10 points		33-34
Games decided by 11-20 points		39-40
Games decided by 21-30 points		23-17
Games decided by 30+ points		16-8
On Television/Digital		76-97
In November		35-16
In December		44-14
In January		18-51
In February		26-38
In March		14-15
-		

2020-21 Auburn Superlatives	
First Half	
Most points scored in the first quarter	28 vs. Gardner-Webb (12/1/20)
	49 vs. Gardner-Webb (12/1/20)
	17 at Houston (12/5/20)
	9 vs. USC Upstate (11/25/20)
	47 vs. South Carolina (2/4/21)
Worst FC 0/ in the first half	
Best Fu % by an opponent in the first nair	
Worst Fu % by an opponent in the πrst nair	
	29 at Arkansas (1/31/21)
	14 at Georgia (2/11/21)
	28 vs. South Carolina (2/4/21) & at Georgia (2/11/21)
Fewest rebounds by an opponent in the first half	10 vs. Samford (11/28/20)
Second Half	
Most points scored in the third quarter	25 vs. South Alabama (12/13/20)
	29 vs. Alabama (2/14/21)
	51 vs. Alabama (2/14/21)
Fewest points allowed in the second half	30 at Ole Miss (1/7/21) & vs. South Carolina (2/4/21)
Most points allowed in the second half	
	53 vs. Alabama (2/14/21)
	647 vs. Alabama (2/14/21)
Worst FG % by an opponent in the second half	
Most rebounds in the second half	27 vs. Gardner-Webb (12/1/20)
Fewest rebounds in the second half	9 vs. Alabama (2/14/21)
Most rehounds by an opponent in the second half	
	11, vs. USC Upstate (11/25/20)
·	•
Game Most points scored	97 vs. Gardner-Webb (12/1/20)
	43 at LSU (12/31/20)
	92 vs. Alabama (2/14/21)
	41 vs. USC Upstate (11/25/20)
Post EC 0/	
, ,,	
Most rebounds	50 at Arkansas (1/31/21)
Fewest rebounds	24 vs. Alabama (2/14/21)
Most rebounds by an opponent	54 at Georgia (2/11/21)
Fewest rebounds by an opponent	
Miscellaneous	
Miscellaneous Highest-scoring quarter	
Highest-scoring quarter	29, 4Q vs. Alabama (2/14/21)
Highest-scoring quarter	29, 4Q vs. Alabama (2/14/21) I (12/31/20); 3Q vs. Georgia (1/3/21); 1Q vs. South Carolina (2/4/21)
Highest-scoring quarter	
Highest-scoring quarter.  Lowest-scoring quarter.  Highest-scoring opponent quarter  Lowest-scoring opponent quarter.  Largest margin in a single quarter.  Largest margin of victory.  Smallest margin of victory  Largest margin of defeat.  Smallest margin of defeat  Largest halftime lead  Smallest halftime lead  Times tied at halftime.  Largest halftime deficit.  Smallest rebounding margin.	
Highest-scoring quarter.  Lowest-scoring quarter.  Highest-scoring opponent quarter.  Lowest-scoring opponent quarter.  Largest margin in a single quarter.  Largest margin of victory.  Smallest margin of victory.  Largest margin of defeat.  Smallest margin of defeat  Largest halftime lead.  Smallest halftime lead.  Times tied at halftime.  Largest halftime deficit.  Smallest rebounding margin.  Smallest rebounding margin.  Last time tied in rebounding.	
Highest-scoring quarter.  Lowest-scoring quarter.  Highest-scoring opponent quarter  Lowest-scoring opponent quarter.  Largest margin in a single quarter.  Largest margin of victory.  Smallest margin of victory.  Largest margin of defeat.  Smallest margin of defeat  Largest halftime lead.  Smallest halftime lead.  Times tied at halftime.  Largest halftime deficit.  Smallest rebounding margin.  Smallest rebounding margin.  Last time tied in rebounding.  Largest rebounding deficit.	
Highest-scoring quarter.  Lowest-scoring quarter.  Highest-scoring opponent quarter  Lowest-scoring opponent quarter.  Largest margin in a single quarter.  Largest margin of victory.  Smallest margin of victory.  Largest margin of defeat.  Smallest margin of defeat  Largest halftime lead.  Smallest halftime lead.  Times tied at halftime  Largest halftime deficit.  Smallest rebounding margin.  Last time tied in rebounding.  Largest rebounding deficit.  Smallest rebounding deficit.	

Game 22	Auburn vs. Arkansas	Feb. 25. 2021
Guille 22	Aubuili vai Alkaliaaa	1 CD: 43; 404

#### 2020-21 AUBURN WOMEN'S BASKETBALL

MISCELLANEOUS STATISTIC Double-Doubles Unique Thompson	Season 14	<b>Career</b> 56
<b>30+ Point Games</b> Honesty Scott-Grayson Unique Thompson	<b>Season</b> 1 0	Career 1 1
<b>20+ Point Games</b> Unique Thompson Honesty Scott-Grayson	<b>Season</b> 8 5	<b>Career</b> 23 5
<b>10+ Rebound Games</b> Unique Thompson Romi Levy Kiyae' White	<b>Season</b> 14 2 0	<b>Career</b> 65 2 1
10+ Assist Games	Season	Career
5+ Steal Games Unique Thompson Romi Levy Honesty Scott-Grayson 5+ Block Games Unique Thompson	Season 2 2 2 2 Season 0	Career 2 2 2 2 Career 1

GAMES LED AUBURN IN		
Scoring	Season	Career
Unique Thompson	10	35
Honesty Scott-Grayson	9	9
Aicha Coulibaly	1	1
Jala Jordan	1	1
Keya Patton	1	1
B 1 11	_	_

Assists	Season	Career
Honesty Scott-Grayson	6	6
Alaina Rice	5	5
Romi Levy	4	4
Kira Lowery	4	4
Unique Thompson	3	13
Morgan Robinson-Nwagwu	1	4
Aicha Coulibaly	1	1
Jala Jordan	1	1
Carsen McFadden	1	1
Annie Hughes	0	2
Sania Wells	0	2
Kiyae' White	0	2
(includes games where lead w	as shared)	

#### 2020-21 DOUBLE-DOUBLES

Unique Thompson vs. Samford (16 pts, 11 reb)
Unique Thompson vs. Gardner-Webb (21 pts, 12 reb)
Unique Thompson at Houston (26 pts, 23 reb)
Unique Thompson vs. S. Alabama (21 pts, 15 reb)
Unique Thompson vs. SFA (11 pts, 14 reb)
Unique Thompson vs. N. Florida (19 pts, 18 reb)
Unique Thompson vs. Belmont (20 pts, 23 reb)
Unique Thompson vs. Belmont (20 pts, 23 reb)
Unique Thompson at Florida (14 pts, 14 reb)
Unique Thompson vs. Kentucky (22 pts, 10 reb)
Unique Thompson at Alabama (10 pts, 10 reb)
Unique Thompson at Arkansas (18 pts, 19 reb)
Unique Thompson at Georgia (22 pts, 12 reb)
Unique Thompson at Mississippi St. (22 pts, 14 reb)

Last Time an Auburn Team	
	Auburn 119, Sam Houston State 54, in Auburn, Ala. (Dec. 5, 2008
	Auburn 102, Tennessee 96, SEC Tournament in Albany, Ga. (Mar. 6, 1987
	Auburn 119, Sam Houston State 54, in Auburn, Ala. (Dec. 5, 2008
Scored 100 points in a true road game	Auburn 103, Mercer 29, in Macon, Ga. (Feb. 23, 1987
Scored 110+ points	Auburn 119, Sam Houston State 54, in Auburn, Ala. (Dec. 5, 2008
	Mississippi State 92, Auburn 85 [OT] in Auburn, Ala. (Feb. 20, 2020
	Kentucky 91, Auburn 90 [20T], in Auburn, Ala. (Feb. 2, 1986
	Neve
	51 (2nd half) vs. Alabama in Auburn, Ala. (Feb. 14, 2021
	62 (2nd half) vs. Drake in New Orleans, La. (Dec. 21, 2016
	44 - vs. Georgia in Auburn, Ala. (Jan. 3, 2021
	Auburn 47, Missouri 45 [SEC] in Jacksonville, Fla. (March 3, 2016
	Georgia 63, Auburn 30, in Athens, Ga. (Jan. 28, 2016
	8 points (3rd quarter) at Mississippi State in Starkville, Miss. (Feb. 23, 2021
Scored less than 20 points in a 1st half	16 points vs. South Carolina in Auburn, Ala. (Feb. 4, 2021
Scored less than 20 points in a 2nd half	16 points at LSU in Baton Rouge, La. (Dec. 31, 2020
Had 35+ rebound margin	
	31 - vs. Mississippi State in Auburn, Ala. (Feb. 20, 2020
	41 - vs. Alabama State in Auburn, Ala. (Nov. 15, 2006
	3 - at Texas A&M in College Station, Texas (Feb. 23, 2020
Did not attempt a free throw	Neve
Made 20-24 free throws	20 - vs. South Alabama in Auburn, Ala. (Dec. 13, 2020
	Auburn 74, Dayton 72 [10T] in Estero, Fla. (Nov. 30, 2019
Dlayed a double evertime game	
Dlayed three or more evertimes	Neve
	28.1% (18-64) at Georgia in Athens, Ga. (Feb. 11, 2021 90.5% (19-of-21) at Arkansas in Fayetteville, Ark. (Jan. 31, 2021
Shot 90-99.9% from the free throw line (min. 10 attempts)	1000/ /1c of 10\ ar Toyon A CAA in Auburn Ale /lon 7, 2021
Shot 100% from the free throw line (min. 10 attempts)	
Shot 20-30% in a half	
	19.4% (7-of-36), 1st half vs. South Carolina in Auburn, Ala. (Feb. 4, 2021
	58.1% (25-of-43) vs. Tennessee (Jan. 20, 2005
	10-of-35 vs. Texas A&M in Auburn, Ala. (Jan. 28, 2021
	61 - vs. Stephen F. Austin in Auburn, Ala. (Dec. 17, 2007
	55 vs. Ole Miss in Auburn, Ala. (Jan. 23, 2020
Defeated a Top-25 opponent	Auburn 58, #25 Missouri 54, in Auburn, Ala. (Feb. 24, 2019
Defeated a Top-10 opponent	Auburn 66, #7 Kentucky 61, in Auburn, Ala. (Jan. 3, 2016
Defeated a Top-25 opponent on the road	Auburn 68, #16 Vanderbilt 62, in Nashville, Tenn. (Feb. 13, 2014
Last Time an Auburn Player	
Scored 25-29 points	25 - Honesty Scott-Grayson vs. Alabama in Auburn, Ala. (Feb. 14, 2021
Scored 30-34 points	
Scored 35 points	
	41 - Conswella Sparrow vs. South Alabama (Feb. 17, 1998
	19 - Unique Thompson at Arkansas in Fayetteville, Ark. (Jan. 31, 202
	5 - Honesty Scott-Grayson at Alabama in Tuscaloosa, Ala (Jan. 24, 202
Had F ctoals	

Made 8 three-point field goals 8 - Tiffany Krantz vs. Troy State in Auburn, Alà. (Nov. 21, 1997)

Attempted 10 three-point field goals 14 - Lauren Hansen vs. Drake in Estero, Fla. (Dec. 1, 2019)

Attempted 15 three-point field goals 16 - Brandy Montgomery at Marquette in Milwaukee, Wis. (Dec. 13, 2015)

#### 21 NCAA Tournaments • 3 Final Fours • 5 SEC Titles • 4 SEC Tournament Titles

#### SEC PRESEASON POLL (Media Vote) Order of Finish

- South Carolina
- Mississippi State 2.
- 3. Kentucky
- 4. Texas A&M
- 5. Arkansas
- 6. Tennessee
- 7. LSU
- 8. Georgia
- 9. Alabama
- 10. Florida
- Missouri 11.
- 12. Vanderbilt
- Auburn 13.
- 14. Ole Miss

#### Player of the Year

Rhyne Howard, Kentucky

#### All-SEC Team

Unique Thompson, Auburn Rhyne Howard, Kentucky Rickea Jackson, Mississippi State Aliyah Boston, South Carolina Rennia Davis, Tennessee N'dea Jones, Texas A&M

#### SEC PRESEASON POLL (Coaches' Vote) Order of Finish

- South Carolina
- Kentucky 2.
- 3. Texas A&M
- 4. Arkansas
- 5. Mississippi State
- 6. Tennessee
- 7. LSU
- 8. Alabama 9.
- Georgia 10. Missouri
- Ole Miss 11.
- 12. Florida
- Vanderbilt 13.
- Auburn

#### Player of the Year

Rhyne Howard, Kentucky

#### **All-SEC First Team**

Chelsea Dungee, Arkansas Unique Thompson, Auburn Rhyne Howard, Kentucky Khayla Pointer, LSU Rickea Jackson, Mississippi State Aliyah Boston, South Carolina Rennia Davis, Tennessee N'dea Jones, Texas A&M

#### **All-SEC Second Team**

Jasmine Walker, Alabama Destiny Slocum, Arkansas Lavender Briggs, Florida Shakira Austin, Ole Miss Jessika Carter, Mississippi State Aijha Blackwell, Missouri Zia Cooke, South Carolina Kayla Wells, Texas A&M

ALL 21 NCAA T	ournaments • 3 Final Fours • 5 SEC Titles • 4 SEC Tournament Titles
Had a devible devible	Unique Thermacon (22 mts / 52 msh) at Mississippi State in Stanbuille Miss (Feb. 22 2005)
	Unique Thompson (22 pts/42 reb) at Mississippi State in Starkville, Miss. (Feb. 23, 2021) 
	Unique Thompson: 14/14 at Florida, 22/10 vs. Kentucky, 10/10 at Alabama (Jan. 17-24, 2021)
Had 13 consecutive double-doubles	
Had 18 consecutive double-doubles (AU reco	ord)Lauretta Freeman: First vs. Furman, Last vs. Oral Roberts (Dec. 29, 1992-Feb. 23, 1993)
Had a double-double at halftime	
Two players had a double-double	Unique Thompson (14 p/13 r) & Janiah McKay (16 p/10 a) vs. Grambling State (Nov. 6, 2018)
Recorded a double-double with points and a	ssists
Scored 20 points & had 20 rebounds	
Had a triple-double	
Two or more players scored 20 points	Scott-Grayson (24) & Thompson (22) at Mississippi State in Starkville, Miss. (Feb. 23, 2021)
Two players scored 30 points	Laticia Morris (33) & Tara Williams (30) vs. South Alabama (Jan. 14, 1997)
Had 2 straight 25 point games	
	at Georgia in Athens, Ga. (Jan. 28, 2016)
Five players scored in double figures	Thompson (19), Hughes (17), Scott-Grayson (16), Levy (12), Jordan (11) vs. N. Florida (Dec. 17, 2020)
Six players scored in double figures	. McKay/Benton (16), Primm (15), Thompson (14), Alexander/Jones (13) vs. Grambling (Nov. 6, 2018)
Seven players scored in double figures	
	R. Hobbs (13 pts.), Hilliard (13 pts.) & S. Hobbs (10 pts.) vs. Sam Houston State (Dec. 5, 2008)
	Unique Thompson (13) and Daisa Alexander (10) vs. Ole Miss in Auburn, Ala. (Jan. 23, 2020)
	J. Greenleaf (12 rebs.), D.Bonner (12 rebs.) & W. Boddie (10 rebs.) vs. Oakland (Nov. 21, 2007)
Played every minute	Jordan Greenleaf (40 mins.) vs. Florida in Duluth, Ga. [SEC] (Mar. 4, 2010)
Played 40 or more minutes in OT game	Unique Thompson (43 mins.) vs. Georgia in Auburn, Ala. (Feb. 3, 2019)
Attempted a slam dunk	Hasina Muhammad vs. St. John's in Auburn, Ala. (Dec. 6, 2013)
Made a shot from half-court or beyond	Brooke Moore (end 2nd quarter) vs. Alabama Śtate in Auburn, Ala. (Dec. 29, 2018)
Last Time an Auburn Opponent	
	Ole Miss - 27.4% (17-of-62) in Auburn, Ala. (Jan. 23, 2020)
	Florida - 61.5% (32-of-52) in Auburn, Ala. (Jan. 9, 2020)
Scored 90 points	Alabama 92, Auburn 78, in Auburn, Ala. (Feb. 14, 2021)
Scored IUU points	
	Tuskegee 105, Auburn 98 (20T) (Feb. 12, 1979)
	Never
Secret less than 5 points in a quarter	2 - Georgia (54-31) in Athens, Ga. (Feb. 11, 2021) 2 - USC Upstate (1st quarter) in Auburn, Ala. (Nov. 25, 2020)
	9 - Arkansas (1st quarter) in Fayetteville, Ark. (Jan. 31, 2021)
	s
	31 - Missouri (4th quarter) in Auburn, Ala. (Feb. 7, 2021)
Scored less than 10 points in a half	9 - USC Upstate (1st half) in Auburn, Ala. (Nov. 25, 2020)
Scored less than 20 points in a 1st half	19 - LSU in Baton Rouge, La. (Dec. 31, 2020)
	19 - Florida in Auburn, Ala. (Dec. 31, 2017)
Had 50 rebounds	56 - Alabama in Auburn, Ala. (Feb. 20, 2017)
	25 - Alabama in Auburn, Ala. (Feb. 14, 2021)
Had 25-29 turnovers	
Had 30-34 turnovers	
	35 - ULM in Auburn, Ala. (Nov. 27, 2017)
	21 - Belmont in Auburn, Ala. (Dec. 20, 2020)
Had 10 blocks	
	LSU (0-6) in Baton Rouge, La. (Feb. 1, 2016)
Scored 44-F0 points in a game	
Scored 31-40 points in a game	
Last Time an Opposing Player	
Scored 30+ points (non-conference)	35 - Ajah Wayne of Old Dominion in Auburn, Ala. (Nov. 14, 2019)
Scored 30+ points (SEC)	41 - Jasmine Walker of Alabama in Auburn, Ala. (Feb. 14, 2021)
	41 - Jasmine Walker of Alabama in Auburn, Ala. (Feb. 14, 2021)
	41 - Jasmine Walker of Alabama in Auburn, Ala. (Feb. 14, 2021)
	27- Jantel Lavender (9-27) of Ohio State (Nov. 23, 2008)
	Jazmine Walker (41) & Ariyah Copeland (21) of Alabama in Auburn, Ala. (Feb. 14, 2021)
	by LSU in Baton Rouge, Chatman (22 pts), Johnson (21 pts) & Lowery (20 pts) (Jan. 12, 1991)
	Williams (19), Dickson/Troup (13), Blackwell/Frank (12) of Missouri in Auburn, Ala. (Feb. 7, 2021)
	Williams (10), Lewis (13), Bonds (18), Peoples (10), Miller (12), Svete (12) of Florida (Jan. 26, 2014)
	J. Walker (41 pts/15 reb) & A. Copeland (21 pts/11 reb) of Alabama in Auburn, Ala. (Feb. 14, 2021)
	ssists
	J. Walker (41 pts/15 reb) & A. Copeland (21 pts/11 reb) of Alabama in Auburn, Ala. (Feb. 14, 2021)
	Never
Had 5 steals	5 - N'dea Jones of Texas A&M in Auburn, Ala (Jan. 28, 2021)
Made 15 field goals	15 - Chamique Holdsclaw (15-21) of Tennessee (Feb. 1, 1998)
Made 10 3-point field goals	11 - Morgan Eye (11-18) of Missouri in Columbia, Mo. (Jan. 6, 2013)

#### 2020-21 Auburn Individual Highs...

#### First Half

Points	20, Honesty Scott-Grayson vs. Missouri (2/7/21)
Field Goals Made	7, Unique Thompson vs. Gardner-Webb (12/1/20)
Field Goal Attempts	16, Unique Thompson at Georgia (2/11/21)
3-Point Field Goals Made	4, Honesty Scott-Grayson vs. Missouri (2/7/21)
3-Point Field Goal Attempts	
Free Throws Made	5, Honesty Scott-Grayson vs. Belmont (12/20/20)
Free Throws Attempted	7, Honesty Scott-Grayson vs. Belmont (12/20/20)
Rebounds	
Assists	4, Romi Levy vs. Kentucky (1/21/21)
Blocked Shots	2, 3x; last, Unique Thompson vs. Kentucky (1/21/21)
Steals	4, Romi Levy at LSU (12/31/20)

#### Second Half

Points
Field Goals Made
Field Goal Attempts13, Unique Thompson at Mississippi State (2/23/21)
3-Point Field Goals Made3, Honesty Scott-Grayson at Ole Miss (1/7/21)
3-Point Field Goal Attempts 4, 4x; A. Rice/H. Scott-Grayson vs. Texas A&M (1/28/21)
Free Throws Made9, Unique Thompson vs. South Alabama (12/13/20)
Free Throws Attempted
Rebounds15, Unique Thompson at Houston (12/5/20)
Assists4, 2x; last, Honesty Scott-Grayson at Alabama (1/24/21)
Blocked Shots
Steals

#### Game

Points30, Honesty Scott-Grayson vs. Missouri (2/7/21)
Field Goals Made10, 2x; last, Honesty Scott-Grayson vs. Missouri (2/7/21)
Field Goal Attempts25, Unique Thompson at Georgia (2/11/21)
3-Point Field Goals Made4, 3x; Honesty Scott-Grayson vs. Missouri (2/7/21)
3-Point Field Goal Attempts8, 2x; Honesty Scott-Grayson vs. Texas A&M (1/28/21)
Free Throws Made9, Unique Thompson vs. South Alabama (12/13/20)
Free Throws Attempted11, Unique Thompson at Georgia (2/11/21)
Rebounds23, Unique Thompson at Houston (12/5/20) & vs. Belmont (12/20/20)
Assists
Blocked Shots3, Jala Jordan vs. South Alabama (12/13/20)
Steals6, Romi Levy vs. Georgia (1/3/21)

#### 2020-21 Auburn Team Highs...

#### First Half

Points	
Field Goals Made	19 vs. Gardner-Webb (12/1/20)
Field Goal Attempts	
3-Point Field Goals Made	7 vs. North Florida (12/17/20)
3-Point Field Goal Attempts	21 vs. Texas A&M (1/28/21
Free Throws Made	11 vs. Gardner-Webb (12/1/20)
Free Throws Attempted	16 vs. Gardner-Webb (12/1/20)
Rebounds	27 at Houston (12/5/20) & vs. North Florida (12/17/20)
Assists	9 vs. Samford (11/28/20) & vs. Gardner-Webb (12/1/20)
Blocked Shots	
Steals	12 at Georgia (2/11/21)

#### Second Half

Points	50 vs. North Florida (12/17/20)
Field Goals Made	
Field Goal Attempts	
3-Point Field Goals Made	5 at Ole Miss (1/7/21) & vs. Texas A&M (1/28/21)
3-Point Field Goal Attempts.	14 vs. Texas A&M (1/28/21)
Free Throws Made	17 vs. South Alabama (12/13/20)
Free Throws Attempted	21 vs. South Alabama (12/13/20)
Rebounds	27 vs. Gardner-Webb (12/1/20)
Assists	
Blocked Shots	
Steals	

#### Game

Points	97 vs. Gardner-Webb (12/1/20)
Field Goals Made	39 vs. Gardner-Webb (12/1/20)
Field Goal Attempts	80 vs. North Florida (12/17/20)
3-Point Field Goals Made	11 vs. North Florida (12/17/20)
3-Point Field Goal Attempts	35 vs. Texas A&M (1/28/21)
Free Throws Made	20 vs. South Alabama (12/13/20)
Free Throws Attempted	29 vs. Gardner-Webb (12/1/20)
Rebounds	50 at Arkansas (1/31/21)
Assists	19 vs. USC Upstate (11/25/20)
Blocked Shots	5 vs. Stephen F. Austin (12/16/20)
Steals16 vs. Gardner-Webb (12/1/20), vs. North	Florida (12/17/20), at Georgia (2/11/21)
Turnovers Forced	28 at Georgia (2/11/21)

#### **Specialty Statistics (Auburn-Opponent)**

Opponent	Points in the Paint	Points off Turnovers	2nd-Chance Points	Fast-Break Points	Bench Points
USC Upstate	42-6	21-7	15-2	8-0	<b>51</b> -23
Samford	28-28	22-16	15-5	11-5	24-1
Gardner-Webb	<b>62</b> -18	25-14	<b>20</b> -18	14-7	43-24
at Houston	34-30	19-21	19-9	7-6	29-25
South Alabama	24-28	15-14	16-12	14-10	22-10
Stephen F. Austin	28-30	18-18	7-7	10-5	12-17
North Florida	40-38	<b>26</b> -17	19-4	15-12	29-13
Belmont	30-34	15-31	9-14	6-8	12-19
at LSU	22-30	7-22	12-16	6-12	19-25
Georgia	30-42	14- <b>26</b>	4-15	12-14	14-32
at Ole Miss	16-26	17-14	4-8	6-3	10-18
at Florida	24-28	20-14	2-5	15-14	5-12
Kentucky	38-28	16-17	12-6	10-10	27-27
at Alabama	30-36	16-19	12-9	13-9	20-0
Texas A&M	26-46	13-22	7-14	8-4	6-25
at Arkansas	32-28	14-12	<b>20</b> -5	6-8	8-16
South Carolina	28-44	11-5	6-16	0-9	12-25
Missouri	36- <b>48</b>	14-16	7-7	13-9	14-27
at Georgia	24-24	21-16	9-11	10-13	10-28
Alabama	44-30	13-2	17-9	13-8	20-12
at Mississippi State	34- <b>48</b>	19-22	6- <b>23</b>	20-22	10-19

#### **Lead-Deficit Comparison**

Opponent	Largest Lead	Largest Deficit	Lead Changes	Ties	Result
USC Upstate	43 (4th, 0:26)		0	0	W, 82-41
Samford	16 (3rd, 9:03)	3 (1st, 9:01)	3	1	W, 66-64
Gardner-Webb	36 (4th, 0:19)	3 (1st, 9:25)	1	0	W, 97-61
at Houston		17 (2nd, 3:53)	0	0	L, 61-71
South Alabama	12 (4th, 1:01)	12 (2nd, 6:04)	2	1	W, 74-66
Stephen F. Austin	7 (1st, 1:57)	13 (4th, 0:16)	3	7	L, 54-67
North Florida	17 (2nd, 9:05)	8 (1st, 7:09)	3	2	W, 94-81
Belmont	2 (1st, 9:16)	21 (4th, 0:23)	3	4	L, 57-78
at LSU	13 (3rd, 7:14)	13 (4th, 1:54)	2	2	L, 43-56
Georgia		37 (3rd, 1:43)	0	1	L, 44-76
at Ole Miss		13 (3rd, 5:49)	0	0	L, 58-62
at Florida		18 (3rd, 5:39)	0	0	L, 54-68
Kentucky	2 (1st, 6:02)	14 (3rd, 5:41)	8	3	L, 71-76
at Alabama		14 (3rd, 4:31)	0	0	L, 55-67
Texas A&M	1 (1st, 7:23)	15 (4th, 5:43)	4	3	L, 69-84
at Arkansas	13 (2nd, 7:44)	14 (4th, 5:17)	5	2	L, 67-77
South Carolina		32 (4th, 8:15)	0	0	L, 58-77
Missouri	1 (1st, 9:27)	19 (3rd, 5:47)	6	1	L, 75-85
at Georgia	4 (1st, 8:55)	23 (4th, 7:35)	3	0	L, 54-74
Alabama		20 (2nd, 7:00)	0	0	L, 78-92
at Mississippi State	10 (2nd, 3:49)	15 (4th, 0:26)	5	7	L, 68-81

#### Scoring Breakdown

(Percentage of total points in parentheses)

Opponent	Front Court	Back Court	Sr.	Jr.	So.	Fr.	Starters	Bench
USC Upstate	44	38	16	14	24	12	31	51
Samford	34	32	16	21	19	10	42	24
Gardner-Webb	51	46	21	19	35	22	54	43
at Houston	39	22	26	18	17	0	32	29
South Alabama	35	39	21	10	32	11	52	22
Stephen F. Austin	23	31	11	2	37	4	42	12
North Florida	44	50	19	2	59	14	65	29
Belmont	24	33	20	0	33	4	45	12
at LSU	25	18	-	5	18	20	24	19
Georgia	18	26	-	15	26	6	30	14
at Ole Miss	21	37	-	6	35	17	48	10
at Florida	16	38	14	0	38	2	49	5
Kentucky	45	26	22	3	34	12	44	27
at Alabama	26	29	10	12	25	8	35	20
Texas A&M	30	39	18	5	34	12	63	6
at Arkansas	30	37	18	14	23	12	59	8
South Carolina	23	35	10	6	29	13	46	12
Missouri	25	50	14	16	34	11	61	14
at Georgia	32	22	22	8	14	10	44	10
Alabama	37	41	24	12	29	13	58	20
at Mississippi State	31	37	22	4	33	9	58	10

#### **Comparison Statistics (Auburn/Opponent)**

Opponent	1st	2nd	Score	Mar	Total FG	FG Pct	3-Pointers	3FG Pct	Free Throws	FT Pct	Reb.	Mar	Assist	TO	Bk	Stl	Fouls
USC Upstate	40-9	42-32	82-41	+41	30-65/14-49	.462/.286	8-20/7-21	.400/.333	14-17/6-6	.824/1.000	45/26	+19	19/13	14/25	1/0	13/9	7/19
Samford	38-26	28-38	66-64	+2	22-60/25-48	.367/.521	7-25/8-22	.280/.364	15-23/6-10	.652/.600	33/32	+1	11/14	12/21	1/2	14/7	14/19
Gardner-Webb	49-28	48-33	97-61	+36	39-73/20-68	.534/.294	2-11/9-37	.182/.243	12-17/17-29	.706/.586	47/41	+6	16/11	11/24	3/2	16/7	17/23
at Houston	17-34	44-37	61-71	(10)	22-61/26-64	.361/.406	2-12/10-30	.333/.167	15-20/9-12	.750/.750	45/34	+11	9/18	23/17	4/1	10/11	18/21
South Alabama	28-34	46-32	74-66	+8	23-65/21-56	.356/.375	8-22/7-19	.364/.368	20-26/17-27	.769/.630	44/37	+7	10/11	16/21	3/5	12/15	20/21
Stephen F. Austin	27-27	27-40	54-67	(13)	19-56/22-54	.339/.407	2-15/7-25	.133/.280	14-23/16-21	.609/.762	34/43	(9)	7/12	19/24	5/2	14/7	23/21
North Florida	44-32	50-47	94-81	+13	34-80/32-65	.425/.492	11-28/10-31	.393/.323	15-18/7-8	.833/.875	48/34	+14	16/17	15/22	3/0	16/8	16/18
Belmont	28-45	29-33	57-78	(21)	22-60/30-62	.367/.484	3-17/11-22	.176/.500	10-17/7-11	.588/.636	47/30	+17	13/18	27/16	1/0	8/21	12/19
at LSU	27-19	16-37	43-56	(13)	17-60/21-60	.283/.350	3-18/0-9	.167/.000	6-8/14-15	.750/.933	39/43	(4)	7/10	24/19	4/3	10/11	18/13
Georgia	23-43	21-33	44-76	(32)	16-52/31-62	.308/.500	1-11/5-14	.091/357	9-13/11-18	.611/.692	27/43	(16)	2/18	27/22	2/6	12/13	13/16
at Ole Miss	23-32	35-30	58-62	(4)	23-55/22-49	.418/.375	6-21/5-12	.286/.417	6-8/13-18	.750/.722	28/34	(6)	18/19	17/19	0/4	12/10	15/11
at Florida	21-35	33-33	54-68	(14)	19-68/25-59	.279/.424	4-23/7-22	.174/.318	12-15/11-14	.800/.786	44/41	+3	10/12	14/12	3/1	8/9	12/16
Kentucky	32-40	39-36	71-76	(5)	27-68/28-59	.397/.475	5-19/10-28	.263/.357	12-16/10-15	.750/.667	41/38	+3	13/20	14/15	2/2	7/9	15/14
at Alabama	22-31	33-36	55-67	(12)	22-62/26-56	.355/.464	4-19/7-21	.211/.333	7-8/8-10	.875/.800	38/33	+5	13/16	15/14	2/2	11/5	15/9
Texas A&M	27-33	42-51	69-84	(15)	26-63/31-60	.413/.517	10-35/8-18	.286/.444	7-8/14-18	.875/.778	28/41	(13)	15/15	14/16	0/1	9/8	19/14
at Arkansas	28-33	39-44	67-77	(10)	23-67/26-59	.343/.441	2-14/11-32	.143/.344	19-21/14-18	.905/.778	50/30	+20	8/17	13/9	0/2	6/5	18/19
South Carolina	18-47	40-30	58-77	(19)	23-66/31-63	.348/.492	7-15/6-12	.467/.500	5-10/9-14	.500/.643	29/51	(22)	11/15	9/17	3/6	7/4	15/12
Missouri	42-45	33-40	75-85	(10)	27-57/34-61	.474/.557	5-13/9-17	.385/.529	16-21/8-12	.762/.667	27/35	(8)	11/20	10/13	3/1	7/7	12/18
at Georgia	27-38	27-36	54-74	(20)	18-64/27-58	.281/.466	2-11/10-23	.182/.435	16-21/10-16	.762/.625	31/54	(23)	9/20	14/28	1/10	16/7	13/17
Alabama	27-39	51-53	78-92	(14)	32-63/30-59	.508/.508	6-15/15-28	.400/.536	8-11/17-22	.727/.773	24/40	(16)	18/25	7/13	3/1	7/3	20/11
at Mississippi St.	42-36	26-45	68-81	(13)	25-66/32-69	.379/.464	3-10/6-20	.300/.300	15-22/11-18	.682/.611	40/46	(6)	12/20	14/15	2/9	12/4	15/19

#### Game-by-Game Leaders

	Points	Rebounds	Assists	Steals	Blocked Shots
USC Upstate	16-Thompson/Jordan	7-Unique Thompson	5-Alaina Rice	4-M. Robinson-Nwagwu	1-Aicha Coulibaly
Samford	16-Unique Thompson	11-Unique Thompson	4-Kira Lowery	5-Unique Thompson	1-Jala Jordan
Gardner-Webb	21-Unique Thompson	12-Unique Thompson	4-Jala Jordan	5-Honesty Scott-Grayson	2-Romi Levy
at Houston	26-Unique Thompson	23-Unique Thompson	2-Thompson/Coulibaly	2-(four players)	2-Romi Levy
South Alabama	21-Unique Thompson	14-Unique Thompson	3-Levy/McFadden	5-Unique Thompson	3-Jala Jordan
Stephen F. Austin	16-Honesty Scott-Grayson	14-Unique Thompson	2-Honesty Scott-Grayson	4-Unique Thompson	2-Unique Thompson
North Florida	19-Unique Thompson	18-Unique Thompson	5-Kira Lowery	3-(three players)	2-Unique Thompson
Belmont	20-Unique Thompson	23-Unique Thompson	4-Honesty Scott-Grayson	3-Honesty Scott-Grayson	1-Annie Hughes
at LSU	12-Aicha Coulibaly	11-Romi Levy	2-(three players)	5-Romi Levy	1-(four players)
Georgia	12-Keya Patton	4-Rice/Scott-Grayson	1-Scott-Grayson/Lowery	6-Romi Levy	1-Jordan/Coulibaly
at Ole Miss	23-Honesty Scott-Grayson	5-Honesty Scott-Grayson	6-M. Robinson-Nwagwu	3-Scott-Grayon/RobNw.	(none)
at Florida	18-Honesty Scott-Grayson	14-Unique Thompson	4-Unique Thompson	2-Thompson/Scott-Grayson	1 2-Aicha Coulibaly
Kentucky	22-Unique Thompson	10-Unique Thompson	7-Romi Levy	3-Honesty Scott-Grayson	2-Unique Thompson
at Alabama	17-Honesty Scott-Grayson	10-Unique Thompson	4-Honesty Scott-Grayson	5-Honesty Scott-Grayson	1-Jordan/Hughes
Texas A&M	21-Honesty Scott-Grayson	7-Unique Thompson	5-Alaina Rice	3-Thompson/Scott-Grayson	n (none)
at Arkansas	18-Unique Thompson	19-Unique Thompson	3-Honesty Scott-Grayson	2-Patton/Lowery	(none)
South Carolina	15-Honesty Scott-Grayson	8-Unique Thompson	3-Romi Levy	3-Unique Thompson	1-(three players)
Missouri	30-Honesty Scott-Grayson	13-Unique Thompson	3-Unique Thompson	2-Thompson/Scott-Grayson	n 1-(three players)
at Georgia	22-Unique Thompson	12-Unique Thompson	4-Kira Lowery	4-Unique Thompson	1-Unique Thompson
Alabama	25-Honesty Scott-Grayson	6-Unique Thompson	9-Alaina Rice	2-Patton/Scott-Grayson 1-(three players)	
at Mississippi State	24-Honesty Scott-Grayson	14-Unique Thompson	3-Alaina Rice	4-Thompson/Coulibaly	1-Levy/Coulibaly

#### 2020-21 Starting Lineups

	Point Guard (1)	Wing (2)	Wing (3)	Wing (4)	Post (5)
USC Upstate	Kira Lowery	Annie Hughes	Honesty Scott-Grayson	Aicha Coulibaly	Unique Thompson
Samford	Kira Lowery	Annie Hughes	Honesty Scott-Grayson	Aicha Coulibaly	Unique Thompson
Gardner-Webb	Kira Lowery	Annie Hughes	Honesty Scott-Grayson	Aicha Coulibaly	Unique Thompson
at Houston	Kira Lowery	Romi Levy	Honesty Scott-Grayson	Aicha Coulibaly	Unique Thompson
South Alabama	Kira Lowery	Annie Hughes	Honesty Scott-Grayson	Jala Jordan	Unique Thompson
Stephen F. Austin	Kira Lowery	Annie Hughes	Honesty Scott-Grayson	Jala Jordan	Unique Thompson
North Florida	Kira Lowery	Annie Hughes	Honesty Scott-Grayson	Jala Jordan	Unique Thompson
Belmont	Kira Lowery	Annie Hughes	Honesty Scott-Grayson	Jala Jordan	Unique Thompson
at LSU	Alaina Rice	Sania Wells	Honesty Scott-Grayson	Romi Levy	Jala Jordan
Georgia	Alaina Rice	Keya Patton	Honesty Scott-Grayson	Romi Levy	Jala Jordan
at Ole Miss	Alaina Rice	Keya Patton	Honesty Scott-Grayson	Romi Levy	Jala Jordan
at Florida	M.Robinson-Nwagwu	Annie Hughes	Honesty Scott-Grayson	Romi Levy	Unique Thompson
Kentucky	M.Robinson-Nwagwu	Annie Hughes	Honesty Scott-Grayson	Romi Levy	Unique Thompson
at Alabama	M.Robinson-Nwagwu	Annie Hughes	Honesty Scott-Grayson	Romi Levy	Unique Thompson
Texas A&M	Alaina Rice	Keya Patton	Honesty Scott-Grayson	Romi Levy	Unique Thompson
at Arkansas	Alaina Rice	Keya Patton	Honesty Scott-Grayson	Romi Levy	Unique Thompson
South Carolina	Alaina Rice	Keya Patton	Honesty Scott-Grayson	Romi Levy	Unique Thompson
Missouri	Alaina Rice	Keya Patton	Honesty Scott-Grayson	Romi Levy	Unique Thompson
at Georgia	Kira Lowery	Keya Patton	Honesty Scott-Grayson	Romi Levy	Unique Thompson
Alabama	Alaina Rice	Keya Patton	Honesty Scott-Grayson	Romi Levy	Unique Thompson
at Mississippi State	Alaina Rice	Alycia Reese	Honesty Scott-Grayson	Romi Levy	Unique Thompson

#### **Record by Starting Lineup**

Lowery, Hughes, Scott-Grayson, Coulibaly,
Thompson 3-0 (1.000)
Lowery, Levy, Scott-Grayson, Coulibaly, Thomp-
son 0-1 (.000)
Lowery, Hughes, Scott-Grayson, Jordan, Thomp-
son 3-1 (.750)
Rice, Wells, Scott-Grayson, Levy, Jordan
0-1(.000)
Rice, Patton, Scott-Grayson, Levy, Jordan
0-2 (.000)
Robinson-Nwagwu, Hughes, Scott-Grayson,
Levy, Thompson0-3 (.000)
Rice, Patton, Scott-Grayson, Levy, Thompson
0-5 (.000)
Lowery, Patton, Scott-Grayson, Levy, Thompson
0-1(.000)
Lowery, Reese, Scott-Grayson, Levy, Thompson
0.1(000)



## Terri

## **WILLIAMS-FLOURNOY**

Head Coach

Ninth Season at Auburn • 17th as a Head Coach • 29th Season in coaching

Hampton, Va. • Penn State, 1991

- Has taken her teams to postseason appearances in nine of the last 12 years, including six NCAA
   Tournament appearances
- Has had seven players selected to All-SEC teams
- Auburn has forced an average of 20.0+ turnovers per game under Coach Flo
- Led Auburn to the postseason in five of eight seasons, advancing to WNIT Quarterfinals in 2013 and Third Round in 2014, along with NCAA Tournament in 2016, 2017 and 2019
- Won her 100th game at Auburn on Feb. 8, 2018, defeating LSU 70-62
- Picked up her 200th career head coaching victory Dec. 5, 2015 at home vs. East Carolina
- Won 250th career game at Xavier (La.) on Nov. 28, 2018
- Recorded her 400th career win as a collegiate coach in Auburn's 68-58 win over Hofstra on Dec. 9, 2012
- Won her 500th game as a collegiate coach with victory over Louisiana-Lafayette on Nov. 25,

#### 2018

- Picked up first SEC win in 50-47 win over #23 Arkansas in 2013
- Earned second win over ranked opponent at Auburn and snapped 21-game skid to #16 Vanderbilt with 68-62 win in Nashville on Feb. 13, 2014
- Picked up first top-10 win with a 66-61 victory over #7 Kentucky on Jan. 3, 2016
- Has 283 wins as a head coach and 251 as an assistant for a .603 winning percentage over 29
  years as a collegiate coach
- Has been part of six conference championships and 21 post-season appearances as an assistant and head coach
- 2010 Black Coaches Association Coach of the Year
- Served as an assistant coach for Team USA that won a gold medal at the 2011 World University Games in Shenzhen. China
- Coached teams to 15 NCAA Tournament appearances, nine as an assistant and six as a head coach
- Has coached 25 players that have gone on to the professional ranks, including seven in the
- As an assistant, helped coach Georgia to an NCAA Final Four appearance and two NCAA Elite Eight appearances
- Coached three Georgetown players to three all-conference honors and one All-America award
- Has a 622-390 record in 33 seasons as a head coach, assistant coach and player
- Helped coach Georgetown to a Big East title in 1992
- As an assistant coach at Southwest Missouri State, helped the team to two straight NCAA
   Tournaments and two consecutive Missouri Valley Conference Tournament titles

All-time record as player and coach:	622-390 (.615)	33 seasons
Record as collegiate player:	88-36 (.709)	4 seasons
Record as collegiate coach:	534-354 (.602)	29 seasons
Record as collegiate assistant coach:	251-117 (.683)	12 seasons
Record as collegiate head coach:	283-239 (.543)	17 seasons
Record as Auburn head coach:	140-135 (.511)	9 seasons

#### Williams-Flournoy Year-by-Year

Year	Record	Conf.	Other Information
1987-88	20-13	11-7	NCAA Second Round
1988-89	14-14	12-6	
1989-90	25-7	15-3	NCAA Second Round
1990-91	29-2	17-1	NCAA Second Round
Georgetov	vn, Assista	nt Coach (1992-9	6)
<u>Year</u>	Record	Conf.	Other Information
1992-93	23-7	15-3	Big East Champions

IEai	necolu	COIII.	Other illioillation
1992-93	23-7	15-3	Big East Champions
			NCAA Sweet 16
1993-94	12-15	6-12	
1994-95	11-17	6-12	
1995-96	12-15	7-11	

Georgia, Assistant Coach (1996-2002)									
Year	Record	Conf.	Other Information						
1996-97	25-6	11-1	SEC Champions						
			NCAA Elite Eight						
1997-98	17-11	8-6	NCAA First Round						
1998-99	27-7	9-5	NCAA Final Four						
1999-2000	32-4	13-1	SEC Champions						
			NCAA Elite Eight						
2000-01	27-6	11-3	SEC Tournament Champions						
			NCAA Second Round						
2001 02	10 11		NCAA EL A D I						

Southwest Missouri State, Assistant Coach (2002-04)									
<u>Year</u>	Record	Conf.	Other Information						
2002-03	18-13	11-7	MVC Tournament Champions						
			NCAA First Round						
2003-04	28-4	16-2	Missouri Valley Champions						
			MVC Tournament Champions						

C	1116		
Year	<b>vn, неаа С</b> Record	oach (2004-12) Conf.	Other Information
2004-05	12-16	7-9	
2005-06	10-17	3-13	
2006-07	13-16	3-13	
2007-08	15-14	5-11	
2008-09	20-14	7-9	WNIT Quarterfinals
2009-10	26-7	13-3	NCAA Second Round
2010-11	24-11	9-7	NCAA Sweet 16
2011-12	23-9	11-5	NCAA Second Round
Auburn, H	ead Coach	(2012-present)	
<u>Year</u>	Record	Conf.	Other Information
2012-13	19-15	5-11	WNIT Quarterfinals
2013-14	19-15	7-9	WNIT Third Round

Vaar	Dosovel	Conf	Oth or Information
<u>Year</u>	Record	Conf.	Other Information
2012-13	19-15	5-11	WNIT Quarterfinals
2013-14	19-15	7-9	WNIT Third Round
2014-15	13-18	3-13	
2015-16	20-13	8-8	NCAA Second Round
2016-17	17-15	7-9	NCAA First Round
2017-18	14-15	5-11	
2018-19	22-10	9-7	NCAA First Round
2019-20	11-18	4-12	
2020-21	5-16	0-13	



## REESE



Junior • Guard • 5-9

Columbus, Ga.

Carver HS | Chattahoochee Valley CC (Ala.)

- First Auburn start at Mississippi State (2/23)
- Hit a pair of 3-pointers and played 17 minutes vs. Alabama (2/14)
- Scored season-best 10 points on 4-6 shooting, hit Auburn's only two 3-pointers at Houston (12/5)
- Hit four free throws, had one rebound in Auburn debut vs. USC Upstate (11/25)
- Signed with Auburn in the spring of 2020
- Played two seasons at CVCC in Phenix City; appeared in all 24 games as a sophomore in 2019-20; first-team all-conference selection
- Led CVCC with 12.8 points along with 3.8 rebounds, 1.6 assists, 1.5 steals per game in 2019-20
- All-state selection at Carver HS as a junior in 2017; led team to state runner-up finish
- Has a 3-year-old son, Andrew

at Tennessee

Opponent	Start	Min.	FG-A	3PT-A	FT-A	0-D-T	PF	Ast.	TO	Blk.	St.	Pts.
USC UPSTATE		4	0-1	0-1	4-4	0-1-1	1	0	0	0	0	4
SAMFORD						DNP						
GARDNER-WEBB		9	1-1	0-0	0-0	0-0-0	0	0	1	0	0	2
at Houston		16	4-6	2-3	0-0	0-1-1	0	1	1	0	1	10
SOUTH ALABAMA						DNP						
STEPHEN F. AUSTIN						DNP						
NORTH FLORIDA						DNP						
BELMONT						DNP						
at LSU		8	0-0	0-0	2-2	0-1-1	0	0	0	0	0	2
GEORGIA		5	0-0	0-0	0-0	0-0-0	0	0	0	0	0	0
at Ole Miss		4	0-2	0-2	0-0	0-0-0	0	1	0	0	0	0
at Florida						DNP						
KENTUCKY		21	1-4	1-4	0-0	1-3-4	1	0	2	0	0	3
at Alabama		19	1-6	1-5	0-0	1-0-1	3	0	1	0	1	3
TEXAS A&M		8	0-2	0-2	0-0	0-0-0	0	1	0	0	0	0
at Arkansas		4	0-0	0-0	0-0	1-0-1	0	0	0	0	0	0
SOUTH CAROLINA		4	0-0	0-0	0-0	0-0-0	1	0	0	0	0	0
MISSOURI						DNP						
at Georgia						DNP						
ALABAMA		17	2-4	2-3	0-0	0-0-0	2	1	0	0	1	6
at Mississippi State ARKANSAS	*	31	1-4	1-3	0-0	1-0-1	2	1	1	0	1	3

SEASON/CAREER HIGHS	
Points	

10 at Houston 12/5/20 Rebounds vs. Kentucky 1/21/21

Assists 5x; last at Mississippi St. 2/23/21

Blocks Steals 4x; last at Mississippi St. 2/23/21 Field Goals at Houston 12/5/20 Field Goal Attempts 2x; last at Alabama 1/24/21 3-Point Field Goals 2x; last vs. Alabama 2/14/21 3-Point FG Attempts at Alabama 1/24/21 Free Throws vs. USC Upstate 11/25/20

11/25/20

Free Throw Attempts vs. USC Upstate

#### **REESE'S CAREER STATISTICS (at Auburn)**

			Total	1	3-Point		F-Throw	rs		Rebo	ınds								Scori	ng
Season	gp-gs	min/avg	fg-fga	pct	fg-fga	pct	ft-fta	pct	off	def	tot	avg	pf	fo	ast	to	blk	stl	pts	avg
2020-21 TOTAL	13-1 13-1	149/11.5 149/11.5	10-30 10-30	.333 .333	7-23 7-23	.304 .304	6-6 6-6	1.000 1.000	4 4	6 6	10 10	0.8 0.8	10 10	0	5 5	6 6	0 0	4	33 33	2.5 2.5



## *Keya* **PATTON**



Junior • Guard • 5-6

Indianapolis, Ind.

Cathedral HS | Wabash Valley College (III.)

- Made first Auburn start vs. Georgia (1/3); scored 12 points in season-high 27 minutes
- Scored 14 points off the bench in win over Gardner-Webb (12/1)
- Scored 6 points, had 5 rebounds and 2 steals in Auburn debut vs. USC Upstate (11/25)
- Two-time NJCAA All-American at Wabash Valley College; first-team in 2020, third-team in 2019; 2020 regional player of the year
- Scored over 1,000 points in two junior college seasons; set school record with 46 points vs. Olney Central College
- · Averaged 20.8 points, 6.8 rebounds, 6.4 assists and 2.9 steals as a sophomore; had 10 double-doubles and a triple double
- Led Wabash Valley to 63-3 record in two seasons; sophomore postseason run cut short by pandemic
- Scored over 1,700 points in four-year high school career at Cathedral HS in Indianapolis; two-time first-team all-state selection

Opponent	Start	Min.	FG-A	3PT-A	FT-A	0-D-T	PF	Ast.	TO	Blk.	St.	Pts.
USC UPSTATE		18	2-6	1-2	1-2	2-3-5	0	1	1	0	2	6
SAMFORD		20	3-9	3-7	0-0	0-1-1	2	0	1	0	0	9
GARDNER-WEBB		16	5-9	0-2	4-6	1-0-1	0	2	0	0	1	14
at Houston		22	2-10	0-2	2-2	1-0-1	2	1	2	0	2	6
SOUTH ALABAMA						DNP						
STEPHEN F. AUSTIN		11	0-2	0-0	0-0	0-2-2	1	0	0	0	0	0
NORTH FLORIDA		3	0-0	0-0	0-0	0-0-0	1	0	2	0	0	0
BELMONT		10	0-1	0-1	0-0	0-0-0	1	1	2	0	0	0
at LSU		24	1-4	1-3	0-0	1-1-2	3	0	2	0	1	3
GEORGIA	*	27	3-9	0-1	6-7	2-1-3	1	0	2	0	1	12
at Ole Miss	*	28	2-6	2-4	0-0	0-2-2	2	1	2	0	0	6
at Florida						DNP						
KENTUCKY						DNP						
at Alabama						DNP						
TEXAS A&M	*	30	1-8	0-7	3-3	0-1-1	0	2	0	0	0	5
at Arkansas	*	32	5-16	0-2	0-0	1-1-2	2	1	1	0	2	10
SOUTH CAROLINA	*	25	2-7	0-1	0-0	1-2-3	1	1	0	0	0	4
MISSOURI	*	30	3-6	0-1	2-3	0-1-1	3	1	1	1	1	8
at Georgia	*	27	3-8	2-4	0-0	0-3-3	0	0	1	0	1	8
ALABAMA	*	13	2-3	0-1	1-1	0-0-0	2	0	0	0	2	5
at Mississippi State						DNP						
ARKANSAS												

SEAS	ON/CAREER HIGHS	
Point	S	
14	vs. Gardner-Webb	12/1/20
Rebo	unds	
5	vs. USC Upstate	11/25/20
Assis	ts	
2	2x; last vs. Texas A&M	1/28/21
Block	S	
1	vs. Missouri	2/7/21
Steal	S	
2	4x; last vs. Alabama	2/14/21
Field	Goals	
5	2x; last at Arkansas	1/31/21
Field	Goal Attempts	
16	at Arkansas	1/31/21
3-Poi	nt Field Goals	
3	vs. Samford	11/28/20
3-Poi	nt FG Attempts	
7	2x; last vs. Texas A&M	1/28/21
Free	Throws	
6	vs. Georgia	1/3/21
Free	Throw Attempts	
7	vs. Georgia	1/3/21

PATTON'S CAREER STATISTICS (at Auburn)

			Total fg-fga pct		3-Point		F-Throw	s		Rebo	unds								Scori	ng
Season	gp-gs	min/avg	fg-fga	pct	fg-fga	pct	ft-fta	pct	off	def	tot	avg	pf	fo	ast	to	blk	stl	pts	avg
2020-21	16-8	360/22.5	34-104	.327	9-38	.237	19-24	.792	9	18	27	1.7	21	0	11	17	1	13	96	6.0
TOTAL	16-8	360/22.5	34-104	.327	9-38	.237	19-24	.792	9	18	27	1.7	21	0	11	17	1	13	96	6.0



## Sania WELLS



Sophomore • Guard • 5-7

Moss Point, Miss.

East Central HS

- Career-high 11 points, 3-6 on 3FG in 25 minutes off the bench in win over South Alabama (12/13)
- Scored 7 points in season-opener vs. USC Upstate (11/25)
- Played in 25 games as a freshman, averaging 8.6 minutes/game
- Averaged 1.6 points, 0.8 rebounds, 0.5 assists in 2019-20
- Scored season-high 8 points at Mississippi State (1/30/20) in return to her home state; career-high 21 minutes off the bench
- Ranked as No. 27 point guard nationally out of high school by ESPN HoopGurlz
- USA Today All-Mississippi Team as HS senior
- Averaged 27 points, 5 rebounds, 4 steals as HS senior

	Charles Miles	FC A	ODT A	FT 4	0.0.7	DE	A . I	то.	DII	C.	Di -
Opponent	Start Min.	FG-A	3PT-A	FT-A	0-D-T	PF	Ast.	TO .	Blk.	St.	Pts.
USC UPSTATE	12	3-6	1-3	0-0	0-0-0	0	1	0	0	0	7
SAMFORD	3	0-0	0-0	0-0	0-0-0	0	0	0	0	0	0
GARDNER-WEBB	14	0-2	0-1	2-2	0-1-1	3	2	2	0	1	2
at Houston	16	0-5	0-1	0-0	1-0-1	1	0	0	0	0	0
SOUTH ALABAMA	25	3-10	3-6	2-4	1-0-1	0	2	2	0	0	11
STEPHEN F. AUSTIN	19	1-6	0-3	2-4	0-0-0	3	0	1	0	1	4
NORTH FLORIDA	13	2-5	2-4	0-0	0-0-0	1	2	0	0	0	6
BELMONT	23	2-7	1-3	3-4	0-0-0	0	1	2	0	0	8
at LSU	* 16	0-5	0-3	0-0	0-2-2	2	1	2	0	1	0
GEORGIA	10	0-1	0-0	0-0	0-0-0	0	0	1	0	0	0
at Ole Miss	11	1-4	0-0	2-2	0-0-0	0	1	0	0	1	4
at Florida	26	2-11	0-2	1-2	2-3-5	1	0	2	0	1	5
KENTUCKY	13	0-4	0-2	0-0	0-0-0	0	0	1	0	0	0
at Alabama	9	0-4	0-1	0-0	0-2-2	1	0	1	0	0	0
TEXAS A&M	4	0-1	0-1	0-0	0-0-0	1	0	0	0	0	0
at Arkansas	7	0-1	0-0	0-0	1-0-1	4	1	1	0	0	0
SOUTH CAROLINA	15	2-4	2-3	0-2	0-1-1	2	1	2	1	1	6
MISSOURI	10	1-4	0-1	0-0	0-0-0	2	0	0	0	1	2
at Georgia	13	0-0	0-0	2-2	0-1-1	2	0	1	0	1	2
ALABAMA	20	0-2	0-1	0-0	1-0-1	4	2	0	0	1	0
at Mississippi State					DNP						

#### **WELLS' CAREER STATISTICS**

ARKANSAS

at Tennessee

			Total		3-Point	- 1	F-Throw	s		Rebo	unds								Scori	ng
Season	gp-gs	min/avg	fg-fga	pct	fg-fga	pct	ft-fta	pct	off	def	tot	avg	pf	fo	ast	to	blk	stl	pts	avg
2019-20	25-0	214/8.6	14-47	.298	3-17	.176	10-14	.714	5	15	20	0.8	26	0	13	17	0	5	41	1.6
2020-21	20-1	272/13.6	17-82	.207	9-35	.257	14-22	.636	6	10	16	0.8	27	0	14	18	1	9	57	2.9
TOTAL	45-1	486/10.8	31-129	.240	12-52	.231	24-36	.667	11	25	36	8.0	53	0	27	35	1	14	98	2.2

**SEASON HIGHS** Points vs. South Alabama 12/13/20 Rebounds 5 at Florida 1/17/21 Assists 3x; last vs. Alabama 2/14/21 Blocks vs. South Carolina 2/4/21 Steals 8x; last at Georgia 2/11/21 Field Goals 2x; last vs. South Alabama 12/13/20 Field Goal Attempts at Florida 1/17/21 3-Point Field Goals vs. South Alabama 12/13/20 3-Point FG Attempts vs. South Alabama 12/13/20 Free Throws vs. Belmont 12/20/20 Free Throw Attempts 3x; last vs. Belmont 12/20/20 **CAREER HIGHS Points** 11 vs. South Alabama 12/13/20 Rebounds 5 at Florida 1/17/21 Assists vs. Middle Tennessee 3 11/29/19 Blocks vs. South Carolina 1 2/4/21 Steals 2 vs. Alabama 1/12/20 Field Goals 3x; last vs. South Alabama 12/13/20 Field Goal Attempts 11 at Florida 1/17/21 3-Point Field Goals 3 vs. South Alabama 12/13/20 3-Point FG Attempts 6 vs. South Alabama 12/13/20 Free Throws 3 12/20/20 vs. Belmont Free Throw Attempts 4x; last vs. Belmont 12/20/20



## Annie HUGHES



Sophomore • Guard • 5-9

Dutton, Ala.

Pisgah HS

- Career-high 17 points, 7 rebounds, 3 steals in win over North Florida (12/17)
- Season-high 11 points, career-high three 3-pointers in win over South Alabama (12/13)
- Scored 6 points in first five minutes vs. Gardner-Webb (12/1); also added 4 rebounds, 1 assists, 1 steal
- Appeared in all 29 games as a freshman, earning 7 starts
- Averaged 3.6 points, 1.3 rebounds, 0.7 assists, 0.5 steals while playing 16.8 minutes/game
- Shot 45.2% from the field (42-93) and 34.2% (13-38) from 3-point range as a freshman
- Earned start in first collegiate game vs. Wofford (11/6/19); scored 10 points along with 4 assists and 3 steals
- 2019 Alabama Miss Basketball, first to attend Auburn since Whitney Boddie in 2005
- Averaged 21.4 points, 7.0 rebounds, 4.2 assists, 3.5 steals as HS senior; led Pisgah HS to back-to-back state titles in '18 and '19

Opponent	Start	Min.	FG-A	3PT-A	FT-A	0-D-T	PF	Ast.	TO	Blk.	St.	Pts.
USC UPSTATE	*	10	0-1	0-0	0-0	1-0-1	0	0	0	0	0	0
SAMFORD	*	21	2-7	0-3	1-3	1-0-1	2	1	1	0	1	5
GARDNER-WEBB	*	20	2-4	0-0	2-2	1-3-4	1	1	1	0	1	6
at Houston		13	0-0	0-0	0-0	1-2-3	0	1	1	0	0	0
SOUTH ALABAMA	*	32	4-8	3-5	0-0	0-3-3	3	0	0	0	2	11
STEPHEN F. AUSTIN	*	25	2-4	0-2	1-2	3-0-3	2	0	0	0	2	5
NORTH FLORIDA	*	31	7-16	3-8	0-0	4-3-7	3	1	1	0	3	17
BELMONT	*	25	3-6	1-2	0-0	2-2-4	2	1	3	1	1	7
at LSU		6	1-1	0-0	0-0	0-0-0	0	0	2	0	0	2
GEORGIA		23	1-2	0-0	1-2	0-3-3	1	0	3	0	1	3
at Ole Miss		12	0-0	0-0	0-0	0-1-1	0	1	1	0	2	0
at Florida	*	30	2-10	1-5	1-2	1-2-3	1	1	0	0	1	6
KENTUCKY	*	17	1-2	0-1	1-1	0-0-0	1	0	0	0	1	3
at Alabama	*	18	0-0	0-0	0-0	2-1-3	0	1	1	1	0	0
TEXAS A&M		2	0-1	0-1	0-0	0-0-0	1	0	1	0	0	0
at Arkansas		5	0-0	0-0	0-0	0-1-1	0	0	0	0	0	0
SOUTH CAROLINA		13	0-2	0-0	0-0	0-2-2	0	1	0	0	1	0
MISSOURI		2	0-1	0-1	0-0	0-0-0	0	0	0	0	0	0
at Georgia		12	0-1	0-1	0-0	0-1-1	1	1	0	0	1	0
ALABAMA		9	0-3	0-1	0-0	0-0-0	0	1	0	0	0	0
at Mississippi State		14	1-1	0-0	0-0	1-1-2	1	1	0	0	1	2
ARKANSAS												

#### SEASON HIGHS vs. North Florida 12/17/20 Rebounds vs. North Florida 12/17/20 Assists 10x; last at Georgia 2/11/21 **Blocks** 2x; last at Alabama 1/24/21 Steals vs. North Florida 12/17/20 Field Goals vs. North Florida 12/17/20 Field Goal Attempts vs. North Florida 12/17/20 3-Point Field Goals 2x; last vs. North Florida 12/17/20 3-Point FG Attempts vs. North Florida 12/17/20 Free Throws vs. Gardner-Webb 12/1/20 Free Throw Attempts vs. Samford 11/28/20 **CAREER HIGHS** Points vs. North Florida 12/17/20 Rebounds 2x; last vs. North Florida 12/17/20 Assists vs. Wofford 11/6/19 Blocks 2x; last at Alabama 1/24/21 Steals 2x; last vs. North Florida 12/17/20 Field Goals vs. North Florida 12/17/20 Field Goal Attempts vs. North Florida 12/17/20 3-Point Field Goals 2x; last vs. North Florida 12/17/20 3-Point FG Attempts vs. North Florida 12/17/20 Free Throws 2x; last vs. Gardner-Webb 12/1/20 Free Throw Attempts

vs. Middle Tennessee

11/29/19

#### **HUGHES' CAREER STATISTICS**

			Total		3-Point		F-Throws	s	Rebounds								Scori	ng		
Season	gp-gs	min/avg	fg-fga	pct	fg-fga	pct	ft-fta	pct	off	def	tot	avg	pf	fo	ast	to	blk	sti	pts	avg
2019-20	29-7	491/16.9	42-93	.452	13-38	.342	6-13	.462	20	17	37	1.3	29	0	19	21	0	14	103	3.6
2020-21	21-10	339/16.1	26-70	.371	8-30	.267	7-12	.583	17	25	42	2.0	19	0	12	15	2	18	67	3.2
TOTAL	50-17	830/16.6	68-163	.417	21-68	.309	13-25	.520	37	42	79	1.6	48	0	31	36	2	32	170	3.4



## Riley DONAHUE



SEASON/CAREER HIGHS

vs. Gardner-Webb

12/1/20

Points

3

Freshman • Guard • 5-10

Atlanta, Ga.

Marist School

- Hit first collegiate shot attempt, a 3-pointer, in final minute vs. Gardner-Webb (12/1)
- Made collegiate debut with one minute of action vs. USC Upstate (11/25)
- Joined Auburn as a walk-on in summer of 2020
- Was a GHSA first-team all-region selection as a senior

Rebounds	
Assists	
Blocks	
Steals	
Field Goals  1 vs. Gardner-Webb Field Goal Attempts  1 vs. Gardner-Webb 3-Point Field Goals  1 vs. Gardner-Webb 3-Point FG Attempts  1 vs. Gardner-Webb Free Throws	12/1/20 12/1/20 12/1/20 12/1/20
Free Throw Attempts	

Opponent	Start Min.	FG-A	3PT-A	FT-A	0-D-T	PF	Ast.	TO	Blk.	St.	Pts.
USC UPSTATE	1	0-0	0-0	0-0	0-0-0	0	0	0	0	0	0
SAMFORD					DNP						
GARDNER-WEBB	2	1-1	1-1	0-0	0-0-0	0	0	1	0	0	3
at Houston					DNP						
SOUTH ALABAMA	1	0-0	0-0	0-0	0-0-0	1	0	0	0	0	0
STEPHEN F. AUSTIN					DNP						
NORTH FLORIDA					DNP						
BELMONT					DNP						
at LSU					DNP						
GEORGIA					DNP						
at Ole Miss					DNP						
at Florida					DNP						
KENTUCKY					DNP						
at Alabama					DNP						
TEXAS A&M					DNP						
at Arkansas					DNP						
SOUTH CAROLINA					DNP						
MISSOURI					DNP						
at Georgia					DNP						
ALABAMA					DNP						
at Mississippi State					DNP						
ARKANSAS											

#### **DONAHUE'S CAREER STATISTICS**

			Total		3-Point	t	F-Throw	s	Rebounds								Scori	ng		
Season	gp-gs	min/avg	fg-fga	pct	fg-fga	pct	ft-fta	pct	off	def	tot	avg	pf	fo	ast	to	blk	stl	pts	avg
2020-21	3-0	2/0.7	1-1	1.000	1-1	1.000	0-0	.000	0	0	0	0.0	1	0	0	1	0	0	3	1.0
TOTAL	3-0	2/0.7	1-1	1.000	1-1	1.000	0-0	.000	0	0	0	0.0	1	0	0	1	0	0	3	1.0



## Aicha COULIBALY



Freshman • Guard/Forward • 6-0

Mali

IMG Academy (Fla.)

- Scored career-high 13 points vs. Alabama on 5-8 shooting; also had career-high 3 assists (2/14)
- Led Auburn with season-high 12 points along with 5 rebounds at LSU (12/31)
- Scored 10 points along with 6 rebounds in win over Gardner-Webb (12/1)
- Earned start in first collegiate game vs. USC Upstate (11/25); finished with 4 points, 6 rebounds, 2 assists
- Played for Mali's national team at FIBA U16 African Championships in 2017, leading her team to tournament championship
- Named tournament MVP after scoring 21.8 points/game in that event
- Played high school basketball at IMG Academy in Florida
- Is Auburn's third women's basketball player from Africa, along with Crispina Correia (Cape Verde, 2001-03) and Khady Dieng (Senegal, 2013-17)

Opponent	Start	Min.	FG-A	3PT-A	FT-A	0-D-T	PF	Ast.	TO	Blk.	St.	Pts.
USC UPSTATE	*	19	2-8	0-2	0-0	1-5-6	2	2	2	1	1	4
SAMFORD	*	15	2-5	0-2	0-0	2-2-4	1	1	0	0	0	4
GARDNER-WEBB	*	22	4-7	0-1	2-6	3-3-6	1	0	1	0	0	10
at Houston	*	12	0-2	0-0	0-2	1-2-3	3	2	1	1	0	0
SOUTH ALABAMA						DNP						
STEPHEN F. AUSTIN		19	2-5	0-2	0-1	0-4-4	1	1	2	1	1	4
NORTH FLORIDA		9	0-3	0-1	2-2	1-1-2	0	0	0	0	0	2
BELMONT		8	1-4	0-0	0-0	1-0-1	1	0	0	0	0	2
at LSU		24	4-8	1-3	3-4	2-3-5	1	0	1	0	0	12
GEORGIA		24	3-7	0-1	0-1	0-2-2	2	0	1	1	2	6
at Ole Miss		15	2-6	0-0	0-0	1-1-2	1	1	1	0	0	4
at Florida		16	0-1	0-1	0-0	1-0-1	0	0	2	2	1	0
KENTUCKY		17	3-4	0-0	1-2	2-2-4	2	1	1	0	0	7
at Alabama		13	0-2	0-1	0-0	0-3-3	3	0	2	0	0	0
TEXAS A&M		24	3-6	0-2	0-0	1-2-3	2	1	1	0	1	6
at Arkansas		19	1-3	0-0	2-2	0-4-4	2	0	0	0	0	4
SOUTH CAROLINA		18	2-7	0-0	0-0	0-2-2	3	1	1	0	1	4
MISSOURI		18	1-8	0-2	2-2	2-1-3	0	2	0	1	1	4
at Georgia		25	2-6	0-1	4-5	0-2-2	2	1	2	0	2	8
ALABAMA		23	5-8	1-2	2-3	2-1-3	3	3	0	1	0	13
at Mississippi State		24	2-9	1-2	2-2	0-3-3	1	1	2	1	4	7
ARKANSAS												

SEASO	ON/CAREER HIGHS	
Points	i	
13	vs. Alabama	2/14/21
Rebou	ınds	
6	vs. Gardner-Webb	12/1/20
Assist	S	
3	vs. Alabama	2/14/21
Blocks	i	
2	at Florida	1/17/21
Steals		
4	at Mississippi St.	2/23/21
Field 0	Goals	
5	vs. Alabama	2/14/21
Field 0	Goal Attempts	
9	at Mississippi St.	2/23/21
3-Poir	nt Field Goals	
1	2x; last vs. Alabama	2/14/21
3-Poir	it FG Attempts	
3	at LSU	12/31/20
Free T	hrows	
4	at Georgia	2/11/21
Free T	hrow Attempts	
6	vs. Gardner-Webb	12/1/20

#### **COULIBALY'S CAREER STATISTICS**

			Total		3-Point		F-Throw	s	Rebounds								Scori	ng		
Season	gp-gs	min/avg	fg-fga	pct	fg-fga	pct	ft-fta	pct	off	def	tot	avg	pf	fo	ast	to	blk	stl	pts	avg
2020-21	20-4	363/18.2	39-109	.358	3-23	.130	20-32	.625	20	43	63	3.2	31	0	17	20	9	14	101	5.1
TOTAL	20-4	363/18.2	39-109	.358	3-23	.130	20-32	.625	20	43	63	3.2	31	0	17	20	9	14	101	5.1



## Kiyae' WHITE

Redshirt Junior • Forward • 6-2

Macungie, Pa.

**Emmaus HS** 

- Made season debut vs. South Alabama; grabbed 3 rebounds in 4 minutes (12/13)
- Played in all 29 games as a redshirt sophomore, earning 14 starts; averaged 4.0 points, 4.8 rebounds in '19-20
- Shot 57.3% from the field (43-75) in 2019-20
- Scored career-high 15 points in season finale vs. Arkansas in 2020 SEC Tournament; also had 8 rebounds, 4 assists
- Had then-career high 12 points vs. St. Joseph's (11/24/19); was 3-4 from the field and 6-8 at FT line
- Career-high 11 rebounds in 2019-20 season-opener vs. Wofford while playing just 16 minutes
- Has two brothers that play in the NFL: Kevin White (49ers), Kyzir White (Chargers)

Opponent	Start Min.	FG-A	3PT-A	FT-A	0-D-T	PF	Ast.	TO	Blk.	St.	Pts.
JSC UPSTATE					DNP						
SAMFORD					DNP						
GARDNER-WEBB					DNP						
at Houston					DNP						
SOUTH ALABAMA	4	0-2	0-0	0-0	1-2-3	1	0	0	0	0	0
STEPHEN F. AUSTIN					DNP						
NORTH FLORIDA					DNP						
BELMONT					DNP						
at LSU					DNP						
GEORGIA					DNP						
at Ole Miss					DNP						
at Florida					DNP						
KENTUCKY					DNP						
at Alabama					DNP						
TEXAS A&M					DNP						
at Arkansas					DNP						
SOUTH CAROLINA					DNP						
MISSOURI					DNP						
at Georgia					DNP						
ALABAMA					DNP						
at Mississippi State					DNP						

#### SEASON HIGHS

Points

Rebounds

3 vs. South Alabama 12/13/20 Assists

Blocks

Steals

Field Goals

Field Goal Attempts

vs. South Alabama

12/13/20

2/13/20

11/24/19

11/24/19

3-Point Field Goals

3-Point FG Attempts

Free Throws

Free Throw Attempts

3-Point FG Attempts1 at South Carolina

Free Throw Attempts 8 vs. St. Joseph's

vs. St. Joseph's

Free Throws

**CAREER HIGHS** 

Points	i	
15	vs. Arkansas	3/5/20
Rebou	ınds	
11	vs. Wofford	11/6/19
Assist	S	
4	vs. Wofford	11/6/19
Blocks	5	
1	8x; last at Mississippi State	1/30/20
Steals		
3	2x; last vs. Tennessee	3/1/20
Field 0	Goals	
7	vs. Arkansas	3/5/20
Field 0	Goal Attempts	
9	vs. Arkansas	3/5/20
3-Poir	nt Field Goals	

#### WHITE'S CAREER STATISTICS

ARKANSAS at Tennessee

			Total		3-Point	3-Point		s		Rebo	unds								Scori	ng
Season	gp-gs	min/avg	fg-fga	pct	fg-fga	pct	ft-fta	pct	off	def	tot	avg	pf	fo	ast	to	blk	stl	pts	avg
2018-19	29-0	199/6.9	15-39	.385	0-0	.000	8-14	.571	23	28	51	1.8	27	0	9	10	1	2	38	1.3
2019-20	29-14	532/18.3	43-75	.573	0-1	.000	29-56	.518	47	93	140	4.8	63	0	21	36	10	24	115	4.0
2020-21	1-0	4/4.0	0-2	.000	0-0	.000	0-0	.000	1	2	3	3.0	1	0	0	0	0	0	0	0.0
TOTAL	59-14	735/12.5	58-116	.500	0-1	.000	37-70	.529	71	123	194	3.3	91	0	30	46	11	26	153	2.6



# Romi



Freshman • Forward • 6-2

Herzliya, Israel

Hof Hasharon HS

- Pulled down career-high 12 rebounds; missed double-double by 2 points at Arkansas (1/31)
- Had career-high 7 assists vs. Kentucky (1/21), most by an Auburn player so far in 2020-21
- Made second start at LSU, led team with 11 rebounds and 5 steals along with 8 points (12/31)
- Career-high 6 steals vs. Georgia (1/3)
- Career-high 12 points along with 5 rebounds in win over North Florida (12/17)
   Made collegiate debut vs. USC Upstate (11/25); finished with 8 points, 3 rebounds, 2 assists, 2 steals
- Competed in 2018 U18 Women's European Championships with Israeli national team
- Helped lead team to bronze medal, scoring 14 points in win over Lithuania and 13 points vs. Albania
- Completed mandatory national service in Israel before enrolling at Auburn

Opponent	Start	Min.	FG-A	3PT-A	FT-A	0-D-T	PF	Ast.	TO	Blk.	St.	Pts.
USC UPSTATE		19	3-5	2-4	0-2	0-3-3	0	2	0	0	2	8
SAMFORD		26	2-5	1-3	1-2	1-2-3	2	1	2	0	3	6
GARDNER-WEBB		17	4-6	1-1	0-2	0-2-2	1	1	2	2	2	9
at Houston	*	15	0-2	0-1	0-0	0-1-1	2	0	2	2	0	0
SOUTH ALABAMA		24	3-6	0-2	2-2	4-3-7	1	3	2	0	3	8
STEPHEN F. AUSTIN		16	0-1	0-0	0-0	0-1-1	2	1	1	1	1	0
NORTH FLORIDA		19	5-11	2-4	0-0	2-3-5	2	1	1	0	1	12
BELMONT		14	1-4	0-2	0-0	2-1-3	2	0	2	0	1	2
at LSU	*	31	4-12	0-2	0-0	4-7-11	2	2	5	1	5	8
GEORGIA	*	34	0-7	0-4	0-0	0-3-3	2	0	2	0	6	0
at Ole Miss	*	33	6-10	1-5	0-0	0-4-4	3	2	0	0	2	13
at Florida	*	24	1-10	0-6	0-0	0-3-3	1	1	0	0	0	2
KENTUCKY	*	23	2-6	1-2	0-2	1-3-4	1	7	1	0	1	5
at Alabama	*	25	4-7	0-1	0-0	2-1-3	1	1	1	0	1	8
TEXAS A&M	*	16	2-6	2-5	0-0	1-3-4	4	2	0	0	0	6
at Arkansas	*	29	3-9	1-4	1-2	4-8-12	2	0	1	0	0	8
SOUTH CAROLINA	*	27	3-7	3-5	0-0	1-4-5	2	3	1	1	1	9
MISSOURI	*	25	3-5	1-2	0-0	0-1-1	3	1	1	1	0	7
at Georgia	*	19	1-4	0-1	0-0	0-5-5	3	0	0	0	1	2
ALABAMA	*	15	0-2	0-0	0-0	0-1-1	0	1	3	0	0	0
at Mississippi State	*	18	1-4	0-2	0-0	0-4-4	3	2	3	1	1	2
ARKANSAS												

SEAS	ON/CAREER HIGHS	
Points	i	
13	at Ole Miss	1/7/21
Rebou	ınds	
12	at Arkansas	1/31/21
Assist	S	
7	vs. Kentucky	1/21/21
Blocks	i	
2	2x; last at Houston	12/5/20
Steals		
6	vs. Georgia	1/2/21
Field (	Goals	
6	at Ole Miss	1/7/21
Field (	Goal Attempts	
12	at LSU	12/31/20
3-Poir	nt Field Goals	
3	vs. South Carolina	2/4/21
3-Poir	nt FG Attempts	
6	at Florida	1/17/21
Free T	hrows	
2	2x; last vs. North Florida	12/17/20
Free T	hrow Attempts	
2	6x; last at Arkansas	1/31/21

#### LEVY'S CAREER STATISTICS

			Total		3-Point		F-Throw	s	Rebounds								Scori	ng		
Season	gp-gs	min/avg	fg-fga	pct	fg-fga	pct	ft-fta	pct	off	def	tot	avg	pf	fo	ast	to	blk	stl	pts	avg
2020-21	21-14	461/22.0	48-129	.372	15-56	.268	4-12	.333	22	63	85	4.0	39	0	31	30	9	31	115	5.5
TOTAL	21-14	461/22.0	48-129	.372	15-56	.268	4-12	.333	22	63	85	4.0	39	0	31	30	9	31	115	5.5



## Kira LOWERY



Junior • Guard • 5-6

Memphis, Tenn.

Southwind HS | Dyersburg State CC (Tenn.)

- Led Auburn with career-high 5 assists, 3 steals in win over North Florida (12/17)
- Scored 12 points with team-best 4 assists, hit clutch free throws in win over Samford (11/28)
- Earned start in first Division I game vs. USC Upstate (11/25); finished with 4 points, 5 rebounds, 4 assists in team-best 24 minutes
- Was a third-team NJCAA All-American in 2020 at Dyersburg State CC in Tennessee
- Ranked third nationally in scoring with 23.3 points/game; second in the nation in steals with 4.0 points/game
- Led DSCC to a 24-8 record and 3rd-place finish in Tennessee Community College Athletic Association; named TCCAA's top offensive player
- Played high school ball at Southwind High School in Memphis; scored over 1,000 career points

<u>Opponent</u>	Start	Min.	FG-A	3PT-A	FT-A	0-D-T	PF	Ast.	TO	Blk.	St.	Pts.
USC UPSTATE	*	24	1-2	0-0	2-2	0-5-5	0	4	4	0	0	4
SAMFORD	*	24	4-6	1-2	3-4	0-0-0	0	4	1	0	2	12
GARDNER-WEBB	*	19	1-4	0-0	1-1	1-0-1	0	0	1	0	0	3
at Houston	*	21	1-3	0-1	0-0	0-1-1	0	0	3	0	1	2
SOUTH ALABAMA	*	28	3-7	0-0	4-5	1-1-2	1	0	2	0	2	10
STEPHEN F. AUSTIN	*	20	1-2	0-0	0-0	0-1-1	4	1	4	1	2	2
NORTH FLORIDA	*	18	0-0	0-0	2-2	0-0-0	0	5	3	1	3	2
BELMONT	*	15	0-0	0-0	0-0	0-1-1	2	3	4	0	0	0
at LSU		2	0-0	0-0	0-0	0-0-0	0	0	2	0	0	0
GEORGIA		13	1-1	0-0	1-3	0-1-1	0	1	5	0	0	3
at Ole Miss		12	0-1	0-0	0-0	0-1-1	2	1	0	0	0	0
at Florida						DNP						
KENTUCKY						DNP						
at Alabama		5	0-0	0-0	0-0	0-1-1	1	1	1	0	1	0
TEXAS A&M		5	0-0	0-0	0-0	0-1-1	0	1	0	0	0	0
at Arkansas		15	2-4	0-1	0-0	0-0-0	2	1	1	0	2	4
SOUTH CAROLINA		10	1-2	0-1	0-0	0-0-0	0	1	1	0	0	2
MISSOURI		23	3-3	0-0	2-2	0-0-0	0	1	2	0	0	8
at Georgia	*	24	0-0	0-0	0-0	1-0-1	0	4	4	0	2	0
ALABAMA		15	0-2	0-0	1-2	0-3-3	0	0	0	0	0	1
at Mississippi State ARKANSAS		12	0-0	0-0	1-2	0-1-1	1	2	0	0	0	1

SEAS	ON/CAREER HIGHS	
Point	S	
12	vs. Samford	11/28/20
Rebo	unds	
5	vs. USC Upstate	11/25/20
Assis	ts	
	vs. North Florida	12/17/20
Block	S	
	2x; last vs. North Florida	12/17/20
Steal	-	
	vs. North Florida	12/17/20
	Goals	
	vs. Samford	11/28/20
	Goal Attempts	
1	vs. South Alabama	12/13/20
	nt Field Goals	
	vs. Samford	11/28/20
	nt FG Attempts	
	vs. Samford	11/28/20
	Throws	
	vs. South Alabama	12/13/20
Free	Throw Attempts	

vs. South Alabama

12/13/20

#### **LOWERY'S CAREER STATISTICS (at Auburn)**

			Total		3-Point		F-Throw	s		Rebo	unds								Scori	ng
Season	gp-gs	min/avg	fg-fga	pct	fg-fga	pct	ft-fta	pct	off	def	tot	avg	pf	fo	ast	to	blk	stl	pts	avg
2020-21	19-9	304/16.0	18-37	.486	1-5	.200	17-23	.739	3	17	20	1.1	13	0	30	37	2	15	54	2.8
TOTAL	19-9	304/16.0	18-37	.486	1-5	.200	17-23	.739	3	17	20	1.1	13	0	30	37	2	15	54	2.8



## *Jala* **JORDAN**



Redshirt Sophomore • Forward • 6-2

Philadelphia, Pa.

IMG Academy (Fla.) | West Virginia

- Made first career start vs. South Alabama (12/13); had career-high 3 blocks along with 6 points, 5 rebounds, 2 assists
- Led Auburn with 4 assists vs. Gardner-Webb; also scored 11 points and had 5 rebounds (12/1)
- Tied for team lead with 16 points off the bench in season-opener vs. USC Upstate (11/25); was 4-6 on 3-pointers
- Sat out 2019-20 season per NCAA rules after transferring to Auburn from West Virginia in the 2019 offseason
- Appeared in 25 games as a freshman for WVU, averaging 1.7 points and 1.4 rebounds while playing 6.4 minutes/game
- Had season-high 6 points and 2 blocks at Texas Tech
- Rated No. 14 wing in class of 2018 by ESPN HoopGurlz
- Graduated from IMG Academy; also played at St. Francis (Ga.) HS, leading them to two GHSA state titles

Opponent	Start	Min.	FG-A	3PT-A	FT-A	0-D-T	PF	Ast.	TO	Blk.	St.	Pts.
USC UPSTATE		20	5-9	4-6	2-2	3-0-3	0	0	2	0	1	16
SAMFORD		13	3-4	1-2	1-2	2-2-4	3	0	1	1	0	8
GARDNER-WEBB		23	5-10	0-4	1-1	1-4-5	4	4	0	1	1	11
at Houston		26	4-11	0-4	5-5	2-3-5	5	1	3	1	2	13
SOUTH ALABAMA	*	24	2-8	1-6	1-2	1-4-5	4	2	4	3	0	6
STEPHEN F. AUSTIN	*	12	3-8	1-2	1-1	1-1-2	0	0	0	0	0	8
NORTH FLORIDA	*	20	3-10	2-4	2-4	2-6-8	3	0	1	2	1	11
BELMONT	*	14	0-5	0-2	0-0	2-1-3	1	0	3	0	1	0
at LSU	*	20	1-10	0-5	1-2	1-3-4	3	0	1	1	0	3
GEORGIA	*	18	4-14	1-5	0-1	1-0-1	3	0	3	1	0	9
at Ole Miss	*	27	2-5	0-3	0-2	1-3-4	3	1	1	0	0	4
at Florida		7	0-2	0-1	0-0	0-1-1	1	0	1	0	0	0
KENTUCKY		12	4-9	3-5	0-0	0-1-1	1	0	0	0	0	11
at Alabama		13	3-6	2-3	0-0	0-2-2	2	3	3	1	1	8
TEXAS A&M		4	0-2	0-1	0-0	0-0-0	2	0	0	0	0	0
at Arkansas						DNP						
SOUTH CAROLINA						DNP						
MISSOURI						DNP						
at Georgia						DNP						
ALABAMA						DNP						
at Mississippi State						DNP						
ARKANSAS												
at Tennessee												

SEAS	ON HIGHS	
Points	5	
16	vs. USC Upstate	11/25/20
Rebou	unds	
8	vs. North Florida	12/17/20
Assist	is	
4	vs. Gardner-Webb	12/1/20
Blocks	5	
3	vs. South Alabama	12/13/20
Steals	;	
2	at Houston	12/5/20
Field (	Goals	
5	2x; last vs. Gardner-Webb	12/1/20
Field (	Goal Attempts	
14	vs. Georgia	1/2/21
3-Poir	nt Field Goals	
4	vs. USC Upstate	11/25/20
3-Poir	nt FG Attempts	
6	2x; last vs. South Alabama	12/13/20
Free T	hrows	
5	at Houston	12/5/20
Free T	hrow Attempts	

#### at Houston 12/5/20 CAREER HIGHS (incl. 18-19 at WVU) Points 16 vs. USC Upstate 11/25/20 Rebounds vs. North Florida 12/17/20 Assists vs. Gardner-Webb 12/1/20 Blocks vs. South Alabama 3 12/13/20 Steals 2x; last at Houston 12/5/20 Field Goals 2x; last vs. Gardner-Webb 12/1/20 Field Goal Attempts 14 vs. Georgia 1/2/21 3-Point Field Goals vs. USC Upstate 11/25/20 3-Point FG Attempts 2x; last vs. South Alabama 12/13/20 Free Throws at Houston 12/5/20 Free Throw Attempts at Houston 12/5/20

#### **JORDAN'S CAREER STATISTICS**

			Total		3-Point		F-Throws	s		Rebo	unds								Scori	ng
Season	gp-gs	min/avg	fg-fga	pct	fg-fga	pct	ft-fta	pct	off	def	tot	avg	pf	fo	ast	to	blk	stl	pts	avg
2018-19*	27-0	163/6.0	14-40	.350	4-11	.364	11-16	.688	8	21	29	1.1	21	0	3	5	8	8	43	1.6
2020-21	15-7	249/16.6	39-113	.345	15-53	.283	15-22	.682	17	31	48	3.2	35	1	11	23	11	7	108	7.2
TOTAL	15-7	249/16.6	39-113	.345	15-53	.283	15-22	.682	17	31	48	3.2	35	1	11	23	11	7	108	7.2



# Unique THOMPSON



12/5/20

12/20/20

Senior • Forward • 6-3

\*\*2020 AP Honorable Mention All-American\*\*

SEASON HIGHS

at Houston

2x: last vs. Belmont

Points

Rebounds

Assists

26

23

Theodore, Ala.

\*\*2020 All-SEC First Team\*\*

Faith Academy

- Preseason All-SEC First Team (media & coaches); 2021 Katrina McClain Award Top 10; 2021 Wooden Award Midseason Top 25
- Auburn all-time leader with 56 career double-doubles and 1,123 career rebounds
- Broke Becky Jackson's career rebounding record at Mississippi State (2/23); 10th rebound of game gave her 1,119 for her career
- Leads nation in offensive rebounds (5.7/game); leads SEC and 2nd nationally in total rebounds (13.1/game)
- 14 double-doubles this season, 56 in her career (as of 2/23); is SEC and national leader in active career double-doubles
- Next double-double will move her into SEC all-time top 10 (T-8th: Chamique Holdsclaw, Armintie Price, Alaina Coates)
- Had second 20-20 game of season with 20 points, 23 rebounds vs. Belmont (12/20); also grabbed 1,000th career rebound in game
- 26 points, 23 rebounds at Houston (12/5); first 20-20 game for Auburn since 2/17/1993 (Lauretta Freeman, 30 pts/21 rebs vs. Alabama)
- Career-high 5 steals vs. Samford (11/28) and South Alabama (12/13); added 4 more vs. Gardner-Webb (12/1)

Opponent	Start	Min.	FG-A	3PT-A	FT-A	0-D-T	PF	Ast.	TO	Blk.	St.	Pts.
USC UPSTATE	*	22	7-9	0-0	2-2	4-3-7	3	0	1	0	2	16
SAMFORD	*	33	4-10	0-0	8-10	5-6-11	2	1	3	0	5	16
GARDNER-WEBB	*	20	9-12	0-0	3-4	5-7-12	2	0	1	0	4	21
at Houston	*	32	10-18	0-0	6-7	10-13-23	3	2	7	0	2	26
SOUTH ALABAMA	*	31	6-14	0-0	9-9	7-7-14	5	0	4	0	5	21
STEPHEN F. AUSTIN	*	34	3-9	0-0	5-8	3-11-14	3	1	1	2	4	11
NORTH FLORIDA	*	32	8-12	0-0	3-3	8-10-18	2	3	3	0	2	19
BELMONT	*	34	9-14	0-0	2-6	9-14-23	0	1	1	0	1	20
at LSU						DNP						
GEORGIA						DNP						
at Ole Miss						DNP						
at Florida	*	33	6-14	0-0	2-2	7-7-14	4	4	1	1	2	14
KENTUCKY	*	29	9-14	0-0	4-4	6-4-10	4	2	1	2	1	22
at Alabama	*	29	5-10	0-0	0-0	2-8-10	2	0	1	0	0	10
TEXAS A&M	*	36	7-10	1-1	3-3	3-4-7	3	0	6	0	3	18
at Arkansas	*	32	7-15	0-0	4-4	10-9-19	2	1	4	0	1	18
SOUTH CAROLINA	*	35	4-13	0-0	2-3	4-4-8	3	1	3	0	3	10
MISSOURI	*	37	5-12	0-0	4-5	2-11-13	2	3	1	0	2	14
at Georgia	*	35	7-25	0-0	8-11	10-2-12	3	0	2	1	4	22
ALABAMA	*	37	12-18	0-0	0-1	2-4-6	3	0	3	1	0	24
at Mississippi State	*	35	9-21	0-0	4-9	6-8-14	1	2	1	0	4	22
ARKANSAS												

#### at Florida 1/17/21 Blocks 2 2x: last vs. Kentucky 1/21/21 Steals 2x; last vs. South Alabama 12/13/20 Field Goals at Houston 12/5/20 Field Goal Attempts at Georgia 2/11/21 3-Point Field Goals vs. Texas A&M 1/28/21 3-Point FG Attempts vs. Texas A&M 1/28/21 vs. South Alabama 12/13/20 Free Throw Attempts at Georgia 2/11/21 **CAREER HIGHS Points** 31 at TCU 12/7/19 Rebounds 23 2x: last vs. Belmont 12/20/20 Assists vs. Arkansas 1/5/20 Blocks vs. Louisiana Tech 6 11/19/17 Steals 2x; last vs. South Alabama 12/13/20 Field Goals 12 at TCU 12/7/19 Field Goal Attempts at Georgia 2/11/21 3-Point Field Goals vs. Texas A&M 1/28/21 3-Point FG Attempts vs. Texas A&M 1/28/21 Free Throws 10 at Ole Miss 1/31/19 Free Throw Attempts

at Ole Miss

1/31/19

#### THOMPSON'S CAREER STATISTICS

			Total		3-Poin	t	F-Throw	s		Rebo	ounds								Scori	ing
Season	gp-gs	min/avg	fg-fga	pct	fg-fga	pct	ft-fta	pct	off	def	tot	avg	pf	fo	ast	to	blk	stl	pts	avg
2017-18	27-27	811/30.0	131-271	.483	0-0	.000	49-87	.563	112	115	227	8.4	63	0	28	66	21	32	311	11.5
2018-19	32-32	996/31.1	153-272	.563	0-0	.000	83-136	.610	143	187	330	10.3	71	1	35	63	20	57	389	12.2
2019-20	29-29	948/32.7	177-304	.582	0-0	.000	116-168	.690	128	203	331	11.4	63	0	51	81	12	48	470	16.2
2020-21	18-18	569/31.6	127-250	.508	1-1	1.000	69-91	.758	103	132	235	13.1	47	1	21	44	7	45	324	18.0
TOTAL	106-106	3324/31.4	588-1097	.536	1-1	1.000	317-482	.658	486	637	1123	10.6	244	2	135	254	60	182	1494	14.1



## Alaina RICE



Sophomore • Guard • 5-8

Rockledge, Fla.

IMG Academy | Florida A&M

- Career-high 9 assists vs. Alabama (2/14); most by Auburn player since Daisa Alexander had 10 vs. LSU in 2020
- Made first Auburn start at LSU, finished with 5 points, 5 rebounds, 2 assists (12/31)
- Season-high 9 points, 2 steals, first two Auburn 3-pointers in win over North Florida (12/17)
- Matched career-high, led team with 5 assists in Auburn debut vs. USC Upstate (11/25)
- Transferred from Florida A&M to Auburn in 2020 offseason; granted immediate eligibility by NCAA in November 2020
- Named MEAC Rookie of the Year in 2020 after averaging 10.3 points, 4.7 rebounds, 2.4 assists in 27 games as a freshman
- Scored in double-figures 17 times, including a career-high 22 points at Howard

Opponent	Start	Min.	FG-A	3PT-A	FT-A	0-D-T	PF	Ast.	TO	Blk.	St.	Pts.
USC UPSTATE	Sturt	16	1-5	0-1	2-2	3-1-4	n	5	2	0	0	4
SAMFORD		11	0-1	0-0	1-2	2-0-2	0	1	1	0	0	1
GARDNER-WEBB		6	0-1	0-0	0-0	0-1-1	1	0	1	0	0	0
at Houston		3	0-1	0-0	0-0	0-0-0	0	0	0	0	0	0
SOUTH ALABAMA		-	•			DNP	ū	· ·	· ·	· ·		
STEPHEN F. AUSTIN		20	0-3	0-1	4-4	0-0-0	4	1	6	0	1	4
NORTH FLORIDA		17	3-6	2-4	1-2	0-0-0	1	1	0	0	2	9
BELMONT		19	0-5	0-2	0-0	1-1-2	1	3	0	0	0	0
at LSU	*	24	2-6	1-1	0-0	4-1-5	3	2	4	0	1	5
GEORGIA	*	19	1-5	0-0	1-2	2-2-4	1	0	5	0	0	3
at Ole Miss	*	14	1-4	0-2	0-0	1-2-3	0	1	4	0	1	2
at Florida						DNP						
KENTUCKY		22	2-5	0-0	2-3	1-2-3	1	0	1	0	1	6
at Alabama		24	4-9	1-3	0-0	1-1-2	1	2	2	0	2	9
TEXAS A&M	*	32	5-11	3-7	0-0	0-3-3	3	5	1	0	2	13
at Arkansas	*	26	1-6	0-2	4-5	1-2-3	2	1	4	0	0	6
SOUTH CAROLINA	*	27	3-8	1-2	1-2	0-1-1	0	0	1	0	0	8
MISSOURI	*	15	1-1	0-0	0-0	0-0-0	1	2	4	0	0	2
at Georgia		16	0-5	0-2	0-0	1-0-1	1	2	1	0	3	0
ALABAMA	*	25	1-4	0-1	2-2	1-2-3	2	9	0	1	1	4
at Mississippi State ARKANSAS	*	31	2-11	1-3	2-2	1-1-2	4	3	3	0	0	7

SEASON HIGHS	
Points	
13 vs. Texas A&M	1/28/21
Rebounds	
5 at LSU	12/31/20
Assists	
9 vs. Alabama	2/14/21
Blocks	
Steals	
3 at Georgia	2/11/21
Field Goals	
5 vs. Texas A&M	1/28/21
Field Goal Attempts	2 /22 /24
11 2x; last at Mississippi St. 3-Point Field Goals	2/23/21
3 vs. Texas A&M	1/28/21
3-Point FG Attempts	
7 vs. Texas A&M	1/28/21
Free Throws	
4 2x; last at Arkansas	1/31/21
Free Throw Attempts	
5 at Arkansas	1/31/21
CAREER HIGHS (incl. 19-20 at FA	MU)
Points	
22 at Howard	1/25/20
Rebounds	
11 at S.C. State	1/18/20
Assists	
9 vs. Alabama	2/14/21
Blocks	4/25/26
2 at Howard	1/25/20
Steals	4 /42 /20
5 vs. Coppin State Field Goals	1/13/20
	2/5/20
7 at Bethune-Cookman	3/5/20

Field Goal Attempts vs. Morgan State

3-Point Field Goals at UMES

3-Point FG Attempts

Free Throws 8

at Howard

at Howard

Free Throw Attempts at Howard

8

1/11/20

2/17/20

1/25/20

1/25/20

1/25/20

#### RICE'S CAREER STATISTICS

			Total		3-Point		F-Throw	'S		Rebo	ounds								Scori	ng
Season	gp-gs	min/avg	fg-fga	pct	fg-fga	pct	ft-fta	pct	off	def	tot	avg	pf	fo	ast	to	blk	stl	pts	avg
2019-20*	27-23	731/27.1	91-286	.318	34-106	.321	63-99	.636	41	85	126	4.7	64	1	64	142	6	43	279	10.3
2020-21	19-9	366/19.3	27-97	.278	9-31	.290	20-26	.769	19	20	39	2.1	26	0	36	43	1	14	83	4.4
TOTAL	19-9	366/19.3	27-97	.278	9-31	.290	20-26	.769	19	20	39	2.1	26	0	36	43	1	14	83	4.4
All*	46-32	1097/23.8	118-383	.308	43-137	.314	83-125	.664	60	105	165	3.6	90	1	100	185	7	57	362	7.9



# **Honesty SCOTT-GRAYSON**



RS Sophomore • Guard • 5-8

Brick, N.J.

Paul VI HS | Baylor

- Career-high 30 points vs. Missouri (2/7); first 30-point home game by Auburn player since Brandy Montgomery vs. Alabama in 2015
- · Has topped 20-point mark five times in SEC play (30 vs. Missouri, 25 vs. Alabama, 24 at MSU, 23 at Ole Miss, 21 vs. Texas A&M)
- In SEC play, averages 17.4 points, 4.8 rebounds, 2.0 steals, 1.7 assists
- Scored 16 points in back-to-back games vs. SFA and North Florida (12/16-17)
- 14 points, 7 rebounds, 5 steals in win over Gardner-Webb (12/1)
- Sat out the 2019-20 season under NCAA rules after transferring to Auburn from Baylor
- Played in 28 games as a freshman at Baylor, averaging 6.9 minutes/game, 2.5 points, 0.9 rebounds, 0.9 assists
- 2018 McDonald's All-American & 2018 Jordan Brand Classic All-American
- Ranked as No. 20 overall player and No. 3 guard by ESPN out of high school

Opponent	Start	Min.	FG-A	3PT-A	FT-A	0-D-T	PF	Ast.	TO	Blk.	St.	Pts.
USC UPSTATE	*	17	3-8	0-0	1-1	0-1-1	0	2	1	0	1	7
SAMFORD	*	25	2-12	1-5	0-0	0-0-0	1	1	0	0	2	5
GARDNER-WEBB	*	21	6-13	0-1	2-5	2-5-7	3	3	0	0	5	14
at Houston	*	25	1-3	0-0	2-4	0-3-3	2	1	2	0	2	4
SOUTH ALABAMA	*	24	1-8	1-3	1-2	0-3-3	4	0	2	0	0	4
STEPHEN F. AUSTIN	*	25	7-16	1-5	1-3	1-2-3	3	2	4	0	2	16
NORTH FLORIDA	*	31	6-15	0-2	4-5	0-2-2	3	1	3	0	3	16
BELMONT	*	31	6-13	1-4	5-7	3-1-4	2	4	5	0	3	18
at LSU	*	34	4-12	0-0	0-0	2-7-9	3	2	1	1	2	8
GEORGIA	*	16	2-5	0-0	2-2	1-3-4	2	1	0	0	1	6
at Ole Miss	*	29	9-16	3-5	2-2	1-4-5	4	2	4	0	3	23
at Florida	*	31	6-14	2-5	4-4	1-4-5	1	2	1	0	2	18
KENTUCKY	*	29	4-16	0-4	2-2	2-6-8	4	1	3	0	3	10
at Alabama	*	34	5-16	0-4	7-8	0-3-3	1	4	1	0	5	17
TEXAS A&M	*	36	8-15	4-8	1-2	1-3-4	3	3	3	0	3	21
at Arkansas	*	32	4-13	1-5	8-8	0-4-4	2	3	1	0	1	17
SOUTH CAROLINA	*	24	6-14	1-3	2-3	2-2-4	3	1	0	1	0	15
MISSOURI	*	38	10-17	4-6	6-9	1-3-4	1	1	1	0	2	30
at Georgia	*	28	5-15	0-2	2-3	0-3-3	3	1	2	0	1	12
ALABAMA	*	27	10-17	3-6	2-2	1-2-3	4	1	1	0	2	25
at Mississippi State ARKANSAS	*	35	9-16	0-0	6-7	0-7-7	2	0	4	0	1	24

#### SCOTT-GRAYSON'S CAREER STATISTICS

			Total		3-Point		F-Throw	s		Rebo	unds								Scoring	
Season	gp-gs	min/avg	fg-fga	pct	fg-fga	pct	ft-fta	pct	off	def	tot	avg	pf	fo	ast	to	blk	stl	pts av	g
2018-19*	29-0	193/6.7	25-51	.490	5-11	.455	19-26	.731	10	15	25	0.9	26	1	24	24	3	9	74 2.	.6
2020-21	21-21	590/28.1	114-274	.416	22-68	.324	60-79	.759	18	68	86	4.1	50	0	36	39	2	44	310 14.	.8
TOTAL	21-21	590/28.1	114-274	.416	22-68	.324	60-79	.759	18	68	86	4.1	50	0	36	39	2	44	310 14.	.8
All*	50-21	783/15.7	139-325	.428	27-79	.342	79-105	.752	28	83	111	2.2	76	1	60	63	5	53	384 7.	.7

	SEASON HIGHS	
	Points	
	30 vs. Missouri	2/7/21
	Rebounds	
	9 at LSU	12/31/20
	Assists	
	4 2x; last at Alabama	1/24/21
	Blocks	
_	1 2x; last vs. South Carolina	2/4/21
	Steals	
	5 2x; last at Alabama	1/24/21
	Field Goals	
	10 2x; last vs. Alabama	2/14/21
	Field Goal Attempts	
	17 2x; last vs. Alabama	2/14/21
	3-Point Field Goals	
	4 2x; last vs. Missouri	2/7/21
	3-Point FG Attempts	
	8 vs. Texas A&M	1/28/21
	Free Throws	
	8 at Arkansas	1/31/21
	Free Throw Attempts	
	9 vs. Missouri	2/7/21

CAREER HIGHS (incl. 18-19 at Bay	lor)
Points 30 vs. Missouri	2/7/21
Rebounds	2///21
9 at LSU	12/31/20
Assists	.2,5.,20
5 vs. St. Francis	11/8/18
Blocks	
1 3x; last vs. South Carolina	2/4/21
Steals	
5 2x; last at Alabama	1/24/21
Field Goals	
10 vs. Missouri	2/7/21
Field Goal Attempts	
17 vs. Missouri	2/7/21
3-Point Field Goals	2 /7 /24
4 2x; last vs. Missouri	2/7/21
3-Point FG Attempts 8 vs. Texas A&M	1/20/21
Free Throws	1/28/21
8 at Arkansas	1/31/21
Free Throw Attempts	1/2/1/21
9 vs. Missouri	2/7/211



# Carsen McFADDEN

#24

Freshman • Guard • 5-7

Fairview, Texas

Lovejoy HS

- Played 9 minutes vs. South Alabama; scored first 3 collegiate points and shared team lead with 3 assists (12/13)
- Made Auburn debut vs. USC Upstate (11/25); pulled down a rebound in final minute of game
- Joined Auburn as a walk-on in the summer of 2020
- All-state selection at Lovejoy HS as a senior and two-year team captain
- Owns high school records for rebounds in a single game (19), season (340) and career (1,047) and steals in a game (15), season (145) and career (418)
- Also competed in track & field
- · Has a twin sister, Claire, who also attends Auburn

Opponent	Start M	∕lin.	FG-A	3PT-A	FT-A	0-D-T	PF	Ast.	T0	Blk.	St.	Pts.
USC UPSTATE		1	0-0	0-0	0-0	0-1-1	0	0	0	0	0	0
SAMFORD						DNP						
GARDNER-WEBB		2	0-0	0-0	0-0	1-0-1	0	1	0	0	0	0
at Houston						DNP						
SOUTH ALABAMA		9	1-2	0-0	1-2	0-0-0	0	3	0	0	0	3
STEPHEN F. AUSTIN						DNP						
NORTH FLORIDA		2	0-1	0-0	0-0	0-0-0	0	0	0	0	1	0
BELMONT						DNP						
at LSU						DNP						
GEORGIA		4	0-0	0-0	0-0	0-0-0	0	0	1	0	0	0
at Ole Miss						DNP						
at Florida		2	0-0	0-0	0-0	1-0-1	0	0	0	0	0	0
KENTUCKY						DNP						
at Alabama						DNP						
TEXAS A&M						DNP						
at Arkansas						DNP						
SOUTH CAROLINA						DNP						
MISSOURI						DNP						
at Georgia						DNP						
ALABAMA						DNP						
at Mississippi State						DNP						
ARKANSAS												
í												

SEASON/CAREER HIGHS	
Points	
3 vs. South Alabama	12/13/20
Rebounds	
1 3x; last at Florida	1/17/21
Assists	
3 vs. South Alabama	12/13/20
Blocks	
Steals	
1 vs. North Florida	12/17/20
Field Goals	
1 vs. South Alabama	12/13/20
Field Goal Attempts	
2 vs. South Alabama	12/13/20
3-Point Field Goals	
3-Point FG Attempts	
Free Throws	
1 vs. South Alabama	12/13/20
Free Throw Attempts	
2 vs. South Alabama	12/13/20

#### McFADDEN'S CAREER STATISTICS

			Total		3-Point	:	F-Throws	s		Rebo	unds								Scori	ng	
Season	gp-gs	min/avg	fg-fga	pct	fg-fga	pct	ft-fta	pct	off	def	tot	avg	pf	fo	ast	to	blk	sti	pts	avg	
2020-21	6-0	21/3.5	1-3	.333	0-0	.000	1-2	.500	2	1	3	0.5	0	0	4	1	0	1	3	0.5	
TOTAL	6-0	21/3.5	1-3	.333	0-0	.000	1-2	.500	2	1	3	0.5	0	0	4	1	0	1	3	0.5	



## Morgan ROBINSON-NWAGWU



Sophomore • Guard • 5-8

Norcross, Ga.

Norcross HS

- Scored career-high 9 points in first career start at Florida (1/17)
- · Missed 3 games with ankle injury suffered in pregame warmups at Houston; returned to action vs. North Florida
- Career-high 4 steals; tied career-high with 6 points, 4 rebounds off the bench vs. USC Upstate (11/25)
- Played in all 29 games as a freshman; averaged 1.3 points, 1.3 rebounds, 1.5 assists, 0.7 steals in 10.9 minutes/game
- Scored season-high 6 points vs. Bethune-Cookman (12/15) and Florida (1/9)
- Season-high 4 rebounds twice, vs. ODU (11/14) and vs. Alabama (1/12)
- Recorded 3 rebounds, 2 assists, 2 steals at Missouri (2/27)
- Season-high 4 assists at TCU (12/7)

at Tennessee

• Ranked as No. 28 guard nationally by ESPN HoopGurlz; first-team all-state selection at Norcross HS by Atlanta Journal-Constitution

Opponent	Start	Min.	FG-A	3PT-A	FT-A	0-D-T	PF	Ast.	TO	Blk.	St.	Pts.
USC UPSTATE		17	3-5	0-1	0-0	0-4-4	1	2	1	0	4	6
SAMFORD		9	0-1	0-1	0-0	0-0-0	1	1	2	0	1	0
GARDNER-WEBB		10	1-3	0-0	0-0	0-2-2	1	2	1	0	1	2
at Houston						DNP						
SOUTH ALABAMA						DNP						
STEPHEN F. AUSTIN						DNP						
NORTH FLORIDA		6	0-1	0-1	0-0	0-1-1	0	2	1	0	0	0
BELMONT		6	0-1	0-1	0-0	0-1-1	0	1	2	0	1	0
at LSU		13	0-2	0-1	0-0	0-0-0	1	0	2	1	0	0
GEORGIA		9	1-1	0-0	0-0	0-1-1	1	0	3	0	1	2
at Ole Miss		13	0-1	0-0	2-2	0-0-0	0	6	2	0	3	2
at Florida	*	31	2-6	1-3	4-5	1-2-3	2	2	6	0	1	9
KENTUCKY	*	18	1-4	0-1	2-2	1-1-2	0	2	4	0	0	4
at Alabama	*	11	0-2	0-1	0-0	0-1-1	0	1	1	0	0	0
TEXAS A&M		2	0-1	0-0	0-0	0-0-0	0	0	2	0	0	0
at Arkansas						DNP						
SOUTH CAROLINA		3	0-2	0-0	0-0	0-0-0	0	1	0	0	0	0
MISSOURI		2	0-0	0-0	0-0	0-0-0	0	0	0	0	0	0
at Georgia						DNP						
ALABAMA						DNP						
at Mississippi State						DNP						
ARKANSAS												

SEASON HIGHS	
Points	
9 at Florida	1/17/21
Rebounds	
4 vs. USC Upstate	11/25/20
Assists	
6 at Ole Miss	1/7/21
Blocks	
1 at LSU	12/31/20
Steals	
4 vs. USC Upstate	11/25/20
Field Goals	
3 vs. USC Upstate	11/25/20
Field Goal Attempts	
6 at Florida	1/17/21
3-Point Field Goals	4 (47 (7)
1 at Florida	1/17/21
3-Point FG Attempts	4 /47 /24
3 at Florida	1/17/21
Free Throws 4 at Florida	1 /17 /21
	1/17/21
Free Throw Attempts 5 at Florida	1 /17 /21
3 at Fibling	1/17/21
CAREER HIGHE	
CAREER HIGHS	
Points	1/17/21
Points 9 at Florida	1/17/21
Points 9 at Florida Rebounds	
Points 9 at Florida Rebounds 4 3x; last vs. USC Upstate	1/17/21 11/25/20
Points 9 at Florida Rebounds	11/25/20
Points 9 at Florida Rebounds 4 3x; last vs. USC Upstate Assists	
Points 9 at Florida Rebounds 4 3x; last vs. USC Upstate Assists 6 at Ole Miss Blocks	11/25/20
Points 9 at Florida Rebounds 4 3x; last vs. USC Upstate Assists 6 at Ole Miss Blocks	11/25/20
Points 9 at Florida Rebounds 4 3x; last vs. USC Upstate Assists 6 at Ole Miss Blocks 1 3x; last at LSU	11/25/20
Points 9 at Florida Rebounds 4 3x; last vs. USC Upstate Assists 6 at Ole Miss Blocks 1 3x; last at LSU Steals	11/25/20 1/7/21 12/31/20
Points 9 at Florida Rebounds 4 3x; last vs. USC Upstate Assists 6 at Ole Miss Blocks 1 3x; last at LSU Steals 4 vs. USC Upstate Field Goals	11/25/20 1/7/21 12/31/20
Points 9 at Florida Rebounds 4 3x; last vs. USC Upstate Assists 6 at Ole Miss Blocks 1 3x; last at LSU Steals 4 vs. USC Upstate Field Goals	11/25/20 1/7/21 12/31/20 11/25/20
Points 9 at Florida Rebounds 4 3x; last vs. USC Upstate Assists 6 at Ole Miss Blocks 1 3x; last at LSU Steals 4 vs. USC Upstate Field Goals 3 2x; last vs. USC Upstate	11/25/20 1/7/21 12/31/20 11/25/20
Points 9 at Florida Rebounds 4 3x; last vs. USC Upstate Assists 6 at Ole Miss Blocks 1 3x; last at LSU Steals 4 vs. USC Upstate Field Goals 3 2x; last vs. USC Upstate Field Goal Attempts	11/25/20 1/7/21 12/31/20 11/25/20 11/25/20
Points 9 at Florida Rebounds 4 3x; last vs. USC Upstate Assists 6 at Ole Miss Blocks 1 3x; last at LSU Steals 4 vs. USC Upstate Field Goals 3 2x; last vs. USC Upstate Field Goal Attempts 12 vs. Florida	11/25/20 1/7/21 12/31/20 11/25/20 11/25/20
Points 9 at Florida Rebounds 4 3x; last vs. USC Upstate Assists 6 at Ole Miss Blocks 1 3x; last at LSU Steals 4 vs. USC Upstate Field Goals 3 2x; last vs. USC Upstate Field Goal Attempts 12 vs. Florida 3-Point Field Goals 1 3x; last at Florida 3-Point FG Attempts	11/25/20 1/7/21 12/31/20 11/25/20 11/25/20 1/9/20 1/17/21
Points 9 at Florida Rebounds 4 3x; last vs. USC Upstate Assists 6 at Ole Miss Blocks 1 3x; last at LSU Steals 4 vs. USC Upstate Field Goals 3 2x; last vs. USC Upstate Field Goal Attempts 12 vs. Florida 3-Point Field Goals 1 3x; last at Florida 3-Point FG Attempts 5 vs. Florida	11/25/20 1/7/21 12/31/20 11/25/20 11/25/20 1/9/20
Points 9 at Florida Rebounds 4 3x; last vs. USC Upstate Assists 6 at Ole Miss Blocks 1 3x; last at LSU Steals 4 vs. USC Upstate Field Goals 3 2x; last vs. USC Upstate Field Goal Attempts 12 vs. Florida 3-Point Field Goals 1 3x; last at Florida 3-Point FG Attempts 5 vs. Florida Free Throws	11/25/20 1/7/21 12/31/20 11/25/20 11/25/20 1/9/20 1/17/21
Points 9 at Florida Rebounds 4 3x; last vs. USC Upstate Assists 6 at Ole Miss Blocks 1 3x; last at LSU Steals 4 vs. USC Upstate Field Goals 3 2x; last vs. USC Upstate Field Goal Attempts 12 vs. Florida 3-Point Field Goals 1 3x; last at Florida 3-Point FG Attempts 5 vs. Florida Free Throws 4 at Florida	11/25/20 1/7/21 12/31/20 11/25/20 11/25/20 1/9/20 1/17/21
Points 9 at Florida Rebounds 4 3x; last vs. USC Upstate Assists 6 at Ole Miss Blocks 1 3x; last at LSU Steals 4 vs. USC Upstate Field Goals 3 2x; last vs. USC Upstate Field Goal Attempts 12 vs. Florida 3-Point Field Goals 1 3x; last at Florida 3-Point FG Attempts 5 vs. Florida Free Throws	11/25/20 1/7/21 12/31/20 11/25/20 11/25/20 1/9/20 1/17/21 1/9/20

#### **ROBINSON-NWAGWU'S CAREER STATISTICS**

			Total		3-Point		F-Throw	s		Rebo	unds								Scori	ng
Season	gp-gs	min/avg	fg-fga	pct	fg-fga	pct	ft-fta	pct	off	def	tot	avg	pf	fo	ast	to	blk	stl	pts	avg
2019-20	29-0	314/10.8	13-64	.203	2-10	.200	11-21	.524	13	25	38	1.3	32	1	44	46	2	19	39	1.3
2020-21	14-3	151/10.8	8-30	.267	1-10	.100	8-9	.889	2	13	15	1.1	7	0	20	27	1	12	25	1.8
TOTAL	43-3	465/10.8	21-94	.223	3-20	.150	19-30	.633	15	38	53	1.2	39	1	64	73	3	31	64	1.5

#### Game 1: Nov. 25, 2020 Auburn 82, USC Upstate 41 Auburn Arena Auburn, Ala.

#### USC Upstate 41 • 0-1,0-0 Big Sout 2-7 1-5 0-7 2-7 0-2 5-11 1-2 2-5 0-1 1-2 Denijsha Wilson Molly McCutcheon Anda Kuzmina Anda Kuzmina Dakota McCaughan Gift Sampson Lillian Flantos Maya Timberlake Molly Coleman 2 4 6 1 14-49 7-21 6-6 5 21 26 19 41 13 25 0 9 200 1st - FG %: 1-10 10.0% 2nd: 2-11 18.2% 3rd: 7-15 46.7% 3FG %: 0-4 0.0% 1-6 16.7% 5-7 71.4% FT %: 0-0 0.0% 2-2 100.0% 4-4 100.0% 4th: 4-13 30.8% 1-4 25.0% 0-0 0.0% se Player O Unique Thompson Annie Hughes Alcha Coulibaly Kira Lowery H. Scott-Grayson Keya Patton Sania Wells Romi Levy Jala Jordan Jala Jordan Romi Levy Jala Jordan Romi McGdden M. Robinson-Nwagwu Team 1st - FG %: 6-15 40.0% 2nd: 8-15 53.3% 3rd: 8-19 42.1% 3FG %: 2-5 40.0% 3-7 42.9% 3-6 50.0% FF %: 2-2 100.0% 5-5 100.0% 4-4 100.0% 4th: 8-16 50.0% 0-2 0.0% 3-6 50.0% Officials: Ashlee Goode,Kylie Galloway,Michael McConnell Technical fouls: USC Upstate-None. Auburn-None. Attendance: 588 2020-21 Women's Basketball. Round: 0. Auburn vs USC Upstate. Played at Auburn 1st 2nd 3rd 4th Total 2 7 23 9 41 16 24 23 19 82 | In Off 2nd Fast | Points Paint 1/0 Chance Break Bench USCU 6 7 2 0 23 | AU 42 21 15 8 51 Last FG - USCU 4th-00:15, AU 4th-01:32. Larnest lead - USCU None AU by 43 4th-00:26

**AUBURN**-- The new-look Auburn women's basketball team showcased its depth, speed and balance in their season-opener, running away with an 82-41 win over USC Upstate Wednesday night at Auburn Arena.

All 14 players on the roster saw action for the Tigers (1-0), 11 of the 14 found the scoresheet, and 12 players grabbed at least one rebound. Auburn's trademark defense was back, too, turning 25 USC Upstate (0-1) turnovers into 21 points.

Senior Unique Thompson and redshirt sophomore Jala Jordan shared the team lead with 16 points apiece. Thompson also pulled down seven rebounds to lead the Tigers, but the Tigers' 45 rebounds were spread amongst 13 players as Auburn did a great job crashing the boards.

Auburn's newcomers made an immediate impact. Along with Jordan's 16 points and three rebounds, freshman Romi Levy turned some heads with eight points, three rebounds, two assists and two steals. Sophomore transfer Honesty Scott-Grayson finished with seven points and two assists in her Auburn debut. And fellow newcomers Keya Patton, Kira Lowery, Aicha Coulibaly, Alaina Rice and Alycia Reese all found their way onto the scoresheet. Rice was the team's assist leader with five on the night, and Coulibaly had Auburn's only blocked shot.

Among the returners, sophomore Morgan Robinson-Nwagwu matched a career-high with six points along with four rebounds and a team-leading four steals, a career-best. And Sania Wells finished with seven points, one shy of her career-high.

As a team, Auburn shot 46.2 percent from the floor (30-65) and hit 8-of-20 3-point attempts (40%). The Tigers also knocked down 12-of-17 attempts at the line (82.4%). The Tigers outrebounded the Spartans 45-26.

Auburn never trailed, jumping out to a 16-0 lead before the Spartans got on the board late in the first quarter to make it 16-2 after one period. That lead would balloon to 31 points at the end of the first half as the Tigers led 40-9; it's the first time Auburn has held an opponent to single digits since the 2016-17 season when Jacksonville scored just eight in the opening 20 minutes.

#### Game 2: Nov. 28, 2020 Auburn 66, Samford 64 Auburn Arena Auburn, Ala.

Sai	dal Basketball Box Score – G mford vs Auburn /28/20 6:00 pm at A			al Statistic	38										
Sa	mford 64 • 0-2,0-0	SoCor	1												
			Total	3-Ptr		Reb	oun	ds							
	Player		FG-FGA	FG-FGA	FT-FTA	Off	Def	Tot	PF	TP	Α	TO	Blk	StI	Min
14	Annie Ramil	f	2-7	0-0	0-0	0	6	6	3	4	3	4	0	2	34
45	Natalie Armstrong		5-7	0-1	0-0	2	4	6	5	10	0	- 1	2	1	26
03	Shauntai Battle		8-12	2-6	1-2	1	3	4	0	19	1	6	0	0	40
21	Katie Allen	q	6-11	6-10	3-4	1	5	6	1	21	2	2	0	3	35
22	Raven Omar	9	4-8	0-2	1-2	1	2	3	5	9	8	5	0	1	37
12	Mallory Hampton	,	0-1	0-1	0-0	0	1	1	2	0	0	1	0	0	8
33	Makaila Woolard		0-2	0-2	1-2	0	3	3	3	1	0	î	0	0	20
,,,	Team		0.2	0.2		2	1	3	_	- 1		1			
-	Totals		25-48	8-22	6-10	7	25	32	19	64	14	21	2	7	200
	- FG %: 7-12 58.3% 2nd 3FG %: 2-5 40.0% FT %: 0-0 0.0%	0-2 2-4	44.4% 0.0% 50.0%	3rd: 6-12 1-4 3-4	50.0% 25.0% 75.0%	4th:	8-15 5-11 1-2	5 4	3.3% 5.5% 0.0%	Gam		22 :	52.1% 36.4% 60.0%	R	Deadball ebounds 4
Au	burn 66 • 2-0,0-0 S	EC		3-Ptr											
			Total				oun								
12	Player			FG-FGA			Def			TP		TO		Stl	Min
0	Unique Thompson	f	4-10	0-0	8-10	5	6	11	2	16	1	3	0	5	33
13	Annie Hughes	9	2-7	0-3	1-3	1	0	1	2	5	1	1	0	1	20
15	Aicha Coulibaly	9	2-5	0-2	0-0	2	2	4	1	4	1	0	0	0	15
3	Kira Lowery	q	4-6	1-2	3-4	0	0	0	0	12	4	1	0	2	24
13	H. Scott-Grayson	9	2-12	1-5	0-0	0	0	0	1	5	1	0	0	2	26
11	Keya Patton		3-9	3-7	0-0	0	1	1	2	9	0	1	0	0	20
12	Sania Wells		0-0	0-0	0-0	0	0	0	0	0	0	0	0	0	4
1	Romi Levy		2-5	1-3	1-2	1	2	3	2	6	1	2	0	3	25
4	Jala Jordan		3-4	1-2	1-2	2	2	4	3	8	0	1	1	0	13
2	Alaina Rice		0-1	0-0	1-2	2	0	2	0	1	1	1	0	0	10
30	M. Robinson-Nwagwu		0-1	0-1	0-0	0	0	0	1	0	1	2	0	1	10
	Team					5	2	7							
	Totals		22-60	7-25	15-23	18	15	33	14	66	11	12	1	14	200
1st	- FG %: 8-12 66.7% 2nd 3FG %: 5-7 71.4% FT %: 1-2 50.0%	1-6 3-6	31.6% 16.7% 50.0%	3rd: 4-14 0-7 4-5	28.6% 0.0% 80.0%	4th:	4-15 1-5 7-10	2	6.7% 0.0% 0.0%	Game	7- 15	25	36.7% 28.0% 65.2%	R	Deadball ebounds 3,1
ecl	cials: Saif Esho,Maggie Tien nnical fouls: Samford-None. ndance: 540 J-21 Women's Basketball. I	Aubur	n-None.		ord. Play	ed at a	Aubu	m A	ren						
Sco	re by periods	1st	2nd 3rd	d 4th	Total				In	0		2nd		ast	
Sar	nford	16	10 16	22	64		Point	s	Paint	T/			e Bn		Bench
Aut	urn	22	16 12	16	66		SU		28 28	2		5 15		5	24
ast	FG - SU 4th-00:07, AU 4th-00 est lead - SU by 3 1st-09:01, ed for 00:37. AU led for 37:54	AU by 1							S	core to sad ch	led -	1 time	e		

**AUBURN**-- Senior Unique Thompson picked up her first double-double of the season, and Auburn was able to fend off a late 3-point flurry from Samford to pick up a 66-64 win Saturday night at Auburn Arena.

The Tigers (2-0) led by as many as 16 early in the second half. But Samford (0-2) chipped away over the final 20 minutes – led by five 3-pointers from the Bulldogs' Katie Allen in the fourth quarter, three of them in the final 79 seconds – to put major pressure on the Tigers.

A pair of key shots from redshirt sophomore Jala Jordan kept the Bulldogs at bay, and clutch free throws from Thompson and junior Kira Lowery secured the win as Samford missed a final 3-point heave at the buzzer.

Thompson led Auburn with 16 points for the second straight game and pulled down 11 rebounds for her first double-double of the season and 43rd of her career. She also led the Tigers with five steals. Lowery added 12 points on 4-of-6 shooting and had a team-leading four assists in her second game as a Tiger. She also added a pair of steals.

The Tigers led 22-16 after one on the strength of hitting five of their first seven 3-point attempts of the night. But they would only make 2-of-18 from long range the rest of the way. Crashing the offensive glass in the second quarter helped pad the lead to 38-26 at the break.

It would be 42-26 less than a minute into the third on back-to-back buckets from Lowery, but from there, Auburn began to cool as Samford heated up. The Tigers saw their lead shrink to 50-42 at the end of three, then an 8-4 Bulldog run over the first three minutes of the fourth cut it to 54-50.

Auburn would make just two more field goals the rest of the way – both clutch shots from Jordan in the final three minutes. Her second, a 3-pointer with under a minute to play, pushed the lead to five at 61-56. From there, Allen sank two treys in a 10-second stretch, sandwiched around four free throws from Thompson and Lowery, to make it a 1-point game at 65-64. Lowery was fouled again, made one of two, and a long-range heave from Samford's Makaila Woolard was off the mark.

#### Game 3: Dec. 1, 2020 Auburn 97, Gardner-Webb 61 Auburn Arena Auburn, Ala.

	Discorr	- 1	Total	3-Ptr	FT-FTA		ound		PF	TP	А	то.	Blk	Stl	L
-	Player		1-7	1-3				4	2		0			0	Н
34	Alexis Hueston	f	2-3	0-0	0-0	0	4	1	3	3	1	2	0	0	
24	Lyrissa Deans	c	4-11	3-8	2-2		1		3		4	3	0		
01	Ki'Ari Cain Jhessyka Williams	9	2-10	1-6	2-2	0	6	1	2	13	3	5	1	1 2	
12	Alasia Smith	9	3-6	1-6	3-5	3	4	7	3	10	0	0	0	0	
30	Alasia Smith Micabla Funderburk	q	1-2	1-4	0-0	0	0	0	1	3	1	0	0	0	
	Lauren Bevis	- 1	1-2	1-1	0-0	3	1	4	1	3	1	8	0	0	
02	Cierra Bell	-1	1-9	0-3	2-2	2	2	4	4	4	0	2	0	2	
13	Laura Kozo	- 1	1-9	0-3	0-0	1	0	1	0	2	0	0	0	0	
22	Nia Lee	-1	0-0	0-0	0-0	1	0	1	0	0	0	0	0	0	
31	Emily Gillis	- 1	0-0	0-0	0-0	0	0	Ô	1	0	1	0	0	2	
33	Emma Capps	-1	4-11	1-5	3-5	4	3	7	3	12	0	2	0	0	Н
42	Gabrielle Caponegro	- 1	0-0	0-0	0-0	0	0	0	0	0	0	1	0	0	
42	Team	-1	0-0	0-0	0-0	3	2	5	0	٧	0	1		0	
_	Totals	-	20-68	9-37	12-17	18	23	41	23	61	11	24	2	7	1
													_	-	
1st	- FG %: 3-15 20.0% 2nd: 7-: 3FG %: 2-11 18.2% 3-		46.7%	3rd: 5-19	26.3%	4th:	5-19 2-9		6.3%	Game	: 20	-68 27	29.4%		Dea
	FT %: 1-2 50.0% 2-		66.7%	3-5	60.0%		6-7	8	5.7%				70.6%		ceb
	burn 97 • 3-0.0-0 SEC														
Au	burn 97 • 3-0,0-0 SEC														
			Total	3-Ptr			ound								
	Player		FG-FGA	FG-FGA	FT-FTA	Off	Def '	Tot	PF	TP	Α	TO	Blk	Stl	
20	Unique Thompson	f	9-12	0-0	3-4	5	7	12	2	21	0	1	0	4	
03	Annie Hughes	9	2-4	0-0	2-2	1	3	4	1	6	1	1	0	1	
05	Aicha Coulibaly	9	4-7	0-1	2-6	3	3	6	1	10	0	1	0	0	
13	Kira Lowery	9	1-4	0-0	1-1	1	0	1	0	3	0	0	0	0	
23	H. Scott-Grayson	g	6-13	0-1	2-5	2	5	7	3	14	3	0	0	5	
00	Alycia Reese		1-1	0-0	0-0	0	0	0	0	2	0	1	0	0	ı
01	Keya Patton		5-9	0-2	4-6	1	0	1	0	14	2	0	0	1	
02	Sania Wells		0-2	0-1	2-2	0	1	1	3	2	2	2	0	1	ı
04	Riley Donahue		1-1	1-1	0-0	0	0	0	0	3	0	1	0	0	
11	Romi Levy		4-6	1-1	0-2	0	2	2	1	9	1	2	2	2	ı
14	Jala Jordan		5-10	0-4	1-1	1	4	5	4	11	- 4	0	1	1	
22	Alaina Rice		0-1	0-0	0-0	0	1	1	1	0	0	1	0	0	
24	Carsen McFadden		0-0	0-0	0-0	1	0	1	0	0	1	0	0	0	
30	M. Robinson-Nwagwu		1-3	0-0	0-0	0	2	2	1	2	2	1	0	1	
	Team	_				1	3	4							L
	Totals	J	39-73	2-11	17-29	16	31	47	17	97	16	11	3	16	2
1st	- FG %: 10-19 52.6% 2nd: 9-	18	50.0%	3rd: 9-17	52.9%	4th:	11-19	> 5	7.9%	Game	: 39-	-73	53.4%	- 1	Des
	3FG %: 0-4 0.0% 0- FT %: 8-10 80.0% 3-	1	0.0%	0-3	0.0%		2-3	6	6.7%		2-	11	18.2%	F	Reb
		-			5U.0%		2-5	4	0.0%		17-	29	30.0%		-
	cials: Roy Gulbeyan,Brian Garla														
	hnical fouls: Gardner-Webb-Nor	e.	Aubum-N	lone.											
	endance: 487														
202	0-21 Women's Basketball. Rour	ia:	u. Aubun	n vs Gard	ner-Webb	. Play	ea at	Aul	oum						
	ore by periods 1s	t I	2nd 3rd	4th	Total				In	Of	¥	2nd	R	ect	
Sco	dner-Webb 9		19 15		61		Point	s	Paint	TΛ	0 0	Thanc	e Bri	aak	Ве
					97		GW		18	14		17		7	- 2
Gar	79														
	ourn 28	3	21   22	26	97		AU		62	25	5	18	1	4	4

**AUBURN**-- Five Auburn players scored in double-figures, and Auburn's defense helped lead the charge as the Tigers ran away from Gardner-Webb with a 97-61 victory Tuesday night at Auburn Arena.

The Tigers (3-0) shot better than 50 percent in all four quarters, finishing at 53.4 percent for the game, and turned 24 turnovers by Gardner-Webb (0-2) into 25 points. All 14 players dressed saw the floor for Auburn, and 12 of 14 found their way onto the scoresheet.

Auburn's 97 points equaled its highest scoring output of the Terri Williams-Flournoy era, matching a 97-point effort in the season opener against Grambling State in 2018

Thompson led Auburn with 21 points and 12 rebounds for her second double-double in as many games; she now has 44 in her career. She also had four steals on the night.

Redshirt sophomore Honesty Scott-Grayson and junior Keya Patton both had their best Auburn performances to date as both tallied 14 points. Scott-Grayson also pulled down a season-best seven rebounds along with a team-best five steals and three assists. Jala Jordan hit double-digits for the second time this season with an 11-point night along with a team-best four assists, and freshman Aicha Coulibaly finished with a season-best 10 points and six rebounds.

Freshman Romi Levy just missed double-digits with a nine-point effort that also included grab two rebounds, two steals and two blocks, one of which saw her sprint from half-court after a turnover to reject an otherwise open layup for the Runnin' Bulldogs. Annie Hughes added six points, all in the first few minutes. And freshman walk-on Riley Donahue scored her first collegiate points, hitting a 3-pointer in the final minute off an offensive rebound and assist from fellow freshman walk-on Carsen McFadden.

After Gardner-Webb hit the first basket of the game, Auburn pulled away early and never looked back, leading 28-9 after one period and 49-28 at the half. The Tigers kept up the pressure throughout, holding the Runnin' Bulldogs to a 29.4 percent shooting effort.

#### Game 4: Dec. 5, 2020 Houston 71, Auburn 61 Fertitta Center Houston, Texas

#### Official Basketball Box Score – Game Totals – Final Statistics Auburn vs Houston 12/05/20 12:00 pm at Houston, TX Auburn 61 • 3-1,0-0 SEC Player Romi Levy Unique Thompson Aicha Coulibaly Kira Lowery H. Scott-Grayson 14 32 12 22 25 16 22 15 13 26 3 0 26 0 2 4 10 6 0 0 0-1 0-0 0-1 0-0 2-3 0-2 0-1 0-0 0-4 0-0 6-7 0-2 0-0 2-4 0-0 2-2 0-0 0-0 5-5 0-0 H. Scott-Gray. Alycia Reese Keya Patton Sania Wells Annie Hughes Jala Jordan Alaina Rice 1st - FG %: 3-12 25.0% 2nd: 4-17 23.5% 3FG %: 0-1 0.0% 0-5 0.0% FT %: 3-6 50.0% 0-0 0.0% 3rd: 7-14 50.0% 1-2 50.0% 8-10 80.0% 4th: 8-18 44.4% 1-4 25.0% 4-4 100.0% Game: 22-61 36.1% 2-12 16.7% 15-20 75.0% Houston 71 • 2-1,0-0 AAC Total 3-Ptr Rebounds | Rebounds | Ref-GA | Ref-G Player Bria Patterson Tatyana Hill Dymond Gladney Britney Onyeje Julia Blackshell-Fai Eryka Sidney Miya Crump Laila Blair Daphane White Jazmaine Lewis Team PF TP 3 2 5 8 2 18 3 15 2 3 1 2 1 8 0 5 4 10 0 0 Team Totals 71 18 17 1 11 200 1st -FG %: 9-23 39.1% 2nd: 5-14 35.7% 3nd: 8-17 47.1% 4th: 4-10 40.0% 3RG %: 3-11 27.3% 2-6 33.3% 4-10 40.0% 1-3 33.3% FF %: 1-2 50.0% 0-0 0.0% 0-0 0.0% 8-10 80.0% Officials: Pualani Spurlock-Welsh,Tom Danaher,Joseph Vaszily Technical fouls: Auburn-None. Houston-None. Attendance: 509 2020-21 Women's Basketball. Round: 0. Auburn vs Houston. Played at Fertitta Ce Score by periods 1st 2nd 3rd 4th Total 9 8 23 21 61 22 12 20 17 71 In Off 2nd Fast Points Paint T/O Chance Break Bench AU 34 17 19 7 29 UH 30 21 9 6 25 Last FG - AU 4th-00:55, UH 4th-00:43. Largest lead - AU None, UH by 17 2nd-03:53. AU led for 00:00. UH led for 38:15. Game, was tied for 01:26.

**HOUSTON**-- Auburn senior Unique Thompson scored 26 points and had 23 rebounds, but the Tigers were unable to climb out of a deep first-half hole as Auburn fell for the first time this season, 71-61 at Houston.

The Tigers (3-1) had turnover trouble early, went cold for a large portion of the second quarter, and dealt with foul trouble to key contributors as Houston (2-1) took a 34-17 halftime lead. But Auburn fought back in the second half, cutting the deficit to as few as six points before running out of time to complete the comeback.

Thompson's career night was the first 20-point, 20-rebound game by an Auburn player since 1993, when Lauretta Freeman had 30 points and 21 rebounds against Alabama. Thompson's 23 rebounds tied for the thirdmost in a game in Auburn history, the most since Sharon Stewart had 23 against Vanderbilt in 1988. She now has three double-doubles in four games this year and 45 for her career.

But the rest of Auburn's offense struggled as the Tigers shot 36 percent for the game (22-of-61) and hit just two 3-pointers. Both of those treys came from junior Alycia Reese, the Chattahoochee Valley CC transfer, who scored 10 points off the bench. Jala Jordan added 13 points and five rebounds, hitting 5-of-5 free throws.

Auburn turned the ball over 10 times in the first quarter and finished with 23 for the game, which turned into 21 Houston points. The Cougars led 22-9 after one, then with Thompson on the bench in foul trouble, both teams went cold to start the second before Houston took a 34-17 lead to the break.

The Tigers started chipping away, cutting the deficit to 14 at the end of the quarter and getting within single digits with 6:47 to play. It would be as close as six points at 59-53 with 4:18 to play after a Jordan layup. But every time Auburn threatened to get within striking distance, Houston answered. The Cougars hit four of their final five shots in the game to extinguish Auburn's comeback hopes.

## Game 5: Dec. 13, 2020 Auburn 74, South Alabama 66 Auburn Arena Auburn, Ala.

So	uth Alabama 66 • 3-	2,0-0	Sun B	elt											
			Total	3-Ptr			oun								
	Player		FG-FGA	FG-FGA	FT-FTA	Off	Def '	Tot	PF	TP	Α	TO	Blk	Stl	Min
22	Jaylen Mallard	f	3-4	0-1	2-2	1	3	4	4	8	0	0	0	1	28
35	Antoinette Lewis	c	5-13	0-1	5-10	5	5	10	5	15	2	6	3	2	31
03	Jayla Morrow	g	2-5	2-4	1-2	0	2	2	2	7	2	4	0	3	35
04	Mahogany Vaught	g	4-13	1-2	4-5	0	5	5	3	13	6	4	0	8	38
45	Devyn Lowe	g	4-13	4-9	1-2	1	2	3	3	13	0	2	0	1	36
02	Serin Dunne		0-0	0-0	0-0	0	2	2	0	0	1	1	0	0	7
10	Janelle Jones		0-2	0-2	0-0	0	0	0	2	0	0	1	0	0	4
11	Jadona Davis		3-6	0-0	4-6	1	4	5	2	10	0	2	2	0	20
34	Ashanti Lavergne		0-0	0-0	0-0	0	0	0	0	0	0	0	0	0	1
	Team					3	3	6				1			
	Totals		21-56	7-19	17-27	11	26	37	21	66	11	21	5	15	200
	3FG %: 4-4 100.0% FT %: 1-2 50.0%	5-13 3-5 4-6	38.5% 60.0% 66.7%	3rd: 7-18 0-4 2-5	38.9% 0.0% 40.0%	4th:	3-13 0-6 10-14		3.1% 3.0% 1.4%	Game	7: 17:	19	37.5% 36.8% 63.0%		Deadba ebour 7
Au	burn 74 • 4-1,0-0 SE	C	Total	3-Ptr		0-6	nun								
				FG-FGA						1					
22	Player						Def '		PF	TP	_A		Blk	Stl	Min
14	Jala Jordan	f	2-8	1-6	1-2	1	4	5	4	6	2	4	3	0	23
20	Unique Thompson	f	6-14	0-0	9-9	7		14	5	21	0	4	0	5	31
03	Annie Hughes	9	4-8	3-5	0-0	0	3	3	3	11	0	0	0	2	32
13	Kira Lowery	9	3-7	0-0	4-5	1	1	2	1	10	0	2	0	2	28
23	H. Scott-Grayson	9	1-8	1-3	1-2	0	3	3	4	4	0	2	0	0	24
	Sania Wells		3-10	3-6	2-4	1		1	0	11	2		0	0	25
			0-0	0-0	0-0	0	0	0	1	0	0	0	0	0	0+
04	Riley Donahue			0-0	0-0	1		7	1	0	0	0	0	0	4
04	Kiyae' White								1	8		2	0	3	24
04 10 11	Kiyae' White Romi Levy		3-6	0-2	2-2	4	3								
04 10 11	Kiyae' White Romi Levy Carsen McFadden			0-2 0-0	2-2 1-2	o	0	0	0	3	3	0	0	0	9
04 10 11	Kiyae' White Romi Levy Carsen McFadden Team		3-6 1-2	0-0	1-2	0	0	0	Ō	3	3	_	_	_	_
04 10 11	Kiyae' White Romi Levy Carsen McFadden		3-6			o	0	0			3	16	0	12	_
02 04 10 11 24	Kiyae' White Romi Levy Carsen McFadden Team Totals	5-15 5-10 1-2	3-6 1-2	0-0	1-2 20-26 50.0% 33.3%	0 3 18	0	0 6 44	Ō	74	3	16	_	12	200 Deadb
04 10 11 24 1st Offi Tect Atte 202	Kiyae' White Romi Levy Carsen McFadden Team Totals  - FG %: 5-20 25.0% 2nd: 3FG %: 0-6 0.0% 67.7% 2nd: nincials: Ashlee Goode, Meadow nincial fouis: South Alabamandance: 520 0-21 Women's Basketball. R	S-10 1-2 Overs None. ound:	3-6 1-2 23-65 33.3% 50.0% 50.0% street,Bev Auburn-1 0. Auburn-1	0-0 8-22 3rd: 8-16 1-3 8-10 erly Robe Vone. n vs Souti	1-2 20-26 50.0% 33.3% 80.0% rts	0 3 18 4th:	0 3 26 5-14 2-3 9-11	0 6 44	0 20 5.7% 5.7% 1.8% bur	74 Game	3 10 23- 8- 20-	16 65 22 26	3 35.4% 36.4% 76.9%	12	200 Deadb ebour 4,1
04 10 11 24 1st Dffi Ted Atte 202	Kiyae' White Romi Levy Carsen McFadden Team Totals  -F6 %: 5-20 25.0% 2nd: 3376 %: 0-6 0.0% F7 %: 2-3 66.7% cists: Ashlee Goode, Meadow hnical fouis: South Alabama- endance: 520 0-21 Women's Basketball, R	5-10 1-2 Overs None.	3-6 1-2 23-65 33.3% 50.0% 50.0% street,Bev Auburn-I	0-0 8-22 3rd: 8-16 1-3 8-10 erly Robe None. n vs South	1-2 20-26 50.0% 33.3% 80.0% rts	0 3 18 4th:	0 3 26 5-14 2-3 9-11	0 6 44	0 20 5.7% 5.7% 1.8%	74 Game	3 10 :: 23- 8- 20-	16 65 22 26	3 35.4% 36.4% 76.9%	12	200 eadb

**AUBURN**-- A shorthanded Auburn women's basketball team fought its way back from an early double-digit deficit to earn a 74-66 win over South Alabama Sunday afternoon at Auburn Arena.

Led by 21 points and 14 rebounds from senior Unique Thompson, four players scored in double-figures as the Tigers (4-1) trailed by as many as 12 and led by as many as 12 in a game that was truly a tale of two halves.

A flurry of 3-pointers to open the game gave South Alabama (3-2) an early lead, and a cold streak by the Tigers to open the second period pushed the Jaguars' lead to as many as 12 points at 24-12 with 6:04 to play in the half. But Auburn knocked down five straight 3-pointers in the final four minutes of the period to cut the halftime deficit to just six at 34-28.

With the Jaguars still holding the lead as the teams traded buckets the first six minutes of the second half, Auburn turned USA turnovers into points in a 9-0 run that spanned 82 seconds late in the quarter to take a 49-46 lead, its first since it was 2-0 to start the game. The Tigers would never trail again. pushing their lead to as many as 12 points with just over a minute to play.

Thompson's double-double was her fourth of the season and 46th of her career; she's totaled 47 points and 37 rebounds over her last two games. Sophomore Sania Wells added a career-high 11 points, knocking down three 3-pointers and a pair of free throws to go along with a pair of assists.

Sophomore Annie Hughes also poured in 11 points with a career-high three 3-pointers, and junior Kira Lowery added 10 points on the night. Freshman Romi Levy also had a strong performance with 8 points, 7 rebounds, 3 assists and 3 steals.

Auburn missed its first 11 3-point attempts of the night but made eight of its final 11 to finish at 36 percent. Overall, Auburn was 23-of-65 (35%) from the field and had a strong night at the free-throw line, going 20-for-26 (77%). The Tigers out-rebounded the Jags 44-37 and turned 21 USA turnovers into 15 points. Meanwhile, the Jags hit their first five 3-point attempts of the night but went just 2-of-14 from long range the rest of the way.

#### Game 6: Dec. 16, 2020 Stephen F. Austin 67, Auburn 54 Auburn Arena Auburn, Ala.

SF	A 67 • 6-2,0-0 South	nlan													
			Total	3-Ptr			ound								
80	Player			FG-FGA	FT-FTA	Off I	Def T	ot	PF	TP		TO	Blk	Stl	Min
21	Aiyana Johnson	f	1-4	0-0	2-4	3		12	3	4	3	2	1	0	29
02	Alyssa Mayfield	9	7-12	1-2	4-4	0	4	4	2	19	1	2	0	1	29
13	Stephanie Visscher	q	6-13	3-8	0-0	0	7	7	3	15	1	1	1	2	40
14	Marissa Banfield	9	1-10	1-10	0-0	0	0	0	0	3	2	1	0	1	25
22	Zya Nugent	9	3-4	1-2	2-3	0	2	2	3	9	2	8	0	1	23
05	Tasharian Robinson		0-1	0-1	0-0	1	1	2	3	0	0	2	0	0	8
10	BriAnna Mitchell		2-5	1-2	8-9	1	1	2	2	13	3	3	0	1	24
11	Avery Brittingham		2-4	0-0	0-1	1	3	4	3	4	0	2	0	1	18
33	Aaliyah Johnson		0-1	0-0	0-0	1	1	2	2	0	0	1	0	0	4
	Team		22.54	7.25	46.24	5	3	8	2.	67	4.2	2	_	_	200
	Totals		22-54	7-25	16-21	12	31 4	43	21	67	12	24	2	7	200
	3FG %: 1-5 20.0% FT %: 3-4 75.0%	6-17 3-8 0-1	35.3% 37.5% 0.0%	3rd: 7-13 2-6 2-3	53.8% 33.3% 66.7%	4th:	5-13 1-6 11-13	38. 16. 84.	7%	Game	7-2 16-3	5 2	0.7% 8.0% 6.2%		leadbai ebound 1
Au	burn 54 • 4-2,0-0 SI	EC	Total	3-Ptr		D-L	ound	_							
	es.			IFG-FGA			ouna Def T		PF	- I				٠١	
2.0	Player	-	3-8	1-2						TP 8	Α 0		Blk	Stl	Min
14	Jala Jordan	f	3-8	0-0	1-1 5-8	1 3	1 11 1	2	0	11	1	0	2	4	12
20	Unique Thompson Annie Hughes	f	2-4	0-0	1-2	3	11 1	3	2	5	0	0	0	2	25
13	Kira Lowery	9	1-2	0-2	0-0	0	1	1	4	2	1	4	1	2	20
23	H. Scott-Gravson	9	7-16	1-5	1-3	1	2	3	2	16	2	4	U	5	25
01	Keva Patton	9	0-2	0-0	0-0	Ô	2	2	1	0	0	0	0	0	12
02	Sania Wells		1-6	0-3	2-4	0	0	0	3	4	0	1	0	1	20
05	Aicha Coulibaly		2-5	0-2	0-1	0	4	4	1	4	1	2	1	1	18
11	Romi Levy		0-1	0-0	0-0	0	1	1	2	o	1	1	1	1	15
22	Alaina Rice		0-3	0-1	4-4	0	0	ô	4	4	1	6	0	1	20
	Team					2	2	4		- 1				-1	
	Totals		19-56	2-15	14-23	10	24 3	34	22	54	7	19	5	14	200
1st	- FG %: 6-14 42.9% 2nd 3FG %: 2-5 40.0% FT %: 3-6 50.0%	4-13 0-2 2-6	30.8% 0.0% 33.3%	3rd: 5-13 0-4 8-8	38.5% 0.0% 100.0%	4th:	4-16 0-4 1-3	25. 0. 33.	0%	Game	2-1 14-1	5 1	3.9% 3.3% 0.9%		eadbai ebound 5
tte	cials: Karen Preato,Gina Cro nnical fouls: SFA-None. Aub ndance: 445 D-21 Women's Basketball. F	um-N	one.	n vs SFA.	Played at	Aubu	m Are	na.							
Sco	re by periods	1st	2nd 3re	1 4th	Total				In	O		2nd	Fa	et	
SFA		12	15 18		67		Points		Paint	T/	. c	hance	Bre	ak	Bench
Aub	um	17	10 18		54		SFA All		30 28	20		7	1		17
	FG - SFA 4th-04:12, AU 4th-0 est lead - SFA by 13 4th-00:16			-						ore ti					

**AUBURN**-- Auburn and Stephen F. Austin traded blows for 35-plus minutes Wednesday night, but the Tigers went cold over the final five as the Ladyjacks pulled away late for a 67-54 win at Auburn Arena.

The Tigers (4-2) led throughout much of the first half, fell behind in the third period and briefly regained the lead midway through the fourth. But a tie game with less than five minutes to play got away from Auburn as SFA (6-2), the preseason pick to win the Southland Conference, ended the game on a 13-0 run.

Redshirt sophomore Honesty Scott-Grayson led the Tigers with a career-high 16 points and a pair of assists. Senior Unique Thompson picked up her fifth straight double-double with 11 points and 14 rebounds; she also led Auburn with four steals and a pair of blocks.

But baskets were tough to come by as the Tigers shot a season-low 33.9 percent (19-of-56), including 2-of-15 (13.3%) from 3-point range. Normally steady at the charity stripe, Auburn also struggled at the free-throw line, hitting 14-of-23 attempts (60.9%). Auburn was also out-rebounded for the first time this season, 43-34. The Tigers were able to force SFA into 24 turnovers, converting those into 18 points.

Auburn jumped out to a 6-0 lead and led 17-12 at the end of one. Both teams were ice cold for the next several minutes, but SFA started clawing its way back late in the half with three straight 3-pointers over a 90-second stretch to cut into the Tigers' lead. A Ladyjack layup at the buzzer would tie the game 27-27 at the half.

SFA took the lead early in the third and led 45-39 with a minute to play. But Auburn picked up the pressure and ended the quarter on a 6-0 run to tie it up 45-45 headed to the fourth. The Tigers moved back ahead 52-51 with 5:46 to play on an old-fashioned 3-point play by Scott-Grayson, but the Tigers would manage just one basket the rest of the way, missing their final eight shots of the game.

Auburn vs LSU 12/31/20 6:00 pm at Baton Rouge, LA

Auburn 43 • 5-4,0-1 SEC

## Game 7: Dec. 17, 2020 Auburn 94, North Florida 81 Auburn Arena Auburn, Ala.

#### Official Basketball Box Score – Game Totals – Final North Florida vs Auburn 12/17/20 6:00 pm at Auburn, AL North Florida 81 • 2-4,0-0 ASUN 3-Ptr Rebounds FG-FGA F1-FTA Off Def Tot PF TP 2-6 1-1 2 7 9 3 22 1-2 0-0 0 5 5 0 9 1-2 10 2-2 1 2 3 2 12 2-10 2-2 1 2 3 2 12 2-10 1 9 10 4 22 0-0 0-0 0 2 2 4 22 0-0 0-0 0 2 2 4 2 1-5 4-4 0 0 0 2 11 0-0 0-0 0 0 0 0 0 1 4 5 A TO BIK Stl Min 1 5 0 2 36 2 2 0 0 32 1 1 0 0 11 8 5 0 3 39 3 8 0 1 39 0 1 0 0 9 2 0 0 2 33 0 0 0 0 1 Player 11 Jazz Bond 14 Erin Jones 40 Emma Bro 04 Marissa Ma 13 Rhetta Mo 00 Elise Harde Jazz Bond Erin Jones Emma Broermann Marissa Mackins Rhetta Moore Elise Harden Nubia Bendedith Summah Evans Team 32-65 10-31 7-8 5 29 34 18 81 17 22 0 8 200 1st - FG %: 7-17 41.2% 2nd: 7-13 53.8% 3FG %: 2-8 25.0% 2-6 33.3% FT %: 0-1 0.0% 0-0 0.0% 3rd: 7-16 43.8% 4th: 11-19 57.9% 5-12 41.7% 1-5 20.0% 2-2 100.0% 5-5 100.0% otal 3-Ptr Rebounds (1-14) (1-## Player 14 Jala Jordan 20 Unique Thompson 20 Annie Hughes 31 Kira Lowery 21 H. Scott-Grayson 32 Keya Patton 33 Kania Wells 34 Keya Patton 35 Sania Wells 36 Jalaina Rice 42 Carsen McFadden 36 M. Robinson-Nwagwu Team Stl Min 1 17 2 28 3 30 3 16 3 29 0 25 0 8 0 8 1 18 2 15 1 2 0 4 3 11 2 19 3 17 0 2 3 16 1 0 1 6 0 2 2 12 1 9 0 0 0-0 6-15 0-0 2-5 0-3 5-11 3-6 0-1 0-1 34-80 11-28 15-18 19 29 1st - FG %: 9-18 50.0% 2nd: 7-25 28.0% 3rd: 9-20 45.0% 3FG %: 4-7 57.1% 3-10 30.0% 2-6 33.3% FF %: 5-7 71.4% 0-0 0.0% 2-2 100.0% 4th: 9-17 52.9% 2-5 40.0% 8-9 88.9% Officials: Kristen Bell,Blanca Burns,Felicia Grinter Technical fouls: North Florida-None. Auburn-None. Attendance: 449 2020-21 Women's Basketball. Round: 0. Auburn vs North Florida. Played at Aubur Off 2nd Fast T/O Chance Break Bench 14 4 12 13 26 19 15 29 Last FG - UNF 4th-01:19, AU 4th-00:56. Largest lead - UNF by 8 1st-07:09, AU by 17 2nd-09:05. UNF led for 04:20. AU led for 34:20. Game was tied for 01:20.

**AUBURN**-- Five Tigers scored in double-figures as Auburn topped the 90-point mark for the second time this season with a 94-81 win over North Florida Thursday night at Auburn Arena.

The Tigers (5-2) were able to bounce back from tough offensive night Wednesday in their loss to SFA with their second-highest scoring total of the season, getting big nights from senior Unique Thompson and sophomore Annie Hughes to lead the way.

Thompson led Auburn with 19 points and 18 rebounds, her sixth straight double-double and the 48th of her career. Her 18 rebounds were the most in a home game in her Auburn career; she also contributed three assists and two steals. Hughes hit for a career-high 17 points and matched a career-high with seven rebounds, knocking down three 3-pointers for the second time in three games. She also shared the team lead with three steals.

Redshirt sophomore Honesty Scott-Grayson scored 16 points for the second straight night, matching her career high from Wednesday's game. She also had three steals. Freshman Romi Levy also had a career-high 12 points along with five rebounds, and Jala Jordan came up just short of her first career double-double with 11 points and eight rebounds. Alaina Rice added nine points off the bench, her best at Auburn, and Kira Lowery led the Tigers with five assists and a career-best three steals.

Auburn shot 42.5 percent for the game, hitting 34 of a season-high 80 shots. The Tigers also hit a season-best 11 3-pointers, three from Hughes and two each from Jordan, Levy, Rice and Sania Wells. It was also a much-improved night at the free-throw line as the Tigers hit 15-of-18 attempts (83.3%). Auburn out-rebounded UNF 48-34 and forced the Ospreys into 22 turnovers, leading to 26 points.

Auburn maintained its double-digit lead throughout the third as the Ospreys kept launching 3-pointers, but the Tigers increased their lead by one more point to 66-53 headed to the fourth. Taking advantage of tired legs on the part of Auburn, UNF cut the lead to as few as seven points, shooting 58 percent in the fourth. But Auburn got big buckets from Thompson, Levy and Rice down the stretch to hold off the Ospreys' comeback bid.

#### Game 8: Dec. 20, 2020 Belmont 78, Auburn 57 Auburn Arena Auburn, Ala.

Bel	ial Basketball Box Score – Ga mont vs Auburn (20/20 2:00 pm at Au			al Statistic	28										
	mont 78 • 4-2,1-0 0		II, AL												
-		••	Total	3-Ptr		Dol	noun	de							
	Plaver				FT-FTA		Def '		PF	TP	Α	то	DII.	Stl	Min
		-	3-6	0-0	0-0	3	2	5	2	6	0	0	n N	0	23
10	Allison Luly	f		3-6	0-0		3	6	2		3	5		1	
20	Conley Chinn Tuti Jones	f	9-15 5-10	3-6	0-0	3	3	4	4	21	2	1	0	1	28 30
00	Destinee Wells	9	5-10	1-3	4-5	1	4	5	1	15	6	3	0	4	33
11		9	2-7	0-2	0-0	0	3	3	0	4	5	2	0	11	33
14	Jamilyn Kinney	9					0	0							
01	Madison Treece		0-0	0-0	0-2	0	0	0	1	0	0	0	0	0	1
03	Madison Bartley		0-1	0-0 1-2	2-2	1	1	2	2	5	2	1	0	1	14
05	Whitney Hay							0							
21	Blair Schoenwald		0-0	0-0	1-2	0	0		0	1	0	0	0	0	1
22	Maddie Cook		1-1	0-0	0-0	0	0	0	3	2	0	1	0	1	14
23	Nikki Baird		4-6	3-5	0-0	0	2	2	3	11	0	3	0	2	18
34	Cam Browning		0-1	0-0	0-0	1	1	2	0	0	0	0	0	0	1
	Team					0	1	_1					_		
	Totals		30-62	11-22	7-11	10	20	30	19	78	18	16	0	21	200
1st	- FG %: 11-21	7-14 3-4 2-4	50.0% 75.0% 50.0%	3rd: 7-13 2-4 2-2	53.8% 50.0% 100.0%	4th:	5-14 2-6 3-4	3	5.7% 3.3% 5.0%	Game	30- 11- 7-:	22	18.4% 50.0% 53.6%		Deadball Sebounds 1
Au	burn 57 • 5-3,0-0 SE	С													
			Total	3-Ptr		Rel	ooun	ds							
	Plaver		FG-FGA	FG-FGA	FT-FTA	Off	Def '	Tot	PF	TP	А	то	Blk	Stl	Min
14	Jala Jordan	f	0-5	0-2	0-0	2	1	3	1	0	0	3	0	1	15
20	Unique Thompson	f	9-14	0-0	2-6	9	14	23	Ô	20	1	1	0	1	34
03	Annie Hughes		3-6	1-2	0-0	2	2	4	2	7	1	3	1	1	25
13	Kira Lowery	g	0-0	0-0	0-0	0	1	1	2	ó	3	4	Ô	0	15
23	H. Scott-Gravson	g	6-13	1-4	5-7	3	î	4	2	18	4	5	0	3	31
01	Keva Patton	9	0-1	0-1	0-0	0	0	0	1	0	1	2	0	0	10
02	Sania Wells		2-7	1-3	3-4	0	0	0	Ô	8	1	2	0	0	23
05	Aicha Coulibaly		1-4	0-0	0-0	1	0	1	1	2	0	0	0	0	8
11	Romi Levy		1-4	0-0	0-0	2	1	3	2	2	0	2	0	1	14
22	Alaina Rice		0-5	0-2	0-0	1	1	2	1	õ	1	3	0	0	19
30	M. Robinson-Nwagwu		0-1	0-1	0-0	Ô	1	1	Ô	0	1	2	0	1	6
30	Team		0 1	0.1		2	3	5		۰ĭ	-	-		-	·
	Totals		22-60	3-17	10-17	22	25	47	12	57	13	27	1	8	200
													_	-	
1st	- FG %: 5-14 35.7% 2nd: 3FG %: 0-2 0.0% FT %: 4-5 80.0%	5-12 1-3 3-8	41.7% 33.3% 37.5%	3rd: 7-15 2-5 3-3	46.7% 40.0% 100.0%	4th:	5-19 0-7 0-1	-	6.3% 0.0% 0.0%	Game	3-: 10-	17	96.7% 17.6% 58.8%		Deadball sebounds 3
	ials: Carmen Portorreal,Marc			uglas Knig	ght										
	nical fouls: Belmont-None. A	Aubur	n-None.												
	ndance: 515														
2021	0-21 Women's Basketball. Ro	ound:	U. Aubun	n vs Belm	ont. Playe	ed at	Aubur	m A	ren						
Sco	re by periods	1st	2nd 3rd	4th	Total				In	Of	rr .	2nd	Fa	et	
	nont	26	19 18		78		Point	s	Paint	T/	0 0	hanc	e Bre	ak	Bench
Auh		14	14 19	10	57		BEL		34 30	3:		14	8		19
mul	um	- 1	1.113	1 20 1			AU		30	1	>	9	6	•	12
	FG - BEL 4th-01:14, AU 4th-02:									core ti					
	st lead - BEL by 21 4th-00:23,								L	ead ch	ange	1 - 3	times		
IEL.	ed for 35:03. AU led for 02:52.	Game	was tied	tor u2:05.											

**AUBURN**-- Auburn senior Unique Thompson had 20 points, 23 rebounds and hit a major milestone with her 1,000th career rebound, but the Tigers could not overcome turnover troubles in a 78-57 loss to Belmont Sunday afternoon at Auburn Arena.

Thompson became the fifth player at Auburn to surpass the 1,000-rebound mark for her career with her 13th board of the day. With 23 rebounds in the contest, Thompson now sits fourth in career rebounds with 1,010, passing Vickie Orr (1,006).

But Auburn (5-3), playing its third game in five days, turned the ball over a season-high 27 times, leading to 31 points for Belmont (4-2). The Tigers also saw the Bruins hit 11 3-pointers and shoot 50 percent from long range.

Thompson's effort was her second 20-point, 20-rebound game of the season; Auburn had only had five such games in program history heading into the year. Her 23 rebounds tied her career-high, which also ranks as the third-most in a single game in Auburn history. It was also her seventh straight double-double and 49th of her career as she continues to lead the nation in that category.

Redshirt sophomore Honesty Scott-Grayson also had her third straight strong performance with a career-high 18 points along with four rebounds, four assists and a team-leading three steals. Sania Wells added eight points, and Annie Hughes had seven.

The Tigers out-rebounded Belmont 47-30, but the Bruins controlled nearly every other statistical category. Auburn shot 37 percent (22-60) from the field and just 3-of-17 (18%) from 3-point range.

Auburn fell behind 26-14 after one quarter, thanks in large part to 10 turnovers in the first 10 minutes. The Tigers would get as close as eight points, but seemingly every time the Tigers would chip away, Belmont would answer with a big shot of its own. The Bruins led 45-28 at the half.

Conley Chinn led four Bruins in double figures with 21 points while Destinee Wells added 15. Jamilyn Kinney added 11 steals.

#### Game 9: Dec. 31, 2020 LSU 56, Auburn 43 Pete Maravich Assembly Center Baton Rouge, La.

	burn 43 • 5-4,0-1 SEC	Total	3-Ptr		D-L	ound								
				i — — .						٠.				
22	Player	FG-FGA		FT-FTA				PF	TP			Blk	Stl	Min
11	Romi Levy f	4-12	0-2	0-0	4		11	2	8	2	5	1	5	31
14	Jala Jordan f	1-10	0-5	1-2	1	3	4	3	3	0	1	1	0	21
02	Sania Wells g	0-5	0-3	0-0	0	2	2	2	0	1	2	0	1	10
22	Alaina Rice g	2-6	1-1	0-0	4	1	5	3	5	2	4	0	1	24
23	H. Scott-Grayson g	4-12	0-0	0-0	2	7	9	3	8	2	1	1	2	3:
00	Alycia Reese	0-0	0-0	2-2	0	1	1	0	2	0	0	0	0	
01	Keva Patton	1-4	1-3	0-0	1	1	2	3	3	0	2	0	1	2
03	Annie Hughes	1-1	0-0	0-0	0	0	0	0	2	0	2	0	0	
05	Aicha Coulibaly	4-8	1-3	3-4	2	3	5	1	12	0	1	0	0	2
13	Kira Lowery	0-0	0-0	0-0	0	0	0	0	0	0	2	0	0	
30	M. Robinson-Nwagwu	0-2	0-1	0-0	ő	0	0	1	n	0	5	1	0	1
30	Team	" -	0 1		n	0	n	-			2	-		-
_	Totals	17-60	3-18	6-8	14		39	18	43	7	24	4	10	20
	Totals	117-00	3-10	0-0	1	25	ادد	10	45	,	24	-	10	20
1st	- FG %: 5-15 33.3% 2nd: 5-16	31.3%	3rd: 4-17	23.5%	4th:	3-12	25	.0%	Gam	e: 17-	60	28.3%		Deadl
	3FG %: 1-6 16.7% 1-3 FT %: 3-4 75.0% 2-2	33.3%	1-7	14.3%		0-2		1.0%		3-		16.7%	F	lebou 2
														- 4
LSU	J 56 • 3-4,1-0 SEC													
		Total	3-Ptr			ound								
	Player	FG-FGA	FG-FGA	FT-FTA	Off	Def '	Tot	PF	TP	A	TO	Blk	Stl	Mi
nn	Awa Trasi f	2-6	0-1	3-3	5	1	6	4	7	1	0	0	1	2
24	Faustine Aifuwa	2-10	0-0	2-2	3	7	10	2	6	0	3	1	1	2
03	Khayla Pointer g	5-13	0-4	4-4	2	3	5	2	14	4	4	0	2	3
21	Domonique Davis	1-4	0-0	0-0	ñ	2	2	2	2	0	5	0	2	2
25	Rakell Spencer g	1-4	0-0	0-0	0	7	7	1	2	2	0	0	1	2
01	Jailin Cherry	3-6	0-1	2-2	1	0	1	1	8	2	4	0	1	1
	Tiara Young	3-6	0-0	2-2	0	3	3	0	8	0	2	0	2	2
02	Sarah Shematsi	0-3	0-0	0-0	0	0	0	0	0	0	1	0	1	1
		2-3	0-2	1-2	1	2	3	1	5	0	0	2	0	1
15	Ajae Petty				0	0								
23	Karli Seay	1-2	0-0	0-0			0	0	2	0	0	0	0	
35	Sharna Ayres	1-3	0-1	0-0	0	1	1	0	2	1	0	0	0	1
	Team				2	3	5			_	_			_
_		21-60	0-9	14-15	14	29	43	13	56	10	19	3	11	20
	Totals													Deadl
101		20 504	2ut: 0:17	47 194	debu	C-10	22	204	Cam	01 21	60			
1st	FG %: 3-15 20.0% 2nd: 5-13 3FG %: 0-4 0.0% 0-2	38.5% 0.0%	3rd: 8-17 0-2	0.0%	4th:	5-15 0-1	- 0	1.3%	Gam	e: 21- 0-	9	35.0%		ebou
1st	- FG %: 3-15 20.0% 2nd: 5-13	38.5% 0.0% 50.0%	3rd: 8-17 0-2 4-4		4th:		- 0	1.3% 1.0% 1.0%	Gam	0-	9			
Offic	- FG %: 3-15 20.0% 2nd: 5-13 3FG %: 0-4 0.0% 0-2 FT %: 2-2 100.0% 1-2 ials: Saif Esho,Magqie Tieman,Bi	0.0% 50.0% Ily Smith	0-2	0.0%	4th:	0-1	- 0	1.0%	Gam	0-	9	0.0%		ebou
Offic Tech	- FG %: 3·15 20.0% 2nd: 5-13 3FG %: 0·4 0.0% 0·2 FT %: 2·2 100.0% 1·2 ials: Saif Esho,Maggie Tieman,Bi nical fouls: Auburn-None. LSU-N	0.0% 50.0% Ily Smith	0-2	0.0%	4th:	0-1	- 0	1.0%	Gam	0-	9	0.0%		ebou
Offic Tech Atter	FG %: 3-15 20.0% 2nd: 5-13 3FG %: 0-4 0.0% 0-2 FT %: 2-2 100.0% 1-2 ials: Saif Esho,Maggie Tieman,Bi nical fouls: Auburn-None. LSU-N ndance: 687	0.0% 50.0% Ily Smith one.	0-2 4-4	0.0%		0-1 7-7	100	1.0%	Gam	0-	9	0.0%		ebou
Offic Tech Atter	- FG %: 3·15 20.0% 2nd: 5-13 3FG %: 0·4 0.0% 0·2 FT %: 2·2 100.0% 1·2 ials: Saif Esho,Maggie Tieman,Bi nical fouls: Auburn-None. LSU-N	0.0% 50.0% Ily Smith one.	0-2 4-4	0.0%		0-1 7-7	100	1.0%	Gam	0-	9	0.0%		ebou
Offic Tech Atter 2020	- FG %: 3-15 20.0% 2nd: 5-13 3FG %: 0-4 0.0% 0.2 FT %: 2-2 100.0% 1-2 ials: Saif Esho,Maggie Tieman,Bi nical fouls: Auburn-None. LSU-N ndance: 687 3-21 Women's Basketball. Round	0.0% 50.0% Ily Smith one.	0-2 4-4 n vs LSU.	0.0% 100.0% Played at		0-1 7-7	100	1.0% 1.0% mb		14-	9	0.0% 93.3%	F	ebou
Offic Tech Atter 2020	- FG %: 3-15 20.0% 2nd: 5-13 3FG %: 0-4 0.0% 0-2 FT %: 2-2 100.0% 1-2 ials: Saif Esho,Maggie Tieman,Bi nical fouls: Auburn-None. LSU-N ndance: 687 3-21 Women's Basketball. Round re by periods 1st	0.0% 50.0% Ily Smith one. 0. Aubur	0-2 4-4 n vs LSU.	0.0% 100.0% Played at		0-1 7-7 vich /	100 Asse	mb In Paint	. O	0- 14-	9 15 2nd chance	0.0% 93.3% Fa	est rak	1 Benc
Offic Tech Atter 2020 <b>Sco</b> Aubi	-RG %: 3-15 20.0% 2nd: 5-13 3RG %: 0-4 0.0% 0-2 2nd: 5-13 3RG %: 0-4 0.0% 0-2 2nd: 2nd: 2nd: 2nd: 2nd: 2nd: 2nd: 2nd	0.0% 50.0% Ily Smith one. 0. Aubur 2nd 3rd 13 10	0-2 4-4 n vs LSU.	0.0% 100.0% Played at Total 43	Mara	0-1 7-7 vich /	100 Asse	mb In Paint 22	O: T/	0- 14-	2nd	0.0% 93.3% Fz se Bri	est rak	Benc 19
Offic Tech Atter 2020	-RG %: 3-15 20.0% 2nd: 5-13 3RG %: 0-4 0.0% 0-2 2nd: 5-13 3RG %: 0-4 0.0% 0-2 2nd: 3-12 2nd: 5-13 2nd: 5-1	0.0% 50.0% Ily Smith one. 0. Aubur	0-2 4-4 n vs LSU.	0.0% 100.0% Played at	Mara	0-1 7-7 vich /	100 Asse	mb In Paint	. O	0- 14-	9 15 2nd chance	0.0% 93.3% Fz se Bri	est rak	1 Benc
Offic Tech Atter 2020 Sco Aubi	- FG %: 3-15 20.0% 2nd: 5-13 3FG %: 0-4 0.0% 0-2 Ff %: 2-2 10.0% 0-2 Ff %: 2-2 10.0% 10-2 Ff %: 2-2 Ff %: 2-2 10.0% 10-2 Ff %: 2-2 F	0.0% 50.0% Ily Smith one. 0. Aubur 2nd 3rd 13 10	0-2 4-4 n vs LSU.	0.0% 100.0% Played at Total 43	Mara	0-1 7-7 vich /	100 Asse	mb In Paint 22 30	O: T/	0- 14-	2nd Chance 10 16	0.0% 93.3% Fa te Bri	est rak	Benc 19
Offic Tech Atter 2020 Sco Aubi	-RG %: 3-15 20.0% 2nd: 5-13 3RG %: 0-4 0.0% 0-2 2nd: 5-13 3RG %: 0-4 0.0% 0-2 2nd: 2nd: 2nd: 2nd: 2nd: 2nd: 2nd: 2nd	0.0% 50.0% Ily Smith one. 0. Aubur 2nd 3rd 13 10	0-2 4-4 n vs LSU.	0.0% 100.0% Played at Total 43	Mara	0-1 7-7 vich /	100 Asse	mb In Paint 22 30	O: T/	0-14-	2nd Chance 10 16 2 tim	0.0% 93.3% Face Bri	est rak 5	Benc 19

**BATON ROUGE, La.**-- Auburn got strong play from its freshmen in their first SEC road game, but second-half turnover troubles plagued Auburn in a 56-43 loss at LSU Thursday night.

Auburn (5-4, 0-1 SEC) led by eight at halftime and got a combined 20 points and 16 rebounds from freshmen Romi Levy and Aicha Coulibaly, but relentless pressure from LSU (3-4, 1-0) led to 24 turnovers that LSU converted into 22 points.

Coulibaly led Auburn with a career-high 12 points. Levy added eight points and a career-high 11 rebounds, along with 5 steals.

As a team, Auburn shot a season-low 28.3 percent from the field (17-60) and 3-of-18 (16.7%) from 3-point range. Auburn pulled down 39 rebounds to LSU's 43 and forced LSU into 19 turnovers.

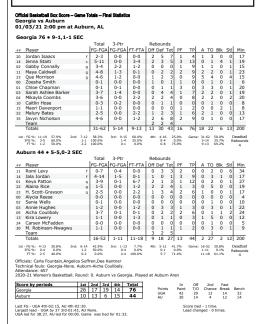
The Auburn rookies contributed more than half of the team's first-half points as Auburn took a 27-19 lead at the break. Levy had six points and nine rebounds in the opening half while Coulibaly had 10 points, including her first career 3-pointer. Auburn also forced LSU into 12 first-half turnovers.

But in the second half, Auburn struggled to get the ball across half court with 13 turnovers leading to 17 LSU points. A seven-point lead quickly turned into a two-point deficit late in the third quarter as Auburn went nearly six minutes without a basket, and LSU continued to turn up the pressure in the fourth as Auburn again struggled to score.

Auburn was without the services of leading scorer and rebounder Unique Thompson, who missed the game for medical reasons.

Khayla Pointer led LSU with 14 points. Tiara Young and Jailin Cherry added eight apiece.

#### Game 10: Jan. 3, 2021 Georgia 76, Auburn 44 Auburn Arena Auburn, Ala.



**AUBURN**-- Georgia's size and depth were too much to overcome for the Auburn women's basketball team Sunday afternoon as the Tigers fell 76-44 to the Lady Bulldogs at Auburn Arena.

The Tigers (5-5, 0-2 SEC), without leading scorer and rebounder Unique Thompson for the second straight game, were unable to get much going on offense and turned the ball over a season-high 27 times. Georgia (9-1, 1-1) converted those turnovers into 26 points and had seven players score at least eight points in the game.

Junior Keya Patton was Auburn's only player in double figures with 12 points, going 6-of-7 at the free-throw line. Jala Jordan added nine points. Romi Levy added a career-best six steals, the most by an Auburn player this season. Alaina Rice and Honesty Scott-Grayson were the Tigers' top rebounders with four apiece.

Auburn shot 30.8 percent from the field (16-52) and hit just one 3-pointer on 11 tries. Georgia shot 50 percent on the day (31-62) and out-rebounded the Tigers 43-27.

Jenna Staiti led the Lady Bulldogs with 13 points and four blocks. Gabby Connally, Maya Caldwell, Que Morrison and Javyn Nicholson all added nine points; Nicholson was the Dawgs' top rebounder with eight.

#### Game 11: Jan. 7, 2021 Ole Miss 62, Auburn 58 The Pavilion at Ole Miss Oxford, Miss.

Αu	burn 58 • 5-6,0-3 S	EC													
			Total	3-Ptr			ound								
0.0	Player		FG-FGA	FG-FGA	FT-FTA	Off	Def '		PF	TP		TO	Blk		Mir
11	Romi Levy	f	6-10	1-5	0-0	0	4	4	3	13	2	0	0	2	33
14	Jala Jordan	f	2-5	0-3	0-2	1	3	4	3	4	1	1	0	0	27
01	Keya Patton	q	2-6	2-4	0-0	0	2	2	2	6	1	2	0	0	28
22	Alaina Rice	9	1-4	0-2	0-0	1	2	3	0	2	1	4	0	1	14
23	H. Scott-Grayson	g	9-16	3-5	2-2	1	4	5	4	23	2	4	0	3	30
00	Alycia Reese		0-2	0-2	0-0	0	0	0	0	0	1	0	0	0	4
02	Sania Wells		1-4	0-0	2-2	0	0	0	0	4	1	0	0	1	11
03	Annie Hughes		0-0	0-0	0-0	0	1	1	0	0	1	1	0	2	12
05	Aicha Coulibaly		2-6	0-0	0-0	1	1	2	1	4	1	1	0	0	15
13	Kira Lowery		0-1	0-0	0-0	0	1	1	2	0	1	0	0	0	12
30	M. Robinson-Nwagwi	ш	0-1	0-0	2-2	0	0	0	0	2	6	2	0	3	14
	Team					2	4	6				2			
	Totals		23-55	6-21	6-8	6	22	28	15	58	18	17	0	12	200
					50.0%		2-3	66			6-2		28.6%	F	
ΟI	FT %: 0-0 0.0% e Miss 62 • 7-1,1-1	SEC	0.0%	2-4	50.0%	Dal	4-4	100			6-		75.0%	F	leboui 1
	e Miss 62 • 7-1,1-1		Total	3-Ptr	50.0%		4-4	100 ds	.0%	трІ	6-	8 7	75.0%		1
	e Miss 62 • 7-1,1-1	SEC	Total FG-FGA	3-Ptr FG-FGA	50.0%	Off	ound	ds Tot	PF	TP 25	6- A	TO	75.0% Blk	Stl	1 Mir
<i>ss</i>	Player Shakira Austin	SEC	Total FG-FGA 10-17	3-Ptr FG-FGA 1-2	50.0% FT-FTA 4-5	Off 2	ound	ds Tot	PF 2	25	A 2	TO 2	8lk 0	Stl 3	Mir 34
## 00 32	e Miss 62 • 7-1,1-1	SEC	Total FG-FGA	3-Ptr FG-FGA	50.0%	Off	Def 8	ds Tot 10	PF	25 6	6- A	TO	75.0% Blk	Stl	1 Mir 34
## 00 32 02	Player Shakira Austin Iyanla Kitchens Mimi Reid	SEC f f	Total FG-FGA 10-17 3-4 2-5	3-Ptr FG-FGA 1-2 0-0 1-1	FT-FTA 4-5 0-2 0-0	Off 2 1 0	Def 8	100 ds Tot 10 3	PF 2 3 1	25 6 5	A 2 1 6	TO 2 2 6	Blk 0 0	Stl 3 0 0	1 Mir 34 18 28
## 00 32 02 03	e Miss 62 • 7-1,1-1:  Player  Shakira Austin  Iyanla Kitchens  Mimi Reid  Donnetta Johnson	SEC f f	Total FG-FGA 10-17 3-4	3-Ptr FG-FGA 1-2 0-0	FT-FTA 4-5 0-2	Off 2 1	Def 8	ds Tot 10 3 2	PF 2 3	25 6	A 2 1 6 6	TO 2 2	Blk 0 0	Stl 3 0 0 1	1 Mir 34 18 28 34
	Player Shakira Austin Iyanla Kitchens Mimi Reid Donnetta Johnson Taylor Smith	SEC f f	Total FG-FGA 10-17 3-4 2-5 2-5 0-5	3-Ptr FG-FGA 1-2 0-0 1-1 0-1 0-1	FT-FTA 4-5 0-2 0-0 3-3	Off 2 1 0	Def 8	100 ds Tot 10 3	PF 2 3 1 0	25 6 5 7	A 2 1 6 6 2	TO 2 2 6 3 1	Blk 0 0 0	Stl 3 0 0 1 1 2	1 Mir 34 18 28 34 23
## 00 32 02 03 21 04	e Miss 62 • 7-1,1-1  Player  Shakira Austin  Iyanla Kitchens  Mimi Reid  Donnetta Johnson  Taylor Smith  Valerie Nesbitt	SEC f f	Total FG-FGA 10-17 3-4 2-5 2-5	3-Ptr FG-FGA 1-2 0-0 1-1 0-1	FT-FTA 4-5 0-2 0-0 3-3 1-2	Off 2 1 0 0	8 2 2 3	ds Tot 10 3 2 3	PF 2 3 1 0 0 0	25 6 5 7	A 2 1 6 6	TO 2 2 6 3	Blk 0 0 0 1 0	Stl 3 0 0 1	1 Mir 34 18 28 34 23 18
## 00 32 02 03 21	Player Shakira Austin Iyanla Kitchens Mimi Reid Donnetta Johnson Taylor Smith	SEC f f	Total FG-FGA 10-17 3-4 2-5 2-5 0-5 1-2	3-Ptr FG-FGA 1-2 0-0 1-1 0-1 0-1 0-0	FT-FTA 4-5 0-2 0-0 3-3 1-2 5-6	Off 2 1 0 0 1	8 2 2 3 1	ds Tot 10 3 2 3 2	PF 2 3 1 0 0 0 0	25 6 5 7 1 7	A 2 1 6 6 2 2	TO 2 2 6 3 1 2	Blk 0 0 0 1	Stl 3 0 0 1 2 3	1 Mir 34 18 28 34 23 18 30
## 00 32 02 03 21 04 05	e Miss 62 • 7-1,1-1  Player  Shakira Austin Iyanla Kitchens Mimi Reid Donnetta Johnson Taylor Smith Valerie Nesbitt Snudda Collins	SEC f f	Total FG-FGA 10-17 3-4 2-5 2-5 0-5 1-2 3-8	3-Ptr FG-FGA 1-2 0-0 1-1 0-1 0-1 0-0 3-7	FT-FTA 4-5 0-2 0-0 3-3 1-2 5-6 0-0	0 0 1 0 0 0	8 2 2 3 1 0 7	ds Tot 10 3 2 3 2 0 7	PF 2 3 1 0 0 0 4	25 6 5 7 1 7 9	A 2 1 6 6 2 2 0	TO 2 2 6 3 1 2 1	Blk 0 0 0 1 0 0 3	Stl 3 0 0 1 2 3 0	1 Mir 34 18 28 34 23 18 30
00 32 02 03 21 04 05	e Miss 62 • 7-1,1-1:  Player  Shakira Austin Iyania Kitchens Mimi Reid Donnetta Johnson Taylor Smith Valerie Nesbitt Snudda Collins Tiya Douglas	SEC f f	Total FG-FGA 10-17 3-4 2-5 2-5 0-5 1-2 3-8	3-Ptr FG-FGA 1-2 0-0 1-1 0-1 0-1 0-0 3-7	FT-FTA 4-5 0-2 0-0 3-3 1-2 5-6 0-0	0 0 1 0 0 0 0 0	8 2 2 3 1 0 7 1 3	ds Tot 10 3 2 3 2 0 7 1 6	PF 2 3 1 0 0 0 4	25 6 5 7 1 7 9	A 2 1 6 6 2 2 0	TO 2 2 6 3 1 2 1	Blk 0 0 0 1 0 0 3	Stl 3 0 0 1 2 3 0	1 Min 34 18 28 34 2: 18 30 1!
## 00 32 02 03 21 04 05 25	e Miss 62 • 7-1,1-1  Player Shakira Austin Jyanla Kitchens Mimi Reid Donnetta Johnson Taylor Smith Valerie Nesbitt Snudda Collins Tiya Douglas Team Totals  1-70 % 6-12 50.0% 20.0% FT % 2-2 30.0.0% clasis: Karlena Fobin.	f f g g g g	Total FG-FGA 10-17 3-4 2-5 0-5 1-2 3-8 1-3 22-49 46.2% 50.0% 66.7% Gina Cros	3-Ptr FG-FGA 1-2 0-0 1-1 0-1 0-0 3-7 0-0 5-12 3rd: 7-16 1-2 1-1	50.0% FT-FTA 4-5 0-2 0-0 3-3 1-2 5-6 0-0 0-0	Off 2 1 0 0 1 0 0 0 0 3	8 2 2 3 1 0 7 1 3 27	ds Tot 10 3 2 3 2 0 7 1 6	PF 2 3 1 0 0 0 4 1	25 6 5 7 1 7 9 2	A 2 1 6 6 2 2 0	TO 2 2 6 3 1 2 1 2 1 9 49 49 49 49 49 49 49 49 49 49 49 49 4	Blk 0 0 0 1 0 0 3	Stl 3 0 0 1 2 3 0 1 1 10	1 Min 34 18 28 34 2: 18 30 1! 200 Deadb
00 32 02 03 21 04 05 25	e Miss 62 • 7-1,1-1  Player Shakira Austin Lyanla Kitchens Mimi Reid Donnetta Johnson Taylor Smith Valerie Nesbitt Snudda Collins Tiya Douglas Team Totals  16 % 6-12 50.0% 28  370 % 2-3 50.0% 28  Tiff % 2-3 50.0% 28	f f g g g g g g st: 6-13 2-4 2-3 i Morrisi Ole Mit	Total FG-FGA 10-17 3-4 2-5 0-5 1-2 3-8 1-3 22-49 46.2% 66.7% Gina Cross-None.	3-Ptr FG-FGA 1-2 0-0 1-1 0-1 0-1 0-0 3-7 0-0 5-12 3rd: 7-16 1-2 1-1	50.0% FT-FTA 4-5 0-2 0-0 3-3 1-2 5-6 0-0 0-0 13-18 43.8% 50.0% 100.0%	Off 2 1 0 0 1 0 0 0 3 7 4th:	8 2 2 3 1 0 7 1 3 27 3-8 0-2 8-12	ds Tot 10 3 2 3 2 0 7 1 6 34 37 666	PF 2 3 1 0 0 0 4 1 1 11 11 11 11	25 6 5 7 1 7 9 2	A 2 1 6 6 2 2 0 0 0 19	TO 2 2 6 3 1 2 1 2 1 9 49 49 49 49 49 49 49 49 49 49 49 49 4	Blk 0 0 0 1 0 0 3 0 4 444.9%	Stl 3 0 0 1 2 3 0 1 1 10	1 Mir 34 18 28 34 23 18 30 15 200 Deadb
00 32 02 03 21 04 05 25 1si Offii Tec Atte 202	e Miss 62 • 7-1,1-1  Player  Shakira Austin Iyanla Kitchens Mimi Reid Iyanla Kitchens Mimi Reid Iyanla Kitchens Mimi Reid Iyanla Kitchens Mimi Reid Iyanla I	f f f g g g g g g s 2: 6:13 2:4 2:3 Morrisis Ole Mid Round:	Total FG-FGA 10-17 3-4 2-5 2-5 0-5 1-2 3-8 1-3 22-49 46.2% 50.0% 66.7% Gina Cross-None. 0. Aubun 2nd 3rc	3-Ptr FG-FGA 1-2 0-0 1-1 0-1 0-1 0-1 0-0 3-7 0-0 5-12 3rd: 7-16 1-2 1-2 1-1 158	50.0% FT-FTA 4-5 0-2 0-0 3-3 1-2 5-6 0-0 0-0 13-18 43.8% 50.0% 100.0%	Off 2 1 0 0 1 0 0 0 3 7 4th:	4-4 sound Def ' 8 2 2 3 1 0 7 1 3 27	ds Tot 10 3 2 3 2 0 7 1 6 34	PF 2 3 1 0 0 0 4 1 11 11 11 11 11 11 11 11 11 11 11 11	25 6 5 7 1 7 9 2 62 Game	A 2 1 6 6 2 2 0 0 19 13 13 13	TO 2 2 6 3 1 2 1 2 19 49 49 49 2 18 3	Blk 0 0 0 0 1 0 0 3 0 4 44.9%	Stil 3 0 0 1 1 2 3 0 1 1 10 F	Mirr 34 18 28 34 23 18 30 15
98 00 32 02 03 21 04 05 25 1sl Offic Atte	Player Shakira Austin Jiyanla Kitchens Mimi Red Donnetta Johnson Taylo Shakira Shudda Collins Tiya Douglas Team Totals	f f g g g g g g st: 6-13 2-4 2-4 COLE Mid Round:	Total FG-FGA 10-17 3-4 2-5 0-5 1-2 3-8 1-3 22-49 46.2% 66.7% Gina Cross-None.	3-Ptr FG-FGA 1-2 0-0 1-1 0-1 0-1 0-0 3-7 0-0 5-12 3rd: 7-16 1-2 1-1 is	50.0% FT-FTA 4-5 0-2 0-0 3-3 1-2 5-6 0-0 0-0 13-18 43.8% 50.0% 100.0%	Off 2 1 0 0 1 0 0 0 3 7 4th:	8 2 2 3 1 0 7 1 3 27 3-8 0-2 8-12	ds Tot 10 3 2 3 2 0 7 1 6 34	PF 2 3 1 0 0 0 4 1 11 11 155% 0.0%	25 6 5 7 1 7 9 2 62	A 2 1 6 6 6 2 2 0 0 0 19 19 13 13 13 13 13 13 13 13 13 13 13 13 13	TO 2 2 6 3 1 2 1 2 19 49 49 49 2 18 3	Blk 0 0 0 1 1 0 0 0 3 0 0 444.9% 611.7% 6 Brit Pick Pick Pick Pick Pick Pick Pick Pick	Stil 3 0 0 1 1 2 3 0 1 1 10 F	Mir 34 18 28 34 23 18 30 15

**OXFORD, Miss.**-- Auburn sophomore Honesty Scott-Grayson scored a career-high 23 points, but the Tigers' best effort so far in SEC play came up just short in a 62-58 loss at Ole Miss Thursday night.

The Tigers trailed by as many as 12 points late in the third quarter, but opened the fourth on a 7-0 run and got within two in the final minute of the game. But Ole Miss made a pair of free throws in the closing seconds to secure the victory.

Scott-Grayson was 9-of-16 from the field and hit three times from 3-point range; she also led the Tigers with five rebounds and shared the team lead with three steals. Romi Levy added 13 points, and Morgan Robinson-Nwagwu equaled Scott-Grayson's steals total with three of her

As a team, Auburn shot 41.8 percent (23-55) and was 6-of-21 from 3-point range (28.6%). But the fourth quarter saw the Tigers hit 8-of-12 shots as they nearly completed the comeback. Ole Miss outrebounded Auburn 34-28, but the Tigers turned 19 Rebel turnovers into 17 points, their best showing in the turnover department in SEC play.

A slow start saw Ole Miss take a 16-8 lead after one, but the Tigers never led the Rebels pull away; it was 32-23 at the half. Auburn then made three straight 3-pointers in the third to pull within four, but the Rebels ended the quarter on an 8-0 run to take a 12-point lead to the fourth. Auburn answered with a 7-0 run to start the final period, but Ole Miss got its lead back up to 10 at 59-49 with 3:13 to play. But over the next two-and-a-half minutes, Auburn got a 3-pointer from Scott-Grayson, a layup from Aicha Coulibaly, and a pair of jumpers from Scott-Grayson and Levy for a 9-1 run to get within two at 60-58 with 39 seconds to play. But the Tigers were unable to force another Rebel turnover, and a foul under the basket gave Ole Miss two clinching free throws with 14 seconds left.

Shakira Austin led Ole Miss with 25 points and 10 rebounds. The Rebels shot 44.9 percent for the game and went 13-for-18 at the free-throw line.

Game 12: Jan. 17, 2021 Florida 68, Auburn 54 Stephen C. O'Connell Center Gainesville, Fla.

Au	burn 54 • 5-7,0-4 SE	С													
			Total	3-Ptr			ooun								
22	Player		FG-FGA	FG-FGA	FT-FTA	Off	Def		PF	TP	Α	TO	Blk	Stl	Min
11	Romi Levy	f	1-10	0-6	0-0	0	3	3	1	2	1	0	0	0	23
20	Unique Thompson	f	6-14	0-0	2-2	7	7	14	4	14	4	1	1	2	33
03	Annie Hughes	g	2-10	1-5	1-2	1	2	3	1	6	1	0	0	1	31
23	H. Scott-Grayson	g	6-14	2-5	4-4	1	4	5	1	18	2	1	0	2	30
30	M. Robinson-Nwagwu	a	2-6	1-3	4-5	1	2	3	2	9	2	6	0	1	31
02	Sania Wells		2-11	0-2	1-2	2	3	5	1	5	0	2	0	1	26
05	Aicha Coulibaly		0-1	0-1	0-0	1	0	1	0	0	0	2	2	1	17
14	Jala Jordan		0-2	0-1	0-0	0	1	1	1	ol	0	1	0	0	7
24	Carsen McFadden		0-0	0-0	0-0	1	0	1	0	0	0	0	0	0	2
	Team					6	2	8							
	Totals		19-68	4-23	12-15	20	24	44	11	54	10	13	3	8	200
	- FG %: 3-17 17.6% 2nd: 3FG %: 0-6 0.0% FT %: 2-2 100.0%	1-6 4-4	21.1% 16.7% 100.0%	3rd: 6-17 3-7 2-4	35.3% 42.9% 50.0%	4th:	6-15 0-4 4-5		0.0% 0.0% 0.0%	Game	19- 4-2 12-	23 :	27.9% 17.4% 80.0%		Deadb lebour 2
		-	Total	3-Ptr		Rel	ooun	ds							
	Player		FG-FGA	FG-FGA	FT-FTA	Off	Def	Tot	PF	TP	А	то	Blk	Stl	Mir
22															
25	Faith Dut	f	4-5	0-0	0-0	1	1	- 2	2	8	0	1	0	0	21
25	Faith Dut							13							
	Faith Dut Kiara Smith	9	4-5 9-14 6-17	0-0 1-3 2-5	0-0 3-3 4-5	1 3 1	10	13	0	8 22 18	4	3	0	0 5 0	35
25 01 03	Faith Dut Kiara Smith Lavender Briggs	9	9-14 6-17	1-3 2-5	3-3 4-5	3	10	13	0	22 18	4	3	0	5	35
25 01	Faith Dut Kiara Smith Lavender Briggs Kristina Moore	9	9-14	1-3	3-3	3	10 2 2	13	0	22	4	0	0	5	35 39 15
25 01 03 14 15	Faith Dut Kiara Smith Lavender Briggs Kristina Moore Nina Rickards	9	9-14 6-17 0-5 2-6	1-3 2-5 0-3 2-4	3-3 4-5 2-2 0-0	3 1 0 2	10 2 2 5	13 3 2 7	0 1 3 4	22 18 2 6	4 3 1 1	3 0 1 2	0 0 0 1	5 0 0	35 39 15 30
25 01 03 14 15	Faith Dut Kiara Smith Lavender Briggs Kristina Moore Nina Rickards Danielle Rainey	9	9-14 6-17 0-5 2-6 2-3	1-3 2-5 0-3 2-4 1-2	3-3 4-5 2-2 0-0 0-0	3 1 0 2 0	10 2 2 5 0	13 3 2 7 0	0 1 3 4 1	22 18 2 6 5	4 3 1 1 0	3 0 1 2	0 0 0 1 0	5 0 0 1	35 39 15 30 6
25 01 03 14 15 10	Faith Dut Kiara Smith Lavender Briggs Kristina Moore Nina Rickards Danielle Rainey Jordyn Merritt	9	9-14 6-17 0-5 2-6 2-3 1-5	1-3 2-5 0-3 2-4 1-2 0-2	3-3 4-5 2-2 0-0 0-0 1-2	3 1 0 2 0 3	10 2 2 5 0 5	13 3 2 7 0 8	0 1 3 4 1	22 18 2 6 5 3	4 3 1 1 0 1	3 0 1 2 1 0	0 0 0 1 0	5 0 0 1 0	35 39 15 30 6 22
25 01 03 14 15 10 12 13	Faith Dut Kiara Smith Lavender Briggs Kristina Moore Nina Rickards Danielle Rainey Jordyn Merritt Floor Toonders	9	9-14 6-17 0-5 2-6 2-3 1-5 0-1	1-3 2-5 0-3 2-4 1-2 0-2 0-0	3-3 4-5 2-2 0-0 0-0 1-2 1-2	3 1 0 2 0 3 0	10 2 2 5 0 5 2	13 2 7 0 8 2	0 1 3 4 1 1	22 18 2 6 5 3	4 3 1 1 0 1 2	3 0 1 2 1 0 2	0 0 0 1 0 0	5 0 0 1 0 0 2	35 39 15 30 6 22 22
25 01 03 14 15 10 12 13	Faith Dut Kiara Smith Lavender Briggs Kristina Moore Nina Rickards Danielle Rainey Jordyn Merritt Floor Toonders Brynn Farrell	9	9-14 6-17 0-5 2-6 2-3 1-5 0-1 0-0	1-3 2-5 0-3 2-4 1-2 0-2 0-0	3-3 4-5 2-2 0-0 0-0 1-2 1-2 0-0	3 1 0 2 0 3 0	10 2 2 5 0 5 2 0	13 2 7 0 8 2	0 1 3 4 1 1 2	22 18 2 6 5 3 1	4 3 1 1 0 1 2 0	3 0 1 2 1 0 2	0 0 0 1 0 0 0	5 0 0 1 0 0 2	35 39 15 30 6 22 22 22
25 01 03 14 15 10 12 13	Faith Dut Kiara Smith Lavender Briggs Kristina Moore Nina Rickards Danielle Rainey Jordyn Merritt Floor Toonders Brynn Farrell Yasmeen Chang	9	9-14 6-17 0-5 2-6 2-3 1-5 0-1	1-3 2-5 0-3 2-4 1-2 0-2 0-0	3-3 4-5 2-2 0-0 0-0 1-2 1-2	3 1 0 2 0 3 0 0	10 2 2 5 0 5 2 0 2	13 2 7 0 8 2 0 2	0 1 3 4 1 1	22 18 2 6 5 3	4 3 1 1 0 1 2	3 0 1 2 1 0 2	0 0 0 1 0 0	5 0 0 1 0 0 2	35 39 15 30 6 22 22
25 01 03 14 15 10 12 13	Faith Dut Kiara Smith Lavender Briggs Kristina Moore Nina Rickards Danielle Rainey Jordyn Merritt Floor Toonders Brynn Farrell	9	9-14 6-17 0-5 2-6 2-3 1-5 0-1 0-0	1-3 2-5 0-3 2-4 1-2 0-2 0-0	3-3 4-5 2-2 0-0 0-0 1-2 1-2 0-0	3 1 0 2 0 3 0 0 0	10 2 2 5 0 5 2 0 2	13 2 7 0 8 2	0 1 3 4 1 1 2 0 2	22 18 2 6 5 3 1 0	4 3 1 1 0 1 2 0 0	3 0 1 2 1 0 2	0 0 0 1 0 0 0	5 0 0 1 0 0 2 0	35 39 15 30 6 22 22 22
25 01 03 14 15 10 12 13 22 24	Faith Dut Kiara Smith Lavender Briggs Kristina Moore Nina Rickards Danielle Rainey Jordyn Merriets Brynn Farrell Yasmeen Chang Team Totals - 50 % 8.12 47.1% 2nd:	9 9 9 9	9-14 6-17 0-5 2-6 2-3 1-5 0-1 0-0 1-3	1-3 2-5 0-3 2-4 1-2 0-2 0-0 0-0 1-3	3-3 4-5 2-2 0-0 0-0 1-2 1-2 0-0 0-0	3 1 0 2 0 3 0 0 0 0 1	10 2 2 5 0 5 2 0 2 1 30	13 2 7 0 8 2 0 2 2 41	0 1 3 4 1 1 2 0 2	22 18 2 6 5 3 1 0 3	4 3 1 1 0 1 2 0 0	3 0 1 2 1 0 2 1 1	0 0 0 1 0 0 0 0 0	5 0 0 1 0 0 2 0 1	35 39 15 30 6 22 22 22 8
25 01 03 14 15 10 12 13 22 24	Faith Dut Kiara Smith Lavender Briggs Kristina Moore Nina Rickards Danielle Rainey Jordyn Merritt Floor Toonders Brynn Farrell Yasmeen Chang Team Totals	9 9 9	9-14 6-17 0-5 2-6 2-3 1-5 0-1 0-0 1-3	1-3 2-5 0-3 2-4 1-2 0-2 0-0 1-3	3-3 4-5 2-2 0-0 0-0 1-2 1-2 0-0 0-0	3 1 0 2 0 3 0 0 0 0 1	10 2 2 5 0 5 2 0 2 1	13 2 7 0 8 2 0 2 41	0 1 3 4 1 1 2 0 2	22 18 2 6 5 3 1 0 3	4 3 1 1 0 1 2 0 0	3 0 1 2 1 0 2 1 1	0 0 0 1 0 0 0 0	5 0 0 1 0 0 2 0 1	35 35 15 30 6 22 22 22 20 20 20 20 20
25 01 03 14 15 10 12 13 22 24 1st Offic Tech	Faith Dut Kiara Smith Lavender Briggs Kristina Moore Nina Rickards Danielle Rainey Jordyn Merritt Floor Toonders Brynn Farrell Yasmeen Chang Team Totals	9 9 9 9 9 9 9 Ove	9-14 6-17 0-5 2-6 2-3 1-5 0-1 0-0 1-3 25-59 29.4% 66.7% rstreet,La	1-3 2-5 0-3 2-4 1-2 0-2 0-0 0-0 1-3 7-22 3rd: 6-14 2-6 1-2	3-3 4-5 2-2 0-0 0-0 1-2 1-2 0-0 0-0 11-14 42.9% 50.0%	3 1 0 2 0 3 0 0 0 1 11	10 2 2 5 0 5 2 0 2 1 30 6-11 5-6	13 3 2 7 0 8 2 0 2 2 41	0 1 3 4 1 1 2 0 2	22 18 2 6 5 3 1 0 3	4 3 1 1 0 1 2 0 0	3 0 1 2 1 0 2 1 1	0 0 0 1 0 0 0 0 0 0	5 0 0 1 0 0 2 0 1	35 39 15 30 6 22 22 2 8 200 Deadb
25 01 03 14 15 10 12 13 22 24 1st Offici Attee 202	Faith Dut Kiara Smith Lavender Briggs Kristina Moore Nina Rickards Danielle Rainey Jordyn Merritt Floor Toonders Brynn Farrell Yasmeen Chang Textal Totals Totals Tift 18 20 20 20 20 20 20 20 20 20 20 20 20 20	9 9 9 9 9 9 9 Ove	9-14 6-17 0-5 2-6 2-3 1-5 0-1 0-0 1-3 25-59 28-6% 66-7% rstreet,La -None. 0. Aubur	1-3 2-5 0-3 2-4 1-2 0-2 0-0 1-3 7-22 3rd: 6-14 2-6 1-2 2-10 1-3 1-3	3-3 4-5 2-2 0-0 0-0 1-2 1-2 0-0 0-0 11-14 42.9% 50.0%	3 1 0 2 0 3 0 0 0 1 11	10 2 2 5 0 5 2 0 2 1 30 8 6-11 1-1 5-6	13 3 2 7 0 8 2 0 2 2 41	0 1 3 4 1 1 1 2 0 2 16 4.5%	22 18 2 6 5 3 1 0 3	4 3 1 1 0 1 2 0 0 0	3 0 1 2 1 0 2 1 1 1 1 1 2 2 1 1 1 2 1 1 1 2 2 1 1 1 2 2 2 2 1 2 1 2 2 2 2 2 2 1 2	0 0 0 0 1 0 0 0 0 0 0 0 1 1 42.4%	5 0 0 1 0 0 2 0 1	35 39 15 30 6 22 22 2 8 8 200 Deadb
25 01 03 14 15 10 12 13 22 24 1st Office Tech Attee 202	Faith Dut Kiara Smith Lavender Briggs Kristina Moore Nina Rickards Danielle Rainey Jordyn Merritt Floor Toonders Brynn Farrell Yasmeen Chang Tean Totals Totals Time 19 25.1% 2001: Time 19 25.1% 2001: Time 19 25.1% 2001: Time 19 25.1% 2001: Time 20 25.1% 2001: Time 2	9 9 9 9 9 9 9 Ove	9-14 6-17 0-5 2-6 2-3 1-5 0-1 0-0 1-3 25-59 28-6% 66.7% rstreet,La	1-3 2-5 0-3 2-4 1-2 0-2 0-0 1-3 7-22 3rd: 6-14 2-6 1-2 ura Morri	3-3 4-5 2-2 0-0 0-0 1-2 1-2 0-0 0-0 11-14 42.9% 50.0%	3 1 0 2 0 3 0 0 0 1 11	10 2 2 5 0 5 2 0 2 1 30 6-11 5-6	13 3 2 7 0 8 2 0 2 2 41	0 1 3 4 1 1 1 2 0 2 16	22 18 2 6 5 3 1 0 3	4 3 1 1 0 1 2 0 0 0	3 0 1 2 1 0 2 1 1 1 1 1 2 2 1 1 1 2 1 1 1 2 2 1 1 1 2 2 2 2 1 2 1 2 2 2 2 2 2 1 2	0 0 0 1 0 0 0 0 0 0 0 1 42.4%	5 0 0 1 0 0 2 0 1 R	35 39 15 30 6 22 22 22 28 200 Deadb:

**GAINESVILLE, Fla.**-- A shorthanded Auburn women's basketball team stayed within striking distance of Florida throughout, but the Tigers could not overcome a poor shooting first half in a 68-54 loss Sunday at the O'Connell Center.

The Tigers traveled just eight scholarship players and one walk-on to Florida after a week that saw two games postponed due to COVID-19 protocols. But despite trailing by as many as 18 in the third quarter, Auburn cut the deficit to as few as seven midway through the fourth.

Unique Thompson, playing for the first time in four weeks, picked up where she left off with her eighth double-double of the season, posting 14 points and 14 rebounds. She also led Auburn with four assists and shared the team lead with two steals. Honesty Scott-Grayson led the Tigers with 18 points, and Morgan Robinson-Nwagwu added a career-high nine points in her first collegiate start.

Despite numerous good looks at the basket, the Tigers shot a season-low 27.9 percent from the field (19-68) while Florida was 25-of-59 (42.4%). The Tigers' defense came up big, especially in the second half, turning 12 Florida turnovers into 20 points. But despite out-rebounding the Gators 44-41, including 20 offensive rebounds, Auburn was only able to eke out two second-chance points.

The Tigers trailed 21-8 after one quarter, but the final 30 minutes only saw the Gators outscore Auburn by one point. It was 35-21 at halftime, but Auburn opened up the third quarter on an 8-0 run to cut it to a six-point game. Auburn, however, would get no closer.

Kiara Smith led Florida with 22 points and 13 rebounds, and Lavender Briggs added 18 points.

Official Basketball Box Score - Game Totals - Final Statistics

#### Game 13: Jan. 21, 2021 #12 Kentucky 76, Auburn 71 Auburn Arena Auburn, Ala.

### 

**AUBURN**-- Auburn battled the nation's 12th-ranked team for a full 40 minutes Thursday night, but a late rally fell just short in a 76-71 loss to No. 12 Kentucky at Auburn Arena.

The Tigers got 22 points from senior Unique Thompson – 13 of them in the fourth quarter – and never let the Wildcats out of their sights in Auburn's most complete effort so far in SEC play.

Auburn was nearly at full strength with 12 players dressed for Thursday's game, and the added depth was readily apparent as the Tigers' bench scored 27 points, their most since dropping 29 against North Florida on Dec. 17

Thompson led all scorers with 22 points and picked up her ninth straight double-double with 10 rebounds as well. Jala Jordan had her best performance in SEC play with 11 points, and Honesty Scott-Grayson added 10 points and eight rebounds. Romi Levy contributed a career-high seven assists, the most by an Auburn player this year, along with five points and four rebounds.

Auburn shot 40 percent from the field (27-68) and hit five 3-pointers, in addition to going 12-of-16 at the freethrow line. The Tigers forced Kentucky into 15 turnovers, converting those into 16 points, and Auburn out-rebounded the Wildcats 41-38. Auburn scored 38 of its 71 points in the paint and turned 17 offensive rebounds into 12 second-chance points.

Kentucky, however, had the hot hand early, finishing at 47 percent for the game (28-59), including 10 3-pointers that proved to be the difference.

The teams traded leads throughout the first quarter with Kentucky going on an 11-3 run late that gave the Wildcats a 22-17 lead after 10 minutes. The lead grew to as many as 11, but Auburn cut it to eight at the half, holding UK to just one bucket in the final 2:30 of the half to make it 40-32 at the break.

Kentucky's lead grew as large as 14 in the third quarter, but Thompson took over in the fourth, willing Auburn back into the ballgame with a personal 5-0 run over a 30-second stretch to cut a 10-point deficit to 72-67 with just over a minute to play.

#### Game 14: Jan. 24, 2021 Alabama 67, Auburn 55 Coleman Coliseum Tuscaloosa, Ala.

Au	iai Basketball Box Score – G burn vs Alabama /24/21 1:00 pm at T				28										
	burn 55 • 5-9.0-6 SE		10054, 1												
Au	buili 33 • 3-9,0-0 3t		Total	3-Ptr		Pol	bound	te							
	Player			FG-FGA	FT-FTA				PF	TP	l a	TO	Blk	Sti	Min
11	Romi Levv	f	4-7	0-1	0-0	2	1	3	1	8	1	1	0	1	25
20	Unique Thompson	f	5-10	0-0	0-0	5		10	2	10	ñ	1	0	Ô	28
03	Annie Hughes	9	0-0	0-0	0-0	2	1	3	0	0	1	1	1	0	17
23	H. Scott-Gravson	9	5-16	0-4	7-8	ñ	3	3	1	17	4	1	0	5	34
30	M. Robinson-Nwagwu	9	0-2	0-1	0-0	0	1	1	0	0	1	1	0	0	12
00	Alycia Reese	9	1-6	1-5	0-0	1	0	1	3	3	ñ	1	0	1	20
02	Sania Wells		0-4	0-1	0-0	0	2	2	1	0	0	1	0	0	9
05	Aicha Coulibaly		0-2	0-1	0-0	0	3	3	3	0	0	2	0	0	13
13	Kira Lowery		0-0	0-0	0-0	0	1	1	1	0	1	1	0	1	5
14	Jala Jordan		3-6	2-3	0-0	0	2	2	2	8	3	3	1	1	14
22	Alaina Rice		4-9	1-3	0-0	1	1	2	1	9	2	2	0	2	23
	Team					6	1	7	_		1	_	_	_	
_	Totals		22-62	4-19	7-8	14	24	38	15	55	13	15	2	11	200
1st	- FG %: 6-13 46.2% 2nd: 3FG %: 2-6 33.3% FT %: 0-0 0.0%	2-15 0-5 4-4	13.3% 0.0% 100.0%	3rd: 6-17 1-4 3-4	35.3% 25.0% 75.0%	4th	8-17 1-4 0-0	25	7.1% 5.0% 0.0%	Gam	e: 22- 4- 7-	19	35.5% 21.1% 87.5%	R	Deadba Rebouni 1
Ala	ıbama 67 • 12-2,5-2	SEC													
			Total	3-Ptr		Re	bound	ds .							
**	Player		FG-FGA	FG-FGA	FT-FTA	Off	Def '	Γot	PF	TP	Α	TO	Blk	Stl	Min
22	Ariyah Copeland	f	8-13	0-0	3-4	2	3	5	1	19	0	0	1	1	34
40	Jasmine Walker	f	7-17	3-7	0-0	2	7	9	1	17	3	1	1	1	39
01	Megan Abrams	g	2-7	0-3	2-3	0	7	7	2	6	3	7	0	0	37
03	Jordan Lewis	9	7-13	2-5	3-3	1	7	8	0	19	8	3	0	1	40
05	Hannah Barber	g	2-6	2-6	0-0	0	1	1	2	6	2	3	0	1	36
11	Destiny Rice		0-0	0-0	0-0	0	0	0	0	0	0	0	0	0	4
12	Allie Craig Cruce		0-0	0-0	0-0	1	0	1	2	0	0	0	0	1	6
15	Myra Gordon		0-0	0-0	0-0	0	0	0	0	0	0	0	0	0	1
24	De'Sha Benjamin		0-0	0-0	0-0	0	0	0	1	0	0	0	0	0	3
	Team					1	1	2							
	Totals		26-56	7-21	8-10	7	26	33	9	67	16	14	2	5	
1st	- FG %: 9-14 64.3% 2nd: 3FG %: 2-5 40.0% FT %: 1-1 100.0%	3-13 1-7 3-3	23.1% 14.3% 100.0%	3rd: 6-15 1-4 1-2	40.0% 25.0% 50.0%	4th	3-5 3-4	61	7.1% 0.0% 5.0%	Gam	e: 26- 7- 8-	21	46.4% 33.3% 80.0%	R	Deadba Rebound 1
Tech	tials: Pualani Spurlock-Wels inical fouls: Auburn-None. A indance: 922			en,Gina C	ross										
	ndance: 922 3-21 Women's Basketball. R	ound:	0. Alabar	na vs Aut	urn. Play	ed at	Colen	nan	Col						
	re by periods	1st	2nd 3rd		Total				In	c		2nd		ast	
	urn	14	8 16		55		Point	5	Paint 30		6 C	hanc 12		eak 3	Bench 20
Ala	ama	21	10 14	22	67		BAMA	L	36		2	7		9	0
Larg	FG - AU 4th-00:04, BAMA 4th- est lead - AU None, BAMA by 1 ed for 00:00, BAMA led for 39:	4 3rd-l		nd for 00:2	5.						ied - i				

**TUSCALOOSA**-- Auburn's Honesty Scott-Grayson scored 17 points, but Alabama started fast and pulled away late for a 67-55 women's basketball win Sunday afternoon at Coleman Coliseum.

The Tigers once again dug themselves an early hole, fought back to keep within striking distance, but could not finish off the comeback in the first of two meetings with the Crimson Tide this season.

Scott-Grayson's 17 points included a 7-for-8 day at the free throw line; she was the only Auburn player to attempt a free throw in the game. She also led the Tigers with four assists and matched a career-high with five steals. Unique Thompson picked up her 10th straight double-double and 52nd of her career with 10 points and 10 rebounds on the day. Alaina Rice matched a season-high with nine points, and Jala Jordan and Romi Levy added eight apiece.

Shots would not fall for the Tigers early as Auburn finished the day at 35 percent from the floor (22-62) and just 4-of-19 on 3-pointers (21%). Alabama, meanwhile, hit 26-of-56 from the floor (46%) and knocked down seven treys. Auburn out-rebounded Alabama 38-33 and turned 14 offensive rebounds into 12 second-chance points, and the Tigers got 20 points off their bench.

Alabama hit six of its first seven shots to jump out to an 11-0 lead, but the Tigers righted the ship and got within seven after one quarter, 21-14. It would get as close as a two-point game at 24-22 late in the second quarter before the Tide finished the period on 7-0 run to take a 31-22 lead at the break.

An 8-2 Auburn run to close the third quarter cut the Alabama lead to 45-38, and buckets from Jordan and Scott-Grayson got Auburn within four at 49-45. But moments later, a foul on a made layup at the other end, an offensive rebound and a corner 3-pointer from Jasmine Walker gave Alabama a five-point possession and a nine-point lead.

#### Game 15: Jan. 28, 2021 #8 Texas A&M 84, Auburn 69 Auburn Arena Auburn, Ala.

Te	xas A&M 84 • 15-1,6-1 9	EC												
		Total	3-Ptr			ooun								
	Player	FG-FGA	FG-FGA	FT-FTA	Off	Def	Tot	PF	TP	Α	TO	Blk	Stl	Min
31	N'dea Jones f	11-14	0-0	1-3	4	8	12	2	23	1	2	1	5	32
40	Ciera Johnson	5-9	0-0	4-4	3	6	9	2	14	2	1	0	0	38
02	Aaliyah Wilson	1-5	1-3	0-0	1	5	6	3	3	3	3	0	0	19
05	Jordan Nixon	2-6	2-3	1-2	0	1	1	2	7	0	2	0	0	24
11	Kayla Wells	3-7	0-2	6-7	0	0	0	2	12	5	1	0	1	33
00	Ella Tofaeono	0-0	0-0	0-0	0	0	0	0	0	0	0	0	0	1
01	Zaay Green	2-5	0-1	0-0	0	1	1	0	4	0	1	0	0	9
03	Destiny Pitts	5-9	4-8	0-0	1	4	5	0	14	2	3	0	2	25
23	McKinzie Green	0-0	0-0	0-0	0	0	0	0	0	0	0	0	0	5
24	Sahara Jones	0-0	0-0	0-0	0	0	0	0	0	0	1	0	0	3
45	Alexis Morris	2-5	1-1	2-2	0	0	0	3	7	2	2	0	0	11
	Team				2	5	7							
1st	Totals  -FG %: 3-18 16.7% 2nd: 8-13 3FG %: 1-4 25.0% 2-6 FT %: 4-4 100.0% 4-4	31-60 61.5% 33.3% 100.0%	8=18 3rd: 10-1 3-5 3-3	14-18 58.8% 60.0% 100.0%		30 10-1 2-3 3-7	6	14 3.3% 5.7% 2.9%	84 Gam	15 : 31 8- 14	18	1 51.7% 14.4% 77.8%	R	Deadb
	- FG %: 3-18 16.7% 2nd: 8-13 3FG %: 1-4 25.0% 2-6	61.5% 33.3% 100.0%	3rd: 10-1 3-5 3-3	58.8%	4th:	10-1 2-3 3-7	2 8 6 4	3.3%		s: 31-	60	51.7%		Deadb
	- FG %: 3-18 16.7% 2nd: 8-13 3FG %: 1-4 25.0% 2-6 FT %: 4-4 100.0% 4-4 burn 69 • 5-10,0-7 SEC	61.5% 33.3% 100.0%	3rd: 10-1: 3-5 3-3 3-Ptr	7 58.8% 60.0% 100.0%	4th:	10-1 2-3 3-7	2 8: 6: 4: ds	3.3% 5.7% 2.9%	Gam	8: 31: 8- 14	60 18 18 18	51.7% 14.4% 77.8%	R	Deadb ebour 1
	- FG %: 3-18 16.7% 2nd: 8-13 3FG %: 1-4 25.0% 2-6 FT %: 4-4 100.0% 4-4 burn 69 • 5-10,0-7 SEC	61.5% 33.3% 100.0% Total FG-FGA	3rd: 10-1 3-5 3-3 3-Ptr FG-FGA	58.8% 60.0% 100.0%	4th:	10-1 2-3 3-7 Doun	2 8 6 4 ds Tot	3.3% 5.7% 2.9% PF	Gam	i: 31: 8- 14:	60 18 18	51.7% 14.4% 177.8%	Sti	Deadb ebour 1
<b>Au</b>	-FG %: 3-18 16.7% 2nd: 8-13 3FG %: 1-4 25.0% 2-6 FT %: 4-4 100.0% 4-4 burn 69 • 5-10,0-7 SEC  Player Romi Levy f	61.5% 33.3% 100.0% Total FG-FGA 2-6	3rd: 10-1 3-5 3-3 3-Ptr FG-FGA 2-5	58.8% 60.0% 100.0% FT-FTA 0-0	Ret Off	10-1 2-3 3-7 200un Def	2 8 6 4 ds Tot 4	3.3% 5.7% 2.9% PF 4	Game TP	a: 31- 8- 14- A	60 18 18 18	51.7% 14.4% 77.8% Blk	Stl 0	Deadb ebour 1 Mir
## 11 20	-FG %: 3-18 16.7% 2nd: 8-13 3FG %: 1-4 25.0% 2-6 FT %: 4-4 100.0% 4-6 burn 69 ● 5-10,0-7 SEC  Player  Romi Levy f  Unique Thompson f	61.5% 33.3% 100.0% Total FG-FGA 2-6 7-10	3rd: 10-1 3-5 3-3 3-Ptr FG-FGA 2-5 1-1	58.8% 60.0% 100.0% FT-FTA 0-0 3-3	Ret Off	10-1 2-3 3-7 200un Def 3	ds Tot 4	9.3% 6.7% 2.9% PF 4	Game	A 2 0	TO 0	51.7% 14.4% 177.8% Blk 0	Sti 0	Mir 1 2 36
## 11 20 01	-FG %c 3-18 16.7% 2nd: 8-13 3FG %c 1-4 25.0% 2-6 FT %c 4-4 10.00% 4-6 burn 69 ● 5-10,0-7 SEC Player Romi Levy f Unique Thompson f Keya Patton	61.5% 33.3% 100.0% Total FG-FGA 2-6 7-10 1-8	3rd: 10-1; 3-5; 3-3 3-Ptr FG-FGA 2-5; 1-1; 0-7	FT-FTA 0-0 3-3 3-3	Ret Off 1 3 0	10-1 2-3 3-7 00un Def 3 4	ds Tot 4	93.3% 5.7% 2.9% PF 4 3 0	TP 6 18 5	A 2 0 2	TO 0 6 0	Blk 0 0	Stl 0 3	Mir 18 36
## 11 20	-FG %: 3-18 16.7% 2nd: 8-13 3FG %: 1-4 25.0% 2-6 17 %: 4-4 100.7% 2-6 burn 69 • 5-10,0-7 SEC Player Romi Levy Unique Thompson Keya Patton Keya Patton Salaina Rice	61.5% 33.3% 100.0% Total FG-FGA 2-6 7-10 1-8 5-11	3rd: 10-1; 3-5; 3-3 3-Ptr FG-FGA 2-5; 1-1; 0-7; 3-7	58.8% 60.0% 100.0% FT-FTA 0-0 3-3 3-3 0-0	Ret Off 1 3 0	10-1 2-3 3-7 200un Def 3 4 1	ds Tot 7 1	PF 4 3 0 3	TP 6 18 5 13	A 2 0 2 5	TO 0 6 0 1	Blk 0 0 0	Stl 0 3 0 2	Mir 10 36 30 31
## 11 20 01	-FG %: 3-18 16.7% 2nd: 8-13 3FG %: 1-4 25.0% 2-6 2-6 7FG %: 4-3 20.0% 4-6 4-6 2-6 7FG %: 4-3 20.0% 4-6 4-6 2-6 7FG %: 4-3 20.0% 4-6 4-6 2-6 7FG %: 4-3 20.0% 4-6 7FG %: 4-3 20	61.5% 33.3% 100.0% Total FG-FGA 2-6 7-10 1-8 5-11 8-15	3rd: 10-1' 3-5 3-3 3-Ptr FG-FGA 2-5 1-1 0-7 3-7 4-8	FT-FTA 0-0 3-3 3-3 0-0 1-2	4th: Ret Off 1 3 0 1	10-1 2-3 3-7 200un Def 3 4 1 3	ds Tot 4 7 1 3	PF 4 3 0 3 3	TP 6 18 5 13 21	A 2 0 2 5 3	TO 0 6 0 1 3	Blk 0 0 0 0	Stl 0 3 0 2 3	Mir 16 36 30 31
## 11 20 01 22	-FG %: 3-18 16-7% 2nd: 8-13 357 %: 4-4 200.0% 24 35	61.5% 33.3% 100.0% Total FG-FGA 2-6 7-10 1-8 5-11 8-15 0-2	3rd: 10-1; 3-5 3-3 3-3 3-9tr FG-FGA 2-5 1-1 0-7 3-7 4-8 0-2	FT-FTA 0-0 3-3 3-3 0-0 1-2 0-0	Ret Off 1 3 0 0 1	10-1 2-3 3-7 Doun Def 3 4 1 3 3	ds Tot 4 7 1 3 4	PF 4 3 0 3 3 0	TP 6 18 5 13 21 0	A 2 0 2 5 3 1	TO 0 6 0 1 3 0	Blk 0 0 0 0	Stl 0 3 0 2 3 0 0	Mir 16 36 30 31
## 11 20 01 22 23	167 68 3 18 18 12 79, 20d 8-31 79 68 3 18 18 18 79 79 79 79 79 79 79 79 79 79 79 79 79	61.5% 33.3% 100.0% Total FG-FGA 2-6 7-10 1-8 5-11 8-15 0-2 0-1	3rd: 10-1 3-5 3-3 3-9tr FG-FGA 2-5 1-1 0-7 3-7 4-8 0-2 0-1	58.8% 60.0% 100.0% FT-FTA 0-0 3-3 3-3 0-0 1-2 0-0 0-0	Ret Off 1 3 0 0 1 0 0	10-1 2-3 3-7 Doun Def 3 4 1 3 3 0	ds Tot 4 7 1 3 4 0 0	PF 4 3 0 3 3 0 1	TP 6 18 5 13 21 0 0	A 2 0 2 5 3 1 0	TO 0 6 0 1 3 0 0 0	Blk 0 0 0 0 0 0	Stl 0 3 0 2 3 0 0	Mir 16 36 30 31
## 11 20 01 22 23 00	-170 % 3-18 16-7% 200 8-13 370 % 1-4 2 200 8-13 677 % 1-4 200.0% 4-4 677 % 1-4 200.0% 4-4 677 % 1-4 200.0% 1-4 677 % 1-4 200.0% 1-4 677 % 1-4 200.0% 1-4 677 % 1-4 677	70tal FG-FGA 2-6 7-10 1-8 5-11 8-15 0-2 0-1 0-1	3rd: 10-1 3-5 3-3 3-9tr FG-FGA 2-5 1-1 0-7 3-7 4-8 0-2 0-1 0-1	58.8% 60.0% 100.0% FT-FTA 0-0 3-3 3-3 0-0 1-2 0-0 0-0 0-0	4th: Rel Off 1 3 0 0 1 0 0 0	10-1 2-3 3-7 Doun Def 3 4 1 3 3 0 0	ds Tot 4 7 1 3 4 0 0 0	PF 4 3 0 3 3 0 1 1	TP 6 18 5 13 21 0 0 0	A 2 0 2 5 3 1 0 0	TO 0 6 0 1 3 0 0 1	Blk 0 0 0 0 0 0	Stl 0 3 0 2 3 0 0 0	Mir 16 36 30 31 36
## 11 20 01 22 23 00 02	1-15 de 3-18 16-7% 20di 8-31 3-35 6 3-34 3-35 6 3-34 3-35 6 3-34 3-35 6 3-34 3-35 6 3-	61.5% 33.3% 100.0% Total FG-FGA 2-6 7-10 1-8 5-11 8-15 0-2 0-1 3-6	3rd: 10-1 3-5 3-3 3-9tr FG-FGA 2-5 1-1 0-7 3-7 4-8 0-2 0-1 0-2	58.8% 60.0% 100.0% FT-FTA 0-0 3-3 3-3 0-0 1-2 0-0 0-0 0-0	Ret Off 1 3 0 0 1 0 0 0	10-1 2-3 3-7 200un Def 3 4 1 3 3 0 0 0 2	ds Tot 4 7 1 3 4 0 0 0 3	PF 4 3 0 3 3 0 1 1 2	TP 6 18 5 13 21 0 0 0	A 2 0 2 5 3 1 0 0 1	TO 0 6 0 1 3 0 0 1 1 1	Blk 0 0 0 0 0 0 0	Stil 0 3 0 0 0 0 1	Mir 16 36 30 31 36 22
## 11 20 01 22 23 00 02 03	-16 % 5.81 \$1.7% 2001 \$1.10 \$1.00 \$1	61.5% 33.3% 100.0% Total FG-FGA 2-6 7-10 1-8 5-11 8-15 0-2 0-1 0-1 3-6 0-0	3rd: 10-1; 3-5; 3-3; 3-Ptr FG-FGA 2-5; 1-1; 0-7; 3-7; 4-8; 0-2; 0-1; 0-1; 0-2; 0-0	SS.8% 60.0% 100.0% FT-FTA 0-0 3-3 3-3 0-0 1-2 0-0 0-0 0-0 0-0	Ret Off 1 3 0 0 1 0 0 0 1 0 0 0 1 0 0	10-1 2-3 3-7 200un Def 3 4 1 3 3 0 0 0 2 1	ds Tot 4 7 1 3 4 0 0 0 3 1	PF 4 3 0 3 3 3 0 1 1 2 0	TP 6 18 5 13 21 0 0 0 6 0	A 2 0 2 5 3 1 0 0 1 1	TO 0 6 0 1 1 3 0 0 1 1 0 0	51.7% 44.4% 777.8% Blk 0 0 0 0 0 0 0 0	Stl 0 3 0 0 0 0 1 0	Mir 16 36 30 31 36
## 11 20 01 22 23 00 02 03 05	15	61.5% 33.3% 100.0% Total FG-FGA 2-6 7-10 1-8 5-11 8-15 0-2 0-1 0-1 3-6 0-0 0-2	3rd: 10-1; 3-5; 3-3; 3-9tr FG-FGA 2-5; 1-1; 0-7; 3-7; 4-8; 0-2; 0-1; 0-1; 0-2; 0-0; 0-1;	SS.8% 60.0% 100.0% FT-FTA 0-0 3-3 3-3 0-0 1-2 0-0 0-0 0-0 0-0 0-0	Ret Off 1 3 0 0 1 0 0 0 1 0 0 0 0 0 0 0 0 0 0 0	10-1 2-3 3-7 200un Def 3 4 1 3 3 0 0 0 2 1	ds Tot 4 7 1 3 4 0 0 0 3 1 0	PF 4 3 0 3 3 3 0 1 1 2 0 2	TP 6 18 5 13 21 0 0 6 0 0 0	A 2 0 2 5 3 1 0 0 1 1 0 0	TO 0 6 0 1 3 0 0 1 1 0 0 0	Blk 0 0 0 0 0 0 0 0 0	Stl 0 3 0 0 0 1 0 0 0 0	Mir 16 36 30 31 36 7
## 11 20 01 22 23 00 02 03 05 13	-16 % 5.81 \$1.7% 2001 \$1.10 \$1.00 \$1	61.5% 33.3% 100.0% Total FG-FGA 2-6 7-10 1-8 5-11 8-15 0-2 0-1 0-1 3-6 0-0	3rd: 10-1; 3-5; 3-3; 3-Ptr FG-FGA 2-5; 1-1; 0-7; 3-7; 4-8; 0-2; 0-1; 0-1; 0-2; 0-0	SS.8% 60.0% 100.0% FT-FTA 0-0 3-3 3-3 0-0 1-2 0-0 0-0 0-0 0-0	Ret Off 1 3 0 0 1 0 0 0 1 0 0 0 1 0 0 0 0 1 0	10-1 2-3 3-7 200un Def 3 4 1 3 3 0 0 0 2 1	ds Tot 4 7 1 3 4 0 0 0 3 1	PF 4 3 0 3 3 3 0 1 1 2 0	TP 6 18 5 13 21 0 0 0 6 0	A 2 0 2 5 3 1 0 0 1 1	TO 0 6 0 1 1 3 0 0 1 1 0 0	51.7% 44.4% 777.8% Blk 0 0 0 0 0 0 0 0	Stl 0 3 0 0 0 0 1 0	Min 16 36 36 36 36 24 6 6

Officialis: Firs Koch, Carle Fountialin, Roy Culbeyan
Technical flosis: Fores A&H-Nione. Aubsum-Nione.
Attendiance: 578
2002-12 Winnerne's Basketball, Round: 0. Aubsum vs Texas A&M. Played at Aubsum Ar

Score by parieds
11 [2] 2 [2] 55 [38 4]
11 [2] 2 [2] 55 [38 4]
11 [2] 2 [2] 55 [38 4]
11 [2] 2 [2] 55 [38 4]
11 [2] 2 [2] 55 [38 4]
11 [2] 2 [2] 55 [38 4]
11 [2] 2 [2] 55 [38 4]
11 [2] 2 [2] 55 [38 4]
11 [2] 2 [2] 55 [38 4]
11 [2] 2 [2] 55 [38 4]
11 [2] 2 [2] 55 [38 4]
11 [2] 2 [2] 55 [38 4]
11 [2] 2 [2] 55 [38 4]
11 [2] 2 [2] 55 [38 4]
11 [2] 2 [2] 55 [38 4]
11 [2] 2 [2] 55 [38 4]
11 [2] 2 [2] 55 [38 4]
11 [2] 2 [2] 55 [38 4]
11 [2] 2 [2] 55 [38 4]
11 [2] 2 [2] 55 [38 4]
11 [2] 2 [2] 55 [38 4]
11 [2] 2 [2] 55 [38 4]
11 [2] 2 [2] 55 [38 4]
11 [2] 2 [2] 55 [38 4]
11 [2] 2 [2] 55 [38 4]
11 [2] 2 [2] 55 [38 4]
11 [2] 2 [2] 55 [38 4]
11 [2] 2 [2] 55 [38 4]
11 [2] 2 [2] 55 [38 4]
11 [2] 2 [2] 55 [38 4]
11 [2] 2 [2] 55 [38 4]
11 [2] 2 [2] 55 [38 4]
11 [2] 2 [2] 55 [38 4]
11 [2] 2 [2] 55 [38 4]
11 [2] 2 [2] 55 [38 4]
11 [2] 2 [2] 55 [38 4]
11 [2] 2 [2] 55 [38 4]
11 [2] 2 [2] 55 [38 4]
11 [2] 2 [2] 55 [38 4]
11 [2] 2 [2] 55 [38 4]
11 [2] 2 [2] 55 [38 4]
11 [2] 2 [2] 55 [38 4]
11 [2] 2 [2] 55 [38 4]
11 [2] 2 [2] 55 [38 4]
11 [2] 2 [2] 55 [38 4]
11 [2] 2 [2] 55 [38 4]
11 [2] 2 [2] 55 [38 4]
11 [2] 2 [2] 55 [38 4]
11 [2] 2 [2] 55 [38 4]
11 [2] 2 [2] 55 [38 4]
11 [2] 2 [2] 55 [38 4]
11 [2] 2 [2] 55 [38 4]
11 [2] 2 [2] 55 [38 4]
11 [2] 2 [2] 55 [38 4]
11 [2] 2 [2] 55 [38 4]
11 [2] 2 [2] 55 [38 4]
11 [2] 2 [2] 55 [38 4]
11 [2] 2 [2] 55 [38 4]
11 [2] 2 [2] 55 [38 4]
11 [2] 2 [2] 55 [38 4]
11 [2] 2 [2] 55 [38 4]
11 [2] 2 [2] 55 [38 4]
11 [2] 2 [2] 55 [38 4]
11 [2] 2 [2] 55 [38 4]
11 [2] 2 [2] 55 [38 4]
11 [2] 2 [2] 55 [38 4]
11 [2] 2 [2] 55 [2] 56 [2]
18 [2] 2 [2] 2 [2] 55 [2] 56 [2]
18 [2] 2 [2] 2 [2] 55 [2] 56 [2]
18 [2] 2 [2] 2 [2] 55 [2] 56 [2]
18 [2] 2 [2] 2 [2] 55 [2] 56 [2]
18 [2] 2 [2] 2 [2] 55 [2] 56 [2]
18 [2] 2 [2] 2 [2] 55 [2] 56 [2]
18 [2] 2 [2] 2 [2] 55 [2] 56 [2]
18 [2] 2 [2] 2 [2] 2 [2] 56 [2] 56 [2]
18 [2] 2 [2

1st +FG %: 3-16 18.8% 2nd: 7-14 50.0% 3nd: 9-19 47.4% 4th: 7-14 50.0% Game: 26-63 41.3% Deadball 75% 2-12 16.7% 3-9 33.3% 3-7 42.9% 2-7 28.6% 19-35 28.6% Rebounds FT %: 0-0 0.0% 2-3 66.7% 3-3 100.0% 2-2 100.0% 7-8 87.5%

**AUBURN**-- Auburn got 21 points from Honesty Scott-Grayson and 18 from Unique Thompson, but No. 8 Texas A&M shot lights-out in the second half as the Tigers fell 84-69 Thursday night at Auburn Arena.

The Tigers kept the Aggies in their sights through three-plus quarters and had one of their best shooting nights in SEC play, but A&M shot 69 percent in the second half and 83 percent in the fourth quarter to pull away in the closing minutes.

For the night, Auburn shot 41.3 percent (26-63) and hit 10 3-pointers, their best in SEC play. But Texas A&M hit for 51.7 percent (31-60), including 67 percent from the second quarter on. The Aggies also made the most of 18 trips to the free-throw line, knocking down 14; Auburn was 7-for-8.

Scott-Grayson topped the 20-point mark for the second time in SEC play; she had a career-high 23 at Ole Miss. She and Thompson shared the Auburn lead with three steals apiece. Thompson saw her streak of 10 straight double-doubles come to an end but led the Tigers with seven rebounds. She also made her first career 3-pointer late in the fourth quarter for Auburn's final points of the night.

Thompson moved into second place all-time at Auburn in rebounds, passing DeWanna Bonner with her fourth rebound of the night. She now has 1,051 career rebounds, 67 shy of the all-time Auburn record.

Sophomore Alaina Rice had a season-best 13 points and led the Tigers with five assists as she moved back into the starting lineup.

#### Game 16: Jan. 31, 2021 #19 Arkansas 77, Auburn 67 Bud Walton Arena Fayetteville, Ark.

# | Control | Cont

**FAYETTEVILLE, Ark.**-- Unique Thompson finished with 18 points and 19 rebounds, but a great start for Auburn gave way to a hot-shooting Arkansas team as the Tigers fell to the 19th-ranked Razorbacks 77-67 Sunday afternoon.

The Tigers led by as many as 13 points midway through the first half, but a big run by the Razorbacks in the second quarter gave Arkansas a lead it would not relinquish.

Thompson's 18-point, 19-rebound effort was her 11th double-double of the season and 53rd of her career. Honesty Scott-Grayson added 17 points and led Auburn with three assists, and Keya Patton scored 10. Romi Levy had a career-high 12 rebounds along with eight points.

The Tigers pulled down a season-high 50 rebounds to Arkansas' 30 and turned 20 offensive boards into 20 second-chance points, both season-highs. But the Tigers shot 34 percent from the floor (23-67) while Arkansas was at 44 percent (26-59), and the Razorbacks hit 11 3-pointers to Auburn's two. Auburn had a great night at the free-throw line, hitting 19-of-21.

Auburn held the Hogs to their lowest-scoring quarter of the season to open the game with an 18-9 lead, and led 24-11 with 7:44 to play in the second quarter. But the Razorbacks went on a 17-2 run over the next five minutes to take a 28-26 lead, and after a Kira Lowery jumper tied it at 28-28, the Hogs scored the final five points of the period to take a 33-28 halftime lead. The Tigers would keep the margin in single digits through the third quarter, trailing 52-46 after three, but Arkansas kept up their hot shooting and pulled away in the fourth.

Amber Ramirez led Arkansas with 19 points and hit five 3-pointers. Chelsea Dungee added 16 and Destiny Slocum had 14.

#### Game 17: Feb. 4, 2021 #2/1 South Carolina 77, Auburn 58 Auburn Arena Auburn, Ala.

Official Basketball Box Score - Game Totals - Final Statistics

Last FG - USC 4th-02:45, AU 4th-02:07. Largest lead - USC by 32 4th-08:15, AU None. USC and for 39:29. AU led for 00:00. Game was tied for 00:31.

	/04/21 6:00 pm at Aub uth Carolina 77 • 15-1,		)-0 SEC												
			Total	3-Ptr		Ret	ooune	ds							
	Player		FG-FGA	FG-FGA	FT-FTA	Off	Def '	Tot	PF	TP	Α	TO	Blk	Stl	Min
04	Aliyah Boston	f	7-8	0-0	0-0	1	7	8	3	14	1	2	0	0	25
05	Victaria Saxton	f	4-9	0-0	3-3	1	6	7	0	11	0	1	1	3	23
01	Zia Cooke	g	6-11	3-7	2-3	0	2	2	1	17	2	1	0	0	25
03	Destanni Henderson	g	2-4	0-1	0-0	0	4	4	0	4	9	0	0	0	25
12		g	3-5	0-0	0-0	2	3	5	1	6	1	0	1	0	21
00	Olivia Thompson		0-0	0-0	0-0	0	0	0	1	0	0	0	0	0	5
02	Eniya Russell		1-5	1-2	0-0	0	1	1	0	3	0	1	0	0	13
11	Destiny Littleton		2-2	2-2	0-0	0	4	4	1	6	2	1	1	1	17
15	Laeticia Amihere		2-9	0-0	2-6	3	6	9	3	6	0	5	2	0	23
24	LeLe Grissett		4-8	0-0	2-2	4	0	4	1	10	0	4	1	0	14
32	Elysa Wesolek		0-2	0-0	0-0	1	2	3	1	0	0	1	0	0	9
	Team					3	1	4				1			
	Totals		31-63	6-12	9-14	15	36	51	12	77	15	17	6	4	200
1st	- FG %: 11-17 64.7% 2nd: 7-1 3FG %: 3-5 60.0% 2-1 FT %: 1-1 100.0% 5-1	3	50.0% 66.7% 62.5%	3rd: 8-15 0-2 2-2	53.3% 0.0% 100.0%	4th:	5-17 1-2 1-3	5	0.4% 0.0% 3.3%	Game	8: 31- 6- 9-	12 !	49.2% 50.0% 54.3%		Deadball ebound: 2
	burn 58 • 5-12,0-9 SEC														
	Player		Total FG-FGA	3-Ptr FG-FGA	FT-FTA		oound Def	Tot	PF	тр	А	то	Blk	Sti	Min
## 11		f			0-0	Off 1	Def '	Tot 5	2	TP 9	3	1	1	1	27
11	Romi Levy Unique Thompson		FG-FGA 3-7 4-13	FG-FGA 3-5 0-0	0-0 2-3	Off 1 4	Def '	Tot 5 8	2	9 10	3	1	1 0	1	27 35
11 20	Romi Levy Unique Thompson Keya Patton	f	FG-FGA 3-7 4-13 2-7	FG-FGA 3-5 0-0 0-1	0-0 2-3 0-0	Off 1 4 1	Def '	Tot 5 8 3	2 3 1	9 10 4	3 1 1	1 3 0	1 0 0	1 3 0	27 35 25
11 20 01	Romi Levy Unique Thompson Keya Patton Alaina Rice	f	3-7 4-13 2-7 3-8	3-5 0-0 0-1 1-2	0-0 2-3 0-0 1-2	Off 1 4 1 0	Def '	5 8 3	2 3 1 0	9 10 4 8	3 1 1 0	1 3 0 1	1 0 0 0	1 3 0 0	27 35 25 28
11 20 01 22 23	Romi Levy Unique Thompson Keya Patton Alaina Rice H. Scott-Grayson	f f g	3-7 4-13 2-7 3-8 6-14	3-5 0-0 0-1 1-2 1-3	0-0 2-3 0-0 1-2 2-3	Off 1 4 1 0 2	Def '	5 8 3 1 4	2 3 1 0 3	9 10 4 8 15	3 1 1 0	1 3 0 1	1 0 0 0	1 0 0	27 35 25 28 24
11 20 01 22 23 00	Romi Levy Unique Thompson Keya Patton Alaina Rice H. Scott-Grayson Alycia Reese	f f g g	FG-FGA 3-7 4-13 2-7 3-8 6-14 0-0	FG-FGA 3-5 0-0 0-1 1-2 1-3 0-0	0-0 2-3 0-0 1-2 2-3 0-0	Off 1 4 1 0 2	Def '4 4 2 1 2 0	5 8 3 1 4 0	2 3 1 0 3	9 10 4 8 15 0	3 1 1 0 1 0	1 3 0 1 0	1 0 0 0 1	1 3 0 0 0	27 35 25 28 24 4
11 20 01 22 23 00	Romi Levy Unique Thompson Keya Patton Alaina Rice H. Scott-Grayson Alycia Reese Sania Wells	f f g g	FG-FGA 3-7 4-13 2-7 3-8 6-14 0-0 2-4	FG-FGA 3-5 0-0 0-1 1-2 1-3 0-0 2-3	0-0 2-3 0-0 1-2 2-3 0-0 0-2	Off 1 4 1 0 2 0	Def ' 4 4 2 1 2 0 1	Tot 5 8 3 1 4 0	2 3 1 0 3 1 2	9 10 4 8 15 0 6	3 1 1 0 1 0 1	1 3 0 1 0 0 2	1 0 0 0 1 0	1 3 0 0 0 0	27 35 25 28 24 4 14
11 20 01 22 23 00 02 03	Romi Levy Unique Thompson Keya Patton Alaina Rice H. Scott-Grayson Alycia Reese Sania Wells Annie Hughes	f f g g	FG-FGA 3-7 4-13 2-7 3-8 6-14 0-0 2-4 0-2	FG-FGA 3-5 0-0 0-1 1-2 1-3 0-0 2-3 0-0	0-0 2-3 0-0 1-2 2-3 0-0 0-2 0-0	Off 1 4 1 0 2 0 0	Def ' 4 4 2 1 2 0 1 2	5 8 3 1 4 0 1 2	2 3 1 0 3 1 2	9 10 4 8 15 0 6	3 1 1 0 1 0 1 1	1 3 0 1 0 0 2	1 0 0 0 1 0 1	1 3 0 0 0 0 1 1	27 35 25 28 24 4 14 13
11 20 01 22 23 00 02 03 05	Romi Levy Unique Thompson Keya Patton Alaina Rice H. Scott-Grayson Alycia Reese Sania Wells Annie Hughes Aicha Coulibaly	f f g g	FG-FGA 3-7 4-13 2-7 3-8 6-14 0-0 2-4 0-2 2-7	FG-FGA 3-5 0-0 0-1 1-2 1-3 0-0 2-3 0-0 0-0	0-0 2-3 0-0 1-2 2-3 0-0 0-2 0-0	Off 1 4 1 0 2 0 0 0	Def '4 4 2 1 2 0 1 2 2 2	5 8 3 1 4 0 1 2	2 3 1 0 3 1 2 0 3	9 10 4 8 15 0 6 0 4	3 1 1 0 1 0 1 1 1	1 3 0 1 0 0 2 0	1 0 0 0 1 0 1 0	1 3 0 0 0 0 1 1	27 35 25 28 24 4 14 13 18
11 20 01 22 23 00 02 03 05 13	Romi Levy Unique Thompson Keya Patton Alaina Rice H. Scott-Grayson Alycia Reese Sania Wells Annie Hughes Aicha Coulibaly Kira Lowery	f f g g	FG-FGA 3-7 4-13 2-7 3-8 6-14 0-0 2-4 0-2 2-7 1-2	FG-FGA 3-5 0-0 0-1 1-2 1-3 0-0 2-3 0-0 0-0 0-1	0-0 2-3 0-0 1-2 2-3 0-0 0-2 0-0 0-0 0-0	Off 1 4 1 0 2 0 0 0 0 0	Def '4 4 2 1 2 0 1 2 2 0 0	5 8 3 1 4 0 1 2 0	2 3 1 0 3 1 2 0 3 0	9 10 4 8 15 0 6 0 4 2	3 1 0 1 0 1 1 1 1	1 3 0 1 0 0 2 0 1 1	1 0 0 0 1 0 1 0 0	1 3 0 0 0 0 1 1 1	27 35 25 28 24 4 14 13 18 9
11 20 01 22 23 00 02 03 05 13	Romi Levy Unique Thompson Keya Patton Alaina Rice H. Scott-Grayson Alycia Reese Sania Wells Annie Hughes Aicha Coulibaly Kira Lowery M. Robinson-Nwagwu	f f g g	FG-FGA 3-7 4-13 2-7 3-8 6-14 0-0 2-4 0-2 2-7	FG-FGA 3-5 0-0 0-1 1-2 1-3 0-0 2-3 0-0 0-0	0-0 2-3 0-0 1-2 2-3 0-0 0-2 0-0	Off 1 4 1 0 2 0 0 0 0 0	Def '4 4 2 1 2 0 1 2 2 0 0 0	5 8 3 1 4 0 1 2 2 0 0	2 3 1 0 3 1 2 0 3	9 10 4 8 15 0 6 0 4	3 1 1 0 1 0 1 1 1	1 3 0 1 0 0 2 0	1 0 0 0 1 0 1 0	1 3 0 0 0 0 1 1	27 35 25 28 24 4 14 13 18
11 20 01 22 23 00 02 03 05 13	Romi Levy Unique Thompson Keya Patton Alaina Rice H. Scott-Grayson Alycia Reese Sania Wells Annie Hughes Aicha Coulibaly Kira Lowery M. Robinson-Nwagwu Team	f f g g	FG-FGA 3-7 4-13 2-7 3-8 6-14 0-0 2-4 0-2 2-7 1-2 0-2	FG-FGA 3-5 0-0 0-1 1-2 1-3 0-0 2-3 0-0 0-0 0-1 0-0	0-0 2-3 0-0 1-2 2-3 0-0 0-2 0-0 0-0 0-0	Off 1 4 1 0 2 0 0 0 0 0 0	Def '4 4 2 1 2 0 1 2 2 0 0 0 2	5 8 3 1 4 0 1 2 2 0 0 3	2 3 1 0 3 1 2 0 3 0 0	9 10 4 8 15 0 6 0 4 2	3 1 0 1 0 1 1 1 1	1 3 0 1 0 0 2 0 1 1 0	1 0 0 0 1 0 1 0 0 0	1 3 0 0 0 0 1 1 1 0	27 35 25 28 24 4 14 13 18 9
11 20 01 22 23 00 02 03 05 13 30	Romi Levy Unique Thompson Keya Patton Alaina Rice H. Scott-Grayson Alycia Reese Sania Wells Annie Hughes Aicha Coulibaly Kira Lowery M. Robinson-Nwagwu	f f g g	FG-FGA 3-7 4-13 2-7 3-8 6-14 0-0 2-4 0-2 2-7 1-2	FG-FGA 3-5 0-0 0-1 1-2 1-3 0-0 2-3 0-0 0-0 0-1	0-0 2-3 0-0 1-2 2-3 0-0 0-2 0-0 0-0 0-0 0-0	Off 1 4 1 0 2 0 0 0 0 0 0 1	Def '4 4 2 1 2 0 1 2 2 0 0 0	Tot 5 8 3 1 4 0 1 2 2 0 0 3 29	2 3 1 0 3 1 2 0 3 0	9 10 4 8 15 0 6 0 4 2 0	3 1 0 1 0 1 1 1 1	1 3 0 1 0 0 2 0 1 1 0 0 1 0 1 0 0 0	1 0 0 0 1 0 1 0 0	1 3 0 0 0 0 1 1 1 0 0	27 35 25 28 24 4 14 13 18 9 3
11 20 01 22 23 00 02 03 05 13 30	Romi Levy Unique Thompson Keya Patton Alaina Rice H. Scott-Grayson Alycia Reese Sania Wells Annie Hughes Aicha Coulibaly Kira Lowery M. Robinson-Nwagwu Team Totals 10 8 10 8 10 8 10 8 10 8 10 8 10 8 10 8	f f g g g g rlo ie.	FG-FGA 3-7 4-13 2-7 3-8 6-14 0-0 2-4 0-2 2-7 1-2 0-2 2-7 1-2 0-2 2-3-66 33.3% 66.7% 0.0% ck-Welsh Auburn-N	FG-FGA 3-5 0-0 0-1 1-2 1-3 0-0 2-3 0-0 0-0 0-1 0-0 7-15 3rd: 8-14 3-3 2-4 Beverly F	0-0 2-3 0-0 1-2 2-3 0-0 0-2 0-0 0-0 0-0 0-0 5-10	Off 1 4 1 1 0 2 0 0 0 0 0 0 0 1 9 4th:	Def 4 4 4 2 1 2 0 1 2 2 0 0 2 20 8-16 1-3 2-4	Tot 5 8 3 1 4 0 1 2 2 0 0 3 29 5 3 3 5	2 3 1 0 3 1 2 0 3 0 0 0 1 5 1 1 2 0 0 1 1 0 0 0 0 0 0 0 0 0 0 0 0 0	9 10 4 8 15 0 6 0 4 2 0	3 1 1 0 1 1 1 1 1 1 1 1 1 1 1	1 3 0 1 0 0 2 0 1 1 0 0 1 0 1 0 0 0	1 0 0 0 1 0 1 0 0 0 0 3 3 34.8%	1 3 0 0 0 0 1 1 1 0 0	27 35 25 28 24 4 14 13 18 9 3
11 20 01 22 23 00 02 03 05 13 30 1st Offii Tecl Atte	Romi Levy Unique Thompson Keya Patton Alaina Rice Alaina Rice H. Scott-Grayson H. Scott-Grayson H. Scott-Grayson H. Scott-Grayson M. Scott-Grayson H. Scott-Grayson M. Robinson-Nwagwu Team Totals 100 M. Robinson-Nwagwu Team 170 M. Robinson-Nwagwu Team 170 M. Scott M. Scott M. Scott M. Robinson-Nwagwu Team 170 M. Scott M. Scott M. Robinson-Nwagwu Team 170 M. Scott M. Scott M. Scott M. Robinson-Nwagwu Team 170 M. Scott M. Sco	f f g g g g rlo ne.	FG-FGA 3-7 4-13 2-7 3-8 6-14 0-0 2-4 0-2 2-7 1-2 0-2 2-7 1-2 0-2 2-3-66 33.3% 66.7% 0.0% ck-Welsh Auburn-N	FG-FGA 3-5 0-0 0-1 1-2 1-3 0-0 2-3 0-0 0-1 0-0 7-15 3rd: 8-14 3-3 2-4 Beverly Filippe.	0-0 2-3 0-0 1-2 2-3 0-0 0-2 0-0 0-0 0-0 0-0 5-10	Off 1 4 1 1 0 2 0 0 0 0 0 0 0 1 9 4th:	Def 4 4 2 1 2 0 1 2 2 0 0 0 2 2 2 2 0 0 2 2 2 0 0 0 2 2 2 0	Tot 5 8 3 1 4 0 1 2 2 0 0 3 29 5 3 5 5 5 5 5 5	2 3 1 0 3 1 2 0 3 0 0 0 0	9 10 4 8 8 15 0 6 0 4 2 0	3 1 1 0 1 1 1 1 1 1 1 1 1 1 1 1 1 1 1 1	1 3 0 1 0 0 0 2 0 0 1 1 0 0 9 9 666 155 110 110 110 110 110 110 110 110 110	1 0 0 0 1 0 0 0 0 0 0 3 3 44.8%	1 3 0 0 0 0 1 1 1 1 0 0	27 35 25 28 24 4 14 13 18 9 3
11 20 01 22 23 00 02 03 05 13 30 Offici Atte 202	Romi Levy Unique Thompson Keya Patton Alaina Rice H. Scott-Grayson H. Scot	f f g g g g rlo et.	FG-FGA 3-7 4-13 2-7 3-8 6-14 0-0 2-4 0-2 2-7 1-2 0-2 23-66 33.3% 66.7% 0.0% ck-Welsh, Auburn-N	FG-FGA 3-5 0-0 0-1 1-2 1-3 0-0 2-3 0-0 0-1 0-0 7-15 3rd: 8-14 8-24 Beverly Flone.	0-0 2-3 0-0 1-2 2-3 0-0 0-2 0-0 0-0 0-0 57.1% 500.9% koberts	Off 1 4 1 1 0 2 0 0 0 0 0 0 0 1 9 4th:	Def 4 4 4 2 1 2 0 1 2 2 0 0 2 20 8-16 1-3 2-4	Tot 5 8 3 1 4 0 1 2 2 0 0 3 29 5 3 5 5 5 5 5 5	2 3 1 0 3 1 2 0 3 0 0 0 1 5 1 5 1 5 1 0 0 0 0 0 0 0 0 0 0	9 10 4 8 8 15 0 6 0 4 2 0	3 1 1 0 1 1 1 1 1 1 1 1 1 1 1 1 1 1 1 1	1 3 0 1 0 0 2 0 1 1 0 0 9	1 0 0 0 1 0 1 0 0 0 0 0 0 0 3 3 44.8% 46.7% 6.0%	1 3 0 0 0 0 1 1 1 1 0 0	27 35 25 28 24 4 14 13 18 9 3

**AUBURN**-- Auburn outscored the nation's top-ranked team in the second half, but a tough first quarter was too much to overcome as the Tigers fell to No. 2/1 South Carolina 77-58 Thursday night at Auburn Arena.

Score tied - 0 times. Lead changed - 0 time

The Tigers couldn't get much of anything to fall in the first 15 minutes or so as South Carolina took advantage of Auburn's misfires and built a big early lead. But Auburn followed its worst shooting half in SEC play (19.4%) with its best (53.3%), outscoring the Gamecocks by 10 after halftime.

Honesty Scott-Grayson led Auburn with 15 points while also pulling down four rebounds. Unique Thompson added 10 points and eight rebounds along with a team-leading three steals. And Romi Levy was 3-of-5 from 3-point range for a nine-point effort; she also had five rebounds and led Auburn with three assists. Alaina Rice added eight points.

A disastrous first 14 minutes saw Auburn make just two of its first 28 shots as the Gamecocks – who were 14-of-22 (63.6%) over that same stretch - led by more than 30 midway through the second quarter. But from the 6:00 mark of the second quarter on, the Tigers hit 21-of-38 shots (55.3%).

Auburn had its best day of the season taking care of the basketball, committing a season-low nine turnovers while forcing the Gamecocks into 17. The Tigers also hit 7-of-15 3-pointers (46.7%), its best percentage so far in SEC play. South Carolina pulled down 51 rebounds to Auburn's 29 and scored 44 points in the paint to the Tigers' 28.

Zia Cooke led South Carolina with 17 points. Aliyah Boston added 14 and Victaria Saxton had 11.

#### Game 18: Feb. 7, 2021 Missouri 85, Auburn 75 Auburn Arena Auburn, Ala.

	ssouri 85 • 7-7,3-6 S	EC												
			Total	3-Ptr			ounds							
22	Player			FG-FGA					TP			Blk		Min
00	Ladazhia Williams	f	9-17	0-0	1-2	2		6 4	19	0	0	1	0	35
43	Hayley Frank	f	4-6	0-0	4-6	1		5 3	12	2	2	0	0	27
04	Mama Dembele	9	0-1	0-0	2-2	0		0 2	2	4	0	0	4	24
13	Haley Troup	9	5-7	3-4	0-0	1		2 2	13	5	2	0	0	28
33	Aijha Blackwell	9	5-9	1-2	1-2	4	6 1		12	3	2	0	1	29
01	Lauren Hansen		3-7	3-6	0-0	0		0 2	9	2	1	0	0	16
05	Shannon Dufficy		2-3	1-2	0-0	0		3 1	5	2	1	0	0	16
12	Shug Dickson		6-11	1-3	0-0	0		5 2	13	2	4	0	2	25
	Team					1		4			1	_		
	Totals		34-61	9-17	8-12	9	26 3	5 18	85	20	13	1	7	200
1st	- FG %: 12-16 75.0% 2nd:	6-16	37.5%	3rd: 10-15	66.7%	4th:	6-14	42.9%	Game	: 34-	61 5	5.7%		Deadba
	3FG %: 4-5 80.0% FT %: 3-4 75.0%	2-4	50.0%	3-4 5-8	75.0% 62.5%		0-4	0.0%		9-1		6.7%	R	eboun 2
_										-	-			-
Au	burn 75 • 5-13,0-10	SEC												
			Total	3-Ptr			ounds						- 1	
22	Player			FG-FGA					TP	A	TO		Stl	Min
11	Romi Levy	f	3-5	1-2	0-0	0		1 3	7	1	1	1	0	24
20	Unique Thompson	f	5-12	0-0	4-5		11 1		14	3	1	0	2	37
01	Keya Patton	9	3-6	0-1	2-3	0		1 3	8	1	1	1	1	31
	Alaina Rice	9	1-1	0-0	0-0	0		0 1	30	2	4	0	0	14
														38
23	H. Scott-Grayson	g	10-17	4-6	6-9	1		4 1		1				
23	H. Scott-Grayson Sania Wells	9	1-4	0-1	0-0	0	0	0 2	2	0	0	0	1	9
23 02 03	H. Scott-Grayson Sania Wells Annie Hughes	9	1-4 0-1	0-1 0-1	0-0 0-0	0	0	0 2	2	0	0	0	1	9
23 02 03 05	H. Scott-Grayson Sania Wells Annie Hughes Aicha Coulibaly	9	1-4 0-1 1-8	0-1 0-1 0-2	0-0 0-0 2-2	0 0 2	0 0 1	0 2 0 0 3 0	2 0 4	0 0 2	0	0 0	1 0 1	9 2 19
23 02 03 05	H. Scott-Grayson Sania Wells Annie Hughes Aicha Coulibaly Kira Lowery	9	1-4 0-1 1-8 3-3	0-1 0-1 0-2 0-0	0-0 0-0 2-2 2-2	0 0 2 0	0 0 1 0	0 2 0 0 3 0 0 0	2 0 4 8	0 0 2 1	0 0 0 2	0 0 1 0	1 0 1 0	9 2 19 24
23 02 03 05	H. Scott-Grayson Sania Wells Annie Hughes Aicha Coulibaly Kira Lowery M. Robinson-Nwagwu	9	1-4 0-1 1-8	0-1 0-1 0-2	0-0 0-0 2-2	0 0 2 0 0	0 0 1 0	0 2 0 0 3 0 0 0	2 0 4	0 0 2	0	0 0	1 0 1	9 2 19
23 02 03 05	H. Scott-Grayson Sania Wells Annie Hughes Aicha Coulibaly Kira Lowery M. Robinson-Nwagwu Team	9	1-4 0-1 1-8 3-3 0-0	0-1 0-1 0-2 0-0 0-0	0-0 0-0 2-2 2-2 0-0	0 0 2 0 0 2	0 0 1 0 0 3	0 2 0 0 3 0 0 0 0 0	2 0 4 8 0	0 0 2 1 0	0 0 0 2 0	0 0 1 0	1 0 1 0	9 2 19 24 2
23 02 03 05 13 30	H. Scott-Grayson Sania Wells Annie Hughes Aicha Coulibaly Kira Lowery M. Robinson-Nwagwu Team Totals		1-4 0-1 1-8 3-3 0-0	0-1 0-1 0-2 0-0 0-0	0-0 0-0 2-2 2-2 0-0	0 0 2 0 0 2 7	0 0 1 0 0 3	0 2 0 0 3 0 0 0 0 0 5	2 0 4 8 0	0 0 2 1 0	0 0 0 2 0	0 0 1 0 0	1 0 1 0 0	9 2 19 24 2
23 02 03 05 13 30	H. Scott-Grayson Sania Wells Annie Hughes Aicha Coulibaly Kira Lowery M. Robinson-Nwagwu Team Totals -FG %: 5-15 33.3% 2nd:	9-14	1-4 0-1 1-8 3-3 0-0 27-57	0-1 0-1 0-2 0-0 0-0 5-13	0-0 0-0 2-2 2-2 0-0 16-21	0 0 2 0 0 2 7	0 0 1 0 0 3 20 2	0 2 0 0 3 0 0 0 0 0 5 7 12	2 0 4 8 0	0 0 2 1 0	0 0 0 2 0	0 0 1 0 0	1 0 1 0 0	9 2 19 24 2 200
23 02 03 05 13 30	H. Scott-Grayson Sania Wells Annie Hughes Aicha Coulibaly Kira Lowery M. Robinson-Nwagwu Team Totals		1-4 0-1 1-8 3-3 0-0	0-1 0-1 0-2 0-0 0-0	0-0 0-0 2-2 2-2 0-0	0 0 2 0 0 2 7	0 0 1 0 0 3	0 2 0 0 3 0 0 0 0 0 5	2 0 4 8 0	0 0 2 1 0	0 0 0 2 0	0 0 1 0 0 0	1 0 1 0 0	9 2 19 24 2 200 Readba
23 02 03 05 13 30	H. Scott-Grayson Sania Wells Annie Hughes Aicha Coulibaly Kira Lowery M. Robinson-Nwagwu Team Totals -FG %6: 5-15 33.3% 2nd: 38G %6: 3-6 50.0% 2nd:	9-14 2-4 5-7	1-4 0-1 1-8 3-3 0-0 27-57 64.3% 50.0% 71.4%	0-1 0-1 0-2 0-0 0-0 5-13	0-0 0-0 2-2 2-2 0-0 16-21 43.8% 0.0% 71.4%	0 0 2 0 0 2 7	0 0 1 0 0 3 20 2	0 2 0 0 3 0 0 0 0 0 5 7 12	2 0 4 8 0	0 0 2 1 0	0 0 0 2 0	0 0 1 0 0 0	1 0 1 0 0	9 2 19 24 2 200
23 02 03 05 13 30	H. Scott-Grayson Sania Wells Annie Hughes Aicha Coulibaly Kira Lowery M. Robinson-Nwagwu Team Totals  -FG %: 5-15 33.3% 2nd; 2nd; 33.9% 2nd; 36-6 50.0%	9-14 2-4 5-7 w Over	1-4 0-1 1-8 3-3 0-0 27-57 64.3% 50.0% 71.4%	0-1 0-1 0-2 0-0 0-0 5-13	0-0 0-0 2-2 2-2 0-0 16-21 43.8% 0.0% 71.4%	0 0 2 0 0 2 7	0 0 1 0 0 3 20 2	0 2 0 0 3 0 0 0 0 0 5 7 12	2 0 4 8 0	0 0 2 1 0	0 0 0 2 0	0 0 1 0 0 0	1 0 1 0 0	9 2 19 24 2 200 2eadba
Offic Tech	H. Scott-Grayson Sania Wells Annie Hughes Aicha Coulibaly Kira Lowery M. Robinson-Nwagwu Team Totals Ted 51-5 33.3% Ff %: 3-6 50.0% Ff %: 4-4 100.0% Initials: Kylie Galloway, Meadon inical fouls: Missouri-None. Indance: 539	9-14 2-4 5-7 w Over Aubur	1-4 0-1 1-8 3-3 0-0 27-57 64.3% 50.0% 71.4% rstreet, Lar	0-1 0-1 0-2 0-0 0-0 5-13 3rd: 7-16 0-1 5-7	0-0 0-0 2-2 2-2 0-0 16-21 43.8% 0.0% 71.4%	0 0 2 0 0 2 7	0 0 1 0 0 3 20 2	0 2 0 0 3 0 0 0 0 0 5 7 12 50.0% 66.7%	2 0 4 8 0	0 0 2 1 0	0 0 0 2 0	0 0 1 0 0 0	1 0 1 0 0	9 2 19 24 2 200 2eadba
23 02 03 05 13 30 1st Offic Tech	H. Scott-Grayson Sania Wells Annie Hughes Aicha Coulibaly Kira Lowery M. Robinson-Nwagwu Team Totals -FG %: 5-15 33.3% 2nd: 376 %: 3-6 50.0% 2nd: 1381: Kylie Gallowsy, Meadon inical fouis: Wissouri-None.	9-14 2-4 5-7 w Over Aubur	1-4 0-1 1-8 3-3 0-0 27-57 64.3% 50.0% 71.4% rstreet, Lar	0-1 0-1 0-2 0-0 0-0 5-13 3rd: 7-16 0-1 5-7	0-0 0-0 2-2 2-2 0-0 16-21 43.8% 0.0% 71.4%	0 0 2 0 0 2 7	0 0 1 0 0 3 20 2	0 2 0 0 3 0 0 0 0 0 5 7 12 50.0% 66.7%	2 0 4 8 0	0 0 2 1 0	0 0 0 2 0	0 0 1 0 0 0	1 0 1 0 0	9 2 19 24 2 200 2eadba
23 02 03 05 13 30 1st Dffid Tech	H. Scott-Grayson Sania Wells Annie Hughes Aicha Coulibaly Kira Lowery M. Robinson-Nwagwu Team Totals Ard %: 545 33.3% 2nd: 326 %: 346 30.0% Fig. 154 50.0% Fig. 154 50.0% F	9-14 2-4 5-7 w Over Aubur	1-4 0-1 1-8 3-3 0-0 27-57 64.3% 50.0% 71.4% rstreet,Lan-None. 0. Auburn	0-1 0-1 0-2 0-0 0-0 5-13 3rd: 7-16 0-1 5-7 ura Morris	0-0 0-0 2-2 2-2 0-0 16-21 43.8% 0.0% 71.4%	0 0 2 0 0 2 7	0 0 1 0 0 3 20 2	0 2 0 0 3 0 0 0 0 0 5 7 12 50.0% 66.7%	2 0 4 8 0	0 0 2 1 0	0 0 2 0 10	0 0 1 0 0 0 3 37,4% 88.5% 66.2%	1 0 1 0 0 7	9 2 19 24 2 200 Readba
23 02 03 05 13 30 1st Dfffie Tech Atte	H. Scott-Grayson Sania Wells Annie Hughes Aicha Coulibaly Kira Lowery M. Robinson-Nwagwu Team Totals Ted 51-5 33.3% Ff %: 3-6 50.0% Ff %: 4-4 100.0% Initials: Kylie Galloway, Meadon inical fouls: Missouri-None. Indance: 539	9-14 2-4 5-7 w Over Aubur	1-4 0-1 1-8 3-3 0-0 27-57 64.3% 50.0% 71.4% rstreet, Lar	0-1 0-1 0-2 0-0 0-0 5-13 3rd: 7-16 0-1 5-7 sura Morris	0-0 0-0 2-2 2-2 0-0 16-21 43.8% 0.0% 71.4%	0 0 2 0 0 2 7	0 0 1 0 0 3 20 2 6-12 0-2 2-3	0 2 0 0 3 0 0 0 0 0 5 7 12 50.0% 66.7%	2 0 4 8 0 75 Game	0 0 2 1 0 11 11 16	0 0 0 2 0 10 10 2nd hance	0 0 1 0 0 0 3 77.49% 88.59% 96.29%	1 0 1 0 0 7	9 2 19 24 2 200 Seadba ebourn 2
23 02 03 05 13 30 1st Tech Atte 202 Scc Mis	H. Scott-Grayson Sania Wells Annie Hughes Aicha Coulibaly Kira Lowery M. Robinson-Nwagwu Team Totals - 16 % 1-5 \$ 33.3 % 2 2 2 2 2 2 2 2 2 2 2 2 2 2 2 2 2 2	9-14 2-4 5-7 w Over Aubur cound:	1-4 0-1 1-8 3-3 0-0 27-57 64.3% 50.0% 71.4% rstreet,Lan-None. 0. Aubun	0-1 0-1 0-2 0-0 0-0 5-13 3rd: 7-16 0-1 5-7 ura Morris	0-0 0-0 2-2 2-2 0-0 16-21 43.8% 0.0% 71.4%	0 0 2 0 0 2 7	0 0 1 0 0 3 20 2	0 2 0 0 3 0 0 0 0 0 5 7 12 50.0% 66.7%	2 0 4 8 0 75 Game	0 0 2 1 0 11 11 16	0 0 0 2 0 10 157 4 13 3 21 7	0 0 1 0 0 0 3 77.49% 88.59% 96.29%	1 0 1 0 0 7 R	9 2 19 24 2 200 Deadba eboun 2

**AUBURN**-- Sophomore Honesty Scott-Grayson scored a career-high 30 points, but Missouri's sharpshooters were too much for Auburn in an 85-75 loss Sunday afternoon at Auburn Arena.

Auburn put up its highest point total and best shooting percentage in an SEC game this season, but Missouri was even better, knocking down shots from both outside the arc and in the paint to hold off Auburn in the second half.

Scott-Grayson's 30-point effort was the top scoring performance by an Auburn player this season and the most since Unique Thompson had 31 at TCU last season. It was Auburn's best scoring effort in an SEC game since 32 points by Katie Frerking at Texas A&M in 2017, and the most points by an Auburn player in a home game since Brandy Montgomery scored 30 against Alabama on March 1, 2015.

Thompson shook off a slow start to pick up her 12th double-double of the year and 54th of her career with 14 points and 13 rebounds. She led Auburn with three assists, and she and Scott-Grayson also had two steals apiece.

Auburn shot 47 percent from the field (27-57), their best in SEC play and second-best overall this season, and were also 16-of-21 (76.2%) at the free-throw line. But Mizzou was 34-of-61 from the floor (55.7%), the best by an Auburn opponent this year. Missouri also out-rebounded Auburn 35-27 and won the battle in the paint 48-36.

Five players scored in double figures for Missouri, led by 19 points from Ladazhia Williams. Aijha Blackwell added 12 points and 10 rebounds.

#### Game 19: Feb. 11, 2021 #24 Georgia 74, Auburn 54 Stegeman Coliseum Athens, Ga.

#### Official Basketball Box Score — Game Totals — Final Statistic Auburn vs Georgia 02/11/21 7:00 pm at Athens, GA Auburn 54 • 5-14,0-11 SEC Total 3-Ptr Rebounds | Rebounds | Rebounds | Ref-GAI | R Player Romi Levy Unique Thompson Keya Patton Kira Lowery Honesty Scott-Grayso Sania Wells Annie Hughes Aicha Coulibaly Alaina Rice Team 19 35 27 24 27 13 13 26 16 Team 18-64 2-11 16-21 13 18 31 15 54 9 14 1 16 200 Georgia 74 • 15-4,7-4 SEC 25 Player 20 Jordan Isaacs 14 Jenna Staiti 20 Gabby Connally 11 Maya Caldwell 21 Que Morrison 20 Zoesha Smith 4 Mikavla Coombs 10 Caitlin Hose 11 Maori Davenport 22 Malury Bates 35 Javyn Nicholson Team Team Totals 2 0 2 27-58 10-23 10-16 17 37 54 18 74 20 28 10 7 200 1st -FG %: 6-14 42.9% 2nd: 7-15 46.7% 3rd: 7-17 41.2% 4th: 7-12 58.3% Game: 27-58 46.6% Deadball 3FG %: 2-6 33.3% 3-8 37.5% 2-4 50.0% 3-5 60.0% 10-12 43.5% Rebounds FT %: 4-5 80.0% 3-6 50.0% 3-4 75.0% 0-1 0.0% 10-16 62.5% 2 Officials: Saif Esho, Karleer Technical fouls: Auburn-No Attendance: 835 2020-21 Women's Baskett Score by periods

**ATHENS, Ga.**-- Auburn's Unique Thompson led all scorers with 22 points, but a big Georgia run to end the third quarter put the game out of reach as the Tigers fell 74-54 Thursday night at Stegeman Coliseum.

Thompson finished with 22 points and 12 rebounds for her 13th double-double of the season and 55th of her career. She also added a team-high four steals. Thompson topped the 1,100-rebound mark for her career and now has 1,103; she is 15 shy of the Auburn career record of 1,118 held by Becky Jackson. Her next double-double will tie her with former Georgia star Katrina McClain for 11th in SEC history.

Honesty Scott-Grayson shook off a slow start to finish with 12 points; she also had three rebounds. Keya Patton and Aicha Coulibaly had eight points apiece. Kira Lowery moved back into the starting lineup at point guard and led the Tigers with four assists.

The Tigers forced Georgia into 28 turnovers, the most by an Auburn opponent this season, converting those into 21 points. But it was another rough shooting night for the Tigers as Auburn finished 18-of-64 (28%) from the floor and made just 2-of-11 3-point attempts. Georgia shot 47 percent (27-58) and controlled the boards, out-rebounding Auburn 54-31.

Thompson had 15 of Auburn's 27 first-half points as Georgia led 38-27 at the break. Georgia opened up a 16-point lead early in the third quarter, but an 8-2 Auburn run cut the deficit to 10 at 45-35. From there, though, Auburn made just one basket over the next six minutes and Georgia extended their lead to 20 by the end of the third.

Four players scored in double figures for Georgia, led by Que Morrison with 14. Maya Caldwell added 13 points and 10 rebounds.

#### Game 20: Feb. 14, 2021 Alabama 92, Auburn 78 Auburn Arena Auburn, Ala.

Ala	ıbama 92 • 13-6,6-	0 SEC													
			Total	3-Ptr			ouno								
00	Player				FT-FTA		Def '		PF	TP		TO		Stl	Min
22	Ariyah Copeland	f	8-14	0-0	5-6	7		11	0	21	0	2	0	0	30
40	Jasmine Walker	f	14-23	7-13	6-6	3		15	0	41	2	2	1	0	35
01	Megan Abrams	9	0-3	0-2	1-2	1	3	4	1	1	2	5	0	0	33
03	Jordan Lewis	9	2-5	2-4	2-2	0	1	1	2	8	7	0	0	0	32
05	Hannah Barber	9	3-9	3-6	0-0	0	1	1	3	9	11	3	0	2	38
04	Taylor Sutton		1-2	1-1	0-0	0	0	0	1	3	1	0	0	1	9
11	Destiny Rice		0-1	0-0	1-2	1	1	2	1	1	1	0	0	0	8
12	Allie Craig Cruce		2-2	2-2	2-4	0	3	3	2	8	1	0	0	0	14
15	Myra Gordon		0-0	0-0	0-0	0	0	0	1	0	0	0	0	0	1
	Team					2	1	3				1			
	Totals		30-59	15-28	17-22	14	26	40	11	92	25	13	1	3	200
1st	3FG %: 5-8 62.5% FT %: 1-2 50.0%	d: 5-14 3-6 4-6	35.7% 50.0% 66.7%	3rd: 10-1: 4-7 4-4	7 58.8% 57.1% 100.0%	4th:	7-12 3-7 8-10	42	1.3% 1.9% 1.0%	Garme	15- 17-	28 !	50.8% 53.6% 77.3%		Deadba teboun 3
Au	burn 78 • 5-15,0-1	2 SEC		2.0-		0-1									
		2 SEC	Total	3-Ptr	l		oune						B.II		١
	Player		Total FG-FGA	FG-FGA	FT-FTA	Off	Def '	Tot	PF	ТР		то		Stl	
## 11	Player Romi Levy	f	Total FG-FGA 0-2	FG-FGA 0-0	0-0	Off 0	Def 1	Tot 1	0	0	1	3	0	0	14
## 11 20	Player Romi Levy Unique Thompson	f	Total FG-FGA 0-2 12-18	FG-FGA 0-0 0-0	0-0 0-1	Off 0 2	Def 1	Tot 1 6	0	0 24	0	3	0	0	14 37
## 11 20 01	Player Romi Levy Unique Thompson Keya Patton	f f	Total FG-FGA 0-2 12-18 2-3	FG-FGA 0-0 0-0 0-1	0-0 0-1 1-1	Off 0 2 0	Def 1 4 0	Tot 1 6 0	0 3 2	0 24 5	1 0 0	3 0	0 1 0	0 0 2	14 37 13
## 11 20 01 22	Player Romi Levy Unique Thompson Keya Patton Alaina Rice	f f g	Total FG-FGA 0-2 12-18 2-3 1-4	0-0 0-0 0-1 0-1	0-0 0-1 1-1 2-2	Off 0 2 0 1	Def 1 4 0 2	Tot 1 6 0 3	0 3 2 2	0 24 5 4	1 0 0 9	3 0 0	0 1 0 1	0 0 2 1	14 37 13 25
## 11 20 01 22 23	Player Romi Levy Unique Thompson Keya Patton Alaina Rice H. Scott-Grayson	f f	Total FG-FGA 0-2 12-18 2-3 1-4 10-17	FG-FGA 0-0 0-0 0-1 0-1 3-6	0-0 0-1 1-1 2-2 2-2	Off 0 2 0 1	Def 1 4 0 2	Tot 1 6 0 3	0 3 2 2 4	0 24 5 4 25	1 0 0 9	3 0 0	0 1 0 1	0 0 2 1 2	14 37 13 25 26
## 11 20 01 22 23 00	Player Romi Levy Unique Thompson Keya Patton Alaina Rice H. Scott-Grayson Alycia Reese	f f g	Total FG-FGA 0-2 12-18 2-3 1-4 10-17 2-4	FG-FGA 0-0 0-0 0-1 0-1 3-6 2-3	0-0 0-1 1-1 2-2 2-2 0-0	Off 0 2 0 1 1	Def ' 4 0 2 2 0	Tot 1 6 0 3 3	0 3 2 2 4 2	0 24 5 4 25 6	1 0 0 9 1	3 0 0 1	0 1 0 1 0 0	0 0 2 1 2	14 37 13 25 26 17
## 11 20 01 22 23 00 02	Player Romi Levy Unique Thompson Keya Patton Alaina Rice H. Scott-Grayson Alycia Reese Sania Wells	f f g	Total FG-FGA 0-2 12-18 2-3 1-4 10-17 2-4 0-2	FG-FGA 0-0 0-0 0-1 0-1 3-6 2-3 0-1	0-0 0-1 1-1 2-2 2-2 0-0 0-0	Off 0 2 0 1 1 0	Def 1 4 0 2 2 0	Tot 1 6 0 3 3 0	0 3 2 2 4 2 4	0 24 5 4 25 6 0	1 0 0 9 1 1	3 0 0 1 0	0 1 0 1 0 0 0	0 0 2 1 2 1	14 37 13 25 26 17 20
## 11 20 01 22 23 00 02 03	Player Romi Levy Unique Thompson Keya Patton Alaina Rice H. Scott-Grayson Alycia Reese Sania Wells Annie Hughes	f f g	Total FG-FGA 0-2 12-18 2-3 1-4 10-17 2-4 0-2 0-3	FG-FGA 0-0 0-0 0-1 0-1 3-6 2-3 0-1 0-1	0-0 0-1 1-1 2-2 2-2 0-0 0-0 0-0	Off 0 2 0 1 1 0 1	Def 1 4 0 2 2 0 0	Tot 1 6 0 3 3 0 1	0 3 2 2 4 2 4 0	0 24 5 4 25 6 0	1 0 0 9 1 1 2	3 0 0 1 0 0	0 1 0 1 0 0 0	0 0 2 1 2 1 1	14 37 13 25 26 17 20 10
## 111 20 01 22 23 00 02 03 05	Player Romi Levy Unique Thompson Keya Patton Alaina Rice H. Scott-Grayson Alycia Reese Sania Wells Annie Hughes Aicha Coulibaly	f f g	Total FG-FGA 0-2 12-18 2-3 1-4 10-17 2-4 0-2 0-3 5-8	FG-FGA 0-0 0-0 0-1 0-1 3-6 2-3 0-1 0-1 1-2	0-0 0-1 1-1 2-2 2-2 0-0 0-0 0-0 2-3	Off 0 2 0 1 1 0 1 0 2	Def 1 4 0 2 2 0 0 0	Tot 1 6 0 3 3 0 1 0	0 3 2 2 4 2 4 0 3	0 24 5 4 25 6 0 0	1 0 0 9 1 1 2 1 3	3 0 0 1 0 0 0	0 1 0 1 0 0 0 0	0 0 2 1 2 1 1 0	14 37 13 25 26 17 20 10 23
## 11 20 01 22 23 00 02 03	Player Romi Levy Unique Thompson Keya Patton Alaina Rice H. Scott-Grayson Alycia Reese Sania Wells Annie Hughes Aicha Coulibaly Kira Lowery	f f g	Total FG-FGA 0-2 12-18 2-3 1-4 10-17 2-4 0-2 0-3	FG-FGA 0-0 0-0 0-1 0-1 3-6 2-3 0-1 0-1	0-0 0-1 1-1 2-2 2-2 0-0 0-0 0-0	Off 0 2 0 1 1 0 1 0 2 0	Def ' 1	Tot 1 6 0 3 3 0 1 0 3	0 3 2 2 4 2 4 0	0 24 5 4 25 6 0	1 0 0 9 1 1 2	3 0 0 1 0 0	0 1 0 1 0 0 0	0 0 2 1 2 1 1	14 37 13 25 26 17 20 10
11 20 01 22 23 00 02 03 05	Player Romi Levy Unique Thompson Keya Patton Alaina Rice H. Scott-Grayson Alycia Reese Sania Wells Annie Hughes Aicha Coulibally Kira Lowery Team	f f g	Total FG-FGA 0-2 12-18 2-3 1-4 10-17 2-4 0-2 0-3 5-8 0-2	FG-FGA 0-0 0-1 0-1 3-6 2-3 0-1 0-1 1-2 0-0	0-0 0-1 1-1 2-2 2-2 0-0 0-0 0-0 2-3 1-2	Off 0 2 0 1 1 0 1 0 2	Def ' 1 4 0 2 2 0 0 1 3 4	Tot 1 6 0 3 3 0 1 0 3 4	0 3 2 2 4 2 4 0 3	0 24 5 4 25 6 0 0 13	1 0 0 9 1 1 2 1 3 0	3 0 0 1 0 0 0 0	0 1 0 1 0 0 0 0	0 0 2 1 2 1 1 0 0	14 37 13 25 26 17 20 10 23 15
## 111 20 01 22 23 00 02 03 05	Player Romi Levy Unique Thompson Keya Patton Alaina Rice H. Scott-Grayson Alycia Reese Sania Wells Annie Hughes Aicha Coulibaly Kira Lowery	f f g	Total FG-FGA 0-2 12-18 2-3 1-4 10-17 2-4 0-2 0-3 5-8	FG-FGA 0-0 0-0 0-1 0-1 3-6 2-3 0-1 0-1 1-2	0-0 0-1 1-1 2-2 2-2 0-0 0-0 0-0 2-3	Off 0 2 0 1 1 0 1 0 2 0	Def ' 1 4 0 2 2 0 0 1 3 4	Tot 1 6 0 3 3 0 1 0 3	0 3 2 2 4 2 4 0 3	0 24 5 4 25 6 0 0	1 0 0 9 1 1 2 1 3	3 0 0 1 0 0 0	0 1 0 1 0 0 0 0	0 0 2 1 2 1 1 0	14 37 13 25 26 17 20 10 23
## 11 20 01 22 23 00 02 03 05 13	Player Romi Levy Unique Thompson Keya Patton Alaina Rice H. Scott-Grayson Alycia Reese Sania Wells Annie Hughes Aicha Coulibaly Kira Lowery Team Totals 16 % 415 26.7% 370 % 06 0.0% 17 % 23 66.7%	f f g g g g g g	Total FG-FGA 0-2 12-18 2-3 1-4 10-17 2-4 0-2 0-3 5-8 0-2 32-63	FG-FGA 0-0 0-1 0-1 3-6 2-3 0-1 0-1 1-2 0-0	0-0 0-1 1-1 2-2 2-2 0-0 0-0 0-0 2-3 1-2	Off 0 2 0 1 1 0 1 0 2 0 0 7	Def ' 1 4 0 2 2 0 0 1 3 4	Tot 1 6 0 3 3 3 0 1 0 3 3 3 4 24	0 3 2 2 4 2 4 0 3	0 24 5 4 25 6 0 0 13 1	1 0 0 9 1 1 2 1 3 0	3 3 0 0 1 0 0 0 0 0 0 7	0 1 0 1 0 0 0 0	0 0 2 1 2 1 1 0 0	14 37 13 25 26 17 20 10 23 15
## 111 20 01 22 23 00 02 03 05 13	Player Romi Levy Unique Thompson Keya Patton Alaina Rice H. Scott-Grayson Alycia Reese Sania Wells Annie Hughes Aicha Coulibaly Kira Lowery Team Totals  10 445 26 786 20	f f g g g g g g dd: 6-14 2-2 3-4 wton,Tie. Aubu	Total FG-FGA 0-2 12-18 2-3 1-4 10-17 2-4 0-2 0-3 5-8 0-2 32-63 42.9% 100.0% 75.0% na Napierrn-None.	FG-FGA 0-0 0-0 0-1 0-1 3-6 2-3 0-1 1-2 0-0 6-15 3rd: 10-11 1-2 1-2 1-2 1-1	0-0 0-1 1-1 2-2 0-0 0-0 0-0 2-3 1-2 8-11 0 52.6% 50.6%	Off 0 2 0 1 1 0 1 0 2 0 0 7 7 4th:	Def ' 1 4 0 2 2 0 0 0 1 3 4 17 12-15 3-5 2-3	Tot 1 6 0 3 3 0 1 0 0 3 3 4 24 6 6 6 6 6 6	0 3 2 2 4 2 4 0 3 0	0 24 5 4 25 6 0 0 13 1	1 0 0 9 1 1 2 1 3 0	3 3 0 0 1 0 0 0 0 0 0 7	0 1 0 1 0 0 0 0 0 1 0	0 0 2 1 2 1 1 0 0	14 37 13 25 26 17 20 10 23 15
11 20 01 22 23 00 02 03 05 13	Player Romi Levy Unique Thompson Keys Patton Alaina Rice H. Scott-Greyson Alycia Reeses Ajrica Reese	f f g g g g g g dd: 6-14 2-2 3-4 wton,Tie. Aubu	Total FG-FGA 0-2 12-18 2-3 1-4 10-17 2-4 0-2 0-3 5-8 0-2 32-63 42.9% 100.0% 75.0% na Napierrn-None.	FG-FGA 0-0 0-0 0-1 3-6 2-3 0-1 0-1 1-2 0-0 6-15 3rd: 10-1 1-1 1-1 1-1 1-1 1-1 1-1 1-1 1-1	0-0 0-1 1-1 2-2 0-0 0-0 0-0 2-3 1-2 8-11 0 52.6% 50.6%	Off 0 2 0 1 1 0 1 0 2 0 0 7 7 4th:	Def ' 1 4 0 2 2 0 0 0 1 3 4 17 12-15 3-5 2-3	Tot 1 6 0 3 3 0 1 0 0 3 3 4 24 24 66 66	0 3 2 2 4 2 4 0 3 0 20 20 20 20 1.0%	0 24 5 4 25 6 0 0 13 1	1 0 0 9 1 1 2 1 3 0	3 3 0 0 1 0 0 0 0 0 7 7	0 1 0 1 0 0 0 0 0 0 1 0 0 3 3 550.8%	0 0 2 1 2 1 1 0 0 0	144 377 133 255 266 177 200 100 233 155 2000 Deadbatebourn 1
11 20 01 22 23 00 02 03 05 13 1st Office Fech	Player Romi Levy Unique Thompson Keya Patton Alaina Rice H. Scott-Grayson Alycia Reese Sania Wells Annie Hughes Aicha Coulibaly Kira Lowery Totals Totals Totals Totals John Marsh, Fric Residual Listensia Coulibaly Kira Lowery Totals Listensia Coulibaly Totals Listensia Coulibaly Listensia Listensia Coulibaly Listensia Listen	f f g g g g g g dd: 6-14 2-2 3-4 wton, Tie. Aubu	Total FG-FGA 0-2 12-18 2-3 1-4 10-17 2-4 0-2 0-3 5-8 0-2 32-63 42.9% 75.0% na Napier rn-None. 0. Alabar	FG-FGA 0-0 0-0 0-1 3-6 2-3 0-1 1-2 0-0 6-15 3rd: 10-1: 1-2 1-1 na vs Aut	0-0 0-1 1-1 2-2 2-2 0-0 0-0 0-0 2-3 1-2 8-11 0 52.6% 100.0%	Off 0 2 0 1 1 0 1 0 2 0 0 7 7 4th:	Def ' 1 4 0 2 2 0 0 0 1 3 4 17 12-15 3-5 2-3	Tot 1 6 0 3 3 0 1 0 3 3 4 2 4 6 6 6 6 6 6 6 6 6 6 6 6 6 6 6 6 6	0 3 2 2 4 2 4 2 4 0 3 0 0 20	0 24 5 4 25 6 0 0 13 1	1 0 0 9 1 1 2 1 3 0	3 3 0 0 1 0 0 0 0 0 7 7	0 1 0 1 0 0 0 0 0 1 0 0 3 3 50.8%	0 0 2 1 2 1 1 0 0 0 7 7 F	37 13 25 26 17 20 10 23 15 200 Deadbateboun

**AUBURN**-- A combined 49 points from Unique Thompson and Honesty Scott-Grayson were part of Auburn's best offensive night of SEC play, but Alabama's outside game was too much in a 92-78 Auburn loss Sunday at Auburn Arena.

The Tigers shot 50.8 percent from the field and had a season-low seven turnovers, but Alabama – led by 41 points from senior Jasmine Walker – hit 15 3-pointers and controlled the glass to earn its second win over Auburn this season.

Scott-Grayson led Auburn with 25 points, giving her a combined 55 points in her last two home games after a 30-point effort against Missouri last Sunday. Thompson added 24 points on 12-of-18 shooting, along with a teamhigh six rebounds.

With 1,109 rebounds in her career, Thompson now needs 10 more to set the Auburn career rebounding record. Becky Jackson holds the current mark of 1,118; the record has stood since 1984.

Freshman Aicha Coulibaly also contributed a season-high 13 points on 5-of-8 shooting; it was her second SEC game in double figures. Alaina Rice, back in the starting lineup, dished out a career-high nine assists.

Auburn hit 32 of 63 attempts from the floor (50.8%) for its best shooting night in SEC play and second-best overall this season. Alabama matched Auburn's overall percentage at 50.8 percent (30-of-59), but was 15-of-28 from 3-point range (53.6%) and out-rebounded the Tigers 40-24, a season-low in rebounds for Auburn.

Two Alabama players recorded double-doubles. Walker finished with 41 points – including 7 3-pointers - and 15 rebounds, and Ariyah Copeland had 21 points and 11 rebounds.

## Game 21: Feb. 23, 2021 Mississippi State 81, Auburn 68 Humphrey Coliseum Starkville, Miss.

	burn 68 • 5-16,0-13	SEC													
			Total	3-Ptr			ounc								
	Player		FG-FGA	FG-FGA	FT-FTA	Off	Def 1	Γot	PF	TP	Α	TO	Blk	Stl	Mir
11	Romi Levy	f	1-4	0-2	0-0	0	4	4	3	2	2	3	1	1	18
20	Unique Thompson	f	9-21	0-0	4-9	6	8	14	1	22	2	1	0	4	35
00	Alycia Reese	9	1-4	1-3	0-0	1	0	1	2	3	1	1	0	1	31
22	Alaina Rice	9	2-11	1-3	2-2	1	1	2	4	7	3	3	0	0	32
23	H. Scott-Grayson	9	9-16	0-0	6-7	0	7	7	2	24	0	4	0	1	35
03	Annie Hughes		1-1	0-0	0-0	1	1	2	1	2	1	0	0	1	14
05	Aicha Coulibaly		2-9	1-2	2-2	0	3	3	1	7	1	2	1	4	23
13	Kira Lowery		0-0	0-0	1-2	0	1	1	1	1	2	0	0	0	12
_	Team					5	1	6							
	Totals		25-66	3-10	15-22	14	26	40	15	68	12	14	2	12	200
1st	- FG %: 8-18 44.4% 2nd 3FG %: 1-2 50.0% FT %: 1-2 50.0%	: 7-16 2-3 8-9	43.8% 66.7% 88.9%	3rd: 4-16 0-4 0-1	25.0% 0.0% 0.0%	4th:	6-16 0-1 6-10		1.5% 1.0% 1.0%	Game	3-1 15-	0 3	7.9% 10.0% 18.2%		Deadb ebour
мі	ssissippi St. 81 • 9-	7 4-6	SEC												
•	331331ppi 3ti 01 - 3	, 0	Total	3-Ptr		Dah	nunc	łc							
	Player			FG-FGA			Def 1		PF	TP	А	TO	DII.	Stl	Mir
04	Jessika Carter	-	7-14	0-0	3-4	5	3	8	5	17	- 2	1	3	0	20
05	Rickea Jackson	f	9-16	0-0	2-5	3	6	9	0	20	3	3	0	1	31
10	Sidney Cooks	f	4-10	1-2	0-0	1	3	4	5	9	3	4	2	0	26
01	Myah Taylor		4-7	2-4	2-2	0	5	5	1	12	5	2	1	3	40
21	Madison Haves	9	2-5	0-2	0-0	0	4	4	1	4	1	3	2	0	21
00	JaMva Mingo-Young	9	1-3	0-1	2-5	2	3	5	2	4	3	1	0	0	25
03	Alivah Matharu		5-11	3-9	2-2	2	4	6	2	15	3	Ô	0	0	28
11	Xaria Wiggins		0-2	0-1	0-0	ñ	0	0	0	0	0	0	0	0	-3
20	Yemiyah Morris		0-1	0-0	0-0	0	1	1	3	0	0	0	1	0	
23	Caterrion Thompson		0-0	0-0	0-0	n	0	n	0	0	0	1	0	0	1
_	Team					2	2	4	-	- "	-	-	-	-	_
	Totals		32-69	6-20	11-18	15		46	19	81	20	15	9	4	200
1st	- FG %: 6-15 40.0% 2nd 3FG %: 1-3 33.3% FT %: 2-3 66.7%	9-16 3-7 0-1	56.3% 42.9% 0.0%	3rd: 8-17 1-5 4-6	47.1% 20.0% 66.7%	4th:	9-21 1-5 5-8	20	1.9% 1.0% 1.5%	Game	2: 32- 6-2 11-	0 3	6.4% 0.0% 11.1%		Deadbourn Bedourn
Tech Atte 202	cials: Brian Hall,Karen Prea nnical fouls: Auburn-None. ndance: 1000 0-21 Women's Basketball.	Mississ Round:	ippi ŠtN 0. Aubur	one. n vs Missi	ssippi St.	. Playe	ed at I	Hum							
	re by periods	1st	2nd 3rd		Total		Points		In Paint	Ot T/		2nd hance	Fa Bro		Bench
	iurn sissippi St.	18	24 8 21 21	24	81		AU	•	34	19	9	6	2	0	10
							MSII		40	2		23	2		19

**STARKVILLE, Miss.** -- Auburn senior Unique Thompson set the all-time career rebounding record for Auburn and had a 22-point, 14-rebound night, but the Tigers let a halftime lead slip away in an 81-68 loss at Mississippi State Tuesday night.

Thompson's 1,119th career rebound came with 5:28 to play in the third quarter, moving her past Becky Jackson for the top spot in the Auburn record book. She will head into her Senior Night with 1,123 career boards.

Thompson's big night, along with a 24-point performance from Honesty Scott-Grayson, kept the Tigers in the game until late. But fatigue set in for the shorthanded Tigers – who dressed just eight players as a result of injuries and suspensions – and the Bulldogs pulled away late

The Tigers led by as many as 10 in the second quarter and held a 42-36 lead at the half. But MSU outscored Auburn 21-8 in the third quarter to take a 57-50 lead after three. The Tigers would get as close as three points at 67-64 with 5:22 to play as they cut into a 10-point deficit with a 9-2 run. But Auburn would make just one field goal over the final five-plus minutes.

Auburn shot 38 percent from the field (25-66) to MSU's 46 percent (32-69). State out-rebounded Auburn 46-40 and had 23 second-chance points on 15 offensive rebounds.

Four players hit double-figures for Mississippi State, led by 20 points and nine rebounds from Rickea Jackson. Jessika Carter added 17.

#### 2020-21 Auburn Women's Basketball Auburn Combined Team Statistics (as of Feb 23, 2021) All games

RECORD:	OVERALL	HOME	AWAY	NEUTRAL
ALL GAMES	5-16	5-8	0-8	0-0
CONFERENCE	0-13	0-6	0-7	0-0
NON-CONFERENCE	5-3	5-2	0-1	0-0

					Total		3-Poir	nt	F-Thro	w		Rebou	ınds									
##	Player	gp-gs	min	avg	fg-fga	fg%	3fg-fga	3fg%	ft-fta	ft%	off	def	tot	avg	pf	dq	а	to	blk	stl	pts	avg
20	Unique Thompson	18-18	569	31.6	127-250	.508	1-1	1.000	69-91	.758	103	132	235	13.1	47	1	21	44	7	45	324	18.0
23	H. Scott-Grayson	21-21	590	28.1	114-274	.416	22-68	.324	60-79	.759	18	68	86	4.1	50	0	36	39	2	44	310	14.8
14	Jala Jordan	15-7	249	16.6	39-113	.345	15-53	.283	15-22	.682	17	31	48	3.2	35	1	11	23	11	7	108	7.2
01	Keya Patton	16-8	360	22.5	34-104	.327	9-38	.237	19-24	.792	9	18	27	1.7	21	0	11	17	1	13	96	6.0
11	Romi Levy	21-14	461	22.0	48-129	.372	15-56	.268	4-12	.333	22	63	85	4.0	39	0	31	30	9	31	115	5.5
05	Aicha Coulibaly	20-4	363	18.2	39-109	.358	3-23	.130	20-32	.625	20	43	63	3.2	31	0	17	20	9	14	101	5.1
22	Alaina Rice	19-9	366	19.3	27-97	.278	9-31	.290	20-26	.769	19	20	39	2.1	26	0	36	43	1	14	83	4.4
03	Annie Hughes	21-10	339	16.1	26-70	.371	8-30	.267	7-12	.583	17	25	42	2.0	19	0	12	15	2	18	67	3.2
02	Sania Wells	20-1	272	13.6	17-82	.207	9-35	.257	14-22	.636	6	10	16	8.0	27	0	14	18	1	9	57	2.9
13	Kira Lowery	19-9	304	16.0	18-37	.486	1-5	.200	17-23	.739	3	17	20	1.1	13	0	30	37	2	15	54	2.8
00	Alycia Reese	13-1	149	11.5	10-30	.333	7-23	.304	6-6	1.000	4	6	10	8.0	10	0	5	6	0	4	33	2.5
30	M. Robinson-Nwagwu	14-3	151	10.8	8-30	.267	1-10	.100	8-9	.889	2	13	15	1.1	7	0	20	27	1	12	25	1.8
04	Riley Donahue	3-0	2	0.7	1-1	1.000	1-1	1.000	0-0	.000	0	0	0	0.0	1	0	0	1	0	0	3	1.0
24	Carsen McFadden	6-0	21	3.5	1-3	.333	0-0	.000	1-2	.500	2	1	3	0.5	0	0	4	1	0	1	3	0.5
10	Kiyae' White	1-0	4	4.0	0-2	.000	0-0	.000	0-0	.000	1	2	3	3.0	1	0	0	0	0	0	0	0.0
	Team										50	47	97					7				
	Total	21	4200		509-1331	.382	101-374	.270	260-360	.722	293	496	789	37.6	327	2	248	328	46	227	1379	65.7
	Opponents	21	4200		554-1240	.447	168-463	.363	228-315	.724	229	577	806	38.4	351	-	341	382	60	180	1504	71.6

TEAM STATISTICS	AU	OPP
SCORING	1379	1504
Points per game	65.7	71.6
Scoring margin	-6.0	-
FIELD GOALS-ATT	509-1331	554-1240
Field goal pct	.382	.447
3 POINT FG-ATT	101-374	168-463
3-point FG pct	.270	.363
3-pt FG made per game	4.8	8.0
FREE THROWS-ATT	260-360	228-315
Free throw pct	.722	.724
F-Throws made per game	12.4	10.9
REBOUNDS	789	806
Rebounds per game	37.6	38.4
Rebounding margin	-0.8	-
ASSISTS	248	341
Assists per game	11.8	16.2
TURNOVERŠ	328	382
Turnovers per game	15.6	18.2
Turnover margin	+2.6	-
Assist/turnover ratio	0.8	0.9
STEALS	227	180
Steals per game	10.8	8.6
BLOCKS	46	60
Blocks per game	2.2	2.9
ATTENDANČE	7345	7639
Home games-Avg/Game	13-565	8-955
Neutral site-Avg/Game	-	0-0

Score by Periods	1st	2nd	3rd	4th	Totals
Auburn	302	328	366	383	1379
Opponents	366	340	409	389	1504

	Date	Opponent		Score	Att.
	11/25/20	USC UPSTATE	W	82-41	588
	11/28/20	SAMFORD	W	66-64	540
	12/01/20	GARDNER-WEBB	W	97-61	487
	12/05/20	at Houston	L	61-71	509
	12/13/20	SOUTH ALABAMA	W	74-66	520
	12/16/20	SFA	L	54-67	445
	12/17/20	NORTH FLORIDA	W	94-81	449
	12/20/20	BELMONT	L	57-78	515
×	12/31/20	at LSU	L	43-56	687
×	01/03/21	GEORGIA	L	44-76	657
×	01/07/21	at Ole Miss	L	58-62	851
×	01/17/21	at Florida	L	54-68	702
×	01/21/21	KENTUCKY	L	71-76	578
×	01/24/21	at Alabama	L	55-67	922
×	01/28/21	TEXAS A&M	L	69-84	578
×	01/31/21	at Arkansas	L	67-77	2133
×	02/04/21	SOUTH CAROLINA	L	58-77	608
×	02/07/21	MISSOURI	L	75-85	539
×	02/11/21	at Georgia	L	54-74	835
×	02/14/21	ALABAMA	L	78-92	841
×	02/23/21	at Mississippi St.	L	68-81	1000

<sup>\* -</sup> Conference game

#### 2020-21 Auburn Women's Basketball Auburn Combined Team Statistics (as of Feb 23, 2021) Conference games only

RECORD:	OVERALL	HOME	AWAY	NEUTRAL
ALL GAMES	0-13	0-6	0-7	0-0
CONFERENCE	0-13	0-6	0-7	0-0
NON-CONFERENCE	0-0	0-0	0-0	0-0

					Total		3-Poi	nt	F-Thro	w		Rebou	ınds									
##	Player	gp-gs	min	avg	fg-fga	fg%	3fg-fga	3fg%	ft-fta	ft%	off	def	tot	avg	pf	dq	а	to	blk	stl	pts	avg
20	Unique Thompson	10-10	337	33.7	71-152	.467	1-1	1.000	31-42	.738	52	61	113	11.3	27	0	13	23	5	20	174	17.4
23	H. Scott-Grayson	13-13	392	30.2	82-186	.441	18-48	.375	44-52	.846	12	51	63	4.8	33	0	22	22	2	26	226	17.4
01	Keya Patton	9-8	237	26.3	22-67	.328	5-24	.208	12-14	.857	5	12	17	1.9	14	0	6	9	1	8	61	6.8
05	Aicha Coulibaly	13-0	260	20.0	28-75	.373	3-15	.200	16-21	.762	11	26	37	2.8	22	0	11	14	6	12	75	5.8
22	Alaina Rice	12-9	276	23.0	23-75	.307	7-23	.304	12-16	.750	13	17	30	2.5	19	0	27	30	1	11	65	5.4
11	Romi Levy	13-13	315	24.2	30-89	.337	9-39	.231	1-4	.250	13	47	60	4.6	27	0	22	18	4	18	70	5.4
14	Jala Jordan	7-3	100	14.3	14-48	.292	6-23	.261	1-5	.200	3	10	13	1.9	15	0	4	9	3	1	35	5.0
30	M. Robinson-Nwagwu	9-3	104	11.6	4-19	.211	1-6	.167	8-9	.889	2	5	7	0.8	4	0	12	20	1	5	17	1.9
13	Kira Lowery	11-1	136	12.4	7-13	.538	0-2	.000	5-9	.556	1	8	9	0.8	6	0	13	16	0	5	19	1.7
00	Alycia Reese	10-1	120	12.0	5-22	.227	5-19	.263	2-2	1.000	4	4	8	0.8	9	0	4	4	0	3	17	1.7
02	Sania Wells	12-1	152	12.7	6-41	.146	2-14	.143	5-8	.625	4	9	13	1.1	19	0	6	11	1	7	19	1.6
03	Annie Hughes	13-3	164	12.6	6-24	.250	1-10	.100	3-5	.600	4	12	16	1.2	6	0	7	8	1	8	16	1.2
24	Carsen McFadden	2-0	7	3.5	0-0	.000	0-0	.000	0-0	.000	1	0	1	0.5	0	0	0	1	0	0	0	0.0
	Team										32	27	59					6				
	Total	13	2600		298-811	.367	58-224	.259	140-187	.749	157	289	446	34.3	201	0	147	191	25	124	794	61.1
	Opponents	13	2600		364-774	.470	99-256	.387	148-203	.729	149	380	529	40.7	190	-	227	212	48	95	975	75.0

TEAM STATISTICS	AU	OPP
SCORING	794	975
Points per game	61.1	75.0
Scoring margin	-13.9	-
FIELD GOALS-ATT	298-811	364-774
Field goal pct	.367	.470
3 POINT FG-ATT	58-224	99-256
3-point FG pct	.259	.387
3-pt FG made per game	4.5	7.6
FREE THROWS-ATT	140-187	148-203
Free throw pct	.749	.729
F-Throws made per game	10.8	11.4
REBOUNDS	446	529
Rebounds per game	34.3	40.7
Rebounding margin	-6.4	-
ASSISTS	147	227
Assists per game	11.3	17.5
TURNOVERS	191	212
Turnovers per game	14.7	16.3
Turnover margin	+1.6	-
Assist/turnover ratio	0.8	1.1
STEALS	124	95
Steals per game	9.5	7.3
BLOCKS	25	48
Blocks per game	1.9	3.7
ATTENDANCE	3801	7130
Home games-Avg/Game	6-634	7-1019
Neutral site-Avg/Game	-	0-0

Score by Periods	1st	2nd	3rd	4th	Totals
Auburn	157	202	202	233	794
Opponents	246	225	262	242	975

				_	
_	Date	Opponent		Score	Att.
*	12/31/20	at LSU	L	43-56	687
*	01/03/21	GEORGIA	L	44-76	657
*	01/07/21	at Ole Miss	L	58-62	851
*	01/17/21	at Florida	L	54-68	702
*	01/21/21	KENTUCKY	L	71-76	578
*	01/24/21	at Alabama	L	55-67	922
*	01/28/21	TEXAS A&M	L	69-84	578
*	01/31/21	at Arkansas	L	67-77	2133
*	02/04/21	SOUTH CAROLINA	L	58-77	608
*	02/07/21	MISSOURI	L	75-85	539
*	02/11/21	at Georgia	L	54-74	835
*	02/14/21	ALABAMA	L	78-92	841
*	02/23/21	at Mississippi St.	L	68-81	1000

<sup>\* -</sup> Conference game



Alycia Reese
Junior • G • 5-9
Columbus, Ga.
Chattahoochee Valley CC



Keya Patton
Junior • G • 5-6
Indianapolis, Ind.
Wabash Valley CC



Sania Wells
Sophomore • G • 5-7
Moss Point, Miss.
East Central HS



Annie Hughes Sophomore • G • 5-9 Dutton, Ala. Pisgah HS



Riley Donahue Freshman • G • 5-10 Atlanta, Ga. Marist School



Aicha Coulibaly Freshman • G/F • 6-0 Mali IMG Academy (Fla.)



Kiyae' White RS Junior • F • 6-2 Macungie, Pa. Emmaus HS



Romi Levy
Freshman • F • 6-2
Herzliya, Israel
Hof Hasharon HS



Kira Lowery
Junior • G • 5-6
Memphis, Tenn.
Dyersburg State CC



**Jala Jordan** RS Sophomore ● F ● 6-2 Philadelphia, Pa. *West Virginia* 



Unique Thompson Senior • F • 6-3 Theodore, Ala. Faith Academy




Alaina Rice Sophomore • G • 5-8 Rockledge, Fla. Florida A&M



Honesty Scott-Grayson RS Sophomore • G • 5-9 Brick, N.J. Baylor



Carsen McFadden
Freshman • G • 5-7
Lucas, Texas
Lovejoy HS



Morgan Robinson-Nwagwu Sophomore • G • 5-8 Norcross, Ga. Norcross HS



Terri Williams-Flournoy Head Coach Penn State (1991) Ninth Season



Clarisse Garcia Assistant Coach Villanova (2007) Fourth Season



La'Keshia Frett Meredith Assistant Coach Georgia (1997) Second Season