

AUBURN ATHLETICS COMMUNICATIONS: 392 SOUTH DONAHUE DRIVE || AUBURN, AL 36830 || AUBURNTIGERS.COM || @AUBURNWBB

2020-21 SCHEDULE/RESULTS 5-10, 0-7 SEC

DATE	OPPONENT	TIME/T	V/RESULT
Nov. 25	USC UPSTATE	W	82-41
Nov. 28	SAMFORD	W	66-64
Dec. 1	GARDNER-WEBB	W	97-61
<u>Dec. 5</u>	at Houston	L	61-71
Dec. 8	BELMONT		PPD
Dec. 13	SOUTH ALABAMA	W	74-66
Dec. 16	STEPHEN F. AUSTIN	L	54-67
Dec. 17	NORTH FLORIDA	W	94-81
Dec. 20	BELMONT	L	57-78
Dec. 31	*at LSU	L	43-56
Jan. 3	*GEORGIA	L	44-76
<u>Jan. 7</u>	*at Ole Miss	L	58-62
<u>Jan. 10</u>	*MISSOURI		PPD
<u>Jan. 14</u>	*#12 KENTUCKY		PPD
<u>Jan. 17</u>	*at Florida	L	54-68
jan. 21	*#12 KENTUCKY	L	71-76
Jan. 24	*at Alabama	L	55-67
jan. 28	*#8 TEXAS A&M	L	69-84
Jan. 31	*at #19 Arkansas	+	2 pm
Feb. 4	*#4 SOUTH CAROLINA	+	6 pm
Feb. 7	*MISSOURI	SECN	Noon
Feb. 11	*at #22 Georgia	+	6 pm
Feb. 14	*ALABAMA	SECN	5 pm
Feb. 18	*at #21 Mississippi State	E SECN	8 pm
Feb. 21	*VANDERBILT		Canceled
Feb. 25	*#19 ARKANSAS	SECN	8 pm
Feb. 28	*at #20 Tennessee	SECN	1 pm
Mar. 3-7	SEC Tournament		Greenville
M19-22	NCAA First-Second Rour	nds	TBD
M26-29	NCAA Regionals		TBD
<u>Apr 2-4</u>	Women's Final Four	Sa	in Antonio

All times Central. Home Games in **BOLD CAPS**. * SEC Game + = SEC Network + / ESPN3.com

AUBURN ATHLETICS COMMUNICATIONS

WES TODD	Assistant Director/WBB Contact
	wlt0006@auburn.edu
	C: 334-750-5682
KIRK SAMPSON	Associate AD
	kirk@auburn.edu

Web	AuburnTigers.com
Twitter	@AuburnWBB
Facebook	/AuburnWBB
Instagram	@AuburnWBB
Office Phone	





at #19 Arkansas (12-6, 2-5)

Sunday, Jan. 31, 2021 • 2 p.m. CT



Bud Walton Arena SEC Network +
AuburnTigers.com / Auburn Athletics app
Aubum Athenes app
@AuburnWBB
Auburn leads 23-17
Auburn leads 10-8
. #25 Arkansas 90, Auburn 68 (March 5, 2020, in Greenville, S.C.)

GAMEDAY BREAKDOWN

AUBURN TIGERS

RankingsAP: NR Coaches: NF	ł
2020-21 Record 5-10)
SEC0-7	7
Home5-5	
Away 0-5	5
Neutral 0-0	J
StreakL8	3
Head Coach Terri Williams-Flournoy	/
Record at AU (Yrs.)140-129 (9th	
Overall Record (Yrs.))
Record vs. Arkansas4-	5

ARKANSAS RAZORBACKS

Rankings	AP: 19 Coaches: 18
2020-21 Record	
SEC	2-5
Ноте	
Away	3-4
Neutral	1-1
Streak	W1
Head Coach	Mike Neighbors
Record at ARK (Yrs.)	71-46 (4th)
Overall Record (Yrs.)	169-87 (8th)
Record vs. Auburn	

AUBURN PROJECTED STARTERS (based on last game)

PPG: RPG:	KEY. G • JR • dianapo	DN 5-6 lis, Ind. 5.5 1.6	ROMI LEVY F • FR • 6- Herzliya, Isra PPC: RPG:	iel 5.8 3.8	F • S Theod PPG: RPG:	20 10 10 10 10 10 10 10 10 10 1	B PPG B RPG	:	-8 =la. 4.3 2.2	SCOTT- G • R- Brid PPG: RPG:	225 NESTY GRAYSON -50 • 5-8 ck, N.J. 12.5 4.1
APG:		0.7	APG:	1.6	APG:	1.: E DENC	1	:	1.5	APG:	1.9
						E BENC					
No.		Name	_		Ht.	Year	PPG	RPG			ometown
0	G	Alycia F			5-9	Jr.	2.7	0.9			mbus, Ga.
2	G	Sania V			5-7	So.	3.1	0.8			oint, Miss.
3	G	Annie H			5-9	So.	4.3	2.4			tton, Ala.
4	G		onahue		5-10	Fr.	1.0	0.0		At	lanta, Ga.
5	F		oulibaly		6-0	Fr.	4.4	3.3			Mali
10	F	Kiyae' \	Kiyae' White		6-2	R-Jr.	0.0	3.0		Maci	ungie, Pa.
13	G	Kira Lo	wery		5-6	Jr.	2.9	1.2			his, Tenn.
14	F	Jala Jor	dan		6-2	R-So.	7.2	3.2		Philade	lphia, Pa.
24	G	Carsen	McFadden		5-7	Fr.	0.5	0.5		Luc	as, Texas
30	G	Morgar	n Robinson-Nv	vagwu	5-8	So.	2.1	1.3		Nor	cross, Ga.

Head Coach: Terri Williams-Flournoy

Assistants: La'Keshia Frett Meredith, Clarisse Garcia, Reneisha Hobbs

2020-21 AUBI	JRN WOMEN'S BASI	KETBALL			Game 16 Auburn at	Arkansas Jan. 31, 2021	
#WarEagle #TeamOfExcellence AuburnTigers.com y @ @AuburnWBB @AuburnTigers @AUCoachFlo					; /AuburnW /AuburnTi		
		•	IUARY 25-31 (times Cent				
MONDAY	TUESDAY	WEDNESDAY	THURSDAY	FRIDAY	SATURDAY	SUNDAY	
January 25	January 26	January 27	January 28	January 29	January 30	January 31	
OFF DAY	PRACTICE	PRACTICE	GAME	PRACTICE	PRACTICE	GAME	
	2:30-5:30 pm	2:30-5:30 pm	7:30 Auburn vs.	2:30-4:30 pm	ТВА	2:00 Auburn at	
	Auburn Arena	Auburn Arena	Texas A&M	Auburn Arena	Auburn Arena	Arkansas	
					TRAVEL	Interviews postgame	
			Interviews Postgame		to Fayetteville, Ark.	via Zoom	
			via Zoom			Return to Auburn	
AUBL	JRN ATHLETICS CO	MMUNICATIONS SE	RVICES (COVID-19 ED	ITION)	QUICH	(FACTS	
AUBURNTIGERS	S.COM	GAME DAY SERVICES GENERAL INFORMATION					
For undated gam	no notes statistics and a	ll the	l flin cards will be available	at each media	dia Location Auburn		

For updated game notes, statistics and all the latest information on Auburn basketball and gameday activities, go to AuburnTigers.com.

INTERVIEW POLICIES

--Coach Williams-Flournoy, assistant coaches and selected athletes are available for phone and virtual interviews by contacting Wes Todd in the athletic communications office.

--Following home games, interviews with Coach Flo and selected players will be conducted **via Zoom** following a 10-minute cooling-off period. Visiting coaches and players, if requested, will be available first **on the same Zoom link.**

--Interviews following road contests will be conducted via Zoom; the visiting SID will send out links beforehand.

--Practices are closed to the public and media until further notice.

CREDENTIALS

Anyone wishing to cover Auburn women's basketball should contact Wes Todd in the communications office at least one day in advance in order to make the proper arrangements. Game credentials will be held at media will call, **which will be at the north main entrance for the 2020-21 season.** There will be no season credentials. Parking passes are not needed.

GAMEDAY EXPERIENCE: AUBURN ARENA

>> Auburn Arena is in its 11th season as home of Auburn Basketball. The Tigers are 98-58 since moving to the Arena in 2010-11. The facility seats 9,121 for basketball and also hosts Auburn volleyball and gymnastics.



--Printed flip cards will be available at each media seat. All other information (game notes, stats, etc.) will be available on AuburnTigers.com and StatBroadcast.com. Wireless internet is available in the Arena.

--Media will only be permitted to access the concourse level of the arena. With the exception of an extremely limited number of photographers/ videographers, access to the playing floor by persons not subject to the SEC's COVID-19 testing protocol is strictly prohibited.

--Pool photos and video will be available on the SEC FTP site following most games.

VIDEO SERVICES

FTP feeds of selected Auburn basketball highlights are available for the media. Highlights and postgame press conference video will be posted following each game to ImagenCloud and the SEC FTP site.

COMMUNICATIONS STAFF

Wes Todd	Women's Basketball contact		
cell:	334-750-5682		
email:	wlt0006@auburn.edu		
Kirk Sampson	Associate AD		
cell:	334-750-1385		
email:	sampska@auburn.edu		

Location	Auburn, Ala.
Founded	
Enrollment	
Nickname	Tigers
Colors	. Burnt Orange and Navy Blue
Facility (Capacity)	Auburn Arena (9,121)
2020-21 Reduced Capacity.	1,438
President	Dr. Jay Gogue
Director of Athletics	Allen Greene
Sr. Assoc. AD/SWA	Monique Holland

WOMEN'S BASKETBALL HISTORY

First Year of Women's Basketball1971
All-Time Record (Years)
All-Time SEC Record (since 1981)240-255
All-Time Home Record
at Auburn Arena (since 2010)98-58
NCAA Tournament Appearances21
Last NCAA App./Result2019 - First Round
SEC Regular-Season Championships5
SEC Tournament Championships4

COACHING & SUPPORT STAFF

Head Coach Terri Williams-Flournoy
Alma Mater, YearPenn State, 1991
Overall Record
Auburn Record 140-129 (.522) / 9th year
Assistant Coach (Year)La'Keshia Frett Meredith (2nd)
Alma Mater, YearGeorgia (1997)
Assistant Coach (Year at Auburn) Clarisse Garcia (5th)
Alma Mater, Year Villanova (2007)
Special Asst. to the Head Coach Reneisha Hobbs
Strength & Conditioning CoachLee Taylor
Director of Basketball Operations Bianca Webb
Director of Basketball Services Justin Peak
Athletic Trainer Catherine Gordon
Grad. Student Mgrs Sean Holmes, AK Prestridge
ManagerTrey Larrimore

TEAM INFORMATION

2019-20 Record	11-18
2019-20 SEC Record	
SEC Finish	T-12th
Starters Returning/Los	st1/4
	1g/Lost 5/8
Redshirts Returning	2
Newcomers	

Overall: 5-9 SEC	N TIGERS SPEED CHART : 0-6 ri Williams-Flournoy (9th Season)	Aicha Coulibaly - ay-EE-sha coo-li-BALL-ee Jala Jordan - JAY-Jah Romi Levy - RO-mee LEV-ee Kira Lowery - KYE-rah Alycia Reese - a-LEE-see-ah Morgan Robinson-Nwagwu - WAH-goo Sania Wells - sa-NYE-uh Kiyae'White - kye-YAY Terri Williams-Flournoy - Fluh-NOY
0	ALYCIA REESE G•5-9•Jr.•Columbus, Ga.•Chattahoochee Valley CC	Pts Reb Ast Stl Blk LAST GAME (vs TAMU): 1 assist, 8 minutes Season High 10 4 1 1 - - 10 pts, 2-3 3FG in 16 mins at Houston (12/5) - - - - - - + 0 pts, 2-3 3FG in 16 mins at Houston (12/5) - - - + - - + 0 pts, 2-3 3FG in 16 mins at Houston (12/5) - + - + 0 pts, 2-3 3FG in 16 mins at Houston (12/5) - + 0 pts, 2-3 3FG in 16 mins at Houston (12/5) - + 0 pts, 2-3 3FG in 16 mins at Houston (12/5) - + 0 pts, 2-3 3FG in 16 mins at Houston (12/5) - + 0 pts, 2-3 3FG in 16 mins at Houston (12/5) - + 0 ptonts in Auburn debut vs. USC Upstate (11/25) - + Played 2 seasons at CVCC in Phenix City - Played 2 games as soph.; avg. 12.8 ppg, 3.8 rpg - Started all 24 games as soph.; avg. 12.8 ppg, 3.8 rpg - - - - - - - - - - - - - - - - - - <td< th=""></td<>
1	KEYA PATTON G • 5-6 • Jr. • Indianapolis, Ind. • Wabash Valley College	Pts Reb Ast Stl Blk LAST GAME (vs TAMU): 5 pts, 1 reb, 2 ast, 3-3 FT Season High 14 5 2 2 - • Season-high 14 points in win over Gardner-Webb Career High 14 5 2 2 - • Season-high 14 points in win over Gardner-Webb PPG RPG APG FG 3FG FT • Avg. 20.8 pts, 6.8 reb, 6.4 ast, 2.9 stl as JC sophomore 20-21 5.5 1.6 0.7 .297 .241 .800 • Scored 1,000+ points in two JC seasons
2	SANIA WELLS G • 5-7 • So. • Moss Point, Miss. • East Central HS	Pts Reb Ast Stl Blk LAST GAME (vs TAMU): 4 minutes Season High 11 5 2 1 - <
3	ANNIE HUGHES G•5-9•So.•Dutton, Ala.•Pisgah HS	Visit Out Out </td
4	RILEY DONAHUE G • 5-10 • Fr. • Atlanta, Ga. • Marist School	Z0-21 4.3 2.4 0.6 .403 .296 .303 Pts Reb Ast Stil Blk LAST GAME (vs TAMU): DNP Season High 3 - </td
5	AICHA COULIBALY G/F • 6-0 • Fr. • Mali • IMG Academy (Fla.)	Zd-21 1.0 0.0 0.00 1.000 1.000 2 Pts Reb Ast Sti Blk LAST GAME (vs TAMU): 6 pts, 3 reb, 1 ast, 1 stl Season High 12 6 2 2 2 Started 1st 3 gms; 10 pts, 6 reb vs. GWU Gareer High 12 6 2 2 2 Played for Mali U16 National Team at '17 African Champ PPG RPG APG FG 382 .063 .444 <
10	KIYAE' WHITE F•6-2•R-Jr.•Macungie, Pa.•Emmaus HS	Pts Reb Ast Stil Blk LAST GAME (vs TAMU): DNP Season High - 3 - </td
11	ROMILEVY F•6-2•Fr.•Herzliya, Israel • Hof Hasharon HS	Pts Res Ast Stil Blk LAST GAME (vs TAMU): 6 pts, 4 reb, 2 ast Season High 12 11 7 6 2 - 7 assists vs. Kentucky (1/21); most by AU player in 20-2 Gareer High 12 11 7 6 2 - Season-high 13 pts at 0le Miss (1/7) PPG RPG APG FG 3FG FT - Scored 8 points off bench in Auburn debut vs. USCU 20-21 5.8 3.8 1.6 378 .238 .300 - First AU WBB player from Israel
13	KIRA LOWERY G • 5-6 • Jr. • Memphis, Tenn. • Dyersburg State CC	Pts Reb Ast Stl Blk LAST GAME (vs TAMU): 1 reb, 1 ast, 5 minutes Season High 12 5 5 3 1 - Missed UF, UK games; returned at Alabama (1/24) Career High 12 5 5 3 1 PPG RPG APG FG 3FG FT 20-21 2.9 1.2 1.6 .462 .333 .765 - Third-team NJCAA All-American in '20
14	JALA JORDAN F • 6-2 • R-So. • Philadelphia, Pa. • West Virginia	Pts Reb Ast Stl Blk LAST GAME (vs TAMU): 4 minutes Season High 16 8 4 2 3 • Career-hi 3 blocks in 1st career start vs. S. Ala. (12/13) Career High 16 8 4 2 3 • Shared AU lead w/ 16 pts in season-opener vs. USCU PPG RPG APG FG 3FG FT • Appeared in 25 games as freshman at WVU
20	UNIQUE THOMPSON F • 6-3 • Sr. • Theodore, Ala. • Faith Academy	Pts Reb Ast Still Blk LAST GAME (vs TAMU): 18 pts, 7 reb, 3 stl Season High 26 23 3 5 2 • Preseason All-SEC; McClain, Wooden Watch Lists Gareer High 31 23 6 5 6 • 220-20 gms: 26/23 at HOU (12/5), 20/23 vs. BEL (12/2 PPG RPG SPG FG 3FG FT • S2 career double-doubles, 1st in AU history 20-21 17.8 13.6 2.6 .568 1.000 .810 • NCAA leader in off. rebs (5.8); 2nd in total rebs (13.6)
22	ALAINA RICE G • 5-8 • So. • Rockledge, Fla. • Florida A&M	Pts Reb Ast Set Bik LAST GAME (vs TAMU): 13 pts, 3 reb, 5 ast, 2 stl Season High 13 4 5 2 - - - - - Season-high 13 pts, 3 reb, 5 ast, 2 stl - <t< td=""></t<>
23	HONESTY SCOTT-GRAYSON G • 5-8 • R-So. • Brick, N.J. • Baylor	Pts Reb Ast Sti Blk LAST GAME (vs TAMU): 21 pts, 4 reb, 3 ast, 3 sti Season High 23 7 4 5 1 • Career-high 23 pts, 5 reb, 3 sti at 0le Miss (1/7) Gareer High 23 7 5 5 1 PPG RPG APG FG 3 FG FT • Redshirted' 19-20 after transfer from Baylor
24	CARSEN McFADDEN G • 5-7 • Fr. • Fairview, Texas • Lovejoy HS	20-21 12.5 4.1 1.9 385 .283 .723 +2018 McDonald's All-American Pts Reb Ast Stl Blk LAST GAME (vs TAMU): DNP Season High 3 1 3 1 -
30	G • 5-8 • So. • Norcross, Ga. • Norcross HS	

16	15	Π	e th	e M	at	ch	μī

Auburn vs. Ark In Auburn: 11-7	arisa	15	23-17 (.575)
At Auburn Ar	0	7_1	
In Fayetteville:			
Neutral Sites: 2			
Trend: Teams h		colit the last (Smootings
fiellu. Teallis i	ave :	spint the last of	Jineetings
Nov. 24, 1984	W	70-65	Sanford, Fla. (37)
Dec. 14, 1989	W	84-69	Fayetteville, Ark.
Jan. 11, 1992	L	56-67	Fayetteville, Ark.
Jan. 9, 1993	Ŵ	68-49	Auburn
Jan. 22, 1994	W	66-57	Fayetteville, Ark.
Jan. 22, 1995	L	73-80	Auburn
Feb. 20, 1996	Ē	72-73 (OT)	Fayetteville, Ark.
Feb. 9, 1997	Ŵ	85-77	Auburn
Feb. 8, 1998	1	63-71	Fayetteville, Ark.
Feb. 26, 1998	Ē	43-59	Columbus, Ga.*
Feb. 7, 1999	Ŵ	66-46	Auburn
Feb. 17, 2000	Ŵ	73-56	Auburn
Feb. 24, 2000	Ŵ	71-58	Fayetteville, Ark.
Jan. 28, 2001	L	68-77	Fayetteville, Ark.
Feb. 22, 2001	Ŵ	68-60	Auburn
Feb. 17, 2002	Ľ	65-88	Favetteville, Ark.
Jan. 26, 2003	Ŵ	64-36	Auburn
Jan. 25, 2004	Ŵ	71-44	Fayetteville, Ark.
Feb. 3, 2005	Ŵ	62-51	Auburn
Jan. 12, 2006	L	60-64	Fayetteville, Ark.
Jan. 14, 2007	Ē	62-65	Auburn
Feb. 10, 2008	Ŵ	73-68	Fayetteville, Ark.
Mar. 2, 2008	W	74-57	Auburn
Mar. 6, 2008	Ŵ	73-51	Nashville, Tenn.*
Jan. 18, 2009	Ŵ	70-61	Fayetteville, Ark.
March 1, 2009	Ŵ	94-57	Auburn
Feb. 11, 2010	L	58-73	Auburn
Feb. 13, 2010	Ŵ	64-59	Fayetteville, Ark.
Jan. 15, 2012	L	39-59	Fayetteville, Ark.
Feb. 12, 2012	Ĺ	48-51	Auburn
Jan. 6, 2013	Ŵ	50-47	Auburn
Feb. 2, 2014	Ŵ	56-48	Fayetteville, Ark.
Jan. 29, 2015	L	47-52	Fayetteville, Ark.
Feb. 15, 2015	L	36-54	Auburn
Jan. 24, 2016	Ŵ	71-60 (OT)	Auburn
Feb. 26, 2017	W	70-64	Fayetteville, Ark.
Jan. 14, 2018	L	58-68	Auburn Auburn
Feb. 10, 2018	W	75-72	Fayetteville, Ark.
Jan. 5, 2020	L	70-86	Auburn Auburn
March 5, 2020	L	68-90	Greenville, S.C.*
Mai(11 J, 2020	L	00-00	Greenvine, S.C.

Auburn Women's Basketball Quick Hitters

- · Auburn and Arkansas are meeting for the 41st time in women's basketball Auburn is 23-17 all-time against the Razorbacks, 10-8 in Fayetteville Arkansas won two meetings last year, a regular-season game in Auburn and an SEC Tournament matchup
- Thursday's game vs. Texas A&M was the first time Auburn had at least 14 players dressed since Dec. 1 vs. Gardner-Webb

 Unique Thompson passed DeWanna Bonner for second all-time in rebounds at Auburn vs. Texas A&M; she now has 1,051 career rebounds and is 67 shy of Becky Jackson's career mark of 1,118

- Thompson pulled down her 1,000th career rebound vs. Belmont (12/20)
- Thompson is the nation's active career leader in double-doubles (52) and the SEC's active leader in rebounds (1,051)
- Thompson is second in the nation in rebounds per game (13.6) and leads the NCAA in offensive rebounds per game (5.8)
- Thompson's 26-point, 23-rebound game at Houston was Auburn's first 20-20 game since Lauretta Freeman had 30 points, 21 rebounds vs. Alabama on Feb. 17, 1993; she followed that up with 20 points, 23 rebounds vs. Belmont (12/20)
- Thompson's 23 rebounds at Houston and vs. Belmont were a career-high and tied for the third-most in Auburn history (Sharon Stewart, 23 at Vanderbilt, Feb. 28, 1988)
- As of Jan. 30, Thompson's 23 rebounds at Houston and vs. Belmont were tied for the most by a player in NCAA Division I so far this season

 Honesty Scott-Grayson scored a career-high 23 points at Ole Miss; she is averaging 12.5 points/game overall and 14.7/ game in SEC play

- Romi Levy had a career-high 7 assists vs. Kentucky; it was the most by an Auburn player this season
- Morgan Robinson-Nwagwu's 6 assists at Ole Miss were a career-high and the second-most by an Auburn player this season
- · Robinson-Nwagwu made her first career start at Florida and scored a career-high 9 points
- Auburn has utilized seven different starting lineups through 15 games; 11 of 13 scholarship players have started at least one game and 8 players have made their first Division I starts
- · Annie Hughes scored a career-high 17 points with 7 rebounds in the win over North Florida
- Auburn's 97 points in their win over Gardner-Webb tied the most scored by the Tigers under Terri Williams-Flournoy
- The Gardner-Webb win was Auburn's eighth 90-point game in the Williams-Flournoy era; the UNF win was the 9th
- The Tigers held USC Upstate to 41 points in the opener, the lowest for an opponent since Feb. 17, 2019 vs. Alabama (77-38)

 Auburn's 41-point margin of victory over USC Upstate was its largest since a 56-point win at Elon (96-44) on Dec. 22, 2018; it tied for the fifth-largest winning margin at Auburn Arena

Ten players made their Auburn debuts in the win over USC Upstate; three newcomers were in the starting lineup

Moving On Up (Auburn Career Milestone Watch)...

- Unique Thompson has 52 career double-doubles, is Auburn's all-time leader and SEC and NCAA active career leader
- · Unique Thompson needs 5 double-doubles to tie for 10th in SEC history (Alaina Coates, Chamique Holdsclaw, Armint-

ie Price, 57)

- Unique Thompson is 2nd in career rebounds with 1,051; needs 67 for the all-time record (Becky Jackson, 1,118)
- Unique Thompson is 1st in career rebounding average at 10.5; Marianne Merritt (1975-79) is 2nd at 10.0
- Unique Thompson is 16th in career scoring with 1,384 points; needs 18 to tie for 15th (Tasha Hamilton, 1,402)
- Coach Terri Williams-Flournoy needs 17 wins for 300 in her head coaching career
- Auburn needs 2 home wins for 100 all-time at Auburn Arena

INDIVIDUAL CATEGORY LEADERS

Auburn		Arkansas
Unique Thompson - 17.8	Points	Chelsea Dungee - 22.5
Unique Thompson - 13.6	Rebounds	Taylah Thomas - 6.6
Honesty Scott-Grayson- 1.9	Assists	Destiny Slocum - 3.7
Unique Thompson - 2.6	Steals	Makayla Daniels - 1.8
Jala Jordan - 0.7	Blocks	Erynn Barnum - 1.0
Unique Thompson - 30.3	Minutes Played	Chelsea Dungee - 30.3
Unique Thompson568	Field Goal Percentage	Erynn Barnum541
Alaina Rice333	3-Point Percentage	Amber Ramirez452
Unique Thompson810	Free-Throw Percentage	Amber Ramirez842
1		

OPENING TIP

The Auburn Tigers hit the road for their >> second straight game against a top-25 opponent when they take on No. 19 Arkansas in Fayetteville, Ark. Game time is 2 p.m. CT Sunday at Bud Walton Arena

Auburn is 5-10 overall, 0-7 in SEC play. The Tigers fell at home to No. 8 Texas A&M 84-69 Thursday.

Arkansas is 12-6 overall, 2-5 in SEC play. The **>>** Razorbacks picked up a 90-87 win over No. 3 UConn Thursday night.

LAST TIME OUT

Auburn got 21 points from Honesty Scott-Grayson and 18 from Unique Thompson, but No. 8 Texas A&M shot lights-out in the second half as the Tigers fell 84-69 Thursday night at Auburn Arena.

The Tigers kept the Aggies in their sights **>>** through three-plus quarters and had one of their best shooting nights in SEC play, but A&M shot 69 percent in the second half and 83 percent in the fourth quarter to pull away in the closing minutes.

For the night, Auburn shot 41.3 percent (26-63) and hit 10 3-pointers, their best in SEC play. But Texas A&M hit for 51.7 percent (31-60), including 67 percent from the second quarter on. The Aggies also made the most of 18 trips to the free-throw line, knocking down 14; Auburn was 7-for-8.

Scott-Grayson topped the 20-point mark for **>>** the second time in SEC play; she had a career-high 23 at Ole Miss. She and Thompson shared the Auburn lead with three steals apiece. Thompson saw her streak of 10 straight double-doubles come to an end but led the Tigers with seven rebounds. She also made her first career 3-pointer late in the fourth quarter for Auburn's final points of the night.

UP NEXT

Auburn returns home for its third straight **>>** game against a top-25 opponent when they host No. 4 South Carolina at 6 p.m. CT Thursday.

AN AUBURN WIN WOULD...

Be the Tigers' third straight win in Fayetteville.

Be Auburn's highest-ranked win since » defeating then-No. 16 Florida 80-58 on Feb. 14, 2016.

AUBURN-ARKANSAS SERIES

Auburn is 23-17 all-time against Arkansas, including a 10-8 advantage in Fayetteville. The Tigers have won their last two games on the road against the Razorbacks.

LAST MEETING: March 5, 2020, in Greenville No. 25 Arkansas 90, Auburn 68

Unique Thompson picked up her 22nd double-double of the season, but Arkansas' 3-point shooting was too much as the Tigers fell 90-68 Friday afternoon in the second round of the SEC Tournament.

Auburn (11-18) saw four players score in double-figures and grabbed more rebounds than Arkansas (23-7), but the Tigers were unable to slow down the SEC's top-scoring team as the Razorbacks topped the 90-point mark for the 11th time this season.

Kiyae' White led Auburn with a career-high 15

points, hitting 7-of-9 attempts from the floor. She also pulled down eight rebounds and had a teambest four assists. Daisa Alexander scored 12 points in her final Auburn game. Thompson's 12-point, 15-rebound night was her 22nd double-double of the season, second-most in the nation this year, and the 42nd of her career. She also added three assists and a steal.

Arkansas hit 17-of-42 3-point attempts on **>>** the night, an SEC Tournament record, and shot 47.8 percent (32-of-67) overall. The Tigers shot 42.4 percent (28-of-66) but were just 6-of-26 from 3-point range (23.1%). A day after forcing Vanderbilt into 25 turnovers, the Tigers were only about to get eight from Arkansas, turning those into 10 points. Meanwhile, the Razorbacks scored 24 points on fast-break chances. Auburn did outrebound Arkansas, 38-36.

SCOUTING ARKANSAS

Arkansas is 12-6 overall, 2-5 in SEC play, but **>>** with a pair of top-5 wins over Baylor and UConn. The Razorbacks are ranked No. 19 in the AP poll and No. 18 by the coaches.

The Razorbacks are the SEC's top-scoring >> team, averaging 85.7 points/game while giving up 75.1. They also shoot 38.4% from 3-point range, the top mark in the SEC, and they average 10.3 turnovers/game, second-fewest in the nation.

Chelsea Dungee is the SEC's leading scorer >> with 22.5 points/game; she has also made more free throws (112) than anyone in the country.

SCOUTING AUBURN

Senior forward Unique Thompson leads the >> SEC and is second nationally with 13.6 rebounds per game this year and leads Auburn with 17.8 points/ game. She has 10 double-doubles on the season, which ranks second in the SEC and fifth nationally. Thompson pulled down her 1,000th career rebound against Belmont on Dec. 20 and is one of two active players nationally with over 1,000 career rebounds. Thompson was unavailable the first three **>>** games of SEC play with medical issues, but made her return at Florida Jan. 17 and has recorded double-doubles in three of four games since, including 22 points, 10 rebounds vs. Kentucky. Two redshirt sophomore transfers that sat **>>** out last season are the Tigers' second- and thirdleading scorers. Honesty Scott-Grayson (Baylor) has started all 14 games, averaging 12.3 points/game, and had a career-high 23 points at Ole Miss, 21 vs. Texas A&M, 18 points vs. Belmont & Florida, and 17 points at Alabama. Jordan is Auburn's third-leading scorer with 7.7 points/game; she's also the Tigers' leading shot-blocker (0.8/game).

Four other returners saw game action for **>>** Auburn last season: redshirt junior Kiyae' White and sophomores Annie Hughes, Morgan Robinson-Nwagwu and Sania Wells. Hughes scored a careerhigh 17 points against North Florida and has started seven games. Wells and Robinson-Nwagwu played significant minutes in the opener; Robinson-Nwagwu had a career-high four steals and matched career-highs with 6 points and 4 rebounds. She also had a career-high 6 steals at Ole Miss, then made her first career start at Florida and scored a careerhigh 9 points. Wells scored a career-high 11 points in the win over South Alabama and made her first career start at LSU.

ALL THE NEW FACES

SEC STANDINGS & SCHEDULE

(thru games of Jan. 28)							
	SEC	Ga	mes	All	All Games		
	W	L	Pct.	W	L	Pct.	
South Carolina	8	0	1.000	13	1	.929	
Texas A&M	6	1	.857	15	1	.938	
Tennessee	5	1	.833	11	3	.786	
Alabama	5	3	.625	12	3	.800	
Georgia	5	3	.625	13	3	.813	
Kentucky	5	3	.625	12	4	.750	
LSU	5	3	.625	7	7	.500	
Mississippi St.	3	4	.429	8	5	.615	
Missouri	2	4	.333	6	5	.545	
Arkansas	2	5	.286	12	6	.667	
Florida	2	6	.250	9	7	.563	
Ole Miss	1	6	.143	7	6	.538	
AUBURN	0	7	.000	5	10	.333	
^Vanderbilt	0	3	.000	4	4	.500	

Thursday, Jan. 28

Arkansas 90, Connecticut 87 Texas A&M 84, Auburn 69 Missouri 61, Florida 58 LSU 60, Georgia 52 Kentucky 81, Alabama 68 South Carolina 75, Mississippi State 52 Tennessee 68, Ole Miss 67

Sunday, Jan. 31

*12:00 - Missouri at Kentucky (SEC Network) *1:00 - Ole Miss at LSU (+) *1:00 - Florida at Tennessee (ESPNU) *2:00 - Alabama at South Carolina (SEC Network) *2:00 - Auburn at Arkansas (+) *4:00 - Georgia at Texas A&M (SEC Network)

Thursday, Feb. 4

- *6:00 Georgia at Alabama (SEC Network)
- *6:00 South Carolina at Auburn (+)
- *6:00 Kentucky at Ole Miss (+)
- *7:00 Arkansas at MIssouri (+)
- *7:00 Tennessee at Mississippi State (+)
- *8:00 LSU at Texas A&M (SEC Network)

Inside the Numbers

	Ø	-
CATEGORY	AUBURN	ARKANSAS
Points Per Game	65.3	85.7
Scoring Margin	-2.6	+10.6
Field Goal %	38.1%	44.0%
Opp. Field Goal %	42.9%	44.0%
3 pt Field Goal %	25.7%	38.4%
Opp. 3FG %	33.5%	33.4%
Rebounds	39.2	35.7
Opp. Rebounds	36.7	41.3
Rebound Margin	+2.5	-5.6
Turnovers	17.4	10.3
Opp. Turnovers	19.1	17.9
Steals	11.5	8.4
Opp. Steals	10.0	4.1
Blocks	2.3	2.6
Opp. Blocks	2.1	3.5



Associated Press Top 25

	(Week 9	: Jan. 25)	
Rk	Team	Record	Prev
1	Louisville (22)	14-0	1
2	NC State (5)	11-0	2
3	Connecticut (1)	10-0	3
4	South Carolina (2)	12-1	4
6	UCLA	9-2	6
5	Stanford (1)	12-1	5
7	Maryland	11-1	7
8	Texas A&M	14-1	8
9	Baylor	10-2	9
10	Arizona	11-2	10
11	Oregon	11-3	13
12	Michigan	10-1	11
13	South Florida	10-1	14
14	Ohio State	8-1	17
15	Kentucky	11-4	12
16	Indiana	9-3	16
17	DePaul	9-3	18
18	Gonzaga	13-2	20
19	Arkansas	11-5	15
20	Tennessee	10-3	25
21	Mississippi State	8-4	19
22	Georgia	12-2	22
23	Northwestern	8-3	21
24	West Virginia	11-2	NR
25	South Dakota State	13-2	NR
1			

Also receiving votes: Texas, Missouri State, Iowa State, Syracuse, **Alabama**, Rice, Milwaukee, Georgia Tech, TCU, South Dakota.

USA TODAY Coaches' Top 25

(Week 9: Jan. 26)				
Rk	Team	Record	Prev	
1	Louisville (30)	14-0	1	
2	NC State (2)	11-0	2	
3	South Carolina	10-1	3	
4	Connecticut	10-0	3 5	
5	UCLA	9-2	6	
6	Stanford	12-1	4	
7	Texas A&M	14-1	8	
8	Baylor	10-2	9	
9	Arizona	11-2	10	
10	Maryland	11-2	7	
11	Ohio State	9-1	16	
12	Oregon	11-3	13	
13	Michigan	10-1	11	
14	Kentucky	11-4	12	
15	Indiana	9-3	15	
16	South Florida	10-1	14	
17	Gonzaga	13-2	18	
18	Arkansas	11-6	17	
19	Mississippi State	8-4	19	
20	DePaul	9-3	21	
21	Georgia	13-2	23	
22	Tennessee	10-3	NR	
23t	Texas	11-3	24	
23t	Northwestern	9-3	22	
25	Missouri State	8-2	25	

Also receiving votes: Syracuse, South Dakota State, West Virginia, Florida Gulf Coast, Iowa, Michigan State, Washington State, Dayton, **Alabama**, Milwaukee, IUPUI, Iowa State, Arizona State. >> Of the 15 players on the roster, 10 of them wore an Auburn uniform for the first time in game action vs. USC Upstate. All 10 newcomers saw the floor in the Tigers' 82-41 win on Nov. 25 and again vs. Gardner-Webb on Dec. 1.

» Auburn added three junior college transfers during the offseason, including two NJCAA All-Americans:

» Kira Lowery came to Auburn from Dyersburg State CC (Tenn.) where she ranked third in the nation in scoring (23.3 ppg) and second in steals (4.0/game) and was an NJCAA All-American in 2020. Lowery has started eight games at PG and is averaging 1.7 assists/game.

» Keya Patton was a two-time All-American at Wabash Valley College (III.), where she scored over 1,000 points in two seasons and averaged 20.8 points, 6.8 rebounds and 6.4 steals as a sophomore. She scored a season-best 14 points vs. Gardner-Webb (12/1) and made her first Auburn start vs. Georgia (1/3).

» Alycia Reese joins the Tigers from just down the road at Chattahoochee Valley CC in Phenix City, where she led the team with 12.8 points/game last season. Reese scored 10 points and hit Auburn's only two 3-pointers at Houston (12/5).

» Sophomore Alaina Rice joined the Tigers in June after transferring from Florida A&M. Rice was MEAC Rookie of the Year in 2020 at FAMU where she averaged 10.3 points and 4.7 rebounds. Rice led Auburn with 5 assists in the season-opener and scored 9 points at Alabama.

>> The Tigers signed two freshmen during the offeseason: Romi Levy (6-2, F, Herzliya, Israel) and Aicha Coulibaly (6-0, F/G, Mali). Two others joined Auburn as walk-ons: Riley Donahue (5-10, G, Atlanta, Ga.) and Carsen McFadden (5-7, G, Fairview, Texas). Coulibaly started the first four games; Levy is averaging 5.8 points, 3.8 rebounds and 2.0 steals, and she had a career-high 7 assists against Kentucky. McFadden played significant minutes in the win over South Alabama, sharing the team lead with three assists, and she played in her first road game at Florida.

UNIQUE LEADS THE WAY

Through games of Jan. 28, Unique Thompson leads the nation in offensiverebounds per game (5.8), is second in total rebounds per game (13.6), and fifth in double-doubles (10). She leads the SEC in both rebounding categories and is second in double-doubles; she missed the Tigers' first three games of SEC play and the next two were postponed.

» In addition to being the SEC and national active career leader in double-doubles, Unique Thompson is the SEC active leader in career rebounds (1,051), second among SEC players in career steals (168) and is fourth among active SEC players in career scoring (1,384).

» Last season, Thompson was second in the SEC and 10th nationally in rebounding (11.4/game), led the SEC and was 8th nationally in offensive rebounds (4.4/game), and was third in the SEC and 15th nationally in field goal percentage (58.2%).

SEEING DOUBLE

With 10 double-doubles so far this season, Unique Thompson has 52 career double-doubles, the all-time Auburn career record. She surpassed Auburn great DeWanna Bonner's record with her 41st double-double at Missouri on Feb. 27, 2020.

Game 16 | Auburn at Arkansas | Jan. 31, 2021

>> Unique needs 5 more double-doubles this season to enter the SEC's all-time top 10.

» In 2019-20, Thompson had 22 double-doubles to lead the SEC and finish second overall nationally. She is the nation's leading returner in doubledoubles.

>> Thompson has averaged a double-double for two straight seasons and for her career, the first Auburn player to accomplish that feat.

>> Thompson is first among active SEC players in career double-doubles (as of Jan. 26):

Player (School)	20-21	Career
Unique Thompson (Auburn)	10	52
N'dea Jones (Texas A&M)	11	37
Rennia Davis (Tennessee)	6	35
Ciera Johnson (Texas A&M)	3	21
Aliyah Boston (South Carolina)	7	20

20-20 VISION

>> With 26 points and 23 rebounds at Houston (12/5), Thompson was the first Auburn player to record a 20-20 game since Lauretta Freeman had 30 points and 21 rebounds at Alabama on Feb. 17, 1993. Her 23 rebounds tied for the third-most in Auburn history.

>> Thompson reprised the feat two weeks later with a 20-point, 23-rebound effort against Belmont at home.

» Auburn women's basketball has now had seven 20-20 games in its history; Freeman was responsible for three of them, including two in back-to-back games in 1993:

Date	Player	Opponent	Stats
12/20/20	Unique Thompsor	Belmont	20 pts/23 reb
12/5/20	Unique Thompsor	at Houston	26 pts/23 reb
	Lauretta Freeman	Alabama	30 pts/21 reb
2/14/93	Lauretta Freeman	at Florida	24 pts/20 reb
11/29/91	Lauretta Freeman	Wisconsin	20 pts/20 reb
11/26/89	Linda Godby	Oregon	25 pts/21 reb
2/28/88	Sharon Stewart	at Vanderbilt	28 pts/23 reb

HITTING THE ROAD = HITTING THE BOARDS

>> In her four seasons, Unique Thompson has put up 12 performances with at least 15 rebounds. Nine of those 12 have come away from Auburn Arena.

Rebs	Opponent (Location)	Date
23	at Houston	12/5/20
23	vs. Belmont	12/20/20
19	at UAB	11/21/19
19	at New Mexico	11/11/18
19	vs. BYU (at Stanford)	3/23/19
18	vs. North Florida	12/17/20
18	vs. North Carolina (at Myrtle Be	ach) 12/20/18
17	vs. Oklahoma	12/2/18
16	at Virginia Tech	11/13/17
15	at TCU	12/7/19
15	at Kentucky	1/27/20
15	vs. Arkansas (at Greenville)	3/5/20

AUBURN HONOR ROLL

>> Unique Thompson was a consensus All-SEC First Team selection by the league's coaches and media.

» Thompson was also one of 20 players nationwide named to the Katrina McClain Award watch list. She was also named to the John R. Wooden Award Preseason Top 30 and Midseason Top 25, and she was named the 20th-best player in the country by ESPN in preseason rankings.

STARTING ON DAY ONE

Three players making their Auburn debuts

were in the starting lineup for the season opener vs. USC Upstate on Nov. 25: true freshman Aicha Coulibaly, redshirt sophomore Honesty Scott-Grayson and junior Kira Lowery.

Coulibaly became the eighth Auburn freshman **>>** since 2005 to earn a start in her collegiate debut. She was the fourth true freshman under Terri Williams-Flournoy to be in the starting lineup on night one.

Year	Freshman Starter	Opponent	Stats
2020	Aicha Coulibaly	USC Upstate	4 pts, 6 reb
2019	Annie Hughes	Wofford	10 pts, 4 ast
2017	Unique Thompson	@Va. Tech	9 pts, 16 reb
2013	Katie Frerking	Ga. Southern	8 pts, 3 reb
2011	Hasina Muhammad	@Mercer	12 pts, 2 reb
2008	Morgan Jennings	@Ala. A&M	4 pts, 4 reb
2005	Sherell Hobbs	UT Pan-Am.	6 pts, 5 reb
2005	DeWanna Bonner	UT Pan-Am.	19 pts, 4 reb

ON THIS DATE

Auburn is 8-3 all-time on Jan. 31. The Tigers' **>>** last game on this date was a 64-51 win at Ole Miss in 2019.

TIGERS IN THE PROS

DeWanna Bonner completed her 11th **>>** season in the WNBA in 2020, her first with the Connecticut Sun. It was one of her best in her pro career as she led the Sun to the WNBA semifinals while averaging 19.7 points and a career-best 7.8 rebounds per game. She was an all-WNBA secondteam selection for the second time in her career. Bonner has gained North Macedonian citizenship and is competing with North Macedonia's national team in EuroBasket qualifying. She is currently playing for Elitzur Ramla in Israel.

Daisa Alexander, who graduated in 2020, is playing for Etzella Ettelbruck in Luxembourg. This is her first year as a professional.

WORKING OVERTIME

Auburn is 22-21 all-time in overtime games. **>>** The Tigers are 6-5 in the Coach Flo era when games have gone to an extra period.

OVERTIME GAMES UNDER COACH FLO

Date	Opponent	Location	Result
2/20/20	Mississippi St.	Auburn	L 85-92
11/30/19	Dayton	Estero, Fla.	W 76-74
2/3/19	Georgia	Auburn	W 59-58
12/20/18	North Carolina	Myrtle Beach, S.C	. W 86-81
2/20/17	Alabama	Auburn	L 61-63
12/18/16	Virginia Tech	Auburn	L 87-92
1/24/16	Arkansas	Auburn	W 71-60
12/13/15	Marquette	Milwaukee, Wis.	L 69-70
11/28/15	Minnesota	Guaynabo, P.R.	W 81-79
3/2/14	Ole Miss	Oxford, Miss.	L 71-73
2/27/14	Alabama	Auburn (20T)) W 70-65

THIS, THAT AND THE OTHER

Auburn has utilized seven different starting lineups in 2020-21. Of the 13 scholarship players on Auburn's roster, 11 have started at least one game this vear.

Eight players - Aicha Coulibaly, Jala Jordan, Romi Levy, Kira Lowery, Keya Patton, Morgan Robinson-Nwagwu, Honesty Scott-Grayson and Sania Wells - have made their first Division I starts this season.

Auburn's 97 points in the win over Gardner-Webb (12/1) tied for the highest-scoring output of the Terri Williams-Flournoy era. It was the eighth

90-point game for Auburn under Coach Flo. Auburn got its 9th 90-point game of the Coach Flo era with 94 points against North Florida.

Auburn's last five women's basketball games **>>** played the same day as an Iron Bowl have been decided by a combined nine points - two-point wins over Samford (2020), Dayton (2019) and Minnesota (2015) along with a one-point loss to Northwestern (2017) and a two-point loss at Winthrop (2014).

21 NCAA Tournaments • 3 Final Fours • 5 SEC Titles • 4 SEC Tournament Titles

/=		NCAA Sta	τς
-	mes of 1/2		
Category	Value	SEC	NCA
Scoring Offense	65.3	13th	178t
Scoring Defense	67.9	12th	216t
Scoring Margin	-2.6	12th	208t
Free Throw Pct.	.713	6th	129t
Field Goal Pct.	.381	14th	245t
Field Goal Pct. Def.	.429	12th	272r
3-pt FG Pct.	.257	14th	298t
3-pt FG Pct. Def.	.335	12th	263
Rebounds	39.2	9th	111t
Rebound Margin	+2.7	9th	108t
Assists	11.9	11th	216t
Assist/Turnover	0.7	13th	236t
Blocks	2.3	13th	260t
Turnover Margin	+1.7	8th	105t
Turnovers Forced	19.1	3rd	519
Steals	11.5	1st	15t
INDIVIDUALS (All Games)		
Scoring Unique Thompson	17.8	6th	74t
Honesty Scott-Grayson	12.5	30th	, 11
Rebounding			
Unique Thompson	13.6	1st	2n
Field Goal Pct.			
Unique Thompson	.568	3rd	181
Free Throw Pct.	010	2.1	422
Unique Thompson	.810	3rd	1231
Steals Unique Thompson	26	2nd	474
	2.6		47t
Honesty Scott-Grayson	2.5	5th	61
Romi Levy	1.9	8th	190t
Offensive Rebounds Unique Thompson	5.8	1st	1:
onique mompson	2.0	ISL	I:
Defensive Rebounds	78	2nd	19 1
Unique Thompson	7.8	2nd	19t
	7.8	2nd 2nd	191 51

	Auburn Care	er Scoring	
No.	Player	Years	Points
1.	DeWanna Bonner	2005-09	2,162
2.	Becky Jackson	1980-84	2,068
З.	Vickie Orr	1985-89	2,035
4.	Marianne Merritt	1975-79	1,979
5.	Carolyn Jones	1988-91	1,831
6.	Natasha Brackett	2001-05	1,716
7.	Janiah McKay	2015-19	1,647
8.	Brandy Montgomery	2013-17	1,644
9.	Mae Ola Bolton	1984-88	1,616
10.	Alli Smalley	2007-11	1,601
11.	Angie Hannah	1978-82	1,583
12.	Tyrese Tanner	2010-14	1,515
13.	Le'Coe Willingham	1999-03	1,475
14.	Lori Monroe	1979-83	1,415
15.	Tasha Hamilton	1997-01	1,402
16.	Unique Thompson	2017-present	1,384
17.	Sherell Hobbs	2005-09	1,372
18.	Linda Godby	1986-90	1,365
19.	Tra'Cee Tanner	2012-16	1,327
20.	Debra Larkin	1981-85	1,310
21.	C.C. Hayden	1989-92	1,306
22.	Katie Frerking	2013-17	1,271
23.	Conswella Sparrow	1997-00	1,249
24.	Blanche Alverson	2009-13	1,244
25.	Brenda Hill	1981-85	1,222
26.	Daisa Alexander	2016-20	1,215
27.	Monique Morehouse	1992-96	1,191
28.	Lauretta Freeman	1989-93	1,188
29.	Hasina Muhammad	2001-15	1,184
	Sharon Stewart	1984-88	1,184

Career Record Updates

Auburn Career Double-Doubles			
No.	Player	Years	D-Ds
1.	Unique Thompson	2017-present	52
2.	DeWanna Bonner	2005-09	40
3.	Lauretta Freeman	1989-93	38
4.	C.C. Hayden	1989-92	30
5.	Le'Coe Willingham	1999-04	29
6.	Vickie Orr	1985-89	27
7.	Monique Morehouse	1992-96	24
8.	Becky Jackson	1980-84	19
9.	Conswella Sparrow	1997-00	15
10.	Tra'Cee Tanner	2012-16	14
11.	Tasha Hamilton	1997-01	13
	Sharon Stewart	1984-88	13
13.	Daniellette Coleman	1992-94	12
	Marita Payne	2002-06	12
15.	Whitney Boddie	2005-09	11
	KeKe Carrier	2005-10	11
17.	Tia Miller	2001-04	8
	Tara Williams	1995-97	8
19.	Katie Frerking	2013-17	7
	Linda Godby	1986-90	7
	Laticia Morris	1995-97	7
	Mandisa Stevenson	2002-04	7
	Tyrese Tanner	2010-14	7
24.	Justine Agbatan	1995-98	6
	Brenda Hill	1982-83	6
	Kendall Mago	1988-92	6
	Samantha Williams	1991-96	6
28.	Ruthie Bolton	1985-89	5
	Jordan Greenleaf	2006-11	5

Game 16 | Auburn at Arkansas | Jan. 31, 2021

SEC Career Double-Doubles			
No.	Player	Years	D-Ds
1.	Sylvia Fowles, LSU	2004-08	86
2.	Janet Harris, Georgia	1982-85	78
3.	Teaira McCowan, Miss. State	2016-19	70
4.	Julie Gross, LSU	1978-80	68
5.	Valerie Still, Kentucky	1980-83	67
6.	Murriel Page, Florida	1995-98	65
7.	Quientella Bonner, Florida	1976-81	58
8.	Alaina Coats, South Carolina	2013-17	57
	Armintie Price, Ole Miss	2003-07	57
	Chamique Holdsclaw, Tenn.	1996-99	57
11.	Katrina McClain, Georgia	1984-87	56
	Unique Thompson, Auburn	2017-pres.	52

	Auburn Career F	ree Inrows Made	
No.	Player	Years	FT
1.	DeWanna Bonner	2005-09	600
2.	Janiah McKay	2015-19	443
3.	Carolyn Jones	1988-91	438
4.	Tyrese Tanner	2010-14	376
5.	Conswella Sparrow	1997-00	346
	Le'Coe Willingham	1999-04	346
7.	Becky Jackson	1980-84	340
8.	Vickie Orr	1985-89	307
	Marianne Merritt	1975-79	305
10.	Tasha Hamilton	1997-01	296
	Unique Thompson	2017-pres.	295

Auburn Career Rebounding

		S	
No.	Player	Years Rel	bounds
1.	Becky Jackson	1980-84	1,118
2.	Unique Thompson	2017-present	1,051
З.	DeWanna Bonner	2005-09	1,047
4.	Lori Monroe	1979-83	1,015
5.	Vickie Orr	1985-89	1,006
6.	Lauretta Freeman	1989-93	976
7.	Marianne Merritt	1975-79	972
8.	Le'Coe Willingham	1999-03	927
9.	Monique Morehouse	1992-96	792
10.	Jordan Greenleaf	2006-11	761
	Charlene Thomas	1984-87	761
12.	Tra'Cee Tanner	2012-16	758
13.	Sharon Stewart	1984-88	757
14.	C.C. Hayden	1989-92	749
	Kendall Mago	1988-92	749
16.	Tasha Hamilton	1997-01	663
	Mae Ola Bolton	1984-88	653
18.	Marita Payne	2002-06	630
19.	Katie Frerking	2013-17	627
20.	Sherell Hobbs	2005-09	612
21.	Brenda Hill	1982-85	604
22.	Blanche Alverson	2009-13	602
23.	KeKe Carrier	2005-10	600
24.	Angie Hannah	1978-82	588
	Linda Godby	1986-90	580
26.	Tyrese Tanner	2010-14	572
	Conswella Sparrow	1997-00	572
28.	Diann McNeil	1984-88	498
29.	Samantha Williams	1991-96	495
	Hasina Muhammad	2011-15	494

Auburn Career Field Goals Made

No.	Player	Years	FG
1.	Becky Jackson	1980-84	864
	Vickie Orr	1985-89	864
3.	Marianne Merritt	1975-79	837
4.	DeWanna Bonner	2005-09	744
5.	Angie Hannah	1979-82	735
6.	Mae Ola Bolton	1984-88	697
7.	Carolyn Jones	1988-91	645
8.	Natasha Brackett	2001-05	641
9.	Brandy Montgomery	2013-17	627
10.	Alli Smalley	2007-11	599
	Unique Thompson	2017-pres.	544

Auburn Career Field Goal Percentage No. Player Years FG% Becky Jackson 1980-84 .602 (864-1435) 1. Conswella Sparrow 1997-00 .590 (451-764) 2. З. Vickie Orr 1985-89 .565 (864-1528) 4. Tra'Cee Tanner 2012-16 .564 (540-957) 5. KeKe Carrier 2005-10 .555 (417-751) 1986-90 .550 (590-1072) 6. Linda Godby Unique Thompson 2017-pres. .548 (544-993) 7. 8. Sharon Stewart 1984-88 .543 (458-843) 9. Charlene Thomas 1983-87 .536 (.428-799) 10. Angie Hannah 1979-82 .527 (735-1396)

TIGERS' RECORD WHEN...

2020-21	Under Coach Flo
At Home5-5	82-45
On the Road0-5	37-66
At a Neutral Site	21-18
When wearing white5-5	82-41
When wearing blue "Auburn" 0-4	44-71
When wearing blue "Tigers" 0-1	0-1
When wearing orange0-0	7-10
When wearing pink	7-6
Leading at the half	110-26
Trailing at the half1-8	30-95
Tied at the half0-1	0-8
Scores 100+ points0-0	0-0
Scores 90-99 points2-0	9-0
Scores 80-89 points1-0	28-3
Scores 70-79 points 1-1	41-11
Scores 60-69 points1-2	41-34
Scores fewer than 60 points0-7	19-81
Holds opponent to 41-50 points1-0	33-3
Holds opponent to 31-40 points 0-0	7-0
Holds opponent to under 30 points 0-0	2-0
Force 25 or more turnovers1-0	54-10
Shoots 50% FG or better 1-0	36-3
Shoots 40-49% FG2-2	69-36
Shoots 39.9% or under FG2-7	34-90
Holds opponent under 30% FG2-0	28-2
Shoots higher FG% than opponent2-0	107-23
Shoots lower FG% than opponent	33-101
Shoots same FG% as opponent	0-3
Shoots higher FT% than opponent2-5	61-47
Shoots lower FT% than opponent	76-79
Shoots same FT% as opponent0-1	2-4
Out-rebounds opponent5-5	88-38
Out-rebounded by opponent0-5	48-90
Tied in rebounds 0-0	5-2
Versus ranked opponent0-2	5-56
In overtime0-0	6-5
Games decided by 3 points or less1-0	15-18
Games decided by 4-5 points0-2	14-18
Games decided by 6-10 points 1-1	33-32
Games decided by 11-20 points 1-5	39-36
Games decided by 21-30 points 0-1	23-17
Games decided by 30+ points2-1	16-8
On Television/Digital5-10	76-91
In November2-0	35-16
In December3-4	44-14
In January0-6	18-50
In February0-0	26-33
In March 0-0	14-15

2020-21 Auburn Superlatives...

First Half	
Most points scored in the first quarter	
Most points scored in the second quarter	
Most points scored in the first half	
Fewest points scored in the first half	
Fewest points allowed in the first half	
Most points allowed in the first half	
Best FG % in the first half	
Worst FG % in the first half	
Best FG % by an opponent in the first half	
Worst FG % by an opponent in the first half	
Most rebounds in the first half	
Fewest rebounds in the first half	
Most rebounds by an opponent in the first half	
Fewest rebounds by an opponent in the first half	10 vs. Samford (11/28/20)
Second Half	
Most points scored in the third quarter	
	28 vs. North Florida (12/17/20)
Most points scored in the second half	50 vs. North Florida (12/17/20)
	51 vs. Texas A&M (1/28/21)
	690 vs. Texas A&M (1/28/21)
	12 vs. Georgia (1/3/21), at Ole Miss (1/7/21), vs. Texas A&M (1/28/21)
Fewest rebounds by an opponent in the second half	11, vs. USC Upstate (11/25/20)

2-4 Game

Most points scored	
Fewest points scored	
Most points allowed	
Fewest points allowed	
Best FG %	
Worst FG %	
Best FG % by an opponent	
Worst FG % by an opponent	
Most rebounds	
Fewest rebounds	
Most rebounds by an opponent	. Austin (12/16/20), at LSU (12/31/20), vs. Georgia (1/3/21)
Fewest rebounds by an opponent	

Miscellaneous

50	Highest scoring quarter	20 10 vs. Cardner Mahh (12/1/20), 40 vs. North Florida (12/17/20)
33		20, IQ VS. Udiuliel-VVEDU (12/1/20); 4Q VS. IVUILII Fluilud (12/1/20)
15	Lowest-scoring quarter	
5	Highest-scoring opponent quarter	
	Lowest-scoring opponent quarter	28, 1Q vs. Gardner-Webb (12/1/20); 4Q vs. North Florida (12/17/20) 6, 4Q at LSU (12/31/20); 3Q vs. Georgia (1/3/21) 28, 4Q vs. North Florida (12/17/20) 2, 1Q vs. USC Upstate (11/25/20)
	Largest margin in a single quarter	+19 (28-9) vs. Gardner-Webb (12/1/20)
	Largest margin of victory	
	Smallest margin of victory	
	Largest margin of defeat.	
	Smallest margin of defeat	
	Largest halftime lead	
	Smallest halftime lead	
	Times tied at halftime	
	Largest halftime deficit	
	Smallest halftime deficit	
	Largest rebounding margin	-16 vs. Georgia (1/2/3/20) -4 at LSU (12/31/20) -13 at LSU (12/31/20)
	Smallest rebounding margin	+1 vs. Samford (11/28/20)
	Last time tied in rehounding	
	Largest rehounding deficit	-16 vs. Georgia (1/3/21)
	Smallest rebounding deficit	-4 =t S (17/31/20)
	Largest deficit overcome to win game	12 vc. South Alabama (12/31/20)
		IZ VS. DUULI AIdDdilld (IZ/ IS/ 20)
	Largest lead lost	

2020-21 AUBURN	WUMEN'S	BASKEI	E
MISCELLANEOUS STATIST	ICS		
Double-Doubles	Season	Career	
Unique Thompson	10	52	
30+ Point Games	Season	Career	
Unique Thompson	0	1	
20+ Point Games	Season	Career	
Unique Thompson	5	20	
Honesty Scott-Grayson	2	2	
	-	-	
10+ Rebound Games	Season	Career	
Unique Thompson	10	61	
Romi Levy	1	1	
Kiyae' White	0	1	
10+ Assist Games	Season	Career	
5+ Steal Games	Season	Career	
Unique Thompson	2	2	
Romi Levy	2	2	
Honesty Scott-Grayson	2	2	
5+ Block Games	Season	Career	
Unique Thompson	0	1	

CAMES LED AUBURN IN Scoring Unique Thompson Honesty Scott-Grayson Aicha Coulibaly Jala Jordan Keya Patton	Season 8 5 1 1 1	Career 33 5 1 1 1
Rebounding Unique Thompson Honesty Scott-Grayson Romi Levy Alaina Rice Kiyae' White	Season 12 2 1 1 0	Career 86 2 1 1 1
Assists Honesty Scott-Grayson Alaina Rice Romi Levy Kira Lowery Unique Thompson Morgan Robinson-Nwagwu Aicha Coulibaly Jala Jordan Carsen McFadden Annie Hughes Sania Wells Kiyae' White <i>(includes games where lead w</i>	Season 5 3 2 1 1 1 1 0 0 0 0 <i>vas shared</i>)	Career 5 3 3 12 4 1 1 1 2 2 2 2

2020-21 DOUBLE-DOUBLES

Unique Thompson vs. Samford (16 pts, 11 reb) Unique Thompson vs. Gardner-Webb (21 pts. 12 reb) Unique Thompson at Houston (26 pts, 23 reb) Unique Thompson vs S. Alabama (21 pts, 15 reb) Unique Thompson vs. SFA (11 pts, 14 reb) Unique Thompson vs. N. Florida (19 pts, 18 reb) Unique Thompson vs. Belmont (20 pts, 23 reb) Unique Thompson at Florida (14 pts, 14 reb) Unique Thompson vs. Kentucky (22 pts, 10 reb)

Scored 90 points Auburn 94, North Florida 81 in Auburn, Ala. (Dec. 17, 2020) Scored 100 points and lost Plaved three or more overtimes.....

Last Time an Auburn Team...

Last Time an Auburn Plaver...

	Scored 25-29 points
	Scored 30-34 points
	Scored 35 points
	Scored 40 points
	Had 15-19 rebounds
	Had 20+ rebounds
	Had 10 assists
	Had 15 assists
	Had 5 blocks
	Had 7 blocks
	Had 10 blocks
	Had 5 steals
	Had 8 steals
	Had 10 steals
	Made 10 field goals
	Made 15 field goals
	Attempted 20 field goals
	Attempted 25 field goals Made 5+ three-point field goals
	Made 8 three-point field goals
ļ	Attempted 10 three-point field goals
	Attempted 15 three-point field goals
	Made 10 free throws
	Made 15 free throws
	Shot 100% at the free throw line (min. 10 attempts)

Game 16 | Auburn at Arkansas | Jan. 31, 2021

Scored 100 points in an SEC regular-season game Auburn 111, Vanderbilt 67, in Auburn, Ala. (Feb. 18, 1987) Scored 100 points in a true road gameAuburn 103, Mercer 29, in Macon, Ga. (Feb. 23, 1987) Scored 110+ points Auburn 119, Sam Houston State 54, in Auburn, Ala. (Dec. 5, 2008) Scored 80 points and lost Also (Feb. 20, 2020) Mississippi State 92, Auburn 85 [OT] in Auburn, Ala. (Feb. 20, 2020)Never Won an overtime game......Auburn 74, Dayton 72 [10T] in Estero, Fla. (Nov. 30, 2019) Played a double overtime game...... Auburn 70, Alabama 65 [201] in Auburn, Ala. (Feb. 27, 2014)Never
 Shot less than 30% for a game
 27.9% (19-68) at Florida in Gainesville, Fla. (jan. 17, 2021)

 Shot 90-99.9% from the free throw line (min. 10 attempts)
 90.3% (28-of-31) vs. Mississippi State in Auburn, Ala. (Feb. 20, 2020)
 Defeated a Top-25 opponent......Auburn 58, #25 Missouri 54, in Auburn, Ala. (Feb. 24, 2019)

> ...Never

21 NCAA Tournaments • 3 Final Fours • 5 SEC Titles • 4 SEC Tournament Titles

2020-21 AUBURN WUMEN'S BAS	KEIBALL 21 NLAA	lournaments • 3 Final Fours • 5 SEC Litles • 4 SEC Lournament Litle
SEC PRESEASON POLL (Media Vote)	Had a double-double	
Order of Finish	Had 2 consecutive double-doubles	
I. South Carolina	Had 3 consecutive double-doubles	Unique Thompson: 14/14 at Florida, 22/10 vs. Kentucky, 10/10 at Alabama (Jan. 17-24, 202
	Had 10 consecutive double-doubles	Unique Thompson: First vs. Samford; last at Alabama (Nov. 28, 2020-Jan. 24, 202
	Had 13 consecutive double-doubles	Unique Thompson: First vs. BYU; last at Vandy (March 23, 2019-Jan. 2, 202
,	Had 18 consecutive double-doubles (AU re	ecord)Lauretta Freeman: First vs. Furman, Last vs. Oral Roberts (Dec. 29, 1992-Feb. 23, 199
Texas A&M	Had a double-double at halftime	
Arkansas	Two players had a double-double	Unique Thompson (14 p/13 r) & Janiah McKay (16 p/10 a) vs. Grambling State (Nov. 6, 201
Tennessee	Recorded a double-double with points and	d assists Janiah McKay (16 pts/10 assists) vs. Grambling State (Nov. 6, 201
LSU	Scored 20 points & had 20 rebounds	Unique Thompson (20 pts/23 reb) vs. Belmont in Auburn, Ala. (Dec. 20, 202
	Had a triple-double	
Georgia	Two or more players scored 20 points	
Alabama	Three players scored 20 points	
Florida	Two players scored 30 points	
Missouri		Janiah McKay: 27 at South Carolina, 26 vs. Arkansas (Jan. 11-14, 201
Vanderbilt	Had 2 straight 25-point games	Janiah McKay: 25 pts vs. Texas A&M, 27 pts at South Carolina, 26 pts vs. Arkansas (Jan. 7-14, 201
Auburn	Zero players scored in double figures	at Georgia in Athens, Ga. (Jan. 28, 201
	Only one players scored in double figures	
Ole Miss	Univ one player scored in double figures	There are the second se
	Five players scored in double figures	
ver of the Year	Six players scored in double figures	McKay/Benton (16), Primm (15), Thompson (14), Alexander/Jones (13) vs. Grambling (Nov. 6, 201
/ne Howard, Kentucky	Seven players scored in double figures	Carrier (19 pts.), Bonner (18 pts.), Smalley (16 pts.), Boddie (13 pts.)
ine novunu, nentueny		
	Two players had 10 rebounds	Unique Thompson (13) and Daisa Alexander (10) vs. Ole Miss in Auburn, Ala. (Jan. 23, 202
SEC Team		
que Thompson, Auburn	Played every minute	Jordan Greenleaf (40 mins.) vs. Florida in Duluth, Ga. [SEC] (Mar. 4, 201
vne Howard, Kentucky	Played 40 or more minutes in OT game	
kea Jackson, Mississippi State	Attempted a slam dunk	Hasina Muhammad vs. St. John's in Auburn, Ala. (Dec. 6, 201
ah Boston. South Carolina	Made a shot from half-court or beyond	
inia Davis, Tennessee	Last Time an Auburn Opponent	
ea Jones, Texas A&M	Shot less than 30% in a game (SEC)	Ole Miss - 27.4% (17-of-62) in Auburn, Ala. (Jan. 23, 202
	Shot less than 30% in a game (Non-conf)	
	Shot 60% or bottor in a game (Non-com)	Florida - 61.5% (32-of-52) in Auburn, Ala. (Jan. 9, 202
	Silut 60 % of Detter in a game	
PRESEASON POLL (Coaches' Vote)		
ler of Finish	Scored 100 points	
South Carolina	Scored IOU points at Auburn	
Kentucky	Had 25+ rebound margin	
Texas A&M	Had a 20+ rebound margin	
Arkansas	Scored less than 5 points in a quarter	
	Scored less than 10 points in a quarter	
Mississippi State	Scored less than 10 points in all four quart	ters Winthrop (9-8-8-8) in Auburn, Ala. (Dec. 16, 201
Tennessee	Scored 30 or more points in a quarter	
LSU	Scored less than 10 points in a half	
Alabama	Scored less than 20 points in a 1st half	
Georgia		
Missouri		
Ole Miss		
Florida	Had 30-31 turnovors	
Vanderbilt		
Auburn		
yer of the Year	Failed to make a 3-point field goal	LSU (0-6) in Baton Rouge, La. (Feb. 1, 201
, ne Howard, Kentucky		
	Made 30 free throws	
EC Einst Toom	Made 10-14 three-point field goals	
SEC First Team		
lsea Dungee, Arkansas		
que Thompson, Auburn		
ne Howard, Kentucky	Scored 30 points or less	
vla Pointer, LSU		
ea Jackson, Mississippi State		
	Last Time an Opposing Player	
ah Boston, South Carolina	Scored 30+ points (non-conference)	
nia Davis, Tennessee	Scored 30+ points (IGH concrete)	
ea Jones, Texas A&M	Scored 35+ points (JEC)	
cajones, reas nom	Scored 40, points (all gallies)	Ajan vvdyne or Du Donninioni in Auburn, Ald. (NOV. 14, 201). 11. Cholege Dunges of Askanges in Equation illo. Ask. (Eab. 10, 201).
	Scoreu 40+ points (all games)	
SEC Second Team	Attempted 25 neld goals	
nine Walker, Alabama	Scored 20 points & had 20 rebounds	Young of Baylor in the WNIT Championship Game, (20 pts./25 rebs.) (Apr. 4, 200
tiny Slocum, Arkansas	Two players scored 20 points	Jazz Bond (23) and Rhetta Moore (22) of North Florida in Auburn, Ala. (Dec. 17, 202
ender Briggs, Florida		by LSU in Baton Rouge, Chatman (22 pts), Johnson (21 pts) & Lowery (20 pts) (Jan. 12, 199
	Five players scored in double figures	Cooke (13), Boston (13), Harris (12), Grissett (11), Herbert Harrigan (11) of S. Carolina (Feb. 13, 202
akira Austin, Ole Miss		Williams (10), Lewis (13), Bonds (18), Peoples (10), Miller (12), Svete (12) of Florida (Jan. 26, 201
sika Carter, Mississippi State		
iha Blackwell, Missouri		d assists

 Committed 10+ turnovers
 Content (to pts/111eb) of Tebrisor Tebris

.....Never

Had 10 blocks

Destin Lavend Shakir Jessika Carter, Mississippi State Aijha Blackwell, Missouri Zia Cooke, South Carolina Kayla Wells, Texas A&M

2020-21 Auburn Individual Highs...

First Half

Points 16, Unique Thompson vs. Gardner-Webb	(12/1/20)
Field Goals Made7, Unique Thompson vs. Gardner-Webb	(12/1/20)
Field Goal Attempts 10, Annie Hughes vs. North Florida (*	12/17/20)
3-Point Field Goals Made	12/17/20)
3-Point Field Goal Attempts7, Annie Hughes vs. North Florida (*	12/17/20)
Free Throws Made 5, Honesty Scott-Grayson vs. Belmont (1	2/20/20)
Free Throws Attempted7, Honesty Scott-Grayson vs. Belmont (1	2/20/20)
Rebounds 11, Unique Thompson vs. Belmont (1	2/20/20)
Assists4, Romi Levy vs. Kentucky	(1/21/21)
Blocked Shots2, 3x; last, Unique Thompson vs. Kentucky	(1/21/21)
Steals4, Romi Levy at LSU (1	12/31/20)

Second Half

Points	
Field Goals Made	
Field Goal Attempts	
3-Point Field Goals Made	
3-Point Field Goal Attempts	4, 4x; A. Rice/H. Scott-Grayson vs. Texas A&M (1/28/21)
Free Throws Made	9, Unique Thompson vs. South Alabama (12/13/20)
Free Throws Attempted	9, Unique Thompson vs. South Alabama (12/13/20)
Rebounds	
Assists	
Blocked Shots	
Steals	3, 4x; last, Honesty Scott-Grayson vs. Texas A&M (1/28/21)

Game

Points
Field Goals Madeat Houston (12/5/20))
Field Goal Attempts
3-Point Field Goals Made4, 2x; Honesty Scott-Grayson vs. Texas A&M (1/28/21)
3-Point Field Goal Attempts8, 2x; Honesty Scott-Grayson vs. Texas A&M (1/28/21)
Free Throws Made
Free Throws Attempted10, Unique Thompson vs. Samford (11/28/20)
Rebounds
Assists7, Romi Levy vs. Kentucky (1/21/21)
Blocked Shots
Steals6, Romi Levy vs. Georgia (1/3/21)

2020-21 Auburn Team Highs...

First Half

Points	
Field Goals Made	19 vs. Gardner-Webb (12/1/20)
Field Goal Attempts	
3-Point Field Goals Made	7 vs. North Florida (12/17/20)
3-Point Field Goal Attempts	
Free Throws Made	
Free Throws Attempted	
Rebounds	27 at Houston (12/5/20) & vs. North Florida (12/17/20)
Assists	9 vs. Samford (11/28/20) & vs. Gardner-Webb (12/1/20)
Blocked Shots	
Steals	8 vs. Gardner-Webb (12/1/20) & vs. North Florida (12/17/20)

Second Half

Points	50 vs. North Florida (12/17/20)
Field Goals Made	20 vs. Gardner-Webb (12/1/20)
Field Goal Attempts	orth Florida (12/17/20) & vs. Kentucky (1/21/21)
3-Point Field Goals Made5	at Ole Miss (1/7/21) & vs. Texas A&M (1/28/21)
3-Point Field Goal Attempts	14 vs. Texas A&M (1/28/21)
Free Throws Made	17 vs. South Alabama (12/13/20)
Free Throws Attempted	21 vs. South Alabama (12/13/20)
Rebounds	
Assists	11 vs. USC Upstate (11/25/20)
Blocked Shots	s. SFA (12/16/20) & vs. North Florida (12/17/20)
Steals	8, 4x; last vs. Georgia (1/3/21)

Game

Points	
Field Goals Made	
Field Goal Attempts	80 vs. North Florida (12/17/20)
3-Point Field Goals Made	11 vs. North Florida (12/17/20)
3-Point Field Goal Attempts	35 vs. Texas A&M (1/28/21)
Free Throws Made	20 vs. South Alabama (12/13/20)
Free Throws Attempted	29 vs. Gardner-Webb (12/1/20)
Rebounds	48 vs. North Florida (12/17/20)
Assists	19 vs. USC Upstate (11/25/20)
Blocked Shots	5 vs. Stephen F. Austin (12/16/20)
Steals16 vs. Gardner-Webb (12	/1/20) & vs. North Florida (12/17/20)
Turnovers Forced	

Specialty Statistics (Auburn-Opponent)

Opponent	Points in the Paint	Points off Turnovers	2nd-Chance Points	Fast-Break Points	Bench Points
USC Upstate	42-6	21-7	15-2	8-0	51-23
Samford	28-28	22-16	15-5	11-5	24-1
Gardner-Webb	62-18	25-14	20-18	14-7	43-24
at Houston	34-30	19-21	19-9	7-6	29-25
South Alabama	24-28	15-14	16-12	14-10	22-10
Stephen F. Austin	28-30	18-18	7-7	10-5	12-17
North Florida	40-38	26-17	19-4	15-12	29-13
Belmont	30-34	15-31	9-14	6-8	12-19
at LSU	22-30	7-22	12-16	6-12	19-25
Georgia	30-42	14-26	4-15	12-14	14-32
at Ole Miss	16-26	17-14	4-8	6-3	10-18
at Florida	24-28	20-14	2-5	15-14	5-12
Kentucky	38-28	16-17	12-6	10-10	27-27
at Alabama	30-36	16-19	12-9	13-9	20-0
Texas A&M	26-46	13-22	7-14	8-4	6-25

Lead-Deficit Comparison

Opponent	Largest Lead	Largest Deficit	Lead Changes	Ties	Result
USC Upstate	43 (4th, 0:26)		0	0	W, 82-41
Samford	16 (3rd, 9:03)	3 (1st, 9:01)	3	1	W, 66-64
Gardner-Webb	36 (4th, 0:19)	3 (1st, 9:25)	1	0	W, 97-61
at Houston		17 (2nd, 3:53)	0	0	L, 61-71
South Alabama	12 (4th, 1:01)	12 (2nd, 6:04)	2	1	W, 74-66
Stephen F. Austin	7 (1st, 1:57)	13 (4th, 0:16)	3	7	L, 54-67
North Florida	17 (2nd, 9:05)	8 (1st, 7:09)	3	2	W, 94-81
Belmont	2 (1st, 9:16)	21 (4th, 0:23)	3	4	L, 57-78
at LSU	13 (3rd, 7:14)	13 (4th, 1:54)	2	2	L, 43-56
Georgia		37 (3rd, 1:43)	0	1	L, 44-76
at Ole Miss		13 (3rd, 5:49)	0	0	L, 58-62
at Florida		18 (3rd, 5:39)	0	0	L, 54-68
Kentucky	2 (1st, 6:02)	14 (3rd, 5:41)	8	3	L, 71-76
at Alabama		14 (3rd, 4:31)	0	0	L, 55-67
Texas A&M	1 (1st, 7:23)	15 (4th, 5:43)	4	3	L, 69-84

Scoring Breakdown

(Percentage of total points in parentheses)

Opponent	Front Court	Back Court	Sr.	Jr.	So.	Fr.	Starters	Bench
USC Upstate	44	38	16	14	24	12	31	51
Samford	34	32	16	21	19	10	42	24
Gardner-Webb	51	46	21	19	35	22	54	43
at Houston	39	22	26	18	17	0	32	29
South Alabama	35	39	21	10	32	11	52	22
Stephen F. Austin	23	31	11	2	37	4	42	12
North Florida	44	50	19	2	59	14	65	29
Belmont	24	33	20	0	33	4	45	12
at LSU	25	18	-	5	18	20	24	19
Georgia	18	26	-	15	26	6	30	14
at Ole Miss	21	37	-	6	35	17	48	10
at Florida	16	38	14	0	38	2	49	5
Kentucky	45	26	22	3	34	12	44	27
at Alabama	26	29	10	12	25	8	35	20
Texas A&M	30	39	18	5	34	12	63	6

Record by Starting Lineup

Lowery, Hughes, Scott-Grayson, Coulibaly,

Comparison Statistics (Auburn/Opponent)

Opponent	1st	2nd	Score	Mar	Total FG	FG Pct	3-Pointers	3FG Pct	Free Throws	FT Pct	Reb.	Mar	Assist	то	Bk	Stl	Fouls
USC Upstate	40-9	42-32	82-41	+41	30-65/14-49	.462/.286	8-20/7-21	.400/.333	14-17/6-6	.824/1.000	45/26	+19	19/13	14/25	1/0	13/9	7/19
Samford	38-26	28-38	66-64	+2	22-60/25-48	.367/.521	7-25/8-22	.280/.364	15-23/6-10	.652/.600	33/32	+1	11/14	12/21	1/2	14/7	14/19
Gardner-Webb	49-28	48-33	97-61	+36	39-73/20-68	.534/.294	2-11/9-37	.182/.243	12-17/17-29	.706/.586	47/41	+6	16/11	11/24	3/2	16/7	17/23
at Houston	17-34	44-37	61-71	(10)	22-61/26-64	.361/.406	2-12/10-30	.333/.167	15-20/9-12	.750/.750	45/34	+11	9/18	23/17	4/1	10/11	18/21
South Alabama	28-34	46-32	74-66	+8	23-65/21-56	.356/.375	8-22/7-19	.364/.368	20-26/17-27	.769/.630	44/37	+7	10/11	16/21	3/5	12/15	20/21
Stephen F. Austin	ı 27-27	27-40	54-67	(13)	19-56/22-54	.339/.407	2-15/7-25	.133/.280	14-23/16-21	.609/.762	34/43	(9)	7/12	19/24	5/2	14/7	23/21
North Florida	44-32	50-47	94-81	+13	34-80/32-65	.425/.492	11-28/10-31	.393/.323	15-18/7-8	.833/.875	48/34	+14	16/17	15/22	3/0	16/8	16/18
Belmont	28-45	29-33	57-78	(21)	22-60/30-62	.367/.484	3-17/11-22	.176/.500	10-17/7-11	.588/.636	47/30	+17	13/18	27/16	1/0	8/21	12/19
at LSU	27-19	16-37	43-56	(13)	17-60/21-60	.283/.350	3-18/0-9	.167/.000	6-8/14-15	.750/.933	39/43	(4)	7/10	24/19	4/3	10/11	18/13
Georgia	23-43	21-33	44-76	(32)	16-52/31-62	.308/.500	1-11/5-14	.091/357	9-13/11-18	.611/.692	27/43	(16)	2/18	27/22	2/6	12/13	13/16
at Ole Miss	23-32	35-30	58-62	(4)	23-55/22-49	.418/.375	6-21/5-12	.286/.417	6-8/13-18	.750/.722	28/34	(6)	18/19	17/19	0/4	12/10	15/11
at Florida	21-35	33-33	54-68	(14)	19-68/25-59	.279/.424	4-23/7-22	.174/.318	12-15/11-14	.800/.786	44/41	+3	10/12	14/12	3/1	8/9	12/16
Kentucky	32-40	39-36	71-76	(5)	27-68/28-59	.397/.475	5-19/10-28	.263/.357	12-16/10-15	.750/.667	41/38	+3	13/20	14/15	2/2	7/9	15/14
at Alabama	22-31	33-36	55-67	(12)	22-62/26-56	.355/.464	4-19/7-21	.211/.333	7-8/8-10	.875/.800	38/33	+5	13/16	15/14	2/2	11/5	15/9
Texas A&M	27-33	42-51	69-84	(15)	26-63/31-60	.413/.517	10-35/8-18	.286/.444	7-8/14-18	.875/.778	28/41	(13)	15/15	14/16	0/1	9/8	19/14

Game-by-Game Leaders

	Points	Rebounds	Assists	Steals	Blocked Shots
USC Upstate	16-Thompson/Jordan	7-Unique Thompson	5-Alaina Rice	4-M. Robinson-Nwagwu	1-Aicha Coulibaly
Samford	16-Unique Thompson	11-Unique Thompson	4-Kira Lowery	5-Unique Thompson	1-Jala Jordan
Gardner-Webb	21-Unique Thompson	12-Unique Thompson	4-Jala Jordan	5-Honesty Scott-Grayson	2-Romi Levy
at Houston	26-Unique Thompson	23-Unique Thompson	2-Thompson/Coulibaly	2-(four players)	2-Romi Levy
South Alabama	21-Unique Thompson	14-Unique Thompson	3-Levy/McFadden	5-Unique Thompson	3-Jala Jordan
Stephen F. Austin	16-Honesty Scott-Grayson	14-Unique Thompson	2-Honesty Scott-Grayson	4-Unique Thompson	2-Unique Thompson
North Florida	19-Unique Thompson	18-Unique Thompson	5-Kira Lowery	3-(three players)	2-Unique Thompson
Belmont	20-Unique Thompson	23-Unique Thompson	4-Honesty Scott-Grayson	3-Honesty Scott-Grayson	1-Annie Hughes
at LSU	12-Aicha Coulibaly	11-Romi Levy	2-(three players)	5-Romi Levy	1-(four players)
Georgia	12-Keya Patton	4-Rice/Scott-Grayson	1-Scott-Grayson/Lowery	6-Romi Levy	1-Jordan/Coulibaly
at Ole Miss	23-Honesty Scott-Grayson	5-Honesty Scott-Grayson	6-M. Robinson-Nwagwu	3-Scott-Grayon/RobNw.	(none)
at Florida	18-Honesty Scott-Grayson	14-Unique Thompson	4-Unique Thompson	2-Thompson/Scott-Graysor	1 2-Aicha Coulibaly
Kentucky	22-Unique Thompson	10-Unique Thompson	7-Romi Levy	3-Honesty Scott-Grayson	2-Unique Thompson
at Alabama	17-Honesty Scott-Grayson	10-Unique Thompson	4-Honesty Scott-Grayson	5-Honesty Scott-Grayson	1-Jordan/Hughes
Texas A&M	21-Honesty Scott-Grayson	7-Unique Thompson	5-Alaina Rice	3-Thompson/Scott-Graysor	n (none)

2020-21 Starting Lineups

USC Upstate Samford Gardner-Webb at Houston South Alabama Stephen F. Austin North Florida Belmont at LSU Georgia at Ole Miss at Florida Kentucky at Alabama Texas A&M



Terri WILLIAMS-FLOURNOY

Head Coach

Ninth Season at Auburn • 17th as a Head Coach • 29th Season in coaching

Hampton, Va. • Penn State, 1991

Has taken her teams to postseason appearances in nine of the last 12 years, including six NCAA

Tournament appearances			Penn State	, Player (198
Has had seven players selected to All-	SEC teams		Year	Record
Auburn has forced an average of 20.0)+ turnovers per game un	der Coach Flo	1987-88	20-13
• Led Auburn to the postseason in five	of eight seasons, advanc	ing to WNIT Quarterfinals	1988-89 1989-90	14-14 25-7
in 2013 and Third Round in 2014, alor	ng with NCAA Tourname	nt in 2016, 2017 and 2019	1990-91	29-2
• Won her 100th game at Auburn on Fe	b. 8, 2018, defeating LSU	170-62		
• Picked up her 200th career head coac	hing victory Dec. 5, 2015	at home vs. East Carolina		n, Assistant
• Won 250th career game at Xavier (La	.) on Nov. 28, 2018		<u>Year</u> 1992-93	Record 23-7
 Recorded her 400th career win as a co Dec. 9, 2012 	ollegiate coach in Auburn	's 68-58 win over Hofstra on	1992-93	12-15
 Won her 500th game as a collegiate of 	oach with victory over L	uisiana-Lafayotto on Nov. 35	1994-95	11-17
2018		uisiunu-Lujuyette on 1404. 23,	1995-96	12-15
• Picked up first SEC win in 50-47 win c	over #23 Arkansas in 2013	3	Georgia, As	sistant Coad
• Earned second win over ranked oppor	nent at Auburn and snap	ped 21-game skid to	<u>Year</u>	Record
#16 Vanderbilt with 68-62 win in Nas	hville on Feb. 13, 2014		1996-97	25-6
• Picked up first top-10 win with a 66-6	1 victory over #7 Kentuck	y on Jan. 3, 2016	1997-98	17-11
Has 283 wins as a head coach and 255	-		1998-99	27-7
years as a collegiate coach		57	1999-2000	32-4
 Has been part of six conference cham and head coach 	pionships and 21 post-se	ason appearances as an assistant	2000-01	27-6
 2010 Black Coaches Association Coaches 	h of the Vear		2001-02	19-11
 Served as an assistant coach for Tean 	•	edal at the 2011 World University		
Games in Shenzhen, China	i OSA lilul woll u yolu lil	edui ut the 2011 world Oniversity		Missouri Sta
 Coached teams to 15 NCAA Tournam 	ont annoarancos nino as	an accistant and six as a boad	<u>Year</u> 2002-03	Record 18-13
coach	ent uppeuruntes, nine us	un ussistunt unu six us u neuu	2002-05	10-15
Has coached 25 players that have gor WNBA	ne on to the professional i	ranks, including seven in the	2003-04	28-4
As an assistant, helped coach Georgia	to an NCΔΔ Final Four d	nnearance and two NCAA Flite		
Eight appearances		ppearance and two news line		n, Head Coa
 Coached three Georgetown players to 	three all-conference hon	ors and one All-America award	Year	Record
 Has a 622-384 record in 33 seasons as 	•		2004-05 2005-06	12-16 10-17
		Louch und player	2005-00	13-16
			2007-08	15-14
As an assistant coach at Southwest N		-	2008-09	20-14
Tournaments and two consecutive M	issouri Valley Lonference	lournament titles	2009-10 2010-11	26-7 24-11
			2010-11	24-11
All-time record as player and coach:	622-384 (.621)	33 seasons	2011 12	20 0
		4		ad Coach (2
Record as collegiate player:	88-36 (.709)	4 seasons	<u>Year</u>	Record
Record as collegiate coach:	534-348 (.607)	29 seasons	2012-13 2013-14	19-15 19-15
Record as collegiate assistant coach:	251-117 (.683)	12 seasons	2014-15	13-18
-		12 56030115	2015-16	20-13
Record as collegiate head coach:	283-233 (.548)	17 seasons	2016-17	17-15
Record as Auburn head coach:	140-129 (.520)	9 seasons	2017-18 2018-19	14-15 22-10
			2019-20	11-18
			2020-21	5-10

Williams-Flournoy Year-by-Year

Penn State, Player (1987-91)									
Year	Record	Conf.	Other Information						
1987-88	20-13	11-7	NCAA Second Round						
1988-89	14-14	12-6							
1989-90	25-7	15-3	NCAA Second Round						
1990-91	29-2	17-1	NCAA Second Round						

t Coach (1992-96)

Year	Record	Conf.	Other Information
1992-93	23-7	15-3	Big East Champions
			NCAA Sweet 16
1993-94	12-15	6-12	
1994-95	11-17	6-12	
1995-96	12-15	7-11	

rch (1996-2002)

	/ear	Record	Conf.	Other Information
	1996-97	25-6	11-1	SEC Champions
				NCAA Elite Eight
	1997-98	17-11	8-6	NCAA First Round
	998-99	27-7	9-5	NCAA Final Four
	999-2000	32-4	13-1	SEC Champions
				NCAA Elite Eight
-	2000-01	27-6	11-3	SEC Tournament Champions
				NCAA Second Round
Ĩ	2001-02	19-11	6-8	NCAA First Round

ate, Assistant Coach (2002-04)

		,	
Year	Record	Conf.	Other Information
2002-03	18-13	11-7	MVC Tournament Champions
			NCAA First Round
2003-04	28-4	16-2	Missouri Valley Champions
			MVC Tournament Champions
			NCAA First Round

ach (2004-12)

Year	Record	Conf.	Other Information
2004-05	12-16	7-9	<u> </u>
2005-06	10-17	3-13	
2006-07	13-16	3-13	
2007-08	15-14	5-11	
2008-09	20-14	7-9	WNIT Quarterfinals
2009-10	26-7	13-3	NCAA Second Round
2010-11	24-11	9-7	NCAA Sweet 16
2011-12	23-9	11-5	NCAA Second Round

Auburn, H	ead Coach ((2012-present)	
Year	Record	Conf.	Other Information
2012-13	19-15	5-11	WNIT Quarterfinals
2013-14	19-15	7-9	WNIT Third Round
2014-15	13-18	3-13	
2015-16	20-13	8-8	NCAA Second Round
2016-17	17-15	7-9	NCAA First Round
2017-18	14-15	5-11	
2018-19	22-10	9-7	NCAA First Round
2019-20	11-18	4-12	
2020-21	5-10	0-7	



lvcia Δ EESE D



24 2.7 24 2.7

Junior • Guard • 5-9

Columbus, Ga.

Carver HS | Chattahoochee Valley CC (Ala.)

Scored season-best	t 10 points on	1 4-6 shoo	oting, hit A	uburn's or	ily two 3-po	inters at Hou	iston (12/5)						SEASON/CAREER HIGHS	
 Hit four free throws Signed with Auburn 				iut vs. USI	_ Upstate (1	1/25)							Points	10 /F /
 Played two seasons 				d in all 24	games as a	sophomore ir	n 2019-20; fir	st-team	all-con	ference se	election		10 at Houston Rebounds	12/5/
• Led CVCC with 12.8							019-20						4 vs. Kentucky	1/21,
All-state selection a		as a junio	r in 2017; le	d team to	state runne	er-up finish							Assists	., = .,
• Has a 3-year-old sor	n, Andrew												1 3x; last vs. Texas A&M	1/28/
													Blocks	
Opponent	Start Mi	n. FC	i-A	3PT-A	FT-A	0-D-T	PF	Ast.	TO) Blł	k. St.	Pts	Steals	
USC UPSTATE	4		-1	0-1	4-4	0-1-1	1	0	0			4	1 2x; last at Alabama	1/24
SAMFORD	-	-				DNP		-	-	-	-	-	Field Goals	
GARDNER-WEBB	9	1	-1	0-0	0-0	0-0-0	0	0	1	0	0	2	4 at Houston	12/5/
at Houston	16		-6	2-3	0-0	0-1-1	0 0	1	. 1			10	Field Goal Attempts	
SOUTH ALABAMA		, -	0	2 5	00	DNP	0			0		10	6 2X; last at Alabama	1/24/
STEPHEN F. AUSTIN						DNP							3-Point Field Goals	
NORTH FLORIDA						DNP							2 at Houston	12/5/
BELMONT						DNP							3-Point FG Attempts	
at LSU	8	n	-0	0-0	2-2	0-1-1	0	0	0	0	0	2	5 at Alabama	1/24/
GEORGIA	5		-0	0-0	0-0	0-0-0	0	0	0			2		11 / 7 - /
at Ole Miss	5		-0 -2	0-0	0-0 0-0	0-0-0 0-0-0	0	1	0			0		11/25/
at Florida	4	. U	-2	0-2	0-0	DNP	U	1	U	U	U	U	4 vs. USC Upstate	11/25/
KENTUCKY	21	1 1	-4	1-4	0-0	DNP 1-3-4	1	0	2	0	0	3		11/23/
at Alabama	19			1-4	0-0	1-5-4 1-0-1	3	0	1			3		
TEXAS A&M	8		-2	0-2	0-0	0-0-0	5 0	1	0			5 0		
at Arkansas	0	U	-2	0-2	0-0	0-0-0	U	I	U	U	U	U		
SOUTH CAROLINA														
at Georgia														
ALABAMA														
at Mississippi State VANDERBILT														
ARKANSAS														
at Tennessee														
REESE'S CARE	ER STAT	ISTICS	(at Au	burn)										
			То	tal	3-P	oint	F-Throw	ıs		Reboun	ds		5	Scoring
Season	gp-gs	min/avg	fg-f	ga po	t fg-f	ga pct	ft-fta	pct	off		tot avg	a pf	fo ast to blk stl	pts avg
				-		-						-		

4-17 .235 4-17 .235

7-22 .318 7-22 .318

2020-21

TOTAL

9-0

9-0

94/10.4

94/10.4

6 6

8 8 0.9 0.9 5 5 0 0

35 35

0 0

2 2

2 2

6-6 1.000

6-6 1.000



Keya PATTON



Junior • Guard • 5-6 Indianapolis, Ind.

Cathedral HS | Wabash Valley College (III.)

															1				
Made first Auburn						ason-high 27	minutes									ON/CAREEF	R HIGHS		
 Scored 14 points of 															Point				
Scored 6 points, ha															14	vs. Gardner	-Webb		12/1/20
Signed with Auburn															Rebo				44 /25 /20
 Two-time NJCAA A Scored over 1,000 p 										مممال					5	vs. USC Up	state		11/25/20
Averaged 20.8 poin											double				Assis		T		4/20/24
Led Wabash Valley										u inpie	ucubic				2 Dia ala	2x; last vs.	I exas Ab	JM	1/28/21
Scored over 1,700 p										n all-sta	ate seleo	ction			Block	5			
															Steal	-			
<u>Opponent</u>	Start	Min.	FG-A	3PT	-A	FT-A	0-D-T	PF	Ast.	T	0	Blk.	St.	Pts.	2	2x; last at H	louston		12/5/20
USC UPSTATE		18	2-6	1-2	2	1-2	2-3-5	0	1	1		0	2	6	Field				.2, 3, 20
SAMFORD		20	3-9	3-7	7	0-0	0-1-1	2	0	1		0	0	9	5	vs. Gardner	-Webb		12/1/20
GARDNER-WEBB		16	5-9	0-2	2	4-6	1-0-1	0	2	C)	0	1	14		Goal Attemp			, .,
at Houston		22	2-10	0-2	2	2-2	1-0-1	2	1	2	2	0	2	6	10	at Houston			12/5/20
SOUTH ALABAMA							DNP									nt Field Goal			, _,
STEPHEN F. AUSTIN		11	0-2	0-0	D	0-0	0-2-2	1	0	C)	0	0	0	3	vs. Samfor			11/28/20
NORTH FLORIDA		3	0-0	0-0		0-0	0-0-0	1	0	2		0	0	0		nt FG Attem			, ., .
BELMONT		10	0-1	0-		0-0	0-0-0	1	1	2		0	0	0	7	2x; last vs.		М	1/28/21
at LSU		24	1-4	1-3		0-0	1-1-2	3	0	2		0	1	3	Free	Throws			, -,
GEORGIA	*	27	3-9	0-1		6-7	2-1-3	1	0	2		0	1	12	6	vs. Georgia			1/3/21
at Ole Miss	*	28	2-6	2-4		0-0	0-2-2	2	1	2		0	0	6	Free	Throw Attern	pts		
at Florida		20	20	2 -	т	00	DNP	L		2	•	0	U	U	7	vs. Georgia			1/3/21
KENTUCKY							DNP												
at Alabama							DNP												
TEXAS A&M	*	30	1-8	0-3	7	3-3	DNP 0-1-1	0	2	C	h	0	0	5					
at Arkansas		50	1-0	U	/	5-5	0-1-1	U	Z	L	J	U	U	D					
SOUTH CAROLINA																			
at Georgia ALABAMA																			
at Mississippi State																			
VANDERBILT																			
ARKANSAS																			
at Tennessee																			
															1				
															1				
	0550	CTAT		(_+ Ak															
PATTON'S CA	KEEK	JIAII	51165	ut Aub	urn)										1				
				Total		3-Poir	nt	F-Throw	s		Rebou	Inds						Scorii	ng
Season	gp-gs	min/	avg	fg-fga	pct	fg-fga	pct	ft-fta	pct	off	def	tot	avg	pf fo	ast	to blk	stl		avg
2020-21	11-3	232/2		19-64	.297	7-29		16-20	.800	7	11	18	1.6	13 0		14 0	7	61	5.5
TOTAL	11-3	232/2		19-64	.297	7-29		16-20	.800	7	11	18	1.6	13 0		14 0		61	
'																			

SEASON HIGHS Points

Rebounds

11 vs. South Alabama

5 at Florida Assists 12/13/20

1/17/21



Sania WELLS



			_								
1 de la	1 h	Soph	nomore •	Guard •	5-7						
7		Moss	s Point, N	Aiss.							
H		East	Central I	HS							
Career-high 11 points Scored 7 points in se Played in 25 games Averaged 1.6 points, Scored season-high Ranked as No. 27 po USA Today All-Miss Averaged 27 points,	eason-opener vs as a freshman, a , 0.8 rebounds, 0 8 points at Miss pint guard natior issippi Team as	. USC Upsta averaging 8. D.5 assists ir sissippi Stat nally out of I HS senior	ate (11/25) 6 minutes/ga 1 2019-20 te (1/30/20) in high school by	me return to he	r home state;		ı 21 minute	es off the	bench		
Opponent	Start Min.	FG-A	3PT-A	FT-A	0-D-T	PF	Ast.	TO	Blk.	St.	Pts.
JSC UPSTATE	12	3-6	1-3	0-0	0-0-0	0	1	0	0	0	7
SAMFORD	3	0-0	0-0	0-0	0-0-0	0	0	0	0	0	0
ARDNER-WEBB	14	0-2	0-1	2-2	0-1-1	3	2	2	0	1	2
at Houston	16	0-5	0-1	0-0	1-0-1	1	0	0	0	0	0
SOUTH ALABAMA	25	3-10	3-6	2-4	1-0-1	0	2	2	0	0	11
STEPHEN F. AUSTIN	19	1-6	0-3	2-4	0-0-0	3	0	1	0	1	4
NORTH FLORIDA	13	2-5	2-4	0-0	0-0-0	1	2	0	0	0	6
BELMONT	23	2-7	1-3	3-4	0-0-0	0	1	2	0	0	8
at LSU	* 16	0-5	0-3	0-0	0-2-2	2	1	2	0	1	0
GEORGIA	10	0-1	0-0	0-0	0-0-0	0	0	1	0	0	0
at Ole Miss	11	1-4	0-0	2-2	0-0-0	0	1	0	0	1	4
at Florida	26	2-11	0-2	1-2	2-3-5	1	0	2	0	1	5
KENTUCKY	13	0-4	0-2	0-0	0-0-0	0	0	1	0	0	0
it Alabama	9	0-4	0-1	0-0	0-2-2	1	0	1	0	0	0
TEXAS A&M	4	0-1	0-1	0-0	0-0-0	1	0	0	0	0	0
it Arkansas											
SOUTH CAROLINA											
at Georgia											
ALABAMA											
at Mississippi State											
VANDERBILT											

2 2x; last vs. South Alabama 12/ Blocks	/13/20
C 1	
Steals 1 5x; last at Florida 1	/17/21
Field Goals	, ., , 21
3 2x; last vs. South Alabama 12/	/13/20
Field Goal Attempts	
11 at Florida 1 3-Point Field Goals	/17/21
	/13/20
3-Point FG Attempts	15/20
	/13/20
Free Throws	
	20/20
Free Throw Attempts 4 3x; last vs. Belmont 12/	20/20
· · · ·	20/20
CAREER HIGHS	
Points 11 vs. South Alabama 12/	/13/20
Rebounds	13/20
	/17/21
Assists	
	/29/19
Blocks	
Steals	
	/12/20
Field Goals	
3 3x; last vs. South Alabama 12/	/12/20
	13/20
Field Goal Attempts	
11 at Florida 1	/17/21
11 at Florida 1 3-Point Field Goals	/17/21
11at Florida13-Point Field Goals3vs. South Alabama12/	
11 at Florida 1 3-Point Field Goals 3 vs. South Alabama 12/ 3-Point FG Attempts	/17/21
11 at Florida 1 3-Point Field Goals 3 vs. South Alabama 12/ 3-Point FG Attempts	/17/21 /13/20
11at Florida13-Point Field Goals12/3vs. South Alabama12/3-Point FG Attempts12/6vs. South Alabama12/Free Throws12/3vs. Belmont12/	/17/21 /13/20
11at Florida13-Point Field Goals12/3vs. South Alabama12/3-Point FG Attempts6vs. South Alabama12/Free Throws3vs. Belmont12/Free Throw Attempts12/	/17/21 (13/20 (13/20 20/20
11at Florida13-Point Field Goals12/3-Point FG Attempts12/6vs. South Alabama12/Free Throws12/3vs. Belmont12/Free Throw Attempts12/	/17/21 /13/20 /13/20

WELLS' CAREER STATISTICS

ARKANSAS at Tennessee

			Total		3-Point		F-Throw	s		Rebo	unds								Scori	ng
Season	gp-gs	min/avg	fg-fga	pct	fg-fga	pct	ft-fta	pct	off	def	tot	avg	pf	fo	ast	to	blk	stl	pts	avg
2019-20	25-0	214/8.6	14-47	.298	3-17	.176	10-14	.714	5	15	20	0.8	26	0	13	17	0	5	41	1.6
2020-21	15-1	210/14.0	14-71	.197	7-30	.233	12-18	.667	4	8	12	0.8	13	0	10	14	0	5	47	3.1
TOTAL	40-1	424/10.6	28-118	.237	10-47	.213	22-32	.688	9	23	32	0.8	39	0	23	31	0	10	88	2.2



Annie HUGHES



SEASON HIGHS

vs. North Florida

vs. North Florida

8x; last at Alabama

2x; last at Alabama

12/17/20

12/17/20

1/24/21

1/24/21

12/17/20

12/17/20

12/17/20

12/17/20

12/17/20

12/1/20

11/28/20

12/17/20

12/17/20

11/6/19

1/24/21

12/17/20

12/17/20

12/17/20

12/17/20

12/17/20

12/1/20

11/29/19

Points

Rebounds

Assists

Blocks

17

7

1

Sophomore • Guard • 5-9 Dutton, Ala.

Pisgah HS

DIIDI

Career-high 17 points, 7 rebounds, 3 steals in win over North Florida (12/17)

• Season-high 11 points, career-high three 3-pointers in win over South Alabama (12/13)

• Scored 6 points in first five minutes vs. Gardner-Webb (12/1); also added 4 rebounds, 1 assists, 1 steal

• Appeared in all 29 games as a freshman, earning 7 starts

• Averaged 3.6 points, 1.3 rebounds, 0.7 assists, 0.5 steals while playing 16.8 minutes/game

• Shot 45.2% from the field (42-93) and 34.2% (13-38) from 3-point range as a freshman

• Earned start in first collegiate game vs. Wofford (11/6/19); scored 10 points along with 4 assists and 3 steals

• 2019 Alabama Miss Basketball, first to attend Auburn since Whitney Boddie in 2005

• Averaged 21.4 points, 7.0 rebounds, 4.2 assists, 3.5 steals as HS senior; led Pisgah HS to back-to-back state titles in '18 and '19

													Ctable
Opponent	Start	Min.	FG-A	3PT-A	FT-A	0-D-T	PF	Ast.	TO	Blk.	St.	Pts.	Steals 3 vs. North Florida
USC UPSTATE	*	10	0-1	0-0	0-0	1-0-1	0	0	0	0	0	0	Field Goals
SAMFORD	*	21	2-7	0-3	1-3	1-0-1	2	1	1	0	1	5	7 vs. North Florida
GARDNER-WEBB	*	20	2-4	0-0	2-2	1-3-4	1	1	1	0	1	6	Field Goal Attempts
at Houston		13	0-0	0-0	0-0	1-2-3	0	1	1	0	0	0	16 vs. North Florida
SOUTH ALABAMA	*	32	4-8	3-5	0-0	0-3-3	3	0	0	0	2	11	3-Point Field Goals
STEPHEN F. AUSTIN	*	25	2-4	0-2	1-2	3-0-3	2	0	0	0	2	5	3 2x; last vs. North Florida
NORTH FLORIDA	*	31	7-16	3-8	0-0	4-3-7	3	1	1	0	3	17	3-Point FG Attempts
BELMONT	*	25	3-6	1-2	0-0	2-2-4	2	1	3	1	1	7	8 vs. North Florida
at LSU		6	1-1	0-0	0-0	0-0-0	0	0	2	0	0	2	Free Throws
GEORGIA		23	1-2	0-0	1-2	0-3-3	1	0	3	0	1	3	2 vs. Gardner-Webb
at Ole Miss		12	0-0	0-0	0-0	0-1-1	0	1	1	0	2	0	Free Throw Attempts
at Florida	*	30	2-10	1-5	1-2	1-2-3	1	1	0	0	1	6	3 vs. Samford
KENTUCKY	*	17	1-2	0-1	1-1	0-0-0	1	0	0	0	1	3	CAREER HIGHS
at Alabama	*	18	0-0	0-0	0-0	2-1-3	0	1	1	1	0	0	Points
TEXAS A&M		2	0-1	0-1	0-0	0-0-0	1	0	1	0	0	0	17 vs. North Florida
at Arkansas													Rebounds
SOUTH CAROLINA													7 2x; last vs. North Florida
at Georgia													Assists
ALABAMA													4 vs. Wofford
at Mississippi State													Blocks 1 2x: last at Alabama
VANDERBILT													1 2x; last at Alabama Steals
ARKANSAS													3 2x: last vs. North Florida
at Tennessee													Field Goals
													7 vs. North Florida
													Field Goal Attempts
													16 vs. North Florida
													3-Point Field Goals
													3 2x; last vs. North Florida
													3-Point FG Attempts
													8 vs. North Florida
													Free Throws
													2 2x; last vs. Gardner-Webb
													Free Throw Attempts
													4 vs. Middle Tennessee
HUGHES' CARI	EER S	STATIS	STICS										

Total 3-Point F-Throws Rebounds Scoring fg-fga fg-fga ft-fta off def blk Season min/avg pct pct pct tot avg pf fo ast to stl pts avg gp-gs 2019-20 29-7 491/16.9 42-93 .452 13-38 .342 6-13 .462 20 17 37 1.3 29 0 19 21 0 14 103 3.6 2020-21 15-10 282/18.8 25-62 .403 8-27 .296 7-12 .583 16 20 36 2.4 17 0 8 15 2 15 65 4.3 2 29 TOTAL 44-17 773/17.6 67-155 .432 21-65 .323 13-25 .520 36 37 73 1.7 46 0 27 36 168 3.8



Riley DONAHUE



Freshman • Guard • 5-10

Atlanta, Ga.

Marist School

 Hit first collegiate s Made collegiate det Joined Auburn as a Was a GHSA first-to 	out with o walk-on i	one min n sumn	ute of actioner of 2020	on vs. US	SC Upsta	. Gardner-V ate (11/25)	/ebb (12/1)									Points	vs. Gar Inds s				12/1/20
															_	Steals					
Opponent USC UPSTATE	Start		FG-A	3PT		FT-A	<u>0-D-T</u>	PF	Ast. 0	тс 0		Blk. 0	St. O	Pts.		Dictais					
SAMFORD		1	0-0	0-	U	0-0	0-0-0 DNP	0	U	U		U	U	0		Field C					
GARDNER-WEBB		2	1-1	1-	1	0-0	0-0-0	0	0	1		0	0	3			vs. Gar				12/1/20
at Houston		Z	1-1	1-	1	0-0	DNP	U	U	I		U	U	2		Field C					
SOUTH ALABAMA		1	0-0	0-	n	0-0	0-0-0	1	0	0		0	0	0			vs. Gar		Nebb		12/1/20
STEPHEN F. AUSTIN		I	0-0	0-	U	0-0	DNP	I	U	U		U	U	U		3-Poir					
NORTH FLORIDA							DNP										vs. Gar				12/1/20
BELMONT							DNP										it FG At				42/4/20
at LSU							DNP									1 Free T	vs. Gar	raner-\	/vedd		12/1/20
GEORGIA							DNP									Free I	rirows				
at Ole Miss							DNP									Free T	hrow A	ttomn	tc		
at Florida							DNP									I ICC I		ttemp			
KENTUCKY							DNP														
at Alabama							DNP														
TEXAS A&M							DNP														
at Arkansas							DIVI														
SOUTH CAROLINA																					
at Georgia																					
ALABAMA																					
at Mississippi State																					
VANDERBILT																					
ARKANSAS																					
at Tennessee																					
at rennessee																					
DONAHUE'S C	AREE	R STA	TISTICS	5																	
				Total		3-Po		F-Throws	s		Rebou	unds								Scori	-
-	gp-gs	min/		fg-fga	pct	fg-fg		ft-fta	pct	off	def	tot	avg	pf	fo	ast	to	blk	stl		avg
2020-21	3-0		/0.7		1.000		1 1.000	0-0	.000	0	0	0	0.0	1	0	0	1	0	0		1.0
TOTAL	3-0	2	/0.7	1-1	1.000	1-	1 1.000	0-0	.000	0	0	0	0.0	1	0	0	1	0	0	3	1.0



Aicha COULIBALY



Freshman • Guard/Forward • 6-0

Mali

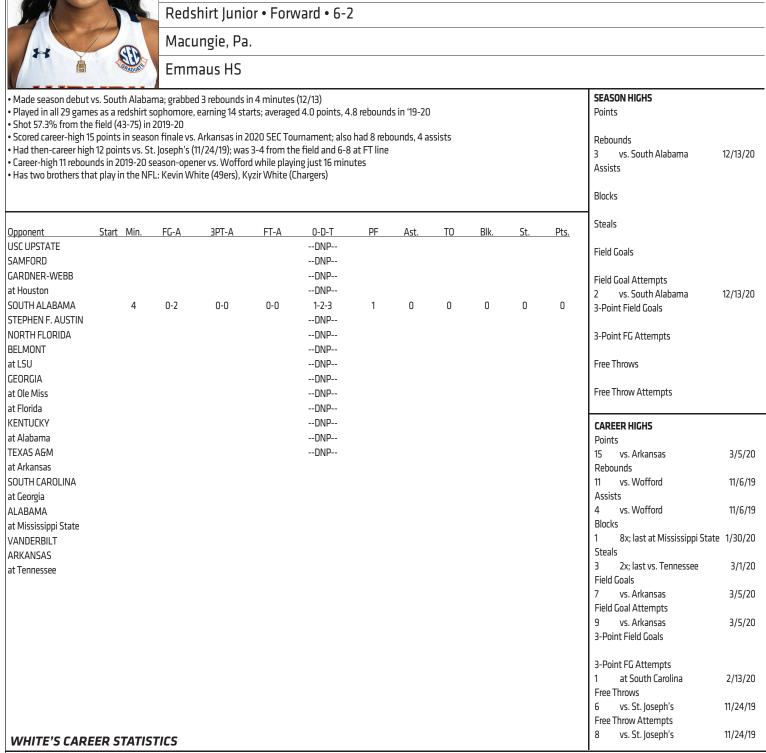
IMG Academy (Fla.)

				11 E 1			4)								CE A				
Led Auburn with sea Scored 10 points alo							1)								Point	ON/CAREER	HIUHS		
 Scored 10 points alo Earned start in first 							4 noints 6 :	ehounds 7 :	assiste						12	at LSU			12/31/20
 Played for Mali's nat 										ıt chamı	pionsh	ip				unds			12/31/20
 Named tournament 	MVP af	ter scori	ng 21.8 poi	nts/game	in that							'			6	vs. Gardner-'	Wehh		12/1/20
• Played high school b	asketba	ll at IM0	5 Academy	in Florida											Assis				, ., 20
 Is Auburn's third wo 	men's b	asketba	II player fro	om Africa,	along w	ith Crispir	ia Correia (C	ape Verde, 2	001-03)	and Kha	ady Die	ng (Sene	egal, 201	3-17)	2	2x; last at Ho	ouston		12/5/20
															Block	,			
															2	at Florida			1/17/21
Opponent	Start	Min	FG-A	3PT-	Δ	FT-A	0-D-T	PF	Ast.	тс	ו	Blk.	St.	Pts.	Steal				
USC UPSTATE	×	19	2-8	0-2		0-0	1-5-6	2	Ast. 2	2		<u>ык.</u> 1	<u> </u>	4	2	vs. Georgia			1/2/21
SAMFORD	*	15	2-6	0-2		0-0	2-2-4	1	2 1	0		0	0	4		Goals			47 /24 /2 -
GARDNER-WEBB	*	22	2-5 4-7	0-2		2-6	2-2-4 3-3-6	1	0	1		0	0	4 10	4 Field	2x; last at LS			12/31/20
at Houston	*	12	0-2	0-0		0-2	1-2-3	3	2	1		1	0	0		Goal Attempt			17/21/20
SOUTH ALABAMA		· -	52	50			DNP		2	1		•	5	0	8 3-Doi	2x; last at LS int Field Goals			12/31/20
STEPHEN F. AUSTIN		19	2-5	0-2		0-1	DNP 0-4-4	1	1	2		1	1	4	3-PO	at LSU			17/21/20
NORTH FLORIDA		9	0-3	0-2		2-2	1-1-2	0	0	0		0	0	2	1 3_Do	at LSU int FG Attemp	ts		12/31/20
BELMONT		8	1-4	0-0		0-0	1-0-1	1	0	0		0	0	2	3-P0	at LSU			12/31/20
at LSU		24	1-4 4-8	1-3		3-4	2-3-5	1	0	1		0	0	12		Throws			, 31/20
GEORGIA		24	3-7	0-1		0-1	0-2-2	2	0	1		1	2	6	3	at LSU			12/31/20
at Ole Miss		15	2-6	0-0		0-0	1-1-2	1	1	1		0	0	4		Throw Attemp	ts		, - , =•
at Florida		16	0-1	0-1		0-0	1-0-1	0	0	2		2	1	0	6	vs. Gardner-'			12/1/20
KENTUCKY		17	3-4	0-0		1-2	2-2-4	2	1	1		0	0	7					
at Alabama		13	0-2	0-1		0-0	0-3-3	3	0	2		0	0	0					
TEXAS A&M		24	3-6	0-2		0-0	1-2-3	2	1	1		0	1	6					
at Arkansas				52				-		,		-		-					
SOUTH CAROLINA																			
at Georgia																			
ALABAMA																			
at Mississippi State																			
VANDERBILT																			
ARKANSAS																			
at Tennessee																			
COULIBALY'S	CARE	ER ST	ATISTIC	.5															
				Total		3-Po	int	F-Throw	s		Rebo	unds						Scori	ng
Season	gp-gs	min	avg	fg-fga	pct	fg-fg	a pct	ft-fta	pct	off	def	tot	avg	pf f	o ast	to blk	stl	pts	avg
2020-21	14-4	236/1		26-68	.382	1-1		8-18	.444	16	30	46	3.3		09	15 6	6	61	4.4
TOTAL	14-4	236/1		26-68	.382	1-1		8-18	.444	16	30	46	3.3		09	15 6	6	61	4.4









Total 3-Point **F-Throws** Rebounds Scoring ft-fta Season min/avg fg-fga fg-fga off def tot fo blk stl pts avg gp-gs pct pct pct avg pf ast to 2018-19 29-0 199/6.9 15-39 9 .385 0-0 .000 8-14 .571 23 28 51 1.8 27 0 10 1 2 38 1.3 2019-20 29-14 532/18.3 43-75 .573 0-1 .000 29-56 .518 47 93 140 4.8 63 0 21 36 10 24 115 4.0 2020-21 1-0 .000 0-0 .000 0-0 2 3 3.0 0 0 0.0 4/4.0 0-2 .000 1 1 0 0 0 0 TOTAL 59-14 735/12.5 58-116 .500 0-1 .000 37-70 .529 71 123 194 3.3 91 0 30 46 11 26 153 2.6



Romi LEVY



Freshman • Forward • 6-2

Herzliya, Israel

Hof Hasharon HS

• Had career-high 7 a																	DN/CAREE	R HIGHS		
Made second start				pounds an	d 5 stea	ls along with	n 8 points	(12/31)								Points				4 /7 /24
 Career-high 6 steals Career-high 12 poin 				win over	North El	orida (12/17)										13	at Ole Mis	i		1/7/21
• Had 8 points, seaso								Alahama (12/	13)							Rebou				40 /04 /00
 Made collegiate del 																11	at LSU			12/31/20
• Competed in 2018 l								,								Assist				1/21/21
 Helped lead team t 							nd 13 poin [.]	ts vs. Albania	1							7 Dia alu	vs. Kentuc	ку		1/21/21
 Completed mandat 	tory natio	nal serv	ice in Israe	el before e	nrolling	at Auburn										Blocks		1		12/5/20
																2 Steals	2x; last at	TOUSLON		12/5/20
<u>Opponent</u>	Start		FG-A	3PT-		FT-A	0-D-T	PF	Ast.	T		Blk.	St.	Pts.		6	vs. Georgia			1/2/21
USC UPSTATE		19	3-5	2-4		0-2	0-3-3	0	2	0		0	2	8		Field (., _,
SAMFORD		26	2-5	1-3		1-2	1-2-3	2	1	2		0	3	6		6	at Ole Mis	;		1/7/21
GARDNER-WEBB		17	4-6	1-1		0-2	0-2-2	1	1	2		2	2	9			Joal Attem			.,.,=.
at Houston	*	15	0-2	0-1		0-0	0-1-1	2	0	2		2	0	0		12	at LSU			12/31/20
SOUTH ALABAMA		24	3-6	0-2		2-2	4-3-7	1	3	2		0	3	8			t Field Goa	s		1-1-
STEPHEN F. AUSTIN		16	0-1	0-0)	0-0	0-1-1	2	1	1		1	1	0		2	vs. USC Up			11/25/20
NORTH FLORIDA		19	5-11	2-4	Ļ	0-0	2-3-5	2	1	1		0	1	12			t FG Atter			
BELMONT		14	1-4	0-2		0-0	2-1-3	2	0	2		0	1	2		5	at Ole Mis			1/7/21
at LSU	*	31	4-12	0-2		0-0	4-7-11	2	2	5		1	5	8		Free T	hrows			
GEORGIA	*	34	0-7	0-4	ļ	0-0	0-3-3	2	0	2		0	6	0		2	2x; last vs.	North Fl	orida	12/17/20
at Ole Miss	*	33	6-10	1-5		0-0	0-4-4	3	2	0		0	2	13		Free T	hrow Atten	npts		
at Florida	*	24	1-10	0-6	5	0-0	0-3-3	1	1	0		0	0	2		2	4x; last vs.	South A	labama	12/13/20
KENTUCKY	*	23	2-6	1-2		0-2	1-3-4	1	7	1		0	1	5						
at Alabama	*	25	4-7	0-1		0-0	2-1-3	1	1	1		0	1	8						
TEXAS A&M	*	16	2-6	2-5		0-0	1-3-4	4	2	0		0	0	6						
at Arkansas																				
SOUTH CAROLINA																				
at Georgia																				
ALABAMA																				
at Mississippi State																				
VANDERBILT																				
ARKANSAS																				
at Tennessee																				
LEVY'S CARE	ER STA	TIST	ICS																	
				Total		3-Poin	t	F-Throws	s		Rebou	unds							Scor	ing
Season	gp-gs	min/	avg	fg-fga	pct	fg-fga	pct	ft-fta	pct	off	def	tot	avg	pf	fo	ast	to bl	stl	pts	avg
2020-21	15-8	330/2		37-98	.378	10-42	.238	3-10	.300	17	40	57	3.8	26	0	24	21 6	-	87	
TOTAL	15-8	330/2	2.0	37-98	.378	10-42	.238	3-10	.300	17	40	57	3.8	26	0	24	21 6	28	87	5.8

SEASON/CAREER HIGHS

vs. Samford

vs. USC Upstate

vs. North Florida

2x; last vs. North Florida

11/28/20

11/25/20

12/17/20

12/17/20

12/17/20

11/28/20

12/13/20

11/28/20

11/28/20

12/13/20

12/13/20

Scoring pts avg

> 38 2.9

38

2.9

11

11

2

2

29

Points

Rebounds

Assists

Blocks

12

5

5

1



2020-21

TOTAL

13-8

13-8

205/15.8

205/15.8

12-26

12-26

.462

.462

1-3

1-3

.333

.333

13-17

13-17

.765

.765

2 13

2

13

15

15

1.2 10

1.2

10

0 21 29

0 21

Kira LOWERY



Memphis, Tenn. Southwind HS | Dyersburg State CC (Tenn.) • Led Auburn with career-high 5 assists, 3 steals in win over North Florida (12/17) Scored 12 points with team-best 4 assists, hit clutch free throws in win over Samford (11/28) • Earned start in first Division I game vs. USC Upstate (11/25); finished with 4 points, 5 rebounds, 4 assists in team-best 24 minutes • Was a third-team NJCAA All-American in 2020 at Dyersburg State CC in Tennessee • Ranked third nationally in scoring with 23.3 points/game; second in the nation in steals with 4.0 points/game

Led DSCC to a 24-8 record and 3rd-place finish in Tennessee Community College Athletic Association; named TCCAA's top offensive player

• Played high school ball at Southwind High School in Memphis; scored over 1,000 career points

Junior • Guard • 5-6

														, iast vs. i	
<u>Opponent</u>	Start	Min.	FG-A	3PT-A	FT-A	0-D-T	PF	Ast.	TO	Blk.	St.	Pts.	Steals 3 vs	. North Flo	nrida
USC UPSTATE	*	24	1-2	0-0	2-2	0-5-5	0	4	4	0	0	4	Field Goa		Jilua
SAMFORD	*	24	4-6	1-2	3-4	0-0-0	0	4	1	0	2	12		. Samford	
GARDNER-WEBB	*	19	1-4	0-0	1-1	1-0-1	0	0	1	0	0	3		al Attempt	
at Houston	*	21	1-3	0-1	0-0	0-1-1	0	0	3	0	1	2		South Al	
SOUTH ALABAMA	*	28	3-7	0-0	4-5	1-1-2	1	0	2	0	2	10	3-Point F	Field Goals	
STEPHEN F. AUSTIN	*	20	1-2	0-0	0-0	0-1-1	4	1	4	1	2	2	1 vs	. Samford	
NORTH FLORIDA	*	18	0-0	0-0	2-2	0-0-0	0	5	3	1	3	2	3-Point F	G Attemp	its
BELMONT	*	15	0-0	0-0	0-0	0-1-1	2	3	4	0	0	0	2 vs	. Samford	
at LSU		2	0-0	0-0	0-0	0-0-0	0	0	2	0	0	0	Free Thro		
GEORGIA		13	1-1	0-0	1-3	0-1-1	0	1	5	0	0	3		. South Al	
at Ole Miss		12	0-1	0-0	0-0	0-1-1	2	1	0	0	0	0		ow Attemp	
at Florida						DNP							5 VS	. South Al	abama
KENTUCKY						DNP									
at Alabama		5	0-0	0-0	0-0	0-1-1	1	1	1	0	1	0			
TEXAS A&M		5	0-0	0-0	0-0	0-1-1	0	1	0	0	0	0			
at Arkansas															
SOUTH CAROLINA															
at Georgia															
ALABAMA															
at Mississippi State															
VANDERBILT															
ARKANSAS															
at Tennessee															
LOWERY'S CA	REER	STAT	ISTICS	(at Aubur	n)										
				Total	3-P	oint	F-Throw	s	Re	bounds					
Season	gp-gs	min	/avo	fg-fga po			ft-fta	pct	off de		avg	pf fo	ast	to blk	stl
	37 30			.giga pt	- <u> </u> -	<u>an hori</u>					~ 9	P1 10			34

21 NCAA Tournaments • 3 Final Fours • 5 SEC Titles • 4 SEC Tournament Titles



ala JORDAN



Redshirt Sophomore • Forward • 6-2

Philadelphia, Pa.

IMG Academy (Fla.) | West Virginia

 Made first career st Led Auburn with 4 a 			• •	• ·	5			bounds, 2	assists				SEASON HIGHS Points
Tied for team lead v								on 3-pointe	ers				16 vs. USC Upstate 11/25/20
• Sat out 2019-20 sea	ason per	NCAA ri	ules after tra	ansferring to A	Auburn from	West Virginia	in the 2019	offseasor	1				Rebounds
Appeared in 25 gam					points and 1.4	4 rebounds wh	ile playing	6.4 minut	es/game				8 vs. North Florida 12/17/20
• Had season-high 6													Assists
 Rated No. 14 wing in Graduated from IMI 						thom to two (titlec					4 vs. Gardner-Webb 12/1/20
	u Alduei	ny; also	i hiaken ar 2	L. FIdIILIS (Ud.) no, leauling			e unes					Blocks
													3 vs. South Alabama 12/13/20
Opponent	Start	Min	FG-A	3PT-A	FT-A	0-D-T	PF	Ast.	TO	Blk.	St.	Pts.	Steals
USC UPSTATE	Start	20	5-9	4-6	2-2	3-0-3	0	0	2	0	1	16	2 at Houston 12/5/20
SAMFORD		13	3-4	1-2	1-2	2-2-4	3	0	1	1	0	8	Field Goals
GARDNER-WEBB		23	5-10	0-4	1-1	1-4-5	4	4	0	1	1	11	5 2x; last vs. Gardner-Webb 12/1/20
at Houston		26	4-11	0-4	5-5	2-3-5	5	1	3	1	2	13	Field Goal Attempts
SOUTH ALABAMA	*	24	2-8	1-6	1-2	1-4-5	4	2	4	3	0	6	14 vs. Georgia 1/2/21 3-Point Field Goals
STEPHEN F. AUSTIN	*	12	3-8	1-2	1-1	1-1-2	0	0	0	0	0	8	4 vs. USC Upstate 11/25/20
NORTH FLORIDA	*	20	3-10	2-4	2-4	2-6-8	3	0	1	2	1	11	3-Point FG Attempts
BELMONT	*	14	0-5	0-2	0-0	2-1-3	1	0	3	0	1	0	6 2x; last vs. South Alabama 12/13/20
at LSU	*	20	1-10	0-5	1-2	1-3-4	3	0	1	1	0	3	Free Throws
GEORGIA	*	18	4-14	1-5	0-1	1-0-1	3	0	3	1	0	9	5 at Houston 12/5/20
at Ole Miss	*	27	2-5	0-3	0-2	1-3-4	3	1	1	0	0	4	Free Throw Attempts
at Florida		7	0-2	0-1	0-0	0-1-1	1	0	1	0	0	0	5 at Houston 12/5/20
KENTUCKY		12	4-9	3-5	0-0	0-1-1	1	0	0	0	0	11	CAREER HIGHS (incl. 18-19 at WVU)
at Alabama		13	3-6	2-3	0-0	0-2-2	2	3	3	1	1	8	Points
TEXAS A&M		4	0-2	0-1	0-0	0-0-0	2	0	0	0	0	0	16 vs. USC Upstate 11/25/20
at Arkansas													Rebounds
SOUTH CAROLINA													8 vs. North Florida 12/17/20
at Georgia													Assists
ALABAMA													4 vs. Gardner-Webb 12/1/20
at Mississippi State													Blocks
VANDERBILT													3 vs. South Alabama 12/13/20
ARKANSAS													Steals
at Tennessee													2 2x; last at Houston 12/5/20
													Field Goals
													5 2x; last vs. Gardner-Webb 12/1/20
													Field Goal Attempts 14 vs. Georgia 1/2/21
													3-Point Field Goals
													4 vs. USC Upstate 11/25/20
													3-Point FG Attempts
													6 2x; last vs. South Alabama 12/13/20
													Free Throws
													5 at Houston 12/5/20
													Free Throw Attempts
IORDAN'S CA	REFR	STΔT	ISTICS										5 at Houston 12/5/20
Jon Brit S CA													<u> </u>

Total 3-Point F-Throws Rebounds Scoring ft-fta min/avg fg-fga fg-fga off def tot blk stl pts avg Season gp-gs pct pct pct avg pf fo ast to 8 7 2018-19* 27-0 163/6.0 14-40 .350 4-11 .364 11-16 .688 8 21 29 1.1 21 0 3 5 8 43 1.6 3.2 3.2 2020-21 15-7 249/16.6 39-113 .345 15-53 .283 15-22 .682 17 31 48 35 1 11 23 11 108 7.2 TOTAL 15-7 249/16.6 39-113 .345 15-53 .283 15-22 .682 17 31 48 35 1 11 23 11 7 108 7.2



Unique THOMPSON



Senior • Forward • 6-3 Theodore, Ala.

2020 AP Honorable Mention All-American

2020 All-SEC First Team

Faith Academy

Preseason All-SEC									ard Prese	ason Top	30 watc	h list	SEASON HIGHS	
• 2nd in Auburn histo • Missed first three S				,		-			nds				Points 26 at Houston	12/5/20
Leads SEC and rank	5			,				,		ınds (1,051)		Rebounds	12/ 3/ 20
• 10 double-doubles t													23 2x; last vs. Belmont	12/20/20
Had second 20-20 g													Assists	
 26 points, 23 rebour Career-high 5 steals 									J pts/21 re	ebs vs. Ala	bama)		4 at Florida	1/17/21
	, vo. Jan	noiu (ii	/20/ 8110 50		(12/15), auuc			00 (12/1)					Blocks	
													2 2x; last vs. Kentucky	1/21/21
Opponent	Start	Min.	FG-A	3PT-A	FT-A	0-D-T	PF	Ast.	то	Blk.	St.	Pts.	Steals	42 (42 (20
USC UPSTATE	*	22	7-9	0-0	2-2	4-3-7	3	0	1	0	2	16	5 2x; last vs. South Alabam Field Goals	a 12/13/20
SAMFORD	*	33	4-10	0-0	8-10	5-6-11	2	1	3	0	5	16	10 at Houston	12/5/20
GARDNER-WEBB	*	20	9-12	0-0	3-4	5-7-12	2	0	1	0	4	21	Field Goal Attempts	12/3/20
at Houston	*	32	10-18	0-0	6-7	10-13-23	3	2	7	0	2	26	18 at Houston	12/5/20
SOUTH ALABAMA	*	31	6-14	0-0	9-9	7-7-14	5	0	4	0	5	21	3-Point Field Goals	.2, 0, 20
STEPHEN F. AUSTIN	*	34	3-9	0-0	5-8	3-11-14	3	1	1	2	4	11	1 vs. Texas A&M	1/28/21
NORTH FLORIDA	*	32	8-12	0-0	3-3	8-10-18	2	3	3	0	2	19	3-Point FG Attempts	
BELMONT	*	34	9-14	0-0	2-6	9-14-23	0	1	1	0	1	20	1 vs. Texas A&M	1/28/21
at LSU						DNP							Free Throws	
GEORGIA						DNP							9 vs. South Alabama	12/13/20
at Ole Miss						DNP							Free Throw Attempts	
at Florida	*	33	6-14	0-0	2-2	7-7-14	4	4	1	1	2	14	10 vs. Samford	11/28/20
KENTUCKY	*	29	9-14	0-0	4-4	6-4-10	4	2	1	2	1	22	CAREER HIGHS	
at Alabama	*	29	5-10	0-0	0-0	2-8-10	2	0	1	0	0	10	Points	
TEXAS A&M	*	36	7-10	1-1	3-3	3-4-7	3	0	6	0	3	18	31 at TCU	12/7/19
at Arkansas													Rebounds	
SOUTH CAROLINA													23 2x; last vs. Belmont	12/20/20
at Georgia													Assists 6 vs. Arkansas	1/5/20
ALABAMA													6 vs. Arkansas Blocks	1/5/20
at Mississippi State													6 vs. Louisiana Tech	11/19/17
VANDERBILT													Steals	11/15/17
ARKANSAS													5 2x; last vs. South Alabam	a 12/13/20
at Tennessee													Field Goals	
													12 at TCU	12/7/19
													Field Goal Attempts	
													21 vs. Alabama	1/12/20
													3-Point Field Goals	
													1 vs. Texas A&M	1/28/21
													3-Point FG Attempts	
													1 vs. Texas A&M	1/28/21
													Free Throws	1/24/40
													10 at Ole Miss	1/31/19
													Free Throw Attempts 12 at Ole Miss	1/31/19
THOMPSON'S	CARE	ER S	TATISTI	<u></u>										פוקוכקו

CAREER STATISTICS

			Total		3-Point	t	F-Throw	s		Rebo	ounds								Scori	ng
Season	gp-gs	min/avg	fg-fga	pct	fg-fga	pct	ft-fta	pct	off	def	tot	avg	pf	fo	ast	to	blk	stl	pts	avg
2017-18	27-27	811/30.0	131-271	.483	0-0	.000	49-87	.563	112	115	227	8.4	63	0	28	66	21	32	311	11.5
2018-19	32-32	996/31.1	153-272	.563	0-0	.000	83-136	.610	143	187	330	10.3	71	1	35	63	20	57	389	12.2
2019-20	29-29	948/32.7	177-304	.582	0-0	.000	116-168	.690	128	203	331	11.4	63	0	51	81	12	48	470	16.2
2020-21	12-12	358/29.8	83-146	.568	1-1	1.000	47-58	.810	69	94	163	13.6	33	1	14	30	5	31	214	17.8
TOTAL	100-100	3113/31.1	544-993	.548	1-1	1.000	295-449	.657	452	599	1051	10.5	230	2	128	240	58	168	1384	13.8







27-23

13-4

13-4

40-27

731/27.1

224/17.2

224/17.2

955/23.9

2019-20*

2020-21

TOTAL

All*

91-286

19-62

19-62

110-348

.318

.306

.306

.316

34-106

7-21

7-21

41-127

.321

.333

.333

.323

Sophomore • Guard • 5-8

Rockledge, Fla.

IMG Academy | Florida A&M

P		CU		,										
Made first Auburn							- (4 - 7)						SEASON HIGHS	
Season-high 9 poir							2/17)						Points	
Matched career-hig								in Never					13 vs. Texas A&M	1/28/21
Transferred from F Named MEAC Roo										מר			Rebounds	
Scored in double-fi							d551515 111 Z/	ganies a	15 d 11251111	dII			5 at LSU	12/31/20
	iguics i/ t	inico, ini				vulu							Assists	
													5 2x; last vs. Texas A&M	1/28/21
													Blocks	
Opponent	Start	Min.	FG-A	3PT-A	FT-A	0-D-T	PF	Ast.	TO	Blk.	St.	Pts.	Steals 2 3x; last vs. Texas A&M	1/20/21
USC UPSTATE		16	1-5	0-1	2-2	3-1-4	0	5	2	0	0	4	2 3x; last vs. Texas A&M Field Goals	1/28/21
SAMFORD		11	0-1	0-0	1-2	2-0-2	0	1	1	0	0	1	5 vs. Texas A&M	1/20/21
GARDNER-WEBB		6	0-1	0-0	0-0	0-1-1	1	0	1	0	0	0	Field Goal Attempts	1/28/21
at Houston		3	0-1	0-0	0-0	0-0-0	0	0	0	0	0	0	11 vs. Texas A&M	1/20/21
SOUTH ALABAMA		5	•	00		DNP	•	Ū	Ū	Ū	Ū.	Ū.	3-Point Field Goals	1/28/21
STEPHEN F. AUSTIN		20	0-3	0-1	4-4	0-0-0	4	1	6	0	1	4		1/20/21
NORTH FLORIDA		20 17	3-6	2-4	4-4 1-2	0-0-0	4	1	0	0	2	9	3 vs. Texas A&M 3-Point FG Attempts	1/28/21
BELMONT		19	5-0 0-5	2-4 0-2	0-0	0-0-0 1-1-2	1	3	0	0	2	9 0	3-Point FG Attempts 7 vs. Texas A&M	1/20/21
at LSU	*							3	u 4	0	U 1		7 VS. Texas A&M Free Throws	1/28/21
	×	24	2-6	1-1	0-0	4-1-5	3				•	5	4 vs. SFA	12/10/20
GEORGIA	*	19	1-5	0-0	1-2	2-2-4	1	0	5	0	0	3		12/16/20
at Ole Miss	*	14	1-4	0-2	0-0	1-2-3	0	1	4	0	1	2	Free Throw Attempts	12/10/20
at Florida						DNP							4 vs. SFA	12/16/20
KENTUCKY		22	2-5	0-0	2-3	1-2-3	1	0	1	0	1	6	CAREER HIGHS (incl. 19-20 at F	AMU)
at Alabama		24	4-9	1-3	0-0	1-1-2	1	2	2	0	2	9	Points	
TEXAS A&M	*	32	5-11	3-7	0-0	0-3-3	3	5	1	0	2	13	22 at Howard	1/25/20
at Arkansas													Rebounds	
SOUTH CAROLINA													11 at S.C. State	1/18/20
at Georgia													Assists	
ALABAMA													5 3x; last vs. Texas A&M	1/28/21
at Mississippi State													Blocks	
VANDERBILT													2 at Howard	1/25/20
ARKANSAS													Steals	
at Tennessee													5 vs. Coppin State	1/13/20
													Field Goals	
													7 at Bethune-Cookman	3/5/20
													Field Goal Attempts	
													17 vs. Morgan State	1/11/20
													3-Point Field Goals	
													5 at UMES	2/17/20
													3-Point FG Attempts	
													8 at Howard	1/25/20
													Free Throws	
													8 at Howard	1/25/20
													Free Throw Attempts	
RICE'S CARE	ER STA	TISTI	CS										15 at Howard	1/25/20
				Total	3-Pc	vint	F-Throws	.	Dok	ounds	Ι		e_	oring
Same	an	m : / -										nf f.		-
Season	gp-gs			fg-fga pct	fg-fg		ft-fta	pct	off def		avg	pf fo		ts avg

63-99

11-15

11-15

74-114

.636

.733

.733

.649

41 85

15 14

15

56 99

14

126

29

29

155

4.7

2.2

2.2

3.9 80

64

16

16

1 64 142

0

0

1

19

19 30

83 172

30

6

0 10

0 10

6 53

43

279 10.3

56 4.3

335 8.4

56 4.3



Honesty SCOTT-GRAYSON



1/7/21

12/31/20

1/24/21

12/31/20

1/24/21

1/7/21

1/24/21

1/28/21

1/28/21

1/24/21

1/24/21

1/7/21

12/31/20

11/8/18

12/31/20

1/24/21

1/7/21

1/24/21

1/28/21

1/28/21

1/24/21

1/24/21



RS Sophomore • Guard • 5-8

Brick, N.J.

Paul VLHS | Baylor

Career-high 23 point				and North El	vida (17/10-1	7)							SEASON HIGHS Points	
 Scored 16 points in t 14 points, 7 rebound Scored 7 points in A 	ls, 5 stea	als in wir	n over Gardr	er-Webb (12/		/)							23 at Ole Miss Rebounds	1/
 Sat out the 2019-20 Played in 28 games 	season	under N	CAA rules a	fter transferri	5	,	9 rebounds	s, 0.9 assis	ts				9 at LSU Assists	12/3
 2018 McDonald's Al Ranked as No. 20 ov 						bl							4 2x; last at Alabama Blocks	1/2
													1 at LSU Steals	12/3
Opponent	Start	Min. 17	FG-A 3-8	3PT-A	FT-A	0-D-T	PF 0	Ast. 2	T0	Blk. O	<u>St.</u> 1	<u>Pts.</u> 7	5 2x; last at Alabama	1/24
USC UPSTATE	*			0-0	1-1	0-1-1			1				Field Goals	
SAMFORD	*	25	2-12	1-5	0-0	0-0-0	1	1	0	0	2	5	9 at Ole Miss	1/
GARDNER-WEBB	*	21	6-13	0-1	2-5	2-5-7	3	3	0	0	5	14	Field Goal Attempts	
at Houston	*	25	1-3	0-0	2-4	0-3-3	2	1	2	0	2	4	16 4x; last at Alabama	1/2
SOUTH ALABAMA	*	24	1-8	1-3	1-2	0-3-3	4	0	2	0	0	4	3-Point Field Goals	
STEPHEN F. AUSTIN	*	25	7-16	1-5	1-3	1-2-3	3	2	4	0	2	16	4 vs. Texas A&M	1/2
NORTH FLORIDA	*	31	6-15	0-2	4-5	0-2-2	3	1	3	0	3	16	3-Point FG Attempts	
BELMONT	*	31	6-13	1-4	5-7	3-1-4	2	4	5	0	3	18	8 vs. Texas A&M	1/2
at LSU	*	34	4-12	0-0	0-0	2-7-9	3	2	1	1	2	8	Free Throws	
GEORGIA	*	16	2-5	0-0	2-2	1-3-4	2	1	0	0	1	6	7 at Alabama	1/2
at Ole Miss	*	29	9-16	3-5	2-2	1-4-5	4	2	4	0	3	23	Free Throw Attempts	
at Florida	*	31	6-14	2-5	4-4	1-4-5	1	2	1	0	2	18	8 at Alabama	1/2
KENTUCKY	*	29	4-16	0-4	2-2	2-6-8	4	1	3	0	3	10	CAREER HIGHS (incl. 18-19 at	Bavlor)
at Alabama	*	34	5-16	0-4	7-8	0-3-3	1	4	1	0	5	17	Points	
TEXAS A&M	*	36	8-15	4-8	1-2	1-3-4	3	3	3	0	3	21	23 at Ole Miss	1/
at Arkansas													Rebounds	,
SOUTH CAROLINA													9 at LSU	12/3 ⁻
at Georgia													Assists	, -
ALABAMA													5 vs. St. Francis	11/3
at Mississippi State													Blocks	
VANDERBILT													1 2x; last at LSU	12/3
ARKANSAS													Steals	
at Tennessee													5 2x; last at Alabama Field Goals	1/2
													9 at Ole Miss	1/
													Field Goal Attempts 16 4x; last at Alabama	1/2
													3-Point Field Goals	
													4 vs. Texas A&M 3-Point FG Attempts	1/2
													8 vs. Texas A&M Free Throws	1/2
													7 at Alabama	1/2
													Free Throw Attempts	1/7
SCOTT-GRAYS	ON'S	CARE	ER STA	TISTICS									8 at Alabama	1/2

SCOTT-GRAYSON'S CAREER STATISTICS

			Total		3-Point		F-Throw	s		Rebo	unds								Scori	ng
Season	gp-gs	min/avg	fg-fga	pct	fg-fga	pct	ft-fta	pct	off	def	tot	avg	pf	fo	ast	to	blk	stl	pts	avg
2018-19*	29-0	193/6.7	25-51	.490	5-11	.455	19-26	.731	10	15	25	0.9	26	1	24	24	3	9	74	2.6
2020-21	15-15	407/27.1	70-182	.385	13-46	.283	34-47	.723	14	47	61	4.1	35	0	29	30	1	37	187	12.5
TOTAL	15-15	407/27.1	70-182	.385	13-46	.283	34-47	.723	14	47	61	4.1	35	0	29	30	1	37	187	12.5
All*	44-15	600/13.6	95-233	.408	18-57	.316	53-73	.726	24	62	86	2.0	61	1	53	54	4	46	261	5.9



Carsen McFADDEN



All-state selection at Lowejay HS zs a senior and two-year team capture. (10-47) and steals in a game (15), season (145) and career (145). Rebounds Also completed in track 6 field			Fairv	/iew, Tex	as									
Pared P initutes vs. South Alabama: scored first 3 collegiate points and shared team lead with 3 assists (12/13). SEASON/CAREER NICKS Made Album debury, USC Upstate (11/25); pulled down a rebound in final minute of game jained Album as a wake on in the summer of 2020 3 vs. South Alabama 1 Alls state election at Lowejny VS as a senior and two year team captain Onos high school action for bounding and a single game (15), season (140) and career (1,047) and steals in a game (15), season (140) and career (11,047) and steals in a game (15), season (140) and career (11,047) and steals in a game (15), season (140) and career (140) The a twin steer. Chaire, who also attends Aubum Steals 3 vs. South Alabama 1 apponent State Min FC-A 3PT-A FLA 0-D P Ast TO Bit vs. South Alabama 1 stress Chaire Multiple 2 0-D 0-D 0-D 0 0 0 0 0 1 Bit vs. Noth Florida 1 vs. South Alabama 1	A A	*	Love	ejoy HS										
Jained Auburn as availe-on in the summer of 2020 All states section and two-year team captain Owns high school records for rebounds in a single game (19), season (140) and career (1,047) and steals in a game (15), season (145) and career (148) Als competed in tack of Heid Has a twin sister, Claire, who also attends Auburn pporent Start Min FC-A 3PT-A FT-A 0-0-T PF Act T0 Bik St Pfs. SC UPSTATE 1 0-0 0-0 0-0 1-1 0 0 0 0 0 0 0 0 ARONE-WEBB 2 0-0 0-0 0-0 1-0-1 0 1 0 0 0 0 0 0 HAMCPAD ARONER-WEBB 2 0-0 0-0 0-0 1-0-1 0 1 0 0 0 0 0 0 HAMCPAD ARONE- NON ARONE- NON ARONE- NON UPMALABAMA 9 1-2 0-0 1-2 0-0-0 0 3 0 0 0 1 0 0 UPMALABAMA 9 1-2 0-0 0-0 0-0 0 0 1 0 0 0 0 1 0 HAMABAMA 9 1-2 0-0 0-0 0-0 0 0 1 0 0 0 0 1 0 0 HAMABAMA 9 1-2 0-0 0-0 0-0 0 0 1 0 0 0 0 1 0 0 HAMABAMA 9 1-2 0-0 0-0 0-0 0 0 0 0 0 0 1 0 0 HAMABAMA 9 1-2 0-0 0-0 0-0 0 0 0 0 0 0 0 1 0 0 HAMABAMA 9 1-2 0-0 0-0 0-0 0 0 0 0 0 0 0 0 0 0 0 0 0	Played 9 minutes vs	s. South Alaban	na; scored fii	rst 3 collegiate	points and	shared team le	ead with 3 a	ssists (12/	(13)					
All-state selection at Love(op HG sa a senior and two-year team captain Owns high school (or registrong in a single game (19), season (340) and career (1,047) and steals in a game (15), season (145) and career (145) Also completed in track & field Paboands Instruction (145) and career (1,047) and steals in a game (15), season (145) and career (145) as vs. South Alabama 1 Dipponent Start. Min. FC-A 3PT-A FT-A 0-D-T PF Ast. TO Bick. St. Pts. Dipponent Start. Min. FC-A 3PT-A FT-A 0-D-T PF Ast. TO Bick. St. Pts. AMORDR0 ONP ONP 0 0 0 0 1 1 vs. South Alabama 1 JOUTH ALABAMA 9 1.2 0-0 0 0 0 0 0 1 0 0 0 1 3-Vaint Floidia JOUTH ALABAMA 9 1.2 0-0 0-0 0 0 0 0 0 0 0 1 3-Vaint Floidia JOUTH ALABAMA 9 1.2 0-0 0-0 0 0 0 0 0 0 0 0 0 0					ebound in fir	nal minute of g	game							12/12/20
Duns. hip school records for rebounds in a single game (19), season (340) and career (1,047) and steals in a game (15), season (345) and career (418) 1 3x, last at Florida Assists Abso compredit in Acté Fried Has a twin sister, Claine, who also attends Auburn 1 0	·				am captain									12/13/20
Also completed in track 6-field Has a twin sister. Claine, who also attends Auburn <u>bipponent</u> Start Min. FG-A 3PT-A FT-A 0-0-T PF Ast. T0 Bik. St. Pts Store STATE 1 0-0 0-0 0-0 1-1 0 0 0 0 0 0 0 AMFORD	Owns high school re	cords for rebou	nds in a sing	, gle game (19), s	season (340)) and career (1,0	047) and st	eals in a g	ame (15), s	season (14	5) and cai	reer (418)		1/17/2
Joint Alabama 1 Vs. South Alabama 1 apponent Stat. Min. FG-A 3PT-A FT-A 0-D.T PE Ast. TO Bik. St. Pts. AMFORD 0-O 0-O 0-O 0 0 0 0 1 vs. South Alabama														, ,
Start Min. Fr.A. PT-A. P-D. PF Ast. TU<	nas a twin sister, ci	dife, who disu d	itterius Aubt	111										12/13/20
SCUPSTATE 1 0-0 0-0 0-1-1 0	Innonent	Start Min	FG-A	3PT-Δ	FT-Δ	0-D-T	PF	Δst	ΤΩ	Blk	St	Pts		
SAMFORD DNP DNP 1 v. South Alabama 1 v. South Alabama </td <td></td> <td>12/17/20</td>														12/17/20
AADURE-WEBB 2 0-0 0-0 1-01 0 1 0 0 0 0 1 2 ws.South Alabama 1 2 ws.South Alabama 1 2 ws.South Alabama 1 3-Point Field Coal Attempts 2 ws.South Alabama 1 3-Point FG 3-Poi														12/13/20
at Houston ONP 2 vs. South Alabama 1 SOUTH ALABAMA 9 1-2 0-0 0 3 0 0 0 3 -Doint Field Gals 1 SOUTH ALABAMA 2 0-1 0-0 0-0 0 0 0 0 1 0 3-Point Field Gals 3 -Doint Field Gals 1 vs. South Alabama 1 vs. South Alabama 1 vs. South Alabama 1 -Doint Field Gals 1 vs. South Alabama 1 -Doint Field Gals 2 vs. South Alabama 1 -Doint Field Gals 1 vs. South Alabama 1 -Doint Field Gals	GARDNER-WEBB	2	0-0	0-0	0-0	1-0-1	0	1	0	0	0	0		12/13/20
STEPHEN F. AUSTIN DNP D1 0mm rule double NORTH FLORIDA 2 0-1 0-0 0-0-0 0 0 0 1 0 3-Point FG Attempts 3ELMONT DNP DNP DNP Free Throws at LSU DNP DNP Free Throws GEORGIA 4 0-0 0-0 0 0 1 0 0 1 vs. South Alabama 1 at Ole Miss DNP DNP Free Throw Attempts DNP Free Throw Attempts 1 cKENTUCKY DNP DNP DNP DNP DNP DNP at Alabama DNP DNP DNP DNP DNP	at Houston					DNP								12/13/20
NORTH FLORIDA 2 0-1 0-0 0-0-0 0 0 0 1 0 3-Point FG Attempts SELMONT DNP DNP DNP DNP Free Throws Free Throws SECRGIA 4 0-0 0-0 0-0 0 0 0 0 0 1 vs. South Alabama 1 st florida 2 0-0 0-0 0 0 0 0 0 0 0 0 1 vs. South Alabama 1 st florida 2 0-0 0-0 0-0 0 0 0 0 0 0 2 vs. South Alabama 1 st Alabama DNP DNP<		9	1-2	0-0	1-2		0	3	0	0	0	3	3-Point Field Goals	
SELMONT DNP Free Throws it LSU DNP Free Throws SEQGIA 4 0-0 0-0 0 0 1 vs. South Alabama 1 SEQUAL 2 0-0 0-0 1-0.1 0 0 0 0 2 vs. South Alabama 1 tit Florida 2 0-0 0-0 1-0.1 0 0 0 0 2 vs. South Alabama 1 tit Alabama DNP			_	_										
it LSU DNP Free Throws ZEQRGIA 4 0-0 0-0 0-0 0 0 1 vs. South Alabama 1 it Cle Miss DNP -DNP -DNP 2 vs. South Alabama 1 KENTUCKY -DNP -DNP -DNP -DNP -DNP 2 vs. South Alabama 1 tt Alabama -DNP		2	0-1	0-0	0-0		0	0	0	0	1	0	3-Point FG Attempts	
EGRGIA 4 0-0 0-0 0-0 0-0 0-0 0 0 1 0 0 1 0 0 0 1 Free Throw Attempts 2 vs. South Alabama 1 Free Throw Attempts 2 v													Even Thursday	
It Ole Miss DNP Free Throw Attempts 1t Florida 2 0-0 0-0 1-0-1 0 0 0 0 1 It Alabama DNP		4	0.0	0.0	0.0		0	0	1	0	0	0		12/13/20
CENTRAL 2 0-0 0-0 1-0-1 0		4	0-0	0-0	0-0		U	U	I	U	U	U		12/13/20
L OU		2	N-N	0-0	N-N		Ω	n	Ω	n	Ω	n	· · · ·	12/13/20
t AlabamaDNP EXAS A&MDNP t Arkansas SiOUTI CAROLINA t t Georgia LLABAMA At Mississippi State (ANDERBILT ARKANSAS t t Tennessee		L	00	0.0	00		0	0	0	0	0	0		, -, -
at Arkansas GOUTH CAROLINA At Georgia ALABAMA At Mississippi State JANDERBILT ARKANSAS At Tennessee	at Alabama													
SOUTH CAROLINA it Georgia ALABAMA it Mississippi State JANDERBILT ARKANSAS it Tennessee	EXAS A&M					DNP								
t Georgia ALABAMA t Mississippi State (ANDERBILT ARKANSAS t Tennessee	t Arkansas													
ALABAMA It Mississippi State (ANDERBILT ARKANSAS It Tennessee														
It Mississipi State (ANDERBILT RKANSAS It Tennessee	-													
VANDERBIT ARKANSAS It Tennessee														
ARKANSAS t Tennessee														
it Tennessee														
	t Termessee													
MLFAUUEN SLAREER STATISTILS	McFADDEN'S	CAREER S	TATISTIC	:5										
Total 3-Point F-Throws Rebounds Scorin					2.0	oint	E-Throw		Do	hounde			 	coring

.333 .333

1-3

1-3

2020-21

TOTAL

6-0

6-0

21/3.5

21/3.5

.000 .000

0-0

0-0

1-2 1-2

.500

.500

2 2

1

1

3 3

0.5 0.5

0 0 0 0 4 4 0 0 1 1

1

1

3 0.5 3 0.5

0.5



Morgan ROBINSON-NWAGWU



Sophomore • Guard • 5-8

Norcross, Ga.

Norcross HS

Scored career-high									51.				SEASON HIGHS	
 Missed 3 games wit Career-high 4 steals 									rida				Points	1 /17 /71
Played in all 29 gam									/game				9 at Florida Rebounds	1/17/21
 Scored season-high 								5	, <u>Sanne</u>				4 vs. USC Upstate	11/25/20
• Season-high 4 rebo	unds twi	ice, vs. C)DU (11/14) a	and vs. Alaban	na (1/12)								Assists	11/25/20
Recorded 3 rebound		,	eals at Miss	ouri (2/27)									6 at Ole Miss	1/7/21
Season-high 4 assis			FCDNUU								••••		Blocks	1///21
• Ranked as No. 28 g	uaro nat	ionally c	IY ESPIN HO	opGuriz; first-1	eam all-stai	te selection at l	NOICLOSS H	IS DY Atlar	ita journa	I-Lonstitui	.1011		1 at LSU	12/31/20
	. .												Steals	,,
<u>Opponent</u>	Start		FG-A	3PT-A	FT-A	0-D-T	PF	Ast.	TO	Blk.	St.	Pts.	4 vs. USC Upstate	11/25/20
USC UPSTATE		17	3-5	0-1	0-0	0-4-4	1	2	1	0	4	6	Field Goals	
SAMFORD		9	0-1	0-1	0-0	0-0-0	1	1	2	0	1	0	3 vs. USC Upstate	11/25/20
GARDNER-WEBB		10	1-3	0-0	0-0	0-2-2	1	2	1	0	1	2	Field Goal Attempts	
at Houston						DNP							6 at Florida	1/17/21
SOUTH ALABAMA						DNP							3-Point Field Goals	
STEPHEN F. AUSTIN						DNP	_	_			_		1 at Florida	1/17/21
NORTH FLORIDA		6	0-1	0-1	0-0	0-1-1	0	2	1	0	0	0	3-Point FG Attempts	
BELMONT		6	0-1	0-1	0-0	0-1-1	0	1	2	0	1	0	3 at Florida	1/17/21
at LSU		13	0-2	0-1	0-0	0-0-0	1	0	2	1	0	0	Free Throws	
GEORGIA		9	1-1	0-0	0-0	0-1-1	1	0	3	0	1	2	4 at Florida	1/17/21
at Ole Miss		13	0-1	0-0	2-2	0-0-0	0	6	2	0	3	2	Free Throw Attempts	
at Florida	*	31	2-6	1-3	4-5	1-2-3	2	2	6	0	1	9	5 at Florida	1/17/21
KENTUCKY	*	18	1-4	0-1	2-2	1-1-2	0	2	4	0	0	4	CAREER HIGHS	
at Alabama	*	11	0-2	0-1	0-0	0-1-1	0	1	1	0	0	0	Points	
TEXAS A&M		2	0-1	0-0	0-0	0-0-0	0	0	2	0	0	0	9 at Florida	1/17/21
at Arkansas													Rebounds	11 /25 /20
SOUTH CAROLINA													4 3x; last vs. USC Upstate	11/25/20
at Georgia													Assists 6 at Ole Miss	1 /7 /71
ALABAMA													Blocks	1/7/21
at Mississippi State													1 3x: last at LSU	12/31/20
VANDERBILT													Steals	12/31/20
ARKANSAS													4 vs. USC Upstate	11/25/20
at Tennessee													Field Goals	11/25/20
													3 2x; last vs. USC Upstate	11/25/20
													Field Goal Attempts	,,
													12 vs. Florida	1/9/20
													3-Point Field Goals	
													1 3x; last at Florida	1/17/21
													3-Point FG Attempts	
													5 vs. Florida	1/9/20
													Free Throws	
													4 at Florida	1/17/21
													Free Throw Attempts	
ROBINSON-NV		////~ 4		CTATICT	~~								5 at Florida	1/17/21
KUDINJUN-NV	VAUN	ט ז נ	AREER	JIAIIJII							1		<u> </u>	

			Total		3-Point		F-Throw	s		Rebo	unds								Scori	ng
Season	gp-gs	min/avg	fg-fga	pct	fg-fga	pct	ft-fta	pct	off	def	tot	avg	pf	fo	ast	to	blk	stl	pts	avg
2019-20	29-0	314/10.8	13-64	.203	2-10	.200	11-21	.524	13	25	38	1.3	32	1	44	46	2	19	39	1.3
2020-21	12-3	146/12.2	8-28	.286	1-10	.100	8-9	.889	2	13	15	1.3	7	0	19	27	1	12	25	2.1
TOTAL	41-3	460/11.2	21-92	.228	3-20	.150	19-30	.633	15	38	53	1.3	39	1	63	73	3	31	64	1.6

Game 1: Nov. 25, 2020 *Auburn 82, USC Upstate 4*1 Auburn Arena Auburn, Ala.

## F	: Upstate 41 • 0-1,0														
21 I	2		Total	3-Ptr		Ret	nun	1s							
21 I	Plaver		FG-FGA	FG-FGA	FT-FTA	Off	Def	Tot	PF	TP	А	то	Blk	Stl	Mir
	Marnicha Prudent	f	2-7	0-0	6-6	1		10	5	10	0	3	0	2	32
	Michaela Gibbons	f	1-5	0-1	0-0	Ô	1	1	2	2	ŏ	2	0	ő	13
01 [Deniisha Wilson	9	0-7	0-2	0-0	0	0	ó	2	õ	1	5	0	1	32
	Molly McCutcheon	9	2-7	2-6	0-0	0	0	ŏ	2	6	5	2	0	1	32
	Anda Kuzmina	g	0-2	0-1	0-0	ő	1	1	1	ŏ	2	ĩ	ő	3	1
	Dakota McCaughan	9	5-11	5-11	0-0	0	0	Ô	2	15	5	6	0	1	30
	Gift Sampson		1-2	0-0	0-0	ŏ	1	1	õ	2	õ	1	ŏ	Ô	1
	Lillian Flantos		2-5	0-0	0-0	2	3	5	2	4	ō	3	0	1	26
	Mava Timberlake		0-1	0-0	0-0	õ	1	1	3	o	ŏ	2	ő	Ô	11
	Molly Coleman		1-2	0-0	0-0	ō	1	1	0	2	ō	0	0	0	
	Team					2	4	6	5	~	0	0	0		
	Totals		14-49	7-21	6-6	5	21	26	19	41	13	25	0	9	20
31	FG %: 1-10 10.0% 2nd FG %: 0-4 0.0% FT %: 0-0 0.0% wurn 82 ● 1-0,0-0 Si	: 2-11 1-6 2-2 EC	18.2% 16.7% 100.0%	3rd: 7-15 5-7 4-4	46.7% 71.4% 100.0%		4-13 1-4 0-0	25	0.8% 5.0% 0.0%	Game	7-3	h 3	18.6% 13.3% 10.0%		Deadb lebou 0
			Total	3-Ptr			oun								
aa F	Plaver						Def '								Mi
ee 1			FG-FGA	FG-FGA	FI-FIA	Uff		100	PF	TP	A	TO	Blk	Stl	
	Unique Thompson	f	7-9	0-0	2-2	4	3	7	3	16	0	1	0	2	2
20 l		f g													22
20 U 03 A	Unique Thompson		7-9	0-0	2-2 0-0 0-0	4 1 1	3 0 5	7 1 6	3 0 2	16 0 4	0 0 2	1 0 2	0 0 1	2 0 1	2: 10 19
20 U 03 A 05 A 13 H	Unique Thompson Annie Hughes Aicha Coulibaly Kira Lowery	9	7-9 0-1 2-8 1-2	0-0 0-0 0-2 0-0	2-2 0-0 0-0 2-2	4 1 1 0	3 0 5 5	7 1 6 5	3 0 2 0	16 0 4 4	0 0 2 4	1 0 2 4	0 0 1 0	2 0 1 0	22 10 19 24
20 U 03 A 05 A 13 H	Unique Thompson Annie Hughes Aicha Coulibaly	9	7-9 0-1 2-8	0-0 0-0 0-2	2-2 0-0 0-0 2-2 1-1	4 1 1 0 0	3 0 5 5	7 1 6 5 1	3 0 2 0 0	16 0 4 4 7	0 0 2 4 2	1 0 2 4 1	0 0 1 0 0	2 0 1 0	21 10 19 24
20 U 03 A 05 A 13 H 23 H	Unique Thompson Annie Hughes Aicha Coulibaly Kira Lowery H. Scott-Grayson Alycia Reese	9 q 9	7-9 0-1 2-8 1-2 3-8 0-1	0-0 0-0 0-2 0-0 0-0 0-1	2-2 0-0 2-2 1-1 4-4	4 1 1 0 0 0	3 0 5 5 1 1	7 1 6 5 1 1	3 0 2 0 0	16 0 4 4 7 4	0 0 2 4 2 0	1 0 2 4 1 0	0 0 1 0 0 0	2 0 1 0 1 0	22 10 19 24 11
20 U 03 A 05 A 13 H 23 H 00 A 01 H	Unique Thompson Annie Hughes Aicha Coulibaly Kira Lowery H. Scott-Grayson Alycia Reese Keya Patton	9 q 9	7-9 0-1 2-8 1-2 3-8 0-1 2-6	0-0 0-0 0-2 0-0 0-0 0-1 1-2	2-2 0-0 2-2 1-1 4-4 1-2	4 1 0 0 0 2	3 0 5 5 1 1 3	7 1 6 5 1 1 5	3 0 2 0 0 1	16 0 4 4 7 4 6	0 2 4 2 0	1 0 2 4 1 0 1	0 0 1 0 0 0 0	2 0 1 0 1 0 2	22 10 19 24 11
20 U 03 / 05 / 13 H 23 H 00 / 01 H 02 S	Unique Thompson Annie Hughes Aicha Coulibaly Kira Lowery H. Scott-Grayson Alycia Reese Keya Patton Sania Wells	9 q 9	7-9 0-1 2-8 1-2 3-8 0-1 2-6 3-6	0-0 0-0 0-2 0-0 0-0 0-1 1-2 1-3	2-2 0-0 0-0 2-2 1-1 4-4 1-2 0-0	4 1 0 0 0 2 0	3 0 5 1 1 3 0	7 1 6 5 1 1 5 0	3 0 2 0 0 1 0	16 0 4 7 4 6 7	0 2 4 2 0 1	1 0 2 4 1 0 1 0	0 0 1 0 0 0 0 0	2 0 1 0 1 0 2 0	22 10 19 24 11 11
20 U 03 / 05 / 13 H 23 H 00 / 01 H 02 S 04 F	Unique Thompson Annie Hughes Aicha Coulibaly Kira Lowery H. Scott-Grayson Alycia Reese Keya Patton Sania Wells Riley Donahue	9 q 9	7-9 0-1 2-8 1-2 3-8 0-1 2-6 3-6 0-0	0-0 0-0 0-2 0-0 0-0 0-1 1-2 1-3 0-0	2-2 0-0 2-2 1-1 4-4 1-2 0-0 0-0	4 1 0 0 0 2 0 0	3 0 5 5 1 1 3 0 0	7 1 6 5 1 1 5 0 0	3 0 0 0 1 0 0 0 0	16 0 4 7 4 6 7 0	0 2 4 2 0 1 1 0	1 0 2 4 1 0 1 0 0 0	0 0 1 0 0 0 0 0 0	2 0 1 0 1 0 2 0 0	22 10 19 24 11 11 11
20 U 03 / 13 H 23 H 00 / 01 H 02 S 04 H 11 H	Unique Thompson Annie Hughes Aicha Coulibaly Kira Lowery H. Scott-Grayson Alycia Reese Keya Patton Sania Wells Riley Donahue Romi Levy	9 q 9	7-9 0-1 2-8 1-2 3-8 0-1 2-6 3-6 0-0 3-5	0-0 0-2 0-0 0-0 0-1 1-2 1-3 0-0 2-4	2-2 0-0 2-2 1-1 4-4 1-2 0-0 0-0 0-2	4 1 0 0 0 2 0 0 0 0	3 0 5 5 1 1 3 0 0 3	7 1 6 5 1 1 5 0 0 3	3 0 2 0 1 0 0 0 0 0 0	16 0 4 7 4 6 7 0 8	0 2 4 2 0 1 1 0 2	1 0 2 4 1 0 1 0 0 0 0	0 0 1 0 0 0 0 0 0 0 0 0	2 0 1 0 1 0 2 0 0 2	22 10 19 24 11 11 11 11 11 11
20 U 03 / 05 / 13 H 23 H 00 / 01 H 02 S 04 F 11 F 14 J	Unique Thompson Annie Hughes Aicha Coulibaly Kira Lowery H. Scott-Grayson Alycia Reese Keya Patton Sania Wells Riley Donahue Romi Levy Jala Jordan	9 q 9	7-9 0-1 2-8 1-2 3-8 0-1 2-6 3-6 0-0 3-5 5-9	0-0 0-2 0-0 0-0 0-1 1-2 1-3 0-0 2-4 4-6	2-2 0-0 2-2 1-1 4-4 1-2 0-0 0-0 0-2 2-2	4 1 0 0 0 2 0 0 0 3	3 0 5 1 1 3 0 0 3 0	7 1 5 1 5 0 0 3 3	3 0 2 0 1 0 0 0 0 0 0 0 0	16 0 4 7 4 6 7 0 8 16	0 2 4 2 0 1 1 0 2 0 2 0	1 2 4 1 0 1 0 0 0 2	0 0 1 0 0 0 0 0 0 0 0 0 0 0	2 0 1 0 1 0 2 0 0 2 1	22 10 19 24 11 11 11 11 11 11 20
20 U 03 / 05 / 13 H 23 H 00 / 01 H 02 S 04 H 11 H 14 J 22 /	Unique Thompson Annie Hughes Annie Hughes Aicha Coulibaly Kira Lowery H. Scott-Grayson Alycia Reese Keya Patton Sania Wells Riley Donahue Romi Levy Jala Jordan Alaina Rice	9 q 9	7-9 0-1 2-8 1-2 3-8 0-1 2-6 3-6 0-0 3-5 5-9 1-5	0-0 0-2 0-0 0-1 1-2 1-3 0-0 2-4 4-6 0-1	2-2 0-0 2-2 1-1 4-4 1-2 0-0 0-0 0-2 2-2 2-2	4 1 0 0 2 0 0 0 0 3 3 3	3 0 5 1 1 3 0 0 3 0 1	7 1 6 5 1 1 5 0 0 3 3 4	3 0 2 0 1 0 0 0 0 0 0 0 0 0	16 0 4 7 4 6 7 0 8 16 4	0 2 4 2 0 1 1 0 2 0 5	1 2 4 1 0 1 0 0 0 2 2	0 0 1 0 0 0 0 0 0 0 0 0 0 0 0	2 0 1 0 2 0 2 1 0 2 1 0	22 10 19 24 17 18 12 19 20 16
20 U 03 / 05 / 13 H 23 H 00 / 01 H 02 S 04 F 11 F 14 J 22 / 24 Q	Unique Thompson Annie Hughes Aicha Coulibaly Kira Lowery H. Scott-Grayson Alycia Reese Keya Patton Sania Wells Sania Wells Sania Wells Casnie McYandan Jala Jordan Alaina Rice Carsen McFadden	9 9 9	7-9 0-1 2-8 1-2 3-8 0-1 2-6 3-6 0-0 3-5 5-9 1-5 0-0	0-0 0-2 0-0 0-1 1-2 1-3 0-0 2-4 4-6 0-1 0-0	2-2 0-0 2-2 1-1 4-4 1-2 0-0 0-0 0-0 0-2 2-2 2-2 2-2 0-0	4 1 0 0 2 0 0 0 3 3 0	3 0 5 1 1 3 0 0 3 0 1 1	7 1 5 1 1 5 0 0 3 3 4 1	3 0 2 0 1 0 0 0 0 0 0 0 0 0 0	16 0 4 7 4 6 7 0 8 16 4 0	0 2 4 2 0 1 1 0 2 0 5 0	1 2 4 1 0 1 0 0 2 2 0	0 0 1 0 0 0 0 0 0 0 0 0 0 0 0 0 0	2 0 1 0 2 0 0 2 1 0 0 0 2 1 0 0 0	22 10 19 24 17 18 12 19 20 16
20 U 03 / 05 / 13 H 23 H 00 / 00 / 02 S 04 H 11 H 14 J 22 / 24 (30 M	Unique Thompson Annie Hughes Annie Hughes Aicha Coulibaly Kira Lowery H. Scott-Grayson Alycia Reese Keya Patton Sania Wells Riley Donahue Romi Levy Jala Jordan Alaina Rice	9 9 9	7-9 0-1 2-8 1-2 3-8 0-1 2-6 3-6 0-0 3-5 5-9 1-5	0-0 0-2 0-0 0-1 1-2 1-3 0-0 2-4 4-6 0-1	2-2 0-0 2-2 1-1 4-4 1-2 0-0 0-0 0-2 2-2 2-2	4 1 0 0 2 0 0 0 0 3 3 3	3 0 5 1 1 3 0 0 3 0 1	7 1 6 5 1 1 5 0 0 3 3 4	3 0 2 0 1 0 0 0 0 0 0 0 0 0	16 0 4 7 4 6 7 0 8 16 4	0 2 4 2 0 1 1 0 2 0 5	1 2 4 1 0 1 0 0 0 2 2	0 0 1 0 0 0 0 0 0 0 0 0 0 0 0	2 0 1 0 2 0 2 1 0 2 1 0	22 10 19 24 17 18 12 19 20 16

AUBURN-- The new-look Auburn women's basketball team showcased its depth, speed and balance in their season-opener, running away with an 82-41 win over USC Upstate Wednesday night at Auburn Arena.

All 14 players on the roster saw action for the Tigers (1-0), 11 of the 14 found the scoresheet, and 12 players grabbed at least one rebound. Auburn's trademark defense was back, too, turning 25 USC Upstate (0-1) turnovers into 21 points.

Senior Unique Thompson and redshirt sophomore Jala Jordan shared the team lead with 16 points apiece. Thompson also pulled down seven rebounds to lead the Tigers, but the Tigers' 45 rebounds were spread amongst 13 players as Auburn did a great job crashing the boards.

Auburn's newcomers made an immediate impact. Along with Jordan's 16 points and three rebounds, freshman Romi Levy turned some heads with eight points, three rebounds, two assists and two steals. Sophomore transfer Honesty Scott-Grayson finished with seven points and two assists in her Auburn debut. And fellow newcomers Keya Patton, Kira Lowery, Aicha Coulibaly, Alaina Rice and Alycia Reese all found their way onto the scoresheet. Rice was the team's assist leader with five on the night, and Coulibaly had Auburn's only blocked shot.

Among the returners, sophomore Morgan Robinson-Nwagwu matched a career-high with six points along with four rebounds and a team-leading four steals, a career-best. And Sania Wells finished with seven points, one shy of her career-high.

As a team, Auburn shot 46.2 percent from the floor (30-65) and hit 8-of-20 3-point attempts (40%). The Tigers also knocked down 12-of-17 attempts at the line (82.4%). The Tigers outrebounded the Spartans 45-26.

Auburn never trailed, jumping out to a 16-0 lead before the Spartans got on the board late in the first quarter to make it 16-2 after one period. That lead would balloon to 31 points at the end of the first half as the Tigers led 40-9; it's the first time Auburn has held an opponent to single digits since the 2016-17 season when Jacksonville scored just eight in the opening 20 minutes.

Game 2: Nov. 28, 2020 Auburn 66, Samford 64 Auburn Arena Auburn, Ala.

Official Baskstball Box Score – Game Totals – Final Statistics Samford vs Auburn 11/28/20 6:00 pm at Auburn, AL Samford 64 • 0-2.0-0 SoCon

			Total	3-Ptr		Rot	oun	de							
	Plaver			FG-FGA	FT-FTA				PF	тр	А	то	Blk	Stil	Min
14	Annie Ramil	f	2-7	0-0	0-0	0	6	6	3	4	3	4	0	2	34
45	Natalie Armstrong	c	5-7	0-1	0-0	2	4	6	5	10	ő	1	2	1	26
03	Shauntai Battle	a	8-12	2-6	1-2	1	3	4	0	19	1	6	0	Ô	40
21	Katie Allen	a	6-11	6-10	3-4	1	5	6	1	21	2	2	0	3	35
22	Raven Omar	g	4-8	0-10	1-2	1	2	3	5	- 9	8	5	ő	1	37
12	Mallory Hampton	a	0-1	0-1	0-0	0	1	1	2	ő	0	1	Ő	Ô	8
33	Makaila Woolard		0-2	0-2	1-2	0	3	3	3	1	0	1	0	0	20
33	Team		0-2	0-2	1-2	2	1	3	2	-	U	1	0	0	20
_	Totals	_	25-48	8-22	6-10	7	25	32	19	64	14	21	2	7	200
	TOLDIS		23=40	0"22	0-10		23	22	19	041	14	21	2		200
1st	- FG %: 7-12 58.3% 2nd: 3FG %: 2-5 40.0% FT %: 0-0 0.0%	4-9 0-2 2-4	44.4% 0.0% 50.0%	3rd: 6-12 1-4 3-4	50.0% 25.0% 75.0%	4th:	8-15 5-11 1-2	4	3.3% 5.5% 0.0%	Game	1: 25- 8-5 6-1	2 3	52.1% 36.4% 50.0%		Deadball ebounds 4
Au	burn 66 • 2-0,0-0 SE	c													
			Total	3-Ptr		Reb	oun	ds							
**	Plaver		FG-FGA	FG-FGA	FT-FTA	Off	Def	Tot	PF	TP	Α	то	Blk	Stl	Min
20	Unique Thompson	f	4-10	0-0	8-10	5	6	11	2	16	1	3	0	5	33
03	Annie Hughes	g	2-7	0-3	1-3	1	0	1	2	5	1	1	0	1	20
05	Aicha Coulibaly	9	2-5	0-2	0-0	2	2	4	1	4	1	õ	ō	ō	15
13	Kira Lowery	g	4-6	1-2	3-4	0	0	0	0	12	4	1	0	2	24
23	H. Scott-Gravson	9	2-12	1-5	0-0	ő	õ	õ	1	5	1	Ô	ŏ	2	26
01	Keva Patton	a	3-9	3-7	0-0	0	1	1	2	9	Ô	1	Ő	õ	20
02	Sania Wells		0-0	0-0	0-0	0	ô	ô	ő	ő	0	Ô	0	0	4
11	Romi Levy		2-5	1-3	1-2	1	2	3	2	6	1	2	ő	3	25
14	Jala Jordan		3-4	1-3	1-2	2	2	4	3	8	0	1	1	0	13
22	Alaina Rice		0-1	0-0	1-2	2	0	2	0	1	1	1	0	0	10
30	M. Robinson-Nwagwu		0-1	0-0	0-0	0	0	0	1	ô	1	2	0	1	10
30	Team		0-1	0-1	0-0	5	2	7	1	"	-	2	U	- 1	10
_	Totals		22-60	7-25	15-23	18	15	33	14	66	11	12	1	14	200
	Iotais		22-60	/-25	15-23	18	12	55	14	661	11	12	1	14	200
1st	- FG %: 8-12 66.7% 2nd: 3FG %: 5-7 71.4% FT %: 1-2 50.0%	6-19 1-6 3-6	31.6% 16.7% 50.0%	3rd: 4-14 0-7 4-5	28.6% 0.0% 80.0%	4th:	4-15 1-5 7-10	21	6.7% 0.0% 0.0%	Game	22- 7-2 15-	5	36.7% 28.0% 55.2%		Deadball ebounds 3,1
Teci Atte	tials: Saif Esho, Maggie Tierr nnical fouls: Samford-None. ndance: 540 D-21 Women's Basketball. R	Aubur	n-None.		ord. Play	ed at J	Aubu	rn A	ren						
Sec	re by periods	1st	2nd 3rd	4th	Total				In	0		2nd		vet	
	nford	16	10 16		64		Point	s	Paint	Τ/	b c	hanc	e Bri	zak	Bench
Aut		22	16 12		66		SU		28	10		5		5	1
Land			10 12	1.0			AU		28	23	2	15	1	1	24
Larg	FG - SU 4th-00:07, AU 4th-00 est lead - SU by 3 1st-09:01, A ad for 00:37. AU led for 37:54.	U by 1								core ti ead ch					

AUBURN-- Senior Unique Thompson picked up her first double-double of the season, and Auburn was able to fend off a late 3-point flurry from Samford to pick up a 66-64 win Saturday night at Auburn Arena.

The Tigers (2-0) led by as many as 16 early in the second half. But Samford (0-2) chipped away over the final 20 minutes – led by five 3-pointers from the Bulldogs' Katie Allen in the fourth quarter, three of them in the final 79 seconds – to put major pressure on the Tigers.

A pair of key shots from redshirt sophomore Jala Jordan kept the Bulldogs at bay, and clutch free throws from Thompson and junior Kira Lowery secured the win as Samford missed a final 3-point heave at the buzzer.

Thompson led Auburn with 16 points for the second straight game and pulled down 11 rebounds for her first double-double of the season and 43rd of her career. She also led the Tigers with five steals. Lowery added 12 points on 4-of-6 shooting and had a team-leading four assists in her second game as a Tiger. She also added a pair of steals.

The Tigers led 22-16 after one on the strength of hitting five of their first seven 3-point attempts of the night. But they would only make 2-of-18 from long range the rest of the way. Crashing the offensive glass in the second quarter helped pad the lead to 38-26 at the break.

It would be 42-26 less than a minute into the third on back-to-back buckets from Lowery, but from there, Auburn began to cool as Samford heated up. The Tigers saw their lead shrink to 50-42 at the end of three, then an 8-4 Bulldog run over the first three minutes of the fourth cut it to 54-50.

Auburn would make just two more field goals the rest of the way – both clutch shots from Jordan in the final three minutes. Her second, a 3-pointer with under a minute to play, pushed the lead to five at 61-56. From there, Allen sank two treys in a 10-second stretch, sandwiched around four free throws from Thompson and Lowery, to make it a 1-point game at 65-64. Lowery was fouled again, made one of two, and a long-range heave from Samford's Makaila Woolard was off the mark.

Game 3: Dec. 1, 2020
Auburn 97, Gardner-Webb 61
Auburn Arena
Auburn, Ala.

	dal Basketball Box Score – G		otais — Fin	al Statistic	28									
	/01/20 6:00 pm at A		n, AL											
Ga	rdner-Webb 61 • 0-2	2,0-0	Big So	ut 3-Ptr		Deb	ounds							
	Player			FG-FGA			Def To		TP	A		Blk	Stl	Min
34	Alexis Hueston	f	1-7	1-3	0-0	0	4	4 2	3	0	2	0	0	23
24	Lyrissa Deans	c	2-3	0-0	0-0	1	0	1 3	4	1	0	1	0	14
01	Ki'Ari Cain	9	4-11	3-8	2-2	0	1	1 3	13	- 4	3	0	1	34
12	Jhessyka Williams	9	2-10	1-6	2-3	0	6	6 2	7	3	5	1	2	31
30	Alasia Smith	q	3-6	1-4	3-5	3	4	7 3	10	0	0	0	0	17
00	Micahla Funderburk		1-2	1-1	0-0	0		0 1	3	1	0	0	0	5
02	Lauren Bevis		1-7	1-6	0-0	3	1	4 1	3	1	8	0	0	18
05	Cierra Bell		1-9	0-3	2-2	2		4 4	4	0	2	0	2	20
13	Laura Kozo		1-1	0-0	0-0	1	0	1 0	2	0	0	0	0	4
22	Nia Lee		0-0	0-0	0-0	1	0	1 0	0	0	0	0	0	10
31	Emily Gillis		0-1	0-1	0-0	0	0	0 1 7 3	0	1	0	0	2	3
33	Emma Capps		4-11	1-5	3-5	4	3		12	0	2	0	0	17
42	Gabrielle Caponegro		0-0	0-0	0-0	0	0	0 0	0	0	1	0	0	4
_	Team					3	2	5			1		_	
	Totals		20-68	9-37	12-17	18	23 4	1 23	61	11	24	2	7	200
	- FG %: 3-15 20.0% 2nd: 3FG %: 2-11 18.2% FT %: 1-2 50.0%	7-15 3-7 2-3	46.7% 42.9% 66.7%	3rd: 5-19 2-10 3-5	26.3% 20.0% 60.0%	4th:	5-19 2-9 6-7	26.3% 22.2% 85.7%	Gam	a: 20 9- 12-	37 3	29.4% 24.3% 70.6%		ebounds 3
Au	burn 97 • 3-0.0-0 SE	c												
			Total	3-Ptr		Bob	ounds							
	Discos			FG-FGA			Def To		тр		то	Blk	Stl	
**	Player									A				Min
20	Unique Thompson	f	9-12	0-0	3-4	5		2 2	21	0	1	0	- 4	19
03	Annie Hughes	9	2-4	0-0	2-2	1		4 1	6	1	1	0	1	20
05	Aicha Coulibaly	q	4-7	0-1	2-6	1	3	6 1 1 0	10 3	0	1	0	0	23
13	Kira Lowery	9	6-13	0-0	2-5	2	5	1 0		3	0	0	5	21
23	H. Scott-Grayson	9				0	0	0 0	14	3		0	0	
00	Alycia Reese		1-1	0-0	0-0				2		1			9
01	Keya Patton Sania Wells		5-9	0-2	4-6	1	0	1 0	14	2	0	0	1	16
02			0-2	0-1	0-0	0			2	2				
04	Riley Donahue		4-6	1-1	0-0	0	0	0 0 2 1	5	1	1	0	0	17
11	Romi Levy			0-4	1-1	1	4	2 1	11	4	2	2		23
14	Jala Jordan Alaina Rice		5-10 0-1	0-4	0-0	0	4	1 1	0	4	1	0	1	23
22 24	Carsen McFadden		0-0	0-0	0-0	1	0	1 0	0	1	0	0	0	2
			1-3	0-0	0-0	0	2	2 1	2	2	1	0	1	10
30	M. Robinson-Nwagwu Team		1-3	0-0	0-0	1	2	4 1	- 4	- 2	1	U	1	10
	Totals		39-73	2-11	17-29	16		7 17	97	16	11	3	16	200
	- FG %: 10-19 52.6% 2nd:	9,18	50.06	244 0.17	52.9%		11.19	57.9%		- 30.		53.4%		Deadball
191	- FG %: 10-19 52.6% 200: 3FG %: 0-4 0.0% FT %: 8-10 80.0%	0-1 3-6	0.0%	0-3 4-8	0.0%	4010	2-3 2-5	66.7% 40.0%	Gam	2.	11	53.4% 18.2% 58.6%		ebounds 7,1
	ials: Roy Gulbeyan, Brian G													
	inical fouls: Gardner-Webb-	None.	Auburn-N	lone.										
	ndance: 487 0-21 Women's Basketball. R	ound:	0. Aubur	n vs Gard	ner-Webb	. Play	ed at A	luburn						
Sco	re by periods	1st	2nd 3rd	i 4th	Total			In	0		2nd	R		
	dner-Webb	9	19 15		61		Points	Paint	Τ/		Thanc			Bench
Aub		28	21 22		97		GW	18	1-		17	- 1		24
		20					AU	62	2	5	18	1	4	43
Large	FG - GW 4th-01:12, AU 4th-00 est lead - GW by 3 1st-09:25, ied for 01:37. AU led for 37:48	AU by :							core ti ead ch					

AUBURN-- Five Auburn players scored in double-figures, and Auburn's defense helped lead the charge as the Tigers ran away from Gardner-Webb with a 97-61 victory Tuesday night at Auburn Arena.

The Tigers (3-0) shot better than 50 percent in all four quarters, finishing at 53.4 percent for the game, and turned 24 turnovers by Gardner-Webb (0-2) into 25 points. All 14 players dressed saw the floor for Auburn, and 12 of 14 found their way onto the scoresheet.

Auburn's 97 points equaled its highest scoring output of the Terri Williams-Flournoy era, matching a 97-point effort in the season opener against Grambling State in 2018.

Thompson led Auburn with 21 points and 12 rebounds for her second double-double in as many games; she now has 44 in her career. She also had four steals on the night.

Redshirt sophomore Honesty Scott-Grayson and junior Keya Patton both had their best Auburn performances to date as both tallied 14 points. Scott-Grayson also pulled down a season-best seven rebounds along with a team-best five steals and three assists. Jala Jordan hit double-digits for the second time this season with an 11-point night along with a team-best four assists, and freshman Aicha Coulibaly finished with a season-best 10 points and six rebounds.

Freshman Romi Levy just missed double-digits with a nine-point effort that also included grab two rebounds, two steals and two blocks, one of which saw her sprint from half-court after a turnover to reject an otherwise open layup for the Runnin' Bulldogs. Annie Hughes added six points, all in the first few minutes. And freshman walk-on Riley Donahue scored her first collegiate points, hitting a 3-pointer in the final minute off an offensive rebound and assist from fellow freshman walk-on Carsen McFadden.

After Gardner-Webb hit the first basket of the game, Auburn pulled away early and never looked back, leading 28-9 after one period and 49-28 at the half. The Tigers kept up the pressure throughout, holding the Runnin' Bulldogs to a 29.4 percent shooting effort. Game 4: Dec. 5, 2020 Houston 71, Auburn 61 Fertitta Center Houston, Texas

Official Baskatibali Box Score – Game Totale – Final Statistics Auburn vs Houston 12/05/20 12:00 pm at Houston, TX Auburn 61 • 3-1,0-0 SEC

			Total	3-Ptr		Rel	boun	ds							
**	Player		FG-FGA	FG-FGA	FT-FTA	Off	Def	Tot	PF	TP	Α	то	Blk	Stl	Min
11	Romi Levy	f	0-2	0-1	0-0	0	1	1	2	0	0	2	2	0	14
20	Unique Thompson	f	10-18	0-0	6-7	10	13	23	3	26	2	7	0	2	32
05	Aicha Coulibaly	a	0-2	0-0	0-2	1	2	3	3	0	2	1	1	0	12
13	Kira Lowery	ā	1-3	0-1	0-0	0	1	1	Ő	2	0	3	0	1	22
23	H. Scott-Grayson	a	1-3	0-0	2-4	ō	3	3	2	4	1	2	ō	2	25
00	Alvcia Reese	2	4-6	2-3	0-0	0	1	1	0	10	1	1	0	1	16
01	Keva Patton		2-10	0-2	2-2	1	ô	1	2	6	1	2	ő	2	22
02	Sania Wells		0-5	0-1	0-0	1	Ő	1	1	ŏ	Ô	õ	0	õ	15
02	Annie Hughes		0-0	0-0	0-0	1	2	3	Ô	ő	1	1	0	ŏ	13
14	Jala Jordan		4-11	0-4	5-5	2	3	5	5	13	1	3	1	2	26
14 22	Alaina Rice		0-1	0-4	0-0	6	0	0	0	13	0	0	0	- 6	20
22	Team		0-1	0-0	0-0	2	1	3	0	9	0	1	U	4	2
_	Totals	_	22-61	2-12	15-20	18	27	45	18	61	9	23	4	10	200
	Iotais		22-61	2=12	15-20	18	27	45	18	01	9	23	4	10	200
1st	- FG %: 3-12 25.0% 2nd: 4-	17	23.5%	3rd: 7-14	50.0%	4th	8-11	3 4	4.4%	Game		61	36.1%		eadball
	3FG %: 0-1 0.0% 0 FT %: 3-6 50.0% 0		0.0%	1-2 8-10	50.0% 80.0%		1-4	10	5.0%		2. 15	12 :	16.7%	R	ebounds 3
															2
Но	uston 71 • 2-1,0-0 AA	2													
			Total	3-Ptr			boun								
**	Player	_		FG-FGA	FT-FTA	Off	Def		PF	TP		TO	Blk	Stl	Min
01	Bria Patterson	f	1-5	0-2	0-0	3	3	6	3	2	3	2	0	1	25
30	Tatyana Hill	f	4-9	0-0	0-1	1	1	2	5	8	1	0	0	1	21
05	Dymond Gladney	q	6-13	3-9	3-4	0	0	0	2	18	1	3	0	0	38
10	Britney Onyeje	q	5-13	5-9	0-0	2	2	4	3	15	1	0	0	2	28
23	Julia Blackshell-Fai	a	1-5	0-1	1-2	3	3	6	2	3	7	1	0	2	31
00	Eryka Sidney	Ĩ.	1-3	0-2	0-0	0	0	0	1	2	1	2	0	1	14
02	Miva Crump		3-8	2-6	0-0	0	4	4	1	8	1	2	0	2	15
14	Laila Blair		2-3	0-1	1-1	1	2	3	ō	5	3	5	Ő	1	14
21	Daphane White		3-4	0-0	4-4	1	6	7	4	10	0	1	1	- 1	13
44	lazmaine Lewis		0-1	0-0	0-0	Ô	ő	Ó	0	ŏ	ő	Ô	Ô	ô	1
	Team		01	00	00	1	1	2		° I	0	1	0	۳	-
_	Totals	_	26-64	10-30	9-12	12	22	34	21	71	18	17	1	11	200
													-		
	- FG %: 9-23 39.1% 2nd: 5- 3FG %: 3-11 27.3% 2		35.7%	3rd: 8-17 4-10		4th	4-1		0.0%	Game	10 i: 26		40.6%		eadball ebounds
	FT%: 1-2 50.0% 0		0.0%	0-0	0.0%		8-1		0.0%		9-		75.0%	~	2
0.000	ials: Pualani Spurlock-Welsh.T		Danahar	Jacoph M	and the										
	nical fouls: Auburn-None, Hou			Juacpin vi	a a a a a a a a a a a a a a a a a a a										
	ndance: 509														
2020)-21 Women's Basketball. Rour	۱d:	0. Aubur	n vs Hous	ton. Playe	ed at	Fertil	ta C	e						
C.c.	re by periods 1:		2nd 3rd	4th	Total				In	Of		2nd		vet	
Aub			8 23		61		Poin	ts	Paint	т/с	b c	hanc	e Bro	zak	Bench
Hou			12 20		71		AU		34	17		19		7	29
	2.	-	** 20	1.4/			UH		30	21		9		5	25
Last	FG - AU 4th-00:55. UH 4th-00:43.								S	core ti	ed -	0 tim	es.		
Large	est lead - AU None, UH by 17 2nd-	03								ad ch					
AU le	d for 00:00. UH led for 38:15. Ga	me	was tied f	or 01:26.											

HOUSTON-- Auburn senior Unique Thompson scored 26 points and had 23 rebounds, but the Tigers were unable to climb out of a deep first-half hole as Auburn fell for the first time this season, 71-61 at Houston.

The Tigers (3-1) had turnover trouble early, went cold for a large portion of the second quarter, and dealt with foul trouble to key contributors as Houston (2-1) took a 34-17 halftime lead. But Auburn fought back in the second half, cutting the deficit to as few as six points before running out of time to complete the comeback.

Thompson's career night was the first 20-point, 20-rebound game by an Auburn player since 1993, when Lauretta Freeman had 30 points and 21 rebounds against Alabama. Thompson's 23 rebounds tied for the thirdmost in a game in Auburn history, the most since Sharon Stewart had 23 against Vanderbilt in 1988. She now has three double-doubles in four games this year and 45 for her career.

But the rest of Auburn's offense struggled as the Tigers shot 36 percent for the game (22-of-61) and hit just two 3-pointers. Both of those treys came from junior Alycia Reese, the Chattahoochee Valley CC transfer, who scored 10 points off the bench. Jala Jordan added 13 points and five rebounds, hitting 5-of-5 free throws.

Auburn turned the ball over 10 times in the first quarter and finished with 23 for the game, which turned into 21 Houston points. The Cougars led 22-9 after one, then with Thompson on the bench in foul trouble, both teams went cold to start the second before Houston took a 34-17 lead to the break.

The Tigers started chipping away, cutting the deficit to 14 at the end of the quarter and getting within single digits with 6:47 to play. It would be as close as six points at 59-53 with 4:18 to play after a Jordan layup. But every time Auburn threatened to get within striking distance, Houston answered. The Cougars hit four of their final five shots in the game to extinguish Auburn's comeback hopes.

Game 5: Dec. 13, 2020 *Auburn 74, South Alabama 66* Auburn Arena Auburn, Ala.

South Alabama vs Auburn 12/13/20 3:00 pm at Auburn, AL

			Total	3-Ptr		Reb	oun	ids							
	Plaver		FG-FGA	FG-FGA	FT-FTA	Off I	Def	Tot	PF	TP	A	то	Blk	Stl	Mi
2	Javlen Mallard	f	3-4	0-1	2-2	1	3	4	4	8	0	0	0	1	21
5	Antoinette Lewis	c	5-13	0-1	5-10	5	5	10	5	15	2	6	3	2	3
3	Javla Morrow	a	2-5	2-4	1-2	0	2	2	2	7	2	4	0	3	3
4	Mahogany Vaught	9	4-13	1-2	4-5	0	5	5	3	13	6	4	0	8	3
5	Devyn Lowe	9	4-13	4-9	1-2	1	2	3	3	13	0	2	0	1	3
2	Serin Dunne		0-0	0-0	0-0	0	2	2	0	0	1	1	0	0	
D	Janelle Jones		0-2	0-2	0-0	0	0	0	2	0	0	1	0	0	
1	Jadona Davis		3-6	0-0	4-6	1	4	5	2	10	0	2	2	0	2
4	Ashanti Lavergne		0-0	0-0	0-0	0	0	0	0	0	0	0	0	0	
_	Team					3	3	6				1	_		
	Totals		21-56	7-19	17-27	11	26	37	21	66	11	21	5	15	20
lst	- FG %: 6-12 50.0% 2nd:	5-13	38.5%	3rd: 7-18	38.9%	4th:	3-13	3 23	3.1%	Gam	e: 21-	56	37.5%		Dead
	3FG %: 4-4 100.0% FT %: 1-2 50.0%	3-5	60.0%	0-4	0.0%		0-6	4 7	0.0%		7.	19 27	36.8%	R	eboi 7
u	burn 74 • 4-1,0-0 SI	EC .													
			Total	3-Ptr			oun								
1	Player			FG-FGA					PF	TP			Blk	Stl	M
	Jala Jordan	f	2-8	1-6	1-2	1	4	5	4	6	2	4	3	0	2
)	Unique Thompson	f	6-14	0-0	9-9 0-0	7	7	14	3	21	0	4	0	5	3
3	Annie Hughes	9					3	3						2	3
3	Kira Lowery H. Scott-Gravson	9	3-7	0-0	4-5 1-2	1	1	2	1	10 4	0	2	0	2	2
3	A. Scott-Grayson Sania Wells	9	3-10	3-6	2-4	1	0	1	4	11	2	2	0	0	2
4	Riley Donahue		0-0	0-0	0-0	0	0	0	1	11	2	2	0	0	0
•	Kivae' White		0-2	0-0	0-0	1	2	3	1	ő	0	0	0	0	0
1	Romi Levy		3-6	0-2	2-2	4	3	7	1	8	3	2	0	3	2
4	Carsen McFadden		1-2	0-0	1-2	0	0	ó	0	3	3	0	0	0	- 2
	Team					3	3	6			-	-	-	-	
	Totals		23-65	8-22	20-26	18	26	44	20	74	10	16	3	12	20
	- FG %: 5-20 25.0% 2nd:	5.15	33.3%	3rd: 8-16	50.0%		5-14		5.7%	. '	e: 23-		35 4%)ead
1 st	3FG %: 0-6 0.0%	5-10	50.0%	1-3	33.3%	4th :	2-3	61	5.7%	Gam	8-	22	36.4%		eboi
	FT %: 2-3 66.7%	1-2	50.0%	8-10	80.0%		9-13	1 8:	1.8%		20-	26	76.9%		4,
	ials: Ashlee Goode, Meadow				rts										
	nical fouls: South Alabama ndance: 520	-None.	Auburn-	None.											
	0-21 Women's Basketball. F	tound:	0. Aubur	n vs Souti	n Alabama	. Play	red a	at Au	bur						
_															
	re by periods	1st 17	2nd 3rd 17 16		Total 66		Poin	**	In Paint	0 T/		2nd band		ist	Ben
	th Alabama	1/	16 25		74		USA		28	1	4	11	1	0	10
ub	um	112	10 23	141	/4		AU		24	1	5	14	1	4	22
	FG - USA 4th-00:47. AU 4th-0	2.04							Sr	ore t	ed -	1 tim			

AUBURN-- A shorthanded Auburn women's basketball team fought its way back from an early double-digit deficit to earn a 74-66 win over South Alabama Sunday afternoon at Auburn Arena.

Led by 21 points and 14 rebounds from senior Unique Thompson, four players scored in double-figures as the Tigers (4-1) trailed by as many as 12 and led by as many as 12 in a game that was truly a tale of two halves.

A flurry of 3-pointers to open the game gave South Alabama (3-2) an early lead, and a cold streak by the Tigers to open the second period pushed the Jaguars' lead to as many as 12 points at 24-12 with 6:04 to play in the half. But Auburn knocked down five straight 3-pointers in the final four minutes of the period to cut the halftime deficit to just six at 34-28.

With the Jaguars still holding the lead as the teams traded buckets the first six minutes of the second half, Auburn turned USA turnovers into points in a 9-0 run that spanned 82 seconds late in the quarter to take a 49-46 lead, its first since it was 2-0 to start the game. The Tigers would never trail again. pushing their lead to as many as 12 points with just over a minute to play.

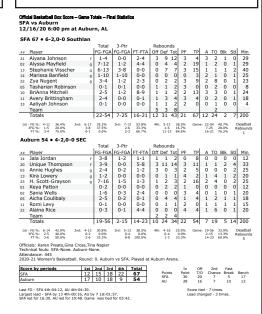
Thompson's double-double was her fourth of the season and 46th of her career; she's totaled 47 points and 37 rebounds over her last two games. Sophomore Sania Wells added a career-high 11 points, knocking down three 3-pointers and a pair of free throws to go along with a pair of assists.

Sophomore Annie Hughes also poured in 11 points with a career-high three 3-pointers, and junior Kira Lowery added 10 points on the night. Freshman Romi Levy also had a strong performance with 8 points, 7 rebounds, 3 assists and 3 steals.

Auburn missed its first 11 3-point attempts of the night but made eight of its final 11 to finish at 36 percent. Overall, Auburn was 23-of-65 (35%) from the field and had a strong night at the free-throw line, going 20-for-26 (77%). The Tigers out-rebounded the Jags 44-37 and turned 21 USA turnovers into 15 points. Meanwhile, the Jags hit their first five 3-point attempts of the night but went just 2-of-14 from long range the rest of the way.

Game 16 | Auburn at Arkansas | Jan. 31, 2021

Game 6: Dec. 16, 2020 Stephen F. Austin 67, Auburn 54 Auburn Arena Auburn, Ala.



AUBURN-- Auburn and Stephen F. Austin traded blows for 35-plus minutes Wednesday night, but the Tigers went cold over the final five as the Ladyjacks pulled away late for a 67-54 win at Auburn Arena.

The Tigers (4-2) led throughout much of the first half, fell behind in the third period and briefly regained the lead midway through the fourth. But a tie game with less than five minutes to play got away from Auburn as SFA (6-2), the preseason pick to win the Southland Conference, ended the game on a 13-0 run.

Redshirt sophomore Honesty Scott-Grayson led the Tigers with a career-high 16 points and a pair of assists. Senior Unique Thompson picked up her fifth straight double-double with 11 points and 14 rebounds; she also led Auburn with four steals and a pair of blocks.

But baskets were tough to come by as the Tigers shot a season-low 33.9 percent (19-of-56), including 2-of-15 (13.3%) from 3-point range. Normally steady at the charity stripe, Auburn also struggled at the free-throw line, hitting 14-of-23 attempts (60.9%). Auburn was also out-rebounded for the first time this season, 43-34. The Tigers were able to force SFA into 24 turnovers, converting those into 18 points.

Auburn jumped out to a 6-0 lead and led 17-12 at the end of one. Both teams were ice cold for the next several minutes, but SFA started clawing its way back late in the half with three straight 3-pointers over a 90-second stretch to cut into the Tigers' lead. A Ladyjack layup at the buzzer would tie the game 27-27 at the half.

SFA took the lead early in the third and led 45-39 with a minute to play. But Auburn picked up the pressure and ended the quarter on a 6-0 run to tie it up 45-45 headed to the fourth. The Tigers moved back ahead 52-51 with 5:46 to play on an old-fashioned 3-point play by Scott-Grayson, but the Tigers would manage just one basket the rest of the way, missing their final eight shots of the game. Game 7: Dec. 17, 2020 *Auburn 94, North Florida 81* Auburn Arena Auburn, Ala.

No	rth Florida 81 • 2-4	.0-0	ASUN												
			Total	3-Ptr		Reb	ound	ls							
	Plaver		FG-FGA	FG-FGA	FT-FTA	Off I	Def 1	ot	PF	TP	А	то	Blk	Sti	Min
11	Jazz Bond	f	10-18	2-6	1-1	2	7	9	3	23	1	5	0	2	36
14	Erin Jones	f	4-5	1-2	0-0	0	5	5	0	9	2	2	0	0	32
40	Emma Broermann	f	1-3	0-0	0-0	0	0	0	3	2	1	1	0	0	11
04	Marissa Mackins	g	4-14	2-10	2-2	1	2	3	2	12	8	5	0	3	39
13	Rhetta Moore	9	9-16	4-8	0-1	1		10	4	22	3	8	0	1	39
00	Elise Harden		1-1	0-0	0-0	0	2	2	4	2	0	1	0	0	9
01	Nubia Bendedith		3-8	1-5	4-4	0	0	0	2	11	2	0	0	2	33
23	Summah Evans		0-0	0-0	0-0	0	0	0	0	0	0	0	0	0	1
	Team					1	4	5						_	
	Totals		32-65	10-31	7-8	5	29	34	18	81	17	22	0	8	200
1st	- FG %: 7-17 41.2% 2nd	: 7-13 2-6	53.8% 33.3%	3rd: 7-16	43.8%	4th:	11-19	57	7.9%	Gam	e: 32-	65 4	49.2%		Deadba
	3FG %: 2-8 25.0% FT %: 0-1 0.0%	2-6	33.3%	2-2	41.7%		1-5		0.0%		10-		52.3% 87.5%	R	ebouni 0
	burn 94 • 5-2.0-0 S														
Au	burn 94 • 5-2,0-0 S	EC		3-Ptr											
			Total	3-Ptr			ound		PF	тр		-			
88	Player						Def 1					TO		Stl	Min
14	Jala Jordan	f	3-10	2-4	3-4	2	6	8 18	3	11	0	1	2	1	17
20	Unique Thompson Annie Hughes	f	7-16	3-8	3-3	8	3	78	2	17	3	1	0	3	28
13	Kira Lowery	9	0-0	0-0	2-2	0	0	ó	0	2	5	3	1	3	16
23	H. Scott-Gravson	9	6-15	0-2	4-5	0	2	ž	3	16	1	3	0	3	29
01	Keva Patton	9	0-0	0-0	0-0	0	0	õ	1	0	Ô	2	0	ő	25
02	Sania Wells		2-5	2-4	0-0	ŏ	ő	ŏ	1	6	2	õ	ő	ŏ	8
05	Aicha Coulibaly		0-3	0-1	2-2	1	1	2	0	2	0	0	0	o	8
11	Romi Levy		5-11	2-4	0-0	2	3	5	2	12	1	1	0	1	18
22	Alaina Rice		3-6	2-4	1-2	0	0	0	1	9	1	0	0	2	15
24	Carsen McFadden		0-1	0-0	0-0	0	0	0	0	0	0	0	0	1	2
30	M. Robinson-Nwagwu		0-1	0-1	0-0	0	1	1	0	0	2	1	0	0	4
	Team					2	3	5							
	Totals		34-80	11-28	15-18	19	29	48	16	94	16	15	3	16	200
1st	- FG %: 9-18 50.0% 2nd	: 7-25	28.0%	3rd: 9-20	45.0%	4th:	9-17	52	2.9%	Gam	e: 34-	80 4	42.5%		Deadba
	3FG %: 4-7 57.1% FT %: 5-7 71.4%	3-10	30.0%	2-6	33.3%		2-5		0.0%		11-		39.3%	R	ebouni 1
~~~	ials: Kristen Bell.Blanca Bu										1.5-				1
	nical fouls: North Florida-N														
Atte	ndance: 449														
202	0-21 Women's Basketball.	Round:	0. Aubur	n vs North	Florida.	Played	at A	ubu	r						
	re by periods	1st	2nd 3rd	4th	Total				In	0	ff	2nd	Ez	et :	
					81		Points		Paint	т/		hann	e Bro	ak	Bench
	th Florida	16	16 21				LINE		38	ĩ		4	1		13

**AUBURN**-- Five Tigers scored in double-figures as Auburn topped the 90-point mark for the second time this season with a 94-81 win over North Florida Thursday night at Auburn Arena.

The Tigers (5-2) were able to bounce back from tough offensive night Wednesday in their loss to SFA with their second-highest scoring total of the season, getting big nights from senior Unique Thompson and sophomore Annie Hughes to lead the way.

Thompson led Auburn with 19 points and 18 rebounds, her sixth straight double-double and the 48th of her career. Her 18 rebounds were the most in a home game in her Auburn career; she also contributed three assists and two steals. Hughes hit for a career-high 17 points and matched a career-high with seven rebounds, knocking down three 3-pointers for the second time in three games. She also shared the team lead with three steals.

Redshirt sophomore Honesty Scott-Grayson scored 16 points for the second straight night, matching her career high from Wednesday's game. She also had three steals. Freshman Romi Levy also had a career-high 12 points along with five rebounds, and Jala Jordan came up just short of her first career double-double with 11 points and eight rebounds. Alaina Rice added nine points off the bench, her best at Auburn, and Kira Lowery led the Tigers with five assists and a career-best three steals.

Auburn shot 42.5 percent for the game, hitting 34 of a season-high 80 shots. The Tigers also hit a season-best 11 3-pointers, three from Hughes and two each from Jordan, Levy, Rice and Sania Wells. It was also a much-improved night at the free-throw line as the Tigers hit 15-of-18 attempts (83.3%). Auburn out-rebounded UNF 48-34 and forced the Ospreys into 22 turnovers, leading to 26 points.

Auburn maintained its double-digit lead throughout the third as the Ospreys kept launching 3-pointers, but the Tigers increased their lead by one more point to 66-53 headed to the fourth. Taking advantage of tired legs on the part of Auburn, UNF cut the lead to as few as seven points, shooting 58 percent in the fourth. But Auburn got big buckets from Thompson, Levy and Rice down the stretch to hold off the Ospreys' comeback bid.

### Game 8: Dec. 20, 2020 Belmont 78, Auburn 57 Auburn Arena Auburn, Ala.

2.04

Official Basketball Box Score – Game Totals – Final Statistics Belmont vs Auburn 12/20/20 2:00 pm at Auburn, AL

elmont	78	•	4-2,1-0	ovc	

в

			Total	3-Ptr			oounds						
**	Player		FG-FGA	FG-FGA	FT-FTA	Off	Def To		TP	Α	TO B	lk S	tl Min
10	Allison Luly	f	3-6	0-0	0-0	3	2 !		6	0	0	0	0 23
20	Conley Chinn	f	9-15	3-6	0-0	3	3 6	5 2	21	3	5	0	1 28
00	Tuti Jones	9	5-10	3-4	0-0	1	3 4		13	2	1	0	1 30
11	Destinee Wells	9	5-12	1-3	4-5	1	4 5		15	6	3		4 33
14	Jamilyn Kinney	9	2-7	0-2	0-0	0	3 3		4	5	2	0 1	1 34
01	Madison Treece		0-0	0-0	0-2	0	0 0	1	0	0	0	0	0 1
03	Madison Bartley		0-1	0-0	0-0	0	0 0		0	0	0		0 3
05	Whitney Hay		1-3	1-2	2-2	1	1 2		5	2	1	0	1 14
21	Blair Schoenwald		0-0	0-0	1-2	0	0 0		1	0	0		0 1
22	Maddie Cook		1-1	0-0	0-0	0	0 0	3	2	0	1	0	1 14
23	Nikki Baird		4-6	3-5	0-0	0	2 2		11	0	3		2 18
34	Cam Browning		0-1	0-0	0-0	1	1 2	2 0	0	0	0	0	0 1
	Team					0	1 1						
	Totals		30-62	11-22	7-11	10	20 30	19	78	18	16	0 2	1 200
	- FG %: 11-21 52.4% 2nd:	7-14	50.0%	3rd: 7-13	53.8%	4th-	5.14	35.7%		: 30-	52 48		Deadball
150	3FG %: 4-8 50.0%	3-4	75.0%	2-4	50.0%	4010	2-6	33.3%	Gama	11-3	22 50.	0%	Rebounds
	FT %: 0-1 0.0%	2-4	50.0%	2-2	100.0%		3-4	75.0%		7-1	1 63.	6%	1
Au	burn 57 • 5-3,0-0 SE	С											
			Total	3-Ptr		Ret	oounds						
	Player		FG-FGA	FG-FGA	FT-FTA	Off	Def To	PF	TP	А	то в	lk S	ti Min
14	Jala Jordan	f	0-5	0-2	0-0	2	1 3	1	0	0	3	0	1 15
20	Unique Thompson	f	9-14	0-0	2-6	9	14 2		20	1	1		1 34
03	Annie Hughes	g	3-6	1-2	0-0	2	2 4	1 2	7	1	3	1	1 25
13	Kira Lowery	g	0-0	0-0	0-0	0	1 1	2	ó	3	4	0	0 15
23	H. Scott-Gravson	9	6-13	1-4	5-7	3	1 4		18	4	5		3 31
01	Keva Patton		0-1	0-1	0-0	0	0 0	1	o	1	2	0	0 10
02	Sania Wells		2-7	1-3	3-4	0	0 0	0	8	1	2	0	0 23
05	Aicha Coulibaly		1-4	0-0	0-0	1	0 1	1	2	0	0	0	0 8
11	Romi Levy		1-4	0-2	0-0	2	1 3	2	2	0	2	0	1 14
22	Alaina Rice		0-5	0-2	0-0	1	1 2	2 1	0	1	3	0	0 19
30	M. Robinson-Nwagwu		0-1	0-1	0-0	0	1 1		0	1	2	0	1 6
	Team					2	3 5	5					
_	Totals		22-60	3-17	10-17	22	25 47	12	57	13	27	1	8 200
1.0	- FG %: 5-14 35.7% 2nd:	5-12	41.7%	3rd: 7-15	46.7%	4th:	5-19	26.3%		: 22-	60 26	7%	Deadball
	3FG %: 0-2 0.0%	1-3	33.3%	2-5	40.0%	401.	0-7	0.0%	Califi	3-1	7 17.	6%	Rebounds
	FT %: 4-5 80.0%	3-8	37.5%	3-3	100.0%		0-1	0.0%		10-	17 58.	8%	3
	ials: Carmen Portorreal,Mar			uglas Knig	ht								
	nical fouls: Belmont-None.	Aubur	n-None.										
	ndance: 515 )-21 Women's Basketball, Re	ound-	0 Aubur	n ve Balm	ont Plave	d at i	Auburn	Iren					
LOLI	21 Homen's busicebuilt to	ouno.	o. Auburi	i va beim	one. i nuye	u ut i	Rubuilli	-u cm					
	re by periods	1st	2nd 3rd		Total			In	0		2nd	Fast	
Belr	nont	26	19 18		78		Points BEL	Paint 34	T/ 3		hance 14	Break 8	Bench 19
Aub	um	14	14 19	10	57		AU	30	1		9	6	12
	FG - BEL 4th-01:14, AU 4th-02 st lead - BEL by 21 4th-00:23.		2 1et-00-	16							times.		
	ed for 35:03. AU led for 02:52.								eed Cli	get		rea.	

AUBURN-- Auburn senior Unique Thompson had 20 points, 23 rebounds and hit a major milestone with her 1,000th career rebound, but the Tigers could not overcome turnover troubles in a 78-57 loss to Belmont Sunday afternoon at Auburn Arena.

Thompson became the fifth player at Auburn to surpass the 1,000-rebound mark for her career with her 13th board of the day. With 23 rebounds in the contest, Thompson now sits fourth in career rebounds with 1,010, passing Vickie Orr (1,006).

But Auburn (5-3), playing its third game in five days, turned the ball over a season-high 27 times, leading to 31 points for Belmont (4-2). The Tigers also saw the Bruins hit 11 3-pointers and shoot 50 percent from long range.

Thompson's effort was her second 20-point, 20-rebound game of the season; Auburn had only had five such games in program history heading into the year. Her 23 rebounds tied her career-high, which also ranks as the third-most in a single game in Auburn history. It was also her seventh straight double-double and 49th of her career as she continues to lead the nation in that category.

Redshirt sophomore Honesty Scott-Grayson also had her third straight strong performance with a career-high 18 points along with four rebounds, four assists and a team-leading three steals. Sania Wells added eight points, and Annie Hughes had seven.

The Tigers out-rebounded Belmont 47-30, but the Bruins controlled nearly every other statistical category. Auburn shot 37 percent (22-60) from the field and just 3-of-17 (18%) from 3-point range.

Auburn fell behind 26-14 after one quarter, thanks in large part to 10 turnovers in the first 10 minutes. The Tigers would get as close as eight points, but seemingly every time the Tigers would chip away, Belmont would answer with a big shot of its own. The Bruins led 45-28 at the half.

Conley Chinn led four Bruins in double figures with 21 points while Destinee Wells added 15. Jamilyn Kinney added 11 steals.

Game 9: Dec. 31, 2020
LSU 56, Auburn 43
Pete Maravich Assembly Center
Baton Rouge, La.

#### e - Geme Totele - Finel Statistic Auburn vs LSU 12/31/20 6:00 pm at Baton Rouge, LA Auburn 43 • 5-4,0-1 SEC Player Romi Levy Jola Jordan Jola Jordan Jola Jordan Sonia Wells Zania Wells Alyria Rice Alyria Reess Alyria Reess Anice Hughes Anica Coulibaly Kira Lowery M. Robinson-Nwagwu Team 4-12 1-10 0-5 2-6 4-12 0-0 1-4 1-1 4-8 0-0 Min 30 20 16 24 33 8 24 7 23 2 13 2 5 0 1 1 2 2 4 2 1 0 0 0 2 8 0 5 8 2 3 2 12 0 0 1 0 0 1 0 2 3 2 3 3 0 3 50112010000 0 1 0 1 0-0 0 0 0 2 6-8 14 25 39 18 43 7 24 Team 17-60 3-18 4 10 200 3rd: 4-17 23.5% 1-7 14.3% 1-2 50.0% 4th: 3-12 25.0% 0-2 0.0% 0-0 0.0% Game: 17-60 28.3% Deadball 3-18 16.7% Rebound: 6-8 75.0% 2 LSU 56 • 3-4,1-0 SEC Tota Player Awa Trasi Faustine Aifuwa Khayla Pointer Domonique Davis Rakell Spencer Jailin Cherry Tiara Young Sarah Shematsi Ajae Petty Karli Seay Sharna Ayres Team FG-FGA FG-FGA FT-FTA Off Def Tot TP Off Def Tot 5 1 6 3 7 10 2 3 5 0 2 2 0 7 7 1 0 3 3 0 0 0 1 1 2 3 5 0 0 0 0 1 1 1 2 2 3 5 Min 21 27 33 24 20 19 20 11 10 5 10 2-6 2-10 5-13 1-4 1-4 3-6 3-6 0-3 1 0 0 3 4 4 0 5 2 0 2 4 0 2 0 1 0 1 0-1 0-0 0-4 0-0 0-1 0-0 0-2 0-0 0-2 0-0 0-0 0-0 0-1 3-3 2-2 4-4 0-0 2-2 2-2 2-2 2-2 0-0 1-2 0-0 0-0 4 2 2 2 0 1 0 0 0 0 0 0 0 0 0 0 6 14 2 8 8 0 5 2 2 1 2 1 1 2 1 0 0 2-3 1-2 1-3 0 0 0 0 1 0 1 0 0 2 0 0 Team 0-9 14-15 14 29 5 43 13 3 11 200 21-60 56 10 19 1st - FG %: 3-15 20.0% 3FG %: 0-4 0.0% FT %: 2-2 100.0% 2nd: 5-13 38.5% 0-2 0.0% 1-2 50.0% 3rd: 8-17 47.1% 0-2 0.0% 4-4 100.0% 4th: 5-15 33.3% 0-1 0.0% 7-7 100.0% Game: 21-60 35.0% Deadball 0-9 0.0% Rebounds 14-15 93.3% 1 Officials: Saif Esho,Maggie Tieman,Billy Smith Technical fouls: Auburn-None. LSU-None. Attendance: 687 2020-21: Women's Basketball. Round: 0. Auburn vs LSU. Played at Maravich Assemb 1st 2nd 3rd 4th Total 14 13 10 6 43 8 11 20 17 56 In Off 2nd Fast Points Paint T/O Chance Break Bench AU 22 7 10 6 19 LSU 30 22 16 12 25 Last FG - AU 4th-01:06, LSU 4th-01:54. Largest lead - AU by 13 3rd-07:14, LSU by 13 4th-01:54. AU led for 23:59. LSU led for 12:49. Game was tied for 03:12. Score tied - 2 times. Lead changed - 2 times

**BATON ROUGE, La.**-- Auburn got strong play from its freshmen in their first SEC road game, but second-half turnover troubles plagued Auburn in a 56-43 loss at LSU Thursday night.

Auburn (5-4, 0-1 SEC) led by eight at halftime and got a combined 20 points and 16 rebounds from freshmen Romi Levy and Aicha Coulibaly, but relentless pressure from LSU (3-4, 1-0) led to 24 turnovers that LSU converted into 22 points.

Coulibaly led Auburn with a career-high 12 points. Levy added eight points and a career-high 11 rebounds, along with 5 steals.

As a team, Auburn shot a season-low 28.3 percent from the field (17-60) and 3-of-18 (16.7%) from 3-point range. Auburn pulled down 39 rebounds to LSU's 43 and forced LSU into 19 turnovers.

The Auburn rookies contributed more than half of the team's first-half points as Auburn took a 27-19 lead at the break. Levy had six points and nine rebounds in the opening half while Coulibaly had 10 points, including her first career 3-pointer. Auburn also forced LSU into 12 first-half turnovers.

But in the second half, Auburn struggled to get the ball across half court with 13 turnovers leading to 17 LSU points. A seven-point lead quickly turned into a two-point deficit late in the third quarter as Auburn went nearly six minutes without a basket, and LSU continued to turn up the pressure in the fourth as Auburn again struggled to score.

Auburn was without the services of leading scorer and rebounder Unique Thompson, who missed the game for medical reasons.

Khayla Pointer led LSU with 14 points. Tiara Young and Jailin Cherry added eight apiece.

Game 10: Jan. 3, 2021 Georgia 76, Auburn 44 Auburn Arena Auburn, Ala.

Ge	orgia 76 • 9-1,1-1 SEC													
		Tota	al 3-Ptr		Reb	ound	ls							
	Player	EG-E	GALFG-FGA	FT-FTA	Off I	Def T	ot	PF	TP	A	то	Blk	Sti	Min
20	Jordan Isaacs			0-0	2	5	7	1	4	1	3	0	0	17
14		5-1		3-4	2	3	ś	3	13	0	1	4	1	19
12	Gabby Connally			1-2	ō	0	ő	1	9	1	î	0	1	15
11	Maya Caldwell		1-3	0-1	0	2	2	2	9	2	2	0	1	23
23	Que Morrison			0-0	1	2	3	õ	ő	5	4	ŏ	4	15
00	Zoesha Smith	0-1	0-0	0-0	1	0	1	1	ō	Ö	1	Ö	1	6
11	Chloe Chanman	0-1	0-1	0-0	0	1	1	3	0	3	3	0	1	20
33	Sarah Ashlee Barker	3-7	1-4	0-0	0	4	4	1	7	2	2	Ö	1	19
04	Mikavla Coombs	3-6	0-0	2-2	2	2	4	0	8	2	2	0	2	20
10	Caitlin Hose	0-3	0-2	0-0	0	1	1	0	0	0	1	0	0	8
15	Maori Davenport	1-1		0-0	0	0	0	1	2	0	0	2	1	8
22	Malury Bates	2-5	0-0	2-2	1	2	3	1	6	2	1	0	0	13
35	Javyn Nicholson	4-6	0-0	1-2	2	6	8	2	9	0	1	0	0	17
	Team				2	2	4							
	Totals	31-6	2 5-14	9-13	13	30 ·	43	16	76	18	22	6	13	200
	3FG %: 3-5 60.0% 1-1 FT %: 1-2 50.0% 2-2	100.09		25.0% 0.0%		0-4 6-8		0%		5-1- 9-1	1 3	5.7% 9.2%	R	ebouni 4
Aul	burn 44 • 5-5.0-2 SEC											9.2%		4
Aul	burn 44 • 5-5,0-2 SEC	Tota	al 3-Ptr		Reb	ound	ls					9.276		4
				FT-FTA				PF	тр				Sti	
	Player	FG-F	GA FG-FGA	FT-FTA		Def T	ot		TP		то	Blk	Stl	Min 34
14	Player Romi Levy	FG-F	GA FG-FGA		Off I			PF 2 3	TP 0 9	A			Stl 6	Min
## 11 14	Player Romi Levy	FG-F	GA FG-FGA 0-4 4 1-5	0-0	Off I	Def T 3	ot 3	2	0	A 0	<u>TO</u> 2	Blk 0	6	Min 34
## 11 14 01	Player Romi Levy Jala Jordan Keya Patton	FG-F 1 0-1 1 3-9	GA FG-FGA 0-4 4 1-5 0-1	0-0	0ff   0 1	0 0 0 0	ot 3	2	0	A 0 0	TO 2 3	Blk 0 1	6 0	Min 34 17
## 11 14 01 22	Player Romi Levy Jala Jordan Keya Patton	FG-F f 0-1 f 4-1 g 3-9 g 1-9	GA FG-FGA 0-4 4 1-5 0-1 0-0	0-0 0-1 6-7	0ff 1 1 2	0 1	ot 3 1 3	2 3 1	0 9 12	A 0 0	TO 2 3 2	Blk 0 1	6 0 1	Min 34 17 27
## 11 14 01 22 23	Player Romi Levy Jala Jordan Keya Patton Alaina Rice	FG-F f 0-1 f 4-1 g 3-9 g 1-9	GA FG-FGA 0-4 4 1-5 0-1 0-0 0-0	0-0 0-1 6-7 1-2	0 1 2 2	0 1 2	ot 3 1 3 4	2 3 1 1	0 9 12 3	A 0 0 0	TO 2 3 2 5	Blk 0 1 0	6 0 1 0	Min 34 17 27 19
## 11 14 01 22 23 00	Player Romi Levy Jala Jordan Keya Patton Alaina Rice H. Scott-Grayson	FG-F f 0-1 f 4-1 g 3-9 g 1-9 g 2-9	GA FG-FGA 0-4 4 1-5 0-1 0-0 0-0 0-0 0-0	0-0 0-1 6-7 1-2 2-2	0 1 2 2 1	Def T 3 0 1 2 3	ot 3 1 3 4 4	2 3 1 1 2	0 9 12 3 6	A 0 0 0 0	TO 2 3 2 5 0	Blk 0 1 0 0	6 0 1 0	Min 34 17 27 19 17
11 14 22 23 10 12	Player Romi Levy Jala Jordan Keya Patton Alaina Rice H. Scott-Grayson Alycia Reese	FG-F f 0-7 f 4-1 g 1-5 g 1-5 g 0-0 0-1 1-7	GA FG-FGA 0-4 1-5 0-1 0-0 0-0 0-0 0-0 0-0 0-0 0-0	0-0 0-1 6-7 1-2 2-2 0-0 0-0 1-2	0ff 1 2 2 1 0 0 0	Def T 3 0 1 2 3 0 0 0 3	Tot 3 1 3 4 4 0 0 3	2 3 1 1 2 0 0 1	0 9 12 3 6 0 0 3	A 0 0 0 0 1 0 0 0	TO 2 3 2 5 0	Blk 0 1 0 0 0	6 0 1 0 1 0 0	Min 34 17 27 19 17 4 10 22
11 14 11 22 23 10 12 12 13	Player Romi Levy Jala Jordan Keya Patton Alaina Rice H. Scott-Grayson Alycia Reese Sania Wells Annie Hughes Alcha Coulibaly	FG-F f 0-1 f 4-1 a 3-9 a 1-9 a 2-9 0-0 0-1 1-2 3-9	GA FG-FGA 7 0-4 4 1-5 0 0-1 5 0-0 5 0-0 0 0-0 0 0-0 1 0-0 7 0-1	0-0 0-1 6-7 1-2 2-2 0-0 0-0 1-2 0-1	0ff 1 2 2 1 0 0 0 0	Def T 3 0 1 2 3 0 0 3 2	ot 3 1 3 4 4 0 0 3 2	2 3 1 1 2 0 0 1 2	0 9 12 3 6 0 0 3 6	A 0 0 0 1 0 0 0 0 0	TO 2 3 2 5 0 0 1 3 1	Blk 0 1 0 0 0 0 0	6 0 1 0 1 0 0 1 2	Min 34 17 27 19 17 4 10 22 24
## 11 14 01 22 23 00 02 02 03 05	Player Romi Levy Jala Jordan Keya Patton Alaina Rice H. Scott-Grayson Alycia Reese Sania Wells Annie Hughes Aicha Coulibaly Kira Lowery	FG-F f 0-7 f 4-1 a 3-9 a 2-9 0-0 0-1 1-2 3-7 1-1	GA FG-FGA 0-4 4 1-5 0-1 0-0 0-0 0-0 0-0 0-0 0-0 0-0	0-0 0-1 6-7 1-2 2-2 0-0 0-0 1-2 0-1 1-3	0ff 1 2 2 1 0 0 0 0 0 0 0	Def T 3 0 1 2 3 0 0 3 2 1	ot 3 1 3 4 4 0 0 3 2 1	2 3 1 1 2 0 0 1 2 0	0 9 12 3 6 0 0 3 6 3	A 0 0 0 1 0 0 0 0 0 0 1	TO 2 3 2 5 0 1 3 1 5	Blk 0 1 0 0 0 0 0 0 1 0	6 0 1 0 1 0 1 2 0	Min 34 17 27 19 17 4 10 22 24 12
11 14 11 12 23 10 10 22 23 10 22 23 10 22 23 23 24	Player Romi Levy Jala Jordan Keya Patton Alaina Rice H. Scott-Grayson Alycia Reese Sania Wells Annie Hughes Aicha Coulibaly Kira Lowery Carsen McFadden	FG-F f 0-7 f 4-1 a 3-9 j 1-5 a 2-5 0-0 0-1 1-2 3-7 1-1 0-0	GA FG-FGA 7 0-4 4 1-5 0 0-1 6 0-0 0 0-1 0 0-0 0 0 0	0-0 0-1 6-7 1-2 2-2 0-0 0-0 1-2 0-1 1-3 0-0	Off 1 0 1 2 2 1 0 0 0 0 0 0 0 0 0 0 0	Def T 3 0 1 2 3 0 0 3 2 1 0 0 3 2 1 0 0 3 2 1 0 0 0 0 0 0 0 0 0 0 0 0 0	ot 3 1 3 4 4 0 0 3 2 1 0	2 3 1 1 2 0 0 1 2 0 0 0	0 9 12 3 6 0 0 3 6 3 0	A 0 0 0 1 0 0 0 0 0 0 0 1 0 0	TO 2 3 2 5 0 0 1 3 1 5 1	Blk 0 1 0 0 0 0 0 0 0 0 0 0 0 0 0 0	6 0 1 0 1 0 0 1 2 0 0	Min 34 17 27 19 17 4 10 22 24 12 5
11 14 11 12 23 10 10 22 23 10 22 23 10 22 23 23 24	Player Romi Levy Jala Jordan Keya Patton H. Scott-Grayson Alyda Resee Sania Wells Annie Hughes Aicha Coulibaly Kira Lowery Carsen McFadden M. Robinson-Niwagwu	FG-F f 0-7 f 4-1 a 3-9 a 2-9 0-0 0-1 1-2 3-7 1-1	GA FG-FGA 7 0-4 4 1-5 0 0-1 6 0-0 0 0-1 0 0-0 0 0 0	0-0 0-1 6-7 1-2 2-2 0-0 0-0 1-2 0-1 1-3	Off 1 0 1 2 2 1 0 0 0 0 0 0 0 0 0 0 0 0 0	Def T 3 0 1 2 3 0 0 3 2 1 0 1 1 1 0 1 1 2 3 0 0 1 1 2 3 0 0 1 1 2 3 0 0 1 1 2 3 0 0 1 1 2 3 0 0 1 1 1 1 1 1 1 1 1 1 1 1 1	ot 3 1 3 4 4 0 0 3 2 1 0 1	2 3 1 1 2 0 0 1 2 0	0 9 12 3 6 0 0 3 6 3	A 0 0 0 1 0 0 0 0 0 0 1	TO 2 3 2 5 0 0 1 3 1 5 1 3	Blk 0 1 0 0 0 0 0 0 1 0	6 0 1 0 1 0 1 2 0	Min 34 17 27 19 17 4 10 22 24 12
11 14 11 12 23 10 10 22 23 10 22 23 10 22 23 23 24	Player Romi Levy Jala Jordan Keya Paton Alaina Rice H. Scott-Grayson Alyda Rese Sania Wells Annie Hughesh Kira Loweny Carsen McFadden M. Robinson-Nwagwu Team	FG-F f 0-7 f 4-1 3-9 7 2-5 0-0 0-1 1-7 1-7 1-1 0-0 1-1	GA         FG-FGA           0-4         1-5           0-1         0-0           0-0         0-0           0-0         0-0           0-0         0-0           0-0         0-0           0-0         0-0           0-0         0-0           0-0         0-0           0-0         0-0           0-0         0-0           0-0         0-0	0-0 0-1 6-7 1-2 2-2 0-0 0-0 1-2 0-1 1-3 0-0 0-0	Off 1 0 1 2 2 1 0 0 0 0 0 0 0 0 0 0 0 0 0	Def T 3 0 1 2 3 0 0 3 2 1 0 1 2 1 0 1 2 1 2 3 0 0 1 2 1 2 3 0 0 1 2 3 0 0 1 2 3 0 0 1 2 3 0 0 1 2 3 0 0 1 2 1 1 2 1 1 2 1 1 1 2 1 1 1 1 1 1 1 1 1 1 1 1 1	ot 3 1 3 4 4 0 0 3 2 1 0 1 5	2 3 1 1 2 0 0 1 2 0 0 1 2 0 1	0 9 12 3 6 0 0 3 6 3 0 2	A 0 0 0 1 0 0 0 0 0 1 0 0 0	2 3 2 5 0 0 1 3 1 5 1 3 1 3 1	Blk 0 0 0 0 0 0 0 0 0 0 0 0 0 0 0 0 0 0 0	6 0 1 0 1 0 0 1 2 0 0 1	Min 34 17 27 19 17 4 10 22 24 12 5 9
11 14 11 12 23 10 10 22 23 10 22 23 10 22 23 23 24	Player Romi Levy Jala Jordan Keya Patton H. Scott-Grayson Alyda Resee Sania Wells Annie Hughes Aicha Coulibaly Kira Lowery Carsen McFadden M. Robinson-Niwagwu	FG-F f 0-7 f 4-1 a 3-9 j 1-5 a 2-5 0-0 0-1 1-2 3-7 1-1 0-0	GA         FG-FGA           0-4         1-5           0-1         0-0           0-0         0-0           0-0         0-0           0-0         0-0           0-0         0-0           0-0         0-0           0-0         0-0           0-0         0-0           0-0         0-0           0-0         0-0           0-0         0-0	0-0 0-1 6-7 1-2 2-2 0-0 0-0 1-2 0-1 1-3 0-0	Off 1 0 1 2 2 1 0 0 0 0 0 0 0 0 0 0 0 0 0	Def T 3 0 1 2 3 0 0 3 2 1 0 1 2 1 0 1 2 1 2 3 0 0 1 2 1 2 3 0 0 1 2 3 0 0 1 2 3 0 0 1 2 3 0 0 1 2 3 0 0 1 2 1 1 2 1 1 2 1 1 1 2 1 1 1 1 1 1 1 1 1 1 1 1 1	ot 3 1 3 4 4 0 0 3 2 1 0 1 5	2 3 1 1 2 0 0 1 2 0 0 0	0 9 12 3 6 0 0 3 6 3 0	A 0 0 0 1 0 0 0 0 0 0 0 1 0 0	TO 2 3 2 5 0 0 1 3 1 5 1 3	Blk 0 1 0 0 0 0 0 0 0 0 0 0 0 0 0 0	6 0 1 0 1 0 0 1 2 0 0	Min 34 17 27 19 17 4 10 22 24 12 5
11 11 14 11 12 23 10 12 23 13 15 13 24 30	Player Romi Levy Jala Jordan Keya Paton Alaina Rice H. Scott-Grayson Alyda Rese Sania Wells Annie Hughesh Kira Loweny Carsen McFadden M. Robinson-Nwagwu Team	FG-F f 0-2 f 4-1 a 3-9 a 2-5 0-0 0-1 1-5 a 2-5 0-0 0-1 1-5 1-5 a 2-5 0-0 0-1 1-5 1-5 a 2-5 0-1 1-5 1-5 a 2-5 0-1 1-5 1-5 1-5 1-5 1-5 1-5 1-5 1	GA         FG-FGA           0-4         1-5           0-1         0-0           0-0         0-0           0-0         0-0           0-0         0-0           0-1         0-0           0-0         0-0           0-0         0-0           0-0         0-0           0-0         0-0           0-0         0-0           0-0         0-0           0-0         0-0           0-0         0-0           0-0         0-0	0-0 0-1 6-7 1-2 2-2 0-0 0-0 1-2 0-1 1-3 0-0 0-0 11-18 * 7.7%	Off 1 0 1 2 2 1 0 0 0 0 0 0 0 0 0 0 0 0 0	Def T 3 0 1 2 3 0 0 3 2 1 0 1 2 1 0 1 2 1 2 3 0 0 1 2 1 2 3 0 0 1 2 3 0 0 1 2 3 0 0 1 2 3 0 0 1 2 3 0 0 1 2 1 1 2 1 1 2 1 1 1 2 1 1 1 1 1 1 1 1 1 1 1 1 1	Tot 3 1 3 4 4 0 0 3 2 1 0 1 5 27 41	2 3 1 1 2 0 0 1 2 0 1 2 0 1 1 3 7%	0 9 12 3 6 0 0 3 6 3 0 2 44	A 0 0 0 1 0 0 0 0 0 1 0 0 0	TO 2 3 2 5 0 0 1 3 1 5 1 3 1 2 2 3 2 5 0 0 1 3 1 2 3 1 2 3 2 5 0 0 0 1 3 1 5 1 2 5 1 2 5 1 2 5 1 2 5 1 2 1 5 1 2 1 5 1 2 1 5 1 2 1 5 1 2 1 5 1 2 1 5 1 2 1 5 1 2 1 5 1 2 1 5 1 2 1 5 1 2 1 5 1 2 1 5 1 2 1 5 1 2 1 5 1 5 1 5 1 5 1 5 1 5 1 5 1 5 1 5 1 5 1 5 1 5 1 5 1 5 1 5 1 5 1 5 1 5 1 5 1 5 1 5 1 5 1 5 1 5 1 5 1 5 1 5 1 5 1 5 1 5 1 5 1 5 1 5 1 5 1 5 1 5 1 5 1 5 1 5 1 5 1 5 1 5 1 5 1 5 1 5 1 5 1 5 1 5 1 5 1 5 1 5 1 5 1 5 1 5 1 5 1 5 1 5 1 5 1 5 1 5 1 5 1 5 1 5 1 5 1 5 1 5 1 5 1 5 1 5 1 5 1 5 1 5 1 5 1 5 1 5 1 5 1 5 1 5 1 5 1 5 1 5 1 5 1 5 1 5 1 5 1 5 1 5 1 5 1 5 1 5 1 5 1 5 1 5 1 5 1 5 1 5 1 5 1 5 1 5 1 5 1 5 1 5 1 5 1 5 1 5 1 5 1 5 1 5 1 5 1 5 1 5 1 5 1 5 1 5 1 5 1 5 1 5 1 5 1 5 1 5 1 5 1 5 1 5 1 5 1 5 1 5 1 5 1 5 1 5 1 5 1 5 1 5 1 5 1 5 1 5 1 5 1 5 1 5 1 5 1 5 1 5 1 5 1 5 1 5 1 5 1 5 1 5 1 5 1 5 1 5 1 5 1 5 1 5 1 5 1 5 1 5 1 5 1 5 1 5 1 5 1 5 1 5 1 5 1 5 1 5 1 5 1 5 1 5 1 5 1 5 1 5 1 5 1 5 1 5 1 5 1 5 1 5 1 5 1 5 1 5 1 5 1 5 1 5 1 5 1 5 1 5 1 5 1 5 1 5 1 5 1 5 1 5 1 5 1 5 1 5 1 5 1 5 1 5 1 5 1 5 1 5 1 5 1 5 1 5 1 5 1 5 1 5 1 5 1 5 1 1 1 1 1 1 1 1 1 1 1 1 1	Blk 0 0 0 0 0 0 0 0 0 0 0 0 0 0 0 0 0 0 0	6 0 1 0 1 0 0 1 2 0 0 1 1 2 0 1 1 2 0 1	Min 34 17 27 19 17 4 10 22 24 12 5 9 200 eeadba
11 14 12 12 13 10 12 13 13 13 14 15t	Player Romi Levy Jala Jordan Keya Patton Alaina Rice H, Scott-Gravson H, Scott-Gravson Annie Hughes Annie Hughes Annie Hughes Archa Coulbaly Kira Lowery Carsen McFadden M, Robinson-Niwagiwu Team Totale José et al. 2016 2016 2016 51	FG-F f 0-5 f 4-1 a 3-6 g 1-5 g 2-5 g 2-5 g 1-5 g	GA         FG-FGA           4         1-5           0         0-1           i         0-0           i         0-1           i         0-0           i         0-0           i         0-4           e         Kanther           a Coulibaly.         A	0-0 0-1 6-7 1-2 2-2 0-0 0-0 1-2 0-1 1-3 0-0 0-0 11-18 8 7.7% 0.0%	Off 1 0 1 2 2 2 1 0 0 0 0 0 0 0 0 0 0 0 0 0	Def T 3 0 1 2 3 0 0 3 2 1 0 0 3 2 1 0 0 1 2 3 0 0 1 2 3 0 0 1 2 3 0 0 1 1 2 3 0 0 0 1 1 2 3 0 0 0 1 1 2 3 0 0 0 1 1 2 3 0 0 0 1 1 2 3 0 0 0 1 1 1 1 1 1 1 1 1 1 1 1 1	Tot 3 1 3 4 4 0 0 3 2 1 0 1 5 27 41 0 1 5 71	2 3 1 1 2 0 0 1 2 0 0 1 1 2 0 0 1 1 3 7% 4%	0 9 12 3 6 0 0 3 6 3 0 2 44	A 0 0 0 1 0 0 0 0 0 0 0 1 1 0 0 0 0 1 2 2	TO 2 3 2 5 0 0 1 3 1 5 1 3 1 2 2 3 2 5 0 0 1 3 1 2 3 1 2 3 2 5 0 0 0 1 3 1 5 1 2 5 1 2 5 1 2 5 1 2 5 1 2 1 5 1 2 1 5 1 2 1 5 1 2 1 5 1 2 1 5 1 2 1 5 1 2 1 5 1 2 1 5 1 2 1 5 1 2 1 5 1 2 1 5 1 2 1 5 1 2 1 5 1 2 1 5 1 5 1 5 1 5 1 5 1 5 1 5 1 5 1 5 1 5 1 5 1 5 1 5 1 5 1 5 1 5 1 5 1 5 1 5 1 5 1 5 1 5 1 5 1 5 1 5 1 5 1 5 1 5 1 5 1 5 1 5 1 5 1 5 1 5 1 5 1 5 1 5 1 5 1 5 1 5 1 5 1 5 1 5 1 5 1 5 1 5 1 5 1 5 1 5 1 5 1 5 1 5 1 5 1 5 1 5 1 5 1 5 1 5 1 5 1 5 1 5 1 5 1 5 1 5 1 5 1 5 1 5 1 5 1 5 1 5 1 5 1 5 1 5 1 5 1 5 1 5 1 5 1 5 1 5 1 5 1 5 1 5 1 5 1 5 1 5 1 5 1 5 1 5 1 5 1 5 1 5 1 5 1 5 1 5 1 5 1 5 1 5 1 5 1 5 1 5 1 5 1 5 1 5 1 5 1 5 1 5 1 5 1 5 1 5 1 5 1 5 1 5 1 5 1 5 1 5 1 5 1 5 1 5 1 5 1 5 1 5 1 5 1 5 1 5 1 5 1 5 1 5 1 5 1 5 1 5 1 5 1 5 1 5 1 5 1 5 1 5 1 5 1 5 1 5 1 5 1 5 1 5 1 5 1 5 1 5 1 5 1 5 1 5 1 5 1 5 1 5 1 5 1 5 1 5 1 5 1 5 1 5 1 5 1 5 1 5 1 5 1 5 1 5 1 5 1 5 1 5 1 5 1 5 1 5 1 5 1 5 1 5 1 5 1 5 1 5 1 5 1 5 1 5 1 5 1 5 1 5 1 5 1 5 1 5 1 5 1 5 1 5 1 5 1 5 1 5 1 5 1 5 1 5 1 5 1 5 1 5 1 5 1 5 1 5 1 5 1 5 1 5 1 5 1 5 1 5 1 5 1 5 1 5 1 5 1 1 1 1 1 1 1 1 1 1 1 1 1	Blk 0 1 0 0 0 0 0 0 0 0 0 0 0 0 0 0 0 0 0	6 0 1 0 1 0 0 1 2 0 0 1 1 2 0 1 1 2 0 1	Min 34 17 27 19 17 4 10 22 24 12 5 9 200 Deadba
111 14 01 22 03 05 13 24 30 1st 00 fric 20 20 20 20 20 20 20 20 20 20 20 20 20	Player           Romi Levy           Jala Jordan           Keya Patton           H. South Grayson           Ayda Resea           Sania Wells           Ancha Coulibaly           Kra Lowery           Carsen Kérádem           Vira Lowery           Totals           Totals           Grés + 61 30 %           Jacks Contant-Mergeru           Jacks Contant-Mergeru	FG-F f 0-5 f 4-1 3-9 1-5 3-9 1-5 0-0 0-1 1-5 3-5 1-5 0-0 0-1 1-5 3-5 0-0 0-1 1-5 3-5 1-5 0-0 0-1 1-5 3-5 1-5 1-5 1-5 1-5 1-5 1-5 1-5 1	GA         FG-FGA           7         0-4           4         1-5           0         0-1           0         0-0           0         0-0           0         0-0           0         0-0           0         0-0           0         0-0           0         0-0           0         0-0           0         0-0           0         0-0           0         0-0           0         0-0           44         e           e Kantner         3 coulibaly.           auru vs Geor         3rd           4th         th	0-0 0-1 6-7 1-2 2-2 0-0 0-0 1-2 0-1 1-3 0-0 0-0 11-18 8 7.7% 0.0%	Off 1 0 1 2 2 2 1 0 0 0 0 0 0 0 0 0 0 0 0 0	Def T 3 0 1 2 3 0 0 3 2 1 0 1 2 3 0 0 1 2 3 0 0 1 2 3 0 0 1 2 3 0 0 1 2 3 0 0 1 2 3 0 0 0 1 2 3 0 0 0 1 2 3 0 0 0 1 2 3 0 0 0 1 2 3 0 0 0 1 1 2 3 0 0 0 1 1 2 1 0 0 0 1 1 2 1 0 0 0 0 1 1 0 0 0 0 0 0 0 0 0 0 0 0 0	ot 3 1 3 4 4 0 0 3 2 1 0 1 5 27 41 0 1 5 27 41 0 0 1 5 27 41 0 0 1 5 2 1 0 0 1 5 1 0 1 1 5 1 1 1 1 1 1 1 1 1 1 1 1 1	2 3 1 1 2 0 0 0 1 2 0 0 0 1 1 3 7% 6 0% 6 1 1 3 7% 6 0% 1 1 1 2 0 0 0 1 1 2 0 0 0 1 1 1 2 0 0 0 1 1 1 2 0 0 0 0	0 9 12 3 6 0 0 3 6 3 0 2 2 44 6 am	A 0 0 0 0 1 1 0 0 0 0 0 1 1 0 0 0 2 2 1:1:1:1:1:1:1:1:1:1:1:1:1:1:1:1:1:1	TO 2 3 2 5 0 0 1 3 1 5 1 3 1 27 2 3 8 6 2 2 2 2 2 5 0 0 1 3 1 2 2 2 5 0 0 1 3 1 2 2 5 0 0 0 1 3 1 2 2 5 0 0 0 1 3 1 2 2 5 0 0 0 1 3 1 2 2 5 0 0 0 1 3 1 2 2 3 1 2 2 3 1 2 2 3 1 2 2 3 1 2 2 3 1 2 2 3 1 2 2 3 1 2 2 3 1 2 2 3 1 2 2 3 1 2 2 3 1 2 2 3 1 2 2 3 1 2 2 3 2 2 3 2 2 3 2 2 3 2 2 3 2 2 3 2 2 3 2 2 3 2 2 3 2 2 3 2 2 3 2 2 3 2 2 3 2 2 3 2 2 3 2 2 3 2 2 3 2 2 3 2 2 3 2 2 3 2 2 3 2 2 3 2 2 3 2 2 3 2 2 3 2 2 3 2 2 3 2 2 2 3 2 2 3 2 2 3 2 2 2 3 2 2 2 3 2 2 2 2 2 2 2 2 2 2 2 2 2	Blk 0 1 0 0 0 0 0 0 0 0 0 0 0 0 0 0 0 0 0	6 0 1 0 0 1 2 0 0 1 1 2 0 0 1 1 2 0 0 1 1 2 0 0 1 1 2 0 0 1 1 2 0 0 1 1 2 0 0 1 1 2 0 0 1 1 2 0 0 1 1 0 0 1 1 0 0 1 1 0 0 1 1 0 0 1 1 0 0 1 1 0 0 1 1 0 0 1 1 0 0 1 1 0 0 1 1 0 0 1 1 0 0 1 1 0 0 1 1 0 0 1 1 0 0 0 1 1 0 0 0 1 1 0 0 0 1 1 0 0 0 1 1 0 0 0 0 0 1 0 0 0 0 0 0 0 0 0 0 0 0 0 0 0 0 0 0 0 0	Min 34 17 27 19 17 4 10 22 24 12 5 9 200 Deadba ebounc 4
111 14 01 22 03 05 13 24 30 1st 00 fric 20 20 20 20 20 20 20 20 20 20 20 20 20	Player           Romi Levy           Jala Jordan           Keya Patton           H. Scott-Grayson           Alycia Resea           Sania Wells           Archa Coulibaly           Kra Lowery           Carsen McFadden           Mcha Coulibaly           Totals           Conson McFadden           Mathian Coulibaly           Totals           Conson McFadden           Mathian Carls Fourthal, Angelics Saineal Fouriat, Carls Fourthal, Angelics Saineal Fouriat, Georgin-Hone, Aubu dance: 637           -21 Winner's Basketball, Room           Label Levy Periodics	FG-F f 0-5 f 4-1 3-9 1-5 3-9 1-5 0-0 0-1 1-5 3-5 1-5 0-0 0-1 1-5 3-5 0-0 0-1 1-5 3-5 1-5 0-0 0-1 1-5 3-5 1-5 1-5 1-5 1-5 1-5 1-5 1-5 1	GA         FG-FGA           I         0-4           4         1-5           0         0-1           0         0-0           0         0-0           0         0-0           0         0-0           0         0-0           0         0-0           0         0-0           0         0-0           0         0-0           0         0-0           0         0-0           0         0-0           0         0-0           0         0-0           0         0-0           0         0-0           0         0-0           0         0-0           0         0-0           0         0-0           0         0-0           0         0-0           0         0-0           0         0-0           0         0-0           0         0-0           0         0-0           0         0-0           0         0-0           0         0-0           0	0-0 0-1 6-7 1-2 2-2 0-0 1-2 0-1 1-3 0-0 0-0 11-18 8 7.7% 0.0%	Off 0 1 2 2 1 0 0 0 0 0 0 0 0 0 0 0 0 0	Def T 3 0 1 2 3 0 0 3 2 1 0 0 3 2 1 0 0 1 2 3 0 0 1 2 3 0 0 1 2 3 0 0 1 1 2 3 0 0 0 1 1 2 3 0 0 0 1 1 2 3 0 0 0 1 1 2 3 0 0 0 1 1 2 3 0 0 0 1 1 1 1 1 1 1 1 1 1 1 1 1	ot 3 1 3 4 4 0 0 3 2 1 0 1 5 27 41 0 1 5 27 41 0 0 1 5 27 41 0 0 1 5 2 1 0 0 1 5 1 0 1 1 5 1 1 1 1 1 1 1 1 1 1 1 1 1	2 3 1 1 2 0 0 0 1 2 0 0 1 1 3 	0 9 12 3 6 0 0 3 6 3 0 2 2 44 Gam	A 0 0 0 0 0 0 0 0 0 0 0 0 0 0 0 0 0 0 0	TO 2 3 2 5 0 0 1 3 1 3 1 2 7 2 3 1 2 2 3 1 3 1 2 7 2 3 1 2 5 0 0 0 1 3 1 2 5 0 0 0 1 3 1 2 5 0 0 0 1 3 1 2 5 0 0 0 1 3 1 2 5 0 0 0 1 3 1 2 5 0 0 0 0 1 3 1 2 7 1 1 3 1 2 7 1 1 3 1 2 7 1 1 1 1 1 1 1 1 1 1 1 1 1	Blk 0 1 0 0 0 0 0 0 0 0 0 0 0 0 0 0 0 0 0	6 0 1 0 0 1 2 0 0 1 1 2 0 0 1 1 2 0 0 1 1 2 0 0 1 1 2 0 0 1 1 2 0 0 1 1 2 0 0 1 1 2 0 0 1 1 2 0 0 1 1 2 0 0 1 1 2 0 0 1 1 2 0 0 1 1 1 2 0 0 1 1 1 2 0 0 1 1 1 2 0 0 1 1 1 2 1 1 2 1 1 2 1 1 1 1	Min 34 17 27 19 17 4 10 22 24 12 5 9 200 Deadba

AUBURN-- Georgia's size and depth were too much to overcome for the Auburn women's basketball team Sunday afternoon as the Tigers fell 76-44 to the Lady Bulldogs at Auburn Arena.

The Tigers (5-5, 0-2 SEC), without leading scorer and rebounder Unique Thompson for the second straight game, were unable to get much going on offense and turned the ball over a season-high 27 times. Georgia (9-1, 1-1) converted those turnovers into 26 points and had seven players score at least eight points in the game.

Junior Keya Patton was Auburn's only player in double figures with 12 points, going 6-of-7 at the free-throw line. Jala Jordan added nine points. Romi Levy added a career-best six steals, the most by an Auburn player this season. Alaina Rice and Honesty Scott-Grayson were the Tigers' top rebounders with four apiece.

Auburn shot 30.8 percent from the field (16-52) and hit just one 3-pointer on 11 tries. Georgia shot 50 percent on the day (31-62) and out-rebounded the Tigers 43-27.

Jenna Staiti led the Lady Bulldogs with 13 points and four blocks. Gabby Connally, Maya Caldwell, Que Morrison and Javyn Nicholson all added nine points; Nicholson was the Dawgs' top rebounder with eight.

### Game 11: Jan. 7, 2021 *Ole Miss 62, Auburn 58* The Pavilion at Ole Miss Oxford, Miss.

Official Basketball Box Score – Game Totals – Final Statistics Auburn vs Ole Miss 01/07/21 6:00 pm at Oxford, MS

Auburn 58 • 5-6,0-3 SEC

			Total	3-Ptr			ooun	ds							
**	Player		FG-FGA	FG-FGA	FT-FTA	Off	Def	Tot		TP		то	Blk	Stl	Min
11	Romi Levy	f	6-10	1-5	0-0	0	4	4	3	13	2	0	0	2	33
14	Jala Jordan	f	2-5	0-3	0-2	1	3	4	3	4	1	1	0	0	27
01	Keya Patton	q	2-6	2-4	0-0	0	2	2	2	6	1	2	0	0	28
22	Alaina Rice	g	1-4	0-2	0-0	1	2	3	0	2	1	4	0	1	14
23	H. Scott-Grayson	q	9-16	3-5	2-2	1	4	5	4	23	2	4	0	3	30
00	Alycia Reese		0-2	0-2	0-0	0	0	0	0	0	1	0	0	0	4
02	Sania Wells		1-4	0-0	2-2	0	0	0	0	4	1	0	0	1	11
03	Annie Hughes		0-0	0-0	0-0	0	1	1	0	0	1	1	0	2	12
05	Aicha Coulibaly		2-6	0-0	0-0	1	1	2	1	4	1	1	0	0	15
13	Kira Lowery		0-1	0-0	0-0	0	1	1	2	0	1	0	0	0	12
30	M. Robinson-Nwagwu		0-1	0-0	2-2	0	0	0	0	2	6	2	0	3	14
	Team					2	4	6				2			
	Totals		23-55	6-21	6-8	6	22	28	15	58	18	17	0	12	200
14	- FG %: 4-14 28.6% 2nd:	7,18	38.9%	3rd: 4-11	36.4%	4th	8-12		6.7%	Game	: 23	55	11.8%		Deadball
	3FG %: 0-6 0.0% FT %: 0-0 0.0%	1-6	16.7%	3-6 2-4	50.0% 50.0%		2-3	6	6.7%		6.	21 3	28.6%		tebounds
	FT%: 0-0 0.0%	0-0	0.0%	2-4	50.0%		4-4	10	0.0%		6	8 .	/5.0%		1
OI	e Miss 62 • 7-1,1-1 SE	EC													
			Total	3-Ptr			ooun	ds							
**	Player		FG-FGA	FG-FGA	FT-FTA	Off	Def	Tot	PF	TP	A	то	Blk	Stl	Min
00	Shakira Austin	f	10-17	1-2	4-5	2	8	10	2	25	2	2	0	3	34
32	Ivanla Kitchens	f	3-4	0-0	0-2	1	2	3	3	6	1	2	0	0	18
02	Mimi Reid	q	2-5	1-1	0-0	0	2	2	1	5	6	6	0	0	28
03	Donnetta Johnson	g	2-5	0-1	3-3	0	3	3	0	7	6	3	1	1	34
21	Taylor Smith	q	0-5	0-1	1-2	1	1	2	0	1	2	1	0	2	23
04	Valerie Nesbitt		1-2	0-0	5-6	0	0	0	0	7	2	2	0	3	18
05	Snudda Collins		3-8	3-7	0-0	0	7	7	4	9	0	1	3	0	30
25	Tiya Douglas		1-3	0-0	0-0	0	1	1	1	2	0	2	0	1	15
	Team					3	3	6							
	Totals		22-49	5-12	13-18	7	27	34	11	62	19	19	4	10	200
	: - FG %: 6-12 50.0% 2nd:		46.2%	3rd: 7-16	43.8%	an	3.8		7.5%		: 22		14 9%		Deadball
19	3FG %: 2-4 50.0%	2-4	50.0%	1-2	50.0%	401	0.2		0.0%	Garma	5-	12 4	\$1.7%		tebounds
	FT %: 2-2 100.0%	2-3	66.7%	1-1	100.0%		8-12	2 6	6.7%		13	18 3	72.2%		3
	cials: Karleena Tobin,Laura M			s											
	hnical fouls: Auburn-None. Ol	le Mis	s-None.												
	ndance: 851 0-21 Women's Basketball. Ro														
202	U-21 Women's basketball. Ro	una:	U. Aubur	n vs Ole P	iiss. Piaye	at at	ine F	avii							
Sce	ore by periods	1st	2nd 3rd		Total				In	0		2nd	E		
	ourn	8	15 13	22	58		Point	ts	Paint 16	T/ 1		hanc 4		sak 5	Bench 10
Ole	Miss	16	16 16	14	62		OM		26	1		8		ь 3	10
_									20	-		2		-	
	FG - AU 4th-00:39, OM 4th-03:		40							core ti					
Larg	FG - AU 4th-00:39, OM 4th-03: est lead - AU None, OM by 12 3r ed for 00:00. OM led for 38:37.	rd-05:		for 01:03.						core ti sad ch					

**OXFORD, Miss.**-- Auburn sophomore Honesty Scott-Grayson scored a career-high 23 points, but the Tigers' best effort so far in SEC play came up just short in a 62-58 loss at Ole Miss Thursday night.

The Tigers trailed by as many as 12 points late in the third quarter, but opened the fourth on a 7-0 run and got within two in the final minute of the game. But Ole Miss made a pair of free throws in the closing seconds to secure the victory.

Scott-Grayson was 9-of-16 from the field and hit three times from 3-point range; she also led the Tigers with five rebounds and shared the team lead with three steals. Romi Levy added 13 points, and Morgan Robinson-Nwagwu equaled Scott-Grayson's steals total with three of her own.

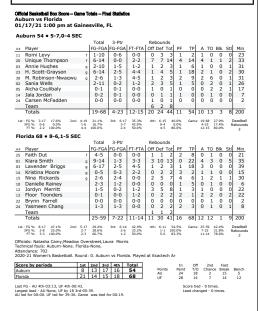
As a team, Auburn shot 41.8 percent (23-55) and was 6-of-21 from 3-point range (28.6%). But the fourth quarter saw the Tigers hit 8-of-12 shots as they nearly completed the comeback. Ole Miss outrebounded Auburn 34-28, but the Tigers turned 19 Rebel turnovers into 17 points, their best showing in the turnover department in SEC play.

A slow start saw Ole Miss take a 16-8 lead after one, but the Tigers never led the Rebels pull away; it was 32-23 at the half. Auburn then made three straight 3-pointers in the third to pull within four, but the Rebels ended the quarter on an 8-0 run to take a 12-point lead to the fourth. Auburn answered with a 7-0 run to start the final period, but Ole Miss got its lead back up to 10 at 59-49 with 3:13 to play. But over the next two-and-a-half minutes, Auburn got a 3-pointer from Scott-Grayson, a layup from Aicha Coulibaly, and a pair of jumpers from Scott-Grayson and Levy for a 9-1 run to get within two at 60-58 with 39 seconds to play. But the Tigers were unable to force another Rebel turnover, and a foul under the basket gave Ole Miss two clinching free throws with 14 seconds left.

Shakira Austin led Ole Miss with 25 points and 10 rebounds. The Rebels shot 44.9 percent for the game and went 13-for-18 at the free-throw line.

### Game 16 | Auburn at Arkansas | Jan. 31, 2021

Game 12: Jan. 17, 2021 *Florida 68, Auburn 54* Stephen C. O'Connell Center Gainesville, Fla.



**GAINESVILLE, Fla.**-- A shorthanded Auburn women's basketball team stayed within striking distance of Florida throughout, but the Tigers could not overcome a poor shooting first half in a 68-54 loss Sunday at the O'Connell Center.

The Tigers traveled just eight scholarship players and one walk-on to Florida after a week that saw two games postponed due to COVID-19 protocols. But despite trailing by as many as 18 in the third quarter, Auburn cut the deficit to as few as seven midway through the fourth.

Unique Thompson, playing for the first time in four weeks, picked up where she left off with her eighth double-double of the season, posting 14 points and 14 rebounds. She also led Auburn with four assists and shared the team lead with two steals. Honesty Scott-Grayson led the Tigers with 18 points, and Morgan Robinson-Nwagwu added a career-high nine points in her first collegiate start.

Despite numerous good looks at the basket, the Tigers shot a season-low 27.9 percent from the field (19-68) while Florida was 25-of-59 (42.4%). The Tigers' defense came up big, especially in the second half, turning 12 Florida turnovers into 20 points. But despite out-rebounding the Gators 44-41, including 20 offensive rebounds, Auburn was only able to eke out two second-chance points.

The Tigers trailed 21-8 after one quarter, but the final 30 minutes only saw the Gators outscore Auburn by one point. It was 35-21 at halftime, but Auburn opened up the third quarter on an 8-0 run to cut it to a six-point game. Auburn, however, would get no closer.

Kiara Smith led Florida with 22 points and 13 rebounds, and Lavender Briggs added 18 points. Game 13: Jan. 21, 2021 #12 Kentucky 76, Auburn 71 Auburn Arena Auburn, Ala.

Ke	ntucky 76 • 11-3,4	-2 SE(	C												
			Total	3-Ptr		Reb	ound	ds							
	Plaver		FG-FGA	FG-FGA	FT-FTA	Off I	Def '	Tot	PF	TP	Α	то	Blk	Stil	Min
03	KeKe McKinnev	f	2-5	1-4	0-0	2	6	8	4	5	1	1	1	0	26
00	Olivia Owens	c	2-4	0-0	1-2	0	1	1	3	5	0	0	0	ol	15
05	Blair Green	9	7-9	2-3	2-2	ō	3	3	õ	18	1	2	õ	ō	32
10	Rhyne Howard	g	4-8	3-7	3-4	3	2	5	3	14	4	2	1	2	32
15	Chasity Patterson		2-8	1-5	2-2	1	2	3	õ	7	5	2	õ	4	21
01	Robyn Benton		3-11	2-6	2-3	2	1	3	1	10	1	0	0	1	23
13	Jazmine Massengill		1-4	1-3	0-0	1	2	3	1	3	7	3	0	1	17
14	Tatvana Wyatt		2-4	0-0	0-0	1	2	3	0	4	0	1	0	ol	15
44	Dre'Una Edwards		5-6	0-0	0-2	0	5	5	2	10	1	2	0	1	19
	Team					1	3	4				2			
	Totals		28-59	10-28	10-15	11	27	38	14	76	20	15	2	9	200
	3FG %: 4-7 57.1% FT %: 2-3 66.7%	d: 8-21 2-8 0-0	38.1% 25.0% 0.0%	3rd: 7-15 2-5 3-4	46.7% 40.0% 75.0%	4th:	5-11 2-8 5-8	25	.5% .0% .5%	Game	10- 10-	28 3	7.5% 5.7% 6.7%		ebour 1
Au	iburn 71 • 5-8,0-5 S	EC	Total	3-Ptr		Date	iouni								
	Plaver			FG-FGA	FT-FTA				PF	тр	А	то	BIk	stil	Min
						1	2	- 4	1	5	7	1	0	1	
	Romi Levy	f	2-6	1-2	0-2	1	3	4	1	5	7	1	0	1	
20	Unique Thompson	f	9-14	0-0	4-4	6		10	4	22	2	1	2	1	29
20 03	Unique Thompson Annie Hughes	f					4								29 16
20 03 23	Unique Thompson Annie Hughes H. Scott-Grayson	f 9 9	9-14 1-2	0-0 0-1	4-4 1-1	6	4	10 0	4	22 3	2	1	2	1	29 16 29
20 03 23 30	Unique Thompson Annie Hughes H. Scott-Grayson M. Robinson-Nwagw	f 9 9	9-14 1-2 4-16	0-0 0-1 0-4	4-4 1-1 2-2	6 0 2	4 0 6	10 0 8	4 1 4	22 3 10 4	201	1 0 3	2 0 0	1 1 3	29 16 29 17
20 03 23 30 00	Unique Thompson Annie Hughes H. Scott-Grayson	f 9 9	9-14 1-2 4-16 1-4	0-0 0-1 0-4 0-1	4-4 1-1 2-2 2-2	6 0 2 1	4 0 6	10 0 8 2	4 1 4 0	22 3 10	2 0 1 2	1 0 3 4	2 0 0	1 1 3 0	29 16 29 17 22
20 03 23 30 00 02	Unique Thompson Annie Hughes H. Scott-Grayson M. Robinson-Nwagw Alycia Reese	f 9 9	9-14 1-2 4-16 1-4 1-4	0-0 0-1 0-4 0-1 1-4	4-4 1-1 2-2 2-2 0-0	6 0 2 1 1	4 0 6 1 3	10 0 8 2 4	4 1 4 0 1	22 3 10 4 3	2 0 1 2 0	1 0 3 4 2	2 0 0 0	1 3 0 0	29 16 29 17 22 13
20 03 23 30 00 02 05	Unique Thompson Annie Hughes H. Scott-Grayson M. Robinson-Nwagw Alycia Reese Sania Wells	f 9 9	9-14 1-2 4-16 1-4 1-4 0-4	0-0 0-1 0-4 0-1 1-4 0-2	4-4 1-1 2-2 2-2 0-0 0-0	6 0 2 1 1 0	4 0 6 1 3 0	10 0 8 2 4 0	4 1 4 0 1	22 3 10 4 3 0	2 0 1 2 0 0	1 0 3 4 2 1	2 0 0 0 0 0	1 3 0 0 0	29 16 29 17 22 13 17
20 03 23 30 00 02 05 14	Unique Thompson Annie Hughes H. Scott-Grayson M. Robinson-Nwagw Alycia Reese Sania Wells Aicha Coulibaly	f 9 9	9-14 1-2 4-16 1-4 1-4 0-4 3-4	0-0 0-1 0-4 0-1 1-4 0-2 0-0	4-4 1-1 2-2 2-2 0-0 0-0 1-2	6 0 2 1 1 0 2	4 0 6 1 3 0 2	10 0 8 2 4 0 4	4 1 4 0 1 0 2	22 3 10 4 3 0 7	2 0 1 2 0 0 1	1 0 3 4 2 1 1	2 0 0 0 0 0 0 0	1 3 0 0 0 0	29 16 29 17 22 13 17 11
20 03 23 30 00 02 05 14	Unique Thompson Annie Hughes H. Scott-Grayson M. Robinson-Nwagw Alycia Reese Sania Wells Aicha Coulibaly Jala Jordan	f 9 9	9-14 1-2 4-16 1-4 1-4 0-4 3-4 4-9	0-0 0-1 0-4 0-1 1-4 0-2 0-0 3-5	4-4 1-1 2-2 2-2 0-0 0-0 1-2 0-0	6 0 2 1 1 0 2 0	4 0 1 3 0 2 1	10 0 8 2 4 0 4 1	4 1 4 0 1 0 2 1	22 3 10 4 3 0 7 11	2 0 1 2 0 0 1 0 1 0	1 0 3 4 2 1 1 0	2 0 0 0 0 0 0 0 0 0	1 1 3 0 0 0 0 0 0	29 16 29 17 22 13 17 11
11 20 03 23 30 00 02 05 14 22	Unique Thompson Annie Hughes H. Scott-Grayson M. Robinson-Nwagw Alycia Reese Sania Wells Aicha Coulibaly Jala Jordan Alaina Rice	f 9 9	9-14 1-2 4-16 1-4 1-4 0-4 3-4 4-9	0-0 0-1 0-4 0-1 1-4 0-2 0-0 3-5	4-4 1-1 2-2 2-2 0-0 0-0 1-2 0-0	6 0 2 1 1 0 2 0 1	4 0 6 1 3 0 2 1 2 2	10 0 8 2 4 0 4 1 3	4 1 4 0 1 0 2 1	22 3 10 4 3 0 7 11	2 0 1 2 0 0 1 0 1 0	1 0 3 4 2 1 1 0	2 0 0 0 0 0 0 0 0 0	1 1 3 0 0 0 0 0 0	29 16 29 17 22 13 17 11 23
20 03 23 30 00 02 05 14 22	Unique Thompson Annie Hughes H. Scott-Grayson M. Robinson-Nwagw Alycia Reese Sania Wells Aicha Coulibaly Jala Jordan Alaina Rice Team Totals	f 9 9	9-14 1-2 4-16 1-4 1-4 0-4 3-4 4-9 2-5	0-0 0-1 0-4 0-1 1-4 0-2 0-0 3-5 0-0	4-4 1-1 2-2 2-2 0-0 0-0 1-2 0-0 2-3 12-16	6 0 2 1 1 0 2 0 1 3 17	4 0 6 1 3 0 2 1 2 2	10 0 8 2 4 0 4 1 3 5 41 42 41	4 1 4 0 1 0 2 1 1	22 3 10 4 3 0 7 11 6 71	2 0 1 2 0 0 1 0 1 0 0	1 0 3 4 2 1 1 0 1 1 4 68 3 2		1 3 0 0 0 0 1 7	29 16 29 17 22 13 17 11 23 200
20 03 23 30 00 02 05 14 22 1st Offic Teck Attec 202	Unique Thompson Annie Hughes H. Scott-Grayson M. Robinson-Nwagw Alycia Reese Sania Wells Aicha Coulibaly Jala Jordan Alaina Rice Totals Totals Totals Totals Totals Tra 24 55.0% 21 Souther Statucky-Non indiance: 578	f 9 9 4 9 4 9 4 9 4 9 4 9 4 9 4 9 4 9 4 9	9-14 1-2 4-16 1-4 1-4 0-4 3-9 2-5 27-68 30.8% 83.3% d,Angelicz rm-None. 0. Auburn	0-0 0-1 0-4 0-1 1-4 0-2 0-0 3-5 0-0 5-19 3rd: 7-18 2-6 2-3 a Suffren n vs Kenb	4-4 1-1 2-2 0-0 0-0 1-2 0-0 2-3 12-16 33.3% 66.7%	6 0 2 1 1 0 2 0 1 3 17 4th:	4 0 1 3 0 2 1 2 2 4 9-19 9-0-4 3-3	10 0 8 2 4 0 4 1 3 5 41 100	4 1 4 0 1 2 1 1 1 15	22 3 10 4 3 0 7 11 6 71 3 Game	2 0 1 2 0 0 1 0 0 1 0 0 1 3 : 22- 5-1 12- 5-1 12-	1 0 3 4 2 1 1 0 1 1 4 68 3 2	2 0 0 0 0 0 0 0 0 0 0 0 0 0 0 0 0 0 0 0	1 3 0 0 0 0 1 7	29 16 29 17 22 13 17 11 23 200 200
20 03 23 30 00 02 05 14 22 1st 0ffii Teck Atte 202	Unique Thompson Annie Hughes H. Scott-Grayson M. Robinson-Nwagw Alycia Reese Sania Wells Aicha Coulibaly Jala Jordan Alaina Rice Team Totals Michael State Alaina Rice Team Totals Michael State Michael State Micha	f g g U g u d: 4-13 2-5 5-6 i Garlan e. Aubu Round:	9-14 1-2 4-16 1-4 0-4 3-4 4-9 2-5 27-68 30.9% 40.0% 83.3% d,Angelica rm-None. 0. Aubun 2nd 3rc	0-0 0-1 0-4 0-1 1-4 0-2 0-0 3-5 0-0 3rd: 7-18 2-3 a Suffren n vs Kentri 4 4th	4-4 1-1 2-2 0-0 0-0 1-2 0-0 2-3 12-16 33.3% 66.7% 4.5% 0.5% 0.5% 0.5% 0.5% 0.5% 0.5% 0.5% 0.5% 0.5% 0.5% 0.5% 0.5% 0.5% 0.5% 0.5% 0.5% 0.5% 0.5% 0.5% 0.5% 0.5% 0.5% 0.5% 0.5% 0.5% 0.5% 0.5% 0.5% 0.5% 0.5% 0.5% 0.5% 0.5% 0.5% 0.5% 0.5% 0.5% 0.5% 0.5% 0.5% 0.5% 0.5% 0.5% 0.5% 0.5% 0.5% 0.5% 0.5% 0.5% 0.5% 0.5% 0.5% 0.5% 0.5% 0.5% 0.5% 0.5% 0.5% 0.5% 0.5% 0.5% 0.5% 0.5% 0.5% 0.5% 0.5% 0.5% 0.5% 0.5% 0.5% 0.5% 0.5% 0.5% 0.5% 0.5% 0.5% 0.5% 0.5% 0.5% 0.5% 0.5% 0.5% 0.5% 0.5% 0.5% 0.5% 0.5% 0.5% 0.5% 0.5% 0.5% 0.5% 0.5% 0.5% 0.5% 0.5% 0.5% 0.5% 0.5% 0.5% 0.5% 0.5% 0.5% 0.5% 0.5% 0.5% 0.5% 0.5% 0.5% 0.5% 0.5% 0.5% 0.5% 0.5% 0.5% 0.5% 0.5% 0.5% 0.5% 0.5% 0.5% 0.5% 0.5% 0.5% 0.5% 0.5% 0.5% 0.5% 0.5% 0.5% 0.5% 0.5% 0.5% 0.5% 0.5% 0.5% 0.5% 0.5% 0.5% 0.5% 0.5% 0.5% 0.5% 0.5% 0.5% 0.5% 0.5% 0.5% 0.5% 0.5% 0.5% 0.5% 0.5% 0.5% 0.5% 0.5% 0.5% 0.5% 0.5% 0.5% 0.5% 0.5% 0.5% 0.5% 0.5% 0.5% 0.5% 0.5% 0.5% 0.5% 0.5% 0.5% 0.5% 0.5% 0.5% 0.5% 0.5% 0.5% 0.5% 0.5% 0.5% 0.5% 0.5% 0.5% 0.5% 0.5% 0.5% 0.5% 0.5% 0.5% 0.5% 0.5% 0.5% 0.5% 0.5% 0.5% 0.5% 0.5% 0.5% 0.5% 0.5% 0.5% 0.5% 0.5% 0.5% 0.5% 0.5% 0.5% 0.5% 0.5% 0.5% 0.5% 0.5% 0.5% 0.5% 0.5% 0.5% 0.5% 0.5% 0.5% 0.5% 0.5% 0.5% 0.5% 0.5% 0.5% 0.5% 0.5% 0.5% 0.5% 0.5% 0.5% 0.5% 0.5% 0.5% 0.5% 0.5% 0.5% 0.5% 0.5% 0.5% 0.5% 0.5% 0.5% 0.5% 0.5% 0.5% 0.5% 0.5% 0.5% 0.5% 0.5% 0.5% 0.5% 0.5% 0.5% 0.5% 0.5% 0.5% 0.5% 0.5% 0.5% 0.5% 0.5% 0.5% 0.5% 0.5% 0.5% 0.5% 0.5% 0.5% 0.5% 0.5% 0.5% 0.5% 0.5% 0.5% 0.5% 0.5% 0.5% 0.5% 0.5% 0.5% 0.5% 0.5% 0.5% 0.5% 0.5% 0.5% 0.5% 0.5% 0.5% 0.5% 0.5% 0.5% 0.5% 0.5% 0.5% 0.5% 0.5% 0.5% 0.5% 0.5% 0.5% 0.5% 0.5% 0.5% 0.5% 0.5% 0.5% 0.5% 0.5% 0.5% 0.5% 0.5% 0.5% 0.5% 0.5% 0.5% 0.5% 0.5% 0.5% 0.5% 0.5% 0.5% 0.5% 0.5% 0.5% 0.5% 0.5%	6 0 2 1 1 0 2 0 1 3 17 4th:	4 0 6 1 3 0 2 1 2 2 2 4 9-19 0-4 3-3 Aubu	10 0 8 2 4 0 4 1 3 5 41 100	4 1 4 0 1 1 2 1 1 1 1 5 	22 3 10 4 3 0 7 11 6 71 Game	2 0 1 2 0 0 1 0 0 1 0 0 1 3 :: 5-1 12: 5-1 12: 5-1 12: 5-1 12: 5-1 12: 5-1 12: 5-1 12: 5-1 12: 5-1 12: 5-1 12: 5-1 12: 5-1 12: 5-1 12: 5-1 12: 5-1 12: 5-1 12: 5-1 12: 5-1 12: 5-1 12: 5-1 12: 5-1 12: 5-1 12: 5-1 12: 5-1 12: 5-1 12: 5-1 12: 5-1 12: 5-1 12: 5-1 12: 5-1 12: 5-1 12: 5-1 12: 5-1 12: 5-1 12: 5-1 12: 5-1 12: 5-1 12: 5-1 12: 5-1 12: 5-1 12: 5-1 12: 5-1 12: 5-1 12: 5-1 12: 5-1 12: 5-1 12: 5-1 12: 5-1 12: 5-1 12: 5-1 12: 5-1 12: 5-1 12: 5-1 12: 5-1 12: 5-1 12: 5-1 12: 5-1 12: 5-1 12: 5-1 12: 5-1 12: 5-1 12: 5-1 12: 5-1 12: 5-1 12: 5-1 12: 5-1 12: 5-1 12: 5-1 12: 5-1 12: 5-1 12: 5-1 12: 5-1 12: 5-1 12: 5-1 12: 5-1 12: 5-1 12: 5-1 12: 5-1 12: 5-1 12: 5-1 12: 5-1 12: 5-1 12: 5-1 12: 5-1 12: 5-1 12: 5-1 12: 5-1 12: 5-1 12: 5-1 12: 5-1 12: 5-1 12: 5-1 12: 5-1 12: 5-1 12: 5-1 12: 5-1 12: 5-1 12: 5-1 12: 5-1 12: 5-1 12: 5-1 12: 5-1 12: 5-1 12: 5-1 12: 5-1 12: 5-1 12: 5-1 12: 5-1 12: 5-1 12: 5-1 12: 5-1 12: 5-1 12: 5-1 12: 5-1 12: 5-1 12: 5-1 12: 5-1 12: 5-1 12: 5-1 12: 5-1 12: 5-1 12: 5-1 12: 5-1 12: 5-1 12: 5-1 12: 5-1 12: 5-1 12: 5-1 12: 5-1 12: 5-1 12: 5-1 12: 5-1 12: 5-1 12: 5-1 12: 5-1 12: 5-1 12: 5-1 12: 5-1 12: 5-1 12: 5-1 12: 5-1 12: 5-1 12: 5-1 12: 5-1 12: 5-1 12: 5-1 12: 5-1 12: 5-1 12: 5-1 12: 5-1 12: 5-1 12: 5-1 12: 5-1 12: 5-1 12: 5-1 12: 5-1 12: 5-1 12: 5-1 12: 5-1 12: 5-1 12: 5-1 12: 5-1 12: 5-1 12: 5-1 12: 5-1 12: 5-1 12: 5-1 12: 5-1 12: 5-1 12: 5-1 12: 5-1 12: 5-1 12: 5-1 12: 5-1 12: 5-1 12: 5-1 12: 5-1 12: 5-1 12: 5-1 12: 5-1 12: 5-1 12: 5-1 12: 5-1 12: 5-1 12: 5-1 12: 5-1 12: 5-1 12: 5-1 12: 5-1 12: 5-1 12: 5-1 12: 5-1 12: 5-1 12: 5-1 12: 5-1 12: 5-1 12: 5-1 12: 5-1 12: 5-1 12: 5-1 12: 5-1 12: 5-1 12: 5-1 12: 5-1 12: 5-1 12: 5-1 12: 5-1 12: 5-1 12: 5-1 12: 5-1 12: 5-1 12: 5-1 12: 5-1 12: 5-1 12: 5-1 12: 5-1 12: 5-1 12: 5-1 12: 5-1 12: 5-1 12: 5-1 12: 5-1 12: 5-1 12: 5-1 12: 5-1 12: 5-1 12: 5-1 12: 5-1 12: 5-1 12: 5-1 12: 5-1 12: 5-1 12: 5-1 12: 5-1 12: 5-1 12: 5-1 12: 5-1 12: 5-1 12: 5-1 12: 5-1 12: 5-1 12: 5-1 12: 5-1 12: 5-1 12: 5-1 12: 5-1 12: 5-1 1112: 5-1 111111111111111111111111111111111	1 0 3 4 2 1 1 1 0 1 1 4 68 3 2 16 7 2 2nd	2 0 0 0 0 0 0 0 0 0 0 0 0 0 0 0 0 0 0 0	1 1 3 0 0 0 0 0 0 0 1 7 E 8 st	eadba eboun 1
20 03 23 30 00 02 05 14 22 1st 0ffii Teck Atte 202	Unique Thompson Annie Hughes H. Scott-Grayson M. Robinson-Nwagw Alycia Reese Sania Wells Aicha Coulibaly Jala Jordan Alaina Rice Totals Totals Totals Totals Totals Tra 24 55.0% 21 Souther Statucky-Non indiance: 578	f 9 9 4: 4-13 2-5 5-6 1 Garlan e. Aubu Round:	9-14 1-2 4-16 1-4 1-4 0-4 3-9 2-5 27-68 30.8% 83.3% d,Angelicz rm-None. 0. Auburn	0-0 0-1 0-4 0-1 1-4 0-2 0-0 3-5 0-0 5-19 3rd: 7-18 2-6 2-6 2-3 3 s Suffren n vs Kenb	4-4 1-1 2-2 0-0 0-0 1-2 0-0 2-3 12-16 33.3% 66.7%	6 0 2 1 1 0 2 0 1 3 3 17 4th:	4 0 1 3 0 2 1 2 2 4 9-19 9-0-4 3-3	10 0 8 2 4 0 4 1 3 5 41 100	4 1 4 0 1 1 0 2 1 1 1 15 (4%) 6 (0%) 6	22 3 10 4 3 0 7 11 6 71 3 Game	2 0 1 2 0 0 1 0 0 1 0 0 1 3 :: 5-1 12: 5-1 12: 5-1 12: 5-1 12: 5-1 12: 5-1 12: 5-1 12: 5-1 12: 5-1 12: 5-1 12: 5-1 12: 5-1 12: 5-1 12: 5-1 12: 5-1 12: 5-1 12: 5-1 12: 5-1 12: 5-1 12: 5-1 12: 5-1 12: 5-1 12: 5-1 12: 5-1 12: 5-1 12: 5-1 12: 5-1 12: 5-1 12: 5-1 12: 5-1 12: 5-1 12: 5-1 12: 5-1 12: 5-1 12: 5-1 12: 5-1 12: 5-1 12: 5-1 12: 5-1 12: 5-1 12: 5-1 12: 5-1 12: 5-1 12: 5-1 12: 5-1 12: 5-1 12: 5-1 12: 5-1 12: 5-1 12: 5-1 12: 5-1 12: 5-1 12: 5-1 12: 5-1 12: 5-1 12: 5-1 12: 5-1 12: 5-1 12: 5-1 12: 5-1 12: 5-1 12: 5-1 12: 5-1 12: 5-1 12: 5-1 12: 5-1 12: 5-1 12: 5-1 12: 5-1 12: 5-1 12: 5-1 12: 5-1 12: 5-1 12: 5-1 12: 5-1 12: 5-1 12: 5-1 12: 5-1 12: 5-1 12: 5-1 12: 5-1 12: 5-1 12: 5-1 12: 5-1 12: 5-1 12: 5-1 12: 5-1 12: 5-1 12: 5-1 12: 5-1 12: 5-1 12: 5-1 12: 5-1 12: 5-1 12: 5-1 12: 5-1 12: 5-1 12: 5-1 12: 5-1 12: 5-1 12: 5-1 12: 5-1 12: 5-1 12: 5-1 12: 5-1 12: 5-1 12: 5-1 12: 5-1 12: 5-1 12: 5-1 12: 5-1 12: 5-1 12: 5-1 12: 5-1 12: 5-1 12: 5-1 12: 5-1 12: 5-1 12: 5-1 12: 5-1 12: 5-1 12: 5-1 12: 5-1 12: 5-1 12: 5-1 12: 5-1 12: 5-1 12: 5-1 12: 5-1 12: 5-1 12: 5-1 12: 5-1 12: 5-1 12: 5-1 12: 5-1 12: 5-1 12: 5-1 12: 5-1 12: 5-1 12: 5-1 12: 5-1 12: 5-1 12: 5-1 12: 5-1 12: 5-1 12: 5-1 12: 5-1 12: 5-1 12: 5-1 12: 5-1 12: 5-1 12: 5-1 12: 5-1 12: 5-1 12: 5-1 12: 5-1 12: 5-1 12: 5-1 12: 5-1 12: 5-1 12: 5-1 12: 5-1 12: 5-1 12: 5-1 12: 5-1 12: 5-1 12: 5-1 12: 5-1 12: 5-1 12: 5-1 12: 5-1 12: 5-1 12: 5-1 12: 5-1 12: 5-1 12: 5-1 12: 5-1 12: 5-1 12: 5-1 12: 5-1 12: 5-1 12: 5-1 12: 5-1 12: 5-1 12: 5-1 12: 5-1 12: 5-1 12: 5-1 12: 5-1 12: 5-1 12: 5-1 12: 5-1 12: 5-1 12: 5-1 12: 5-1 12: 5-1 12: 5-1 12: 5-1 12: 5-1 12: 5-1 12: 5-1 12: 5-1 12: 5-1 12: 5-1 12: 5-1 12: 5-1 12: 5-1 12: 5-1 12: 5-1 12: 5-1 12: 5-1 12: 5-1 12: 5-1 12: 5-1 12: 5-1 12: 5-1 12: 5-1 12: 5-1 12: 5-1 12: 5-1 12: 5-1 12: 5-1 12: 5-1 12: 5-1 12: 5-1 12: 5-1 12: 5-1 12: 5-1 12: 5-1 12: 5-1 12: 5-1 12: 5-1 12: 5-1 12: 5-1 12: 5-1 12: 5-1 12: 5-1 12: 5-1 12: 5-1 12: 5-1 12: 5-1 12: 5-1 12: 5-1 12: 5-1 12: 5-1 12: 5-1112: 5-1112 5 5-1112 5 5 5 5 5 5 5 5 5 5 5 5 5 5 5 5	1 0 3 4 2 1 1 1 0 1 1 4 2 1 1 1 0 1	2 0 0 0 0 0 0 0 0 0 0 0 0 0 0 0 0 0 0 0	1 3 0 0 0 0 0 1 7 8 st ak	29 16 29 17 22 13 17 11 23 200 200

**AUBURN**-- Auburn battled the nation's 12th-ranked team for a full 40 minutes Thursday night, but a late rally fell just short in a 76-71 loss to No. 12 Kentucky at Auburn Arena.

The Tigers got 22 points from senior Unique Thompson – 13 of them in the fourth quarter – and never let the Wildcats out of their sights in Auburn's most complete effort so far in SEC play.

Auburn was nearly at full strength with 12 players dressed for Thursday's game, and the added depth was readily apparent as the Tigers' bench scored 27 points, their most since dropping 29 against North Florida on Dec. 17.

Thompson led all scorers with 22 points and picked up her ninth straight double-double with 10 rebounds as well. Jala Jordan had her best performance in SEC play with 11 points, and Honesty Scott-Grayson added 10 points and eight rebounds. Romi Levy contributed a career-high seven assists, the most by an Auburn player this year, along with five points and four rebounds.

Auburn shot 40 percent from the field (27-68) and hit five 3-pointers, in addition to going 12-of-16 at the freethrow line. The Tigers forced Kentucky into 15 turnovers, converting those into 16 points, and Auburn out-rebounded the Wildcats 41-38. Auburn scored 38 of its 71 points in the paint and turned 17 offensive rebounds into 12 second-chance points.

Kentucky, however, had the hot hand early, finishing at 47 percent for the game (28-59), including 10 3-pointers that proved to be the difference.

The teams traded leads throughout the first quarter with Kentucky going on an 11-3 run late that gave the Wildcats a 22-17 lead after 10 minutes. The lead grew to as many as 11, but Auburn cut it to eight at the half, holding UK to just one bucket in the final 2:30 of the half to make it 40-32 at the break.

Kentucky's lead grew as large as 14 in the third quarter, but Thompson took over in the fourth, willing Auburn back into the ballgame with a personal 5-0 run over a 30-second stretch to cut a 10-point deficit to 72-67 with just over a minute to play.

### Game 14: Jan. 24, 2021 Alabama 67, Auburn 55 Coleman Coliseum Tuscaloosa, Ala.

Official Basketbail Box Score – Game Totals – Final Statistics Auburn vs Alabama 01/24/21 1:00 pm at Tuscaloosa, AL

Auburn	55	•	5-9,0-6	SEC	
Auburn	55	•	5-9,0-6	SEC	

			Total	3-Ptr			oound	ds .							
**	Player		FG-FGA	FG-FGA	FT-FTA	Off	Def '	Tot	PF	TP	A	то	Blk	Stl	Min
11	Romi Levy	f	4-7	0-1	0-0	2	1	3	1	8	1	1	0	1	25
20	Unique Thompson	f	5-10	0-0	0-0	2	8	10	2	10	0	1	0	0	28
03	Annie Hughes	g	0-0	0-0	0-0	2	1	3	0	0	1	1	1	0	17
23	H. Scott-Grayson	9	5-16	0-4	7-8	0	3	3	1	17	4	1	0	5	34
30	M. Robinson-Nwagwu	9	0-2	0-1	0-0	0	1	1	0	0	1	1	0	0	12
00	Alycia Reese		1-6	1-5	0-0	1	0	1	3	3	0	1	0	1	20
02	Sania Wells		0-4	0-1	0-0	0	2	2	1	0	0	1	0	0	9
05	Aicha Coulibaly		0-2	0-1	0-0	0	3	3	3	0	0	2	0	0	13
13	Kira Lowery		0-0	0-0	0-0	0	1	1	1	0	1	1	0	1	5
14	Jala Jordan		3-6	2-3	0-0	0	2	2	2	8	3	3	1	1	14
22	Alaina Rice		4-9	1-3	0-0	1	1	2	1	9	2	2	0	2	23
	Team					6	1	7							
	Totals		22-62	4-19	7-8	14	24	38	15	55	13	15	2	11	200
10	- FG 96 - 6-13 46 2% 2ml	2.15	13.3%	3/1: 6:17	35.3%	date	8,17		7 196	0.000	a. 22.	c> 3	5 5%		eadball
	3FG %: 2-6 33.3%	0-5	0.0%	1-4	25.0%	400.	1-4	25	5.0%	Gam	4	19 2	1.1%		ebounds
	FT %: 0-0 0.0%	4-4	100.0%	3-4	75.0%		0-0		0.0%		7-	8 8	7.5%		1
Ala	bama 67 • 12-2,5-2	SEC													
	-		Total	3-Ptr		Rel	ound	ds							
	Player		EG-EGA	EG-EGA	FT-FTA	Off	Def '	Tot	PF	TP	A	то	Blk	Stl	Min
22	Arivah Copeland	f	8-13	0-0	3-4	2	3	5	1	19	0	0	1	1	34
40	Jasmine Walker	f	7-17	3-7	0-0	2	7	9	1	17	3	1	1	1	39
01	Megan Abrams	9	2-7	0-3	2-3	õ	7	7	2	6	3	7	ô	Ô	37
03	Jordan Lewis	9	7-13	2-5	3-3	1	7	8	0	19	8	3	0	1	40
05	Hannah Barber	9	2-6	2-6	0-0	Ô	1	1	2	6	2	3	ő	1	36
11	Destiny Rice	,	0-0	0-0	0-0	ō	0	0	0	0	0	0	0	0	4
12	Allie Craig Cruce		0-0	0-0	0-0	1	ő	1	2	ŏ	ő	õ	ő	1	6
15	Myra Gordon		0-0	0-0	0-0	0	0	0	0	Ő	0	0	0	0	1
24	De'Sha Benjamin		0-0	0-0	0-0	ŏ	ő	ŏ	1	ŏ	ő	õ	ő	ő	3
	Team					1	1	2						-	
	Totals		26-56	7-21	8-10	7	26	33	9	67	16	14	2	5	200
1st	- FG %: 9-14 64.3% 2nd: 3FG %: 2-5 40.0%	3-13	23.1%	3rd: 6-15 1-4	40.0%	4th:	8-14 3-5		7.1%	Gam	e: 26 7.	56 4	6.4%		eadball ebounds
	FT %: 1-1 100.0%	3-3	100.0%	1-2	50.0%		3-4	7	5.0%		8-	10 8	0.0%		1
Offi	ials: Pualani Spurlock-Wels	Anor	lica Suffr	en Gina C	ross										
Tech	inical fouls: Auburn-None. A			,											
	ndance: 922														
202	0-21 Women's Basketball. R	ound:	0. Alabar	na vs Aut	ium. Play	ed at	Colen	nan	Col						
Sco	re by periods	1st	2nd 3rd	4th	Total				In	0	ff	2nd	Fa	st	
Aut	urp	14	8 16	17	55		Point	s	Paint	т/		hance			Bench
Ala	ama	21	10 14	22	67		AU		30	1		12	1		20
							LAPIA		10	-	-	·	-		
	FG - AU 4th-00:04, BAMA 4th-											) time			
	est lead - AU None, BAMA by 1 of for 00:00, BAMA led for 39:3			d for 00-2	e .				Le	ad ch	ange	1 - 01	times.		
AUB	to for outoo, BAMA led for 391:	os. Gāl	ne was tie	u ioi 00:2	э.										

**TUSCALOOSA**-- Auburn's Honesty Scott-Grayson scored 17 points, but Alabama started fast and pulled away late for a 67-55 women's basketball win Sunday afternoon at Coleman Coliseum.

The Tigers once again dug themselves an early hole, fought back to keep within striking distance, but could not finish off the comeback in the first of two meetings with the Crimson Tide this season.

Scott-Grayson's 17 points included a 7-for-8 day at the free throw line; she was the only Auburn player to attempt a free throw in the game. She also led the Tigers with four assists and matched a career-high with five steals. Unique Thompson picked up her 10th straight double-double and 52nd of her career with 10 points and 10 rebounds on the day. Alaina Rice matched a season-high with nine points, and Jala Jordan and Romi Levy added eight apiece.

Shots would not fall for the Tigers early as Auburn finished the day at 35 percent from the floor (22-62) and just 4-of-19 on 3-pointers (21%). Alabama, meanwhile, hit 26-of-56 from the floor (46%) and knocked down seven treys. Auburn out-rebounded Alabama 38-33 and turned 14 offensive rebounds into 12 second-chance points, and the Tigers got 20 points off their bench.

Alabama hit six of its first seven shots to jump out to an 11-0 lead, but the Tigers righted the ship and got within seven after one quarter, 21-14. It would get as close as a two-point game at 24-22 late in the second quarter before the Tide finished the period on 7-0 run to take a 31-22 lead at the break.

An 8-2 Auburn run to close the third quarter cut the Alabama lead to 45-38, and buckets from Jordan and Scott-Grayson got Auburn within four at 49-45. But moments later, a foul on a made layup at the other end, an offensive rebound and a corner 3-pointer from Jasmine Walker gave Alabama a five-point possession and a ninepoint lead.

			Αι	ıbu	rn,	A	la	•							
Tex	d <b>al Basketball Box Score –</b> cas A&M vs Auburn /28/21 7:30 pm at			al Statistic	a										
Te	xas A&M 84 • 15-1,	6-1 S	EC												
			Total	3-Ptr			ound								
**	Player		FG-FGA				Def T		PF	TP		TO I		Stl	Min
31	N'dea Jones	f	11-14	0-0	1-3	4		12		23	1	2	1	5	32
40	Ciera Johnson Aaliyah Wilson	c	5-9	0-0	4-4 0-0	3	6	9	2	14 3	2	1	0	0	38
02	Jordan Nixon	9	2-6	2-3	1-2		1	1	2	7	0	2	0	0	24
05	Kavla Wells	9	3-7	0-2	6-7	0	0	ð		12	5	2	0	1	33
00	Ella Tofaeono	9	0-0	0-2	0-0	0	0	o	0	0	0	0	0	Ô	1
01	Zaav Green		2-5	0-1	0-0	ŏ	1	1	õ	4	ő	1	õ	õ	9
03	Destiny Pitts		5-9	4-8	0-0	1	4	5	õ	14	2	3	ō	2	25
23	McKinzie Green		0-0	0-0	0-0	0	0	0	0	0	0	0	0	0	5
24	Sahara Jones		0-0	0-0	0-0	0	0	0	0	0	0	1	0	0	3
45	Alexis Morris Team		2-5	1-1	2-2	0	0	0	3	7	2	2	0	0	11
	Totals		31-60	8-18	14-18	11	30 4		14	84	15	16	1	8	200
1st	- FG %: 3-18 16.7% 2n 3FG %: 1-4 25.0% FT %: 4-4 100.0%	d: 8-13 2-6 4-4	61.5% 33.3% 100.0%	3rd: 10-17 3-5 3-3	58.8% 60.0% 100.0%	4th:	10-12 2-3 3-7	83.3 66.7 42.9	196	Game	: 31-6 8-1 14-3	8 4	1.7% 1.4% 7.8%		ebounds
Δ.,	burn 69 • 5-10.0-7	SEC													-
74	54111 05 0 5 10,0 7		Total	3-Ptr		Ret	ound	s							
	Plaver		FG-FGA	FG-FGA	FT-FTA	Off	Def T	ot	PF	тр	А	то і	Blk	Stl	Min
11	Romi Levy	f	2-6	2-5	0-0	1	3	4	4	6	2	0	0	0	16
20	Unique Thompson	f	7-10	1-1	3-3	3	4	7	3	18	0	6	0	3	36
01	Keya Patton	9	1-8	0-7	3-3	0	1	1	0	5	2	0	0	0	30
22	Alaina Rice	9	5-11	3-7	0-0	0	3	3		13	5	1	0	2	31
23	H. Scott-Grayson	9	8-15	4-8	1-2	1	3	4		21	3	3	0	3	36
00	Alycia Reese		0-2	0-2	0-0	0	0	0	0	0	1	0	0	0	7
02	Sania Wells		0-1	0-1	0-0	0	0	0	1	0	0	0	0	0	5
03	Annie Hughes Aicha Coulibaly		3-6	0-1	0-0	1	2	3	2	6	1	1	0	1	24
13	Kira Lowery		0-0	0-2	0-0		1	1	0	0	1	0	0	0	6
14	Jala Jordan		0-2	0-0	0-0	0	ô	ó	2	ŏ	ô	0	0	0	4
30	M. Robinson-Nwagw		0-1	0-0	0-0	0	0	ő	0	ő	0	2	0	0	3
	Team					1	4	5						-	
_	Totals		26-63	10-35	7-8	7	21 2	28	19	69	15	14	0	9	200
1st	-FG%: 3-16 18.8% 2n 3FG%: 2-12 16.7% FT%: 0-0 0.0%	d: 7-14 3-9 2-3	50.0% 33.3% 66.7%	3rd: 9-19 3-7 3-3	47.4% 42.9% 100.0%	4th:	7-14 2-7 2-2	50.0 28.6 100.0	556	Game	10-3 7-4	35 28	1.3% 3.6% 7.5%		ebounds
Offic	ials: Eric Koch.Carla Foun	tain Ro	( Gulbeva	n											-
	nical fouls: Texas A&M-No														
	ndance: 578 D-21 Women's Basketball.	Round:	0. Aubur	n vs Texa:	s A&M. Pl	ayed a	at Aub	um A	\r						
Sco	re by periods	1st	2nd 3rd	4th	Total				In	of	Ť	2nd	Fas	at	
	as A&M	11	22 26		84		Points		Paint 46	T/0	D C	hance			Bench 25
Aub	um	8	19 24	18	69		AU		46 26	13		12	4		25 6
Larg	FG - TAMU 4th-00:15, AU 4th est lead - TAMU by 15 4th-05 U led for 37:17. AU led for 01	:43, AU			1.							time: I - 4 ti			

Game 15: Jan. 28, 2021

#8 Texas Ac-M 84, Auburn 69

Auburn Arena

AUBURN-- Auburn got 21 points from Honesty Scott-Grayson and 18 from Unique Thompson, but No. 8 Texas A&M shot lights-out in the second half as the Tigers fell 84-69 Thursday night at Auburn Arena.

The Tigers kept the Aggies in their sights through three-plus quarters and had one of their best shooting nights in SEC play, but A&M shot 69 percent in the second half and 83 percent in the fourth quarter to pull away in the closing minutes.

For the night, Auburn shot 41.3 percent (26-63) and hit 10 3-pointers, their best in SEC play. But Texas AGM hit for 51.7 percent (31-60), including 67 percent from the second quarter on. The Aggies also made the most of 18 trips to the free-throw line, knocking down 14; Auburn was 7-for-8.

Scott-Grayson topped the 20-point mark for the second time in SEC play; she had a career-high 23 at Ole Miss. She and Thompson shared the Auburn lead with three steals apiece. Thompson saw her streak of 10 straight double-doubles come to an end but led the Tigers with seven rebounds. She also made her first career 3-pointer late in the fourth quarter for Auburn's final points of the night.

Thompson moved into second place all-time at Auburn in rebounds, passing DeWanna Bonner with her fourth rebound of the night. She now has 1,051 career rebounds, 67 shy of the all-time Auburn record.

Sophomore Alaina Rice had a season-best 13 points and led the Tigers with five assists as she moved back into the starting lineup.

### 2020-21 Auburn Women's Basketball Auburn Combined Team Statistics (as of Jan 28, 2021) All games

	RECORD: ALL GAMES				٥v	/ERA	LL	н	OME			WAY	,		NEU	TRA	۱L	_				
						5-10			5-5			0-5			-	-0						
		RENC		_		0-7			0-3			0-4			-	-0						
	NON-C	CONFE	RENC	E		5-3			5-2			0-1			0	-0						
					Total		3-Poir	nt	F-Thro			Rebou	inde									
##	Player	gp-gs	min	avq	fg-fga	fg%		3fg%	ft-fta	ft%	off	def	tot	avg	pf	dq	а	to	blk	stl	pts	avg
20	Unique Thompson	12-12			83-146	.568	1-1	1.000	47-58	.810	69	94	163	13.6	33	1	14	30		31	214	17.8
23	H. Scott-Grayson	15-15	407	27.1	70-182	.385	13-46	.283	34-47	.723	14	47	61	4.1	35	0	29	30	1	37	187	12.5
14	Jala Jordan	15-7	249	16.6	39-113	.345	15-53	.283	15-22	.682	17	31	48	3.2	35	1	11	23	11	7	108	7.2
11	Romi Levy	15-8	330	22.0	37-98	.378	10-42	.238	3-10	.300	17	40	57	3.8	26	0	24	21	6	28	87	5.8
01	Keya Patton	11-3	232	21.1	19-64	.297	7-29	.241	16-20	.800	7	11	18	1.6	13	0	8	14	0	7	61	5.5
05	Aicha Coulibaly	14-4	236	16.9	26-68	.382	1-16	.063	8-18	.444	16	30	46	3.3	20	0	9	15	6	6	61	4.4
03	Annie Hughes	15-10	282	18.8	25-62	.403	8-27	.296	7-12	.583	16	20	36	2.4	17	0	8	15	2	15	65	4.3
22	Alaina Rice	13-4	224	17.2	19-62	.306	7-21	.333	11-15	.733	15	14	29	2.2	16	0	19	30	0	10	56	4.3
02	Sania Wells	15-1	210	14.0	14-71	.197	7-30	.233	12-18	.667	4	8	12	0.8	13	0	10	14	0	5	47	3.1
13	Kira Lowery	13-8	205	15.8	12-26	.462	1-3	.333	13-17	.765	2	13	15	1.2	10	0	21	29	2	11	38	2.9
00	Alycia Reese	9-0	94	10.4	7-22	.318	4-17	.235	6-6	1.000	2	6	8	0.9	5	0	3	5	0	2	24	2.7
30	M. Robinson-Nwagwu	12-3	146	12.2	8-28	.286	1-10	.100	8-9	.889	2	13	15	1.3	7	0	19	27	1	12	25	2.1
04	Riley Donahue	3-0	2	0.7	1-1	1.000	1-1	1.000	0-0	.000	0	0	0	0.0	1	0	0	1	0	0	3	1.0
24	Carsen McFadden	6-0	21	3.5	1-3	.333	0-0	.000	1-2	.500	2	1	3	0.5	0	0	4	1	0	1	3	0.5
10	Kiyae' White	1-0	4	4.0	0-2	.000	0-0	.000	0-0	.000	1	2	3	3.0	1	0	0	0	0	0	0	0.0
	Team										39	35	74					6				
	Total	15	3000		361-948	.381	76-296	.257	181-254	.713	223	365	588	39.2	232	2	179	261	34	172	979	65.3
	Opponents	15	3000		374-871	.429	111-331	.335	159-215	.740	154	396	550	36.7	254	-	224	287	31	150	1018	67.9
TE	AM STATISTICS			AU	OF	P			Date	0	ppone	ent						:	Scor	'n		Att.
_	ORING 979				10				11/25/20		SC UF		F				w		82-4			588
Ρ	oints per game		6	5.3	67	.9			11/28/20		AMFO		-				w		66-6			540
	ooring morgin			26					10/01/00	<u> </u>									~ ~ ~			107

979	1018		11/25/20	USC UPSTATE	W	82-41	588
65.3	67.9		11/28/20	SAMFORD	W	66-64	540
-2.6	-		12/01/20	GARDNER-WEBB	W	97-61	487
361-948	374-871		12/05/20	at Houston	L	61-71	509
.381	.429		12/13/20	SOUTH ALABAMA	W	74-66	520
76-296	111-331		12/16/20	SFA	L	54-67	445
.257	.335		12/17/20	NORTH FLORIDA	W	94-81	449
5.1	7.4		12/20/20	BELMONT	L	57-78	515
181-254	159-215	*	12/31/20	at LSU	L	43-56	687
.713	.740	*	01/03/21	GEORGIA	L	44-76	657
12.1	10.6	*	01/07/21	at Ole Miss	L	58-62	851
588	550	*	01/17/21	at Florida	L	54-68	702
39.2	36.7	*	01/21/21	KENTUCKY	L	71-76	578
+2.5	-	*	01/24/21	at Alabama	L	55-67	922
179	224	*	01/28/21	TEXAS A&M	L	69-84	578
11.9	14.9						
	65.3 -2.6 361-948 .381 76-296 .257 5.1 181-254 .713 12.1 588 39.2 +2.5 179	$\begin{array}{ccccc} 65.3 & 67.9 \\ -2.6 & - \\ 361-948 & 374-871 \\ .381 & .429 \\ 76-296 & 111-331 \\ .257 & .335 \\ 5.1 & 7.4 \\ 181-254 & 159-215 \\ .713 & .740 \\ 12.1 & 10.6 \\ 588 & 550 \\ 39.2 & 36.7 \\ +2.5 & - \\ 179 & 224 \\ \end{array}$	$\begin{array}{cccccccccccccccccccccccccccccccccccc$	$\begin{array}{cccccccccccccccccccccccccccccccccccc$	65.3       67.9       11/28/20       SAMFORD         -2.6       -       12/01/20       GARDNER-WEBB         361-948       374-871       12/05/20       at Houston         .381       .429       12/13/20       SOUTH ALABAMA         76-296       111-331       12/16/20       SFA         .257       .335       12/17/20       NORTH FLORIDA         5.1       7.4       12/20/20       BELMONT         181-254       159-215       * 12/31/20       at LSU         .713       .740       * 01/03/21       GEORGIA         12.1       10.6       * 01/07/21       at Ole Miss         588       550       * 01/17/21       at Florida         39.2       36.7       * 01/21/21       KENTUCKY         +2.5       -       * 01/24/21       at Alabama         179       224       * 01/28/21       TEXAS A&M	65.3       67.9       11/28/20       SAMFORD       W         -2.6       -       12/01/20       GARDNER-WEBB       W         361-948       374-871       12/05/20       at Houston       L         .381       .429       12/13/20       SOUTH ALABAMA       W         76-296       111-331       12/16/20       SFA       L         .257       .335       12/17/20       NORTH FLORIDA       W         5.1       7.4       12/20/20       BELMONT       L         181-254       159-215       + 12/31/20       at LSU       L         .713       .740       • 01/03/21       GEORGIA       L         12.1       10.6       • 01/07/21       at Ole Miss       L         .588       550       • 01/17/21       at Florida       L         .39.2       36.7       • 01/21/21       KENTUCKY       L         +2.5       -       • 01/24/21       at Alabama       L         .179       224       • 01/28/21       TEXAS A&M       L	$65.3$ $67.9$ $11/28/20$ SAMFORDw $66-64$ $-2.6$ - $12/01/20$ GARDNER-WEBBw $97-61$ $361-948$ $374-871$ $12/05/20$ at HoustonL $61-71$ $.381$ $.429$ $12/13/20$ SOUTH ALABAMAw $74-66$ $76-296$ $111-331$ $12/16/20$ SFAL $54-67$ $.257$ $.335$ $12/17/20$ NORTH FLORIDAw $94-81$ $5.1$ $7.4$ $12/20/20$ BELMONTL $57-78$ $181-254$ $159-215$ $\cdot$ $12/31/20$ at LSUL $43-56$ $.713$ $.740$ $\cdot$ $01/03/21$ GEORGIAL $44-76$ $12.1$ $10.6$ $\cdot$ $01/07/21$ at Ole MissL $58-62$ $588$ $550$ $\cdot$ $01/17/21$ at FloridaL $54-68$ $39.2$ $36.7$ $\cdot$ $01/21/21$ KENTUCKYL $71-76$ $+2.5$ $ \cdot$ $01/24/21$ at AlabamaL $55-67$ $179$ $224$ $\cdot$ $01/28/21$ TEXAS A&ML $69-84$

* - Conference game

			•		0.0		
STEALS			17	2	150		
Steals per game			11.	.5	10.0		
BLOCKS			3	34	31		
Blocks per game			2	.3	2.1		
ATTENDANCE		535	57	3671			
Home games-Avg/Gar		10-53	6	5-734			
Neutral site-Avg/Game			0-0				
Score by Periods	1st	2nd	3rd	4th	<b>Totals</b>		
Auburn	224	222	268	265	979		
Opponents	245	223	276	274	1018		

261

17.4

+1.7

0.7

287

19.1

-

0.8

TURNOVERS

Turnovers per game

Assist/turnover ratio

Turnover margin

### 2020-21 Auburn Women's Basketball Auburn Combined Team Statistics (as of Jan 28, 2021) Conference games only

	RECORD:		ov	'ERA	LL	н	ОМЕ		A	WAY	,		NEU	TRA	۹L							
	ALL GAMES				0-7			0-3		(	0-4			0	-0		_					
		ERENC				0-7			0-3			0-4				-0						
	NON-0	CONFE	RENC	E	0-0			0-0		0-0		0-0										
					Total		3-Poi	nt	F-Thro	w	I	Rebou	inds									
##	Player	gp-gs	min	avg	fg-fga	fg%	3fg-fga	3fg%	ft-fta	ft%	off	def	tot	avg	pf	dq	а	to	blk	stl	pts	avg
20	Unique Thompson	4-4	126	31.5	27-48	.563	1-1	1.000	9-9	1.000	18	23	41	10.3	13	0	6	9	3	6	64	16.0
23	H. Scott-Grayson	7-7	209	29.9	38-94	.404	9-26	.346	18-20	.900	8	30	38	5.4	18	0	15	13	1	19	103	14.7
01	Keya Patton	4-3	109	27.3	7-27	.259	3-15	.200	9-10	.900	3	5	8	2.0	6	0	3	6	0	2	26	6.5
22	Alaina Rice	6-4	134	22.3	15-40	.375	5-13	.385	3-5	.600	9	11	20	3.3	9	0	10	17	0	7	38	6.3
11	Romi Levy	7-7	184	26.3	19-58	.328	4-25	.160	0-2	.000	8	24	32	4.6	14	0	15	9	1	15	42	6.0
05	Aicha Coulibaly	7-0	133	19.0	15-34	.441	1-8	.125	4-7	.571	7	13	20	2.9	11	0	3	9	3	4	35	5.0
14	Jala Jordan	7-3	100	14.3	14-48	.292	6-23	.261	1-5	.200	3	10	13	1.9	15	0	4	9	3	1	35	5.0
30	M. Robinson-Nwagwu	7-3	99	14.1	4-17	.235	1-6	.167	8-9	.889	2	5	7	1.0	4	0	11	20	1	5	17	2.4
03	Annie Hughes	7-3	107	15.3	5-16	.313	1-7	.143	3-5	.600	3	7	10	1.4	4	0	3	8	1	5	14	2.0
00	Alycia Reese	6-0	65	10.8	2-14	.143	2-13	.154	2-2	1.000	2	4	6	1.0	4	0	2	3	0	1	8	1.3
02	Sania Wells	7-1	90	12.9	3-30	.100	0-9	.000	3-4	.750	2	7	9	1.3	5	0	2	7	0	3	9	1.3
13	Kira Lowery	5-0	37	7.4	1-2	.500	0-0	.000	1-3	.333	0	4	4	0.8	3	0	4	8	0	1	3	0.6
24	Carsen McFadden	2-0	7	3.5	0-0	.000	0-0	.000	0-0	.000	1	0	1	0.5	0	0	0	1	0	0	0	0.0
	Team										21	15	36					5				
	Total	7	1400		150-428	.350	33-146	.226	61-81	.753	87	158	245	35.0	106	0	78	124	13	69	394	56.3
	Opponents	7	1400		184-405	.454	42-124	.339	79-103	.767	74	199	273	39.0	93	-	110	117	19	65	489	69.9

TEAM STATISTICS			Α	U	OPP		
SCORING			39	4	489		
Points per game			56.	.3	69.9		
Scoring margin			-13	-			
FIELD GOALS-ATT			150-42	184-405			
Field goal pct			.35	.454			
3 POINT FG-ATT			33-14	42-124			
3-point FG pct			.22	.339			
3-pt FG made per game	)		4.	6.0			
FREE THROWS-ATT			61-8	1	79-103		
Free throw pct			.75	3	.767		
F-Throws made per gar	ne		8.	.7	11.3		
REBOUNDS			24	5	273		
Rebounds per game			35.	39.0			
Rebounding margin			-4	-			
ASSISTS		7	8	110			
Assists per game		11.	.1	15.7			
TURNOVERS		12	24	117			
Turnovers per game			17.	.7	16.7		
Turnover margin			-1.	.0	-		
Assist/turnover ratio			0.	0.9			
STEALS			6	9	65		
Steals per game			9.	.9	9.3		
BLOCKS			1	19			
Blocks per game		1.	2.7				
ATTENDANCE		181	3162				
Home games-Avg/Gam		3-60	4-790				
Neutral site-Avg/Game				-	0-0		
Score by Periods	1st	2nd	3rd	4th	Totals		
Auburn	79	96	104	115	394		
Opponents	125	108	129	127	489		

_	Date	Opponent		Score	Att.
*	12/31/20	at LSU	L	43-56	687
*	01/03/21	GEORGIA	L	44-76	657
*	01/07/21	at Ole Miss	L	58-62	851
*	01/17/21	at Florida	L	54-68	702
*	01/21/21	KENTUCKY	L	71-76	578
*	01/24/21	at Alabama	L	55-67	922
*	01/28/21	TEXAS A&M	L	69-84	578

* - Conference game

### Game 16 | Auburn at Arkansas | Jan. 31, 2021



Alycia Reese Junior • G • 5-9 Columbus, Ga. Chattahoochee Valley CC



Keya Patton Junior • G • 5-6 Indianapolis, Ind. Wabash Valley CC



Sania Wells Sophomore • G • 5-7 Moss Point, Miss. East Central HS



Annie Hughes Sophomore • G • 5-9 Dutton, Ala. *Pisgah HS* 



Riley Donahue Freshman • G • 5-10 Atlanta, Ga. *Marist School* 



Aicha Coulibaly Freshman • G/F • 6-0 Mali IMG Academy (Fla.)



Kiyae' White RS Junior • F • 6-2 Macungie, Pa. Emmaus HS



Romi Levy Freshman • F • 6-2 Herzliya, Israel Hof Hasharon HS



Kira Lowery Junior • G • 5-6 Memphis, Tenn. Dyersburg State CC



**Jala Jordan** RS Sophomore • F • 6-2 Philadelphia, Pa. *West Virginia* 



Unique Thompson Senior • F • 6-3 Theodore, Ala. Faith Academy



Alaina Rice Sophomore • G • 5-8 Rockledge, Fla. *Florida A&M* 



Honesty Scott-Grayson RS Sophomore • G • 5-9 Brick, N.J. Baylor



Carsen McFadden Freshman • G • 5-7 Lucas, Texas Lovejoy HS



La'Keshia Frett Meredith Assistant Coach Georgia (1997) Second Season



Morgan Robinson-Nwagwu Sophomore • G • 5-8 Norcross, Ga. Norcross HS



Terri Williams-Flournoy Head Coach Penn State (1991) Ninth Season



Clarisse Garcia Assistant Coach Villanova (2007) Fourth Season