

2020 AUBURN BASEBALL

AUBURN ATHLETICS COMMUNICATIONS: 392 SOUTH DONAHUE DRIVE || AUBURN, AL 36849 || AUBURNTIGERS.COM || @AUBURN_BASEBALL

	66		
20	20 SCI	HEDULE	
Day			Time/Result
FRI	-	ILLINOIS-CHICAGO	W, 5-3
SAT	_	ILLINOIS-CHICAGO	W, 18-1
SAT	_	ILLINOIS-CHICAGO	W, 7-3
SUN		ILLINOIS-CHICAGO	W, 14-0 (7)
WED FRI	FEB. 21	OAKLAND	W, 17-1
SAT	FEB. 21		L, 1-3
SUN			L, 3-7 L, 2-12
TUE	_	ALABAMA A&M	W, 10-0
WED		ALABAMA A&M	W, 12-6
FRI		WRIGHT STATE	W, 7-2
SAT	FEB. 29	WRIGHT STATE	W, 20-6
SUN	MAR. 1	WRIGHT STATE	W, 6-o
FRI	MAR. 6	CHICAGO STATE	W, 6-o
SAT	MAR. 7	CHICAGO STATE	W, 16-2
SUN	MAR. 8	CHICAGO STATE	W, 9-o
TUE		GEORGIA TECH	6 PM
WED		WOFFORD	6 PM
FRI	_	TEXAS A&M*	6 PM
		TEXAS A&M*	2 PM
SUN	_	TEXAS A&M*	1 PM
Fri	,	ALABAMA STATE at Missouri*	6 PM
Sat		at Missouri*	6:30 pm 2 pm
		at Missouri*	2 pm
Thu		at Alabama*	6 pm
Fri		at Alabama*	7:30 pm
Sat	Mar. 28	at Alabama*	1 pm
Tue	Mar. 31	at UAB	6 pm
FRI	APR. 3	MISSISSIPPI STATE*	6 PM
SAT	APR. 4	MISSISSIPPI STATE*	2 PM
SUN	APR. 5	MISSISSIPPI STATE*	11 AM
Tue		at Georgia Tech	3 pm
Thu	•	at Georgia*	6 pm
Fri	•	at Georgia*	6 pm
Sat		at Georgia*	12 pm
Tue		at Campford	
		at Samford	6:30 pm
THU	APR. 16	KENTUCKY*	6:30 pm 6 PM
FRI	APR. 16 APR. 17	KENTUCKY* KENTUCKY*	6:30 pm 6 PM 8 PM
FRI SAT	APR. 16 APR. 17 APR. 18	KENTUCKY* KENTUCKY* KENTUCKY*	6:30 pm 6 PM 8 PM 2 PM
FRI	APR. 16 APR. 17 APR. 18 APR. 21	KENTUCKY* KENTUCKY* KENTUCKY* FLORIDA A&M	6:30 pm 6 PM 8 PM 2 PM 5 PM
FRI SAT TUE	APR. 16 APR. 17 APR. 18 APR. 21 Apr. 24	KENTUCKY* KENTUCKY* KENTUCKY*	6:30 pm 6 PM 8 PM 2 PM
FRI SAT TUE Fri	APR. 16 APR. 17 APR. 18 APR. 21 Apr. 24 Apr. 25	KENTUCKY* KENTUCKY* KENTUCKY* FLORIDA A&M at Arkansas* at Arkansas*	6:30 pm 6 PM 8 PM 2 PM 5 PM 6:30 pm
FRI SAT TUE Fri Sat	APR. 16 APR. 17 APR. 18 APR. 21 Apr. 24	KENTUCKY* KENTUCKY* KENTUCKY* FLORIDA A&M at Arkansas* at Arkansas*	6:30 pm 6 PM 8 PM 2 PM 5 PM 6:30 pm 6:30 pm
FRI SAT TUE Fri Sat Sun	APR. 16 APR. 17 APR. 18 APR. 21 Apr. 24 Apr. 25 Apr. 26	KENTUCKY* KENTUCKY* KENTUCKY* FLORIDA AGM at Arkansas* at Arkansas* at Arkansas*	6:30 pm 6 PM 8 PM 2 PM 5 PM 6:30 pm 6:30 pm 1:30 pm
FRI SAT TUE Fri Sat Sun FRI	APR. 16 APR. 17 APR. 18 APR. 21 Apr. 24 Apr. 25 Apr. 26 MAY 1	KENTUCKY* KENTUCKY* KENTUCKY* FLORIDA AGM at Arkansas* at Arkansas* at Arkansas* FLORIDA*	6:30 pm 6 PM 8 PM 2 PM 5 PM 6:30 pm 6:30 pm 1:30 pm 6 PM
FRI SAT TUE Fri Sat Sun FRI SAT	APR. 16 APR. 17 APR. 18 APR. 21 Apr. 24 Apr. 25 Apr. 26 MAY 1 MAY 2 MAY 3 MAY 5	KENTUCKY* KENTUCKY* KENTUCKY* FLORIDA A&M at Arkansas* at Arkansas* at Arkansas* FLORIDA* FLORIDA* FLORIDA* UAB	6:30 pm 6 PM 8 PM 2 PM 5 PM 6:30 pm 6:30 pm 1:30 pm 6 PM 2 PM
FRI SAT TUE Fri Sat Sun FRI SAT SUN TUE Fri	APR. 16 APR. 17 APR. 18 APR. 21 Apr. 24 Apr. 25 Apr. 26 MAY 1 MAY 2 MAY 3 MAY 5 May 8	KENTUCKY* KENTUCKY* KENTUCKY* FLORIDA AGM at Arkansas* at Arkansas* at Arkansas* FLORIDA* FLORIDA* FLORIDA* UAB at Ole Miss*	6:30 pm 6 PM 8 PM 2 PM 5 PM 6:30 pm 6:30 pm 6 PM 2 PM 1 PM 6 PM 6:30 pm
FRI SAT TUE Fri Sat Sun FRI SAT SUN TUE Fri Sat	APR. 16 APR. 17 APR. 18 APR. 21 Apr. 24 Apr. 25 Apr. 26 MAY 1 MAY 2 MAY 3 MAY 5 May 8 May 9	KENTUCKY* KENTUCKY* FLORIDA AGM at Arkansas* at Arkansas* fLORIDA* FLORIDA* FLORIDA* UAB at Ole Miss* at Ole Miss*	6:30 pm 6 PM 8 PM 2 PM 5 PM 6:30 pm 6:30 pm 1:30 pm 6 PM 2 PM 1 PM 6 PM 6:30 pm 7 pm
FRI SAT TUE Fri Sat Sun FRI SAT SUN TUE Fri Sat Sun Sun Sun TUE Fri Sat Sun	APR. 16 APR. 17 APR. 18 APR. 21 Apr. 24 Apr. 25 Apr. 26 MAY 1 MAY 2 MAY 3 MAY 5 May 8 May 9 May 10	KENTUCKY* KENTUCKY* FLORIDA AGM at Arkansas* at Arkansas* fLORIDA* FLORIDA* FLORIDA* UAB at Ole Miss* at Ole Miss* at Ole Miss*	6:30 pm 6 PM 8 PM 2 PM 5 PM 6:30 pm 6:30 pm 1:30 pm 6 PM 2 PM 1 PM 6 PM 6:30 pm 7 pm 1:30 pm
FRI SAT TUE Fri Sat Sun FRI SAT SUN TUE Fri Sat Sun TUE Tri Sat Sun TUE	APR. 16 APR. 17 APR. 18 APR. 21 Apr. 24 Apr. 25 Apr. 26 MAY 1 MAY 3 MAY 3 MAY 8 May 9 May 10 MAY 12	KENTUCKY* KENTUCKY* FLORIDA AGM at Arkansas* at Arkansas* fLORIDA* FLORIDA* FLORIDA* UAB at Ole Miss* at Ole Miss* at Ole Miss* SAMFORD	6:30 pm 6 PM 8 PM 2 PM 5 PM 6:30 pm 1:30 pm 6 PM 1 PM 6 PM 6:30 pm 7 pm 1:30 pm 7 pm 1:30 pm
FRI SAT TUE Fri Sat SUN TUE Fri Sat Sun TUE THU	APR. 16 APR. 17 APR. 18 APR. 21 Apr. 24 Apr. 25 Apr. 26 MAY 1 MAY 3 MAY 3 MAY 5 May 9 May 10 MAY 12 MAY 12	KENTUCKY* KENTUCKY* FLORIDA AGM at Arkansas* at Arkansas* fLORIDA* FLORIDA* FLORIDA* UAB at Ole Miss* at Ole Miss* at Ole Miss* SAMFORD LSU*	6:30 pm 6 PM 8 PM 2 PM 5 PM 6:30 pm 1:30 pm 6 PM 2 PM 1 PM 6:30 pm 7 pm 1:30 pm 6 PM 6:30 pm 6 PM 6:30 pm
FRI SAT TUE Fri Sat SUN TUE Fri Sat Sun TUE Fri Sat TUE THU FRI	APR. 16 APR. 17 APR. 18 APR. 21 Apr. 24 Apr. 25 Apr. 26 MAY 1 MAY 3 MAY 3 MAY 8 May 9 May 10 MAY 12	KENTUCKY* KENTUCKY* FLORIDA AGM at Arkansas* at Arkansas* fLORIDA* FLORIDA* FLORIDA* FLORIDA* undba* florida* at Ole Miss* at Ole Miss* at Ole Miss* samford LSU* LSU*	6:30 pm 6 PM 8 PM 2 PM 5 PM 6:30 pm 1:30 pm 6 PM 2 PM 1 PM 6 PM 6:30 pm 7 pm 1:30 pm 6 PM 6:30 pm 6 PM 6:30 pm
FRI SAT TUE Fri Sat SUN TUE Fri Sat Sun TUE THU	APR. 16 APR. 17 APR. 18 APR. 21 Apr. 24 Apr. 25 Apr. 26 MAY 1 MAY 2 MAY 3 MAY 5 May 8 May 9 May 10 MAY 12 MAY 14 MAY 14	KENTUCKY* KENTUCKY* FLORIDA AGM at Arkansas* at Arkansas* fLORIDA* FLORIDA* FLORIDA* FLORIDA* uAB at Ole Miss* at Ole Miss* at Ole Miss* samford LSU*	6:30 pm 6 PM 8 PM 2 PM 5 PM 6:30 pm 1:30 pm 6 PM 2 PM 1 PM 6:30 pm 7 pm 1:30 pm 6 PM 6:30 pm 6 PM 6:30 pm
FRI SAT TUE Fri Sat Sun FRI SAT SUN TUE Fri Sat Sun TUE THU FRI SAT	APR. 16 APR. 17 APR. 18 APR. 21 Apr. 24 Apr. 25 Apr. 26 MAY 1 MAY 2 MAY 3 MAY 5 May 8 May 9 May 10 MAY 12 MAY 14 MAY 14	KENTUCKY* KENTUCKY* FLORIDA AGM at Arkansas* at Arkansas* fLORIDA* FLORIDA* FLORIDA* FLORIDA* undba* florida* at Ole Miss* at Ole Miss* at Ole Miss* samford LSU* LSU*	6:30 pm 6 PM 8 PM 2 PM 5 PM 6:30 pm 1:30 pm 6 PM 2 PM 1 PM 6 PM 6:30 pm 7 pm 1:30 pm 6 PM 6:30 pm 6 PM 6:30 pm
FRI SAT TUE Fri Sat SUN TUE Fri Sat Sun TUE Fri Sat Sun TUE THU FRI SAT	APR. 16 APR. 17 APR. 18 APR. 21 Apr. 24 Apr. 25 Apr. 26 MAY 1 MAY 2 MAY 3 MAY 5 May 9 May 10 MAY 14 MAY 15 MAY 16 SEASON 9-24	KENTUCKY* KENTUCKY* FLORIDA AGM at Arkansas* at Arkansas* at Arkansas* FLORIDA* FLORIDA* FLORIDA* UAB at Ole Miss* at Ole Miss* at Ole Miss* LSU* LSU* LSU* SEC Tournament	6:30 pm 6 PM 8 PM 2 PM 5 PM 6:30 pm 6:30 pm 1:30 pm 6 PM 2 PM 6:30 pm 7 pm 1:30 pm 6 PM 6:30 pm 7 pm 1:30 pm 6 PM 6 PM 6 PM 7 pm 1:30 pm
FRI SAT TUE Fri Sat Sun FRI SAT SUN TUE Fri Sat Sun TUE Fri Sat Sun TUE THU FRI SAT May 19 May 2	APR. 16 APR. 17 APR. 18 APR. 21 Apr. 24 Apr. 25 Apr. 26 MAY 1 MAY 2 MAY 3 MAY 5 May 8 May 9 May 10 MAY 14 MAY 15 MAY 16 SEASON 9-24 9-June 1	KENTUCKY* KENTUCKY* KENTUCKY* FLORIDA AGM at Arkansas* at Arkansas* at Arkansas* FLORIDA* FLORIDA* FLORIDA* UAB at Ole Miss* at Ole Miss* at Ole Miss* SAMFORD LSU* LSU* LSU* SEC Tournament NCAA Regionals	6:30 pm 6 PM 8 PM 2 PM 5 PM 6:30 pm 6:30 pm 1:30 pm 6 PM 2 PM 1 PM 6:30 pm 7 pm 1:30 pm 6 PM 6:30 pm 7 pm 1:30 pm
FRI SAT TUE Fri Sat Sun FRI SAT SUN TUE Fri Sat Sun TUE Fri Sat Sun TUE THU FRI SAT May 19 May 2 June 5	APR. 16 APR. 17 APR. 18 APR. 21 Apr. 24 Apr. 25 Apr. 26 MAY 1 MAY 2 MAY 3 MAY 5 May 9 May 10 MAY 14 MAY 15 MAY 16 SEASON 9-24 9-June 1 1-8	KENTUCKY* KENTUCKY* KENTUCKY* FLORIDA A6M at Arkansas* at Arkansas* at Arkansas* FLORIDA* FLORIDA* FLORIDA* UAB at Ole Miss* at Ole Miss* at Ole Miss* SAMFORD LSU* LSU* LSU* LSU* SEC Tournament NCAA Regionals NCAA Super Regionals	6:30 pm 6 PM 8 PM 2 PM 5 PM 6:30 pm 6:30 pm 1:30 pm 6 PM 2 PM 6:30 pm 7 pm 1:30 pm 6 PM 6:30 pm 7 pm 1:30 pm 6 PM 6 PM 6 PM 6 PM 7 PM 6 PM 7
FRI SAT TUE Fri Sat Sun FRI SAT SUN TUE Fri Sat Sun TUE Fri Sat Sun TUE THU FRI SAT May 19 May 2	APR. 16 APR. 17 APR. 18 APR. 21 Apr. 24 Apr. 25 Apr. 26 MAY 1 MAY 2 MAY 3 MAY 5 May 9 May 10 MAY 14 MAY 15 MAY 16 SEASON 9-24 9-June 1 1-8	KENTUCKY* KENTUCKY* KENTUCKY* FLORIDA AGM at Arkansas* at Arkansas* at Arkansas* FLORIDA* FLORIDA* FLORIDA* UAB at Ole Miss* at Ole Miss* at Ole Miss* SAMFORD LSU* LSU* LSU* SEC Tournament NCAA Regionals	6:30 pm 6 PM 8 PM 2 PM 5 PM 6:30 pm 6:30 pm 1:30 pm 6 PM 2 PM 6:30 pm 7 pm 1:30 pm 6 PM 6:30 pm 7 pm 1:30 pm 6 PM 6 PM 6 PM 6 PM 7 PM 6 PM 7

Home games in $\operatorname{\mathbf{BOLD}}\nolimits\operatorname{\mathbf{CAPS}}\nolimits$

All home games at Plainsman Park | All times central



GAMES 17-18 AUBURN, ALA. (Samford Stadium-Hitchcock Field at Plainsman Park)



#14 AUBURN TIGERS (13-3, 0-0 SEC)

Head Coach: Butch Thompson (Birmingham-Southern, 1992)

Career Record: 193-134 (6th season) | Record at Auburn: 154-113 (5th season)



GEORGIA TECH YELLOW JACKETS (10-5, 2-1 ACC)

Head Coach: Danny Hall (Miami (Ohio), 1977)

Career Record: 1,280-673-1 (33rd season) | Record at GT: 1,072-556-1 (27th season)



WOFFORD TERRIERS (13-3, 0-0 SoCon)

Head Coach: Todd Interdonato (UNC Asheville, 2000)

Career Record: 336-364 (13th season) | Record at Wofford: 336-364 (13th season)

>> QUICK HITTERS

- Auburn enters the week on an eight-game winning streak. The team has outscored its opponents 86-16 and is hitting .375 during the stretch.
- The Tigers currently lead the NCAA in batting average (.346) and lead the SEC in hits (197) and doubles (48). The team also ranks fourth in the country in runs (153).
- Auburn totaled 48 hits in three games vs. Chicago State, marking the most hits in a three-game series since 2011.
- Five players turned in multiple hits in all three games against the Cougars.

GEORGIA TECH	
(1-0, 0.00) vs. FR RHP Zach Maxwell	(1-1, 2.25)
WOFFORD	
(1-0, 5.87) vs. JR RHP Josh Vitus	(1-1, 2.60)
	(1-0, 0.00) vs. FR RHP Zach Maxwell WOFFORD

GAME INFO

Date: Tuesday-Wednesday, Mar. 10-11, 2020

Game Time: 6 pm / 6 pm

Site: Auburn, Ala./ Plainsman Park (4,096)

TV: SEC Network (Tuesday)

Talent: Roy Philpott (pxp), Chris Burke (color)

 $\textbf{Radio:} \ \mathsf{WTGZ-93.9} \ \mathsf{FM} \ | \ \mathsf{AuburnTigers.com} \ | \ \mathsf{TuneIn}$

Talent: Andy Burcham, Brad Law

AUBURN Team Leaders

Stolen Bases:

13-3, 0-0 SEC

Batting Average: SR C Matt Scheffler (.432)
Runs: SO IF Ryan Bliss (20)
2B: SR IF Rankin Woley (8)
HR: SR IF Conor Davis (3)
RBI: SR IF Rankin Woley (22)

GEORGIA TECH 10-5, 2-1 ACC

 Head Coach:
 Danny Hall (Miami (Ohio), 1977)

 Career:
 1,280-673-1 (33rd season)

 at GT:
 1,072-556-1 (27th season)

Team Leaders

Batting Average: JR IF/OF Michael Guldberg (.473)
2B: Three tied (5)
HR: FR OF Stephen Reid (5)
RBI: JR OF Baron Radcliff (15)

WOFFORD

13-3, 0-0 SoCon

SO IF Brody Moore (5-5)

Head Coach: Todd Interdonato (UNCA, 2000) 336-364 (13th season)

at WC: Team Leaders

Batting Average: SR OF **Hudson Byorick** (.357)
2B: SR OF **Hudson Byorick** (7)
HR: JR OF **Colin Davis** (4)
RBI: SR C **Alec Cargin** (23)

336-364 (13th season)

POT	POTENTIAL STARTING LINEUP													
Pos.	#	Player	AVG	AB	R	Н	2B	3B	HR	RBI	SB-SBA	BB		
С	6	Matt Scheffler	.432	44	17	19	4	0	1	14	1-1	7		
1B	24	Conor Davis	.373	51	16	19	5	0	3	14	0-1	12		
2B	47	Garrett Farquhar	.278	36	15	10	2	0	0	9	1-1	9		
3B	4	Rankin Woley	.429	63	13	27	8	0	2	22	0-0	5		
SS	9	Ryan Bliss	.412	68	20	28	7	1	2	17	4-6	4		
LF	1	Judd Ward	.323	65	16	21	6	1	2	16	2-3	7		
CF	5	Kason Howell	.355	31	6	11	5	0	0	5	0-0	2		
RF	19	Brody Moore	.347	49	11	17	1	1	0	9	5-5	6		
DH	41	Steven Williams	.355	31	7	11	4	0	2	12	0-0	8		



AUBURN'S RECORD WHEN...

AUBURN S RECORD WHEN		
	2020	Under
Overall	2020 13-3	Thompson 154-113
SEC	0-0	53-66
Non-Conference	13-3	89-37
Postseason	0-0	15-13
Home	13-3	106-47
Away	0-0	33-51
Neutral	0-0	13-13
Current streak	W8	W8
Last 5 games	5-0	5-0
Last 10 games	8-2	<u>8-2</u>
Situational:		
AU scores first	11-2	101-38
Opp. scores first	2-1	53-75
AU scores 4+ runs	13-0	141-44
AU scores 3 runs or less	0-3	13-69
AU leads after 7 innings	12-0	126-10
8 innings	12-0	146-9
AU trails after 7 innings	0-3	11-86
8 innings	0-3	4-91
Game tied after 7 innings	0-0	<u>15-14</u>
8 innings Extra Innings	<u>0-0</u> 0-0	2-9 6-10
1-run games	0-0	29-28
2-run games	1-1	17-8
3-run games	0-0	18-16
Games decided by 5+ runs	11-1	75-35
vs. LH Starter	4-2	48-34
vs. RH Starter	9-1	106-79
More hits than opponent	13-0	114-19
Fewer hits than opponent	0-2	25-86
Hits are tied	0-1	13-9
AU has 10+ hits	11-0	95-41
Opp. has 10+ hits	1-1	38-70
Hit a home run	8-1	98-37
Opp. hits a home run	4-3	61-68
AU quality start	3-0	<u>54-18</u>
Opp. quality start AU commits no errors	0-1 8-1	<u>19-47</u> 67-28
Opp. commits no error	4-1	39-56
	- 7 1	33 30
By Day:		
Sunday	3-1	24-21
Monday	0-0	1-2
	<u>1-0</u> 2-0	31-16 12-4
Thursday	0-0	<u>12-4</u> 5-11
Friday	3-1	38-24
Saturday	3-1	40-35
Day Games (first pitch before 6 p.m.)	12-3	92-60
Night Games (first pitch after 6 p.m.)	1-0	62-53
Doubleheaders	2-0	20-10
B 14 4		
By Month:	9-3	25_10
February March	<u>9-5</u> 4-0	35-10
April	0-0	<u>56-24</u> 31-36
May	0-0	21-35
June	0-0	10-7
By Jersey:	4.4	40.24
White	4-1	48-24
Blue Orange	3-0 3-1	25-21
Gray	0-0	34-22 16-30
Pinstripes	3-1	21-14
Cream Throwback	0-0	8-2
C. Calli Tillottouck	0.0	0 2

UNIVERSITY INFORMATION

Location Auburn, Ala. **Enrollment** 30, 440 Founded October 1, 1856 Nickname **Tigers** Colors Burnt Orange and Navy Blue **President** Dr. Jay Gogue **Athletics Director** Allen Greene Southeastern (SEC West) Conference Stadium / Capacity Samford Stadium-Hitchcock Field at Plainsman Park / 4,096 **Ticket Office Phone** 855-282-2010

BASEBALL COACHING / SUPPORT STAFF

Butch Thompson (Birmingham-Southern, 1992) **Head Coach** Record at Auburn / Seasons 154-113 (.577) / 5th **Career Coaching Record / Seasons** 193-134 (.590) / 6th **Assistant Coach** Karl Nonemaker (Vanderbilt, 2002) **Assistant Coach** Gabe Gross (Auburn, 2012) **Volunteer Assistant** Tim Hudson (Auburn) **Student Assistant** Dan Gamache (Auburn) **Director of Operations** Greg Drye (Southern Miss, 1998) Special Asst. to Head Coach Randall Dickey (Ouachita Baptist, 1983) Player Development & Data Analyst Blake Logan (Auburn, 2017) Athletic Trainer Anthony Sandersen (South Dakota State, 2004) Strength & Conditioning Chris Joyner (Minnesota State - Mankato, 2001)

PROGRAM HISTORY

Modern Era Program Record (since 1949) 1,963-1,346-4 (.593) College World Series Appearances / Last 5 / 2019 **College World Series Record** 3-10 (.231) NCAA Regional Appearances/ Last 22 / 2019 **NCAA** Regional Record 51-45 (.531) NCAA Super Regional Appearances / Last 3 / 2019 **NCAA Super Regional Record** 3-5 (.375) Last Postseason Opponent Louisville / 2019 College World Series Result Lost, 5-3

POSTSEASON HISTORY

College World Series Appearances: 5 (1967, 1976, 1994, 1997, 2019)

Super Regional Appearances: 3 (1999, 2018, 2019)

NCAA Regional Appearances: 22 (1963, 1967, 1976, 1978, 1987, 1989, 1993-95, 1997-2003, 2005, 2010, 2015, 2017, 2018, 2019)

NCAA Regional Titles: 7 (1967, 1976, 1994, 1997, 1999, 2018, 2019)

MEDIA RELATIONS

Baseball Contact: George Nunnelley, Asst. Director - Athletics Comm.

Cell: 502-609-9982

Email: gnunnelley@auburn.edu

Twitter: @gnunnelley
Associate AD: Kirk Sampson







2020 AUBURN BASEBALL ROSTER										
Name	Pos.	CI.	B/T	Ht.	Wt.	Exp.	Hometown (Previous School)			
Judd Ward	OF	Jr.	L/R	6-1	195	2L	Russellville, Ala. (Russellville)			
Brayton Brown	OF	Fr.	R/R	5-9	180	HS	Selma, Ala. (Morgan Academy)			
Rankin Woley	IF	Sr.	R/R	6-0	210	1L	Atlanta, Ga. (Chattahoochee Valley)			
Kason Howell	OF	So.	R/R	6-0	185	1L	Argyle, Texas (Liberty Christian)			
Matt Scheffler	C	Sr.	R/R	6-2	190	1L	Kirkland, Wash. (Pierce)			
Bailey Horn	LHP	R-Jr.	L/L	6-2	212	1L	West, Texas (McLennan)			
Ryan Bliss	IF	So.	R/R	5-9	165	1L	LaGrange, Ga. (Troup)			
Tyler Miller							Spanish Fort, Ala. (East Mississippi)			
							Roanoke, Ala. (Southern Union)			
							Colleyville, Texas (Colleyville Heritage)			
							Auburn Ala. (Auburn)			
							Buford, Ga. (Buford)			
							Cartersville, Ga. (Cartersville)			
							Oneonta, Ala. (Oneonta)			
							Russellville, Ala. (Russellville)			
							Montgomery, Ala. (Trinity Presbyterian			
							Hartselle, Ala. (Hartselle)			
							Alpharetta, Ga. (Blessed Trinity)			
							Roswell, Ga. (Blessed Trinity)			
							Tyler, Texas (All Saints Episcopal)			
							Gallatin, Tenn. (Hendersonville)			
							Brookhaven, Ga. (Marist)			
							Mobile, Ala. (McGill-Toolen)			
							Trussville, Ala. (Hewitt-Trussville)			
							Dacula, Ga. (Buford)			
							Decatur, Ala. (Decatur)			
							Albany, Ga. (Colquitt County)			
							Auburn, Ala. (Auburn)			
							Montgomery, Ala. (Chipola)			
							Dothan, Ala. (Northview)			
							Albany, Ga. (Deerfield-Windsor) Helena, Ala. (Helena)			
							Aliso Viejo, Calif. (J Serra)			
							Opelika, Ala. (Shelton State)			
							Hoover, Ala. (Shelton State)			
Garrett Farquilar	IF	Jr.	K/K	5-11	105	JC	noover, Ala. (Sherton State)			
				AFF						
•							Fifth Year			
							Third Year			
							Third Year			
							First Year			
					h		First Year			
					1.6		Fifth Year			
				tne Hea	ia Load	n	Sixth Year			
							Third Year			
						nalyst				
chris Joyner	51	rength i	t Conu	ונוטווווּצַ	3		Second Year			
CCHELLIED										
SCHEFFLER Samuel SHENKER										
	Brayton Brown Rankin Woley Kason Howell Matt Scheffler Bailey Horn Ryan Bliss Tyler Miller Chase Hall Mason Greer Brooks Fuller Austin Turner Mason Barnett Brody Moore Cody Greenhill Trace Bright Garrett Wade Peyton Glavine Conor Davis Johnny Ceccoli Hayden Mullins Seb Thomas Nate LaRue Carson Skipper Ramsey David Tanner Burns John Samuel Shenker Ryan Watson Drew Baker Blake Burkhalter Steven Williams Richard Fitts Jack Owen Jackson Reynolds Garrett Farquhar Butch Thompson Karl Nonemaker Gabe Gross Tim Hudson Dan Gamache Greg Drye Randall Dickey Anthony Sandersen Blake Logan Chris Joyner	Name Judd Ward Brayton Brown Rankin Woley Kason Howell Matt Scheffler Bailey Horn Ryan Bliss Tyler Miller Chase Hall Chase Hall Chase Hall Chasen Brown Cody Greenhill Chasen Brody Moore Cody Greenhill Chase Hall Chasen Brody Moore Cody Greenhill Chasen Brody Conor Davis Cody Greenhill Chasen Brody Conor Davis Cody Greenhill Chasen Brody Cody Greenhill Chasen Chasen	Name Judd Ward Brayton Brown Rankin Woley Kason Howell Matt Scheffler Bailey Horn Ryan Bliss Tyler Miller Chase Hall Chase Hall	Name Pos. CI. B/T Judd Ward OF Jr. L/R Brayton Brown OF Fr. R/R Rankin Woley IF Sr. R/R Kason Howell OF So. R/R Matt Scheffler C Sr. R/R Bailey Horn LHP R-Jr. L/L Ryan Bliss IF So. L/R Chase Hall C R-Sr. R/R Mason Greer IF So. L/R Chase Hall C R-Sr. R/R Mason Greer IF Fr. L/R Brooks Fuller LHP So. L/L Austin Turner OF Fr. L/L Mason Barnett RHP Fr. R/R Brody Moore IF So. R/R Cody Greenhill RHP Jr. R/R Trace Bright RHP Fr. R/R Garrett Wade LHP So. L/L Peyton Glavine LHP Jr. R/L Conor Davis IF Sr. R/R Johnny Ceccoli IF Fr. L/R Hayden Mullins LHP Fr. R/R Nate LaRue C Fr. R/R Carson Skipper LHP So. L/L Ramsey David RHP Fr. R/R Tanner Burns RHP Jr. R/R John Samuel Shenker IF R-So. R/R Ryan Watson RHP Sr. R/R Drew Baker RHP So. R/R Blake Burkhalter RHP Fr. R/R Steven Williams OF Jr. L/R Richard Fitts RHP So. R/R Black Owen LHP Jr. L/L Jackson Reynolds RHP So. R/R Garrett Farquhar IF Jr. R/R FRONUNCIATION GUIDE YCECCOLI Suh-CO-lee Thompson Strength & Cond	Judd Ward Judd Ward Jir L/R Jir R/R Jir R/R	Name	Name			







BUTCH THOMPSON

HEAD COACH

THE AUBURN SKIPPER

- Eight College World Series appearances / 17 postseason appearances
- 2013 National Runner-up (Mississippi State)
- · 2001 National Champion (Birmingham-Southern)
- 2014 Baseball America/ABCA National Assistant Coach of the Year
- · 2006 FCA Coach of the Year
- · Coached 14 pitchers who went on to pitch in the Major Leagues
- Recruited and coached 31 pitchers who were drafted out of college that weren't drafted out of high school

Butch Thompson enters his fifth season at the helm of the program in 2020, posting a record of 141-110 in his first four seasons. He led the program to the first College World Series appearance in 22 years in 2019 and has taken the Tigers to three straight regionals for the first time since 2001-03.

Butch Thompson was named Auburn's head baseball coach on October 22, 2015 and enters his fifth season with the Tigers in 2020.

Thompson, who spent three seasons as an assistant coach and recruiting coordinator at Auburn from 2006-08, returned to The Plains after seven seasons at Mississippi State as both associate head coach and pitching coach.

A native of Amory, Miss., Thompson has coached 27 Division I All-Americans and 39 all-conference performers. He has seen 14 of his former pitchers make their Major League Baseball debuts, including eight since 2014. Thompson has also turned 31 pitchers who went undrafted out of high school into MLB draft picks.

Thompson had three pitchers drafted in the first 11 rounds in 2014 and five pitchers drafted, including three in the top 10 rounds, in 2013. He added a firstround selection in the 2016 draft, a third-round pick in Keegan Thompson in 2017 and the first No. 1 overall pick in program history in Casey Mize in 2018.

Along with his pitching pedigree, Thompson is also considered one of the top recruiters in the country. Since 2003, he has secured 13 recruiting classes that were ranked in the top 10 by either Baseball America or Perfect Game, including the No. 5 signing class in 2017 and a program record No. 4 class in 2018. His classes signed from 2006-08 at Auburn each ranked in the top 18 nationally, including the No. 5 class in 2008, which included All-American and SEC Player of the Year Hunter Morris.

In 27 years of coaching at the collegiate level, including 18 in the Southeastern Conference, Thompson has coached eight College World Series participants, including leading the Tigers to the program's first trip to the College World Series in 22 years in 2019. Thompson has also coached one national champion and a national runner-up, won nine conference championships and made 17 postseason appearances. He has also served as an assistant under three National Coach of the Year recipients.

Thompson was named the 2006 Fellowship of Christian Athletes SEC Coach of the Year while at Auburn and the 2014 Baseball America and American Baseball Coaches Association (ABCA) National Assistant Coach of the Year while at Mississippi State.

Thompson has returned the Tigers to prominence in four seasons on The Plains as he has guided the team to a 141-110 overall record and three straight NCAA Tournament appearances for the first time since 2001-03, including back-to-back super regionals for the first time in program history. After advancing to the College World Series a season ago and a winner-take-all game three in the Gainesville Super Regional in 2018, the Tigers have finished each of the last two seasons ranked as high as No. 8 and No. 9, respectively. It marks the third time in program history the team has finished back-to-back seasons in the top 10.

Entering the postseason as the No. 2 seed in the Atlanta Regional, Auburn became the only program to swept a regional on the road in each of the last two seasons before also becoming the first team to defeat North Carolina in a Chapel Hill Super Regional, punching its ticket to Omaha for the first time since 1997.

In seven seasons at MSU, Thompson made four NCAA regional trips, two Super Regionals, won the SEC Tournament and advanced to the College World Series finishing as NCAA runner-up in 2013. In three of his last four seasons in Starkville, the Bulldogs' staff ERA finished no higher than 3.06. Thompson's 2013 pitching staff was one of two nationally to finish in the top 15 in ERA, strikeouts per nine



innings and hits allowed per nine innings.

In addition to his experience at Auburn and Mississippi State, Thompson also spent four seasons at Georgia from 2002-05, including a trip to the College World Series in 2004. While there, he guided the development of future Major Leaguers Josh Fields, Mitchell Boggs and Brooks Brown.

Thompson launched his coaching career as pitching coach and top assistant at Huntingdon College (Ala.) in 1993, before returning to his alma mater in Birmingham, where he helped lead the Panthers to back-to-back Southern States Conference Championships and in 1995 coached BSC to its first NAIA World Series berth.

Thompson left BSC briefly to serve as head coach at Jefferson State Community College in Birmingham in 1997. While at JSCC, he was honored as the Regional Tournament Coach of the Year, the ABCA Alabama Junior College Coach of the Year and the Southeast Region Coach of the Year after guiding JSCC to a 39-21 mark, the AJCAA Region 22 State Championship and a thirdplace finish in the NJCAA Division II World Series.

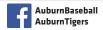
He returned to Birmingham-Southern as top assistant the following season, beginning a four-year run during the most successful span in BSC baseball history. The Panthers won 196 games and four TranSouth Conference Championships and made three-consecutive appearances in the NAIA World Series. BSC's 2001 team posted a school-best 55-11 mark and captured the NAIA National Championship.

In 2002, Thompson joined the SEC baseball coaching fraternity as a pitching coach and recruiting coordinator at Georgia and has been a part of the league for the past 17 seasons.

Thompson currently serves as the large-school representative for the Alabama Baseball Coaches Association and is an All-American committee member representing the South region for the ABCA.

Thompson prepped at Amory (Miss.) High School and later starred as a pitcher at Itawamba (Miss.) Community College from 1989-90. On Oct. 25, 2014, Thompson was inducted into the ICC Athletic Hall of Fame.

He earned a Bachelor's Degree in History at BSC in 1992 and completed a Master's Degree in Sports Administration at UAB in 1996. He is married to the former Robin Ashe of Birmingham, Ala., and they are the parents of three daughters, Anna, Olivia and Madelyn.





NATIONAL POLLS

BASEBALL AMERICA

Week 4

- 1. Florida*
- 2. Texas Tech
- 3. Georgia*
- 4. UCLĀ
- 5. Miami
- 6. Louisville
- 7. Arizona State
- 8. Ole Miss*
- 9 Oklahoma
- 10. Duke
- 11. Vanderbilt
- 12. Long Beach State
- 13. Mississippi State*
- 14. Arkansas
- 15. UCF*
- 16. Pepperdine
- 17. Virginia
- 18. N.C. State
- 19. Florida State
- 20. LSU*
- 21. Dallas Baptist
- 22. Clemson
- 23. Tennessee
- 24. East Carolina

NCBWA

Week 3

25. Michigan

1. Florida*

3. Georgia*

5. UCLA

8. Miami

12. Duke

2. Texas Tech

4. Vanderbilt

6. Louisville

7. N.C. State

10. Ole Miss*

11 Arkansas*

9. Arizona State

14. Florida State

15. Oklahoma 16. Tennessee

17. Michigan

18. AUBURN

22. East Carolina

25. Dallas Baptist

29. Georgia Tech*

30. Pepperdine

24. Long Beach State

23. Texas A&M*

26. Alabama

27. Clemson

28. Texas

19. UCF*

20. TCU

21 | SII*

13. Mississippi State*

D₁ BASEBALL

Week 4

- 1. Florida*
- 2. Louisville
- 3. Georgia*
- 4. Texas Tech
- 5. UCLA
- 6. Vanderbilt
- 7. Miami
- 8. Ole Miss*
- 9. Arizona State
- 10. Duke
- 11. N.C. State
- 12. UCF*
- 13. Oklahoma
- 14. Arkansas³
- 15. Florida State
- 16. Long Beach State
- 17. Mississippi State*

18. AUBURN

- 19. LSU*
- 20. Tulane
- 21. Pepperdine 22. Dallas Baptist
- 23. UC Santa Barbara
- 24. Clemson
- 25. Virginia

USA TODAY

Week 2

- 1. Florida*
- 2. Georgia*
- 3. Texas Tech 4. UCLA
- 5. Ole Miss*
- 6. Louisville
- 7. Vanderbilt
- 8. Miami
- 9. N.C. State
- 10. Arizona State
- 11. Duke 12. UCF*
- 13. Oklahoma

14. AUBURN

- 15. Arkansas*
- 16. Florida State 17. Mississippi State*
- 18. Long Beach State
- 19. LSU*
- 20. Tennessee
- 21. Alabama³
- 22. Texas
- 23. Texas A&M*
- 24. Pepperdine
- 25. Clemson

COLLEGIATE BASEBALL PERFECT GAME

Week 4

- 1. Florida*
- 2. Louisville
- 3. Texas Tech
- 4. UCLA
- 5. Georgia*
- 6. Arizona State
- 7. Vanderbilt
- 8 Duke
- 9. Oklahoma 10. Mississippi State*
- 11. Miami
- 12. UCF*

13. AUBURN

- 14. Ole Miss*
- 15. Arkansas*
- 16. Virginia
- 17. N.C. State
- 18. UC Santa Barbara 19. Clemson
- 20. Long Beach State
- 21. Michigan
- 22. Tennessee 23. Texas A&M
- 24. Texas
- 25. TCU

Week 4

- 1. Florida*
- 2. Texas Tech
- 3. UCLA
- 4. Georgia*
- 5. Louisville
- 6. Ole Miss*
- 7. Vanderbilt
- 8. Arizona State 9. Miami
- 10. Mississippi State*
- 11. N.C. State 12. UCF*

13. AUBURN

- 14. Duke 15. Arkansas*
- 16. Florida State
- 17. Texas 18. Texas A&M
- 19. LSU* 20. Alabama*
- 21. Pepperdine
- 22. Tennessee
- 23. Virginia
- 24. Notre Dame
- 25. Clemson
- 26. UC Santa Barbara 27. Long Beach State
- 28. Oklahoma 29. Tulane

30. Wichita State

- marking the most strikeouts through 16 games since striking out 203 batters in the first 16 games of 1997, when the team set the single season record with 629 strikeouts.
- The team recorded double digit strikoutes in the first 14 streak with a season-high 16 strikeouts Sunday.
- · The Tigers rank fifth in the country in strikeouts and sixth in strikeouts per nine innings (12.3).

AUBURN IN THE POLLS BA D1 CB NC PG USA

Pre. 13 8 8 10 6 2/17 12 8 8 10 5 2/24 24 20 18 21 13 3/2 24 19 17 18 13 17 3/9 NR 18 13 13 14







5





has struck out 163 batters in 134.0 innings. **SCOUTING THE TERRIERS**

• Wofford enters the week with a 13-3 overall record and has won six straight games. The team outscored La Salle 25-5 in three games last weekend.

• Georgia Tech enters the week with a 10-5 overall record

and took two of three games against Virginia Tech in its

• Auburn holds a 121-111-6 advantage in the series that

dates back to 1897. The two teams have split the last 18

• The Yellow Jackets are hitting .279 as a team and are led

• The team has turned in a 3.76 ERA on the mound and

- · Wednesday marks the first meeting between the Tigers and Terrier since 2013 and the fourth all-time. Auburn holds a 2-1 edge in the series.
- The Terriers are hitting .319 as a team and are led by Lawson Hill's .488 mark. Colin Davis leads the team with
- four home runs and is the younger brother of Conor Davis. • Wofford has posted a 3.13 ERA on the season and is holding opponents to a .234 batting average against.

THE WEEK THAT WAS

NEWS & NOTES

ACC opener last weekend.

contests dating back to 2003.

by Michael Guldberg's .473 clip.

SCOUTING THE YELLOW JACKETS

- Auburn swept Chicago State in its final non-conference series of the season, outscoring the Cougars 31-2 in the
- The sweep was Auburn's third of the season, marking just the second time since 2007 the team has swept three
- of four non-conference series (2018). • The two runs allowed in the series were the fewest since
- holding Longwood to one run to open the 2018 season. • The Tigers also racked up 48 hits in the three games. marking the most in a three-game series since 2011.

2018 season.

- **HOME SWEET HOME** • Auburn opens the 2020 season with 22 consecutive games at Plainsman Park and has 37 home games on the
- The Tigers are 63-19 (.768) at home since the start of the

NON-CONFERENCE SUCCESS

• Auburn is 51-13 (.797) against non-conference opponents in the regular season since 2018, including 31-6 (.838) on the weekend.

PUNCHING 'EM OUT

- Auburn has struck out 194 batters in its first 16 games,
- games of the season, eclipsing a previous record of seven straight games in 1997. The pitching staff started a new



PROLIFIC OFFENSE

- Auburn leads the NCAA with a .346 batting average while also leading the league and ranking second in the country in hits (197) and doubles (48).
- The Tigers have scored 16 or more runs on four occasions this season, including a season high 20 runs in the middle game against Wrigth State.
- The 20 runs against the Raiders were the most since also scoring 20 runs in the finale at Alabama on Apr. 21, 2018.
- The four games with 16 or more runs already doubles the team's total from 2019.

GETTING IT STARTED

- Judd Ward and Ryan Bliss have hit first and second in the Auburn lineup in all 16 games this season and in 41 straight games dating back to last season.
- During the 41-game span, the duo is hitting a combined .319 with 74 runs, 20 doubles, two triples, nine home runs and 60 RBI.

BLISS-TERING PACE

- Bliss has recorded 98 career hits in his first 82 games in an Auburn uniform. With two hits Tuesday, he would become the fastest Auburn freshman to reach 100 career hits since Jordan Ebert also did it in 83 career games (2013-14).
- Comparatively, it took Auburn's career hits leader Jay Waggoner 92 games to record his 100th career hit.
- Auburn greats Gabe Gross, Frank Thomas and Josh Donaldson reached their 100th career hits in 70, 81 and 93 games, respectively.

WOAH-LEY

- Senior infielder Rankin Woley also has 98 hits in 80 games in an Auburn uniform after transfering from Chattanooga Valley prior to last season.
- Woley is riding a career best 10-game hitting streak and is hitting .421 during the span.
- Woley has multiple hits in five of the last six contests and is hitting .545 with seven runs, two doubles, two homers and 14 RBI during the stretch.

SCHEFF IS COOKING

- Senior catcher Matt Scheffler leads the team with a .432 batting average and is hitting .565 with 11 runs, three doubles and eight RBI since the team was swept vs. UCF.
- Scheffler drove in a career high four runs in the series finale vs. Wright State and also has multiple its in five of the last six contests.

TIGER TRIO

- Auburn pitchers Tanner Burns, Jack Owen and Bailey Horn have started all three games each weekend in non-conference play.
- The trio is a combined 9-3 with a 2.67 ERA and has struck out 84 batters in 60.2 innings.
- All three turned in a quality start last against Chicago State last weekend.

KEEPING 'EM IN CHECK

- Auburn leads the SEC and ranks second in the country with five shutouts, including three in the last four games.
- The Tigers bullpen hasn't allowed a run in 15.1 innings dating back to the sixth inning of the middle game vs. Wright State on Feb. 29.

BULL IN THE PEN

- Junior reliever Cody Greenhill recorded his 19th career save by pitching 3.0 scoreless innings in the series opener against Wright State last Friday.
- Greenhill ranks sixth in program history in the category and would move into a tie with Gregg Olson (1986-88) and Colter Bean (1997-2000) for fourth in program history with his next save.
- He joined Burns as a preseason All-American, earning the recognition from NCBWA. He was also named preseason All-SEC and to the NCBWA Stopper of th Year Award watch list for the second straight season.

SKIP TO MY LOU

- Sophomore lefty Carson Skipper has made a big jump from his freshman year to now, not having allowed a run in his first six appearances and 7.1 innings in 2020.
- Skipper has struck out a pair of batters in five of his six appearances and hasn't faced more than four hitters in an inning this season.

YOUNG GUNS

- Auburn freshmen relievers Mason Barnett, Blake Burkhalter, Hayden Mullins and Seb Thomas have made a combined 19 appearances this season.
- The quartet has posted a 3.66 ERA and has struck out 28 batters in 19.2 innings.

PRESEASON RECOGNITION

- Coming off an All-American campaign in 2019, Burns was named preseason All-SEC, a preseason All-America by Baseball America, Collegiate Baseball, D1 Baseball and Perfect Game, and a member of the Golden Spikes Award preseason watch.
- Burns went 4-4 with a 2.82 ERA in 2019 and joined Casey Mize as just the second pitcher since 2000 to strike out 100 or more batters in a season.

A LEAGUE OF ITS OWN

- All seven teams in the SEC West are represented in the USA TODAY Coaches Poll for the second straight week.
- Auburn checked in at No. 14 in the poll behind No. 5 Ole Miss and ahead of No. 15 Arkansas, No. 17 Mississippi State, No. 19 LSU, No. 21 Alabama and No. 23 Texas A&M.
- Florida (No. 1), Georgia (No. 2), Vanderbilt (No. 7) and Tennessee (No. 20) also appeared in the poll as the SEC was represented by 11 teams.

HISTORIC RUN

- Auburn's appearance in the 2019 College World Series was the team's fifth all-time and the first since 1997.
- The Tigers have been to three straight regionals for the first time since 2001-03 and two straight super regionals for the first time in program history.
- The team won 118 games in the last three seasons, marking the most wins in a three-year span since winning 124 games from 1999-2001.

WELCOME HOME, HUDDY

- Former Auburn great and 17-year MLB veteran Tim Hudson returns to the Auburn baseball program as the volunteer assistant and pitching coach in 2020.
- Hudson posted a 222-133 record with a 3.49 ERA in his MLB career and is the winningest MLB pitcher in SEC history. Eligible for the Hall of Fame ballot next year, Hudson was a four-time All-Star and 2014 World Series champion with the San Francisco Giants. He is a member of the Atlanta Braves Hall of Fame and Alabama Sports Hall of Fame.

PACKED PLAINSMAN PARK

- Auburn has welcomed 49,768 fans through the gates of Plainsman Park this season, including 13,747 during opening weekend. The Tigers currently rank 11th in the country in total attendance and 18th in average attendance.
- The 2020 season marks the first time in program history that reserved season tickets have been sold out. The team has increased season ticket sales in each of Butch Thompson's five seasons 1,638 (2016), 1,645 (2017), 1,991 (2018), 2,163 (2019) and 2,297 (2020).

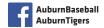
TIGERS IN THE DRAFT


- Auburn had five players selected in the 2019 MLB Draft, imarking the 14th straight season the team has had multiple players drafted
- The Tigers have also had at least one player selected for 45 straight years, which is tied for the longest streak in the SEC.

TAKE 'EM TO SCHOOL

 Auburn has 12 players on its team that chose to attend Auburn rather than sign a professional contract, including four players who were selected in the 2019 draft in June.

Player	Year	Round	Team
Drew Baker	2019	16th	LA (NL)
Ryan Bliss	2018	30th	Boston
Tanner Burns	2017	37th	NY (AL)
Peyton Glavine	2017	37th	LA (AL)
Mason Greer	2019	37th	Arizona
Kason Howell	2018	20th	Boston
Nate LaRue	2019	25th	Toronto
Tyler Miller	2018	23rd	Pittsburgh
Jack Owen	2019	21st	St. Louis
Garrett Wade	2018	38th	Tampa Bay
Ryan Watson	2016	39th	LA (NL)
Steven Williams	2017	35th	NY (AL)







vs. UAB (3/19/02)

vs. Alabama (5/3/19)

15 (2/24-3/22/19)

15 (2/24-3/22/19) 9 (4/1-21/95)

7 (5/6-5/13/17)

14 (1967/1995)

17 (2/7-3/5/97)

Illinois-Chicago (2/14-16/20) Illinois-Chicago (2/15/20)

21 (1964-66)

THE LAST TIME...

BATTING SUPERLATIVES PITCHING SUPERLATIVES Anfernee Grier at Kennesaw St. [5-for-6] (4/12/16) Tyler Johnstone vs. Elon [6-for-7, 2B, 3B] (2/25/05) 5 hits in a game 6 hits in a game INDIVIDUAL Nine-inning no-hitter Casev Mize vs. Northeasterm (3/9/18) (combined)

Mike Mueller [2.0], Lee Carter [1.0],
Brandon Channell [1.0], Reid Price [1.0], Andrew Skinner [1.0], Arnold
Hughey [1.0], Ken Clayton [1.0], Cory Dueitt [0.2], Sean Jones [0.1] Nine-inning no-hitter (combined) Reached base 6 times Edouard Julien vs. Alabama A&M [3-3, 1BB, 2 HBP] (4/3/18) 4 runs in a game Judd Ward vs. Illinois-Chicago (G1 - 2/15/20) 5 runs in a game 6 runs in a game Edouard Julien vs. Alabama A&M (4/3/18) Seven-inning no-hitter Jason Johnson vs. LaGrange College (4/30/91) **10-game hitting streak** 15-game hitting streak **Rankin Woley, 10 games (2/22-3/8)** Jonah Todd, 16 games, (4/8-5/7/17) Nine-inning perfect game Seven-inning perfect game Eric Brandon vs. Murray State (3/2/02) Jason Johnson vs. LaGrange College (4/30/91) A. Grier, 22 games, (5/31/15-3/22/16) 20-game hitting streak Nine-inning one-hitter (individual)
Nine-inning one-hitter (combined) Keegan Thompson vs. Presbyterian (3/1/14) Tanner Burns [7.0], Cody Greenhill [2.0] 25-game hitting streak 30-game hitting streak Justin Fradejas, 27 games (3/23-5/7/10) Casey Dunn, 31 games (2/22 [G1]-4/15/97) vs. Chicago State (3/6/20)
Kevin Davis [3.2], Jacob Milliman [1.1], vs. Radford
(2/22/15) 3 doubles in a game 4 doubles in a game Jordan Ebert vs. Southern (2/26/16) Ken Dempsey vs. Georgia (1971) Five-inning one-hitter 2 triples in a game 3 triples in a game Jay Gonzalez vs. Alabama State (2/28/12) Tanner Burns [9.0] vs. Cincinnati (3/1/19) Nine-inning two-hitter Jack Owen vs. UTSA (3/9/19) Jack Owen vs. UTSA (3/9/19) K. Thompson vs. Arkansas & LSU (4/4 & 4/11/15) Complete game Ryan Bliss vs. Wright State (2/29/20) Tony Caldwell at Kentucky (4/9/11) Complete game shutout Consecutive complete games 2 home runs in one game 3 home runs in one game Judd Ward vs. Alabama A&M (2/26/20) Justin Bryant at Georgia (3/19/10) 10 by Tanner Burns vs. Chicago State (3/6/20) 11 by Bailey Horn vs. Chicago State (3/8/20) 7 RBI in a game Struck out 10 batters RBI in a game Struck out 11 batters 9 RBI in a game Hunter Morris at Georgia (3/21/10) Struck out 12 batters 12 by Casey Mize at Kentucky (3/23/18) 13 by Casey Mize vs. Texas A&M (3/16/18) Bob Berry vs. Huntington (4/15/82) Struck out 13 batters 10 RBI in a game Struck out 15 batters 15 by Tanner Burns vs. Cincinnati (3/1/19) Conor Davis at UAB (3/20/19) Grand slam home run Edouard Julien vs. Georgia Southern (2/17/19) Will Holland at #5 Ole Miss (5/12/18) Dan Glevenyak at Jacksonville State (8th) (5/7/13) Inside-the-park home run **TEAM** HR to begin game Struck out 15+ batters Bailey Horn [11], Carson Skipper [2], O+ batters

Brooks Fuller [4], Ryan Watson [4], Elliott Anderson [3],
Cody Greenhill [4], Carson Skipper [3], Garrett Wade [2] vs. #9 Arkansas (4/5/19)
5 batters consecutive games

ys. Ga State, at Missouri (4/5-7/16)
opponent

9- vs. Chicago State [3/8/20) Two HR in one inning Conor Davis vs. Alabama A&M/Wright State (2/26-28/20) s Edouard Julien vs. Alabama A&M/at UCF (2/20-22/19) Conor Davis vs. Alabama A&M/Wright State (2/26-28/20) HR in consecutive at-bats Struck out 20+ batters HR in three consecutive at-bats HR in consecutive games Con HR in three consecutive games C HR in three consecutive SEC games Struck out 15 batters consecutive games Conor Davis vs. Alabama A6M/Wright State (2/25-28/20)
Es Trent Mummey (4/17-23/10)
Joseph Sanders (5/10-15/08) Shut out an opponent 6-o vs. Wright State / 6-0 vs. Chicago State (3/4-6/20) 2-0 vs. UT Martin / 6-0 vs. UTSA / 5-0 vs. UTSA (3/6-9/19) 7-0 at #12 Texas A&M (4/13/19) Consecutive shutouts HR in four consecutive games
HR in four consecutive SEC games Three straight shutouts Mike Bianucci (5/2-9/08 Shut out an SEC opponent 7-0 at #12 Texas AGM (4/13/19)
7-0 at #12 Texas AGM (4/13/19)
5-0 and 4-0 at Miss. State (3/27-28/15)
5-0 and 4-0 at Miss. State (3/27-28/15)
4-0 at #12 Texas AGM (4/12/19)
vs. #24 Missouri (4/11/18) HR in five consecutive games
Walk-off HR Tim Lemons (4/6-10/85) Steven Williams at # 7 Georgia Tech (6/1/19) Shut out an SEC opponent on the road Consecutive SEC shutouts Johnny Ceccoli vs. Oakland (2/19/20) Edouard Julien vs. BYU (G1 - 3/3/18) Steven Williams vs. Longwood (2/17/18) Pinch-hit HR Consecutive SEC shutouts on the road Pinch-hit grand slam Was shut out HR in first at-bat of season Was held to one hit vs. #13 Arkansas (5/25/17) Dylan Ingram at #7 Mississippi St. (4/29/17) HR in both games of DH Was no hit Judd Ward [3B, 1B, HR, 2B] vs. Illinois-Chicago (G1 - 2/15/20) FIELDING SUPERLATIVES Hit for the cycle Will Holland at #7 Georgia Tech (6/1/19) Luke Jarvis vs. Presbyterian (3/11/17) Brett Burnham at Alabama (4/5/00) 2 errors in a game Hit from both sides of plate Damon Haecker [5th inn.] 3 errors in a game vs. Jacksonvile St. (3/15/17 4 errors in a game in same inning Ryan Bliss [1B, HR] vs. Wright State [4th] (2/29/20) Two hits in same inning 3 double plays turned in a game 4 double plays turned in a game Stole home Justin Hargett vs. Davidson (Gm 2) [4th] (G1 - 3/3/10) vs. Georgia Tech (4/4/17) Stole two bases in a game Brody Moore vs. Alabama A&M (2/26/20) Anfernee Grier vs. Southern (2/26/16) 5 double plays turned in a game Stole three bases in a game Triple play (Auburn) vs. Memphis (5/22/78) Farquhar & Shenker vs. Illinois-Chicago (2) (G1 - 2/15/20) Dan Glevenyak at Alabama (4) (4/11/14) Hit by a pitch 2 times in a game Triple play (Opponent) at Florida [4th] (3/15/08) Hit by a pitch 3+ times in a game Threw a runner out at HP to end game Will Holland vs. Presbyterian (3/12/17) Scored 20 or more runs Scored 25 or more runs 20 vs. Wright State (2/29/20) 25 vs. Longwood (2/17/18) MISC. SUPERLATIVES 32 vs. Troy (3/2/94) Scored 30 or more runs Won 10 or more consecutive games Won 15 or more consecutive games Won 8 or more consecutive SEC games Scored 5 runs in an Inning 5. vs. Coastal Carolina (8th) (5/31/19) 6, vs. Oakland (8th) (2/19/20) Lost 5 or more consecutive games Scored 6 runs in an Inning Scored 7 runs in an Inning Scored 8 runs in an Inning 7, vs. Chicago State (3rd) (3/8/20) 8, at UAB (5th) (3/19/19) Home winning streak Scored 9 runs in an Inning 9, vs. Alabama (9th) (5/5/19 Road winning streak Scored 10+ runs in an Inning Recorded 10+ hits in an Inning 10, vs. Wright State (4th) (2/29/20) 11, vs. Furman (5th) (2/12/00) Season-opening winning streak Scored in every inning vs. Coppin State (3/18/14) Extra-innings victory 5-4, at #20 LSU [11 inn] (5/18/19) Extra-innings loss 6-9, vs. #9 Arkansas [15 inn] (G2 - 4/5/19) Recorded 15-19 hits 17, vs. Chicago State (3/8/20) Recorded 20 or more hits 21, at #4 Mississippi State (3/24/19) vs. Chicago State (3/6-8/20) Swept a 3-game series Swept a road series Swept a road SEC series at Alabama (4/20-21/18) at Alabama (4/20-21/18) Hit 3 or more home runs in an inning 3, vs. Northeastern (6th) (G1 - 3/10/18) 3, vs. #17 Ole Miss (4/19/19) 6, vs. Northeastern (G1 - 3/10/18) 7, vs. Mississippi State (5/8/10) Hit 3 or more home runs in a game Swept a SEC series vs. #21 Tennessee (3/15-17/19)

5, vs. Oakland (2/19/20) 6, vs. Georgia Tech (3/13/18) Had 5 doubles Had 6 doubles Had 7 doubles 7, vs. Chicago State (3/8/20) 8, vs. BYU (G1 - 3/3/18) 10, vs. Tennessee (5/15/10) Had 8 doubles Had 9+ doubles

S. Williams & R. Woley at #4 Mississippi State (6th) (3/22/19)

B. Fletcher, H. Morris & K. Patterson vs. Mississippi State (5th) (5/8/10)

5, vs. Bethune-Cookman (5/6/14) 6, vs. #21 Tennessee (3/17/19) Stole 5 bases in a game Stole 6 bases in a game Stole 7 bases in a game 7, vs. Presbyterian (5/8/12) Stole 8 bases in a game 8, vs. Alcorn State (2/22/12)

12, vs. Wright State (2/29/20) Walked 10+ times Did not strike out in a game vs. Belmont (3/11/12)

2, vs. Chicago State (3/6-8/20) 3 vs. Miss. State (3/27-29/15) Allowed 3 runs or fewer in a series Allowed 3 runs or fewer in a SEC series Allowed 4 runs or fewer in a series 3 vs. UTSA (3/8-9/19) Allowed 4 runs or fewer in a SEC series Allowed 3 runs or fewer in a road series 4 vs. Georgia (4/23-25/15) 3 vs. Miss. State (3/27-29/15) Allowed 3 runs or fewer in a SEC road series 3 vs. Miss. State (3/27-29/15)

Overcome a deficit of 7+ runs 7 runs, [7-0, 12-8] vs. Florida A&M (2/22/17)

vs. Mercer (5/30/15) [NCAA Regional] vs. Ohio State (2/15/14) Won a 1-0 game Lost a 1-0 game

Walk-off win at #7 Georgia Tech (9 inn.) (6/1/19) vs. #6 Mississippi State (9 inn.) (6/16/19) Walk-off loss



Hit 5 or more home runs in a game Hit 7 or more home runs in a game

Hit back-to-back-to-back home runs

Hit back-to-back home runs



Swept a 4-game series Swept a doubleheader

HITTER PROFILES

9 • RYAN BLISS

5-9 • 165 • SO • LaGrange, Ga. • Troup County

- Leads the team with nine multi-hit games and has recorded a hit in 15 of 16 games
- · Has three games this year with four RBI
- · Leads the league and ranks second in the NCAA in hits

CAREER STATISTICS

YEAR	AVG	GP-GS	AB	R	н	2B	3B	HR	RBI	SB-A	
2019	.281	66-66	249	50	70	11	1	3	37	11-13	
2020	.412	16-16	68	20	28	7	1	2	17	4-6	
TOTAL	.309	82-82	317	70	98	18	2	5	54	15-19	

CAREER HIGHS

At Bats: 6, vs. Oakland (2/19/20) Runs: 4, vs. Georgia (5/11/19) Hits: 4. vs. Oakland (2/19/20) Doubles: 2, vs. UIC (2/14/20) HR: 2, vs. Wright State (2/29/20) RBI: 4 four times

SEASON HIGHS 6, vs. Oakland (2/19) 3, vs. Wright State (2/29) 4, vs. Oakland (2/19) 2, vs. UIC (2/14) 2, vs. Wright State (2/29) 4 three times

ΙF

3 • BRAYTON BROWN **OF**

5-9 • 180 • FR • Selma, Ala. • Morgan Academy

- · Hit his first career HR vs. Alabama A&M
- · Is 5-for-5 in pinch-hitting opportunities

CAREER STATISTICS

YEAR	AVG	GP-GS	AB	R	Н	2B	3B	HR	RBI	SB-A
2020	.267	13-7	30	6	8	2	0	1	4	0-0

SEASON HIGHS

At Bats: 5. vs. Alabama A&M (2/26) Runs: 3, vs. Oakland (2/19) Hits: 1, eight times Doubles: 1, two times HR: 1, vs. Alabama A&M (2/25)

25 • JOHNNY CECCOLI

6-2 • 210 • FR • Tyler, Texas • All Saints Episcopal

- Hit his first career home run in a pinch hit to leadoff the bottom of the 8th inning vs. Oakland
- Came back around and hit a RBI single later in the inning

CAREER STATISTICS

YEAR	AVG	GP-GS	AB	R	Н	2B	3B	HR	RBI	SB-A
2020	.231	8-2	13	3	3	0	0	1	4	0-0

SEASON HIGHS

At Bats: 4, two times Runs: 1, three times Hits: 2. vs. Oakland (2/19) HR: 1, vs. Oakland (2/19) RBI: 2, two times

24 • CONOR DAVIS

6-3 • 227 • SR • Roswell, Ga. • Blessed Trinity

- Has reached base in all 16 games this season and in 21 striaght dating back to last year
- Homered in three straight games vs. Alabama A&M and Wright State
- Matched a career high with three hits vs. Chicago State

CAREER STATISTICS

YEAR	AVG	GP-GS	AB	R	н	2B	зΒ	HR	RBI	SB-A
2017	.282	52-38	163	22	46	11	0	1	29	1-4
2018	.268	53-47	164	26	44	9	0	2	34	3-6
2019	.290	63-62	252	35	73	14	1	8	36	2-2
2020	.373	16-16	51	16	19	5	0	3	14	0-1
TOTAL	.289	184-163	630	99	187	39	1	14	113	6-13

CAREER HIGHS

At Bats: 8, vs. Alabama (5/7/17) Runs: 3, vs. Longwood (2/17/18) Hits: 3, 11 times Doubles: 2 three times HR: 2, vs. Ole Miss (4/19/19) RBI: 5, vs. Vanderbilt (5/6/18)

SEASON HIGHS

5. two times 2, three times 3, two times 1 five times 1, three times 3, vs. Alabama A&M (2/25)

47 • GARRETT FARQUHAR

5-11 • 185 • JR • Hoover, Ala. • Shelton State

- · Started all three games vs. Chicago State
- Has multiple hits in two of his last four games
- Drove in a season high four runs vs. Illinois-Chicago

CAREER STATISTICS

YEAR AVG GP-GS AB R H 2B 3B HR RBI SB-A 2020 .278 12-9 36 15 10 2 0 0 9

SEASON HIGHS

At Bats: 5, two times Runs: 3. two times Hits: 2, three times Doubles: 1. two times RBI: 4. vs. UIC (2/16)

13 • MASON GREER

6-0 • 205 • FR • Colleyville, Texas • Colleyville

 Hit a pinch-hit, two-RBI single in the series finale vs. Chicago State

CAREER STATISTICS

 YEAR
 AVG
 GP-GS
 AB
 R
 H
 2B

 2020
 .300
 7-0
 10
 2
 3
 2
 R H 2B 3B HR RBI SB-A 0 0 4

SEASON HIGHS

At Bats: 2. three times Runs: 1, three times Hits: 1 three times Doubles: 1, two times RBI: 2, vs. Chicago State (3/8)

11 • CHASE HALL

6-2 • 215 • R-SR • Roanoke, Ala. • Southern Union

CAREER STATISTICS

	YEAR	AVG	GP-GS	AB	R	н	2B	3B	HR	RBI	SB-A	
	2019	.160	13-7	25	2	4	1	0	0	3	0-0	
	2020	.000	3-0	0	0	0	0	0	0	1	0-0	
•	TOTAL	.160	16-7	25	2	4	1	0	0	4	0-0	

CAREER HIGHS SEASON HIGHS

At Bats: 5, vs. Alabama A&M (2/19/19) Runs: 2, at Jacksonville State (4/23/19) Hits: 1. four times Doubles: 1, vs. Alabama A&M (2/19/19)

1, vs. Alabama A&M (2/25) RBI: 2, vs. Alabama A&M (2/19/19)

5 • KASON HOWELL 0F

6-0 • 185 • SO • Argyle, Texas • Liberty Christian

- · Has started in CF in six straight games after leaving the season opener with a hamstring injury
- Went 7-for-12 with four runs and four RBI vs. Chicago State
- Matched a career high in runs, hits and RBI in the middle game against the Cougars

CAREER STATISTICS

YEAR	AVG	GP-GS	AB	R	Н	2B	3B	HR	RBI	SB-A
2019	.262	63-63	225	31	59	10	0	0	28	14-16
2020	.355	9-8	31	6	11	5	0	0	5	0-0
TOTAL	.273	72-71	256	37	70	15	0	0	33	14-16

CAREER HIGHS SEASON HIGHS At Bats: 6, at Mississippi State (3/24/19) 4, six times Runs: 3, two times 3, vs. Chicago State (3/7) 3, vs. Chicago State (3/7) Hits: 3. three times Doubles: 1, 15 times 1, five times RBI: 3. two times 3, vs. Chicago State (3/7)

28 • NATE LARUE

6-3 • 210 • FR • Mobile, Ala. • McGill-Toolen

- Went 1-for-3 with a double and run in the middle game vs. Chicago State
- · Drove in his first run on a sac fly vs. Wright State

CAREER STATISTICS

YEAR AVG GP-GS AB R H 2B 3B HR RBI 2020 .286 7-2 14 6 4 0 0 1

SEASON HIGHS At Bats: 5. vs. UIC (2/15 - G1) Runs: 2. vs. Alabama A&M (2/26)

Hits: 1, four times Doubles: 1, vs. Chicago State (3/7) RBI: 1, vs. Wright State (2/29)

10 • TYLER MILLER

6-2 • 193 • SO • Spanish Fort, Ala. • EMCC

- · Has started in three different positions DH, LF, RF
- · Hit a RBI triple in his first career at-bat

CAREER STATISTICS

R H 2B 3B HR RBI SB-A YEAR AVG GP-GS AB 2020 .229 12-9 35 9 8 0 0-0

SEASON HIGHS

At Bats: 5, vs. UCF (2/22) Hits: 1, eight times **RBI:** 2, vs. UIC (2/15 - G1)

19 • BRODY MOORE

6-0 • 185 • SO • Oneonta, Ala. • Oneonta

- · Snapped a career-long, eight-game hitting streak Sunday and has four multi-hit efforts during the span
- Matched a season and career high with two RBI in the middle game vs. Chicago State

CAREER STATISTICS

	YEAR	AVG	GP-GS	AB	R	Н	2B	3B	HR	RBI	SB-A
	2019	.333	13-4	27	6	9	1	1	0	4	0-1
	2020	.347	15-12	49	11	17	1	1	0	9	5-5
ı	TOTAL	.342	28-16	76	17	26	2	2	Ω	13	5-6

CAREER HIGHS SEASON HIGHS At Bats: 5, vs. Alabama (5/5/19) 4, eight times 2, two times Runs: 2. four times Hits: 3. two times 3. vs. UCF (2/23)

Doubles: 1, two times

1, vs. UCF (2/23)

2. three times

6-2 • 190 • SR • Kirkland, Wash, • Pierce

6 • MATT SCHEFFLER

- Is riding a seven-game hitting streak and is hitting .565 (13-for-23) with 11 runs and eight RBI during the span
- · Has multiple hits in five of the last six games

CAREER STATISTICS

YEAR	AVG	GP-GS	AB	R	н	2B	3B	HR	RBI	SB-A
2019	.260	61-59	219	30	57	12	0	2	28	5-6
2020	.432	14-14	44	17	19	4	0	1	14	1-1
TOTAL	.289	75-73	263	47	76	16	0	3	42	6-7

CARFER HIGHS

SEASON HIGHS At Bats: 6. at Mississippi State (3/24/19) 4. seven times Runs: 3, vs. Alabama A&M (2/25) 3, vs. Alabama A&M (2/25) Hits: 3, three times 3, two times Doubles: 1. 16 times 1. four times HR: 1. three times 1. vs. UCF (2/21) **RBI:** 4, vs. Wright State (3/1/20) 4, vs. Wright State (3/1)

34 • JOHN SAMUEL SHENKER IF

6-3 • 250 • R-SO • Albany, Ga. • Colquitt County

· Drove in a pair of runs in the middle game vs. Wright State and Chicago State

CAREER STATISTICS

R H 2B 3B HR RBI YEAR AVG GP-GS AB 2020 .318 11-6 22 5 7 1 0 0

SEASON HIGHS

At Bats: 5. vs. Wright State (2/29) **Runs:** 2, vs. UIC (2/16) Hits: 2. vs. UIC (2/16) Doubles: 1. vs. UIC (2/15 - G1)

16 • AUSTIN TURNER

0F

5-11 • 170 • FR • Buford, Ga. • Buford

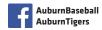
- · Recorded his first career hit and RBI vs. Oakland
- Made his first career start in CF vs. UCF

CAREER STATISTICS

YEAR AVG GP-GS AB H 2B 3B HR RBI 2020 .125 10-1 8 1 1 0 0 0

SEASON HIGHS

At Bats: 3, vs. UCF (2/22) Runs: 1. vs. Oakland (2/19) Hits: 1, vs. Oakland (2/19) RBI: 1, vs. Oakland (2/19)





1 • JUDD WARD

OF

6-1 • 195 • JR • Russellville, Ala. • Russellville

- · Became the first Auburn player to hit for the cycle since Clete Thomas in 2005 vs. UIC (2/15 - G1)
- Went 4-for-4 with two doubles, a home run and seven RBI vs. AAMU (2/26)
- Is the first Auburn player with multiple four-hit games in a span of 10 games since Jonah Todd in 2017

CAREER STATISTICS

YEAR	AVG	GP-GS	AB	R	н	2B	3B	HR	RBI	SB-A
2018	.250	37-21	84	9	21	2	1	0	8	0-2
2019	.272	66-65	257	42	70	12	2	5	34	5-7
2020	.323	16-16	65	16	21	6	1	2	16	2-3
TOTAL	.276	119-102	406	67	112	20	4	7	58	7-12

CARFER HIGHS At Bats: 7. vs. Arkansas (4/5/19) Runs: 4, vs. UIC (2/15/20 - G1)

4, vs. UIC (2/15 - G1) Hits: 4, two times 4, two times Doubles: 2, two times 2, vs. Alabama A&M (2/26) HR: 1, seven times 1, two times RBI: 7. vs. Alabama A&M (2/26) 7. vs. Alabama A&M (2/26)

41 • STEVEN WILLIAMS

0F

SEASON HIGHS

6. vs. UIC (2/15 - G1)

-D UD DDI CD A

6-3 • 216 • JR • Albany, Ga. • Deerfield-Windsor

- · Has reached base in 20 straight games dating back to last season
- Homered in back-to-back games vs. Chicago State

CAREER STATISTICS

TEAR	AVU	ur-us	AD	ĸ	п	2D	30	пк	KDI	DD-A	
2018	.291	65-65	244	54	71	10	1	12	51	1-1	
2019	.247	65-64	235	40	58	8	2	9	36	3-3	
2020	.355	11-10	31	7	11	4	0	2	12	0-0	
TOTAL	.275	141-139	510	101	140	22	3	23	99	4-4	

CAREER HIGHS

SEASON HIGHS At Bats: 6, two times 5, vs. Chicago State (3/6) Runs: 4, three times 2, two times Hits: 4. four times 2. three times Doubles: 2, vs. BYU (G1 - 3/3/18) 1. four times HR: 1, 23 times 1, two times RBI: 7, vs. Longwood (2/17/18) 3, vs. Chicago State (3/6)

4 • RANKIN WOLEY

ΙF

SEASON HIGHS

4, vs. UIC (2/15 - G1)

3, two times

2. two times

1. two times

4, two times

6-0 • 210 • SR • Atlanta, Ga. • Chattahoochee Valley

- Named Preseason Second Team All-SEC at first base
- Ranks 2nd in the league and 7th in the NCAA in hits
- Has multiple hits in five of the last six games and 14 RBI during the span

CAREER STATISTICS

YEAR	AVG	GP-GS	AB	R	н	2B	3B	HR	RBI	SB-A
2019	.277	64-64	256	36	71	17	1	3	45	2-2
2020	.429	16-16	63	13	27	8	0	2	22	0-0
TOTAL	.307	80-80	319	49	98	25	1	5	67	2-2

CAREER HIGHS

At Bats: 7. vs. Arkansas (4/5/19) 6. vs. Oakland (2/19) Runs: 3, two times Hits: 4, vs. UIC (2/15/20 - G1) Doubles: 2, four times HR: 1. five times RBI: 4, two times

PITCHER PROFILES

38 • DREW BAKER

6-2 • 185 • SO • Montgomery, Ala. • Chipola

- Tied for the team lead with six relief appearances
- · Has struck out multiple batters on four occasions

CAREER STATISTICS

YEAR ERA W-L G/S IP H R ER BB 9.53 0-0 6/0 5.2 11 6 6

SEASON HIGHS

Innings: 1.0, five times Hits: 3, vs. Alabama A&M (2/26) Runs: 2, three times Earned Runs: 2, three times Strikeouts: 3. vs. UCF (2/23) Walks: 2, vs. Chicago State (3/7) Pitches: 28, vs. UCF (2/23)

18 • MASON BARNETT

RHP

6-1 • 205 • FR • Cartersville, Ga. • Cartersville

- Struck out the side to end the Chicago State series
- Turned in a pair of strikeouts in each of his four previous appearances
- Leads the team with five games finished

CAREER STATISTICS

YEAR	ERA	W-L	G/S	ΙP	н	R	ER	BB	K	BAA
2020	5.40	0-0	5/0	5.0	5	3	3	3	11	.250

SEASON HIGHS

Innings: 1.0, five times Hits: 4. vs. UIC (2/15 - G2) Runs: 3, vs. UIC (2/15 - G2) Earned Runs: 3, vs. UIC (2/15 - G2) Strikeouts: 3, vs. Chicago State (3/8) Walks: 1, three times Pitches: 32, vs. UIC (2/15 - G2)

21 • TRACE BRIGHT

RHP

RHP

6-4 • 185 • FR • Montgomery, Ala. • Trinity

- Earned the win in his Auburn debut vs. Oakland
- Has struck out six batters in both midweek starts

CAREER STATISTICS

YEAR	ERA	W-L	G/S	IΡ	н	R	ER	BB	K	BAA
2020	5.87	1-0	2/2	7.2	5	5	5	4	12	.185

SEASON HIGHS Innings: 4.2. vs. Alabama A&M (2/26)

Hits: 3, vs. Alabama A&M (2/26)

Runs: 4, vs. Alabama A&M (2/26) Earned Runs: 4, vs. Alabama A&M (2/26) Strikeouts: 6. two times Walks: 3, vs. Alabama A&M (2/26) Pitches: 80. vs. Alabama A&M (2/26)

40 • B. BURKHALTER

6-0 • 185 • FR • Dothan, Ala. • Northview

- Pitched 1.1 scoreless inning with a pair of strikeouts vs. Alabama A&M
- Turned in a scoreless inning vs. Chicago State

CAREER STATISTICS

YEAR ERA W-L G/S 2020 2.08 0-0 4/0 4.1 6 3

SEASON HIGHS Innings: 1.1. vs. Alabama A&M (2/26)

Runs: 1, vs. UCF (2/23) Earned Runs: 1, vs. UCF (2/23) Strikeouts: 2. vs. Alabama A&M (2/26)

Walks: 1, three times

Hits: 3, vs. UCF (2/23)

Pitches: 23, vs. Alabama A&M (2/26)

32 • TANNER BURNS

SEASON HIGHS

6, vs. UCF (2/21)

3, vs. UIC (2/14)

3. two times

6-0 • 215 • JR • Decatur, Ala. • Decatur

- · Earned his second straight win and pitched 7.0 scoreless innings with 10 strikeouts vs. Chicago State
- It marked his fourth career game with 10+ strikeouts
- Named preseason All-SEC and a preseason All-American by Baseball America, Collegiate Baseball, D1 Baseball and Perfect Game

CAREER STATISTICS

YEAR	ERA	W-L	G/5	IP	н	R	ER	BB	K	BAA
2018	3.01	7-4	17/17	86.2	73	41	29	37	77	.225
2019	2.82	4-4	16/15	79.2	65	35	25	23	101	.218
2020	2.42	3-1	4/4	22.1	15	8	6	7	32	.188
TOTAL	2.86	14-9	37/36	188.2	153	84	60	67	210	.218

CAREER HIGHS Innings: 9.0, vs. Cincinnati (3/1/19) 7.0, vs. Chicago State (3/6) Hits: 7, three times Runs: 5, three times Earned Runs: 4, two times

10, vs. Chicago State (3/6) Strikeouts: 15, vs. Cincinnati (3/1/19) 3, vs. Chicago State (3/6) Walks: 4, three times Pitches: 115, at South Carolina (3/29/19) 101, vs. Wright State (2/28)

RHP 43 • RICHARD FITTS

6-23 • 185 • FR • Helena, Ala, • Helena

- Picked up his first win as a starting pitcher in game two of the DH vs. Illinois-Chicago
- Retired all seven batters he faced in the finale vs. Wright State and turned in a perfect inning of relief vs. Chicago State

CAREER STATISTICS

YEAR	ERA	W-L	G/S	IΡ	н	R	ER	BB	K	BAA
2019	5.31	5-3	21/5	62.2	78	37	37	17	47	.305
2020	2.61	1-0	5/1	10.1	7	3	3	4	12	.194
TOTAL	4.93	6-3	26/6	73.0	85	40	40	21	59	.291

CAREER HIGHS SEASON HIGHS Innings: 6.1, vs. UNA (5/14/19) 5.0, vs. UIC (2/15 - G2) Hits: 7. three times 4, vs. UCF (2/22) Runs: 6, at North Carolina (6/10/19) 3, vs. UCF (2/22) Earned Runs: 6, at North Carolina (6/10/19) 3, vs. UCF (2/22) Strikeouts: 8, vs. UNA (5/14/19) 7, vs. UIC (2/15 - G2) Walks: 3, three times 3, vs. UIC (2/15 - G2) Pitches: 93, at North Carolina (6/10/19) 85, vs. UIC (2/15 - G2)

18 • BROOKS FULLER LHP

6-2 • 215 • SO • Auburn, Ala. • Auburn

- Earned the win in his first start of the season against Alabama A&M - 4.0 IP, 5 H, 0 R, 0 BB, 3 K
- Will make his first appearance since Feb. 25 Tuesday

IP H R ER BB K BAA

CAREER STATISTICS YEAR ERA W-L G/S

2019	4.50	2-2	20/8	44.0	39	30	22	35	36	.239	
2020	0.00	1-0	2/1	6.0	7	0	0	0	6	.304	
TOTAL	3.96	3-2	22/9	50.0	46	30	22	35	42	.247	
CAREER HIGHS									SEA	ASON HI	GHS
Inning	s: 6.0, a	it Tex		4.0	, vs. A	AAMU (2,	/25)				
Hits: 5, two times									. vs. A	AAMU (2.	/25)

2/25) (25) Runs: 4, two times 0. vs. UIC (2/16) Earned Runs: 4, vs. North Alabama (5/14/19) 0, vs. UIC (2/16) Strikeouts: 6. vs. Ole Miss (4/20/19) 3. two times Walks: 4. at South Carolina (3/30/19) 0. two times Pitches: 93, at Texas A&M (4/13/19) 60, vs. AAMU (2/25)

23 • PEYTON GLAVINE LHP

5-11 • 180 • IR • Alpharetta, Ga. • Blessed Trinity

· Didn't allow a run in six of his nine appearances in 2019

CAREER STATISTICS

YEAR	ERA	W-L	G/S	IΡ	н	R	ER	BB	K	BAA
2018	27.00	0-0	5/0	3.0	10	9	9	2	5	.526
2019	5.62	1-0	9/0	8.0	10	5	5	8	12	.294
TOTAI	11.45	1-0	14/0	11.0	20	14	14	10	17	.377

CAREER HIGHS SEASON HIGHS Innings: 1.2, two times

Hits: 5. vs. Northeastern (3/10/18) Runs: 6, vs. Northeastern (3/10/18) Earned Runs: 6, vs. Northeastern (3/10/18) Strikeouts: 3, vs. Longwood (2/17/18) Walks: 2, two times Pitches: 34, at Mississippi State (3/23/19)





20 • CODY GREENHILL RHP

6-4 • 216 • IR • Russellville, Ala. • Russellville

- · Ranks sixth in program history with 19 career saves Hasn't allowed a run in 12.2 IP to start the season and
- 14.0 IP dating back to last season
- Named preseason All-SEC, preseason All-America by NCBWA and to the NCBWA Stopper of the Year Award watch list

CAREER STATISTICS

YEAR	ERA	W-L	G/S	IP	Н	R	ER	BB	K	BAA	
2018	2.30	6-3	21/0	58.2	53	17	15	19	55	.242	
2019	3.45	2-3	28/0	57.1	53	27	22	18	44	.243	
2020	0.00	0-0	4/0	12.2	5	0	0	1	17	.122	
TOTAL	2.59	8-6	53/0	128.2	111	44	37	38	116	.232	

CAREER HIGHS SEASON HIGHS Innings: 5.1, at LSU (5/18/19) 4.0. vs. UIC (2/14) 3, vs. UCF (2/23) Hits: 7, at Mississippi State (3/24/19) Runs: 5, at Mississippi State (3/24/19) 0, four times Earned Runs: 5, at Mississippi State (3/24/19) 0, four times Strikeouts: 6, vs. Illinois-Chicago (2/14/20) 6, vs. UIC (2/14) 1, vs. UIC (2/14) Walks: 3. three times Pitches: 90, at LSU (5/18/19) 60, vs. UIC (2/14)

8 • BAILEY HORN

LHP

6-2 • 212 • R-IR • West, Texas • McLennan

- Struck out a career high 11 batters and matched a career high in innings vs. Chicago State
- His 11 strikeouts were the most by an Auburn pitcher since Tanner Burns struck out 15 on Mar. 1, 2019
- Has started three of Auburn's five shutouts this season

CAREER STATISTICS

YEAR	ERA	W-L	G/S	ΙP	Н	R	ER	BB	K	BAA	
2019	5.97	4-2	18/5	37.2	34	28	25	20	31	.238	
2020	2.08	3-1	4/4	17.1	17	4	4	5	27	.266	
TOTAL	4.75	7-3	22/9	55.0	51	32	29	25	58	.246	

CAREER HIGHS SEASON HIGHS 6.0, vs. Chicago State (3/8) Innings: 6.0, two times Hits: 6. two times 6, two times Runs: 4, five times 4, vs. UCF (2/23) Earned Runs: 4, three times 4, vs. UCF (2/23) Strikeouts: 11, vs. Chicago State (3/8/20) 11, vs. Chicago State (3/8)

Walks: 6, at North Carolina (6/9/19) 2, two times Pitches: 89, vs. Wright State (3/1/20) 89, vs. Wright State (3/1)

26 • HAYDEN MULLINS LHP

6-0 • 185 • FR • Gallatin, Tenn. • Hendersonville

- Struck out four batters in the finale vs. UCF
- Turned in a pair of scoreless relief efforts vs. Alabama A&M and Wright State

CAREER STATISTICS

YEAR	ERA	W-L	G/S	IP	Н	R	ER	BB	K	BAA
2020	5.79	1-0	4/0	4.2	3	3	3	3	8	.188

SEASON HIGHS

Innings: 1.2, vs. UCF (2/23) Hits: 2, vs. UCF (2/23) Runs: 3, vs. UCF (2/23) Earned Runs: 3, vs. UCF (2/23) Strikeouts: 4, vs. UCF (2/23) Walks: 2, vs. Wright State (3/1) Pitches: 38. vs. UCF (2/23)

44 • JACK OWEN LHP

6-2 • 174 • JR • Aliso Viejo, Calif. • JSerra Catholic

- · Turned in his first quality outing in the middle game vs. Chicago State - 6.0 IP, 4 H, 2 R, 1 BB, 6 K
- Was selected by the St. Louis Cardinals in the 21st round of the 2019 MLB Draft

CAREER STATISTICS

YEAR	ERA	W-L	G/S	IP	н	R	ER	BB	K	BAA
2018	5.97	2-2	14/7	34.2	43	24	23	16	35	.312
2019	2.75	4-2	14/10	68.2	64	22	21	14	59	.247
2020	3.43	3-1	4/4	21.0	17	10	8	5	25	.215
TOTAL	3 76	9-5	32/21	124 1	124	56	52	35	119	261

CAREER HIGHS

SEASON HIGHS Innings: 9.0, vs. UTSA (3/9/19) 6.0, vs. Chicago State (3/7) Hits: 9. two times 9, vs. Wright State (2/29) Runs: 6. two times 4. vs. Wright State (2/29) 3, vs. Wright State (2/29) Earned Runs: 6, two times Strikeouts: 10, vs. Cincinnati (3/2/19) 8, vs. UIC (2/15 - G1) 3, vs. UIC (2/15 - G1) Walks: 3, four times Pitches: 102. vs. LSU (5/23/19) 91, vs. Wright State (2/29)

46 • J. REYNOLDS

RHP

6-5 • 185 • SO • Opelika, Ala. • Shelton State

Struck out the side to finish the middle game vs. Wright State

CAREER STATISTICS

YEAR	ERA	W-L	G/S	IP	н	R	ER	BB	K	BAA	
2020	3.00	0-0	3/0	3.0	3	1	1	2	3	.273	

SEASON HIGHS

Innings: 1.0, three times Hits: 2. vs. UCF (2/23) Runs: 1, vs. UCF (2/23) Earned Runs: 1, vs. UCF (2/23) Strikeouts: 3, vs. Wright State (3/1) Walks: 2, vs. UIC (2/15) Pitches: 26, vs. UCF (2/23)

29 • CARSON SKIPPER

6-3 • 210 • SO • Trussville, Ala. • Hewitt-Trussville

- Tied for the team lead with six relief appearances
- Hasn't allowed a run in 7.1 IP to start the season
- · Hasn't faced more than four batters in any inning

CAREER STATISTICS

YEAR	ERA	W-L	G/S	IP	н	R	ER	BB	K	BAA
2019	7.46	3-3	17/8	35.0	45	33	29	23	38	.306
2020	0.00	0-0	6/0	7.1	3	0	0	2	11	.130
TOTAL	6.17	3-3	23/8	42.1	48	33	29	25	49	.282

CAREER HIGHS	SEASON HIGHS
Innings: 4.2, vs. UTSA (3/9/19)	2.0, vs. Oakland (2/19)
Hits: 5, four times	2, vs. Oakland (2/19)
Runs: 5, two times	0, five times
Earned Runs: 5, vs. Arkansas (4/5/19)	0, five times
Strikeouts: 8, vs. Alabama A&M (2/19/19)	2, five times
Walks: 4, at Georgia Tech (4/16/19)	1, two times
Pitches: 78, vs. Arkansas (4/5/19)	28, vs. Oakland (2/19)

27 • SEB THOMAS

RHP

LHP

6-5 • 250 • FR • Brookhaven, Ga. • Marist

- Tied for the team lead with six relief appearances
- Hasn't allowed a baserunner to reach since Feb. 22
- Is holding opponents to a team low .111 average

CADEED STATISTICS

	YEAR	ERA	W-L	G/S	ΙP	н	R	ER	BB	K	BAA	
	2020	1.59	0-0	6/0	5.2	2	1	1	1	6	.111	

SEASON HIGHS

Innings: 1.0, five times
Hits: 2, vs. UCF (2/22)
Runs: 1, vs. UCF (2/22)
Earned Runs: 1, vs. UCF (2/22)
Strikeouts: 2, two times
Walks: 1, vs. UIC (2/15 - G1)
Pitches: 14. vs. UIC (2/15 - G1)

22 • GARRETT WADE

6-2 • 205 • SO • Hartselle, Ala. • Hartselle

- Turned in a 2.89 ERA in eight relief appearances in 2019
- Hasn't allowed a run in four appearances this year

CAREER STATISTICS

	YEAR	ERA	W-L	G/S	IΡ	н	R	ER	BB	K	BAA
	2019	4.86	3-0	15/7	33.1	33	23	18	27	41	.260
	2020	0.00	0-0	4/0	4.0	1	0	0	4	5	.100
	TOTAL	4.34	3-0	19/7	37.1	34	23	18	31	46	.248
CADEED HIGHS SEASON										ASON F	

CAREER HIGHS	SEASON HIGHS
Innings: 5.0, two times	1.0, four times
Hits: 6, vs. Jacksonville State (4/9/19)	1, vs. UCF (2/23)
Runs: 5, vs. Jacksonville State (4/9/19)	0, two times
Earned Runs: 5, vs. Jacksonville State (4/9	/19) 0, two times
Strikeouts: 8, two times	2, vs. UCF (2/23)
Walks: 5, vs. Alabama (3/26/19)	2, vs. Oakland (2/19)
Pitches: 91, at South Alabama (3/12/19)	20, vs. Wright State (2/29)

37 • RYAN WATSON

RHP

6-5 • 215 • JR • Auburn, Ala. • Auburn

- · Turned in a 3.52 ERA in four relief appearances during the postseason in 2019
- Didn't allow an earned run in a career high 8.0 IP until the series finale vs. UCF

CAREER STATISTICS YEAR ERA W-L G/S IP H R FR BB К ΒΔΔ 1-1 22/2 31.1 39 2017 5.17 21 18 11 22 .298 2018 4.76 0-0 7/2 11.1 13 6 .310 1-1 24/1 40.2 44 24 22 18 .284 2020 1.80 0-0 4/0 5.0 4 Ω .222 2-2 57/5 88.1100 52 47 **TOTAL 4.79** 77

CAREER HIGHS	SEASON HIGHS
Innings: 3.1, four times	2.0, vs. UIC (2/15 - G1)
Hits: 5, two times	3, vs. UIC (2/15 - G1)
Runs: 5, at Mississippi State (3/23/19)	1, vs. UCF (2/23)
Earned Runs: 5, at Mississippi State (3/23/19	1, vs. UCF (2/23)
Strikeouts: 5, two times	2, vs. UIC (2/15 - G1)
Walks: 3, two times	0, four times
Pitches: 60. vs. Memphis (3/14/18)	37. vs. UIC (2/15 - G1)

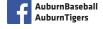
AUBURN IN THE NATIONAL AND SEC RANKINGS

(As of Mar. 9)

TOTAL NCAA SEC

TEAM

Batting average Sac flies Hits Doubles Shutouts Scoring Runs On-base percentage K/9.0 IP Slugging percentage K/BB ratio Fielding percentage	.346 14 197 48 5 9.6 153 .431 12.3 .518 3.88 .982	1 1 2 2 2 2 4 4 6 6 7 13	1 1 1 1 1 2 3 3 4 3 3
9 RYAN BLISS Hits Runs Total bases	TOTAL 28 20 43	NCAA 2 13 17	SEC 1 4 5
32 TANNER BURNS Wins	TOTAL	NCAA 22	SEC 3
24 CONOR DAVIS Sac flies	TOTAL 4	NCAA 5	SEC 1
8 BAILEY HORN Wins	TOTAL	NCAA 22	SEC 3
44 JACK OWEN Wins	TOTAL	NCAA 22	SEC 3
1 JUDD WARD Sac flies	TOTAL	NCAA 12	SEC 2
4 RANKIN WOLEY Hits Doubles RBI	TOTAL 27 8 22	NCAA 7 10 12	SEC 2 2 3





PITCHING CAREERS

	DREW BAKE	R'S CA	REE	R AP	PE/	٩R	ANC	ES				
2020 -	- SOPHOMORE YEAR											
Date	Opp (Res.)	DEC	QS	ΙP	Н	R	ER	BB	SO	HR	ERA	NP
2/15	ILLINOIS-CHICAGO (W, 7-3)	-	-	1.0	1	0	0	0	2	0	0.00	15
2/19	OAKLAND (W, 17-1)	-	-	1.0	2	0	0	1	2	0	0.00	25
2/23	UCF (L, 2-12)	-	-	1.0	2	2	2	1	3	0	6.00	28
2/26	ALABAMA A&M (W, 12-6)	-	-	0.2	3	2	2	1	1	0	9.82	22
2/29	WRIGHT STATE (W, 20-6)	-	-	1.0	2	2	2	1	2	0	11.57	27
3/7	CHICAGO STATE (W, 16-2)	-	-	1.0	1	0	0	2	1	0	9.53	21

MASON BARNETT'S CAREER APPEARANCES

2020 -	- FRESHMAN YEAR											
Date	Opp (Res.)	DEC	QS	ΙP	Н	R	ER	BB	50	HR	ERA	NP
2/15	ILLINOIS-CHICAGO (W, 7-3)	-	-	1.0	4	3	3	1	2	0	27.00	32
2/19	OAKLAND (W, 17-1)	-	-	1.0	0	0	0	0	2	0	13.50	10
2/25	ALABAMA A&M (W, 10-0)	-	-	1.0	0	0	0	1	2	0	9.00	17
3/1	WRIGHT STATE (W, 6-0)	-	-	1.0	0	0	0	1	2	0	6.75	21
3/8	CHICAGO STATE (W, 9-0)	-	-	1.0	1	0	0	0	3	0	5.40	19

TRACE BRIGHT'S CAREER APPEARANCES

*-Star	ter											
2020 -	- FRESHMAN YEAR											
Date	Opp (Res.)	DEC	QS	ΙP	Н	R	ER	BB	50	HR	ERA	NP
2/19	*OAKLAND (W, 17-1)	W	-	3.0	2	1	1	1	6	1	3.00	59
2/26	*ALABAMA A&M (W, 12-6)	-	-	4.2	3	4	4	3	6	0	5.87	80

BLAKE BURKHALTER'S CAREER APPEARANCES

2020 -	FRESHMAN YEAR											
Date	Opp (Res.)	DEC	QS	ΙP	Н	R	ER	BB	SO	HR	ERA	NP
2/15	ILLINOIS-CHICAGO (W, 7-3)	-	-	1.0	1	0	0	1	1	0	0.00	14
2/23	UCF (L, 2-12)	-	-	1.0	3	1	1	1	0	0	4.50	20
2/26	ALABAMA A&M (W, 12-6)	-	-	1.1	1	0	0	1	2	0	2.70	23
3/8	CHICAGO STATE (W, 9-0)	-	-	1.0	1	0	0	0	0	0	2.08	8

TANNER BURNS' CAREER APPEARANCES

	IAMMER DON	113 65	11/2		VI I		1	<u></u>				
*-Sta	rter											
2018 -	FRESHMAN YEAR											
Date	Opp (Res.)	DEC I	QS	ΙP	Н	R	ER	BBS	50	HR	ERA	NP
2/18	*LONGWOOD (W, 3-0)	W	-	5.0	4	0	0	0	6	0	0.00	64
2/24	*BRYANT (W, 3-1)	-	Χ	7.0	2	1	1	2	8	0	0.75	96
3/3	*BYU (W, 9-5)	W	-	5.0	4	1	1	2	4	1	1.06	79
3/10	*NORTHEASTERN (L, 2-1)	L	-	4.1	5	2	2	4	5	0	1.69	84
3/18	*#6 TEXAS A&M (L, 5-1)	L	-	5.0	5	3	2	3	4	1	2.05	84
3/25	*at #8 Kentucky (L, 13-3)	L	-	2.0	4	4	3	3	2	1	2.86	50
4/1	*#24 MISSOURI (L, 5-0)	L	-	5.0	1	4	0	3	6	1	2.43	94
4/8	*at #5 Arkansas (L, 5-4)	-	Χ	6.0	4	2	1	2	7	0	2.29	94
4/15	*MISSISSIPPI STATE (W, 7-5)	-	-	4.2	5	3	3	1	4	1	2.66	71
4/21	*at Alabama (W, 5-0)	W	Χ	7.0	4	0	0	1	7	0	2.29	99
4/27	*at #1 Florida (W, 11-5)	-	-	4.0	3	3	3	2	6	2	2.62	85
5/5	*#17 VANDERBILT (W, 11-5)	W	-	5.0	5	4	4	2	5	1	3.00	79
5/12	*at #5 Ole Miss (L, 10-3)	-	-	1.2	3	3	3	3	1	0	3.36	40
5/17	*LSU (W, 11-4)	W	Χ	6.0	6	4	2	2	4	1	3.33	97
5/23	*vs. #4 Ole Miss (W, 9-3)	W	Χ	7.0	6	3	1	2	3	0	3.13	105
6/1	*vs. Northeastern (W, 13-4)	W	Χ	6.0	7	3	2	1	2	1	3.12	96
6/10	*vs. #1 Florida (W, 3-2)	-	Χ	6.0	5	1	1	4	3	0	3.01	97
<u> 2019 - </u>	SOPHOMORE YEAR											

2019 -	SOPHOMORE YEAR											
Date	Opp (Res.)	DEC (os	ΙP	Н	R	ER	BBS	50	HR	ERA	NP
2/16	*GEORGIA SOUTHERN (L, 5-7)	-	-	5.0	3	1	1	1	7	0	1.80	74
2/22	*at UCF (W, 4-1)	W	-	5.2	2	1	1	2	7	0	1.69	96
3/1	*CINCINNATI (W, 5-0)	W	Χ	9.0	2	0	0	0	15	0	0.92	104
3/8	*UTSA (W, 6-0)	W	Χ	7.0	4	0	0	1	10	0	0.68	99
3/15	*#21 TENNESSEE (W, 2-0)	-	Χ	6.2	4	0	0	1	9	0	0.54	111
3/22	*at #4 Mississippi State (W, 6-5) -	-	5.0	5	5	4	3	4	0	1.41	100
3/29	*at South Carolina (W, 4-2)	W	Χ	6.2	4	2	1	2	7	1	1.40	115
4/5	*#9 ARKANSAS (W, 6-3)	-	Χ	6.0	7	3	3	2	10	1	1.76	106
4/12	*at #12 Texas A&M (L, 0-4)	L	Χ	6.0	5	3	3	1	7	0	2.05	95
4/19	*#17 OLE MISS (L, 3-5)	L	-	5.0	7	3	3	3	7	1	2.32	99
4/25	*at #4 Vanderbilt (L, 6-12)	L	-	2.1	4	5	3	4	4	1	2.66	56
5/11	*#7 GEORGIA (W, 4-3)	-	-	5.2	6	3	3	0	4	2	2.83	97
5/18	*at #20 LSU (W, 5-4)	-	-	4.0	4	1	1	0	4	0	2.80	57
6/1	*at #3 Georgia Tech (W, 6-5)	-	-	3.0	5	5	1	0	2	0	2.81	58
6/10	*at #14 North Carolina (W, 14-7)	-	-	2.0	0	0	0	1	3	0	2.73	26
6/16	vs. #6 Mississippi State (L, 4-5)	L	-	0.2	3	3	1	2	1	0	2.82	21

2020 -	- JUNIOR YEAR									
Date	Opp (Res.)	DEC QS	ΙP	Н	R E	R	BBSO	HR	ERA	NP
2/14	*ILLINOIS-CHICAGO (W, 5-3)	W -	5.0	4	3	3	1 7	1	5.40	81
2/21	*UCF (L, 1-3)	L -	5.1	6	3	2	1 7	1	4.35	85
2/28	*WRIGHT STATE (W, 7-2)	W -	5.0	4	2	1	2 8	0	3.52	101
3/6	*CHICAGO STATE (W, 6-0)	W X	7.0	1	0	0	3 10	0	2.42	97

RICHARD FITT'S CAREER APPEARANCES

	*-Star	ter											
	2019 -	FRESHMAN YEAR											
	Date	Opp (Res.)	DEC	QS	ΙP	Н	R	ER	BB	50	HR	ERA	NP
	2/17	GEORGIA SOUTHERN (W, 4-3)	-	-	2.1	2	1	1	1	0	0	3.86	47
	2/24	at UCF (W, 13-9)	-	-	2.0	2	1	1	0	2	1	4.15	27
	3/5	UT MARTIN (W, 15-9)	W	-	2.0	2	1	1	0	1	0	4.26	26
	3/9	UTSA (W, 8-3)	-	-	0.1	2	1	1	0	1	0	5.40	9
	3/17	#21 TENNESSEE (W, 5-3)	-	-	0.1	1	0	0	0	0	0	5.14	7
	3/19	at UAB (W, 13-5)	-	-	1.1	2	0	0	2	2	0	4.32	31
	3/23	at #4 Mississippi State (L, 2-15)	-	-	1.0	4	3	3	0	1	1	6.75	22
	3/26	vs. Alabama (L, 3-6)	-	-	3.2	3	0	0	1	1	0	4.85	65
	3/31	at South Carolina (W, 7-5)	W	-	5.0	3	0	0	2	2	0	3.50	64
	4/6	*#9 ARKANSAS (L, 0-8)	L	-	4.1	5	5	5	3	2	1	4.84	74
	4/14	*at #12 Texas A&M (L, 1-4)	L	-	3.0	5	3	3	0	2	0	5.33	56
	4/18	#17 OLE MISS (W, 7-4)	W	-	4.1	4	0	0	0	4	0	4.55	57
	4/26	*at #4 Vanderbilt (L, 2-5)	L	-	2.1	6	4	4	1	3	1	5.34	77
	5/5	*ALABAMA (W, 17-7)	-	-	3.2	7	3	3	0	3	1	5.55	64
	5/11	*#7 GEORGIA (L, 8-10)	-	-	0.0	3	3	3	0	0	1	6.31	13
	5/14	NORTH ALABAMA (W, 8-7)	-	-	6.1	4	1	1	2	8	0	5.57	82
	5/22	vs. #2 Vanderbilt (L, 1-11)	-	-	4.0	7	3	3	1	5	1	5.67	75
	6/1	at #3 Georgia Tech (W, 6-5)	W	-	6.0	4	0	0	0	4	0	5.02	84
	6/10	at #14 North Carolina (W, 14-7)	W	-	5.1	7	6	6	3	4	2	5.49	93
	6/16	vs. #6 Mississippi State (L, 4-5)	-	-	2.0	1	1	1	0	0	0	5.46	20
	6/19	vs. #7 Louisville (L, 3-5)	-	-	3.1	4	1	1	1	2	0	5.31	48
	2020 .	- SOPHOMORE YEAR											
	Date		DEC (าร	ΙP	Н	R	FR	BBS	n i	4R	ERA	NP
	2/15	*ILLINOIS-CHICAGO (W, 7-3)	W	•	 5.0	2	0	0	3	7	0	0.00	85
	2/22	UCF (L, 3-7)	-		1.0	4	3	3	1	1	0	4.50	24
	2/25	ALABAMA A&M (W, 10-0)	_		1.0	1	0	0	0	0	0	3.86	13
	3/1	WRIGHT STATE (W, 6-0)	_	-	2.1	0	0	0	0	3	0	2.89	32
	3/7	CHICAGO STATE (W, 16-2)	-	-	1.0	0	0	0	0	1	0	2.61	6
-													

BROOKS FULLER'S CAREER APPEARANCES


*-Star	ter											
2019 -	FRESHMAN YEAR											
Date	Opp (Res.)	DEC	QS	ΙP	Н	R	ER	BB	50	HR	ERA	NP
2/16	GEORGIA SOUTHERN (L, 5-7)	-	-	1.0	1	1	1	1	0	1	9.00	21
2/20	*ALABAMA A&M (W, 10-2)	-	-	3.0	2	2	0	2	3	0	2.25	46
3/2	CINCINNATI (W, 9-5)	-	-	1.2	0	0	0	0	1	0	1.59	14
3/5	UT MARTIN (W, 15-9)	-	-	2.2	2	3	0	3	0	0	1.08	42
3/9	UTSA (W, 8-3)	-	-	1.0	0	0	0	1	0	0	0.96	17
3/16	#21 TENNESSEE (W, 5-2)	W	-	3.2	2	1	1	2	3	0	1.38	63
3/23	at #4 Mississippi State (L, 2-15)	-	-	3.2	4	1	1	3	3	0	1.62	67
3/30	*at South Carolina (L, 0-4)	L	-	5.0	3	2	2	4	4	1	2.08	88
4/5	*#9 ARKANSAS (L, 6-9)	-	-	3.1	3	3	2	4	4	0	2.52	76
4/9	JACKSONVILLE STATE (L, 6-11)	-	-	0.0	0	1	1	2	0	0	2.88	15
4/13	*at #12 Texas A&M (W, 7-0)	W	Χ	6.0	4	0	0	3	4	0	2.32	93
4/20	*#17 OLE MISS (W, 6-5)	-	-	4.2	5	3	3	2	6	2	2.78	79
4/26	*at #4 Vanderbilt (L, 5-9)	L	-	1.2	4	4	2	2	1	1	3.13	37
5/4	*ALABAMA (L, 6-7)	-	-	3.0	3	2	2	2	3	0	3.35	61
5/11	#7 GEORGIA (L, 8-10)	-	-	0.2	0	0	0	0	1	0	3.29	4
5/14	*NORTH ALABAMA (W, 8-7)	-	-	1.1	3	4	4	3	1	0	4.04	36
5/17	at #20 LSU (L, 1-5)	-	-	1.0	1	1	1	1	1	0	4.15	16
5/18	at #20 LSU (W, 5-4)	-	-	0.1	0	0	0	0	0	0	4.12	3
5/22	vs. #2 Vanderbilt (L, 1-11)	-	-	0.1	2	2	2	0	1	0	4.50	17
5/23	vs. #17 LSU (L, 3-4)	-	-	0.0	0	0	0	0	0	0	4.50	2
2020 -	SOPHOMORE YEAR											

Date	Opp (Res.)	DEC QS IF	' H	R ER	BBS	O HE	R ERA	NP
2/16	ILLINOIS-CHICAGO (W, 14-0)	2.0	2	0 0	0	3 (0.00	34
2/25	*ALABAMA A&M (W, 10-0)	W - 4.0	5	0 0	0	3 (0.00	60

PEYTON GLAVINE'S CAREER APPEARANCES 2018 - FRESHMAN YEAR

	11125111-17114 127114											
Date	Opp (Res.)	DEC	QS	i IP	Н	R	ER	BB	50	HR	ERA	NP
2/17	LONGWOOD (W, 25-1)	-	-	1.0	0	0	0	0	3	0	0.00	15
2/23	BRYANT (W, 15-7)	-	-	1.0	0	0	0	1	1	0	0.00	26
3/3	BYU (W, 9-5)	-	-	0.2	4	3	3	0	0	0	10.12	18
3/10	NORTHEASTERN (W, 14-8)	-	-	0.0	5	6	6	1	0	0	30.38	19
3/25	at #8 Kentucky (L, 13-3)	-	-	0.1	1	0	0	0	1	0	27.00	9
2019 -	- SOPHOMORE YEAR											
Date	Opp (Res.)	DEC (QS	ΙP	Н	R	ER	BBS	0 H	ΗR	ERA	NP
2/16	GEORGIA SOUTHERN (L, 5-7)	-	-	0.2	0	0	0	0	1	0	0.00	11
2/20	ALABAMA A&M (W, 10-2)	-	-	1.0	3	0	0	2	2	0	0.00	35
3/9	UTSA (W, 8-3)	-	-	1.0	0	0	0	0	2	0	0.00	12
3/17	#21 TENNESSEE (W, 5-3)	-	-	0.1	0	0	0	1	0	0	0.00	8
3/19	at UAB (W, 13-5)	-	-	1.0	0	0	0	0	2	0	0.00	14
3/23	at #4 Mississippi State (L, 2-15)	-	-	1.2	3	1	1	1	2	0	1.59	34
4/23	at Jacksonville State (W, 14-2)	W	-	1.2	1	0	0	1	2	0	1.23	29
4/26	at #4 Vanderbilt (L, 2-5)	-	-	0.0	1	1	1	2	0	0	2.45	18
5/22	vs. #2 Vanderbilt (L, 1-11)	-	-	0.2	2	3	3	1	1	0	5.62	22
1												






2020 AUBURN BASEBALL GAME NOTES

CODY GREENHILL'S CAREER APPEARANCES

Date	FRESHMAN YEAR Opp (Res.)	DEC (nc	ID	ш	п	ED	BBS	· n	ЦD	ERA	NI
2/16	LONGWOOD (W, 6-0)	-	<u>-</u>	1.0	1	0	0	1	0		0.00	2
2/20		W	-	3.1	0	0	0	3	4	0	0.00	6
2/24		-	_	2.0	3	0	0	0	4	0	0.00	3
2/27	at #15 South Alabama (W, 7-6)	_	_	2.0	2	0	0	1	1		0.00	2
3/3	BYU (W, 9-5)	-	-	3.1	5	1	1	1	4		0.00	4
									3			
3/6	at UAB (W, 11-8)	-	-	2.0	0	0	0	0			0.66	2
3/10	NORTHEASTERN (L, 2-1)	-	-	4.2	1	0	0	1	4		0.49	5
1/3	ALABAMA A&M (W, 19-5)	-	-	1.0	1	0	0	0	1		0.47	1
1/8	at #5 Arkansas (L, 5-4)	L	-	1.2	1	1	1	2	1	0	0.86	3
1/15	MISSISSIPPI STATE (W, 7-5)	W	-	4.1	5	2	2	0	5	0	1.42	7
1/21	at Alabama (W, 5-0)	-	-	2.0	2	0	0	1	4	0	1.32	3
4/27	at #1 Florida (W, 11-5)	W	-	5.0	6	2	2	2	3		1.67	8
5/5	#17 VANDERBILT (W, 11-5)	-	-	3.1	1	0	0	2	3		1.51	4
5/12		L	_		3	1	1	1	3			6
	at #5 Ole Miss (L, 10-3)										1.56	
5/17	LSU (W, 11-4)	-	-	3.0	3	0	0	0	2		1.45	3
5/19	LSU (W, 14-5)	-	-	2.0	3	3	1	1	3	1	1.59	3
5/22	vs. Kentucky (W, 4-3[11])	W	-	3.0	3	0	0	0	2	0	1.49	3
5/25	vs. #4 Ole Miss (L, 7-0)	-	-	2.2	4	2	2	0	2	2	1.76	4
5/3	at #11 N.C. State (W, 15-7)	W	-	4.1	6	3	3	2	5	1	2.11	8
5/10	vs. #1 Florida (W, 3-2)	W		3.0	2	1	1	1	1		2.16	4
5/11	at #1 Florida (L, 3-2)	L	-	0.1	1	1	1	0	0	1	2.30	
)/11	at #1 Florida (L, 5-2)	L	-	0.1	1	1	1	U	U	'	2.50	
n19 -	SOPHOMORE YEAR											
	Opp (Res.)	DEC (05	ΙP	Н	R	ER	BBS	0	HR	ERA	NI
2/16	GEORGIA SOUTHERN (L, 5-7)	-	-	2.2	4	1	1	1	0	0	3.38	3
2/22	at UCF (W, 4-1)	-	-	1.1	0	0	0	0	1	0	2.25	1
3/2	CINCINNATI (W, 5-0)	-	-	2.0	0	0	0	1	1		1.29	2
3/5	UT MARTIN (W, 15-9)	-	-		1	1	1	0	0		2.00	1
3/9	UTSA (W, 8-3)	-	-	2.0	3	2	1	0	4	0	2.45	3
3/15	#21 TENNESSEE (W, 2-0)	-	-	2.0	0	0	0	0	4	0	2.08	2
3/17	#21 TENNESSEE (W, 5-3)	_	_	2.2	3	1	1	2	0		2.30	3
3/22	at #4 Mississippi State (W, 6-5)		_	2.0	1	0	0	0	2		2.04	2
	at #4 Mississippi State (V, 0-3)		_	2.1	7	5	5	0	2		4.05	4
3/24	• • • • • • • • • • • • • • • • • • • •											
3/29	at South Carolina (W, 4-2)	-	-	1.0	0	0	0	0	1		3.86	2
3/31	at South Carolina (W, 7-5)	-	-	1.1	2	0	0	0	0		3.63	2
1/5	#9 ARKANSAS (W, 6-3)	-	-	1.0	0	0	0	0	2	0	3.47	1
1/5	#9 ARKANSAS (L, 6-9)	-	-	3.0	3	0	0	2	4	0	3.08	5
1/13	at #12 Texas A&M (W, 7-0)	-	-	2.1	0	0	0	1	2	0	2.83	3
1/18	#17 OLE MISS (W, 7-4)	_	-		0	0	0	0	3		2.64	3
1/20		W	_	3.0	3	2	2	0	0		2.94	2
						3	3		2			
4/27	at #4 Vanderbilt (L, 5-9)	-	-	1.2	5			0			3.57	3
5/3	ALABAMA (W, 5-1)	-	-	1.0	0	0	0	0	2		3.47	1
5/4	ALABAMA (L, 6-7)	L	-	1.0	3	2	0	1	0	0	3.38	1
5/11	#7 GEORGIA (W, 4-3)	W	-	4.0	1	0	0	1	5	0	3.05	4
5/18	at #20 LSU (W, 5-4)	-	-	5.1	6	3	2	3	1	0	3.09	9
5/21	vs. #21 Tennessee (W,5-3)	-	_	0.2	0	0	0	0	1	0	3.00	1
5/23	vs. #17 LSU (L, 3-4)	L	_		3	3	2	1	1		3.24	4
		-		3.0	1	1	1	0	4		3.23	3
6/2	at #3 Georgia Tech (W, 4-1)		-									
6/8	at #14 North Carolina (W, 11-7)	-	-	2.0	3	2	2	3	1		3.44	4
5/10	at #14 North Carolina (W, 14-7)	-	-	1.2	3	1	1	1	0		3.49	4
5/16	vs. #6 Mississippi State (L, 4-5)	-	-	0.2	1	0	0	1	1	0	3.45	1
กรก	- JUNIOR YEAR											
Date		DEC (กร	ΙP	Н	R	FR	BBS	n	HR	ERA	NI
2/14	ILLINOIS-CHICAGO (W, 5-3)	-			0	0	0	1	6	0	0.00	6
2/21	UCF (L, 1-3)	_	_	3.2	3	0	0	0	3	0	0.00	4
2/28			_		2	0	0	0	5		0.00	4
		-	-		0	0	0	0	3		0.00	
3/6	CHICAGO STATE (W, 6-0)	-	-	2.0	U	U	U	U	5	U	0.00	2
	BAILEY HORN	i'S CA	RE	ER A	PPE	AR	AN	CES				
2019 -	REDSHIRT SOPHOMORE YEAR											
Date	Opp (Res.)	DEC								O HR		NI
2/17	GEORGIA SOUTHERN (W, 4-3)	-	-	3.0			0	1	-	0 0	0.00	5.
2/24	*at UCF (W, 13-9)	-	-	1.0	5	4	4	0		0 1	9.00	31
	*UT MARTIN (W, 15-9)	-	-	0.1	3	3	3	1		1 0	14.54	18
3/5		W	_							2 0	8.59	34
	at UAB (W. 13-5)		_								10.00	3.
3/19	at UAB (W, 13-5)	ר (ר	-									
3/19 3/24	at #4 Mississippi State (L, 15-2)					2	2			1 2		2
3/19 3/24 3/31	at #4 Mississippi State (L, 15-2) at South Carolina (W, 7-50	-	-									1
3/19 3/24 3/31 4/2	at #4 Mississippi State (L, 15-20 at South Carolina (W, 7-50 GEORGIA TECH (L, 3-9)	-	-	0.2	0	0				1 0	9.53	1
3/19 3/24 3/31 4/2	at #4 Mississippi State (L, 15-2) at South Carolina (W, 7-50	-		0.2	0	0				1 0 0 0		
3/19 3/24 3/31 4/2 4/6	at #4 Mississippi State (L, 15-20 at South Carolina (W, 7-50 GEORGIA TECH (L, 3-9)	-	-	0.2	0	0	0	1				
3/19 3/24 3/31 1/2 1/6 1/16	at #4 Mississippi State (L, 15-2) at South Carolina (W, 7-50 GEORGIA TECH (L, 3-9) #9 ARKANSAS (L, 0-8) at #16 Georgia Tech (L, 6-11)	-	-	0.2 0.0 1.1	0 0	0 0 2	0	1		0 0 2 0	9.53 9.95	3
3/19 3/24 3/31 1/2 1/6 1/16 1/23	at #4 Mississippi State (L, 15-2) at South Carolina (W, 7-50 GEORGIA TECH (L, 3-9) #9 ARKANSAS (L, 0-8) at #16 Georgia Tech (L, 6-11) at Jacksonville State (W, 14-2)	-	-	0.2 0.0 1.1 1.0	0 0 2 1	0 0 2 0	0 2 0	1 1 0		0 0 2 0 3 0	9.53 9.95 9.22	3
3/19 3/24 3/31 4/2 4/6 4/16 4/23 5/4	at #4 Mississippi State (L, 15-2) at South Carolina (W, 7-50 GEORGIA TECH (L, 3-9) #9 ARKANSAS (L, 0-8) at #16 Georgia Tech (L, 6-11) at Jacksonville State (W, 14-2) ALABAMA (L, 6-7)	-	-	0.2 0.0 1.1 1.0 0.1	0 0 2 1 0	0 0 2 0 0	0 2 0 0	1 1 0 0	:	0 0 2 0 3 0 0 0	9.53 9.95 9.22 9.00	3
3/19 3/24 3/31 4/2 4/6 4/16 4/23 5/4	at #4 Mississippi State (L, 15-2) at South Carolina (W, 7-50 GEORGIA TECH (L, 3-9) #9 ARKANSAS (L, 0-8) at #16 Georgia Tech (L, 6-11) at Jacksonville State (W, 14-2) ALABAMA (L, 6-7) ALABAMA (W, 17-7)	- - - - W	-	0.2 0.0 1.1 1.0 0.1 1.1	0 0 2 1 1 0 0	0 0 2 0 0	0 2 0 0 0	1 1 0 0		0 0 2 0 3 0 0 0	9.53 9.95 9.22 9.00 8.22	3 2 2
3/19 3/24 3/31 4/2 4/6 4/16 4/23 5/4 5/5	at #4 Mississippi State (L, 15-2) at South Carolina (W, 7-50 GEORGIA TECH (L, 3-9) #9 ARKANSAS (L, 0-8) at #16 Georgia Tech (L, 6-11) at Jacksonville State (W, 14-2) ALABAMA (L, 6-7) ALABAMA (W, 17-7) at #20 LSU (L, 1-7)	- - - - W	-	0.2 0.0 1.1 1.0 0.1 1.1 3.2	0 0 2 1 1 0 0 0 0 2 2	0 0 2 0 0 0	0 2 0 0 0 2	1 1 0 0 1		0 0 2 0 3 0 0 0 0 0 2 2	9.53 9.95 9.22 9.00 8.22 8.57	3: 2: 2: 5:
3/19 3/24 3/31 4/2 4/6 4/16 4/23 5/4 5/5	at #4 Mississippi State (L, 15-2) at South Carolina (W, 7-50 GEORGIA TECH (L, 3-9) #9 ARKANSAS (L, 0-8) at #16 Georgia Tech (L, 6-11) at Jacksonville State (W, 14-2) ALABAMA (L, 6-7) ALABAMA (W, 17-7)	- - - - W	-	0.2 0.0 1.1 1.0 0.1 1.1 3.2	0 0 2 1 1 0 0 0 0 2 2	0 0 2 0 0 0	0 2 0 0 0 2	1 1 0 0 1		0 0 2 0 3 0 0 0	9.53 9.95 9.22 9.00 8.22 8.57	3 2 2
3/5 3/19 3/24 3/31 4/2 4/6 4/16 4/23 5/4 5/5 5/17 5/21	at #4 Mississippi State (L, 15-2) at South Carolina (W, 7-50 GEORGIA TECH (L, 3-9) #9 ARKANSAS (L, 0-8) at #16 Georgia Tech (L, 6-11) at Jacksonville State (W, 14-2) ALABAMA (L, 6-7) ALABAMA (W, 17-7) at #20 LSU (L, 1-7) vs. #21 Tennessee (W, 5-3)	- - - - W	-	0.2 0.0 1.1 1.0 0.1 1.1 3.2	0 0 2 1 0 0 0 0 0 0 0 0 0 0 0 0 0 0 0 0	0 0 2 0 0 0 2 1	0 2 0 0 0 2	1 1 0 0 1 0		0 0 2 0 3 0 0 0 0 0 2 2	9.53 9.95 9.22 9.00 8.22 8.57	3: 2: 2: 5:
3/19 3/24 3/31 4/2 4/6 4/16 4/23 5/4 5/5 5/17 5/21	at #4 Mississippi State (L, 15-2) at South Carolina (W, 7-50 GEORGIA TECH (L, 3-9) #9 ARKANSAS (L, 0-8) at #16 Georgia Tech (L, 6-11) at Jacksonville State (W, 14-2) ALABAMA (L, 6-7) ALABAMA (W, 17-7) at #20 LSU (L, 1-7) vs. #21 Tennessee (W, 5-3) *at #3 Georgia Tech (W, 4-1)	- - - - W - W	-	0.2 0.0 1.1 1.0 0.1 1.1 3.2 4.0	0 0 2 1 0 0 0 0 0 0 0 0 0 0 0 0 0 0 0 0	0 0 2 0 0 0 2 1	0 2 0 0 0 2 1	1 1 0 0 1 0 1		0 0 2 0 3 0 0 0 0 0 2 2 6 1 4 0	9.53 9.95 9.22 9.00 8.22 8.57 6.83 6.10	3: 2: 5: 5: 8:
3/19 3/24 3/31 4/2 4/6 4/16 4/23 5/4 5/5 5/17 5/21	at #4 Mississippi State (L, 15-2) at South Carolina (W, 7-50 GEORGIA TECH (L, 3-9) #9 ARKANSAS (L, 0-8) at #16 Georgia Tech (L, 6-11) at Jacksonville State (W, 14-2) ALABAMA (L, 6-7) ALABAMA (W, 17-7) at #20 LSU (L, 1-7) vs. #21 Tennessee (W, 5-3) *at #3 Georgia Tech (W, 4-1) *at #14 North Carolina (L, 0-2)	- - - - W - W W L	- - - - - X	0.2 0.0 1.1 1.0 0.1 1.1 3.2 4.0 5.0 3.1	0 0 2 1 1 0 0 2 2 1 1 2 3	0 0 2 0 0 0 2 1 0 2	0 2 0 0 2 1 0 2	1 0 0 1 0 1 1 1		0 0 2 0 3 0 0 0 0 0 2 2 6 1 4 0	9.53 9.95 9.22 9.00 8.22 8.57 6.83 6.10 6.03	3: 2: 5: 5: 8: 7:
3/19 3/24 3/31 1/2 1/6 1/16 1/23 5/4 5/5 5/17 5/21	at #4 Mississippi State (L, 15-2) at South Carolina (W, 7-50 GEORGIA TECH (L, 3-9) #9 ARKANSAS (L, 0-8) at #16 Georgia Tech (L, 6-11) at Jacksonville State (W, 14-2) ALABAMA (L, 6-7) ALABAMA (W, 17-7) at #20 LSU (L, 1-7) vs. #21 Tennessee (W, 5-3) *at #3 Georgia Tech (W, 4-1)	- - - - W - W	- - - - - X	0.2 0.0 1.1 1.0 0.1 1.1 3.2 4.0 6.0	0 0 2 1 1 0 0 2 2 1 1 2 3	0 0 2 0 0 0 2 1 0 2	0 2 0 0 2 1 0 2	1 0 0 1 0 1 1 1		0 0 2 0 3 0 0 0 0 0 2 2 6 1 4 0	9.53 9.95 9.22 9.00 8.22 8.57 6.83 6.10 6.03	3: 2: 5: 5: 8:
3/19 3/24 3/31 1/2 1/6 1/16 1/23 5/4 5/5 5/17 5/21 5/21	at #4 Mississippi State (L, 15-2) at South Carolina (W, 7-50 GEORGIA TECH (L, 3-9) #9 ARKANSAS (L, 0-8) at #16 Georgia Tech (L, 6-11) at Jacksonville State (W, 14-2) ALABAMA (L, 6-7) ALABAMA (W, 17-7) at #20 LSU (L, 1-7) vs. #21 Tennessee (W, 5-3) *at #3 Georgia Tech (W, 4-1) *at #14 North Carolina (L, 0-2)	- - - - W - W W L	- - - - - X	0.2 0.0 1.1 1.0 0.1 1.1 3.2 4.0 5.0 3.1	0 0 2 1 1 0 0 2 2 1 1 2 3	0 0 2 0 0 0 2 1 0 2	0 2 0 0 2 1 0 2	1 0 0 1 0 1 1 1		0 0 2 0 3 0 0 0 0 0 2 2 6 1 4 0	9.53 9.95 9.22 9.00 8.22 8.57 6.83 6.10 6.03	3: 2: 5: 5: 8: 7:
3/19 3/24 3/31 4/2 4/6 4/16 4/23 5/4 5/5 5/17 5/21 5/21	at #4 Mississippi State (L, 15-2) at South Carolina (W, 7-50 GEORGIA TECH (L, 3-9) #9 ARKANSAS (L, 0-8) at #16 Georgia Tech (L, 6-11) at Jacksonville State (W, 14-2) ALABAMA (L, 6-7) ALABAMA (W, 17-7) at #20 LSU (L, 1-7) vs. #21 Tennessee (W, 5-3) *at #3 Georgia Tech (W, 4-1) *at #14 North Carolina (L, 0-2) *vs. #7 Louisville (L, 3-5)	- - - - W - W W L	- - - - - X	0.2 0.0 1.1 1.0 0.1 1.1 3.2 4.0 3.1 3.1	2 0 0 2 1 1 1 0 0 1 0 1 1 1 1 2 1 1 3 3 1 3	0 0 2 0 0 0 2 1 0 2 4	0 2 0 0 0 2 1 0 2 2	1 0 0 1 0 1 1 1		0 0 2 0 3 0 0 0 0 0 2 2 6 1 4 0 3 0	9.53 9.95 9.22 9.00 8.22 8.57 6.83 6.10 6.03	3: 2: 5: 5: 8: 7:
//19 //24 //31 //2 //6 //16 //23 //4 //5 //17 //21 //2 //9	at #4 Mississippi State (L, 15-2) at South Carolina (W, 7-50 GEORGIA TECH (L, 3-9) #9 ARKANSAS (L, 0-8) at #16 Georgia Tech (L, 6-11) at Jacksonville State (W, 14-2) ALABAMA (L, 6-7) ALABAMA (W, 17-7) at #20 LSU (L, 1-7) vs. #21 Tennessee (W, 5-3) *at #3 Georgia Tech (W, 4-1) *at #14 North Carolina (L, 0-2) *vs. #7 Louisville (L, 3-5)	- - - - W - W W L L	- - - - - X - -	0.2 0.0 1.1 1.0 0.1 1.1 3.2 4.0 3.1 3.1	2 0 0 2 1 1 1 0 0 1 0 1 1 1 1 2 1 1 3 3 1 3	0 0 2 0 0 0 2 1 0 2 4	0 2 0 0 0 2 1 0 2 2	1 0 0 1 0 1 1 6		0 0 2 0 3 0 0 0 0 0 2 2 6 1 4 0 3 0	9.53 9.95 9.22 9.00 8.22 8.57 6.83 6.10 6.03 5.97	3: 2: 2: 5: 5: 8: 7: 6:

3/1	*WRIGHT STATE (W, 6-0)	W	_	5.0	6	0	0	2	7	0	3.18	89
3/8	* CHICAGO STATE (W, 9-0)			6.0	4	0	0		11	0	2.08	74
2020	HAYDEN MULLI	NS' C	ARI	EER /	٩PP	EAI	RAN	ICES				
Date	- FRESHMAN YEAR Opp (Res.)	DEC	QS	IP.	Н	R	ER	ВВ	SO	HR	ERA	NP
2/16	ILLINOIS-CHICAGO (W, 14-0)	-	-	1.0	1		0	0	1	0	0.00	13
2/23 2/26	UCF (L, 2-12) ALABAMA A&M (W, 12-6)	- W	-	1.2 1.1	2	3	3	1 0	4	1	10.12 6.75	38 14
3/1	WRIGHT STATE (W, 6-0)	-	-	0.2	0	0	0	2	1	0	5.79	18
	JACK OWEN'S	5 () [EEI	D A D	DEV	ВΛ	NCE					
*-Sta	rter	JCAN		\ Ar		IIIA						
2018 - Date	FRESHMAN YEAR Opp (Res.)	DEC	ns	i IP	Н	R	FR	BB	รถ	HR	ERA	NP
2/17	LONGWOOD (W, 25-1)	-	-	1.0	1		1	2	1	0	9.00	29
3/3	BYU (W, 21-4) GEORGIA TECH (W, 12-7)	-	-	3.0		0	0	0	1 5	0	2.25 1.29	33 45
3/13 3/20	*at Georgia Tech (L, 6-4)	- L	-	3.1			6	2	3	1	6.10	45 56
3/27	*vs. Alabama (W, 5-2)	W	-	4.0	1	0	0	2	4	0	4.40	73
4/1 4/3	#24 MISSOURI (L, 5-0) ALABAMA A&M (W, 19-5)	-	-	1.0 1.0	1 4	0	0 2	0	1	0 1	4.11 4.96	18 26
4/7	at #5 Arkansas (L, 13-2)	-	-	0.0	1	4	4	3	0	0	7.16	20
4/10	*at Samford (L 12-3)	L	-	1.0		4	4	0	0	1	8.83	23
4/24 5/8	*SAMFORD (W, 7-2) *SOUTH ALABAMA (W, 10-4)	W	_	5.1 4.0	6 3	2	2	0 1	5 6	0	7.54 7.09	77 66
5/11	at #5 Ole Miss (L, 8-3)	_	_	1.0	1	0	0	0	1	0	6.83	10
5/15	*at Troy (L, 9-5)	-	-	4.1		1	1	2	6	0	6.19	93
5/22	*vs. Kentucky (W, 4-3 [11])	-	-	2.2	2	1	1	3	1	1	5.97	43
	SOPHOMORE YEAR	DEC	nc	ID	ш	ח ו	- n	BBS	0 1	ID.	ED A	NP
2/17	Opp (Res.) GEORGIA SOUTHERN (W, 4-3)	DEC W	<u>-</u>	4.2	4	0	0	2	<u>о г</u>	0	0.00	67
2/23	at UCF (L, 1-6)	-	-	4.1	3	1	0	0	8	0	0.00	79
3/2 3/9	*CINCINNATI (W, 5-0) *UTSA (W, 5-0)	W		7.0 9.0	3 4	0	0	0	10 7	0	0.00	88 98
3/16	*#21 TENNESSEE (W, 5-2)	-		4.0	2	1	1	0	4	1	0.31	55
4/20	#17 OLE MISS (W, 6-5)	-	-	2.1	0	0	0	1	1	0	0.29	29
4/27 5/3	at #4 Vanderbilt (L. 5-9) *ALABAMA (W, 5-1)	W	-	2.1 5.0	3 5	1 1	1 1	1	3	0	0.53 0.70	43 63
5/10	* #7 GEORGIA (L, 2-11)	L	-	3.2	7	6	6	1	3	1	1.91	65
5/17	*at #20 LSU (L, 1-5)	L		7.0	8	4	4	1	6	0	2.37	97
5/23 5/31	*vs. #17 LSU (L, 3-4) *vs. Coastal Carolina (W, 16-7)	-	-	5.2 3.2	5 6	1 2	1 2	1	5 4	0 1	2.29 2.45	102 86
6/8	*at #14 North Carolina (W, 11-7)	-	-	5.0	8	4	4	1	3	0	2.83	77
6/16	*vs. #6 Mississippi State (L, 4-5)) -	-	5.0	6	1	1	3	1	0	2.75	102
	- JUNIOR YEAR					_						
<u>Date</u> 2/15	Opp (Res.) *ILLINOIS-CHICAGO (W, 18-1)	DEC W		<u>IP</u> 5.0	<u>Н</u> 3	<u>R I</u>	<u>R</u> 1	<u>BBS</u> 3	<u>0 F</u> 8	<u>IR</u> 1	1.80	<u>NP</u> 71
2/13	*UCF (L, 3-7)	L		5.0	1	3	2	1	5	1	2.70	62
2/29	*WRIGHT STATE (W, 20-6)	W		5.0	9	4	3	0	6	1	3.60	91
3/7	*CHICAGO STATE (W, 16-2)	VV	Х	6.0	4	2	2	1	6	0	3.43	74
2020	JACKSON REYNO	LDS'	CAF	REER	AP	PE/	IRA	NCE	<u>S</u>			
	- <u>SOPHOMORE YEAR</u> Opp (Res.)	DEC	QS	IP.	Н	R	ER	ВВ	SO	HR	ERA	NP
2/15	ILLINOIS-CHICAGO (W, 18-1)	-	-	1.0	1	0	0	2	0	0	0.00	25
2/23 2/29	UCF (L, 2-12) WRIGHT STATE (W, 20-6)	-	-	1.0 1.0	2	1 0	1 0	0	0	0	4.50 3.00	26 17
2/23										U	5.00	17
*-Sta	CARSON SKIPPE rter	R'S (AR	EER	APF	PEA	RAI	ICES	5			
2019 -	FRESHMAN YEAR					_						
<u>Date</u> 2/15	Opp (Res.) GEORGIA SOUTHERN (W, 11-2)	DEC.	ŲS -	3.0	<u>н</u> 3		<u>ER</u> 0	_ <u>BB</u>	<u>50</u> 1	HR 0	0.00	<u>NP</u> 48
2/19	*ALABAMA A&M (W, 10-1)	W	-	4.0	2	1	0	0	8	0	0.00	67
2/24	at UCF (W, 13-9) *CINCINNATI (W, 9-5)	W	-	2.0		3 4	3	3	1 4	1	3.00	58
3/2 3/6	UT MARTIN (W, 2-0)	-	-	3.0 2.1			0	0	5	1 0	4.50 3.77	59 31
3/9	*UTSA (W, 8-3)	W	-	4.2			0	0	5	0	2.84	70
3/17 3/23	*#21 TENNESSEE (W, 5-3) *at #4 Mississippi State (L, 2-15	-) L	-	3.0 0.2		2 5	1 4	1 2	1	0	2.86 4.37	46 35
3/24	at #4 Mississippi State (L, 15-20		-	0.2		3	3	1	0	1	5.48	9
3/30	*at South Carolina (W, 7-5)	-	-	1.0		3	3	2	1	0	6.38	43
4/5 4/5	#9 ARKANSAS (W, 6-3) #9 ARKANSAS (L, 6-9)	- L	_	0.2 3.0			0 5	0	1 3	0 2	6.20 7.16	8 78
4/9	JACKSONVILLE STATE (L, 6-11)	-	-	0.0			0	2	0	0	7.16	10
4/16	*at #16 Georgia Tech (L, 6-11)	-	-	2.1		1	1	4	3	0	6.82	53
4/23 4/25	at Jacksonville State (W, 14-2) at #4 Vanderbilt (L, 6-12)	-	-	1.0 1.1		0	0 2	1	0 1	0	6.61 6.89	17 43
5/7	*UAB (L, 4-6)	L	-	2.1			4	0	3	0	7.46	48
2020	- SOPHOMORE YEAR											
Date	Opp (Res.)	DEC	QS					BBS			ERA	NP 16
2/15 2/19	ILLINOIS-CHICAGO (W, 7-3) OAKLAND (W, 17-1)	-	-	1.0 2.0	0 2	0	0	0	2	0	0.00	16 28
2/22	UCF (L, 3-7)	-	-	1.1	1	0	0	0	2	0	0.00	20





-	0.2	1	0	0	1	0	0	5.12	10
-	0.1	1	0	0	0	1	0	5.03	7
	1.2	4	2	2	3	3	Π	5.48	45

2/25	ALABAMA A&M (W, 10-0)	-	-	1.0	0	0	0	0	2	0	0.00	11
2/28	WRIGHT STATE (W, 7-2)	-	-	1.0	0	0	0	1	1	0	0.00	14
3/8	CHICAGO STATE (W, 9-0)	-	-	1.0	0	0	0	1	2	0	0.00	16

SER	THOMAS'	CARFER	ΔΡΡΕΔΙ	DANCES
JLD	LIIONAS	CAKLLK	AFFLA	WHITCH

2020 -	- FRESHMAN YEAR											
Date	Opp (Res.)	DEC	QS	ΙP	Н	R	ER	BB	SO	HR	ERA	NP
2/15	ILLINOIS-CHICAGO (W, 18-1)	-	-	1.0	0	0	0	1	1	0	0.00	14
2/19	OAKLAND (W, 17-1)	-	-	1.0	0	0	0	0	0	0	0.00	6
2/22	UCF (L, 3-7)	-	-	0.2	2	1	1	0	2	0	3.38	11
2/25	ALABAMA A&M (W, 10-0)	-	-	1.0	0	0	0	0	2	0	2.45	10
2/29	WRIGHT STATE (W, 20-6)	-	-	1.0	0	0	0	0	1	0	1.93	12
3/7	CHICAGO STATE (W, 16-2)	-	-	1.0	0	0	0	0	0	0	1.59	9

GARRETT WADE'S CAREER APPEARANCES

<u> 2019 - </u>	<u>FRESHMAN YEAR</u>											
Date	Opp (Res.)	DEC	QS	ΙP	Н	R	ER	BB	SO	HR	ERA	NP
2/16	GEORGIA SOUTHERN (L, 5-7)	-	-	0.0	0	0	0	0	1	0	0.00	4
2/20	ALABAMA A&M (W, 10-2)	W	-	4.0	3	0	0	1	4	0	0.00	61
3/6	*UT MARTIN (W, 2-0)	W	-	5.0	1	0	0	2	8	0	0.00	72
3/12	*at South Alabama (W, 6-3)	W	-	5.0	2	1	1	4	8	1	0.95	91
3/19	*at UAB (W, 13-5)	-	-	1.2	3	4	3	4	2	0	2.30	40
3/24	at #4 Mississippi State (L, 15-20)	-	-	0.0	1	2	2	1	0	0	3.45	8
3/26	*vs. Alabama (L, 3-6)	-	-	3.2	4	3	2	5	4	0	3.72	69
4/2	*GEORGIA TECH (L, 3-9)	-	-	3.0	5	3	3	3	3	0	4.43	60
4/5	#9 ARKANSAS (L, 6-9)	-	-	1.0	1	0	0	1	2	0	4.24	17
4/9	*JACKSONVILLE STATE (L, 6-11)	-	-	3.0	6	5	5	3	2	0	5.47	66
4/18	*#17 OLE MISS (W, 7-4)	-	-	2.2	5	4	1	1	2	0	5.28	63
4/26	at #4 Vanderbilt (L, 2-5)	-	-	0.1	0	0	0	0	0	0	5.22	1
4/27	at #4 Vanderbilt (L, 5-9)	-	-	1.1	2	1	1	0	1	0	5.28	19
5/4	ALABAMA (L, 6-7)	-	-	1.2	0	0	0	2	3	0	5.01	31
5/7	UAB (L, 4-6)	-	-	1.0	0	0	00	0	1	0	4.86	15
2020 -	SOPHOMORE YEAR											
Date	Opp (Res.)	DEC	QS	ΙP	Н	R	ER	BB	SO	HR	ERA	NP
2/19	OAKLAND (W, 17-1)	-	-	1.0	0	0	0	2	1	0	0.00	19
2/23	UCF (L, 2-12)	-	-	1.0	1	0	0	1	2	0	0.00	14
2/25	ALABAMA A&M (W, 10-0)	-	-	1.0	0	0	0	0	1	0	0.00	15
2/29	WRIGHT STATE (W, 20-6)	-	-	1.0	0	0	0	1	1	0	0.00	20

RYAN WATSON'S CAREER APPEARANCES

				1 1
*-Star	ter			
2017 -	FRE	SHM	AN Y	'EAR

<u>Date</u>	Opp (Res.)	DEC	QS	IP	<u>H</u>	R	ER	BB	50	HR	ERA	NP
2/18	GEORGE WASHINGTON (L, 5-9)	-	-	0.2	2	1	1	0	1	0	13.50	10
2/26	HOLY CROSS (W, 13-4)	-	-	1.0	0	0	0	0	2	0	5.40	15
3/3	LIPSCOMB (W, 8-0)	-	-	1.0	0	0	0	0	2	0	3.38	16
3/5	LIPSCOMB (L, 7-8)	-	-	1.1	1	0	0	1	2	0	2.25	29
3/10	PRESBYTERIAN (L, 8-11)	-	-	0.0	1	1	1	0	0	0	4.50	2
3/11	PRESBYTERIAN (W, 7-5)	W	-	1.1	1	2	0	2	1	0	3.38	37
3/14	UAB (W, 4-0)	-	-	2.0	0	0	0	0	2	0	2.45	23
3/17	#5 FLORIDA (W, 14-3)	-	-	2.2	2	1	1	0	2	0	2.70	28
3/21	at Georgia Tech (W, 7-4)	-	-	1.2	0	0	0	1	0	0	2.31	17
3/24	at Georgia (W, 2-1)	-	-	1.0	2	1	1	0	0	0	2.84	-
3/28	vs. Alabama (W, 4-3)	-	-	2.2	1	0	0	2	3	0	2.35	43
4/2	*#6 SOUTH CAROLINA (W, 6-5)	-	-	2.0	4	1	1	0	1	0	2.60	33
4/8	at Texas A&M (L, 3-6)	-	-	1.0	3	1	1	1	0	0	2.95	23
4/11	at Samford (W, 16-15)	-	-	1.0	1	0	0	1	1	0	2.79	21
4/15	at Tennessee (W, 8-1)	-	-	1.0	2	1	1	0	1	1	3.10	16
4/18	at Kennesaw State (W, 15-7)	-	-	1.0	2	2	2	1	1	0	3.80	20
4/23	*#16 ARKANSAS (W, 11-6)	-	-	3.0	5	2	2	0	0	0	4.07	43
5/7	ALABAMA (L, 9-11)	L	-	1.1	2	2	1	0	2	0	4.21	27
5/9	at UAB (L, 2-8)	-	-	0.2	4	3	3	0	0	0	5.13	16
5/20	OLE MISS (L, 4-8)	-	-	1.0	0	0	0	0	0	0	4.94	15
5/25	vs. #13 Arkansas (L, 0-12)	-	-	2.2	3	1	1	2	1	0	4.80	50
6/5	at #16 Florida State (L, 0-6)	-	-	1.1	3	2	2	0	0	0	5.17	23

2018 - SOPHOMORE YEAR

Date	Opp (Res.)	DEC	QS	ΙP	Н	R	ER	BB :	50	HR	ERA	NP
2/17	LONGWOOD (W, 25-1)	-	-	1.0	0	0	0	0	1	0	0.00	13
2/20	*GEORGIA STATE (W, 3-2)	-	-	3.1	5	2	2	0	2	0	4.70	47
3/6	at UAB (W, 11-8)	-	-	0.0	1	0	0	1	0	0	4.15	5
3/14	*MEMPHIS (W, 5-4)	-	-	3.1	4	3	3	3	2	0	5.87	60
3/20	at Georgia Tech (L, 6-4)	-	-	1.2	0	0	0	1	3	0	4.82	25
3/25	at #8 Kentucky (L, 13-3)	-	-	1.0	2	1	1	0	1	0	5.23	24
4/3	ALABAMA A&M (W, 19-5)	-	-	1.0	1	0	0	0	0	0	4.76	12

2019 - IUNIOR YEAR

2015 -	JUNIOR TEAR											
Date	Opp (Res.)	DEC (25	ΙP	Н	R	ER	BBS	50	HR	ERA	NP
2/16	GEORGIA SOUTHERN (L, 5-7)	L	-	3.1	2	2	2	0	2	1	5.40	44
2/20	ALABAMA A&M (W, 10-20	-	-	1.0	0	0	0	0	1	0	4.15	12
2/23	at UCF (L, 1-6)	-	-	2.1	3	1	1	0	0	0	4.05	33
3/5	UT MARTIN (W, 15-9)	-	-	2.0	2	1	1	1	1	0	4.15	31
3/17	#21 TENNESSEE (W, 5-3)	-	-	1.0	2	0	0	0	1	0	3.72	15
3/23	at #4 Mississippi State (L, 2-15)	-	-	1.0	4	5	5	2	0	0	7.59	30
3/26	vs. Alabama (L, 3-6)	-	-	0.2	2	1	1	1	0	0	7.94	21
3/30	at South Carolina (L, 0-4)	-	-	2.1	1	0	0	0	4	0	6.59	43
4/5	#9 ARKANSAS (L, 6-9)	-	-	2.2	1	0	0	0	4	0	5.51	43
4/9	IACKSONVILLE STATE (L. 6-11)	-	_	2.1	2	1	1	0	3	0	5.30	40

4/13	at #12 Texas A&M (W, 7-0)	-	-	0.2	1	0	0	1	0	0	5.12	10
4/14	at #12 Texas A&M (L, 1-4)	-	-	0.1	1	0	0	0	1	0	5.03	7
4/16	at #16 Georgia Tech (L, 6-11)	-	-	1.2	4	2	2	3	3	0	5.48	45
4/23	*at Jacksonville State (W, 14-2)	-	-	3.1	4	1	1	2	5	1	5.11	54
4/27	at #4 Vanderbilt (L, 5-9)	-	-	1.0	1	0	0	1	1	0	4.91	15
5/4	ALABAMA (L, 6-7)	-	-	1.0	2	2	2	0	1	0	5.40	16
5/5	ALABAMA (W, 17-7)	-	-	1.0	1	1	1	1	0	0	5.53	14
5/7	UAB (L, 4-6)	-	-	1.1	0	0	0	2	1	0	5.28	29
5/11	#7 GEORGIA (L, 8-10)	-	-	2.2	3	3	2	2	3	0	5.40	47
5/18	at #20 LSU (W, 5-4)	W	-	1.1	1	0	0	0	1	0	5.18	19
5/22	vs. #2 Vanderbilt (L, 1-11)	-	-	0.2	1	2	1	0	0	0	5.35	12
5/31	vs. Coastal Carolina (W, 16-7)	-	-	2.2	3	2	2	1	5	0	5.45	50
6/9	at #14 North Carolina (L, 0-2)	-	-	2.2	3	0	0	1	2	0	5.08	47
6/19	vs. #7 Louisville (L, 3-5)	-	-	1.2	0	0	0	0	2	0	4.87	14

กวก	- SEN	INR	YFAR

ı	Date	Opp (Res.)	DEC QS	ΙP	Н	R I	ER	BBS	50	HR	ERA	NP
	2/15	ILLINOIS-CHICAGO (W, 18-1)		2.0	3	0	0	0	2	0	0.00	37
	2/22	UCF (L, 3-7)		1.0	0	0	0	0	1	0	0.00	10
	2/23	UCF (L, 2-12)		1.0	1	1	1	0	1	0	2.25	17
	2/26	ALABAMA A&M (W, 12-6)		1.0	0	0	0	0	1	0	1.80	12
ı												





SUPERLATIVES AND MISCELLANEOUS NOTES

STARTING PITCHER Tanner Burns 4 3-1 lack Owen 4 3-1	
Tanner Burns 4 3-1	
lack Owen 4 3-1	
Bailey Horn 4 3-1	
Trace Bright 2 2-0	
Richard Fitts 1 1-0	
Brooks Fuller 1 1-0	
CATCHER	
Matt Scheffler 14 11-3	_
Nate LaRue 2 2-0	
FIRST BASE	_
Conor Davis 16 13-3	
SECOND BASE	
Garrett Farquhar 9 7-2	
Brody Moore 7 6-1	
THIRD BASE	
Rankin Woley 16 13-3	
CHARTETAR	
SHORTSTOP Rvan Bliss 16 13-3	_
Ryan Bliss 16 13-3	•
LEFT FIELD	_
Judd Ward 8 7-1	
Brayton Brown 5 3-2	
Tyler Miller 3 3-0	
CENTER FIELD	
Judd Ward 8 6-2	
Kason Howell 7 7-0	
Austin Turner 1 0-1	l
RIGHT FIELD	
Steven Williams 6 6-0	
Tyler Miller 5 3-2	
Brody Moore 5 4-1	
DESIGNATED HITTER	
J.S. Shenker 6 4-2	
Steven Williams 4 4-0	ı
Brayton Brown 2 2-0	ı
Johnny Ceccoli 2 1-1	
Kason Howell 1 1-0	ı
Tyler Miller 1 1-0	1

MISCELLANEOUS

Biggest comeback win

Biggest blown lead loss

Largest margin of victory

Largest martin of defeat

Longest game, Time (9 inn)

Longest game, Time

Longest game, Innings

Largest crowd, Home

Largest crowd, Road

Largest crowd, Neutral

2020 AUBURN & OPPONENT HIGHS										
TEAM BATTING	AUBURN	OPPONENT								
Runs in a game	20, vs. WSU (2/29)	12, UCF (2/23)								
Runs in an inning	11, [4th] vs. UIC (2/16)	5, [3rd] UCF (2/23)								
Most Hits in a game	19, vs. WSU (2/29)	17, UCF (2/23)								
Fewest Hits in a game	6, vs. UCF (2/21)	1, CSU (3/6)								
Hits in an inning	7, two times	5, [3rd] UCF (2/23)								
2B in a game	7, vs. CSU (3/7)	4, three times								
3B in a game	1, four times	1, UIC (2/15 - G2)								
HR in a game	2, five times	2, UCF (2/23)								
SB in a game	3, two times	2, two times								
LOB in a game	14, vs. WSU (2/29)	10, two times								
K in a game	12, vs. UCF (2/22)	16, CSU (3/8)								
BB in a game	12, vs. WSU (2/29)	6, UIC (2/15 - G1)								
TEAM PITCHING	AUBURN	OPPONENT								
K in a game	16, vs. CSU (3/8)	12, UCF (2/22)								
BB in a game	6, vs. UIC (2/15 - G1)	12, WSU (2/29)								
Pitchers used	7, vs. UCF (2/23 - G3)	6, WSU (2/29)								
Total Quality Starts	3	1								
TEAM FIELDING	AUBURN	OPPONENT								
Errors in a game	3, vs. UCF (2/22 - G2)	4, vs. Oakland (2/19)								
DP turned in a game	2, two times	2, two times								
IND. BATTING	AUBURN	OPPONENT								
Hits in a game	4, four times	4, four times								
Runs in a game	4, Ward vs. UIC (2/15 - G1)	2, 10 times								
2B in a game	2, four times	2, three times								
3B in a game	1, four times	1, Bottcher [UIC] (2/15 - G2)								
HR in a game	2, Bliss vs. WSU (2/29)	1, eight times								
RBI in a game	7, Ward vs. AAMU (2/26)	3, two times								
XBH in a game	3, Ward, two times	2, five times								
SB in a game	2, two times	2, Pena [UCF] (2/21 - G1)								
BB in a game	3, three times	3, Lin-Peistrup [UIC] (2/15 - G1)								
HBP in a game	2, two times	1, four times								
K in a game	3, four times	4, two times								
Hitting Streak	10 g, Woley (2/22-pres)	3 g, five times								
Consec. G w/HR	Williams vs. CSU (3/6-7)	Rathbone [UCF] (2/21-22)								
IND. PITCHING	AUBURN									
K by a starter	11, Horn vs. CSU (3/8)	9, Holloway [UCF] (2/22)								
K by a reliever	6, Greenhill vs. UIC (2/14)	5, Nolin [OAK] (2/19)								
BB by a starter	3, three times	5, two times								
BB by a reliever	2, three times	3, three times								
IP by a starter	7.0 Burns vs. CSU (3/6)	6.2, Cumming [CSU] (3/6)								
IP by a reliever	4.0, Greenhill vs. UIC (2/14)	4.0, Gomez [AAMU] (2/26)								

AUBURN

9, 15 times

None

None

17, vs. UIC (2/15 - G1)

10, vs. UCF (2/23 - G3)

3:41, vs. WSU (2/29)

3:41, vs. WSU (2/29)

4,061, vs. UIC (2/15 - G2)

None

None

Shortest game, Time (9 inn) 2:27, vs. AAMU (2/25)

	LEADOFF		
_	Judd Ward	16	13-3
	ĺ		
	2ND SPOT		
	Ryan Bliss	16	13-3
	3RD SPOT		
	Steven Williams	10	10-0
	Conor Davis	4	2-2
	Matt Scheffler	2	1-1
	CLEANUP		
	Conor Davis	12	11-1
	Rankin Woley	2	0-2
	Tyler Miller	1	1-0
	Matt Scheffler	1	1-0
-			
	5TH SPOT		
	Tyler Miller	6	4-2
	Matt Scheffler	5 2	5-0
	Kason Howell		2-0
	Rankin Woley	2 1	1-1
	Brayton Brown	1	1-0
	6TH SPOT		
	Kason Howell	5	5-0
	Rankin Woley	5	5-0
	I.S. Shenker	2	1-1
-	Tyler Miller	1	1-0
	Brody Moore	1	1-0
	Garrett Farguhar	1	0-1
	Matt Scheffler	1	0-1
	7TH SPOT		
	Rankin Woley	7	7-0
	J.S. Shenker	3	2-1
	Johnny Ceccoli	2	1-1
	Matt Scheffler	2	1-1
	Garrett Farquhar	1	1-0
	Tyler Miller	1	1-0
	8TH SPOT		
	Brody Moore	9	8-1
	Matt Scheffler	3	3-0
-	Garrett Farquhar	2	1-1
	Nate LaRue	1	1-0
	Brayton Brown	1	0-1
	ATH COOT		
	gTH SPOT Brayton Brown	5	4-1
	Garrett Farguhar	5	5-0
	Brody Moore	2	1-1
	Kason Howell	1	1-0
_	Nate LaRue	1	1-0
	J.S. Shenker	1	1-0
	Austin Turner	1	0-1
		•	٠,

STARTS BY ORDER

LEADOFF







PITCHING NOTES

2020 BULLPEN BY NUM	IBERS
Total App	51
Total AppSaves/Opp	2/2
IR/IRŚ	8/5
BA Against	.225
ERA	2.64

SAVES	S/OPP
Cody Greenhill	2/2

INHERITED RUNNERS/S	CORED
INHERITED RUNNERS/S Drew Baker Mason Barnett Blake Burkhalter Richard Fitts Brooks Fuller Cody Greenhill Hayden Mullins Jackson Reynolds Carson Skipper Seb Thomas Ryan Watson	0/0 0/0 0/0 3/2 1/1 0/0 0/0 3/2 0/0 1/0 0/0

1ST BATTER FACED/RET	IRE
Drew Baker	6/1
Mason Barnett	5/3
Blake Burkhalter	4/2
Brooks Fuller	1/1
Richard Fitts	4/2
Cody Greenhill	4/4
Hayden Mullins	4/3
Jackson Reynolds	3/1
Carson Skipper	6/4
Seb Thomas	6/6
Garrett Wade	4/2
Ryan Watson	4/2

	F ERA
Brooks Fuller	 0.00
Cody Greenhill	 0.00
Carson Skipper	 0.00
Garrett Wade	 0.00
Seb Thomas	 1.59
Ryan Watson	1.80
Blake Burkhalter	2.08
Jackson Reynolds	 3.00
Richard Fitts	 5.06
Mason Barnett	5.40
Hayden Mullins	 5.79
Drew Baker	 9.53

BP SCORELESS IP (current	t/long)
Drew Baker1.1	2.1
Mason Barnett 4.1	4.1
Blake Burkhalter2.1	2.1
Tanner Burns	0.1
Richard Fitts5.1	11.1
Brooks Fuller2.0	5.0
Peyton Glavine	4.1
Cody Greenhill14.0	14.0
Bailey Horn	6.2
Hayden Mullins2.0	2.0
Jack Owen 1.2	7.1
Jackson Reynolds1.1	1.1
Carson Skipper 7.1	7.1
Seb Thomas3.0	3.0
Garrett Wade 7.1	7.1
Rvan Watson1.1	8.0

2020 Auburn Baseball Team Game-by-Game for Auburn (as of Mar 08, 2020) Pitching (All games)

Date	Opponent	ip	h	r	er	bb	SO	2b	3b	hr	wp	bk	hbp	dp	ibb	score	w-l	SV	era
Feb 14	ILLINOIS-CHICAGO	9.0	4	3	3	2	13	1	0	1	1	0	0	0	0	5-3	1-0	1	3.00
Feb 15	ILLINOIS-CHICAGO	9.0	7	1	1	6	11	0	0	1	0	0	0	2	0	18-1	2-0	1	2.00
Feb 15	ILLINOIS-CHICAGO	9.0	8	3	3	5	14	1	1	0	2	0	0	1	0	7-3	3-0	1	2.33
Feb 16	ILLINOIS-CHICAGO	7.0	4	0	0	2	11	0	0	0	0	0	0	1	0	14-0	4-0	1	1.85
Feb 19	OAKLAND	9.0	6	1	1	4	13	1	0	1	2	0	0	0	0	17-1	5-0	1	1.67
Feb 21	UCF	9.0	9	3	2	1	10	1	0	1	1	0	1	2	0	1-3	5-1	1	1.73
Feb 22	UCF	9.0	8	7	6	2	11	4	0	1	1	0	0	0	0	3-7	5-2	1	2.36
Feb 23	UCF	9.0	17	12	12	5	12	4	0	2	3	0	0	0	0	2-12	5-3	1	3.60
Feb 25	ALABAMA A&M	9.0	6	0	0	1	10	1	0	0	0	0	0	1	0	10-0	6-3	1	3.19
Feb 26	ALABAMA A&M	9.0	7	6	6	5	12	2	0	0	2	0	1	0	0	12-6	7-3	1	3.48
Feb 28	WRIGHT STATE	9.0	6	2	1	3	14	3	0	0	0	0	0	1	0	7-2	8-3	2	3.25
Feb 29	WRIGHT STATE	9.0	11	6	5	2	13	4	0	1	0	0	1	0	0	20-6	9-3	2	3.40
Mar 01	WRIGHT STATE	9.0	6	0	0	5	13	1	0	0	0	0	0	1	0	6-0	10-3	2	3.13
Mar 06	CHICAGO STATE	9.0	1	0	0	3	13	0	0	0	0	0	0	0	0	6-0	11-3	2	2.90
Mar 07	CHICAGO STATE	9.0	5	2	2	3	8	2	0	0	1	0	0	0	0	16-2	12-3	2	2.84
Mar 08	CHICAGO STATE	9.0	6	0	0	1	16	0	0	0	0	0	1	1	0	9-0	13-3	2	2.66
Totals		142.0	111	46	42	50	194	25	1	8	13	0	4	10	0	153-46	13-3	2	2.66

AUBURN STARTING PITCHER BREAKDOWN Quality Run RS/ Auburn **Starter** T. Burns B. Horn GS Support 18 Starts Start Record 4.5 6.3 3-1 3-1 3-1 2-0 1-0 4 25 1 J. Owen T. Bright R. Fitts 4 2 1 36 11 6 4 9.0 5.5 6.0 1 0 0 B. Fuller 1 1-0 4.0 0

Auburn Ov	erall Ran	kings	Auburn SEC-Only Rankings					
Category	Rank	No.	Category	Rank	No.			
ERA	7th	2.66	ERA					
Орр ВА	10th	.220	Орр ВА					
Hits Allowed	T-8th	111	Hits Allowed					
Walks	7th	50	Walks					
Strikeouts	3rd	194	Strikeouts					

	AUBURN PITCHING BREAKDOWN																				
STARTERS	12-3	2.68	77.1	61	27	23	24	106	7	.216	HOME	13-3	2.66	142.0	111	46	42	50	194	8	.220
RELIEVERS	1-0	2.64	64.2	50	19	19	26	88	1	.225	ROAD	-	-	-	-	-	-	-	-	-	_
TOTALS	13-3	2.66	142.0	111	46	42	50	194	8	.220	NEUT.	-	-	-	-	-	-	-	-	-	-





TEAM NOTES



HITTING NOTES

202	o N	4UL	JI-	ніт	GAMES
	2	3	4	5+	Total
Ryan Bliss	6	2	1	-	9
Rankin Woley	5	2	1	-	8
Matt Scheffler	4	2	-	-	6
Brody Moore	4	1	-	-	5
Judd Ward	2	1	2	-	5
Conor Davis	2	2	-	-	4
Garrett Farquhar	3	-	-	-	3
Kason Howell	2	1	-	-	3
Steven Williams	3	-	-	-	3
Johnny Ceccoli	1	-	-	-	1
J.S. Shenker	1	-	-	-	1

CAREE	R M	1UL	JI-	ніт	GAMES
	2	3	4	5+	Total
Conor Davis	41	11	-	-	52
Steven Williams	24	8	4	-	36
Ryan Bliss	24	6	1	-	31
Judd Ward	20	8	2	-	30
Rankin Woley	21	6	1	-	28
Matt Scheffler	16	3	-	-	19
Kason Howell	15	3	-	-	18
Brody Moore	5	2	-	-	7
Garrett Farquhar	3	-	-	-	3
Johnny Ceccoli	1	-	-	-	1
J.S. Shenker	1	-	-	-	1

202	o N	1UL	TI-	RBI	GAMES
	2	3	4	5+	Total
Rankin Woley	4	1	2	-	7
Ryan Bliss	1	-	3	-	4
Conor Davis	3	1	-	-	4
Judd Ward	3	-	-	1	4
Steven Williams	3	1	-	-	4
Brody Moore	3	-	-	-	3
Johnny Ceccoli	2	-	-	-	2
Garrett Farquhar	1	-	1	-	2
Matt Scheffler	1	-	1	-	2
J.S. Shenker	2	-	-	-	2
Mason Greer	1	-	-	-	1
Kason Howell	-	1	-	-	1
Tyler Miller	1	-	-	-	1

CAREER MULTI-RBI GAMES											
	2	3	4	5+	Total						
Conor Davis	19	6	4	1	30						
Steven Williams	14	9	2	2	27						
Rankin Woley	13	5	2	-	20						
Ryan Bliss	9	2	4	-	15						
Judd Ward	8	3	1	1	13						
Matt Scheffler	4	1	1	-	6						
Kason Howell	1	2	-	-	3						
Brody Moore	3	-	-	-	3						
Johnny Ceccoli	2	-	-	-	2						
Garrett Farquhar	1	-	1	-	2						
J.S. Shenker	2	-	-	-	2						
Mason Greer	1	-	-	-	1						
Chase Hall	1	-	-	-	1						
Tyler Miller	1	-	-	-	1						

	CA	REER STARTS
	Career	Consec.
Conor Davis	163	67
Steven Williams	139	3
Judd Ward	104	69
Ryan Bliss	82	82
Rankin Woley	80	35
Matt Scheffler	73	6
Kason Howell	71	6
Brody Moore	16	9
Garrett Farquhar	9	3
Tyler Miller	9	1
Brayton Brown	7	1
Chase Hall	7	-
J.S. Shenker	6	-
Johnny Ceccoli	2	-
Nate LaRue	2	1
Austin Turner	1	-

Auburn Ove	erall SEC R	ankings	Auburn SEC-Only Rankings					
Category	Rank	No.	Category	Rank	No.			
Avg.	1st	.346	Avg.					
Hits	1st	197	Hits					
2B	1st	48	2B					
HR	10th	14	HR					
BB	7th	82	BB					

	2020 AUBURN HOME RUNS								
No.	Player (#)	Opponent (Date)	0r	Ou ¹	ts Inn.	Pitcher			
1	Judd Ward (1)	Illinois-Chicago (2/15)	0	0	6th	Oliff (R)			
2	Johnny Ceccoli (1)	Oakland (2/19)	0	0	8th	Hoffman (L)			
3	Matt Scheffler (1)	UCF (2/21)	0	2	2nd	Gordon (L)			
4	Brayton Brown (1)	Alabama A&M (2/25)	0	1	3rd	Smith (R)			
5	Conor Davis (1)	Alabama A&M (2/25)	1	0	4th	Smith (R)			
6	Judd Ward (2)	Alabama A&M (2/26)	2	0	6th	Gomez (R)			
7	Conor Davis (2)	Alabama A&M (2/26)	0	2	6th	Gomez (R)			
8	Conor Davis (3)	Wright State (2/28)	0	0	2nd	Kreuzer (R)			
9	Rankin Woley (1)	Wright State (2/28)	0	0	6th	Deboutte (L)			
10	Ryan Bliss (1)	Wright State (2/29)	0	1	1st	Brehmer (R)			
11	Ryan Bliss (2)	Wright State (2/29)	2	2	4th	Nartker (R)			
12	Steven Williams (1)	Chicago State (3/6)	2	1	7th (Cumming (R)			
13	Rankin Woley (2)	Chicago State (3/7)	1	2	2nd	Valdes (L)			
14	Steven Williams (2)	Chicago State (3/7)	0	1	4th	Gregory (R)			

AUBURN CAREER HOME RUN BREAKDOWN									
	1R	2R	3R	GS	Career	Home	Road	Last	
Bliss	4		1		5	3	2	2/29/20	
Brown	1				1	1		2/25/20	
Ceccoli	1				1	1		2/19/20	
Davis	7	3	3	1	14	9	5	2/28/20	
Scheffler	2	1			3	2	1	2/21/20	
Ward	3	1	3	0	7	4	3	2/26/20	
Williams	7	7	8	1	23	12	11	3/7/20	
Woley	3	1	1		5	2	3	3/7/20	

	HITT	ING S	TREAKS
	Current	'20	Career
Rankin Woley	10	10	10
Conor Davis	3	8	11
Ryan Bliss	8	8	10
Brody Moore	-	8	8
Matt Scheffler	7	7	10
Judd Ward	1	5	7
Kason Howell	4	4	5
Tyler Miller	2	4	4
J.S. Shenker	4	4	4
Steven William	s -	4	6
Brayton Brown	1	3	3
Garrett Farquha	ar -	3	3
Johnny Ceccoli	-	2	2
Nate LaRue	-	2	2
Mason Greer	1	1	1
Austin Turner	-	1	1
Chase Hall	-	-	2

REAC	HEDE	BASE ST	REAKS
C	urrent	'20	Career
Conor Davis	21	16	21
Steven Williams	20	11	25
Judd Ward	1	10	18
l.S. Shenker	10	10	10
Rankin Woley	10	10	17
Brody Moore	9	9	9
Ryan Bliss	8	8	10
Kason Howell	7	7	17
Matt Scheffler	7	7	13
Brayton Brown	2	4	4
Garrett Farquhar	2	4	4
Tyler Miller	2	4	4
Johnny Ceccoli	-	3	3
Mason Greer	2	2	2
Nate LaRue	-	2	2
Austin Turner	1	1	1
Chase Hall	-	-	3

BUNT HITS	5
Plaver No	<u>.</u>
Ryan Bliss	2
TOTAL	2

	SAC BUNTS
Plaver	No.
Judd Ward	
Garrett Farquhar	1
Matt Scheffler	
TOTAL	5

	SAC FLIES
Plaver	No.
Conor Davis	
Judd Ward	3
Ryan Bliss	2
Chase Hall	1
Nate LaRue	1
Tyler Miller	1
Brody Moore	1
Matt Scheffler	1
Steven Williams	1
TOTAL	15

UUTFIEL	<u>.U ASSISTS</u>
Player	No.
Brayton Brown	2
Brody Moore	1
TOTAL	3
F	PINCH HITS

Plaver	No.
Brayton Brown	5
Mason Greer	3
Johnny Ceccoli	1
Tyler Miller	1
J.S. Shenker	1
TOTAL	11





									@AU	BURNBASEBA	LL 🐴
			AUBUR	RN 2020 G <i>A</i>	ME-BY-GA	ME START	ING LINEU	IPS			
DATE	OPP	1	2	3	4	5	6	7	8	9	SP
2/14	Illinois-Chicago	Ward	Bliss	Williams	Davis	Miller	Woley	Scheffler	Moore	Howell	Burns
2/15	Illinois-Chicago	Ward	Bliss	Williams	Davis	Miller	Woley	Ceccoli	LaRue	Farquhar	Owen
2/15	Illinois-Chicago	Ward	Bliss	Williams	Davis	Miller	Woley	Shenker	Scheffler	Moore	Fitts
2/16	Illinois-Chicago	Ward	Bliss	Williams	Davis	Miller	Woley	Shenker	Scheffler	Farquhar	Horn
2/19	Oakland	Ward	Bliss	Davis	Miller	Woley	Shenker	Farquhar	Scheffler	Brown	Bright
2/21	UCF	Ward	Bliss	Davis	Woley	Miller	Shenker	Scheffler	Moore	Brown	Burns
2/22	UCF	Ward	Bliss	Davis	Woley	Miller	Scheffler	Ceccoli	Farguhar	Turner	Owen
2/23	UCF	Ward	Bliss	Scheffler	Davis	Woley	Farquhar	Shenker	Brown	Moore	Horn
2/25	Alabama A&M	Ward	Bliss	Scheffler	Davis	Howell	Miller	Woley	Moore	Brown	Fuller
2/26	Alabama A&M	Ward	Bliss	Williams	Davis	Brown	Moore	Woley	Farquhar	LaRue	Bright
2/28	Wright State	Ward	Bliss	Williams	Davis	Scheffler	Howell	Woley	Moore	Brown	Burns
2/29	Wright State	Ward	Bliss	Williams	Davis	Scheffler	Howell	Woley	Moore	Shenker	Owen
3/1	Wright State	Ward	Bliss	Davis	Scheffler	Howell	Woley	Miller	Moore	Brown	Horn
3/6	Chicago State	Ward	Bliss	Williams	Davis	Scheffler	Howell	Woley	Moore	Farquar	Burns
3/7	Chicago State	Ward	Bliss	Williams	Davis	Scheffler	Howell	Woley	Moore	Farquar	Owen
3/8	Chicago State	Ward	Bliss	Williams	Davis	Scheffler	Howell	Woley	Moore	Farquar	Horn
3/10	Georgia Tech							,		4.	
3/13	Texas A&M*										
3/14	Texas A&M*										
3/15	Texas A&M*										
3/17	Alabama State										
3/20	at Missouri*										
3/21	at Missouri*										
3/22	at Missouri*										
3/26	at Alabama*										
3/27	at Alabama*										
3/28	at Alabama*										
3/31	at UAB										
4/3	Mississippi State*										
4/4	Mississippi State*										
4/5	Mississippi State										
4/7	at Georgia Tech										
4/9	at Georgia*										
4/10	at Georgia*										
4/11	at Georgia*										
4/14	at Samford										
1/16	Kontucky*										

5/16 LSU* * - SEC Game

4/16 Kentucky* 4/17 Kentucky* 4/18 Kentucky* 4/21 Florida A&M 4/24 at Arkansas* 4/25 at Arkansas* 4/26 at Arkansas*

Florida*

Florida* Florida* UAB

at Ole Miss*

at Ole Miss* 5/10 at Ole Miss* 5/12 Samford 5/14 LSU* 5/15 LSU*

5/1

5/2

5/3 5/5 5/8

5/9





	_													
	AUBURN 2020 GAME-BY-GAME STARTERS TE OPP SP C 1B 2B 3B SS LF CF RF													
DATE	OPP	SP	С	1B	2B	3B	SS	LF	CF	RF	DH			
2/14	Illinois-Chicago	Burns	Scheffler	Davis	Moore	Woley	Bliss	Ward	Howell	Williams	Miller			
2/15	Illinois-Chicago	Owen	LaRue	Davis	Farquhar	Woley	Bliss	Miller	Ward	Williams	Ceccoli			
2/15	Illinois-Chicago	Fitts	Scheffler	Davis	Moore	Woley	Bliss	Miller	Ward	Williams	Shenker			
2/16	Illinois-Chicago	Horn	Scheffler	Davis	Farquhar	Woley	Bliss	Miller	Ward	Williams	Shenker			
2/19	Oakland	Bright	Scheffler	Davis	Farquhar	Woley	Bliss	Brown	Ward	Miller	Shenker			
2/21	UCF	Burns	Scheffler	Davis	Moore	Woley	Bliss	Brown	Ward	Miller	Shenker			
2/22	UCF	Owen	Scheffler	Davis	Farquhar	Woley	Bliss	Ward	Turner	Miller	Ceccoli			
2/23	UCF	Horn	Scheffler	Davis	Farquhar	Woley	Bliss	Brown	Ward	Moore	Shenker			
2/25	Alabama A&M	Fuller	Scheffler	Davis	Moore	Woley	Bliss	Brown	Ward	Moore	Howell			
2/26	Alabama A&M	Bright	LaRue	Davis	Farquhar	Woley	Bliss	Brown	Ward	Moore	Williams			
2/28	Wright State	Burns	Scheffler	Davis	Moore	Woley	Bliss	Ward	Howell	Williams	Brown			
2/29	Wright State	Owen	Scheffler	Davis	Moore	Woley	Bliss	Ward	Howell	Williams	Shenker			
3/1	Wright State	Horn	Scheffler	Davis	Moore	Woley	Bliss	Ward	Howell	Miller	Brown			
3/6	Chicago State	Burns	Scheffler	Davis	Farquhar	Woley	Bliss	Ward	Howell	Moore	Williams			
3/7	Chicago State	Owen	Scheffler	Davis	Farquhar	Woley	Bliss	Ward	Howell	Moore	Williams			
3/8	Chicago State	Horn	Scheffler	Davis	Farquhar	Woley	Bliss	Ward	Howell	Moore	Williams			
3/10	Georgia Tech													
3/13	Texas A&M*													
3/14	Texas A&M*													
3/15	Texas A&M*													
3/17	Alabama State													
3/20	at Missouri*													
3/21	at Missouri*													
3/22	at Missouri*													
3/26	at Alabama*													
3/27	at Alabama*													
3/28	at Alabama*													
3/31	at UAB													
4/3	Mississippi State*													
4/4	Mississippi State*													
4/5	Mississippi State													
4/7	at Georgia Tech													
4/9	at Georgia*													
4/10	at Georgia*													

^{4/18} Kentucky* 4/21 Florida A&M

4/11 at Georgia* 4/14 at Samford 4/16 Kentucky* 4/17 Kentucky*



^{4/24} at Arkansas*

^{4/25} at Arkansas*

^{4/26} at Arkansas* 5/1 Florida*

^{5/2} Florida*

^{5/3} Florida*

^{5/5} UAB

^{5/8} at Ole Miss*

^{5/9} at Ole Miss*

^{5/10} at Ole Miss* 5/12 Samford

^{5/14} LSU* 5/15 LSU*

^{5/16} LSU*

^{* -} SEC Game



OVERALL STATS



2020 Auburn Baseball Overall Statistics for Auburn (as of Mar 08, 2020) (All games Sorted by Batting avg)



Record: 13-3 Home: 13-3 Away: 0-0 SEC: 0-0

Player	avg	gp-gs	ab	r	h	2b	3b	hr	rbi	tb	slg%	bb	hp	so :	gdp	ob%	sf	sh	sb-att	ро	а	e f	fld%
6 Scheffler, Matt	.432	14-14	44	17	19	4	0	1	14	26	.591	7	3	4	0	.527	1	1	1-1	149	14	2	.988
4 Woley, Rankin	.429	16-16	63	13	27	8	0	2	22	41	.651	5	2	13	0	.486	0	0	0-0	5	29	3	.919
9 Bliss, Ryan	.412	16-16	68	20	28	7	1	2	17	43	.632	4	1	5	0	.440	2	0	4-6	22	27	0	1.000
24 Davis, Conor	.373	16-16	51	16	19	5	0	3	14	33	.647	12	1	8	1	.471	4	0	0-1	105	4	0	1.000
5 Howell, Kason	.355	9-8	31	6	11	5	0	0	5	16	.516	2	1	4	0	.412	0	0	0-0	11	0	0	1.000
41 Williams, Steven	.355	11-10	31	7	11	4	0	2	12	21	.677	8	0	4	0	.475	1	0	0-0	4	0	0	1.000
19 Moore, Brody	.347	15-12	49	11	17	1	1	0	9	20	.408	6	1	6	1	.421	1	0	5-5	28	16	0	1.000
1 Ward, Judd	.323	16-16	65	16	21	6	1	2	16	35	.538	7	0	13	0	.373	3	3	2-3	14	0	0	1.000
47 Farquhar, Garrett	.278	12-9	36	15	10	2	0	0	9	12	.333	9	2	4	2	.447	0	1	1-1	16	16	3	.914
3 Brown, Brayton	.267	13-7	30	6	8	2	0	1	4	13	.433	4	1	10	1	.371	0	0	0-0	6	2	0	1.000
10 Miller, Tyler	.229	12-9	35	9	8	0	1	0	5	10	.286	6	0	7	0	.333	1	0	0-0	5	1	0	1.000
34 Shenker, John Sam	.318	11-6	22	5	7	1	0	0	6	8	.364	6	3	8	0	.516	0	0	0-0	6	0	0	1.000
13 Greer, Mason	.300	7-0	10	2	3	2	0	0	4	5	.500	1	0	0	0	.364	0	0	0-0	2	1	1	.750
28 LaRue, Nate	.286	7-2	14	6	4	1	0	0	1	5	.357	1	0	1	0	.313	1	0	0-0	40	4	1	.978
25 Ceccoli, Johnny	.231	8-2	13	3	3	0	0	1	4	6	.462	2	0	5	0	.333	0	0	0-0	0	0	0	.000
16 Turner, Austin	.125	10-1	8	1	1	0	0	0	1	1	.125	1	0	4	0	.222	0	0	0-0	7	0	0	1.000
11 Hall, Chase	.000	3-0	0	0	0	0	0	0	1	0	.000	1	0	0	0	.500	1	0	0-0	3	0	0	1.000
Totals	.346	16	570	153	197	48	4	14	144	295	.518	82	15	96	5	.431	15	5	13-17	426	127	10	.982
Opponents	.220	16	505	46	111	25	1	8	42	162	.321	50	4	194	8	.293	4	4	8-15	390	122	25	.953

LOB - Team (144), Opp (97). DPs turned - Team (10), Opp (8). CI - Team (2), Scheffler, M 2. IBB - Team (2), Bliss, R. 1, Davis, Co. 1. Picked off - Williams, S. 1.

(All games Sorted by Earned run avg)

Player	era	w-l	app g	c	g s	ho	sv	ip	h	r	er	bb	so	2b	3b	hr	b/avg	wp	hp	bk s	sfa s	sha
20 Greenhill, Cody	0.00	0-0	4 ()	0 0	/1	2	12.2	5	0	0	1	17	0	0	0	.122	0	1	0	0	0
8 Horn, Bailey	2.08	3-1	4 4		0 0	/3	0	17.1	17	4	4	5	27	3	0	1	.266	0	1	0	0	1
32 Burns, Tanner	2.42	3-1	4 4	ļ.	0 0	/1	0	22.1	15	8	6	7	32	5	0	2	.188	2	0	0	0	0
44 Owen, Jack	3.43	3-1	4 4		0 0	/0	0	21.0	17	10	8	5	25	5	0	3	.215	1	0	0	1	1
29 Skipper, Carson	0.00	0-0	6 ()	0 0	/2	0	7.1	3	0	0	2	11	1	0	0	.130	1	0	0	0	0
14 Fuller, Brooks	0.00	1-0	2 :		0 0	/2	0	6.0	7	0	0	0	6	1	0	0	.304	0	0	0	0	0
22 Wade, Garrett	0.00	0-0	4 ()	0 0	/1	0	4.0	1	0	0	4	5	0	0	0	.100	0	0	0	0	0
27 Thomas, Seb	1.59	0-0	6 ()	0 0	/1	0	5.2	2	1	1	1	6	2	0	0	.111	0	0	0	0	0
37 Watson, Ryan	1.80	0-0	4 ()	0 0	/0	0	5.0	4	1	1	0	5	1	0	0	.222	0	0	0	1	0
40 Burkhalter, Blake	2.08	0-0	4 ()	0 0	/1	0	4.1	6	1	1	3	3	0	0	0	.462	0	0	0	1	1
43 Fitts, Richard	2.61	1-0	5 :		0 0	/2	0	10.1	7	3	3	4	12	2	0	0	.194	1	0	0	0	0
46 Reynolds, Jackson	3.00	0-0	3 ()	0 0	/0	0	3.0	3	1	1	2	3	0	0	0	.273	1	1	0	0	0
18 Barnett, Mason	5.40	0-0	5 ()	0 0	/3	0	5.0	5	3	3	3	11	1	1	0	.250	1	0	0	0	0
26 Mullins, Hayden	5.79	1-0	4 ()	0 0	/2	0	4.2	3	3	3	3	8	0	0	1	.188	0	0	0	0	0
21 Bright, Trace	5.87	1-0	2 2	<u> </u>	0 0	/0	0	7.2	5	5	5	4	12	2	0	1	.185	2	1	0	0	1
38 Baker, Drew	9.53	0-0	6 ()	0 0	/0	0	5.2	11	6	6	6	11	2	0	0	.423	4	0	0	1	0
Totals	2.66	13-3	16 1	5	0	5/5	2	142.0	111	46	42	50	194	25	1	8	.220	13	4	0	4	4
Opponents	8.45	3-13	16 1	5	0	0/0	2	130.0	197	153	122	82	96	48	4	14	.346	26	15	3	15	5

PB - Team (2), Scheffler, M 2, Opp (2). Pickoffs - Team (6), Scheffler, M 3, Burkhalter 1, Owen, J. 1, Fitts, R. 1, Opp (1). SBA/ATT - Scheffler, M (6-9), LaRue, N. (2-4), Bright, T. (2-3), Burns, T. (2-3), Fitts, R. (1-2), Mullins, H. (0-1), Baker, D. (0-1), Reynolds, J. (0-1), Fuller, B. (1-1), Horn, B. (0-1), Burkhalter (1-1), Greenhill, C (1-1).







GAMES SUMMARY



2020 Auburn Baseball Games Summary for Auburn (as of Mar 08, 2020) (All games)



Score by innings	1	2	3	4	5	6	7	8	9	Total
Auburn	16	17	19	35	7	20	20	17	2	153
Opponents	3	1	9	7	8	10	4	0	4	46

Oppone	nts		3	1	9 /	/ 8	10 4	. 0	4	46	
	•	C Non-C Hor Aw D Nig Vs Lo	when Over. onferen onferen ne gam ay gam eutral si ay gam ht gam eft start	all ce ce es es es es er	13-3 0-0 13-3 13-3 0-0 0-0 12-3 1-0 4-2			After After	6 leadi traili 7 leadi traili ti 8 leadi traili	ng ed ng ng ed ng	13-0 0-3 0-0 12-0 0-3 0-0 12-0 0-3 0-0
		1-R 2-R 5+R	ht start un gam un gam un gam ra innin	es es es	9-1 0-0 1-1 11-1 0-0				iome ru home r iome ru	un	5-2 3-1 5-0
		Scoring	Shutou 0-2 ru 3-5 ru	ns ns	5-0 0-2 1-1				home r 2+ H	un Rs	9-0 4-2 0-1
	Op	oponen	. 6-9 ru 10+ ru t 0-2 ru . 3-5 ru	ns ns	5-0 7-0 9-0 2-1		On		e 0 erro 1 erro 2+ erro	or	8-1 4-1 1-1 4-1
	Sco		. 6-9 ru 10+ ru 1st innii	ns ns	2-1 2-1 0-1 7-0		·		1 err 2+ erro	or	1-1 8-1 13-0
		pp. sco S	red in 1 cores fir cores fir	st st	1-0 11-2 2-1			:-hit by		ent	0-2 0-1
Record Runs W-L	0 0-0	1 0-1	2 0-1	3 0-1	4 0-0	5 1-0	6 2-0	7 2-0	8 0-0	9 1-0	10+ 7-0
Record Runs W-L	0 5-0	1 2-0	2 2-0	3 2-1	4 0-0	5 0-0	6 2-0	7 0-1	8 0-0	9 0-0	10+ 0-1
Record Inn. W-L	1 6-0	2 9-1	3 12-2	4 13-0	5 12-0	6 13-0	7 12-0	8 12-0			
Record Inn. W-L	1 1-0	2 1-0	3 0-1	4 0-3	5 0-3	6 0-3	7 0-3	8 0-3			
Record	when	tied a	tter:		_	_	_	_			

ter: 3 2 5 1-0 6 0-0 7 0-0 Inn. 1 3-2 0-0 W-L 6-3 0-0

Current winning streak: 8 Longest winning streak: 8 Longest losing streak: 3

Home attendance : 49768 (16 dates avg = 3110) Away attendance : 0 (0 dates avg = 0) Total attendance: 49768 (16 dates avg = 3110)







HITTERS CAREER VS GEORGIA TECH

																	· ·					
								В	liss,	Ry	an											
Year	avg	gp-gs	ab	r	h	2b	3b	hr	rbi	tb	slg%	bb	hbp	so	gdp	ob%	sf	sh	sb-att	ро	а	e fld%
2019	.400	4-4	15	2	6	1	0	1	2	10	.667	2	0	3	0	.471	0	0	1-1	6	13	0 1.000
								Da	avis,	Co	nor				1							
								1198-11														
Year	avg	gp-gs	ab	r	h	2b	3b	hr	rbi	7.7.0	slg%		hbp	50		11/2000			sb-att	ро	a	e fld%
2017	.400	2-2 2-2	5	2	2	1	0	0	2	3	.600	2	0	1	0	.571 .600	0	0	0-0	0	0	0 .000
2018 2019	.429 .167	4-4	7 18	1	3	1	0	0	1	4	.222	2	1	0 4		.167	0	0	1-1 0-0	3	0	0 1.000
TOTAL	.267	8-8	30	5	8	3	0	0	4	11	.367	4	1	5		.371	0	0	1-1	3	0	0 1.000
								Нο	well	Кa	eon				1							
								110	WCII	, 10	13011				1							
Year	avg	gp-gs	ab	г	h	2b	3b	hr	rbi		slg%	bb	hbp	50		ob%	sf	sh	sb-att	ро	а	e fld%
2019	.375	4-4	16	2	6	1	0	0	2	7	.438	0	0	2	0	.375	0	0	2-2	9	0	0 1.000
								Мс	ore	. Br	odv				1							
MARKET					0101	1270	1024	9331	lourds.					50.5		152522		0000	61/1612			
Year	avg	gp-gs	ab	r	h	2b	3b	hr	rbi	tb	slg%		hbp	50		ob%			sb-att	ро	a	e fld%
2019	.000	1-0	0	0	0	0	0	0	0	0	.000	0	0	0	0	.000	0	0	0-0	0	1	0 1.000
								Sch	reffl	er, N	Matt											
Year	avg	gp-gs	ab	r	h	2b	3b	hr	rbi	tb	slg%	bb	hbp	so	gdp	ob%	sf	sh	sb-att	ро	а	e fld%
2019	.200	4-4	15	0	3	0	0	0	2	3	.200	1	0	2	2	.250	0	0	0-0	33	3	1 .973
								W	ard	.lu	d d				Ī							
									uiu	, o u	uu				l							
Year	avg	gp-gs	ab	<u>r</u>	h	2b	3b	hr	rbi		slg%		hbp		gdp		1150	111	sb-att	ро	<u>a</u>	e fld%
2018 2019	1.000	1-0 4-4	2 16	0	2	0	0	0	2	5	1.000	0	0	0	1	1.000	0	0	0-0 0-0	0	0	0 .000 0 1.000
TOTAL	.333	5-4	18	2	6	1	0	0	3	7	.389	3	0	4	1	.429	0	0	0-0	6	1	0 1.000
								Will	iams	s, S	tever	1			J							
Year	avg	gp-gs	ab	r	h	2b	3b	hr	rbi	tb	slg%	bb	hbp	so	gdp	ob%	sf	sh	sb-att	ро	а	e fld%
2018	.375	2-2	8	3	3	1	0	0	2		.500	2		1						20	3	0 1.000
2019	.313		16	2	5	1	0	1	6	9	.563	0		5						9	0	1 .900
TOTAL	.333	6-6	24	5	8	2	0	1	8	13	.542	2	1	6	0	.407	0	0	0-0	29	3	1 .970
								Wo	ley,	Rar	nkin											
Year	avα	gp-gs	ab	r	h	2b	3b	hr	rbi	tb	slg%	bb	hbp	50	gdp	ob%	sf	sh	sb-att	ро	а	e fld%
		01 0-								-					- P			- /-		-		



2019

.375 4-4



35 4 0 1.000

16 3 6 2 0 0 2 8 .500 0 0 2 3 .375 0 0 0-0

0.00 0-0

0.00 0-0

10.80 0-0

3.60 0-0

0/0

0/0

0/0

0/0 1.2

1.2

1.2

5.0

TOTAL

PITCHERS CAREER VS GEORGIA TECH

								41.0000															
								Fitts,	Ric	har	d												
Year	era	w-l	арр	gs	cg	sho	sv	ip	h	r	er	bb	50	2b	3b	hr	bf	bavg	wp	hbp	bk	sfa	sha
2019	0.00	1-0	1	0	0	0/0	0	6.0	4	0	0	0	4	1	0	0	22	.182	0	0	0	0	0
								Green	hill,	Со	dy												
Year	era	w-l	арр	gs	cg	sho	sv	ip	h	r	er	bb	so	2b	3b	hr	bf	bavg	wp	hbp	bk	sfa	sha
2019	3.00	0-0	1	0	0	0/0	1	3.0	1	1	1	0	4	0	0	1	10	.100	0	0	0	0	0
					_			Skipp	ar C	`arc	o n			_									
							11	σκιρρι	51, C	ais	UII												
Year	era		арр	gs	cg	sho	sv	ip	h	r	er	bb	50	2b	3b	hr	bf	bavg	wp	hbp	bk	sfa	sha
2019	3.38	0-0	1	1	0	0/0	0	2.2	1	1	1	4	3	0	0	0	13	.111	0	0	0	0	C
		Wade, Garrett																					
Year	era	w-l	арр	qs	cq	sho	sv	ip	h	r	er	bb	so	2b	3b	hr	hf	bavg	wn	hbp	hk	sfa	sha
2019	9.00	0-0	1	1	0	0/0	0	3.0	5	3	3	3	3	1	0	0	16	.385	2	0	0	0	0
								Wats	on,	Rya	n												
Year	era	w-l	арр	gs	cg	sho	sv	ip	h	r	er	bb	so	2b	3b	hr	bí	bavg	wp	hbp	bk	sfa	sha





6 .000

6 .000

12 .500

.222

TV/RADIO ROSTER



1 JUDD WARD



3 BRAYTON BROWN



4 RANKIN WOLEY



5 KASON HOWELL



6 MATT SCHEFFLER



8 BAILEY HORN



g RYAN BLISS



10 TYLER MILLER



11 CHASE HALL



13 MASON GREER



14 BROOKS FULLER




16 AUSTIN TURNER



18 MASON BARNETT



19 BRODY MOORE



20 CODY GREENHILL



21 TRACE BRIGHT



22 GARRETT WADE




23 PEYTON GLAVINE



24 CONOR DAVIS



25 JOHNNY CECCOLI




26 HAYDEN MULLINS



27 SEB THOMAS



28 NATE LARUE



29 CARSON SKIPPER



31 RAMSEY DAVID




32 TANNER BURNS



34 JOHN SAMUEL SHENKER



37 RYAN WATSON



38 DREW BAKER



40 BLAKE BURKHALTER



41 STEVEN WILLIAMS



43 RICHARD FITTS



44 JACK OWEN



46 JACKSON REYNOLDS



47 GARRETT FARQUHAR





35 KARL NONEMAKER



39 GABE GROSS



15 TIM HUDSON

