

2020 AUBURN BASEBALL

AUBURN ATHLETICS COMMUNICATIONS: 392 SOUTH DONAHUE DRIVE || AUBURN, AL 36849 || AUBURNTIGERS.COM || @AUBURN_BASEBALL

	66		
20	20 SLI	HEDULE	
Day		• •	Time/Result
FRI	-	ILLINOIS-CHICAGO	W, 5-3
SAT	_	ILLINOIS-CHICAGO	W, 18-1
SAT	_	ILLINOIS-CHICAGO	W, 7-3
SUN		ILLINOIS-CHICAGO	W, 14-0 (7)
WED FRI	_	OAKLAND	W, 17-1
SAT	FEB. 21 FEB. 22		L, 1-3
SUN			L, 3-7 L, 2-12
TUE	_	ALABAMA A&M	W. 10-0
WED	_	ALABAMA A&M	W, 12-6
FRI		WRIGHT STATE	W, 7-2
SAT	FEB. 29	WRIGHT STATE	W, 20-6
SUN	MAR. 1	WRIGHT STATE	W, 6-o
FRI	MAR. 6	CHICAGO STATE	6 PM
SAT	MAR. 7	CHICAGO STATE	2 PM
SUN	MAR. 8	CHICAGO STATE	1 PM
TUE		GEORGIA TECH	6 PM
WED		WOFFORD	6 PM
FRI	_	TEXAS A&M*	6 PM
		TEXAS A&M*	2 PM
SUN	_	TEXAS A&M*	1 PM
TUE	,	ALABAMA STATE	6 PM
Fri		at Missouri*	6:30 pm
Sat Sun		at Missouri* at Missouri*	2 pm 1 pm
Thu		at Alabama*	6 pm
Fri		at Alabama*	7:30 pm
Sat		at Alabama*	7.50 pm
Tue	Mar. 31		6 pm
FRI		MISSISSIPPI STATE*	6 PM
SAT	_	MISSISSIPPI STATE*	2 PM
	APR. 4		
SAT	APR. 4 APR. 5	MISSISSIPPI STATE*	2 PM
SAT SUN Tue Thu	APR. 4 APR. 5 Apr. 7 Apr. 9	MISSISSIPPI STATE* MISSISSIPPI STATE* at Georgia Tech at Georgia*	2 PM 11 AM
SAT SUN Tue Thu Fri	APR. 4 APR. 5 Apr. 7 Apr. 9 Apr. 10	MISSISSIPPI STATE* MISSISSIPPI STATE* at Georgia Tech at Georgia* at Georgia*	2 PM 11 AM 3 pm 6 pm 6 pm
SAT SUN Tue Thu Fri Sat	APR. 4 APR. 5 Apr. 7 Apr. 9 Apr. 10 Apr. 11	MISSISSIPPI STATE* MISSISSIPPI STATE* at Georgia Tech at Georgia* at Georgia* at Georgia*	2 PM 11 AM 3 pm 6 pm 6 pm 12 pm
SAT SUN Tue Thu Fri Sat Tue	APR. 4 APR. 5 Apr. 7 Apr. 9 Apr. 10 Apr. 11 Apr. 14	MISSISSIPPI STATE* MISSISSIPPI STATE* at Georgia Tech at Georgia* at Georgia* at Georgia* at Georgia* at Samford	2 PM 11 AM 3 pm 6 pm 6 pm 12 pm 6:30 pm
SAT SUN Tue Thu Fri Sat Tue THU	APR. 4 APR. 5 Apr. 7 Apr. 9 Apr. 10 Apr. 11 Apr. 14 APR. 16	MISSISSIPPI STATE* MISSISSIPPI STATE* at Georgia Tech at Georgia* at Georgia* at Georgia* at Georgia* at Samford KENTUCKY*	2 PM 11 AM 3 pm 6 pm 6 pm 12 pm 6:30 pm 6 PM
SAT SUN Tue Thu Fri Sat Tue THU FRI	APR. 4 APR. 5 Apr. 7 Apr. 9 Apr. 10 Apr. 11 Apr. 14 APR. 16 APR. 17	MISSISSIPPI STATE* MISSISSIPPI STATE* at Georgia Tech at Georgia* at Georgia* at Georgia* at Georgia* at Samford KENTUCKY* KENTUCKY*	2 PM 11 AM 3 pm 6 pm 6 pm 12 pm 6:30 pm 6 PM 8 PM
SAT SUN Tue Thu Fri Sat Tue THU FRI SAT	APR. 4 APR. 5 Apr. 7 Apr. 9 Apr. 10 Apr. 11 Apr. 14 APR. 16 APR. 17 APR. 18	MISSISSIPPI STATE* MISSISSIPPI STATE* at Georgia Tech at Georgia* at Georgia* at Georgia* at Samford KENTUCKY* KENTUCKY*	2 PM 11 AM 3 pm 6 pm 6 pm 12 pm 6:30 pm 6 PM 8 PM 2 PM
SAT SUN Tue Thu Fri Sat Tue THU FRI SAT TUE	APR. 4 APR. 5 Apr. 7 Apr. 9 Apr. 10 Apr. 11 Apr. 14 APR. 16 APR. 17 APR. 18 APR. 21	MISSISSIPPI STATE* MISSISSIPPI STATE* at Georgia Tech at Georgia* at Georgia* at Georgia* at Samford KENTUCKY* KENTUCKY* KENTUCKY* FLORIDA AGM	2 PM 11 AM 3 pm 6 pm 6 pm 12 pm 6:30 pm 6 PM 8 PM 2 PM 5 PM
SAT SUN Tue Thu Fri Sat Tue THU FRI SAT TUE Fri	APR. 4 APR. 5 Apr. 7 Apr. 9 Apr. 10 Apr. 11 Apr. 14 APR. 16 APR. 17 APR. 18 APR. 21	MISSISSIPPI STATE* MISSISSIPPI STATE* at Georgia Tech at Georgia* at Georgia* at Georgia* at Samford KENTUCKY* KENTUCKY* KENTUCKY* FLORIDA AGM at Arkansas*	2 PM 11 AM 3 pm 6 pm 6 pm 12 pm 6:30 pm 6 PM 8 PM 2 PM 5 PM 6:30 pm
SAT SUN Tue Thu Fri Sat Tue THU FRI SAT TUE Fri Sat	APR. 4 APR. 5 Apr. 7 Apr. 9 Apr. 10 Apr. 11 Apr. 14 APR. 16 APR. 17 APR. 18 APR. 21 Apr. 24 Apr. 25	MISSISSIPPI STATE* MISSISSIPPI STATE* at Georgia Tech at Georgia* at Georgia* at Georgia* at Samford KENTUCKY* KENTUCKY* KENTUCKY* FLORIDA AGM at Arkansas* at Arkansas*	2 PM 11 AM 3 pm 6 pm 6 pm 12 pm 6:30 pm 6 PM 8 PM 2 PM 5 PM 6:30 pm 6:30 pm
SAT SUN Tue Thu Fri Sat Tue THU FRI SAT TUE Fri Sat Sun	APR. 4 APR. 5 Apr. 7 Apr. 9 Apr. 10 Apr. 11 Apr. 14 APR. 16 APR. 17 APR. 18 APR. 21	MISSISSIPPI STATE* MISSISSIPPI STATE* at Georgia Tech at Georgia* at Georgia* at Georgia* at Samford KENTUCKY* KENTUCKY* FLORIDA AGM at Arkansas* at Arkansas* at Arkansas*	2 PM 11 AM 3 pm 6 pm 6 pm 12 pm 6:30 pm 6 PM 8 PM 2 PM 5 PM 6:30 pm
SAT SUN Tue Thu Fri Sat Tue THU FRI SAT TUE Fri Sat	APR. 4 APR. 5 Apr. 7 Apr. 9 Apr. 10 Apr. 11 Apr. 14 APR. 16 APR. 17 APR. 18 APR. 21 Apr. 24 Apr. 25 Apr. 26	MISSISSIPPI STATE* MISSISSIPPI STATE* at Georgia Tech at Georgia* at Georgia* at Georgia* at Samford KENTUCKY* KENTUCKY* KENTUCKY* FLORIDA AGM at Arkansas* at Arkansas*	2 PM 11 AM 3 pm 6 pm 6 pm 12 pm 6:30 pm 8 PM 2 PM 5 PM 6:30 pm 6:30 pm 6:30 pm 1:30 pm
SAT SUN Tue Thu Fri Sat Tue THU FRI SAT TUE Fri Sat Sun FRI	APR. 4 APR. 5 Apr. 7 Apr. 9 Apr. 10 Apr. 11 Apr. 14 APR. 16 APR. 17 APR. 18 APR. 21 Apr. 24 Apr. 25 Apr. 26 MAY 1	MISSISSIPPI STATE* MISSISSIPPI STATE* at Georgia Tech at Georgia* at Georgia* at Georgia* at Samford KENTUCKY* KENTUCKY* FLORIDA AGM at Arkansas* at Arkansas* at Arkansas*	2 PM 11 AM 3 pm 6 pm 6 pm 12 pm 6:30 pm 8 PM 2 PM 5 PM 6:30 pm 6:30 pm 6:30 pm 1:30 pm
SAT SUN Tue Thu Fri Sat THU FRI SAT TUE Fri Sat Sun FRI SAT	APR. 4 APR. 5 Apr. 7 Apr. 10 Apr. 11 Apr. 14 APR. 16 APR. 17 APR. 18 APR. 21 Apr. 24 Apr. 25 Apr. 25 MAY 1 MAY 2 MAY 3 MAY 5	MISSISSIPPI STATE* MISSISSIPPI STATE* at Georgia Tech at Georgia* at Georgia* at Georgia* at Samford KENTUCKY* KENTUCKY* KENTUCKY* FLORIDA AGM at Arkansas* at Arkansas* at Arkansas* FLORIDA* FLORIDA* FLORIDA* FLORIDA* UAB	2 PM 11 AM 3 pm 6 pm 6 pm 12 pm 6:30 pm 8 PM 2 PM 5:90 pm 6:30 pm 6:30 pm 1:30 pm 1:30 pm 2 PM 2 PM
SAT SUN Tue Thu Fri Sat THU FRI SAT TUE Fri Sat Sun FRI SAT SUN	APR. 4 APR. 5 Apr. 7 Apr. 10 Apr. 11 Apr. 14 APR. 16 APR. 17 APR. 18 APR. 21 Apr. 24 Apr. 25 Apr. 25 MAY 1 MAY 2 MAY 3 MAY 5	MISSISSIPPI STATE* MISSISSIPPI STATE* at Georgia Tech at Georgia* at Georgia* at Georgia* at Samford KENTUCKY* KENTUCKY* KENTUCKY* FLORIDA AGM at Arkansas* at Arkansas* at Arkansas* FLORIDA* FLORIDA* FLORIDA* FLORIDA* UAB	2 PM 11 AM 3 pm 6 pm 6 pm 12 pm 6:30 pm 2 PM 5 PM 6:30 pm 6:30 pm 6:30 pm 1:30 pm 1:30 pm 1 PM 2 PM 2 PM 5 PM 5 PM 6:30 pm
SAT SUN Tue Thu Fri Sat THU FRI SAT SUN FRI SAT SUN TUE Fri Sat	APR. 4 APR. 5 Apr. 7 Apr. 9 Apr. 10 Apr. 14 APR. 16 APR. 17 APR. 18 APR. 21 Apr. 24 Apr. 25 Apr. 25 MAY 1 MAY 2 MAY 3 MAY 5 May 8 May 9	MISSISSIPPI STATE* MISSISSIPPI STATE* at Georgia Tech at Georgia* at Georgia* at Georgia* at Samford KENTUCKY* KENTUCKY* KENTUCKY* FLORIDA AGM at Arkansas* at Arkansas* at Arkansas* FLORIDA* FLORIDA* FLORIDA* UAB at Ole Miss* at Ole Miss* at Georgia at Arkansas* at Ole Miss* at Ole Miss*	2 PM 11 AM 3 pm 6 pm 6 pm 12 pm 6:30 pm 2 PM 2 PM 6:30 pm 6:30 pm 6:30 pm 6:30 pm 1:30 pm 1 PM 2 PM 2 PM
SAT SUN Tue Thu Fri Sat THU FRI SAT SUN FRI SAT SUN TUE Fri Sat Sun	APR. 4 APR. 5 Apr. 7 Apr. 9 Apr. 10 Apr. 14 APR. 16 APR. 17 APR. 18 APR. 21 Apr. 24 Apr. 25 Apr. 26 MAY 1 MAY 2 MAY 3 MAY 5 May 8 May 9 May 10	MISSISSIPPI STATE* MISSISSIPPI STATE* at Georgia Tech at Georgia* at Georgia* at Georgia* at Samford KENTUCKY* KENTUCKY* KENTUCKY* FLORIDA AGM at Arkansas* at Arkansas* at Arkansas* FLORIDA* FLORIDA* FLORIDA* UAB at Ole Miss* at Ole Miss* at Ole Miss* at Ole Miss*	2 PM 11 AM 3 pm 6 pm 6 pm 12 pm 6:30 pm 8 PM 2 PM 5:30 pm 6:30 pm 6:30 pm 1:30 pm 1:30 pm 7 pm 1:30 pm 7 pm 1:30 pm
SAT SUN Tue Thu Fri Sat Tue THU FRI SAT TUE Fri Sat Sun FRI SAT SUN TUE Fri Sat Sun TUE Fri Sat Sun TUE	APR. 4 APR. 5 Apr. 7 Apr. 9 Apr. 10 Apr. 14 APR. 16 APR. 17 APR. 18 APR. 21 Apr. 24 Apr. 25 Apr. 25 MAY 1 MAY 2 MAY 3 MAY 3 MAY 5 May 8 May 9 May 10 MAY 12	MISSISSIPPI STATE* MISSISSIPPI STATE* at Georgia Tech at Georgia* at Georgia* at Samford KENTUCKY* KENTUCKY* KENTUCKY* FLORIDA AGM at Arkansas* at Arkansas* at Arkansas* FLORIDA* FLORIDA* FLORIDA* UAB at Ole Miss* at Ole Miss* at Ole Miss* samford	2 PM 11 AM 3 pm 6 pm 6 pm 12 pm 6:30 pm 8 PM 2 PM 5:50 pm 6:30 pm 6:30 pm 1:30 pm 7 pm 1:30 pm 7 pm 1:30 pm 6:30 pm
SAT SUN Tue Thu Fri Sat THU FRI SAT TUE Fri Sat Sun FRI SAT SUN TUE Fri Sat Sun TUE TUE THU	APR. 4 APR. 5 Apr. 7 Apr. 9 Apr. 10 Apr. 14 APR. 16 APR. 17 APR. 18 APR. 21 Apr. 24 Apr. 25 Apr. 26 MAY 1 MAY 2 MAY 3 MAY 5 May 8 May 9 May 10 MAY 12 MAY 14	MISSISSIPPI STATE* MISSISSIPPI STATE* at Georgia Tech at Georgia* at Georgia* at Samford KENTUCKY* KENTUCKY* KENTUCKY* FLORIDA AGM at Arkansas* at Arkansas* at Arkansas* FLORIDA* FLORIDA* FLORIDA* UAB at Ole Miss* at Ole Miss* at Ole Miss* samford LSU*	2 PM 11 AM 3 pm 6 pm 6 pm 12 pm 6:30 pm 8 PM 2 PM 5 PM 6:30 pm 6:30 pm 1:30 pm 6 PM 2 PM 1 PM 6 PM 1 PM 6 PM 6:30 pm 7 pm 1:30 pm 1:30 pm 6 PM 6:30 pm 7 pm 1:30 pm 6 PM 6:30 pm
SAT SUN Tue Thu Fri Sat THU FRI SAT TUE Fri SAT SUN TUE Fri SAT SUN TUE Fri SAT TUE Fri TUE Fri TUE THU TUE THU THU THU THU	APR. 4 APR. 5 Apr. 7 Apr. 9 Apr. 10 Apr. 11 Apr. 14 APR. 16 APR. 17 APR. 18 APR. 21 Apr. 24 Apr. 25 Apr. 26 MAY 1 MAY 2 MAY 3 MAY 3 MAY 5 May 9 May 10 MAY 12 MAY 14 MAY 15	MISSISSIPPI STATE* MISSISSIPPI STATE* at Georgia Tech at Georgia* at Georgia* at Samford KENTUCKY* KENTUCKY* KENTUCKY* FLORIDA AGM at Arkansas* at Arkansas* at Arkansas* FLORIDA* FLORIDA* FLORIDA* FLORIDA* UAB at Ole Miss* at Ole Miss* at Ole Miss* at Ole Miss* SAMFORD LSU* LSU*	2 PM 11 AM 3 pm 6 pm 6 pm 12 pm 6:30 pm 8 PM 2 PM 5 PM 6:30 pm 6:30 pm 1:30 pm 6 PM 2 PM 1 PM 6:30 pm 1:30 pm 6 PM 6 PM 6:30 pm 7 pm 1:30 pm 6 PM 6:30 pm 7 pm 1:30 pm 6 PM 6:30 pm
SAT SUN Tue Thu Fri Sat THU FRI SAT TUE Fri Sat Sun FRI SAT SUN TUE Fri Sat Sun TUE TUE THU	APR. 4 APR. 5 Apr. 7 Apr. 9 Apr. 10 Apr. 14 APR. 16 APR. 17 APR. 18 APR. 21 Apr. 24 Apr. 25 Apr. 26 MAY 1 MAY 2 MAY 3 MAY 5 May 8 May 9 May 10 MAY 12 MAY 14	MISSISSIPPI STATE* MISSISSIPPI STATE* at Georgia Tech at Georgia* at Georgia* at Georgia* at Samford KENTUCKY* KENTUCKY* KENTUCKY* FLORIDA AGM at Arkansas* at Arkansas* at Arkansas* at Arkansas* at Ole Miss* samford LSU*	2 PM 11 AM 3 pm 6 pm 6 pm 12 pm 6:30 pm 8 PM 2 PM 5 PM 6:30 pm 6:30 pm 1:30 pm 6 PM 2 PM 1 PM 6 PM 1 PM 6 PM 6:30 pm 7 pm 1:30 pm 1:30 pm 6 PM 6:30 pm 7 pm 1:30 pm 6 PM 6:30 pm
SAT SUN Tue Thu Fri Sat TUE Fri SAT TUE Fri SAT SUN TUE Fri SAT SUN TUE Fri SAT TUE Fri SAT SUN TUE Fri SAT	APR. 4 APR. 5 Apr. 7 Apr. 9 Apr. 10 Apr. 11 Apr. 14 APR. 16 APR. 17 APR. 18 APR. 21 Apr. 24 Apr. 25 Apr. 26 MAY 1 MAY 2 MAY 3 MAY 5 May 8 May 9 May 10 MAY 12 MAY 14 MAY 15 MAY 16	MISSISSIPPI STATE* MISSISSIPPI STATE* at Georgia Tech at Georgia* at Georgia* at Samford KENTUCKY* KENTUCKY* KENTUCKY* FLORIDA AGM at Arkansas* at Arkansas* at Arkansas* FLORIDA* FLORIDA* FLORIDA* FLORIDA* UAB at Ole Miss* at Ole Miss* at Ole Miss* at Ole Miss* SAMFORD LSU* LSU*	2 PM 11 AM 3 pm 6 pm 6 pm 12 pm 6:30 pm 8 PM 2 PM 5 PM 6:30 pm 6:30 pm 1:30 pm 6 PM 2 PM 1 PM 6:30 pm 1:30 pm 6 PM 6 PM 6:30 pm 7 pm 1:30 pm 6 PM 6:30 pm 7 pm 1:30 pm 6 PM 6:30 pm
SAT SUN Tue Thu Fri Sat TUE Fri Sat Sun FRI SAT SUN TUE FRI SAT	APR. 4 APR. 5 Apr. 7 Apr. 9 Apr. 10 Apr. 11 Apr. 14 APR. 16 APR. 17 APR. 18 APR. 21 Apr. 24 Apr. 25 Apr. 26 MAY 1 MAY 2 MAY 3 MAY 5 May 8 May 9 May 10 MAY 12 MAY 14 MAY 15 MAY 16 SEASON	MISSISSIPPI STATE* MISSISSIPPI STATE* at Georgia Tech at Georgia* at Georgia* at Georgia* at Samford KENTUCKY* KENTUCKY* KENTUCKY* FLORIDA AGM at Arkansas* at Arkansas* at Arkansas* at Arkansas* at Ole Miss* at Ole Miss* at Ole Miss* at Ole Miss* SAMFORD LSU* LSU* LSU*	2 PM 11 AM 3 pm 6 pm 6 pm 12 pm 6:30 pm 5 PM 5 PM 6:30 pm 6:30 pm 1:30 pm 7 pm 1:30 pm 7 pm 1:30 pm 6 PM
SAT SUN Tue Thu Fri Sat THU FRI SAT TUE Fri SAT SUN TUE FRI SAT MAY 15	APR. 4 APR. 5 Apr. 7 Apr. 9 Apr. 10 Apr. 11 Apr. 14 APR. 16 APR. 17 APR. 18 APR. 21 Apr. 24 Apr. 25 Apr. 26 MAY 1 MAY 2 MAY 3 MAY 5 May 9 May 10 MAY 11 MAY 15 MAY 16 SEASON 9-24	MISSISSIPPI STATE* MISSISSIPPI STATE* at Georgia Tech at Georgia* at Georgia* at Georgia* at Samford KENTUCKY* KENTUCKY* KENTUCKY* FLORIDA AGM at Arkansas* at Arkansas* at Arkansas* at Ole Miss* at Ole Miss* at Ole Miss* at Ole Miss* SEC Tournament	2 PM 11 AM 3 pm 6 pm 6 pm 12 pm 6:30 pm 8 PM 2 PM 5 PM 6:30 pm 6:30 pm 1:30 pm 6 PM 2 PM 1 PM 6:30 pm 1:30 pm 6 PM 6 PM 6:30 pm 7 pm 1:30 pm 6 PM 6:30 pm 7 pm 1:30 pm 6 PM 6:30 pm
SAT SUN Tue Thu Fri Sat THU FRI SAT TUE Fri SAT SUN TUE FRI SAT MAY 15	APR. 4 APR. 5 Apr. 7 Apr. 9 Apr. 10 Apr. 14 APR. 16 APR. 17 APR. 18 APR. 21 Apr. 24 Apr. 25 Apr. 26 MAY 1 MAY 2 MAY 3 MAY 5 May 8 May 9 May 10 MAY 12 MAY 14 MAY 15 MAY 16 SEASON 9-24 9-June 1	MISSISSIPPI STATE* MISSISSIPPI STATE* at Georgia Tech at Georgia* at Georgia* at Georgia* at Samford KENTUCKY* KENTUCKY* KENTUCKY* KENTUCKY* FLORIDA AGM at Arkansas* at Arkansas* at Arkansas* at Ole Miss* at Ole Miss* at Ole Miss* at Ole Miss* SAMFORD LSU* LSU* LSU* SEC Tournament NCAA Regionals	2 PM 11 AM 3 pm 6 pm 6 pm 12 pm 6:30 pm 8 PM 5 PM 6:30 pm 6:30 pm 1:30 pm 6 PM 2 PM 1 PM 6:30 pm 7 pm 1:30 pm 6 PM 6:30 pm 7 pm 1:30 pm 6 PM 6 PM 6:30 pm 7 pm 1:30 pm 6 PM
SAT SUN TUE THU FRI SAT SUN TUE FRI SAT SUN TU	APR. 4 APR. 5 Apr. 7 Apr. 9 Apr. 10 Apr. 14 APR. 16 APR. 16 APR. 17 APR. 18 APR. 21 APR. 25 Apr. 26 MAY 1 MAY 2 MAY 3 MAY 5 May 8 May 9 May 10 MAY 12 MAY 14 MAY 15 MAY 16 SEASON 9-24 9-June 1 1-8	MISSISSIPPI STATE* MISSISSIPPI STATE* at Georgia Tech at Georgia* at Georgia* at Georgia* at Samford KENTUCKY* KENTUCKY* KENTUCKY* FLORIDA AGM at Arkansas* at Arkansas* at Arkansas* at Ole Miss* at Ole Miss* at Ole Miss* at Ole Miss* SEC Tournament	2 PM 11 AM 3 pm 6 pm 6 pm 12 pm 6:30 pm 8 PM 2 PM 6:30 pm 6:30 pm 6:30 pm 1:30 pm 6 PM 2 PM 1 PM 6 PM 6:30 pm 7 pm 1:30 pm 6 PM 6 PM 6:30 pm 7 pm 1:30 pm

Home games in ${\bf BOLD}$ ${\bf CAPS}$

All home games at Plainsman Park | All times central



GAMES 14-16 AUBURN, ALA. (Samford Stadium-Hitchcock Field at Plainsman Park)



#17 AUBURN TIGERS (10-3, 0-0 SEC)

Head Coach: Butch Thompson (Birmingham-Southern, 1992)

Career Record: 190-134 (6th season) | Record at Auburn: 151-113 (5th season)



CHICAGO STATE COUGARS (2-11, 0-0 WAC)

Head Coach: Steve Joslyn (North Central College)

Career Record: 89-298-1 (8th season) | Record at CSU: 89-298-1 (8th season)

» QUICK HITTERS

- Auburn won five games in a span of six game by outscoring its opponents 55-14 last week.
- The Tigers currently lead the SEC in doubles (37), are tied for the league lead in hits (149), rank second in batting average (.330) and scoring (9.4) and third in runs scored (122).
- The team's 149 hits are the most through 13 games since 2010 (171) and the fourth most in the country this season. The Tigers have eight games with 10 or more hits.
- Auburn is hitting .365 and is outscoring its opponents 116-22 in games won this year.
- Eight players who have made six or more starts this season are hitting .333 or better.
- The Auburn pitching staff has struck out 10 or more batters in all 13 games this season and ranks fifth in the country with 157 strikeouts.
- The Tigers weekend rotation has gone 6-0 with a 2.48 ERA in series won this season.
- This weekend's series marks the first meeting between Auburn and Chicago State.

PITCHING MATCHUP		
AUBURN	CHICAGO STATE	
FRI JR RHP Tanner Burns	(2-1, 3.52) vs. JR RHP Dylan Cumming	(0-3, 4.58)
SAT JR LHP Jack Owen	(2-1, 3.60) vs. SR LHP Rodny Valdes	(1-2, 1.99)
SUN R-JR LHP Bailey Horn	(2-1, 3.18) vs. JR LHP Vinnie Venturi	(1-2, 4.67)

GAME INFO

Date: Friday-Sunday, Mar. 6-8, 2020

Game Time: 6 pm / 2 pm / 1 pm

Site: Auburn, Ala./ Plainsman Park (4,096)

TV: SEC Network+

Talent (Fri): Graham Doty (pxp), Mark Fuller (color)

Talent (Sat-Sun): Brit Bowen (pxp), Mark Fuller (color)

Radio: WTGZ-93.9 FM | AuburnTigers.com | TuneIn

Talent (Fri): Brad Law, Paul Ellen

Talent (Sat): Brad Law

Talent (Sun): Andy Burcham, Brad Law

Live Stats: StatBroadcast.com Twitter Updates: @AuburnBaseball Postgame Recap: AuburnTigers.com

Series History: Never met

Auburn: Never met Chicago: Never met Neutral Site: Never met

AUBURN 10-3, 0-0 SEC

Team Leaders

Batting Average: SO IF Ryan Bliss (.418)
Runs: SO IF Ryan Bliss (17)
2B: Two tied (6)
HR: SR IF Conor Davis (3)
RBI: SO IF Ryan Bliss (17)
Stolen Bases: SO IF Brody Moore (4-4)

CHICAGO STATE

2-11, 0-0 WAC

Head Coach: Steve Joslyn (North Central College)

Career: 89-298-1 (8th season) **at CSU:** 98-298-1 (8th season)

Team Leaders

Batting Average: JR IF **Richard Paulino** (.370)
2B: SR OF **Andy Gaytan** (5)
HR: JR IF **Richard Paulino** (2)
RBI: Two tied (5)

POT	ENT	IAL STARTING LIN	IEUP									
Pos.	#	Player	AVG	AB	R	Н	2B	3B	HR	RBI	SB-SBA	ВВ
С	6	Matt Scheffler	.394	33	13	13	2	0	1	12	1-1	7
1B	24	Conor Davis	.350	40	13	14	5	0	3	13	0-1	11
2B	47	Garrett Farquhar	.333	24	12	8	1	0	0	8	1-1	7
3B	4	Rankin Woley	.396	53	10	21	6	0	1	13	0-0	4
SS	9	Ryan Bliss	.418	55	17	23	6	1	2	17	3-5	4
LF	1	Judd Ward	.340	53	14	18	5	1	2	15	1-2	7
CF	5	Kason Howell	.211	19	2	4	2	0	0	1	0-0	2
RF	19	Brody Moore	.359	39	9	14	1	0	0	7	4-4	4
DH	41	Steven Williams	.368	19	4	7	3	0	0	7	0-0	5



AUBURN'S RECORD WHEN...

AODORN S RECORD WILLIAM		Under
	2020	Thompson
Overall	10-3	151-113
SEC	0-0	53-66
Non-Conference	10-3	86-37
Postseason	0-0	15-13
Home	10-3	103-47
Away	0-0	33-51
Neutral	0-0	13-13
Current streak	W5	<u>W5</u>
Last 5 games	5-0	5-0
Last 10 games	7-3	7-3
Situational:		
AU scores first	8-2	98-38
Opp. scores first	2-1	53-75
AU scores 4+ runs	10-0	138-44
AU scores 3 runs or less	0-3	13-69
AU leads after 7 innings	9-0	123-10
8 innings	9-0	143-9
AU trails after 7 innings	0-3	11-86
8 innings	0-3	4-91
Game tied after 7 innings	0-0	15-14
8 innings	0-0	2-9
Extra Innings	0-0	6-10
1-run games	0-0	29-28
2-run games	1-1	17-8
3-run games	0-0	18-16
Games decided by 5+ runs	<u>8-1</u> 2-2	72-35
vs. LH Starter vs. RH Starter	<u>2-2</u> 8-1	46-34 105-79
More hits than opponent	10-0	111-19
Fewer hits than opponent	0-2	25-86
Hits are tied	0-1	13-9
AU has 10+ hits	8-0	92-41
Opp. has 10+ hits	1-1	38-70
Hit a home run	6-1	96-37
Opp. hits a home run	4-3	61-68
AU quality start	0-0	51-18
Opp. quality start	0-1	19-47
AU commits no errors	5-1	64-28
Opp. commits no error	3-1	38-56
By Day:		
Sunday	2-1	23-21
Monday	0-0	1-2
Tuesday	1-0	31-16
Wednesday	2-0	12-4
Thursday	0-0	5-11
Friday	2-1	37-24
Saturday	2-1	39-35
Day Games (first pitch before 6 p.m.)	10-3	90-60
Night Games (first pitch after 6 p.m.)	0-0	61-53
Doubleheaders	2-0	20-10
By Month:		
February	9-3	35-10
March	1-0	53-10
April	0-0	31-36
May	0-0	21-35
June	0-0	10-7
By Jersey:		4.
White	3-1	47-24
Blue	2-0	24-21
Orange	3-1 0-0	34-22
Gray Pinstripes	<u>0-0</u> 2-1	<u>16-30</u> 20-14
Cream Throwback	<u>2-1</u> 0-0	<u>20-14</u> 8-2
CICAIII IIIIOWDUCK	0.0	0.2

UNIVERSITY INFORMATION

Location Auburn, Ala. **Enrollment** 30, 440 October 1, 1856 Founded Nickname **Tigers** Colors Burnt Orange and Navy Blue **President** Dr. Jay Gogue **Athletics Director** Allen Greene Conference Southeastern (SEC West) Stadium / Capacity Samford Stadium-Hitchcock Field at Plainsman Park / 4,096 **Ticket Office Phone** 855-282-2010

BASEBALL COACHING / SUPPORT STAFF

Butch Thompson (Birmingham-Southern, 1992) **Head Coach** Record at Auburn / Seasons 151-113 (.572) / 5th **Career Coaching Record / Seasons** 190-134 (.586) / 6th **Assistant Coach** Karl Nonemaker (Vanderbilt, 2002) **Assistant Coach** Gabe Gross (Auburn, 2012) **Volunteer Assistant** Tim Hudson (Auburn) **Student Assistant** Dan Gamache (Auburn) **Director of Operations** Greg Drye (Southern Miss, 1998) Special Asst. to Head Coach Randall Dickey (Ouachita Baptist, 1983) Player Development & Data Analyst Blake Logan (Auburn, 2017) Athletic Trainer Anthony Sandersen (South Dakota State, 2004) Strength & Conditioning Chris Joyner (Minnesota State - Mankato, 2001)

PROGRAM HISTORY

Modern Era Program Record (since 1949) 1,960-1,346-4 (.593) College World Series Appearances / Last 5 / 2019 **College World Series Record** 3-10 (.231) NCAA Regional Appearances/ Last 22 / 2019 **NCAA** Regional Record 51-45 (.531) NCAA Super Regional Appearances / Last 3 / 2019 **NCAA Super Regional Record** 3-5 (.375) **Last Postseason Opponent** Louisville / 2019 College World Series Result Lost, 5-3

POSTSEASON HISTORY

College World Series Appearances: 5 (1967, 1976, 1994, 1997, 2019)

Super Regional Appearances: 3 (1999, 2018, 2019)

NCAA Regional Appearances: 22 (1963, 1967, 1976, 1978, 1987, 1989, 1993-95, 1997-2003, 2005, 2010, 2015, 2017, 2018, 2019)

NCAA Regional Titles: 7 (1967, 1976, 1994, 1997, 1999, 2018, 2019)

MEDIA RELATIONS

Baseball Contact: George Nunnelley, Asst. Director - Athletics Comm.

Cell: 502-609-9982

Email: gnunnelley@auburn.edu

Twitter: @gnunnelley
Associate AD: Kirk Sampson







			2020 <i>F</i>	AUBU	KN B	ASEB	ALLF	ROSTER		
No. Name Pos. Cl. B/T Ht. Wt. Exp. Hometown (Previous School)										
1	Judd Ward	OF	Jr.	L/R	6-1	195	2L	Russellville, Ala. (Russellville)		
}	Brayton Brown	OF	Fr.	R/R	5-9	180	HS	Selma, Ala. (Morgan Academy)		
1	Rankin Woley	IF	Sr.	R/R	6-0	210	1L	Atlanta, Ga. (Chattahoochee Valley)		
5	Kason Howell	OF	So.	R/R	6-0	185	1L	Argyle, Texas (Liberty Christian)		
5	Matt Scheffler	C	Sr.	R/R	6-2	190	1L	Kirkland, Wash. (Pierce)		
3	Bailey Horn	LHP	R-Jr.	L/L	6-2	212	1L	West, Texas (McLennan)		
9	Ryan Bliss	IF	So.	R/R	5-9	165	1L	LaGrange, Ga. (Troup)		
0	Tyler Miller	IF	So.	L/R	6-2	193	JC	Spanish Fort, Ala. (East Mississippi)		
1	Chase Hall	C	R-Sr.		6-2	215	1L	Roanoke, Ala. (Southern Union)		
3	Mason Greer	IF	Fr.	L/R	6-0	205	HS	Colleyville, Texas (Colleyville Heritage)		
4	Brooks Fuller	LHP	So.	L/L	6-2	215	1L	Auburn Ala. (Auburn)		
6	Austin Turner	OF	Fr.	L/L	5-11	170	HS	Buford, Ga. (Buford)		
8	Mason Barnett	RHP	Fr.	R/R	6-1	205	HS	Cartersville, Ga. (Cartersville)		
9	Brody Moore	IF	So.	R/R	6-0	185	1L	Oneonta, Ala. (Oneonta)		
20	Cody Greenhill	RHP	Jr.	R/R	6-4	216	2L	Russellville, Ala. (Russellville)		
21	Trace Bright	RHP	Fr.	R/R	6-4	185	HS	Montgomery, Ala. (Trinity Presbyterian		
22	Garrett Wade	LHP	So.	L/L	6-2	205	1L	Hartselle, Ala. (Hartselle)		
23	Peyton Glavine	LHP	Jr.	R/L	5-11	180	2L	Alpharetta, Ga. (Blessed Trinity)		
24	Conor Davis	IF	Sr.	R/R	6-3	227	3L	Roswell, Ga. (Blessed Trinity)		
25	Johnny Ceccoli	IF	Fr.	L/R	6-2	210	HS	Tyler, Texas (All Saints Episcopal)		
26	Hayden Mullins	LHP	Fr.	L/L	6-0	185	HS	Gallatin, Tenn. (Hendersonville)		
27	Seb Thomas	RHP	Fr.	R/R	6-5	250	HS	Brookhaven, Ga. (Marist)		
28	Nate LaRue	C	Fr.	R/R	6-3	210	HS	Mobile, Ala. (McGill-Toolen)		
29	Carson Skipper	LHP	So.	L/L	6-3	210	1L	Trussville, Ala. (Hewitt-Trussville)		
31	Ramsey David	RHP	Fr.	R/R	6-3	180	HS	Dacula, Ga. (Buford)		
32	Tanner Burns	RHP	Jr.	R/R	6-0	215	2L	Decatur, Ala. (Decatur)		
34	John Samuel Shenker		R-So.		6-3	250	HS	Albany, Ga. (Colquitt County)		
37	Ryan Watson	RHP	Sr.	R/R	6-5	215	3L	Auburn, Ala. (Auburn)		
38	Drew Baker	RHP	So.	R/R	6-2	185	JC	Montgomery, Ala. (Chipola)		
40 41	Blake Burkhalter	RHP	Fr.	R/R	6-0	185	HS	Dothan, Ala. (Northview)		
41 42	Steven Williams	OF RHP	Jr.	L/R	6-3	216	2L	Albany, Ga. (Deerfield-Windsor)		
43	Richard Fitts		So.	R/R	6-3	200	1L	Helena, Ala. (Helena)		
44 4.C	Jack Owen	LHP	Jr.	L/L	6-2	174	2L	Aliso Viejo, Calif. (J Serra)		
46 47	Jackson Reynolds	RHP IF	So.	R/R	6-5	185	JC	Opelika, Ala. (Shelton State)		
17	Garrett Farquhar	IF	Jr.	R/R	5-11	185	JC	Hoover, Ala. (Shelton State)		
			COACHE	S & S1	TAFF					
0	Butch Thompson	Н	ead Coad	ch				Fifth Year		
35	Karl Nonemaker	A	ssistant	Coach				Third Year		
39	Gabe Gross		ssistant					Third Year		
15	Tim Hudson	V	olunteer	Assist	ant Coa	ach		First Year		
	Dan Gamache		tudent A			h		First Year		
	Greg Drye		irector o					Fifth Year		
	Randall Dickey		pecial As		the Hea	ıd Coad	:h	Sixth Year		
	Anthony Sandersen		thletic T					Third Year		
	Blake Logan		ayer Dev				nalyst			
	Chris Joyner	St	trength 8	S Cond	itioning	3		Second Year		
_			_							
lok-	PRONUNCIATION GL		l loo							
	ıy CECCOLI tt FARQUHAR									
	II FARQUHAR IN Howell									
	SCHEFFLER									
	JUILLI LER	JIILI'I	101							
	Samuel SHENKER	SHAN	K-er							







BUTCH THOMPSON

HEAD COACH

THE AUBURN SKIPPER

- Eight College World Series appearances / 17 postseason appearances
- 2013 National Runner-up (Mississippi State)
- · 2001 National Champion (Birmingham-Southern)
- 2014 Baseball America/ABCA National Assistant Coach of the Year
- · 2006 FCA Coach of the Year
- · Coached 14 pitchers who went on to pitch in the Major Leagues
- Recruited and coached 31 pitchers who were drafted out of college that weren't drafted out of high school

Butch Thompson enters his fifth season at the helm of the program in 2020, posting a record of 141-110 in his first four seasons. He led the program to the first College World Series appearance in 22 years in 2019 and has taken the Tigers to three straight regionals for the first time since 2001-03.

Butch Thompson was named Auburn's head baseball coach on October 22, 2015 and enters his fifth season with the Tigers in 2020.

Thompson, who spent three seasons as an assistant coach and recruiting coordinator at Auburn from 2006-08, returned to The Plains after seven seasons at Mississippi State as both associate head coach and pitching coach.

A native of Amory, Miss., Thompson has coached 27 Division I All-Americans and 39 all-conference performers. He has seen 14 of his former pitchers make their Major League Baseball debuts, including eight since 2014. Thompson has also turned 31 pitchers who went undrafted out of high school into MLB draft picks.

Thompson had three pitchers drafted in the first 11 rounds in 2014 and five pitchers drafted, including three in the top 10 rounds, in 2013. He added a firstround selection in the 2016 draft, a third-round pick in Keegan Thompson in 2017 and the first No. 1 overall pick in program history in Casey Mize in 2018.

Along with his pitching pedigree, Thompson is also considered one of the top recruiters in the country. Since 2003, he has secured 13 recruiting classes that were ranked in the top 10 by either Baseball America or Perfect Game, including the No. 5 signing class in 2017 and a program record No. 4 class in 2018. His classes signed from 2006-08 at Auburn each ranked in the top 18 nationally, including the No. 5 class in 2008, which included All-American and SEC Player of the Year Hunter Morris.

In 27 years of coaching at the collegiate level, including 18 in the Southeastern Conference, Thompson has coached eight College World Series participants, including leading the Tigers to the program's first trip to the College World Series in 22 years in 2019. Thompson has also coached one national champion and a national runner-up, won nine conference championships and made 17 postseason appearances. He has also served as an assistant under three National Coach of the Year recipients.

Thompson was named the 2006 Fellowship of Christian Athletes SEC Coach of the Year while at Auburn and the 2014 Baseball America and American Baseball Coaches Association (ABCA) National Assistant Coach of the Year while at Mississippi State.

Thompson has returned the Tigers to prominence in four seasons on The Plains as he has guided the team to a 141-110 overall record and three straight NCAA Tournament appearances for the first time since 2001-03, including back-to-back super regionals for the first time in program history. After advancing to the College World Series a season ago and a winner-take-all game three in the Gainesville Super Regional in 2018, the Tigers have finished each of the last two seasons ranked as high as No. 8 and No. 9, respectively. It marks the third time in program history the team has finished back-to-back seasons in the top 10.

Entering the postseason as the No. 2 seed in the Atlanta Regional, Auburn became the only program to swept a regional on the road in each of the last two seasons before also becoming the first team to defeat North Carolina in a Chapel Hill Super Regional, punching its ticket to Omaha for the first time since 1997.

In seven seasons at MSU, Thompson made four NCAA regional trips, two Super Regionals, won the SEC Tournament and advanced to the College World Series finishing as NCAA runner-up in 2013. In three of his last four seasons in Starkville, the Bulldogs' staff ERA finished no higher than 3.06. Thompson's 2013 pitching staff was one of two nationally to finish in the top 15 in ERA, strikeouts per nine



innings and hits allowed per nine innings.

In addition to his experience at Auburn and Mississippi State, Thompson also spent four seasons at Georgia from 2002-05, including a trip to the College World Series in 2004. While there, he guided the development of future Major Leaguers Josh Fields, Mitchell Boggs and Brooks Brown.

Thompson launched his coaching career as pitching coach and top assistant at Huntingdon College (Ala.) in 1993, before returning to his alma mater in Birmingham, where he helped lead the Panthers to back-to-back Southern States Conference Championships and in 1995 coached BSC to its first NAIA World Series berth.

Thompson left BSC briefly to serve as head coach at Jefferson State Community College in Birmingham in 1997. While at JSCC, he was honored as the Regional Tournament Coach of the Year, the ABCA Alabama Junior College Coach of the Year and the Southeast Region Coach of the Year after guiding JSCC to a 39-21 mark, the AJCAA Region 22 State Championship and a thirdplace finish in the NJCAA Division II World Series.

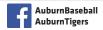
He returned to Birmingham-Southern as top assistant the following season, beginning a four-year run during the most successful span in BSC baseball history. The Panthers won 196 games and four TranSouth Conference Championships and made three-consecutive appearances in the NAIA World Series. BSC's 2001 team posted a school-best 55-11 mark and captured the NAIA National Championship.

In 2002, Thompson joined the SEC baseball coaching fraternity as a pitching coach and recruiting coordinator at Georgia and has been a part of the league for the past 17 seasons.

Thompson currently serves as the large-school representative for the Alabama Baseball Coaches Association and is an All-American committee member representing the South region for the ABCA.

Thompson prepped at Amory (Miss.) High School and later starred as a pitcher at Itawamba (Miss.) Community College from 1989-90. On Oct. 25, 2014, Thompson was inducted into the ICC Athletic Hall of Fame.

He earned a Bachelor's Degree in History at BSC in 1992 and completed a Master's Degree in Sports Administration at UAB in 1996. He is married to the former Robin Ashe of Birmingham, Ala., and they are the parents of three daughters, Anna, Olivia and Madelyn.





NATIONAL POLLS

BASEBALL AMERICA

Week 3

- 1. Florida*
- 2. Texas Tech
- 3. Vanderbilt
- 4. Georgia*
- 5. UCLA
- 6. Miami
- 7. Louisville
- 8. Arizona State
- 9 Nle Miss*
- 10. Michigan
- 11. Oklahoma
- 12. Mississippi State*
- 13. Arkansas*
- 14. Florida State
- 15. N.C. State
- 16. Duke
- 17. Long Beach State
- 18. Tennesse
- 19. UCF*
- 20. LSU*
- 21. Dallas Baptist
- 22. TCU
- 23. Clemson
- 24. AUBURN
- 25. East Carolina

D₁ BASEBALL

Week 3

- 1. Florida*
- 2. Vanderhilt
- 3. Louisville
- 4. Georgia*
- 5. Texas Tech
- 6. UCLA
- 7. Miami
- 8. N.C. State
- 9. Ole Miss*
- 10. Arizona State
- 11. Florida State 12. Duke
- 13. Arkansas*
- 14. UCF*
- 15. Oklahoma
- 16. Michigan
- 17. Long Beach State
- 18. Mississippi State*

19. AUBURN

- 20. Tennessee
- 21. LSU*
- 22. TCU
- 23. Tulane
- 24. Pepperdine
- 25. Dallas Baptist

USA TODAY

Week 1

- 1. Florida
- 2. UCLA
- 3. Georgia*
- 4. Texas Tech
- 5. Vanderbilt
- 6. Louisville
- 7. N.C. State 8. Ole Miss*
- 9 Miami
- 10. Arkansas*
- 11. Tennessee
- 12 Duke
- 13. Arizona State
- 14. Florida State
- 15. UCF*
- 16. Oklahoma

17. AUBURN

- 18 TCII
- 19. Mississippi State*
- 20. Michigan
- 21. Long Beach State
- 22. Texas 22. LSU*
- 24. Texas A&M*
- 25. Alahama*

PERFECT GAME

- 1. Florida*
- 2. Texas Tech

NCBWA

Week 3

- 3. Georgia*
- 4. Vanderbilt 5. UCLA
- 6. Louisville
- 7. N.C. State
- 8. Miami
- 9. Arizona State
- 10. Ole Miss*
- 11 Arkansas*
- 12. Duke
- 13. Mississippi State*
- 14. Florida State 15. Oklahoma
- 16. Tennessee
- 17. Michigan

18. AUBURN

- 19. UCF*
- 20. TCU 21 | SII*
- 22. East Carolina 23. Texas A&M*
- 24. Long Beach State

AUBURN IN THE POLLS

Pre. 13 8 8 10 6 9

2/17 12 8 8 10 5

2/24 24 20 18 21 13 3/2 24 19 17 18 13 17

BA D1 CB NC PG USA

- 25. Dallas Baptist
- 26. Alabama
- 27. Clemson
- 28. Texas 29. Georgia Tech*
- 30. Pepperdine

Week 3

- 1. Florida*
- 2. Louisville
- 3. Vanderbilt
- 4. Texas Tech
- 5. UCLA
- 6. Georgia* 7. Arizona State
- 8 Duke
- 9. Oklahoma
- 10. Mississippi State*
- 11. Miami

12. Michigan

- 13. AUBURN
- 14. Arkansas*
- 15. Ole Miss*
- 16. N.C. State
- 17. Tennessee
- 18. Florida State
- 19. UCF* 20. TCU
- 21. Clemson
- 23. Virginia 24. Texas A&M*
- 22. Long Beach State
- 25. Texas

COLLEGIATE BASEBALL

- 6. Louisville
- 7. N.C. State
- 9. Miami
- 10. Arizona State
- 11. Michigan
- 12. Mississippi State*
- 14. Florida State

- 16. Tennessee
- 17. AUBURN
- 19. Texas
- 22. LSU*
- 24. Pepperdine
- 25. North Carolina
- 27. Clemson
- 28. Oklahoma 29. Tulane 30. UC Santa Barbara

- Week 3
- 2. Florida*
- 3. Texas Tech
- 4. Georgia*
- 5. Vanderbilt
- 8. Ole Miss*
- 13. Arkansas*
- 15. UCF*
- 18 TCII
- 20. Texas A&M*
- 21. Long Beach State
- 23. Alabama*
- 26. Duke

1,991 (2018), 2,163 (2019) and 2,297 (2020).

- **SCORING IN BUNCHES** • Auburn has scored 122 runs through 13 games, which is third most in the SEC and eighth most in the country. The team ranks second in the league and seventh in the nation in scoring (9.4).
- The Tigers have scored 10 or more runs in six of 13 games this season, including a season high 20 runs in the middle game of the series against Wright State.
- The 20 runs against the Raiders were the most since also scoring 20 runs in the finale at Alabama on Apr. 21, 2018.

AuburnBaseball AuburnTigers



- SCOUTING THE COUGARS • Chicago State enters the weekend with a 2-11 overall record after a hard-fought loss at Illinois in the midweek.
- The Cougars defeated Dartmouth and Indiana State in the final two games of the Snowbird Classic two weekends ago.
- The team is hitting .226 and is led by junior infielder Richard Paulino's .370 clip. Andy Gaytan leads the team in power and run production with five doubles, one home run and five RBI. Paulino has hit two home runs and has
- also driven in five runs. • On the mound, the Cougars have turned in a 5.12 staff ERA. Senior lefty Rodny Valdes has made three starts and has posted a 1.99 ERA in 22.2 innings of work.

NEWS & NOTES

- **PUNCHING 'EM OUT** • Auburn has struck out 157 batters in its first 13 games, marking the most strikeouts through 13 games since striking out 163 batters in the first 13 games of 1997, when
- the team set the single season record with 629 strikeouts. • The team has recorded double digit strikoutes in all 13 games this season, marking the first time in the Stat Crew era (since 1993) to accomplish the feat. The previous
- record was seven straight games in 1997. · The Tigers rank fifth in the country in strikeouts and

eighth in strikeouts per nine innings (12.3).

- **WELCOME HOME, HUDDY** • Former Auburn great and 17-year MLB veteran Tim Hudson returns to the Auburn baseball program as the
- volunteer assistant and pitching coach in 2020. • Hudson posted a 222-133 record with a 3.49 ERA in his MLB career and is the winningest MLB pitcher in SEC history. Eligible for the Hall of Fame ballot next year, Hudson was a four-time All-Star and 2014 World Series champion with the San Francisco Giants. He is a member of the Atlanta Braves Hall of Fame and Alabama Sports

Hall of Fame.

- **PACKED PLAINSMAN PARK** • Auburn has welcomed 40,822 fans through the gates of Plainsman Park this season, including 13,747 during opening weekend. The Tigers currently rank 10th in the
- country in total attendance and 16th in average attendance. • The attendance of 3,753 on Opening Night was the third-
- largest recorded for a season opener in program history. • The 2020 season marks the first time in program history that reserved season tickets have been sold out. The team has increased season ticket sales in each of head coach Butch Thompsons five seasons - 1,638 (2016), 1,645 (2017),





NON-CONFERENCE SUCCESS

• Auburn is 48-13 (.787) against non-conference opponents in the regular season since 2018, including 28-6 (.824) on the weekend.

GETTING IT STARTED

- Judd Ward and Ryan Bliss have hit first and second in the Auburn lineup in all 13 games this season and in 38 straight games dating back to last season.
- During the 38-game span, the duo is hitting a combined .319 with 69 runs, 18 doubles, two triples, nine home runs and 59 RBI.

BLISS-TERING PACE

- Bliss has recorded 93 career hits in his first 79 games. If he reaches 100 hits before the end of the weekend, he would become Auburn's fastest player to reach 100 career hits since Ryan Tella did it in 72 games from 2012-13.
- Comparatively, it took Auburn's career hits leader Jay Waggoner 92 games to record his 100th career hit.
- Auburn greats Gabe Gross, Frank Thomas and Josh Donaldson reached their 100th career hits in 70, 81 and 93 games, respectively.

WOAH-LEY

- Senior infielder Rankin Woley is hitting .396 and is tied for the team lead with six doubles this season.
- Woley has multiple hits in each of the last three contests and ranks 20th in the country in the category.

SCHEFF IS COOKING

- Senior catcher Matt Scheffler ranks third on the team with a .394 average.
- Scheffler drove in a career high four runs in the series finale vs. Wright State and had two hits in each contests against the Raiders.

HOME SWEET HOME

- Auburn opens the 2020 season with 23 consecutive games at Plainsman Park and has 37 home games on the schedule.
- The Tigers are 60-19 (.759) at home since the start of the 2018 season.

CHICKS DIG THE LONG BALL

- Auburn hit multiple HR in four straight games last week, marking just the second time to accomplish the feat since 2010.
- Senior first baseman Conor Davis homered in three straight games from Feb. 25-28, becoming the first Auburn player to do so since Brendan Venter in 2018.

WILD WILD WEST

- The USA TODAY Coaches Poll was released Monday and all seven teams in the SEC West appeared in the top 25.
- Auburn checked in at No. 17 in the poll behind No. 8 Ole Miss and No. 10 Arkansas and ahead of No. 19 Mississippi State, No. 22 LSU, No. 23 Texas A&M and No. 25 Alabama.

PRESEASON RECOGNITION

- Coming off an All-American campaign in 2019, junrio right hander Tanner Burns has been named preseason All-SEC, a preseason All-American by Baseball America, Collegiate Baseball, D1 Baseball and Perfect Game, and a member of the Golden Spikes Award preseason watch list for the second straight season.
- Burns went 4-4 with a 2.82 ERA in 2019 and joined Casey Mize as just the second pitcher since 2000 to strike out 100 or more batters in a season.

BULL IN THE PEN

- Junior reliever Cody Greenhill recorded his 19th career save by pitching 3.0 scoreless innings in the series opener against Wright State last Friday.
- Greenhill ranks sixth in program history in the category and would move into a tie with Gregg Olson (1986-88) and Colter Bean (1997-2000) for fourth in program history with his next save.
- He joined Burns as a preseason All-American, earning the recognition from NCBWA. He was also named preseason All-SEC and to the NCBWA Stopper of th Year Award watch list for the second straight season.

HISTORIC RUN

- Auburn's appearance in the 2019 College World Series was the team's fifth all-time and the first since 1997.
- The Tigers have been to three straight regionals for the first time since 2001-03 and two straight super regionals for the first time in program history.
- The team won 118 games in the last three seasons, marking the most wins in a threeyear span since winning 124 games from 1999-2001.

TIGERS IN THE DRAFT

- Auburn had five players selected in the 2019 MLB Draft, imarking the 14th straight season the team has had multiple players drafted
- The Tigers have also had at least one player selected for 45 straight years, which is tied for the longest streak in the SEC.

TAKE 'EM TO SCHOOL

 Auburn has 12 players on its team that chose to attend Auburn rather than sign a professional contract, including four players who were selected in the 2019 draft in June.

Player	Year	Round	Team
Drew Baker	2019	16th	LA (NL)
Ryan Bliss	2018	30th	Boston
Tanner Burns	2017	37th	NY (AL)
Peyton Glavine	2017	37th	LA (AL)
Mason Greer	2019	37th	Arizona
Kason Howell	2018	20th	Boston
Nate LaRue	2019	25th	Toronto
Tyler Miller	2018	23rd	Pittsburgh
Jack Owen	2019	21st	St. Louis
Garrett Wade	2018	38th	Tampa Bay
Ryan Watson	2016	39th	LA (NL)
Steven Williams	2017	35th	NY (AL)

GAMEDAY EXPERIENCE: SAMFORD STADIUM-HITCHCOCK FIELD AT PLAINSMAN PARK

» Auburn's baseball home for the past 70 seasons, Samford Stadium-Hitchcock Field at Plainsman Park seats 4,096, including 3,227 chairback seats. Auburn's baseball field has been called a renaissance of Camden Yard proportions and received a new 24x64 foot video board, sound system and lighting prior to 2017.







THE LAST TIME...

BATTING SUPERLATIVES PITCHING SUPERLATIVES Anfernee Grier at Kennesaw St. [5-for-6] (4/12/16) Tyler Johnstone vs. Elon [6-for-7, 2B, 3B] (2/25/05) 5 hits in a game 6 hits in a game INDIVIDUAL Nine-inning no-hitter Casev Mize vs. Northeasterm (3/9/18) (combined)

Mike Mueller [2.0], Lee Carter [1.0],
Brandon Channell [1.0], Reid Price [1.0], Andrew Skinner [1.0], Arnold
Hughey [1.0], Ken Clayton [1.0], Cory Dueitt [0.2], Sean Jones [0.1] Nine-inning no-hitter (combined) Reached base 6 times Edouard Julien vs. Alabama A&M [3-3, 1BB, 2 HBP] (4/3/18) vs. UAB (3/19/02) 4 runs in a game Judd Ward vs. Illinois-Chicago (G1 - 2/15/20) 5 runs in a game 6 runs in a game Edouard Julien vs. Alabama A&M (4/3/18) Seven-inning no-hitter Jason Johnson vs. LaGrange College (4/30/91) Conor Davis, 10 games (4/19-5/7) Matt Scheffler, 10 games (4/18-5/7) Nine-inning perfect game Seven-inning perfect game Eric Brandon vs. Murray State (3/2/02) Jason Johnson vs. LaGrange College (4/30/91) 10-game hitting streak Jonah Todd, 16 games, (4/8-5/7/17) A. Grier, 22 games, (5/31/15-3/22/16) Justin Fradejas, 27 games (3/23-5/7/10) 15-game hitting streak idual) Keegan Thompson vs. Presbyterian (3/1/14) pined) Justin Camp [6.2], Terrance Dedrick [1.1], Jay Wade [0.2], Rocky McCord [0.1], at Kennesaw St. (3/11/14) Kevin Davis [3.2], Jacob Milliman [1.1], vs. Radford Nine-inning one-hitter (individual) Nine-inning one-hitter (combined) 20-game hitting streak 25-game hitting streak 30-game hitting streak Casey Dunn, 31 games (2/22 [G1]-4/15/97) Five-inning one-hitter 3 doubles in a game Jordan Ebert vs. Southern (2/26/16) (2/22/15) 4 doubles in a game Ken Dempsey vs. Georgia (1971) Tanner Burns [9.0] vs. Cincinnati (3/1/19) Nine-inning two-hitter 2 triples in a game Jay Gonzalez vs. Alabama State (2/28/12) 3 triples in a game Complete game Jack Owen vs. UTSA (3/9/19) Jack Owen vs. UTSA (3/9/19) K. Thompson vs. Arkansas & LSU (4/4 & 4/11/15) Complete game shutout Consecutive complete games 2 home runs in one game Ryan Bliss vs. Wright State (2/29/20) 3 home runs in one game Tony Caldwell at Kentucky (4/9/11) Struck out 10 batters 10 by Tanner Burns vs. UTSA (3/8/19) 7 RBI in a game Judd Ward vs. Alabama A&M (2/26/20) Struck out 11 batters 11 by Casey Mize vs. Army (6/2/18) 12 by Casey Mize at Kentucky (3/23/18) 13 by Casey Mize vs. Texas A&M (3/16/18) 8 RBI in a game Justin Bryant at Georgia (3/19/10) Hunter Morris at Georgia (3/21/10) Struck out 12 batters Struck out 13 batters 9 RBI in a game 10 RBI in a game Bob Berry vs. Huntington (4/15/82) Struck out 15 batters 15 by Tanner Burns vs. Cincinnati (3/1/19) Conor Davis at UAB (3/20/19) Grand slam home run TEAM Inside-the-park home run Edouard Julien vs. Georgia Southern (2/17/19) Struck out 15+ batters Garrett Wade [8], Kyle Gray [2] Edouard Julien vs. Georgia Southern (2/17/19)

Will Holland at #5 Ole Miss (5/12/18)

Dan Glevenyak at Jacksonville State (8th) (5/7/13)

Conor Davis vs. Alabama A&M/Wright State (2/26-28/20)

s Edouard Julien vs. Alabama A&M/at UCF (2/20-22/19)

Conor Davis vs. Alabama A&M/Wright State (2/26-28/20)

Conor Davis vs. Alabama A&M/Wright State (2/26-28/20)

Trent Mummey (4/17-23/10)

Joseph Sanders (5/10-15/08)

Mike Bianucci (5/2-9/08)

Tim Lemons (4/6-10/85) HR to begin game Two HR in one inning Elliott Anderson [6] at South Alabama (3/12/19) Brooks Fuller [4], Ryan Watson [4], Elliott Anderson [3], Struck out 20+ batters Cody Greenhill [4], Carson Skipper [3], Garrett Wade [2] vs. #9 Arkansas (4/5/19) Struck out 15 batters consecutive games vs. Ga State, at Missouri (4/5-7/16) HR in consecutive at-bats HR in three consecutive at-bats 6-0 vs. UTSA / 5-0 vs. UTSA (3/8-9/19)
2-0 vs. UT Martin / 6-0 vs. UTSA / 5-0 vs. UTSA (3/6-9/19) HR in consecutive games Shut out an opponent Consecutive shutouts
Three straight shutouts HR in three consecutive games HR in three consecutive SEC games HR in four consecutive games
HR in four consecutive SEC games
HR in five consecutive games 7-0 at #12 Texas A&M (4/13/19) 7-0 at #12 Texas A&M (4/13/19) 7-0 at #12 Texas A&M (4/13/19) 5-0 and 4-0 at Miss. State (3/27-28/15) 5-0 and 4-0 at Miss. State (3/27-28/15) 4-0 at #12 Texas A&M (4/12/19) vs. #24 Missouri (4/11/18) Shut out an SEC opponent on the road Consecutive SEC shutouts Tim Lemons (4/6-10/85) Steven Williams at # 7 Georgia Tech (6/1/19)
Johnny Ceccoli vs. Oakland (2/19/20) Walk-off HR Consecutive SEC shutouts on the road Pinch-hit HR Was shut out Fdouard Julien vs. BYU (C1 - 3/3/18)
Steven Williams vs. Longwood (2/17/18)
Dylan Ingram at #7 Mississippi St. (4/29/17) Pinch-hit grand slam Was held to one hit HR in first at-bat of season Was no hit vs. #13 Arkansas (5/25/17) HR in both games of DH FIELDING SUPERLATIVES Will Holland at #7 Georgia Tech (6/1/19) Luke Jarvis vs. Presbyterian (3/11/17) Brett Burnham at Alabama (4/5/00) Hit for the cycle Judd Ward [3B, 1B, HR, 2B] vs. Illinois-Chicago (G1 - 2/15/20) 2 errors in a game 3 errors in a game 4 errors in a game Hit from both sides of plate Damon Haecker [5th inn.] vs. Jacksonvile St. (3/15/17) Ryan Bliss [1B, HR] vs. Wright State [4th] (2/29/20) in same inning 3 double plays turned in a game 4 double plays turned in a game vs. Alabama (5/3/19) Two hits in same inning vs. Georgia Tech (4/4/17) Justin Hargett vs. Davidson (Gm 2) [4th] (G1 - 3/3/10) Brody Moore vs. Alabama A&M (2/26/20) 5 double plays turned in a game Stole two bases in a game Anfernee Grier vs. Southern (2/26/16) Stole three bases in a game Triple play (Auburn) vs. Memphis (5/22/78) Triple play (Opponent) at Florida [4th] (3/15/08) Farquhar & Shenker vs. Illinois-Chicago (2) (G1 - 2/15/20) Hit by a pitch 2 times in a game Dan Glevenyak at Alabama (4) (4/11/14) Hit by a pitch 3+ times in a game Threw a runner out at HP to end game Will Holland vs. Presbyterian (3/12/17) 20 vs. Wright State (2/29/20) 25 vs. Longwood (2/17/18) MISC. SUPERLATIVES Scored 20 or more runs Scored 25 or more runs Won 10 or more consecutive games 15 (2/24-3/22/19) Scored 30 or more runs 32 vs. Troy (3/2/94) Won 15 or more consecutive games Won 8 or more consecutive SEC games 15 (2/24-3/22/19) 9 (4/1-21/95) 5, vs. Coastal Carolina (8th) (5/31/19) Lost 5 or more consecutive games Scored 5 runs in an Inning 7 (5/6-5/13/17) Scored 6 runs in an Inning Scored 7 runs in an Inning 6, vs. Oakland (8th) (2/19/20) 7, vs. Oakland (2nd) (2/19/20) Home winning streak 21 (1964-66) Scored 8 runs in an Inning 8, at UAB (5th) (3/19/19 Road winning streak 14 (1967/1995) Scored 9 runs in an Inning
Scored 10+ runs in an Inning 9, vs. Alabama (9th) (5/5/19) 10, vs. Wright State (4th) (2/29/20) Season-opening winning streak 17 (2/7-3/5/97) Extra-innings victory Recorded 10+ hits in an Inning 11, vs. Furman (5th) (2/12/00 5-4, at #20 LSU [11 inn] (5/18/19) Scored in every inning vs. Coppin State (3/18/14) Extra-innings loss 6-9, vs. #9 Arkansas [15 inn] (G2 - 4/5/19) Recorded 15-19 hits 19, vs. Wright State (2/29/20) vs. Wright State (3/1/20) Swept a 3-game series Swept a road series Swept a road SEC series at Alabama (4/20-21/18) at Alabama (4/20-21/18) Recorded 20 or more hits 21, at #4 Mississippi State (3/24/19) Hit 3 or more home runs in an inning 3, vs. Northeastern (6th) (G1 - 3/10/18) Swept a SEC series vs. #21 Tennessee (3/15-17/19) Hit 3 or more home runs in a game Hit 5 or more home runs in a game 3, vs. #17 Ole Miss (4/19/19) 6, vs. Northeastern (G1 - 3/10/18) Swept a 4-game series Swept a doubleheader Illinois-Chicago (2/14-16/20) Illinois-Chicago (2/15/20) Hit 7 or more home runs in a game 7, vs. Mississippi State (5/8/10) S. Williams & R. Woley at #4 Mississippi State (6th) (3/22/19) 3 vs. UTSA (3/8-9/19) 3 vs. Miss. State (3/27-29/15) Hit back-to-back home runs S. V Hit back-to-back-to-back home runs Allowed 3 runs or fewer in a series Allowed 3 runs or fewer in a SEC series 3 vs. UTSA (3/8-9/19) 4 vs. Georgia (4/23-25/15) 3 vs. Miss. State (3/27-29/15) B. Fletcher, H. Morris & K. Patterson vs. Mississippi State (5th) (5/8/10) Allowed 4 runs or fewer in a series Allowed 4 runs or fewer in a SEC series Allowed 3 runs or fewer in a road series Had 5 doubles 5, vs. Oakland (2/19/20) 6, vs. Georgia Tech (3/13/18) 7, vs. Alabama A&M (3/1/16) 8, vs. BYU (G1 - 3/3/18) Had 6 doubles Had 7 doubles Allowed 3 runs or fewer in a SEC road series 3 vs. Miss. State (3/27-29/15) Had 8 doubles Overcome a deficit of 7+ runs 7 runs, [7-0, 12-8] vs. Florida A&M (2/22/17)

AuburnBaseball AuburnTigers

Stole 5 bases in a game

Stole 6 bases in a game Stole 7 bases in a game

Stole 8 bases in a game

Did not strike out in a game

Walked 10+ times

Had 9+ doubles



vs. Mercer (5/30/15) [NCAA Regional] vs. Ohio State (2/15/14)

at #7 Georgia Tech (9 inn.) (6/1/19) vs. #6 Mississippi State (9 inn.) (6/16/19)

Won a 1-0 game

Lost a 1-0 game

Walk-off win

Walk-off loss

10, vs. Tennessee (5/15/10)

5, vs. Bethune-Cookman (5/6/14)

6, vs. #21 Tennessee (3/17/19) 7, vs. Presbyterian (5/8/12)

12, vs. Wright State (2/29/20

8, vs. Alcorn State (2/22/12)

vs. Belmont (3/11/12)

HITTER PROFILES

9 • RYAN BLISS

5-9 • 165 • SO • LaGrange, Ga. • Troup County

- Turned in his first two-HR game vs. Wright State (2/29)
- Has three games this year with four RBI
- · Leads the league in hits and ranks T4th in RBI and runs

CAREER STATISTICS

YEAR	AVG	GP-GS	AB	R	Н	2B	3B	HR	RBI	SB-A
2019	.281	66-66	249	50	70	11	1	3	37	11-13
2020	.418	13-13	55	17	23	6	1	2	17	3-5
TOTAL	.306	79-79	304	67	93	17	2	5	54	14-18

CAREER HIGHS

At Bats: 6. vs. Oakland (2/19/20) Runs: 4. vs. Georgia (5/11/19) Hits: 4, vs. Oakland (2/19/20) Doubles: 2, vs. UIC (2/14/20) HR: 2, vs. Wright State (2/29/20) RBI: 4. four times

SEASON HIGHS

ΙF

6. vs. Oakland (2/19) 3. vs. Wright State (2/29) 4, vs. Oakland (2/19) 2, vs. UIC (2/14) 2, vs. Wright State (2/29) 4. three times

OF

ΙF

3 • BRAYTON BROWN

5-9 • 180 • FR • Selma, Ala. • Morgan Academy

- · Has started in seven of the last nine games
- · Hit his first career HR vs. AAMU (2/25)
- Is 4-for-4 in pinch-hitting opportunities

CAREER STATISTICS

YEAR	AVG	GP-GS	AB	R	Н	2B	3B	HR	RBI	SB-A
2020	.250	11-7	28	5	7	2	0	1	4	0-0

SEASON HIGHS

At Bats: 5. vs. Alabama A&M (2/26) Runs: 3, vs. Oakland (2/19) Hits: 1, seven times Doubles: 1. two times

HR: 1, vs. Alabama A&M (2/25)

25 • JOHNNY CECCOLI

6-2 • 210 • FR • Tyler, Texas • All Saints Episcopal

- Hit his first career home run in a pinch hit to leadoff the bottom of the 8th inning vs. Oakland (2/19)
- Came back around and hit a RBI single later in the inning

CAREER STATISTICS

YEAR	AVG	GP-GS	AB	R	Н	2B	3B	HR	RBI	SB-A
2020	.250	7-2	12	3	3	0	0	1	4	0-0

SEASON HIGHS

At Bats: 4, two times Runs: 1, three times Hits: 2. vs. Oakland (2/19) HR: 1, vs. Oakland (2/19) RBI: 2, two times

24 • CONOR DAVIS

6-3 • 227 • SR • Roswell, Ga. • Blessed Trinity

- Has reached base in all 13 games this season and in 18 striaght dating back to last year
- Became the first Auburn player to homer in three straight games since 2018 last week
- Led the league in total bases (20) and slugging percentage (1.053) last week

CAREER STATISTICS

YEAR	AVG	GP-GS	AB	R	Н	2B	3B	HR	RBI	SB-A
2017	.282	52-38	163	22	46	11	0	1	29	1-4
2018	.268	53-47	164	26	44	9	0	2	34	3-6
2019	.290	63-62	252	35	73	14	1	8	36	2-2
2020	.350	13-13	40	13	14	5	0	3	13	0-1
TOTAL	.286	181-160	619	96	177	39	1	14	112	6-13

CAREER HIGHS

At Bats: 8, vs. Alabama (5/7/17) Runs: 3. vs. Longwood (2/17/18) Doubles: 2, three times HR: 2, vs. Ole Miss (4/19/19) RBI: 5, vs. Vanderbilt (5/6/18)

SEASON HIGHS

5, two times 2. three times 3, vs. Wright State (2/28) 1, five times 1, three times 3, vs. Alabama A&M (2/25)

47 • GARRETT FARQUHAR

5-11 • 185 • JR • Hoover, Ala. • Shelton State

- · Drove in a season high four runs in the series finale vs. UIC (2/16)
- Came off the bench and went 2-for-2 with three runs and a RBI vs. Wright State (2/29)

CAREER STATISTICS

YEAR	AVG	GP-GS	AB	R	н	2B	3B	HR	RBI	SB-A
2020	.333	9-6	24	12	8	1	0	0	8	1-1

SEASON HIGHS

RBI: 4. vs. UIC (2/16)

At Bats: 5. vs. UIC (2/16) Runs: 3, two times Hits: 2. two times Doubles: 1, vs. Alabama A&M (2/26)

13 • MASON GREER

IF

 C

ΙF

6-0 • 205 • FR • Colleyville, Texas • Colleyville

· Drove in his first career run game one of the DH vs. UIC (2/15) and recorded his first hit in the finale (2/16)

CAREER STATISTICS

YEAR	AVG	GP-GS	AB	R	Н	2B	3B	HR	RBI	SB-A
2020	.250	5-0	8	2	2	2	0	0	2	0-0

SEASON HIGHS

At Bats: 2. three times Runs: 1, two times Hits: 1 two times Doubles: 1 two times RBI: 1, two times

CHASE HALL

6-2 • 215 • R-SR • Roanoke, Ala. • Southern Union

CAREER STATISTICS

YEAR	AVG	GP-GS	AB	R	н	2B	3B	HR I	RBI	SB-A	
2019	.160	13-7	25	2	4	1	0	0	3	0-0	
2020	.000	2-0	0	0	0	0	0	0	1	0-0	
TOTAL	.160	15-7	25	2	4	1	0	0	4	0-0	

CAREER HIGHS	SEASON HIGHS
At Bats: 5, vs. Alabama A&M (2/19/19)	
Runs: 2, at Jacksonville State (4/23/19)	
Hits: 1, four times	
Doubles: 1, vs. Alabama A&M (2/19/19)	
DRI• 2 vs Δlahama Δ&M (2/19/19)	1 vs Δlahama Δ&M (2/25)

5 • KASON HOWELL OF

6-0 • 185 • SO • Argyle, Texas • Liberty Christian

- Returned to the lineup last Tuesday after leaving the season opener with a hamstring injury
- Started all three games over the weekend in CF

CAREER STATISTICS

YEAR	AVG	GP-GS	AB	R	Н	2B	3B	HR	RBI	SB-A
2019	.262	63-63	225	31	59	10	0	0	28	14-16
2020	.211	6-5	19	2	4	3	0	0	1	0-0
TOTAL	.258	69-68	244	33	63	13	0	0	29	14-16

CAREER HIGHS	SEASON HIGHS
At Bats: 6, at Mississippi State (3/24/19)	4, three times
Runs: 3, vs. Alabama A&M (2/19/19)	1, two times
Hits: 3, two times	1, four times
Doubles: 1, 13 times	1, three times
RBI: 3, vs. UTSA (3/9/19)	1, vs. Wright State (2/28)

28 • NATE LARUE

6-3 • 210 • FR • Mobile, Ala. • McGill-Toolen

- Recorded his first career hit in game one of the DH vs. UIC (2/15) and came off the bench to go 1-for-1 in the finale (2/16)
- Drove in his first run on a sac fly vs. Wright State (2/29)

CAREER STATISTICS

YEAR	AVG	GP-GS	AB	R	Н	2B	3B	HR	RBI	SB-A	
2020	.300	5-2	10	4	3	0	0	0	1	0-0	

SEASON HIGHS

At Bats: 5, vs. UIC (2/15 - G1) Runs: 2. vs. Alabama A&M (2/26) Hits: 1, three times RBI: 1, vs. Wright State (2/29)

10 • TYLER MILLER

6-2 • 193 • SO • Spanish Fort, Ala. • EMCC

- · Has started in three different positions DH, LF, RF
 - Hit a RBI triple in his first career at-bat

CARFER STATISTICS

YEAR	AVG	GP-GS	AB	R	Н	2B	3B	HR	RBI	SB-A
2020	.188	10-9	32	8	6	0	1	0	5	0-0

SEASON HIGHS

At Bats: 5, vs. UCF (2/22) Hits: 1. six times **RBI:** 2, vs. UIC (2/15 - G1)

19 • BRODY MOORE

6-0 • 185 • SO • Oneonta, Ala. • Oneonta

- · Is riding a career long six-game hitting streak and is 10-for-23 with six runs and four RBI during the span
- Matched a season and career high with two RBI vs. Wright State (2/29)

CAREER STATISTICS

RBI: 2. two times

ı	YEAR	AVG	GP-GS	AB	R	Н	2B	3B	HR	RBI	SB-A
ı	2019	.333	13-4	27	6	9	1	1	0	4	0-1
ı	2020	.359	12-9	39	9	14	1	0	0	7	4-4
ı	TOTAL	.348	25-13	66	15	23	2	1	0	11	4-5

CAREER HIGHS	SEASON HIGHS
At Bats: 5, vs. Alabama (5/5/19)	4, seven times
Runs: 2, four times	2, two times
Hits: 3, two times	3, vs. UCF (2/23)
Doubles: 1, two times	1, vs. UCF (2/23)

6 • MATT SCHEFFLER

2. two times

6-2 • 190 • SR • Kirkland, Wash, • Pierce

- Matched a career high with three hits vs. Oakland (2/19)
- Drove in a career high four runs in the series finale against Wright State (3/1)
- Has multiple hits in three straight games

CAREER STATISTICS

YEAR	AVG	GP-GS	AB	R	н	2B	3B	HR	RBI	SB-A
2019	.260	61-59	219	30	57	12	0	2	28	5-6
2020	.394	11-11	33	13	13	2	0	1	12	1-1
TOTAL	.278	72-70	252	43	70	14	0	3	40	6-7

CAREER HIGHS

SEASON HIGHS At Bats: 6, at Mississippi State (3/24/19) 4, five times Runs: 3. vs. Alabama A&M (2/25) 3. vs. Alabama A&M (2/25) Hits: 3, two times 3, vs. Oakland (2/19) Doubles: 1, 14 times 1, two times HR: 1. three times 1. vs. UCF (2/21) RBI: 4, vs. Wright State (3/1/20) 4, vs. Wright State (3/1)

34 • JOHN SAMUEL SHENKER IF

6-3 • 250 • R-SO • Albany, Ga. • Colquitt County

Drove in a pair of runs in the middle game vs. Wright State (2/29)

CAREER STATISTICS

YEAR	AVG	GP-GS	AB	R	н	2B	3B	HR	RBI	SB-A
2020	.250	9-6	20	5	5	1	0	0	4	0-0

SEASON HIGHS

At Bats: 5, vs. Wright State (2/29) Runs: 2, vs. UIC (2/16) Hits: 2, vs. UIC (2/16) Doubles: 1. vs. UIC (2/15 - G1) RBI: 2, vs. Wright State (2/29)

16 • AUSTIN TURNER

5-11 • 170 • FR • Buford, Ga. • Buford

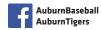
- Recorded his first career hit and RBI vs. Oakland (2/19)
- Made his first career start in CF vs. UCF (2/22)

CAREER STATISTICS

YEAR AVG GP-GS AB R H 2B 3B HR RBI SB-A 2020 .143 8-1 7 1 1 0

SEASON HIGHS

At Bats: 3, vs. UCF (2/22) Runs: 1, vs. Oakland (2/19) Hits: 1. vs. Oakland (2/19) RBI: 1, vs. Oakland (2/19)





1 • JUDD WARD

OF

6-1 • 195 • JR • Russellville, Ala. • Russellville

- · Became the first Auburn player to hit for the cycle since Clete Thomas in 2005 vs. UIC (2/15 - G1)
- Went 4-for-4 with two doubles, a home run and seven RBI vs. AAMU (2/26)
- Is the first Auburn player with multiple four-hit games in a span of 10 games since Jonah Todd in 2017

CAREER STATISTICS

YEAR	AVG	GP-GS	AB	R	н	2B	3B	HR	RBI	SB-A	
2018	.250	37-21	84	9	21	2	1	0	8	0-2	
2019	.272	66-65	257	42	70	12	2	5	34	5-7	
2020	.340	13-13	53	14	18	5	1	2	15	1-2	
TOTAL	.277	116-99	394	65	109	19	4	7	57	6-11	

CARFER HIGHS At Bats: 7. vs. Arkansas (4/5/19)

Runs: 4, vs. UIC (2/15/20 - G1) Hits: 4, two times Doubles: 2, two times 2, vs. Alabama A&M (2/26) HR: 1, seven times 7, vs. Alabama A&M (2/26) RBI: 7. vs. Alabama A&M (2/26)

41 • STEVEN WILLIAMS

0F

SEASON HIGHS

6. vs. UIC (2/15 - G1)

4, vs. UIC (2/15 - G1)

4, two times

1, two times

6-3 • 216 • JR • Albany, Ga. • Deerfield-Windsor

- · Has reached base in 17 straight games dating back to last season
- · Left the middle game vs. Wright State (2/29) after hitting a double in the bottom of the first

CAREER STATISTICS

YEAR	AVG	GP-GS	AB	R	н	2B	3B	HR	RBI	SB-A	
2018	.291	65-65	244	54	71	10	1	12	51	1-1	
2019	.247	65-64	235	40	58	8	2	9	36	3-3	
2020	.368	8-7	19	4	7	3	0	0	7	0-0	
TOTAL	.273	138-136	498	98	136	21	3	21	94	4-4	

CAREER HIGHS

At Bats: 6. two times Runs: 4, three times Hits: 4, four times

Doubles: 2, vs. BYU (G1 - 3/3/18) HR: 1, 21 times **RBI:** 7, vs. Longwood (2/17/18)

SEASON HIGHS

4. vs. UIC (2/15 - G1) 2, vs. UIC (2/15 - G1) 2, vs. UIC (2/14) 1, three times

2. two times

ΙF

4 • RANKIN WOLEY

6-0 • 210 • SR • Atlanta, Ga. • Chattahoochee Valley

- Named Preseason Second Team All-SEC at first base
- · Ranks T2nd in the league in hits
- Has multiple hits in three straight games and five RBI during the span

CAREER STATISTICS

YEAR	AVG	GP-GS	AB	R	н	2B	3B	HR	RBI	SB-A
2019	.277	64-64	256	36	71	17	1	3	45	2-2
2020	.396	13-13	53	10	21	6	0	1	13	0-0
TOTAL	.298	77-77	309	46	92	23	1	4	58	2-2

CAREER HIGHS At Bats: 7, vs. Arkansas (4/5/19) Runs: 3. vs. Wright State (2/29/20) Hits: 4, vs. UIC (2/15/20 - G1) Doubles: 2, four times

HR: 1, four times RBI: 4. vs. Oakland (2/19)

SEASON HIGHS

6, vs. Oakland (2/19) 3 vs Wright State (2/29) 4, vs. UIC (2/15 - G1) 2, two times 1, vs. Wright State (2/28) 4, vs. Oakland (2/19)

PITCHER PROFILES

38 • DREW BAKER

6-2 • 185 • SO • Montgomery, Ala. • Chipola

- Tied for the team lead with five relief appearances
- Struck out the side in the sixth inning vs. UCF (2/23)

CAREER STATISTICS

YEAR ERA W-L G/S IP H R ER BB K 2020 11.57 0-0 5/0 4.2 10 6 6

SEASON HIGHS

Innings: 1.0, four times Hits: 3, vs. Alabama A&M (2/26) Runs: 2, three times Earned Runs: 2, three times Strikeouts: 3. vs. UCF (2/23) Walks: 1, four times Pitches: 28, vs. UCF (2/23)

18 • MASON BARNETT

RHP

6-1 • 205 • FR • Cartersville, Ga. • Cartersville

- · Has struck out two batters in all four appearances
- Leads the team with four games finished

CAREER STATISTICS

ERA W-L G/S ВВ 2020 6.75 0-0 4/0 4.0 4 3 3

SEASON HIGHS

Innings: 1.0, four times Hits: 4, vs. UIC (2/15 - G2) Runs: 3, vs. UIC (2/15 - G2) Earned Runs: 3. vs. UIC (2/15 - G2) Strikeouts: 2, four times Walks: 1, three times Pitches: 32. vs. UIC (2/15 - G2)

21 • TRACE BRIGHT

RHP

6-4 • 185 • FR • Montgomery, Ala. • Trinity

- Earned the win in his Auburn debut vs. Oakland (2/19)
- Has struck out six batters in both starts

CAREER STATISTICS

YEAR ERA W-L G/S IP H R ER2020 5.87 1-0 2/2 7.2 5 5 5 BB BAA 4 12

SEASON HIGHS Innings: 4.2, vs. Alabama A&M (2/26) Hits: 3, vs. Alabama A&M (2/26)

Runs: 4. vs. Alabama A&M (2/26) Earned Runs: 4. vs. Alabama A&M (2/26)

Strikeouts: 6, two times

Walks: 3, vs. Alabama A&M (2/26) Pitches: 80, vs. Alabama A&M (2/26)

40 • B. BURKHALTER RHP

6-0 • 185 • FR • Dothan, Ala. • Northview

• Pitched 1.1 scoreless inning with a pair of strikeouts vs. AAMU (2/26)

CAREER STATISTICS

YEAR ERA W-L G/S IP H R ER BB K BAA 2020 2.70 0-0 3/0 3.1 5 1 1

SEASON HIGHS

Innings: 1.1, vs. Alabama A&M (2/26) Hits: 3, vs. UCF (2/23)

Runs: 1, vs. UCF (2/23) Earned Runs: 1, vs. UCF (2/23) Strikeouts: 2, vs. Alabama A&M (2/26)

Walks: 1. three times

Pitches: 23, vs. Alabama A&M (2/26)

32 • TANNER BURNS

6-0 • 215 • JR • Decatur, Ala. • Decatur

- · Struck out a season high eight batters and earned his second win in the opener vs. Wright State (2/28)
- Named preseason All-SEC and a preseason All-American by Baseball America, Collegiate Baseball, D1 Baseball and Perfect Game

CAREER STATISTICS

YEAR	ERA	W-L G/S	IP	н	R	ER	BB	K	BAA
2018	3.01	7-4 17/17	86.2	73	41	29	37	77	.225
2019	2.82	4-4 16/15	79.2	65	35	25	23	101	.218
2020	3.52	2-1 3/3	15.1	14	8	6	4	22	.241
TOTAL	2.97	13-9 36/35	181.2 1	52	84	60	64	200	.223

CAREER HIGHS

SEASON HIGHS Innings: 9.0. vs. Cincinnati (3/1/19) 5.1. vs. UCF (2/21) Hits: 7, three times 6, vs. UCF (2/21) Runs: 5, three times 3, two times Earned Runs: 4, two times 3, vs. UIC (2/14) Strikeouts: 15, vs. Cincinnati (3/1/19) 8, vs. Wright State (2/28) Walks: 4. three times 2, vs. Wright State (2/28) Pitches: 115, at South Carolina (3/29/19) 101, vs. Wright State (2/28)

43 • RICHARD FITTS

RHP

6-23 • 185 • FR • Helena, Ala. • Helena

- Picked up his first win as a starting pitcher in game two of the DH vs. UIC (2/15)
- Retired all seven batters he faced in the finale vs. Wright State (3/1)

CAREER STATISTICS

YEAR	ERA	W-L	G/S	IP	н	R	ER	BB	K	BAA	
2019	5.31	5-3	21/5	62.2	78	37	37	17	47	.305	
2020	2.89	1-0	4/1	9.1	7	3	3	4	11	.212	
TOTAL	5.00	6-3	25/6	72.0	85	40	40	21	58	.294	
CAREE	R HIG	HS							SEA	ASON H	IGHS

Innings: 6.1, vs. UNA (5/14/19) 5.0, vs. UIC (2/15 - G2) Hits: 7. three times 4, vs. UCF (2/22) Runs: 6. at North Carolina (6/10/19) 3. vs. UCF (2/22) Earned Runs: 6, at North Carolina (6/10/19) 3, vs. UCF (2/22) Strikeouts: 8, vs. UNA (5/14/19) 7, vs. UIC (2/15 - G2) Walks: 3 three times 3 vs IIIC (2/15 - G2) Pitches: 93. at North Carolina (6/10/19) 85. vs. UIC (2/15 - G2)

18 • BROOKS FULLER LHP

6-2 • 215 • SO • Auburn, Ala. • Auburn

• Earned the win in his first start of the season against AAMU (2/25) - 4.0 IP, 5 H, 0 R, 0 BB, 3 K

2019 4.50 2-2 20/8 44.0 39 30 22 35 36 .239

IP H R ER BB K BAA

60. vs. AAMU (2/25)

LHP

CAREER STATISTICS YEAR ERA W-L G/S

2020 0.00	1-0	2/1 6.0	7	0	0	0	6	.304	
TOTAL 3.96	3-2 22	/9 50.0	46	30	22	35	42	.247	
CAREER HIGH	IS						SE	ASON H	HIGHS
Innings: 6.0, a	at Texas	A&M (4/	13/19)		4.0	, vs. /	AAMU ((2/25)
Hits: 5, two ti	mes					5	, vs. /	AAMU ((2/25)
Runs: 4, two t	imes						٥, ١	/s. UIC	(2/16)
Earned Runs:	4, vs. No	rth Alab	ama (5/14/	19)		٥, ١	/s. UIC	(2/16)
Strikeouts: 6,	vs. Ole N	liss (4/2	0/19)					3, two	times
Walks: 4, at 9	outh Ca	rolina (3/	30/19	3)				0, two	times

23 • PEYTON GLAVINE

5-11 • 180 • JR • Alpharetta, Ga. • Blessed Trinity

• Didn't allow a run in six of his nine appearances in 2019

CARFER STATISTICS

Pitches: 93 at Texas A&M (4/13/19)

YEAR	ERA	W-L	G/S	ΙP	Н	R	ER	ВВ	К	BAA
2018	27.00	0-0	5/0	3.0	10	9	9	2	5	.526
2019	5.62	1-0	9/0	8.0	10	5	5	8	12	.294
ΤΠΤΔΙ	11 45	1-∩	14/N	11 N	20	14	14	10	17	377

CAREER HIGHS SEASON HIGHS Innings: 1.2. two times Hits: 5, vs. Northeastern (3/10/18) Runs: 6, vs. Northeastern (3/10/18) Earned Runs: 6. vs. Northeastern (3/10/18) Strikeouts: 3, vs. Longwood (2/17/18) Pitches: 34, at Mississippi State (3/23/19)





20 • CODY GREENHILL RHP

6-4 • 216 • JR • Russellville, Ala. • Russellville

- Ranks sixth in program history with 19 career saves
- Hasn't allowed a run in 10.2 IP to start the season
- Named preseason All-SEC and a preseason All-American by NCBWA
- Also made the NCBWA Stopper of the Year Award watch list for the second straight season

CAREER STATISTICS

YEAR	ERA	W-L	G/S	IP	н	R	ER	BB	K	BAA	
2018	2.30	6-3	21/0	58.2	53	17	15	19	55	.242	
2019	3.45	2-3	28/0	57.1	53	27	22	18	44	.243	
2020	0.00	0-0	3/0	10.2	5	0	0	1	14	.143	
TOTAL	2.63	8-6	52/0	126.2	111	44	37	38	113	.235	

CAREER HIGHS SEASON HIGHS Innings: 5.1, at LSU (5/18/19) 4.0. vs. UIC (2/14) 3, vs. UCF (2/23) Hits: 7, at Mississippi State (3/24/19) Runs: 5, at Mississippi State (3/24/19) 0, three times Earned Runs: 5, at Mississippi State (3/24/19) 0, three times Strikeouts: 6, vs. Illinois-Chicago (2/14/20) 6, vs. UIC (2/14) 1, vs. UIC (2/14) Walks: 3. three times Pitches: 90, at LSU (5/18/19) 60, vs. UIC (2/14)

8 • BAILEY HORN LHP

6-2 • 212 • R-JR • West, Texas • McLennan

- Contributed to his second shutout of the season in the series finale vs. Wright State (3/1)
- · Matched a career high with seven strikeouts

CAREER STATISTICS

YEAR	ERA	W-L	G/S	ΙP	Н	R	ER	BB	K	BAA	
2019	5.97	4-2	18/5	37.2	34	28	25	20	31	.238	
2020	3.18	2-1	3/3	11.1	13	4	4	5	16	.289	
TOTAL	5.33	6-3	21/8	49.0	47	32	29	25	47	.250	

CAREER HIGHS SEASON HIGHS 5.0, vs. Wright State (3/1) Innings: 6.0, at Georgia Tech (6/2/19) Hits: 6, two times 6, two times Runs: 4. five times 4. vs. UCF (2/23) Earned Runs: 4, three times 4, vs. UCF (2/23) Strikeouts: 7, two times 7, two times Walks: 6 at North Carolina (6/9/19) 2 two times Pitches: 89, vs. Wright State (3/1/20) 89, vs. Wright State (3/1)

26 • HAYDEN MULLINS LHP

6-0 • 185 • FR • Gallatin, Tenn. • Hendersonville

- Struck out four batters in the finale vs. UCF (2/23)
- · Turned in a pair of scoreless relief efforts last week

CAREER STATISTICS YEAR ERA W-L G/S

YEAR	ERA	W-L	G/S	ΙP	Н	R	ER	BB	K	BAA
2020	5.79	1-0	4/0	4.2	3	3	3	3	8	.188

SEASON HIGHS

Innings: 1.2, vs. UCF (2/23) Hits: 2, vs. UCF (2/23) Runs: 3, vs. UCF (2/23) Earned Runs: 3, vs. UCF (2/23) Strikeouts: 4, vs. UCF (2/23) Walks: 2, vs. Wright State (3/1) Pitches: 38, vs. UCF (2/23)

44 • JACK OWEN LHP

6-2 • 174 • JR • Aliso Viejo, Calif. • JSerra Catholic

- Earned his second win of the season in the middle game vs. Wright State (2/29)
- Was selected by the St. Louis Cardinals in the 21st round of the 2019 MLB Draft

CAREER STATISTICS

YEAR	ERA	W-L	G/S	IP	Н	R	ER	BB	K	BAA	
2018	5.97	2-2	14/7	34.2	43	24	23	16	35	.312	
2019	2.75	4-2	14/10	68.2	64	22	21	14	59	.247	
2020	3.60	2-1	3/3	15.0	13	8	6	4	19	.220	
TOTAL	3.80	8-53	31/20	118.1	120	54	50	34	113	.263	

 CAREER HIGHS
 SEASON HIGHS

 Innings: 9.0, vs. UTSA (3/9/19)
 5.0, two times

 Hits: 9, two times
 9, vs. Wright State (2/29)

 Runs: 6, two times
 4, vs. Wright State (2/29)

 Earned Runs: 6, two times
 3, vs. Wright State (2/29)

 Strikeouts: 10, vs. Cincinnati (3/2/19)
 8, vs. UIC (2/15 - G1)

 Walks: 3, four times
 3, vs. UIC (2/15 - G1)

91, vs. Wright State (2/29)

46 • J. REYNOLDS

 RHP

6-5 • 185 • SO • Opelika, Ala. • Shelton State

• Struck out the side in the 9th vs. Wright State (2/29)

CAREER STATISTICS

 YEAR
 ERA
 W-L
 G/S
 IP
 H
 R
 ER
 BB
 K
 BAA

 2020
 3.00
 0-0
 3/0
 3.0
 3
 1
 1
 2
 3
 .273

SEASON HIGHS

Innings: 1.0, three times
Hits: 2, vs. UCF (2/23)
Runs: 1, vs. UCF (2/23)
Earned Runs: 1, vs. UCF (2/23)
Strikeouts: 3, vs. Wright State (3/1)
Walks: 2, vs. UIC (2/15)
Pitches: 26, vs. UCF (2/23)

29 • CARSON SKIPPER LHP

6-3 • 210 • SO • Trussville, Ala. • Hewitt-Trussville

- Tied for the team lead with five relief appearances
- Hasn't allowed a run in 6.1 IP to start the season
- · Has turned in a perfect frame in two of his five apps

CAREER STATISTICS

YEAR ER	A W-L	G/S	IP	н	R	ER	BB	K	BAA
2019 7.4	6 3-3	17/8	35.0	45	33	29	23	38	.306
2020 0.0	0-0	5/0	6.1	3	0	0	1	9	.150
TOTAL 6.	31 3-3	22/8	41.1	48	33	29	24	47	.287

CAREER HIGHS	SEASON HIGHS
Innings: 4.2, vs. UTSA (3/9/19)	2.0, vs. Oakland (2/19)
Hits: 5, four times	2, vs. Oakland (2/19)
Runs: 5, two times	0, four times
Earned Runs: 5, vs. Arkansas (4/5/19)	0, four times
Strikeouts: 8, vs. Alabama A&M (2/19/19)	2, four times
Walks: 4, at Georgia Tech (4/16/19)	1, vs. Wright State (2/28)
Pitches: 78, vs. Arkansas (4/5/19)	28, vs. Oakland (2/19)

27 • SEB THOMAS RHP

6-5 • 250 • FR • Brookhaven, Ga. • Marist

- · Tied for the team lead with five relief appearances
- · Turned in two perfect relief efforts last week
- Is holding opponents to a team low .133 average

CAREER STATISTICS

YEAR	ERA	W-L	G/S	ΙP	н	R	ER	BB	K	BAA
2020	1.93	0-0	5/0	4.2	2	1	1	1	6	.133

SEASON HIGHS

Innings: 1.0, four times Hits: 2, vs. UCF (2/22) Runs: 1, vs. UCF (2/22) Earned Runs: 1, vs. UCF (2/22) Strikeouts: 2, two times Walks: 1, vs. UIC (2/15 - G1) Pitches: 14, vs. UIC (2/15 - G1)

22 • GARRETT WADE LHP

6-2 • 205 • SO • Hartselle, Ala. • Hartselle

- Turned in a 2.89 ERA in eight relief appearances in 2019
- Hasn't allowed a run in four appearances this year

CAREER STATISTICS

Pitches: 91. at South Alabama (3/12/19)

YEAR	ERA	W-L	G/S	IP	н	R	ER	BB	K	BAA
2019	4.86	3-0	15/7	33.1	33	23	18	27	41	.260
2020	0.00	0-0	4/0	4.0	1	0	0	4	5	.100
TOTAL	4.34	3-0	19/7	37.1	34	23	18	31	46	.248

 CAREER HIGHS
 SEASON HIGHS

 Innings: 5.0, two times
 1.0, four times

 Hits: 6, vs. Jacksonville State (4/9/19)
 1, vs. UCF (2/23)

 Runs: 5, vs. Jacksonville State (4/9/19)
 0, two times

 Earned Runs: 5, vs. Jacksonville State (4/9/19)
 0, two times

 Strikeouts: 8, two times
 2, vs. UCF (2/23)

 Walks: 5, vs. Alabama (3/26/19)
 2, vs. Oakland (2/19)

20, vs. Wright State (2/29)

37 • RYAN WATSON

6-5 • 215 • JR • Auburn, Ala. • Auburn

 Turned in a 3.52 ERA in four relief appearances during the postseason in 2019

RHP

 Didn't allow an earned run in a career high 8.0 IP until the series finale vs. UCF (2/23)

CARE	CAREER STATISTICS														
YEAR	ERA	W-L	G/S	IP	н	R	ER	BB	K	BAA					
2017	5.17	1-1	22/2	31.1	39	21	18	11	22	.298					
2018	4.76	0-0	7/2	11.1	13	6	6	5	9	.310					
2019	4.87	1-1	24/1	40.2	44	24	22	18	41	.284					
2020	1.80	0-0	4/0	5.0	4	1	1	0	5	.222					
TOTAL	4.79	2-2	57/5	88.1	100	52	47	34	77	.289					

CAREER MICHE	CE45041115115
CAREER HIGHS	SEASON HIGHS
Innings: 3.1, four times	2.0, vs. UIC (2/15 - G1)
Hits: 5, two times	3, vs. UIC (2/15 - G1)
Runs: 5, at Mississippi State (3/23/19)	1, vs. UCF (2/23)
Earned Runs: 5, at Mississippi State (3/23/19)	1, vs. UCF (2/23)
Strikeouts: 5, two times	2, vs. UIC (2/15 - G1)
Walks: 3, two times	0, four times
Pitches: 60. vs. Memphis (3/14/18)	37. vs. UIC (2/15 - G1)

AUBURN IN THE NATIONAL AND SEC RANKINGS

(As of Mar. 5)

TEAM

9 RYAN BLISS

Hits

	TOTAL	NCAA	SEC
Sac flies	14	1	1
Hits	149	4	1
Shutouts	3	4	2
Doubles	37	6	1
Scoring	9.4	7	2
Runs	122	8	3
K/9.0 IP	12.3	8	2
Batting average	.330	10	2
Slugging percentage	.498	15	3
On-base percentage	.420	19	4
K/BB ratio	3.65	21	5
Walks	68	25	6

TOTAL

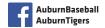
23

NCAA

6

SEC

Runs Total bases Doubles RBI	17 37 6 17	12 16 22 23	4 4 3 4
24 CONOR DAVIS Sac flies	TOTAL	NCAA 9	SEC 1
1 JUDD WARD Sac flies	TOTAL	NCAA 9	SEC 1
4 RANKIN WOLEY Hits Doubles	TOTAL 21 6	NCAA 20 22	SEC 2 3



Pitches: 102, vs. LSU (5/23/19)



					@/	٩U	BU	RN	BA	SEB	ALL	A
3/9	UTSA (W, 8-3)	-	-	0.1	2	1	1	0	1	0	5.40	9
3/17	#21 TENNESSEE (W, 5-3)	-	-	0.1			0	0	0		5.14	7
3/19 3/23	at UAB (W, 13-5) at #4 Mississippi State (L, 2-15)	-	-	1.1 1.0		0	0	2 0	2 1		4.32 6.75	31 22
3/26	vs. Alabama (L, 3-6)	-	-	3.2		0	0	1	1		4.85	65
3/31 4/6	at South Carolina (W, 7-5) *#9 ARKANSAS (L, 0-8)	W	-	5.0 4.1		0 5	0 5	2	2		3.50 4.84	64 74
4/14	*at #12 Texas A&M (L, 1-4)	L	-	3.0		3	3	0	2		5.33	56
4/18	#17 OLE MISS (W, 7-4)	W	-	4.1 2.1		0	0 4	0	4	0 1	4.55	57
4/26 5/5	*at #4 Vanderbilt (L, 2-5) *ALABAMA (W, 17-7)	L -	-	3.2		3	3	1 0	3	1	5.34 5.55	77 64
5/11	*#7 GEORGIA (L, 8-10)	-	-	0.0		3	3	0	0		6.31	13
5/14 5/22	NORTH ALABAMA (W, 8-7) vs. #2 Vanderbilt (L, 1-11)	-	-	6.1 4.0		1	1 3	2	8 5	0 1	5.57 5.67	82 75
6/1	at #3 Georgia Tech (W, 6-5)	W	-	6.0	4	0	0	0	4	0	5.02	84
6/10 6/16	at #14 North Carolina (W, 14-7) vs. #6 Mississippi State (L, 4-5)		-	5.1 2.0	7 1	6 1	6 1	3	4	_	5.49 5.46	93 20
6/19	vs. #7 Louisville (L, 3-5)	-	-	3.1		1	1	1	2		5.31	48
2020 -	SOPHOMORE YEAR											
<u>Date</u> 2/15	Opp (Res.) *ILLINOIS-CHICAGO (W, 7-3)	DEC	•	<u>IP</u> 5.0	<u>Н</u> 2	<u>R</u> 0	<u>ER</u> 0	<u>BBS</u>	<u>7</u>	<u> 1R</u> 0	0.00	<u>NP</u> 85
2/13	UCF (L, 3-7)	-	-	1.0	4	3	3	1	1	0	4.50	24
2/25	ALABAMA A&M (W, 10-0)	-	-	1.0	1	0	0	0	0	0	3.86	13
3/1	WRIGHT STATE (W, 6-0)	-	-	2.1	0	0	0	0	3	0	2.89	32
*-Star	BROOKS FULLE ter	R'S C	ARI	ER /	APP	EA	RAN	ICES				
	FRESHMAN YEAR Opp (Res.)	DEC	Or	i IP	Ц	D	ΕD	DD	SU.	μп	ERA	NP
2/16	GEORGIA SOUTHERN (L, 5-7)	-	- -	1.0		1	1	1	0		9.00	21
2/20 3/2	*ALABAMA A&M (W, 10-2) CINCINNATI (W, 9-5)	-	-	3.0 1.2		2	0	2	3 1		2.25 1.59	46 14
3/2	UT MARTIN (W, 9-5)	-	-	2.2		3	0	3	0		1.08	42
3/9	UTSA (W, 8-3)	-	-	1.0		0	0	1	0		0.96	17
3/16 3/23	#21 TENNESSEE (W, 5-2) at #4 Mississippi State (L, 2-15)	W -	-	3.2		1	1 1	2	3		1.38 1.62	63 67
3/30	*at South Carolina (L, 0-4)	L	-	5.0	3	2	2	4	4	1	2.08	88
4/5 4/9	*#9 ARKANSAS (L, 6-9) JACKSONVILLE STATE (L, 6-11)	-	-	3.1 0.0		3	2	4	4	_	2.52 2.88	76 15
4/13	*at #12 Texas A&M (W, 7-0)	W		6.0	_	0	0	3	4	_	2.32	93
4/20	*#17 OLE MISS (W, 6-5)	-	-	4.2		3	3	2	6	2	2.78	79
4/26 5/4	*at #4 Vanderbilt (L, 5-9) *ALABAMA (L, 6-7)	L -	-	1.2 3.0		4	2	2	1 3		3.13 3.35	37 61
5/11	#7 GEORGIA (L, 8-10)	-	-	0.2		0	0	0	1		3.29	4
5/14 5/17	*NORTH ALABAMA (W, 8-7) at #20 LSU (L, 1-5)	-	-	1.1 1.0	3 1	4	4	3 1	1 1		4.04 4.15	36 16
5/18	at #20 LSU (W, 5-4)	-	-	0.1	0	0	0	0	0	0	4.12	3
5/22 5/23	vs. #2 Vanderbilt (L, 1-11) vs. #17 LSU (L, 3-4)	-	-	0.1	2	2	2	0	1 0	0	4.50 4.50	17 2
				0.0	U	U	U	U	U	U	4.50	2
	SOPHOMORE YEAR Opp (Res.)	DEC	QS	ΙP	Н	R	ER	BBS	iO 1	НR	ERA	NP
2/16	ILLINOIS-CHICAGO (W, 14-0)				2	0	0	0	3	0	0.00	34
2/25	*ALABAMA A&M (W, 10-0)	VV	-	4.0	5	0	0	0	3	0	0.00	60
2018 -	PEYTON GLAVII FRESHMAN YEAR	NE'S (AR	EER	APF	PEA	RAI	NCES	5			
Date		DEC								HR		NP 15
2/17 2/23	LONGWOOD (W, 25-1) BRYANT (W, 15-7)	-	-	1.0 1.0		0	0	0 1	3 1		0.00	15 26
3/3	BYU (W, 9-5)	-	-	0.2	4	3	3	0	0	0	10.12	18
3/10 3/25	NORTHEASTERN (W, 14-8) at #8 Kentucky (L, 13-3)	-	-	0.0		6 0	6 0	1 0	0 1		30.38 27.00	19 9
	SOPHOMORE YEAR											
	Opp (Res.)	DEC	QS	ΙP	Н	R	ER	BBS	0 H	HR	ERA	NP
2/16	GEORGIA SOUTHERN (L, 5-7)	-	-	0.2	0	0	0	0	1	0	0.00	11
2/20 3/9	ALABAMA A&M (W, 10-2) UTSA (W, 8-3)	-	-	1.0 1.0	3	0	0	2 0	2	0 0	0.00 0.00	35 12
3/17	#21 TENNESSEE (W, 5-3)	-	-	0.1	0	0	0	1	0	0	0.00	8
3/19 3/23	at UAB (W, 13-5) at #4 Mississippi State (L, 2-15)	-	-	1.0 1.2	0	0	0 1	0 1	2	0	0.00 1.59	14 34
4/23	at #4 Mississippi State (L, 2-15) at Jacksonville State (W, 14-2)		-	1.2	1	0	0	1	2	0	1.23	34 29
4/26	at #4 Vanderbilt (L, 2-5)	-		0.0	1	1	1	2	0	0	2.45	18
5/22			-	0.2	2	3	3	1	1	0	5.62	22
<u> 2018</u> -	<u>CODY GREENHI</u> FRESHMAN YEAR	LL'S C	AR	EER	APF	ΈA	RAI	VCES	<u> </u>			
Date	Opp (Res.)	DEC						BBS			ERA	NP 22
2/16 2/20	LONGWOOD (W, 6-0) GEORGIA STATE (W, 3-2)	W		1.0 3.1	1 0	0	0	1 3	0 4	0 0	0.00 0.00	23 66
2/24	BRYANT (W, 13-4)	-	-	2.0	3	0	0	0	4	0	0.00	39
2/27 3/3	at #15 South Alabama (W, 7-6) BYU (W, 9-5)	-	-	2.0 3.1	2 5	0	0 1	1 1	1	0	0.00 0.77	26 48
3/6	at UAB (W, 11-8)	-	-	2.0	0	0	0	0	3	0	0.66	20
3/10	NORTHEASTERN (L, 2-1)	-	-	4.2	1	0	0	1	4	0	0.49	59

DREW BAKET'S CAREER APPEARANCES													
2020 - SOPHEIOMORE YEAR 2719	PITCHING CAREERS												
DEC OS IP H R ER BS SO HR FA NA NA NA NA NA NA NA													
2/19 DAKLAND (W, 17-0) 1.0 2 0 0 1 2 0 0.00 0 0 0 0 0 0 0	Date	Opp (Res.)											
UF (I. 2-12) 1/26 ALABAMA ASM (W, 12-6) 1/27 WRIGHT STATE (W, 20-6) 1/28 WRIGHT STATE (W, 20-6) 1/29 WRIGHT STATE (W, 20-6) 1/29 WRIGHT STATE (W, 20-6) 1/20 WRIGHT STATE (W, 20-6) 1/20 WRIGHT STATE (W, 20-6) 1/20 WRIGHT STATE (W, 20-6) 1/21 WRIGHT STATE (W, 6-0) 1/21 WRIGHT STATE (W, 6-0) 1/21 WRIGHT STATE (W, 6-0) 1/22 ALABAMA ASM (W, 10-0) 1/23 WRIGHT STATE (W, 6-0) 1/24 WRIGHT STATE (W, 6-0) 1/25 ALABAMA ASM (W, 10-0) 1/26 WRIGHT STATE (W, 6-0) 1/27 WRIGHT STATE (W, 6-0) 1/28 WRIGHT STATE (W, 6-0) 1/29 WRIGHT STATE (W, 6-0) 1/20 WRIGHT STATE (W, 6-0) 1/20 WRIGHT STATE (W, 6-0) 1/20 WRIGHT STATE (W, 6-0) 1/21 WRIGHT STATE (W, 6-0) 1/21 WRIGHT STATE (W, 6-0) 1/22 WRIGHT STATE (W, 6-0) 1/23 WRIGHT STATE (W, 6-0) 1/24 WRIGHT STATE (W, 6-0) 1/25 WRIGHT STATE (W, 6-0) 1/26 WRIGHT STATE (W, 6-0) 1/27 WRIGHT STATE (W, 6-0) 1/27 WRIGHT STATE (W, 6-0) 1/28 WRIGHT STATE (W, 6-0) 1/29 WRIGHT STATE (W, 6-0) 1/20	,		-						-	_			15 25
ALABAMA A6M (M, 12-6) 0, 2 3 2 2 1 1 1 0 9, 822 2 2/29 WRIGHT STATE (W, 20-6) 10 2 3 2 2 2 1 1 1 0 9, 822 2 2/29 WRIGHT STATE (W, 20-6) 10 2 3 2 1 2 0 1 1.5 0 9, 822 2 2/29 SALABAMA YEAR DATE:			-	-									28
MASON BARNETT'S CAREER APPEARANCES Date	,	ALABAMA A&M (W, 12-6)	-	-							_		22
2020 - FRESHMAN YEAR 2719	2/29	WRIGHT STATE (W, 20-6)	-	-	1.0	2	2	2	1	2	0	11.57	27
DEC S P H RER BB S HR ERA ERA ERA CRA CR		MASON BARNE	TT'S	CAR	EER	API	PEA	RA	NCE:	s			
LLINDIDS-CHICAGO (W, 7-3) - - 1.0													
2/19 OAKLAND (W, 17-1)			DEC										<u>NP</u> 32
### STATE STATE (W, 6-0) 1.0 0 0 0 1 2 0 0 0 0 0 0 0 0 0		, , -,	_	_									10
STATE **STAT	2/25		-	-									17
**Starter 2020 - FRESHMAN YEAR DEC OS IP H R ER BB SO HR ERA N CANADO (W, 17-1) W - 3.0 2 1 1 6 1 3.00 5 5 5 5 5 5 5 5 5	3/1	WRIGHT STATE (W, 6-0)	-	-	1.0	0	0	0	1	2	0	6.75	21
DEC OB NE NE NE NE NE NE NE N		TRACE BRIGHT	r's c	ARE	ER A	PPI	EAR	AN	CES				
Dec Opp Res Dec Os P H R R B SO HR Res No So So So So So So So													
**PAKLAND (W, 17-1)			DEC	. 0	S IP	Н	R	FR	BB	รถ	HR	FRA	NP
BLAKE BURKHALTER'S CAREER APPEAR Date Opp (Res.) DEC OS IP H RE RE RE RE RE RE RE													59
DEC OS OS OS OS OS OS OS O	2/26	*ALABAMA A&M (W, 12-6)	-	-	4.2	3	4	4	3	6	0	5.87	80
Date Opp (Res.) OEC OS IP H R ER BB SO HR ERA N N N N N N N N N		BLAKE BURKHAL	TER'	<u>s c</u>	REE	R A	PPE	AR	<u>AN</u> C	ES			
2/15 ILLINOIS-CHICAGO (W, 7-3) 1.0			D=-				_		-			ED.	NIE
TANNER BURNS' CAREER APPEARANCES **STAITET **STAITET **DIRE DUPR (RS.) **DEC OS IP H RE RE BBSO HR ERA **TONGWOOD (W, 3-0) **JA 1 1 1 0 0 0 4 50 0 0 0 0 0 0 0 0 0 0 0 0 0 0			DΕC	. Q:									<u>NP</u> 14
Starter **Starter* **Z018 **LONGWOOD (W, 3-0)	,		-	-						-	_		20
**Starter* 2018 - FRESHMAN YEAR 2018 - PRESHMAN YEAR 2018 - PRESHMAN YEAR 2018 - PRESHMAN YEAR 2018 - PRESHMAN YEAR 2018 - LONGWOOD (W, 3-0) 2018 - LONGWOOD (W, 3-0) 2024 - BRYANT (W, 3-1) 373 - BRYU (W, 9-5) 373 - BRYU (W, 9-5) 374 - V, 7.0 - 2 - 1 - 1 - 2 - 8 - 0 - 0.00 - 6 - 7 - 7 - 7 - 7 - 7 - 7 - 7 - 7 - 7	2/26	ALABAMA A&M (W, 12-6)	-	-	1.1	1	0	0	1	2	0	2.70	23
**Starter* 2018 - FRESHMAN YEAR 2018 - PRESHMAN YEAR 2018 - PRESHMAN YEAR 2018 - PRESHMAN YEAR 2018 - PRESHMAN YEAR 2018 - REA ** 2018 - LONGWOOD (W, 3-0)		TANNER RIIDA	אכי ר	ΔRF	FRΔ	PPI	FΔE	ΔΝ	res				
Date Opp (Res.)	*-Star												
2/18 *LONGWOOD (W, 3-0)			DE6	0.5			_					-D.4	
2/24 *BRYANT (W, 3-1)				-									<u>NP</u> 64
3/10 *NORTHEASTERN (L, 2-1)									2				96
3/18 *#6 TEXAS AGM (L, 5-1)										•			79
3/25 **at #8 Kentucky (L, 13-3)		* * *											84 84
4/1 *#24 MISSOURI (L, 5-0)													50
4/15 *MISSISSIPPI STATE (W, 7-5)	4/1	*#24 MISSOURÍ (L, 5-0)	L	-	5.0	1					1	2.43	94
4/21 *at Alabama (W, 5-0)			-										94
4/27 *at #1 Florida (W, 11-5)										-			71 99
5/12 *at #5 Ole Miss (L, 10-3)									-		-		85
5/17 *LSU (W, 11-4)			W										79
5/23 *vs. #4 Ole Miss (W, 9-3)			۱۸/										40 97
6/1 *vs. Northeastern (W, 13-4)													105
Dec Op													96
Date Opp (Res.) DEC OS IP H R ER BBSO HR ERA N 2/16 *GEORGIA SOUTHERN (L, 5-7) 5.0 3 1 1 1 7 7 0 1.80 7 2/22 *at UCF (W, 4-1) W - 5.2 2 1 1 2 7 0 1.69 9 3/1 *CINCINNATI (W, 5-0) W X 9.0 2 0 0 0 15 0 0.92 10 3/8 *UTSA (W, 6-0) W X 7.0 4 0 0 1 10 0 0.68 9 3/15 *#21 TENNESSEE (W, 2-0) - X 6.2 4 0 0 1 19 0 0 0.54 11 3/22 *at #4 Mississippi State (W, 6-5) - 5.0 5 5 4 3 4 0 0 1.41 10 3/29 *at South Carolina (W, 4-2) W X 6.2 4 2 1 2 7 7 1 1.40 11 4/5 *#9 ARKANSAS (W, 6-3) - X 6.0 5 3 3 2 10 1 1.76 10 4/12 *at #12 Texas A&M (L, 0-4) L X 6.0 5 3 3 3 1 7 1 2.32 9 4/19 *#17 OLE MISS (L, 3-5) L - 5.0 7 3 3 3 3 7 1 2.32 9 4/25 *at #4 Vanderbilt (L, 6-12) L - 5.0 6 3 3 0 4 4 1 2.86 5 5/11 *#7 GEORGIA W, 4-3) 5.2 6 3 3 0 4 4 1 1 0 0 2.28 <td< td=""><td>6/10</td><td>*vs. #1 Florida (W, 3-2)</td><td>-</td><td>Χ</td><td>6.0</td><td>5</td><td>1</td><td>1</td><td>4</td><td>3</td><td>0</td><td>3.01</td><td>97</td></td<>	6/10	*vs. #1 Florida (W, 3-2)	-	Χ	6.0	5	1	1	4	3	0	3.01	97
2/16 *GEORGIA SOUTHERN (L, 5-7)	2019 -	SOPHOMORE YEAR											
2/22 *at UCF (W, 4-1)													NP
3/1 *CINCINNATI (W, 5-0)													74 96
3/8 *UTSA (W, 6-0)													104
3/22 *at #4 Mississippi State (W, 6-5) 5.0 5 5 4 3 4 0 1.41 10 3/29 *at South Carolina (W, 4-2) W X 6.2 4 2 1 2 7 1 1 1.40 11 4/5 *#9 ARKANSAS (W, 6-3) - X 6.0 7 3 3 2 10 1 1.76 10 4/12 *at #12 Texas A6M (L, 0-4) L X 6.0 5 3 3 1 7 0 2.05 9 4/12 *at #17 OLE MISS (L, 3-5) L - 5.0 7 3 3 3 2 10 1 1 .76 10 4/12 *at #17 OLE MISS (L, 3-5) L - 5.0 7 3 3 3 1 7 0 2.05 9 4/19 *#17 OLE MISS (L, 3-5) L - 5.0 7 3 3 3 0 1 7 1 2.32 9 4/25 *at #4 Vanderbilt (L, 6-12) L - 2.1 4 5 3 4 4 1 2.66 5 5/11 *#17 GEORGIA (W, 4-3) - 5.2 6 3 3 0 4 2 2.83 5 5/18 *at #20 LSU (W, 5-4) - 4.0 4 1 1 1 0 4 0 2.80 5 6/1 *at #3 Georgia Tech (W, 6-5) - 3.0 5 5 1 0 2 0 2.81 5 6/10 *at #14 North Carolina (W, 14-7) - 2.0 0 0 0 1 3 0 2.73 2 6/16 vs. #6 Mississippi State (L, 4-5) L - 0.2 3 3 1 2 1 0 2.82 2 2020 - JUNIOR YEAR Date Opp (Res.) DEC QS IP H R ER BB SO HR ERA N 2/14 *ILLINOIS-CHICAGO (W, 5-3) W - 5.0 4 3 3 1 7 1 5.40 8 2/21 *UCF (L, 1-3) L - 5.1 6 3 2 1 7 1 4.35 8 2/21 *UCF (L, 1-3) L - 5.1 6 3 2 1 7 1 4.35 8 2/28 *WRIGHT STATE (W, 7-2) W - 5.0 4 2 1 2 8 0 3.52 10 RICHARD FITT'S CAREER APPEARANCES *-Starter 2019 - FRESHMAN YEAR Date Opp (Res.) DEC QS IP H R ER BB SO HR ERA N 2/17 GEORGIA SOUTHERN (W, 4-3) - 2.1 2 1 1 0 0 0 3.86 4 2/24 at UCF (W, 13-9) - 2.0 2 1 1 0 0 2 1 4.15 2 3/5 UT MARTIN (W, 15-9) W - 2.0 2 1 1 0 0 1 0 4.26 2		*UTSA (W, 6-0)	W			4	0	0	1	10	0		99
3/29 *at South Carolina (W, 4-2)			٠,										111
4/5 *#9 ARKANSAS (W, 6-3) - X 6.0 7 3 3 3 2 10 1 1 1.76 10 4/12 *at #12 Texas A6M (L, 0-4) L X 6.0 5 3 3 3 1 7 0 2.05 9 4/19 *#17 OLE MISS (L, 3-5) L - 5.0 7 3 3 3 2 10 1 1 2.32 9 4/25 *at #4 Vanderbilt (L, 6-12) L - 2.1 4 5 3 4 4 1 2.66 5 5/11 *#7 GEORGIA (W, 4-3) - 5.2 6 3 3 0 4 2 2.83 9 5/18 *at #20 LSU (W, 5-4) 4.0 4 1 1 0 4 0 2.80 5 5/18 *at #3 Georgia Tech (W, 6-5) 3.0 5 5 1 0 2 0 2.81 5 6/10 *at #14 North Carolina (W, 14-7) 2.0 0 0 0 1 3 0 2.73 2 6/16 vs. #6 Mississippi State (L, 4-5) L - 0.2 3 3 1 2 1 0 2 0 2.81 5 6/16 vs. #6 Mississippi State (L, 4-5) L - 0.2 3 3 1 7 1 5.40 8 2/20 JUNIOR YEAR Date Opp (Res.) DEC QS IP H R ER BB SO HR ERA N 2/14 *ILLINOIS-CHICAGO (W, 5-3) W - 5.0 4 3 3 1 7 1 5.40 8 2/21 *UCF (L, 1-3) L - 5.1 6 3 2 1 7 1 4.35 8 2/28 *WRIGHT STATE (W, 7-2) W - 5.0 4 2 1 2 8 0 3.52 10 RICHARD FITT'S CAREER APPEARANCES *-Starter 2019 - FRESHMAN YEAR Date Opp (Res.) DEC QS IP H R ER BB SO HR ERA N 2/14 ERA N 2/15 ERA N 2/16 ERA N 2/17 GEORGIA SOUTHERN (W, 4-3) - 2.1 2 1 1 1 0 0 0 3.86 4 2/24 at UCF (W, 13-9) - 2.0 2 1 1 1 0 2 1 4.15 2 3/5 UT MARTIN (W, 15-9) W - 2.0 2 1 1 0 0 1 0 4.26 2													100 115
4/19 *#17 OLE MISS (L, 3-5)	•												106
4/25 **at #4 Vanderbilt (L, 6-12)													95
5/11 *#T GEORGIA (W, 4-3) 5.2 6 3 3 3 0 4 2 2.83 5 5/18 *at #20 LSU (W, 5-4) 4.0 4 1 1 1 0 4 0 2.80 5 6/1 *at #3 Georgia Tech (W, 6-5) 3.0 5 5 1 0 2 0 2.81 5 6/10 *at #14 North Carolina (W, 14-7) 2.0 0 0 0 1 3 0 2.73 2 6/16 vs. #6 Mississippi State (L, 4-5) L - 0.2 3 3 1 2 1 0 2.82 2 2020 - JUNIOR YEAR Date													99 56
5/18 *at #20 LSU (W, 5-4)													97
6/10 *at #14 North Carolina (W, 14-7) 2.0 0 0 0 1 3 0 2.73 2 6/16 vs. #6 Mississippi State (L, 4-5) L - 0.2 3 3 1 2 1 0 2.82 2 2 2 2 2 2 2 2 2 2 2 2 2 2 2 2 2	5/18	*at #20 LSU (W, 5-4)		-	4.0	4	1	1	0	4	0	2.80	57
6/16 vs. #6 Mississippi State (L, 4-5) L - 0.2 3 3 1 2 1 0 2.82 2 2020 - JUNIOR YEAR Date													58
2020 - UNIOR YEAR DEC													26 21
Date Opp (Res.) DEC QS IP H R ER BB SO HR ERA N			_			٦	٦		-	•	-		
2/14 *ILLINOIS-CHICAGO (W, 5-3)			DEC	٥٢	ın		п	-D	DD (-0 1	ID	ED 4	ND
2/21 *UCF (L, 1-3)		• • • • • • • • • • • • • • • • • • • •											<u>NP</u> 81
2/28 *WRIGHT STATE (W, 7-2) W - 5.0 4 2 1 2 8 0 3.52 10 RICHARD FITT'S CAREER APPEARANCES *-Starter 2019 - FRESHMAN YEAR Date													85
*-Starter 2019 - FRESHMAN YEAR Date	2/28	*WRIGHT STATE (W, 7-2)	W	-	5.0	4	2	1	2	8	0	3.52	101
*-Starter 2019 - FRESHMAN YEAR Date		RICHARD FITT	'S C	\RE	ER A	PPE	AR	ANG	ES				
Date Opp (Res.) DEC QS IP H R ER BB SO HR ERA N N 2/17 GEORGIA SOUTHERN (W, 4-3) 2.1 2 1 2 1 1 1 0 0 0 3.86 4 2/24 at UCF (W, 13-9) 2.0 2 1 1 0 0 2 1 0 0 4.26 2 3/5 UT MARTIN (W, 15-9) W - 2.0 2 1 1 0 0 1 0 4.26 2 AuburnBaseball		ter											
2/17 GEORGIA SOUTHERN (W, 4-3) 2.1 2 1 1 1 0 0 3.86 4 2/24 at UCF (W, 13-9) 2.0 2 1 1 0 2 1 4.15 2 3/5 UT MARTIN (W, 15-9) W - 2.0 2 1 1 0 1 0 4.26 2 AuburnBaseball			DEC		- 15		_		D.C.	۲.	LIE	ED 4	ND
2/24 at UCF (W, 13-9) 2.0 2 1 1 0 2 1 4.15 2 3/5 UT MARTIN (W, 15-9) W - 2.0 2 1 1 0 1 0 4.26 2 AuburnBaseball													<u>NP</u> 47
3/5 UT MARTIN (W, 15-9) W - 2.0 2 1 1 0 1 0 4.26 2 AuburnBaseball	•	, , ,											27
			W	-			1	1	0	1	0		26
AuburnTigers													
		Auburnligers											

∇x	3 T
//-	7/

ALABAMA A&M (W, 19-5)	-	-	1.0	1	0	0	0	1	0	0.47	15
at #5 Arkansas (L, 5-4)	L	-	1.2	1	1	1	2	1	0	0.86	33
MISSISSIPPI STATE (W, 7-5)	W	-	4.1	5	2	2	0	5	0	1.42	78
at Alabama (W, 5-0)	-	-	2.0	2	0	0	1	4	0	1.32	38
at #1 Florida (W, 11-5)	W	-	5.0	6	2	2	2	3	0	1.67	81
#17 VANDERBILT (W, 11-5)	-	-	3.1	1	0	0	2	3	0	1.51	44
at #5 Ole Miss (L, 10-3)	L	-	4.2	3	1	1	1	3	1	1.56	69
LSU (W, 11-4)	-	-	3.0	3	0	0	0	2	0	1.45	39
LSU (W, 14-5)	-	-	2.0	3	3	1	1	3	1	1.59	38
vs. Kentucky (W, 4-3[11])	W	-	3.0	3	0	0	0	2	0	1.49	36
vs. #4 Ole Miss (L, 7-0)	-	-	2.2	4	2	2	0	2	2	1.76	48
at #11 N.C. State (W, 15-7)	W	-	4.1	6	3	3	2	5	1	2.11	86
vs. #1 Florida (W, 3-2)	W	-	3.0	2	1	1	1	1	1	2.16	42
at #1 Florida (L, 3-2)	L	-	0.1	1	1	1	0	0	1	2.30	8
SOPHOMORE YEAR											
Opp (Res.)	DEC (QS	ΙP	Н	R	ER	BBS	50	HR	ERA	NP
GEORGIA SOUTHERN (L, 5-7)	-	-	2.2	4	1	1	1	0	0	3.38	34
at UCF (W, 4-1)	-	-	1.1	0	0	0	0	1	0	2.25	18
	at #5 Arkansas (L, 5-4) MISSISSIPPI STATE (W, 7-5) at Alabama (W, 5-0) at #1 Florida (W, 11-5) #17 VANDERBILT (W, 11-5) at #5 Ole Miss (L, 10-3) LSU (W, 11-4) LSU (W, 14-5) vs. Kentucky (W, 4-3[11]) vs. #4 Ole Miss (L, 7-0) at #11 N.C. State (W, 15-7) vs. #1 Florida (W, 3-2) at #1 Florida (L, 3-2) SOPHOMORE YEAR Opp (Res.)	at #5 Arkansas (İ., 5-4) L MISSISSIPPI STATE (W, 7-5) W at Alabama (W, 5-0) - at #1 Florida (W, 11-5) W #17 VANDERBILT (W, 11-5) L SU (W, 11-4) - LSU (W, 11-4) - LSU (W, 14-5) - vs. Kentucky (W, 4-3[11]) W vs. #4 Ole Miss (L, 7-0) - at #11 N.C. State (W, 15-7) W vs. #1 Florida (W, 3-2) W at #1 Florida (L, 3-2) L SOPHOMORE YEAR Opp (Res.) DEC (GEORGIA SOUTHERN (L, 5-7)	at #5 Arkansas (L, 5-4)	at #5 Arkansas (İ., 5-4)	at #5 Arkansas (İ, 5-4)	at #5 Arkansas (İ., 5-4)	at #5 Arkansas (İ., 5-4)	at #5 Arkansas (i, 5-4)	at #5 Arkansas (i, 5-4)	at #5 Arkansas (L, 5-4)	at #5 Arkansas (İ., 5-4)

2019 -	SOPHOMORE YEAR											
Date	Opp (Res.)	DEC (ŞŞ	ΙP	Н	R	ER	BBS	50	HR	ERA	NP
2/16	GEORGIA SOUTHERN (L, 5-7)	-	-	2.2	4	1	1	1	0	0	3.38	34
2/22	at UCF (W, 4-1)	-	-	1.1	0	0	0	0	1	0	2.25	18
3/2	CINCINNATI (W, 5-0)	-	-	2.0	0	0	0	1	1	0	1.29	27
3/5	UT MARTIN (W, 15-9)	-	-	2.0	1	1	1	0	0	0	2.00	15
3/9	UTSA (W, 8-3)	-	-	2.0	3	2	1	0	4	0	2.45	36
3/15	#21 TENNESSEE (W, 2-0)	-	-	2.0	0	0	0	0	4	0	2.08	26
3/17	#21 TENNESSEE (W, 5-3)	-	-	2.2	3	1	1	2	0	1	2.30	37
3/22	at #4 Mississippi State (W, 6-5)	-	-	2.0	1	0	0	0	2	0	2.04	23
3/24	at #4 Mississippi State (L, 15-20)) L	-	2.1	7	5	5	0	2	0	4.05	42
3/29	at South Carolina (W, 4-2)	-	-	1.0	0	0	0	0	1	0	3.86	20
3/31	at South Carolina (W, 7-5)	-	-	1.1	2	0	0	0	0	0	3.63	24
4/5	#9 ARKANSAS (W, 6-3)	-	-	1.0	0	0	0	0	2	0	3.47	14
4/5	#9 ARKANSAS (L, 6-9)	-	-	3.0	3	0	0	2	4	0	3.08	54
4/13	at #12 Texas A&M (W, 7-0)	-	-	2.1	0	0	0	1	2	0	2.83	31
4/18	#17 OLE MISS (W, 7-4)	-	-	2.0	0	0	0	0	3	0	2.64	31
4/20	#17 OLE MISS (W, 6-5)	W	-	3.0	3	2	2	0	0	1	2.94	25
4/27	at #4 Vanderbilt (L, 5-9)	-	-	1.2	5	3	3	0	2	0	3.57	32
5/3	ALABAMA (W, 5-1)	-	-	1.0	0	0	0	0	2	0	3.47	13
5/4	ALABAMA (L, 6-7)	L	-	1.0	3	2	0	1	0	0	3.38	18
5/11	#7 GEORGIA (W, 4-3)	W	-	4.0	1	0	0	1	5	0	3.05	48
5/18	at #20 LSU (W, 5-4)	-	-	5.1	6	3	2	3	1	0	3.09	90
5/21	vs. #21 Tennessee (W,5-3)	-	-	0.2	0	0	0	0	1	0	3.00	16
5/23	vs. #17 LSU (L, 3-4)	L	-	2.2	3	3	2	1	1	0	3.24	42
6/2	at #3 Georgia Tech (W, 4-1)	-	-	3.0	1	1	1	0	4	1	3.23	39
6/8	at #14 North Carolina (W, 11-7)	-	-	2.0	3	2	2	3	1	0	3.44	46
6/10	at #14 North Carolina (W, 14-7)	-	-	1.2	3	1	1	1	0	0	3.49	43
6/16	vs. #6 Mississippi State (L, 4-5)	-	-	0.2	1	0	0	1	1	0	3.45	17

2020 - JUNIOR YE	<u>AR</u>											
Date Opp (Res.)		DEC (S	ΙP	Н	RΙ	ER	BBS	0	HR	ERA	NP
2/14 ILLINOIS-C	HICAGO (W, 5-3)	-	-	4.0	0	0	0	1	6	0	0.00	60
2/21 UCF (L, 1-3))	-	-	3.2	3	0	0	0	3	0	0.00	44
2/28 WRIGHT ST	TATE (W, 7-2)	-	-	3.0	2	0	0	0	5	0	0.00	42

BAILEY HORN'S CAREER APPEARANCES

<u> 2019 - </u>	REDSHIRT SOPHOMORE YEAR											
Date	Opp (Res.)	DEC	QS	ΙP	Н	R	ER	BB	50	HR	ERA	NP
2/17	GEORGIA SOUTHERN (W, 4-3)	-	-	3.0	2	0	0	1	0	0	0.00	52
2/24	*at UCF (W, 13-9)	-	-	1.0	5	4	4	0	0	1	9.00	30
3/5	*UT MARTIN (W, 15-9)	-	-	0.1	3	3	3	1	1	0	14.54	18
3/19	at UAB (W, 13-5)	W	-	3.0	0	0	0	1	2	0	8.59	34
3/24	at #4 Mississippi State (L, 15-20)) -	-	1.2	4	4	3	2	1	0	10.00	35
3/31	at South Carolina (W, 7-50	-	-	1.2	2	2	2	0	1	2	10.12	26
4/2	GEORGIA TECH (L, 3-9)	-	-	0.2	0	0	0	0	1	0	9.53	16
4/6	#9 ARKANSAS (L, 0-8)	-	-	0.0	0	0	0	1	0	0	9.53	5
4/16	at #16 Georgia Tech (L, 6-11)	-	-	1.1	2	2	2	1	2	0	9.95	35
4/23	at Jacksonville State (W, 14-2)	-	-	1.0	1	0	0	0	3	0	9.22	23
5/4	ALABAMA (L, 6-7)	-	-	0.1	0	0	0	0	0	0	9.00	2
5/5	ALABAMA (W, 17-7)	W	-	1.1	0	0	0	1	0	0	8.22	24
5/17	at #20 LSU (L, 1-7)	-	-	3.2	2	2	2	0	2	2	8.57	53
5/21	vs. #21 Tennessee (W, 5-3)	W	-	4.0	1	1	1	1	6	1	6.83	56
6/2	*at #3 Georgia Tech (W, 4-1)	W	Χ	6.0	2	0	0	1	4	0	6.10	88
6/9	*at #14 North Carolina (L, 0-2)	L	-	3.1	3	2	2	6	3	0	6.03	74
6/19	*vs. #7 Louisville (L, 3-5)	L	-	3.1	3	4	2	3	3	1	5.97	65

2020 - REDSHIRT	JUNIOR YEAR

Date	Upp (Res.)	DEL QS	IP.	<u>H</u>	<u> </u>	<u> </u>	BBS	<u>. U</u>	HR	ERA	NP.
2/16	*ILLINOIS-CHICAGO (W, 14-0)	W -	4.0	1	0	0	2	7	0	0.00	62
2/23	*UCF (L, 2-12)	L -	2.1	6	4	4	1	2	1	5.68	55
3/1	*WRIGHT STATE (W, 6-0)	W -	5.0	6	0	0	2	7	0	3.18	89

HAYDEN MULLINS' CAREER APPEARANCES

<u> 2020 -</u>	- FRESHMAN YEAR											
Date	Opp (Res.)	DEC	QS	ΙP	Н	R	ER	BB	50	HR	ERA	NP
2/16	ILLINOIS-CHICAGO (W, 14-0)	-	-	1.0	1	0	0	0	1	0	0.00	13
2/23	UCF (L, 2-12)	-	-	1.2	2	3	3	1	4	1	10.12	38
2/26	ALABAMA A&M (W, 12-6)	W	-	1.1	0	0	0	0	2	0	6.75	14
3/1	WRIGHT STATE (W, 6-0)	-	-	0.2	0	0	0	2	1	0	5.79	18



	JACK OWEN'S	S CAR	EE	R AP	PEA	IRA	NCI	ES				
*-Star	ter											
2018 -	FRESHMAN YEAR											
Date	Opp (Res.)	DEC	QS	IP.	Н	R	ER	BB	50	HR	ERA	NP
2/17	LONGWOOD (W, 25-1)	-	-	1.0	1	1	1	2	1	0	9.00	29
3/3	BYU (W, 21-4)	-	-	3.0	2	0	0	0	1	0	2.25	33
3/13	GEORGIA TECH (W, 12-7)	-	-	3.0	2	0	0	1	5	0	1.29	45
3/20	*at Georgia Tech (L, 6-4)	L	-	3.1	9	6	6	2	3	1	6.10	56
3/27	*vs. Alabama (W, 5-2)	W	-	4.0	1	0	0	2	4	0	4.40	73
4/1	#24 MISSOURI (L, 5-0)	-	-	1.0	1	0	0	0	1	0	4.11	18
4/3	ALABAMA A&M (W, 19-5)	-	-	1.0		_	2	0	1	1	4.96	26
4/7	at #5 Arkansas (L, 13-2)	-	-	0.0	1	4	4	3	0	0	7.16	20
4/10	*at Samford (L 12-3)	L	-	1.0	5	4	4	0	0	1	8.83	23
4/24	*SAMFORD (W, 7-2)	W	-	5.1	6	2	2	0	5	0	7.54	77
5/8	*SOUTH ALABAMA (W, 10-4)	-	-	4.0	3	3	2	1	6	0	7.09	66
5/11	at #5 Ole Miss (L, 8-3)	-	-	1.0	1	0	0	0	1	0	6.83	10
5/15	*at Troy (L, 9-5)	-	-	4.1		1	1	2	6	0	6.19	93
5/22	*vs. Kentucky (W, 4-3 [11])	-	-	2.2	2	1	1	3	1	1	5.97	43
	SOPHOMORE YEAR											
Date	Opp (Res.)	DEC (•		Н			BBS	0 F	IR_	ERA	NP
2/17	GEORGIA SOUTHERN (W, 4-3)	W	-	4.2	4	0	0	2	4	0	0.00	67
2/23	at UCF (L, 1-6)	-	-	4.1	3	1	0	0	8	0	0.00	79
3/2	*CINCINNATI (W, 5-0)	W		7.0	3	0	0	0	10	0	0.00	88
3/9	*UTSA (W, 5-0)	W		9.0	4	0	0	0	7	0	0.00	98
3/16	*#21 TENNESSEE (W, 5-2)	-	-	4.0	2	1	1	0	4	1	0.31	55
4/20	#17 OLE MISS (W, 6-5)	-	-	2.1	0	0	0	1	1	0	0.29	29
4/27	at #4 Vanderbilt (L. 5-9)	-	-	2.1	3	1	1	1	3	0	0.53	43
5/3	*ALABAMA (W, 5-1)	W	-	5.0	5	1	1	2	0	0	0.70	63
5/10	* #7 GEORGIA (L, 2-11)	L	-	3.2	7	6	6	1	3	1	1.91	65
5/17	*at #20 LSU (L, 1-5)	L	-	7.0	8	4	4	1	6	0	2.37	97
5/23	*vs. #17 LSU (L, 3-4)	-	-	5.2	5	1	1	1	5	0	2.29	102
5/31	*vs. Coastal Carolina (W, 16-7)	-	-	3.2	6	2	2	1	4	1	2.45	86
6/8	*at #14 North Carolina (W, 11-7)	-	-	5.0	8	4	4	1	3	0	2.83	77
6/16	*vs. #6 Mississippi State (L, 4-5)	-	-	5.0	6	1	1	3	1	0	2.75	102
	- JUNIOR YEAR											
Date	Opp (Res.)	DEC (<u>, </u>		Н			BBS		IR_	ERA	NP
2/15	*ILLINOIS-CHICAGO (W, 18-1)	W			3	1	1	3	8	1	1.80	71
2/22	*UCF (L, 3-7)	L	-	5.0	1	3	2	1	5	1	2.70	62
2/20	*\V\DICUT CTATE (\V\ 20 C)	۱۸/		EΛ	0	1	2	Ω	c	1	2 CU	01

IACKSON REVNOLDS' CAREER APPEARANCES

W - 5.0 9 4 3 0 6

91

2/29 *WRIGHT STATE (W, 20-6)

	p.10110011112111		-,			<u> </u>	****		_			
2020 -	SOPHOMORE YEAR											
Date	Opp (Res.)	DEC	QS	ΙP	Н	R	ER	BB	50	HR	ERA	NP
2/15	ILLINOIS-CHICAGO (W, 18-1)	-	-	1.0	1	0	0	2	0	0	0.00	25
2/23	UCF (L, 2-12)	-	-	1.0	2	1	1	0	0	0	4.50	26
2/29	WRIGHT STATE (W, 20-6)	-	-	1.0	0	0	0	0	3	0	3.00	17

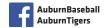
CARSON SKIPPER'S CAREER APPEARANCES

	*-Star	ter											
	<u> 2019 - </u>	FRESHMAN YEAR											
	Date	Opp (Res.)	DEC	QS	ΙP	Н	R	ER	BB	50	HR	ERA	NP
	2/15	GEORGIA SOUTHERN (W, 11-2)	-	-	3.0	3	0	0	1	1	0	0.00	48
	2/19	*ALABAMA A&M (W, 10-1)	W	-	4.0	2	1	0	0	8	0	0.00	67
	2/24	at UCF (W, 13-9)	W	-	2.0	3	3	3	3	1	1	3.00	58
	3/2	*CINCINNATI (W, 9-5)	-	-	3.0	5	4	3	0	4	1	4.50	59
	3/6	UT MARTIN (W, 2-0)	-	-	2.1	0	0	0	0	5	0	3.77	31
	3/9	*UTSA (W, 8-3)	W	-	4.2	5	0	0	0	5	0	2.84	70
	3/17	*#21 TENNESSEE (W, 5-3)	-	-	3.0	3	2	1	1	1	0	2.86	46
	3/23	*at #4 Mississippi State (L, 2-15)	L	-	0.2	5	5	4	2	1	0	4.37	35
	3/24	at #4 Mississippi State (L, 15-20)	-	-	0.1	2	3	3	1	0	1	5.48	9
	3/30	*at South Carolina (W, 7-5)	-	-	1.0	4	3	3	2	1	0	6.38	43
	4/5	#9 ARKANSAS (W, 6-3)	-	-	0.2	1	0	0	0	1	0	6.20	8
	4/5	#9 ARKANSAS (L, 6-9)	L	-	3.0	3	5	5	3	3	2	7.16	78
	4/9	JACKSONVILLE STATE (L, 6-11)	-	-	0.0	0	0	0	2	0	0	7.16	10
	4/16	*at #16 Georgia Tech (L, 6-11)	-	-	2.1	1	1	1	4	3	0	6.82	53
	4/23	at Jacksonville State (W, 14-2)	-	-	1.0	0	0	0	1	0	0	6.61	17
	4/25	at #4 Vanderbilt (L, 6-12)	-	-	1.1	3	2	2	3	1	0	6.89	43
	5/7	*UAB (L, 4-6)	L	-	2.1	5	4	4	0	3	0	7.46	48
1	2020	CODUOMODE VEAD											

2020	<u>- SUPHUMURE YEAR</u>									
Date	Opp (Res.)	DEC QS	ΙP	Н	R EF	BB!	50	HR	ERA	NP
2/15	ILLINOIS-CHICAGO (W, 7-3)		1.0	0	0 0	0	2	0	0.00	16
2/19	OAKLAND (W, 17-1)		2.0	2	0 0	0	2	0	0.00	28
2/22	UCF (L, 3-7)		1.1	1	0 0	0	2	0	0.00	20
2/25	ALABAMA A&M (W, 10-0)		1.0	0	0 0	0	2	0	0.00	11
2/28	WRIGHT STATE (W. 7-2)		1.0	0	0 0	1	1	0	0.00	14

SEB THOMAS' CAREER APPEARANCES

ı	2020 -	- FRESHMAN YEAR											
	Date	Opp (Res.)	DEC	QS	ΙP	Н	R	ER	BB	50	HR	ERA	NP
	2/15	ILLINOIS-CHICAGO (W, 18-1)	-	-	1.0	0	0	0	1	1	0	0.00	14
	2/19	OAKLAND (W, 17-1)	-	-	1.0	0	0	0	0	0	0	0.00	6
	2/22	UCF (L, 3-7)	-	-	0.2	2	1	1	0	2	0	3.38	11
	2/25	ALABAMA A&M (W, 10-0)	-	-	1.0	0	0	0	0	2	0	2.45	10
	2/29	WRIGHT STATE (W, 20-6)	-	-	1.0	0	0	0	0	1	0	1.93	12
ı													





GARRETT WADE'S CAREER APPEARANCES

	OARRETT WAS											
<u> 2019 - </u>	FRESHMAN YEAR											
Date	Opp (Res.)	DEC	QS	IP	Н	R	ER	BB	50	HR	ERA	NP
2/16	GEORGIA SOUTHERN (L, 5-7)	-	-	0.0	0	0	0	0	1	0	0.00	4
2/20	ALABAMA A&M (W, 10-2)	W	-	4.0	3	0	0	1	4	0	0.00	61
3/6	*UT MARTIN (W, 2-0)	W	-	5.0	1	0	0	2	8	0	0.00	72
3/12	*at South Alabama (W, 6-3)	W	-	5.0	2	1	1	4	8	1	0.95	91
3/19	*at UAB (W, 13-5)	-	-	1.2	3	4	3	4	2	0	2.30	40
3/24	at #4 Mississippi State (L, 15-20)) -	-	0.0	1	2	2	1	0	0	3.45	8
3/26	*vs. Alabama (L, 3-6)	-	-	3.2	4	3	2	5	4	0	3.72	69
4/2	*GEORGIA TECH (L, 3-9)	-	-	3.0	5	3	3	3	3	0	4.43	60
4/5	#9 ARKANSAS (L, 6-9)	-	-	1.0	1	0	0	1	2	0	4.24	17
4/9	*JACKSONVILLE STATE (L, 6-11)	-	-	3.0	6	5	5	3	2	0	5.47	66
4/18	*#17 OLE MISS (W, 7-4)	-	_	2.2	5	4	1	1	2	0	5.28	63
4/26	at #4 Vanderbilt (L, 2-5)	-	-	0.1	0	0	0	0	0	0	5.22	1
4/27	at #4 Vanderbilt (L, 5-9)	_	_	1.1	2	1	1	0	1	0	5.28	19
5/4	ALABAMA (L, 6-7)	_	_	1.2	0	0	0	2	3	0	5.01	31
5/7	UAB (L, 4-6)	_	_	1.0	0	0	00	0	1	0	4.86	15
-,.	(<u>-</u> , · · ·,											
2020 -	SOPHOMORE YEAR											
Date	Opp (Res.)	DEC	QS	ΙP	Н	R	ER	BB	SO	HR	ERA	NP
2/19	OAKLAND (W, 17-1)	-	-	1.0	0	0	0	2	1	0	0.00	19
2/23	UCF (L, 2-12)	_	_	1.0	1	0	0	1	2	0	0.00	14
2/25	ALABAMA A&M (W. 10-0)	_	_	1.0	0	0	0	0	1	0	0.00	15
2/29	WRIGHT STATE (W, 20-6)	_	_	1.0	0	0	0	1	1	0	0.00	20
2,23	VVII.G.111 517/11 (VV, 20 0)			0	J	J	U			U	5.50	20

|--|

*-Start	er												
<u> 2017 - I</u>	FRESHMAN YEAR												
Date	Opp (Res.)	DEC	QS	ΙP	Н	R	ER	BB	50	HR	ERA	NP	
2/18	GEORGE WASHINGTON (L, 5-9)	-	-	0.2	2	1	1	0	1	0	13.50	10	
2/26	HOLY CROSS (W, 13-4)	-	-	1.0	0	0	0	0	2	0	5.40	15	
3/3	LIPSCOMB (W, 8-0)	-	-	1.0	0	0	0	0	2	0	3.38	16	
3/5	LIPSCOMB (L, 7-8)	-	-	1.1	1	0	0	1	2	0	2.25	29	
3/10	PRESBYTERIAN (L, 8-11)	-	-	0.0	1	1	1	0	0	0	4.50	2	
3/11	PRESBYTERIAN (W, 7-5)	W	-	1.1	1	2	0	2	1	0	3.38	37	
3/14	UAB (W, 4-0)	-	-	2.0	0	0	0	0	2	0	2.45	23	
3/17	#5 FLORIDA (W, 14-3)	-	-	2.2	2	1	1	0	2	0	2.70	28	
3/21	at Georgia Tech (W, 7-4)	-	-	1.2	0	0	0	1	0	0	2.31	17	
3/24	at Georgia (W, 2-1)	-	-	1.0	2	1	1	0	0	0	2.84	-	
3/28	vs. Alabama (W, 4-3)	-	-	2.2	1	0	0	2	3	0	2.35	43	
4/2	*#6 SOUTH CAROLINA (W, 6-5)	-	-	2.0	4	1	1	0	1	0	2.60	33	
4/8	at Texas A&M (L, 3-6)	-	-	1.0	3	1	1	1	0	0	2.95	23	
4/11	at Samford (W, 16-15)	-	-	1.0	1	0	0	1	1	0	2.79	21	
4/15	at Tennessee (W, 8-1)	-	-	1.0	2	1	1	0	1	1	3.10	16	
4/18	at Kennesaw State (W, 15-7)	-	-	1.0	2	2	2	1	1	0	3.80	20	
4/23	*#16 ARKANSAS (W, 11-6)	-	-	3.0	5	2	2	0	0	0	4.07	43	
5/7	ALABAMA (L, 9-11)	L	-	1.1	2	2	1	0	2	0	4.21	27	
5/9	at UAB (L, 2-8)	-	-	0.2	4	3	3	0	0	0	5.13	16	
5/20	OLE MISS (L, 4-8)	-	-	1.0	0	0	0	0	0	0	4.94	15	
5/25	vs. #13 Arkansas (L, 0-12)	-	-	2.2	3	1	1	2	1	0	4.80	50	
6/5	at #16 Florida State (L, 0-6)	-	-	1.1	3	2	2	0	0	0	5.17	23	

2018 -	SOPHOMORE YEAR											
Date	Opp (Res.)	DEC	QS	ΙP	Н	R	ER	BB :	50	HR	ERA	NP
2/17	LONGWOOD (W, 25-1)	-	-	1.0	0	0	0	0	1	0	0.00	13
2/20	*GEORGIA STATE (W, 3-2)	-	-	3.1	5	2	2	0	2	0	4.70	47
3/6	at UAB (W, 11-8)	-	-	0.0	1	0	0	1	0	0	4.15	5
3/14	*MEMPHIS (W, 5-4)	-	-	3.1	4	3	3	3	2	0	5.87	60
3/20	at Georgia Tech (L, 6-4)	-	-	1.2	0	0	0	1	3	0	4.82	25
3/25	at #8 Kentucky (L, 13-3)	-	-	1.0	2	1	1	0	1	0	5.23	24
4/3	ALABAMA A&M (W, 19-5)	-	-	1.0	1	0	0	0	0	0	4.76	12

2019 -	JUNIOR YEAR											
Date	Opp (Res.)	DEC (QS.	ΙP	Н	R	ER	BBS	50	HR	ERA	NP
2/16	GEORGIA SOUTHERN (L, 5-7)	L	-	3.1	2	2	2	0	2	1	5.40	44
2/20	ALABAMA A&M (W, 10-20	-	-	1.0	0	0	0	0	1	0	4.15	12
2/23	at UCF (L, 1-6)	-	-	2.1	3	1	1	0	0	0	4.05	33
3/5	UT MARTIN (W, 15-9)	-	-	2.0	2	1	1	1	1	0	4.15	31
3/17	#21 TENNESSEE (W, 5-3)	-	-	1.0	2	0	0	0	1	0	3.72	15
3/23	at #4 Mississippi State (L, 2-15)	-	-	1.0	4	5	5	2	0	0	7.59	30
3/26	vs. Alabama (L, 3-6)	-	-	0.2	2	1	1	1	0	0	7.94	21
3/30	at South Carolina (L, 0-4)	-	-	2.1	1	0	0	0	4	0	6.59	43
4/5	#9 ARKANSAS (L, 6-9)	-	-	2.2	1	0	0	0	4	0	5.51	43
4/9	JACKSONVILLE STATE (L, 6-11)	-	-	2.1	2	1	1	0	3	0	5.30	40
4/13	at #12 Texas A&M (W, 7-0)	-	-	0.2	1	0	0	1	0	0	5.12	10
4/14	at #12 Texas A&M (L, 1-4)	-	-	0.1	1	0	0	0	1	0	5.03	7
4/16	at #16 Georgia Tech (L, 6-11)	-	-	1.2	4	2	2	3	3	0	5.48	45
4/23	*at Jacksonville State (W, 14-2)	-	-	3.1	4	1	1	2	5	1	5.11	54
4/27	at #4 Vanderbilt (L, 5-9)	-	-	1.0	1	0	0	1	1	0	4.91	15
5/4	ALABAMA (L, 6-7)	-	-	1.0	2	2	2	0	1	0	5.40	16
5/5	ALABAMA (W, 17-7)	-	-	1.0	1	1	1	1	0	0	5.53	14
5/7	UAB (L, 4-6)	-	-	1.1	0	0	0	2	1	0	5.28	29
5/11	#7 GEORGIA (L, 8-10)	-	-	2.2	3	3	2	2	3	0	5.40	47
5/18	at #20 LSU (W, 5-4)	W	-	1.1	1	0	0	0	1	0	5.18	19
5/22	vs. #2 Vanderbilt (L, 1-11)	-	-	0.2	1	2	1	0	0	0	5.35	12
5/31	vs. Coastal Carolina (W, 16-7)	-	-	2.2	3	2	2	1	5	0	5.45	50
6/9	at #14 North Carolina (L, 0-2)	-	-	2.2	3	0	0	1	2	0	5.08	47
6/19	vs. #7 Louisville (L, 3-5)	-	-	1.2	0	0	0	0	2	0	4.87	14

2020	- SENIOR YEAR										
	Opp (Res.)	DEC QS	ΙP	Н	R	ER	BBS	50	HR	ERA	NP
2/15	ILLINOIS-CHICAGO (W, 18-1)		2.0	3	0	0	0	2	0	0.00	37
2/22	UCF (L, 3-7)		1.0	0	0	0	0	1	0	0.00	10
2/23	UCF (L, 2-12)		1.0	1	1	1	0	1	0	2.25	17
2/26	ALARAMA A&M (W. 12-6)		1.0	Π	Π	Π	Π	1	Π	1.80	12





SUPERLATIVES AND MISCELLANEOUS NOTES

STARTS BY	POSITI	ON
STARTING PITCH	ER	
Tanner Burns	3	2-1
Jack Owen	3	2-1
Bailey Horn	3	2-1
Trace Bright	2	2-0
Richard Fitts	1	1-0
Brooks Fuller	1	1-0
CATCHER		
Matt Scheffler	11	8-3
Nate LaRue	2	2-0
FIRST BASE		
Conor Davis	13	10-3
SECOND BASE		
Brody Moore	7	6-1
Garrett Farquhar	6	4-2
THIRD BASE		
Rankin Woley	13	10-3
SHORTSTOP		
Ryan Bliss	13	10-3
LEFT FIELD		
Judd Ward	5	4-1
Brayton Brown	5	3-2
Tyler Miller	3	3-0
CENTER FIELD		
Judd Ward	8	6-2
Kason Howell	4	4-0
Austin Turner	1	0-1
RIGHT FIELD		
Steven Williams	6	6-0
Tyler Miller	5	3-2
Brody Moore	2	1-1
DESIGNATED HIT		
J.S. Shenker	6	4-2
Brayton Brown	2	2-0
Johnny Ceccoli	2	1-1
Kason Howell	1	1-0
Tyler Miller	1	1-0
Steven Williams	1	1-0

MISCELLANEOUS

Biggest comeback win

Biggest blown lead loss

Largest margin of victory

Largest martin of defeat

Longest game, Time (9 inn)

Shortest game, Time (9 inn)

Longest game, Time

Longest game, Innings

Largest crowd, Home

Largest crowd, Road

Largest crowd, Neutral

	STARTS BY	/ ORD	ER		
TEAM BATTING	AUBURN	OPPONENT	LEADOFF		
Runs in a game	20, vs. WSU (2/29)	12, UCF (2/23)	Judd Ward	13	
Runs in an inning	11, [4th] vs. UIC (2/16)	5, [3rd] UCF (2/23)			
Most Hits in a game	19, vs. WSU (2/29)	17, UCF (2/23)	2ND SPOT	13	
Fewest Hits in a game	6, vs. UCF (2/21)	4. two times	Ryan Bliss	13	
Hits in an inning	7, two times	5, [3rd] UCF (2/23)	3RD SPOT		
2B in a game	5, two times	4, three times	Steven Williams	7	
3B in a game	1. three times	1, UIC (2/15 - G2)	Conor Davis	4	
HR in a game	2. four times	2, UCF (2/23)	Matt Scheffler	2	
SB in a game	3, vs. AAMU (2/26)	2. two times			
LOB in a game	14, vs. WSU (2/29)	10, two times	CLEANUP		
K in a game	12, vs. UCF (2/22)	14, two times	Conor Davis	9	
BB in a game	12, vs. WSU (2/29)	6, UIC (2/15 - G1)	Rankin Woley	2	
DD III a gaille	12, V3. VV30 (2/23)	0, 010 (2/13 - 01)	Tyler Miller	1	
TEAM PITCHING	AUBURN	OPPONENT	Matt Scheffler	1	
K in a game	14, two times	12, UCF (2/22)	5TH SPOT		
BB in a game	6, vs. UIC (2/15 - G1)	12, WSU (2/29)	Tyler Miller	6	
Pitchers used	7, vs. UCF (2/23 - G3)	6, WSU (2/29)	Kason Howell	2	
	, , , ,		Matt Scheffler	2	
Total Quality Starts	0	1	Rankin Woley	2	
	411011041		Brayton Brown	1	
TEAM FIELDING	AUBURN	OPPONENT (2.442)	'		
Errors in a game	3, vs. UCF (2/22 - G2)	4, vs. Oakland (2/19)	6TH SPOT		
DP turned in a game	2, two times	2, two times	Rankin Woley	5	
			Kason Howell	2	
IND. BATTING	AUBURN	OPPONENT	J.S. Shenker	2 1	
Hits in a game	4, four times	4, four times	Tyler Miller	1 1	
Runs in a game	4, Ward vs. UIC (2/15 - G1)	2, 10 times	Brody Moore Garrett Farguhar	1	
2B in a game	2, four times	2, three times	Matt Scheffler	1	
3B in a game	1, three times	1, Bottcher [UIC] (2/15 - G2)	Matt Scheme	'	
HR in a game	2, Bliss vs. WSU (2/29)	1, eight times	7TH SPOT		
RBI in a game	7, Ward vs. AAMU (2/26)	3, two times	Rankin Woley	4	
XBH in a game	3, Ward, two times	2, five times	J.S. Shenker	3	
SB in a game	2, two times	2, Pena [UCF] (2/21 - G1)	Johnny Ceccoli	2	
BB in a game	3, three times	3, Lin-Peistrup [UIC] (2/15 - G1)	Matt Scheffler	2	
HBP in a game	2, two times	1, three times	Garrett Farquhar	1	
K in a game	3, four times	4, two times	Tyler Miller	1	
Hitting Streak	8 g, Davis (2/19-2/29)	3 g, five times	OTH CDOT		
Consec. G w/HR	Davis vs. AAMU/WSU (2/26-28)	Rathbone [UCF] (2/21-22)	8TH SPOT Brody Moore	6	
			Matt Scheffler	3	
IND. PITCHING	AUBURN		Garrett Farguhar	2	
K by a starter	8, two times	9, Holloway [UCF] (2/22)	Nate LaRue	1	
K by a reliever	6, Greenhill vs. UIC (2/14)	5, Nolin [OAK] (2/19)	Brayton Brown	1	
BB by a starter	3. two times	5, Nicholson [UIC] (2/16)	','		
BB by a reliever	2, two times	3, two times	9TH SPOT		
IP by a starter	5.1, Burns vs. UCF (2/21 - G1)	6.0. two times	Brayton Brown	5	
IP by a starter	4.0, Greenhill vs. UIC (2/14)	4.0, Gomez [AAMU] (2/26)	Garrett Farquhar	2	
by a renever	, diceillilli v3. Oic (2/ 14/	1.0, dollicz [AAI*10] (2/20)	Brody Moore	2	
			Kason Howell	1	

AUBURN

9, 12 times

None

None

17, vs. UIC (2/15 - G1)

10, vs. UCF (2/23 - G3)

3:41, vs. WSU (2/29)

3:41, vs. WSU (2/29)

2:27, vs. AAMU (2/25)

4,061, vs. UIC (2/15 - G2)

None

None

	LEADOFF		
•	Judd Ward	13	10-3
	2ND SPOT		
	Ryan Bliss	13	10-3
	3RD SPOT	7	7-0
	Steven Williams Conor Davis	4	7-0 2-2
	Matt Scheffler	2	1-1
	CLEANUP		
	Conor Davis	9 2	8-1
	Rankin Woley Tyler Miller	1	0-2 1-0
	Matt Scheffler	1	1-0
	5TH SPOT		
	Tyler Miller	6	4-2
	Kason Howell	2	2-0
	Matt Scheffler	2	2-0
	Rankin Woley Brayton Brown	2 1	1-1 1-0
	Bray ton Brown	•	. 0
	6TH SPOT		
	Rankin Woley	5 2	5-0
	Kason Howell J.S. Shenker	2	2-0 1-1
•	Tyler Miller	1	1-0
	Brody Moore	1	1-0
	Garrett Farquhar	1	0-1
	Matt Scheffler	1	0-1
	7TH SPOT		
	Rankin Woley J.S. Shenker	4 3	4-0
	J.S. Sileliker Johnny Ceccoli	2	2-1 1-1
	Matt Scheffler	2	1-1
	Garrett Farquhar	1	1-0
	Tyler Miller	1	1-0
	8TH SPOT		
	Brody Moore	6	5-1
	Matt Scheffler Garrett Farguhar	3 2	3-0 1-1
	Nate LaRue	1	1-0
	Brayton Brown	1	0-1
	9TH SPOT		
	Brayton Brown Garrett Farquhar	5 2	4-1 2-0
	Brody Moore	2	2-0 1-1
	Kason Howell	1	1-0
.	Nate LaRue	1	1-0
	J.S. Shenker	1	1-0
	Austin Turner	1	0-1







PITCHING NOTES

2020 BULLPEN BY NU	IBERS
Total App	44
Saves/Opp	2/2
IR/IRS	8/5
BA Against	.240
ERA	3.02

SAVES	/OPP
Cody Greenhill	2/2

	,
INHERITED RUNNERS/S	CORED
Drew Baker	0/0
Mason Barnett	0/0
Blake Burkhalter	3/2
Richard Fitts	1/1
Brooks Fuller	0/0
Cody Greenhill	0/0
Hayden Mullins	3/2
Jackson Reynolds	0/0
Carson Skipper	1/0
Seb Thomas	0/0
Ryan Watson	0/0
,	

1ST BATTER FACED/RET	IRED
Drew Baker	5/1
Mason Barnett	4/2
Blake Burkhalter	3/1
Brooks Fuller	1/1
Richard Fitts	3/1
Cody Greenhill	3/3
Hayden Mullins	4/3
Jackson Reynolds	3/1
Carson Skipper	5/4
Seb Thomas	5/5
Garrett Wade	4/2
Ryan Watson	4/2

	RELIE	F ERA
Brooks Fuller		0.00
Cody Greenhill		0.00
Carson Skipper		0.00
Garrett Wade		0.00
Ryan Watson		1.80
Séb Thomas		1.93
Blake Burkhalter		2.70
Jackson Reynolds		3.00
Hayden Mullins		5.79
Richard Fitts		6.23
Mason Barnett		6.75
Drew Baker		11.57

BP SCORELESS IP (current	/long)
Drew Baker 0.1	2.1
Mason Barnett 3.1	3.1
Blake Burkhalter1.1	1.1
Tanner Burns	0.1
Richard Fitts4.1	11.1
Brooks Fuller2.0	5.0
Peyton Glavine	4.1
Cody Greenhill12.0	12.0
Bailey Horn	6.2
Hayden Mullins2.0	2.0
Jack Owen 1.2	7.1
Jackson Reynolds1.1	1.1
Carson Skipper 6.1	6.1
Seb Thomas2.0	2.2
Garrett Wade 7.1	7.1
Ryan Watson1.1	8.0

2020 Auburn Baseball Team Game-by-Game for Auburn (as of Mar 01, 2020) Pitching (All games)

Date	Opponent	ip	h	r	er	bb	S0	2b	3b	hr	wp	bk	hbp	dp	ibb	score	w-l	SV	era
Feb 14	ILLINOIS-CHICAGO	9.0	4	3	3	2	13	1	0	1	1	0	0	0	0	5-3	1-0	1	3.00
Feb 15	ILLINOIS-CHICAGO	9.0	7	1	1	6	11	0	0	1	0	0	0	2	0	18-1	2-0	1	2.00
Feb 15	ILLINOIS-CHICAGO	9.0	8	3	3	5	14	1	1	0	2	0	0	1	0	7-3	3-0	1	2.33
Feb 16	ILLINOIS-CHICAGO	7.0	4	0	0	2	11	0	0	0	0	0	0	1	0	14-0	4-0	1	1.85
Feb 19	OAKLAND	9.0	6	1	1	4	13	1	0	1	2	0	0	0	0	17-1	5-0	1	1.67
Feb 21	UCF	9.0	9	3	2	1	10	1	0	1	1	0	1	2	0	1-3	5-1	1	1.73
Feb 22	UCF	9.0	8	7	6	2	11	4	0	1	1	0	0	0	0	3-7	5-2	1	2.36
Feb 23	UCF	9.0	17	12	12	5	12	4	0	2	3	0	0	0	0	2-12	5-3	1	3.60
Feb 25	ALABAMA A&M	9.0	6	0	0	1	10	1	0	0	0	0	0	1	0	10-0	6-3	1	3.19
Feb 26	ALABAMA A&M	9.0	7	6	6	5	12	2	0	0	2	0	1	0	0	12-6	7-3	1	3.48
Feb 28	WRIGHT STATE	9.0	6	2	1	3	14	3	0	0	0	0	0	1	0	7-2	8-3	2	3.25
Feb 29	WRIGHT STATE	9.0	11	6	5	2	13	4	0	1	0	0	1	0	0	20-6	9-3	2	3.40
Mar 01	WRIGHT STATE	9.0	6	0	0	5	13	1	0	0	0	0	0	1	0	6-0	10-3	2	3.13
Totals		115.0	99	44	40	43	157	23	1	8	12	0	3	9	0	122-44	10-3	2	3.13

AUBURN STARTING PITCHER BREAKDOWN Quality Run RS/ Auburn **Starter** T. Burns B. Horn GS **Support** 12 18 Starts Start Record 2-1 2-1 2-1 2-1 2-0 1-0 4.0 0 3 0 6.0 22 11 6 4 7.3 5.5 6.0 J. Owen T. Bright R. Fitts 3 2 1 0 0 0 B. Fuller 1 1-0 4.0 0

Auburn Ov	rerall Ran	kings	Auburn SEC-Only Rankings						
Category	Rank	No.	Category	Rank	No.				
ERA	10th	3.13	ERA						
Орр ВА	11th	.237	Орр ВА						
Hits Allowed	10th	99	Hits Allowed						
Walks	8th	43	Walks						
Strikeouts	3rd	157	Strikeouts						

	AUBURN PITCHING BREAKDOWN																				
STARTERS	9-3	3/24	58.1	52	25	21	20	79	7	.234	HOME	10-3	3.13	115.0	99	44	40	43	157	8	.237
RELIEVERS	1-0	3.02	56.2	47	19	19	23	78	1	.240	ROAD	-	-	-	-	-	-	-	-	-	_
TOTALS	10-3	3.13	115.0	99	44	40	43	157	8	.237	NEUT.	-	-	-	-	-	-	-	-	-	-





TEAM NOTES



HITTING NOTES

202	o N	4UL	JI-	ніт	GAMES
	2	3	4	5+	Total
Ryan Bliss	4	2	1	-	7
Rankin Woley	4	1	1	-	6
Brody Moore	3	1	-	-	4
Matt Scheffler	3	1	-	-	4
Judd Ward	2	-	2	-	4
Conor Davis	2	1	-	-	3
Garrett Farquhar	2	-	-	-	2
Johnny Ceccoli	1	-	-	-	1
J.S. Shenker	1	-	-	-	1
Steven Williams	1	-	-	-	1

CAREE	R٨	1UL	JI-	ніт	GAMES
	2	3	4	5+	Total
Conor Davis	41	10	-	-	51
Steven Williams	22	8	4	-	34
Ryan Bliss	22	6	1	-	29
Judd Ward	20	7	2	-	29
Rankin Woley	20	5	1	-	26
Matt Scheffler	15	2	-	-	17
Kason Howell	13	2	-	-	15
Brody Moore	4	2	-	-	6
Garrett Farquhar	2	-	-	-	2
Johnny Ceccoli	1	-	-	-	1
J.S. Shenker	1	-	-	-	1

202	۸ 0	1UL	JI-	RBI	GAMES
	2	3	4	5+	Total
Ryan Bliss	1	-	3	-	4
Conor Davis	3	1	-	-	4
Judd Ward	3	-	-	1	4
Rankin Woley	3	-	1	-	4
Johnny Ceccoli	2	-	-	-	2
Garrett Farquhar	1	-	1	-	2
Brody Moore	2	-	-	-	2
Matt Scheffler	1	-	1	-	2
Steven Williams	2	-	-	-	2
Tyler Miller	1	-	-	-	1
J.S. Shenker	1	-	-	-	1

R M	IUL	<u>JI-</u>	RBL	GAMES
2	3	4	5+	Total
19	6	4	1	30
13	8	2	2	25
12	4	1	-	17
9	2	4	-	15
8	3	1	1	13
4	1	1	-	6
2	-	-	-	2
1	-	1	-	2
1	1	-	-	2
2	-	-	-	2
1	-	-	-	1
1	-	-	-	1
1	-	-	-	1
	19 13 12 9 8 4 2 1 1	2 3 19 6 13 8 12 4 9 2 8 3 4 1 2 - 1 - 1 1 2 -	2 3 4 19 6 4 13 8 2 12 4 1 9 2 4 8 3 1 4 1 1 2 - - 1 - 1 2 - - 2 - -	19 6 4 1 13 8 2 2 12 4 1 - 9 2 4 - 8 3 1 1 - 2 1 - 1 - 2

CA	REER STARTS
Career	Consec.
160	64
136	-
101	66
79	79
77	32
70	3
68	3
13	6
9	1
7	1
7	-
6	-
6	-
2	-
2	1
1	-
	Career 160 136 101 79 77 70 68 13 9 7 7

Auburn Ov	erall SEC R	ankings	Auburn SEC-Only Rankings				
Category	Rank	No.	Category	Rank	No.		
Avg.	2nd	.330	Avg.				
Hits	T-1st	149	Hits				
2B	1st	37	2B				
HR	T-10th	11	HR				
BB	T-6th	68	BB				

2020 AUBURN HOME RUNS									
No.	Player (#) Opponent (Date)			ı Ou	ts Inn.	Pitcher			
1	Judd Ward (1)	Illinois-Chicago (2/15)	0	0	6th	Oliff (R)			
2	Johnny Ceccoli (1)	Oakland (2/19)	0	0	8th	Hoffman (L)			
3	Matt Scheffler (1)	UCF (2/21)	0	2	2nd	Gordon (L)			
4	Brayton Brown (1)	Alabama A&M (2/25)	0	1	3rd	Smith (R)			
5	Conor Davis (1)	Alabama A&M (2/25)	1	0	4th	Smith (R)			
6	Judd Ward (2)	Alabama A&M (2/26)	2	0	6th	Gomez (R)			
7	Conor Davis (2)	Alabama A&M (2/26)	0	2	6th	Gomez (R)			
8	Conor Davis (3)	Wright State (2/28)	0	0	2nd	Kreuzer (R)			
9	Rankin Woley (1)	Wright State (2/28)	0	0	6th	Deboutte (L)			
10	Ryan Bliss (1)	Wright State (2/29)	0	1	1st	Brehmer (R)			
11	Ryan Bliss (2)	Wright State (2/29)	2	2	4th	Nartker (R)			

	AUBURN CAREER HOME RUN BREAKDOWN										
	1R	2R	3R	GS	Career	Home	Road	Last			
Bliss	4		1		5	3	2	2/29/20			
Brown	1				1	1		2/25/20			
Ceccoli	1				1	1		2/19/20			
Davis	7	3	3	1	14	9	5	2/28/20			
Scheffler	2	1			3	2	1	2/21/20			
Ward	3	1	3	0	7	4	3	2/26/20			
Williams	6	7	7	1	21	10	11	6/8/19			
Wolev	3		1		4	1	3	2/28/20			

	HITT	ING S	TREAKS
	Current	'20	Career
Conor Davis	-	8	11
Ryan Bliss	5	7	10
Rankin Woley	7	7	7
Brody Moore	6	6	6
Judd Ward	2	5	7
Tyler Miller	-	4	4
Matt Scheffler	4	4	10
Steven Williams	: 1	4	6
Brayton Brown	-	3	3
Garrett Farquha	r 2	3	3
Johnny Ceccoli	-	2	2
Kason Howell	1	2	5
Nate LaRue	-	2	2
J.S. Shenker	2	2	2
Mason Greer	-	1	1
Austin Turner	-	1	1
Chase Hall	-	-	2

CHED B	ASE S	<u>TREAKS</u>
Current	'20	Career
18	13	19
2	10	18
8	8	8
5 17	8	25
5	7	10
7	7	17
6	6	6
4	6	13
-	4	4
r 4	4	4
4	4	17
-	4	4
1	3	3
-	2	2
-	1	1
-	1	1
-	-	3
	Current 18 2 8 5 17 5 7 6 4 - r 4 4 -	18 13 2 10 8 8 8 5 17 8 5 7 7 7 7 6 4 6 - 4 1 4 4 - 4 1 3 - 2 - 1

BL	JNT HITS
Plaver	No.
Ryan Bliss	2
TOTAL	2

	<u>SUNTS</u>
Player	No.
Garrett Farguhar	1
Matt Scheffler	1
Judd Ward	1
TOTAL	3

	SAC FLIES
Plaver	No.
Conor Davis	3
Judd Ward	3
Ryan Bliss	2
Chase Hall	1
Nate LaRue	1
Tyler Miller	1
Brody Moore	1
Matt Scheffler	1
Steven Williams	1
TOTAL	14

	DUTFIELD ASSISTS
Plaver	No.
Brayton Brown	
TOTAL	

PINC	<u>H HITS</u>
Player	No.
Brayton Brown	
Mason Greer	2
Johnny Ceccoli	1
TOTAL	7



9 Howell

Farquhar

Moore

Farquhar

Brown

Brown

Turner

Moore

Brown

LaRue

Brown Shenker

Brown



SP

Burns

Owen

Fitts

Horn

Bright

Burns

Owen

Horn

Fuller

Bright

Burns

Owen

Horn

			ALIBLIE	N 2020 GA	MF-RV-GA	ME STARTI	NC I INET	PS	
DATE	OPP	1	2	3	4	5	6	7	8
2/14	Illinois-Chicago	Ward	Bliss	Williams	Davis	Miller	Woley	Scheffler	Moore
2/15	Illinois-Chicago	Ward	Bliss	Williams	Davis	Miller	Woley	Ceccoli	LaRue
2/15	Illinois-Chicago	Ward	Bliss	Williams	Davis	Miller	Woley	Shenker	Scheffler
2/16	Illinois-Chicago	Ward	Bliss	Williams	Davis	Miller	Woley	Shenker	Scheffler
2/19	Oakland	Ward	Bliss	Davis	Miller	Woley	Shenker	Farquhar	Scheffler
2/21	UCF	Ward	Bliss	Davis	Woley	Miller	Shenker	Scheffler	Moore
2/22	UCF	Ward	Bliss	Davis	Woley	Miller	Scheffler	Ceccoli	Farquhar
2/23	UCF	Ward	Bliss	Scheffler	Davis	Woley	Farquhar	Shenker	Brown
2/25	Alabama A&M	Ward	Bliss	Scheffler	Davis	Howell	Miller	Woley	Moore
2/26	Alabama A&M	Ward	Bliss	Williams	Davis	Brown	Moore	Woley	Farquhar
2/28	Wright State	Ward	Bliss	Williams	Davis	Scheffler	Howell	Woley	Moore
2/29	Wright State	Ward	Bliss	Williams	Davis	Scheffler	Howell	Woley	Moore
3/1	Wright State	Ward	Bliss	Davis	Scheffler	Howell	Woley	Miller	Moore
3/6	Chicago State								
3/7	Chicago State								
3/8	Chicago State								
3/10	Georgia Tech								
3/13	Texas A&M*								
3/14	Texas A&M*								
3/15	Texas A&M*								
3/17	Alabama State								
3/20	at Missouri*								
3/21	at Missouri*								
3/22	at Missouri*								
3/26	at Alabama*								
3/27	at Alabama*								
3/28	at Alabama*								
3/31	at UAB								
4/3	Mississippi State*								
4/4	Mississippi State*								
4/5	Mississippi State								
4/7	at Georgia Tech								
4/9	at Georgia*								
4/10	at Georgia*								
4/11	at Georgia*								
4/14 4/16	at Samford								
4/16	Kentucky* Kentucky*								
4/18	Kentucky*								
4/10	Florida A&M								
4/24	at Arkansas*								
4/25	at Arkansas*								
4/26	at Arkansas*								
5/1	Florida*								
5/2	Florida*								
5/3	Florida*								
5/5	UAB								
5/8	at Ole Miss*								
5/9	at Ole Miss*								
5/10	at Ole Miss*								
5/12	Samford								
5/14	LSU*								
5/15	LSU*								
5/16									

^{5/16} LSU* * - SEC Game



•	2020 AUBURN DAS	DEDALL GAME	NUIES											
	AUBURN 2020 GAME-BY-GAME STARTERS													
DATE	OPP	SP	С	1B	2B	3B	SS	LF	CF	RF	DH			
2/14	Illinois-Chicago	Burns	Scheffler	Davis	Moore	Woley	Bliss	Ward	Howell	Williams	Miller			
2/15	Illinois-Chicago	Owen	LaRue	Davis	Farquhar	Woley	Bliss	Miller	Ward	Williams	Ceccoli			
2/15	Illinois-Chicago	Fitts	Scheffler	Davis	Moore	Woley	Bliss	Miller	Ward	Williams	Shenker			
2/16	Illinois-Chicago	Horn	Scheffler	Davis	Farquhar	Woley	Bliss	Miller	Ward	Williams	Shenker			
2/19	Oakland	Bright	Scheffler	Davis	Farquhar	Woley	Bliss	Brown	Ward	Miller	Shenker			
2/21	UCF	Burns	Scheffler	Davis	Moore	Woley	Bliss	Brown	Ward	Miller	Shenker			
2/22	UCF	Owen	Scheffler	Davis	Farquhar	Woley	Bliss	Ward	Turner	Miller	Ceccoli			
2/23	UCF	Horn	Scheffler	Davis	Farquhar	Woley	Bliss	Brown	Ward	Moore	Shenker			
2/25	Alabama A&M	Fuller	Scheffler	Davis	Moore	Woley	Bliss	Brown	Ward	Moore	Howell			
2/26	Alabama A&M	Bright	LaRue	Davis	Farquhar	Woley	Bliss	Brown	Ward	Moore	Williams			
2/28	Wright State	Burns	Scheffler	Davis	Moore	Woley	Bliss	Ward	Howell	Williams	Brown			
2/29	Wright State	Owen	Scheffler	Davis	Moore	Woley	Bliss	Ward	Howell	Williams	Shenker			
3/1	Wright State	Horn	Scheffler	Davis	Moore	Woley	Bliss	Ward	Howell	Miller	Brown			
3/6	Chicago State													
3/7 3/8	Chicago State Chicago State													
3/10	Georgia Tech													
3/10	Texas A&M*													
3/14	Texas A&M*													
3/15	Texas A&M*													
3/17	Alabama State													
3/20	at Missouri*													
3/21	at Missouri*													
3/22	at Missouri*													
3/26	at Alabama*													
3/27	at Alabama*													
3/28	at Alabama*													
3/31	at UAB													
4/3	Mississippi State*													
4/4	Mississippi State*													
4/5	Mississippi State													
4/7	at Georgia Tech													
4/9	at Georgia*													
4/10	at Georgia*													
4/11 4/14	at Georgia* at Samford													
4/14	Kentucky*													
4/17	Kentucky*													
4/18	Kentucky*													
4/21	Florida A&M													
4/24	at Arkansas*													
4/25	at Arkansas*													
4/26	at Arkansas*													
5/1	Florida*													
5/2	Florida*													
5/3	Florida*													
5/5	UAB													
5/8	at Ole Miss*													
5/9	at Ole Miss*													
5/10	at Ole Miss*													
5/12	Samford													
5/14	LSU*													
5/15	LSU*													
5/16	LSU*													

^{* -} SEC Game





OVERALL STATS



2020 Auburn Baseball Overall Statistics for Auburn (as of Mar 01, 2020) (All games Sorted by Batting avg)



Record: 10-3 Home: 10-3 Away: 0-0 SEC: 0-0

Player	avg	gp-gs	ab	r	h	2b	3b	hr	rbi	tb	slg%	bb	hp	so	gdp	ob%	sf	sh	sb-att	ро	а	e fld%
9 Bliss, Ryan	.418	13-13	55	17	23	6	1	2	17	37	.673	4	0	4	0	.443	2	0	3-5	19	22	0 1.000
4 Woley, Rankin	.396	13-13	53	10	21	6	0	1	13	30	.566	4	1	13	0	.448	0	0	0-0	4	23	3 .900
6 Scheffler, Matt	.394	11-11	33	13	13	2	0	1	12	18	.545	7	3	4	0	.523	1	1	1-1	122	11	2 .985
19 Moore, Brody	.359	12-9	39	9	14	1	0	0	7	15	.385	4	1	6	1	.422	1	0	4-4	20	15	0 1.000
24 Davis, Conor	.350	13-13	40	13	14	5	0	3	13	28	.700	11	1	5	1	.473	3	0	0-1	85	4	0 1.000
1 Ward, Judd	.340	13-13	53	14	18	5	1	2	15	31	.585	7	0	12	0	.397	3	1	1-2	12	0	0 1.000
47 Farquhar, Garrett	.333	9-6	24	12	8	1	0	0	8	9	.375	7	2	2	1	.515	0	1	1-1	14	10	3 .889
3 Brown, Brayton	.250	11-7	28	5	7	2	0	1	4	12	.429	3	1	10	1	.344	0	0	0-0	4	2	0 1.000
34 Shenker, John Sam	.250	9-6	20	5	5	1	0	0	4	6	.300	5	3	8	0	.464	0	0	0-0	2	0	0 1.000
10 Miller, Tyler	.188	10-9	32	8	6	0	1	0	5	8	.250	6	0	6	0	.308	1	0	0-0	5	0	0 1.000
41 Williams, Steven	.368	8-7	19	4	7	3	0	0	7	10	.526	5	0	1	0	.480	1	0	0-0	4	0	0 1.000
28 LaRue, Nate	.300	5-2	10	4	3	0	0	0	1	3	.300	1	0	1	0	.333	1	0	0-0	31	3	1 .971
25 Ceccoli, Johnny	.250	7-2	12	3	3	0	0	1	4	6	.500	2	0	5	0	.357	0	0	0-0	0	0	0 .000
13 Greer, Mason	.250	5-0	8	2	2	2	0	0	2	4	.500	0	0	0	0	.250	0	0	0-0	1	0	1 .500
5 Howell, Kason	.211	6-5	19	2	4	3	0	0	1	7	.368	2	1	4	0	.318	0	0	0-0	9	0	0 1.000
16 Turner, Austin	.143	8-1	7	1	1	0	0	0	1	1	.143	0	0	4	0	.143	0	0	0-0	7	0	0 1.000
11 Hall, Chase	.000	2-0	0	0	0	0	0	0	1	0	.000	0	0	0	0	.000	1	0	0-0	3	0	0 1.000
Totals	.330	13	452	122	149	37	3	11	115	225	.498	68	13	85	4	.420	14	3	10-14	345	100	10 .978
Opponents	.237	13	418	44	99	23	1	8	40	148	.354	43	3	157	7	.310	3	4	7-13	318	95	20 .954

LOB - Team (110), Opp (84). DPs turned - Team (9), Opp (6). CI - Team (2), Scheffler, M 2. IBB - Team (2), Davis, Co. 1, Bliss, R. 1. Picked off - Williams, S. 1.

(All games Sorted by Earned run avg)

Player	era	w-I	app gs	cg	sho	sv	ip	h	r	er	bb	so	2b	3b	hr l	b/avg	wp	hn	bk s	sfa s	sha
20 Greenhill, Cody	0.00	0-0	3 0	0	0/0	2	10.2	5	0	0	1	14	0	0	0	.143	0	1	0	0	0
43 Fitts, Richard	2.89	1-0	4 1	0	0/2	o	9.1	7	3	3	4	11	2	0	0	.212	1	0	0	0	0
8 Horn, Bailey	3.18	2-1	3 3	0	0/2	0	11.1	13	4	4	5	16	3	0	1	.289	0	0	0	0	1
32 Burns, Tanner	3.52	2-1	3 3	0	0/0	0	15.1	14	8	6	4	22	5	0	2	.241	2	0	0	0	0
44 Owen, Jack	3.60	2-1	3 3	0	0/0	0	15.0	13	8	6	4	19	3	0	3	.220	0	0	0	0	1
29 Skipper, Carson	0.00	0-0	5 0	0	0/1	0	6.1	3	0	0	1	9	1	0	0	.150	1	0	0	0	0
14 Fuller, Brooks	0.00	1-0	2 1	0	0/2	0	6.0	7	0	0	0	6	1	0	0	.304	0	0	0	0	0
22 Wade, Garrett	0.00	0-0	4 0	0	0/1	0	4.0	1	0	0	4	5	0	0	0	.100	0	0	0	0	0
37 Watson, Ryan	1.80	0-0	4 0	0	0/0	0	5.0	4	1	1	0	5	1	0	0	.222	0	0	0	1	0
27 Thomas, Seb	1.93	0-0	5 0	0	0/1	0	4.2	2	1	1	1	6	2	0	0	.133	0	0	0	0	0
40 Burkhalter, Blake	2.70	0-0	3 0	0	0/0	0	3.1	5	1	1	3	3	0	0	0	.500	0	0	0	1	1
46 Reynolds, Jackson	3.00	0-0	3 0	0	0/0	0	3.0	3	1	1	2	3	0	0	0	.273	1	1	0	0	0
26 Mullins, Hayden	5.79	1-0	4 0	0	0/2	0	4.2	3	3	3	3	8	0	0	1	.188	0	0	0	0	0
21 Bright, Trace	5.87	1-0	2 2	0	0/0	0	7.2	5	5	5	4	12	2	0	1	.185	2	1	0	0	1
18 Barnett, Mason	6.75	0-0	4 0	0	0/2	0	4.0	4	3	3	3	8	1	1	0	.250	1	0	0	0	0
38 Baker, Drew	11.57	0-0	5 0	0	0/0	0	4.2	10	6	6	4	10	2	0	0	.455	4	0	0	1	0
Totals	3.13	10-3	13 13	0	3/3	2	115.0	99	44	40	43	157	23	1	8	.237	12	3	0	3	4
Opponents	8.32	3-10	13 13	0	0/0	2	106.0	149	122	98	68	85	37	3	11	.330	21	13	2	14	3

PB - Team (2), Scheffler, M 2, Opp (1). Pickoffs - Team (4), Scheffler, M 2, Fitts, R. 1, Burkhalter 1, Opp (1). SBA/ATT - Scheffler, M (5-7), LaRue, N. (2-4), Bright, T. (2-3), Fitts, R. (1-2), Burns, T. (1-2), Burkhalter (1-1), Fuller, B. (1-1), Baker, D. (0-1), Reynolds, J. (0-1), Greenhill, C (1-1), Mullins, H. (0-1).







GAMES SUMMARY



2020 Auburn Baseball Games Summary for Auburn (as of Mar 01, 2020) (All games)



Score by innings	1	2	3	4	5	6	7	8	9	Total
Auburn	16	15	11	30	5	14	16	13	2	122
Opponents	3	1	9	6	8	9	4	0	4	44

Oppone	ents		3	T	9	6	8	9	4	U	4	44	
	ī	Record Co Non-Co Hor Aw No No No No No No No No No No No No No	10-3 0-0 10-3 10-3 0-0 0-0 10-3 0-0 2-2				Å	After 	6 leadi traili 7 leadi traili ti 8 leadi traili	ng ed ng ng ed ng	10-0 0-3 0-0 9-0 0-3 0-0 9-0 0-3 0-0		
		1-Ri 2-Ri 5+Ri	ht start un gam un gam un gam ra innin	es es es	8-1 0-0 1-1 8-1 0-0					1	ome ru home r ome ru	un	4-2 2-1 4-0
		Scoring	Shutou	its ns	3-0 0-2 1-1			Opp		1	ome ru home r 2+ H	un	6-0 4-2 0-1
	Oı		6-9 ru 10+ ru : 0-2 ru	ns	3-0 6-0 6-0						e 0 erro 1 erro 2+ erro	or	5-1 4-1 1-1
	·	2-1 2-1 0-1			(• •		e 0 erro 1 err 2+ erro	or	3-1 1-1 6-1			
	_			.st st	7-0 1-0 8-2 2-1			0		t by	oppone oppone s are ti	ent	10-0 0-2 0-1
Record Runs W-L	0 0-0	1 0-1	scores 2 0-1	3 0-1	4 0-0)	5 1-0	6 1-0		7 2-0	8 0-0	9 0-0	10+ 6-0
Record Runs W-L	0 3-0	1 2-0	2 1-0	ores: 3 2-1	4 0-0)	5 0-0	6 2-0) (7)-1	8 0-0	9 0-0	10+ 0-1
Record Inn. W-L	1 6-0	l eadi n 2 8-1	10-2	r: 4 10-0	5 9-0)	6 10-0	7 9-0) 9	8 9-0			
Record Inn. W-L	1 1 1-0	trailin 2 1-0	g afte 3 0-1	4 0-3	5 0-3	1	6 0-3	7 0-3	3 (8)-3			
Record Inn. W-L	1 3-3	tied a 2 1-2	fter: 3 0-0	4 0-0	5 1-0	١	6 0-0	7 0-0) (8)-0			

Current winning streak: 5 Longest winning streak: 5 Longest losing streak: 3

Home attendance : 40822 (13 dates avg = 3140) Away attendance : 0 (0 dates avg = 0) Total attendance: 40822 (13 dates avg = 3140)






TV/RADIO ROSTER



1 JUDD WARD



3 BRAYTON BROWN



4 RANKIN WOLEY



5 KASON HOWELL



6 MATT SCHEFFLER



8 BAILEY HORN



g RYAN BLISS



10 TYLER MILLER



11 CHASE HALL




13 MASON GREER



14 BROOKS FULLER



16 AUSTIN TURNER



18 MASON BARNETT



19 BRODY MOORE



20 CODY GREENHILL



21 TRACE BRIGHT



22 GARRETT WADE



23 PEYTON GLAVINE



24 CONOR DAVIS



25 JOHNNY CECCOLI



26 HAYDEN MULLINS



27 SEB THOMAS



28 NATE LARUE



29 CARSON SKIPPER



31 RAMSEY DAVID



32 TANNER BURNS



34 JOHN SAMUEL SHENKER




37 RYAN WATSON



38 DREW BAKER



40 BLAKE BURKHALTER



41 STEVEN WILLIAMS



43 RICHARD FITTS



44 JACK OWEN



46 JACKSON REYNOLDS



47 GARRETT FARQUHAR





35 KARL NONEMAKER



39 GABE GROSS



15 TIM HUDSON

