

2020 AUBURN BASEBALL

AUBURN ATHLETICS COMMUNICATIONS: 392 SOUTH DONAHUE DRIVE || AUBURN, AL 36849 || AUBURNTIGERS.COM || @AUBURN_BASEBALL

2020 SCHEDULE Time/Result Date Opponent Day FRI FEB. 14 ILLINOIS-CHICAGO (SECN+) W, 5-3 FEB. 15 ILLINOIS-CHICAGO (SECN+) SAT W. 18-1 SAT FEB. 15 ILLINOIS-CHICAGO W, 7-3 SUN FEB. 16 ILLINOIS-CHICAGO W, 14-0 (7) WED FEB. 19 OAKLAND W, 17-1 FRI FEB. 21 UCF L, 1-3 SAT FEB. 22 UCF L, 3-7 FEB. 23 UCF SUN L, 2-12 FEB. 25 ALABAMA A&M 5 PM THE WED FEB. 26 ALABAMA A&M 5 PM FRI FEB. 28 WRIGHT STATE 6 PM FEB. 29 WRIGHT STATE 2 PM SAT SUN MAR. 1 WRIGHT STATE 1 PM TUE MAR. 3 SAMFORD 6 PM FRI MAR. 6 CHICAGO STATE **6 PM** SAT MAR. 7 CHICAGO STATE 2 PM MAR. 8 CHICAGO STATE 1 PM SUN TUE MAR. 10 GEORGIA TECH 6 PM WED MAR, 11 WOFFORD **6 PM** FRI MAR. 13 TEXAS A&M* **6 PM** SAT MAR. 14 TEXAS A&M* 2 PM SUN MAR. 15 TEXAS A&M* 1 PM TUE MAR. 17 ALABAMA STATE 6 PM Fri Mar. 20 at Missouri* 6:30 pm Sat Mar. 21 at Missouri 2 pm Sun Mar. 22 at Missouri* 1 pm Mar. 26 at Alabama* Thu 6 pm Mar. 27 at Alabama* 7:30 pm Fri Sat Mar. 28 at Alabama³ 1 pm Tue Mar. 31 at UAB 6 pm **APR. 3** MISSISSIPPI STATE* FRI **6 PM APR. 4 MISSISSIPPI STATE*** 2 PM SAT SUN APR. 5 MISSISSIPPI STATE* 11 AM Tue Apr. 7 at Georgia Tech 3 pm Thu Apr. 9 at Georgia³ 6 pm Fri Apr. 10 at Georgia* 6 pm Sat Apr. 11 at Georgia* 12 pm Apr. 14 at Samford 6:30 pm Tue THU APR. 16 KENTUCKY* 6 PM FRI **APR. 17 KENTUCKY* 8 PM APR. 18 KENTUCKY*** SAT 2 PM TUE APR. 21 FLORIDA A&M 5 PM Apr. 24 at Arkansas* 6:30 pm Fri Sat Apr. 25 at Arkansas 6:30 pm Sun Apr. 26 at Arkansas 1:30 pm FRI MAV 1 FLORIDA* **6 PM** MAY 2 FLORIDA* 2 PM SAT SUN MAY 3 FLORIDA* 1 PM MAY 5 **6 PM** TUE UAB Fri May 8 at Ole Miss* 6:30 pm Sat May 9 at Ole Miss* 7 pm Sun May 10 at Ole Miss* 1:30 pm THU MAY 14 LSU* 6 PM FRI MAY 15 LSU* **6 PM** MAY 16 LSU* 3:30 PM **POSTSEASON** May 19-24 SEC Tournament **TBA** May 29-June 1 NCAA Regionals TBA June 5-8 NCAA Super Regionals TBA lune 13-24 NCAA College World Series TBA

Home games in **BOLD CAPS**

All home games at Plainsman Park | All times central



GAMES 9-10

AUBURN, ALA. (Samford Stadium-Hitchcock Field at Plainsman Park)



#20 AUBURN TIGERS (5-3, 0-0 SEC)

Head Coach: Butch Thompson (Birmingham-Southern, 1992)

Career Record: 185-134 (6th season) | Record at Auburn: 146-113 (5th season)



VS.

ALABAMA A&M BULLDOGS (0-8, 0-0 SWAC)

Head Coach: Manny Lora (Alabama A&M, 2014)

Career Record: 15-42 (2nd season) | Record at AAMU: 15-42 (2nd season)

» QUICK HITTERS

- Auburn was swept in non-conference play for the first time since 2010 last weekend.
- The Tigers defeated Oakland, 17-1, in the first midweek contest of the season last Wednesday.
- Brooks Fuller is set to make his first start of the season and ninth start of his career Tuesday. His last start came on May 14 of last year vs. North Alabama.
- Trace Bright picked up his first career win in his collegiate debut vs. Oakland last Wednesday. He allowed one run on two hits with one walk and six strikeouts in 3.0 innings pitched.
- The Auburn pitching staff has struck out 10 or more batters in eight straight games to start the season. It marks the longest streak with double digit strikeouts in the Stat Crew era (since 1993).
- The team's 95 strikeouts through eight games are the most since striking out 112 batters through eight games in 1997.
- Auburn is 11-0 all-time against Alabama A&M and has outscored the Bulldogs 120-20 in the series. The Tigers have scored 10 or more runs in seven of the previous meetings, including each of the last three.

PITCHING MATCHUP

PITCHING MATCHUP		
AUBURN		ALABAMA A&M
TUE SO LHP Brooks Fuller	(0-0, 0.00) vs. TBD	
WED FR RHP Trace Bright	(1-0, 3.00) vs. TBD	

GAME INFO

Date: Tuesday-Wednesday, Feb. 25-26, 2020

Game Time: 5 pm / 5 pm

Site: Auburn, Ala./ Plainsman Park (4,096)

TV: SEC Network+ (Wednesday)

Talent: JJ Jackson (pxp), Kasey Cooper (color)

Radio: WTGZ-93.9 FM | AuburnTigers.com | TuneIn

Talent: Andy Burcham, Brad Law
Live Stats: StatBroadcast.com
Twitter Updates: @AuburnBaseball
Postgame Recap: AuburnTigers.com
Series History: Auburn leads, 11-0
Auburn: Auburn leads, 11-0

Huntsville: Never met **Neutral Site**: Never met

Last Meeting: Auburn 10, Alabam A&M 2 (Feb. 20, 2019)

Streak: W11

AUBURN 5-3, 0-0 SEC

Team Leaders

Batting Average: SO IF Ryan Bliss (.429)
Runs: SO IF Ryan Bliss (9)
2B: SR IF Rankin Woley (6)
HR: Three tied (1)
RBI: SO IF Ryan Bliss (12)
Stolen Bases: SO IF Ryan Bliss (2-3)

ALABAMA A&M

0-8, 0-0 SWAC

Head Coach: Manny Lora (Alabama A&M, 2014)

Career: 15-42 (2nd season) **at AAMU:** 15-42 (2nd season)

Team Leaders

Batting Average: FR OF JanMikell Bastardo (.357)
2B: FR OF JanMikell Bastardo (3)
HR: SO IF Trevor Berkemeyer (1)
RBI: SO C Dillon Roop (5)

POT	POTENTIAL STARTING LINEUP													
Pos. # Player AVG AB R H 2B 3B HR RBI SB-SBA														
С	6	Matt Scheffler	.286	21	6	6	1	0	1	6	1-1	4		
1B	24	Conor Davis	.286	21	6	6	2	0	0	6	0-1	8		
2B	19	Brody Moore	.350	20	4	7	1	0	0	3	1-1	1		
3B	4	Rankin Woley	.382	34	5	13	6	0	0	8	0-0	1		
SS	9	Ryan Bliss	.429	35	9	15	4	1	0	12	2-3	2		
LF	3	Brayton Brown	.364	11	3	4	2	0	0	2	0-0	3		
CF	1	Judd Ward	.313	32	8	10	3	1	1	5	1-2	5		
RF	10	Tyler Miller	.208	24	6	5	0	1	0	4	0-0	4		
DH	34	John Samuel Shenker	.267	15	4	4	1	0	0	5	0-0	4		



AUBURN'S RECORD WHEN...

AGBORN S RECORD WILLIAM		Under
	2020	Thompson
Overall	5-3	146-113
SEC		53-66
Non-Conference	5-3	81-37
Postseason		15-13
Home	5-3	98-47
Away		33-51
Neutral		13-13
Current streak	<u>L3</u>	L3
Last 5 games	2-3	2-3
Last 10 games		
Situational:		
AU scores first	4-2	94-38
Opp. scores first	1-1	<u>52-75</u>
AU scores 4+ runs	5-0	133-44
AU scores 3 runs or less	0-3	13-69
AU leads after 7 innings	4-0	118-10
8 innings	4-0	138-9
AU trails after 7 innings	0-3	11-86
8 innings	<u>0-3</u>	<u>4-91</u> 15-14
Game tied after 7 innings 8 innings		<u>15-14</u> 2-9
Extra Innings		6-10
1-run games		29-28
2-run games	1-1	17-8
3-run games		18-16
Games decided by 5+ runs	3-1	70-35
vs. LH Starter	2-2	45-34
vs. RH Starter	3-1	100-79
More hits than opponent	5-0	106-19
Fewer hits than opponent	0-2	25-86
Hits are tied	0-1	13-9
AU has 10+ hits	4-0	88-41
Opp. has 10+ hits	0-1	37-70
Hit a home run	2-1	92-37
Opp. hits a home run AU quality start	3-3 	60-68
Opp. quality start	0-1	<u>51-18</u> 19-47
AU commits no errors	3-1	62-28
Opp. commits no error	3-1	38-56
By Day:	1 1	22.21
Sunday	1-1	22-21
Monday		1-2
	1-0	<u>30-16</u> 11-4
Thursday	1-0	5-11
Friday	1-1	36-24
Saturday	1-1	38-35
Day Games (first pitch before 6 p.m.)	5-3	85-60
Night Games (first pitch after 6 p.m.)		61-53
Doubleheaders	2-0	20-10
D. Month.		
By Month: February	5-3	31-10
March	<u> </u>	52-24
April		31-36
May		21-35
June		10-7
By Jersey:		
White	1-1	45-24
Blue	1-0	23-21
Orange	2-1	33-22
Gray		16-30
Pinstripes	1-1	19-14
Cream Throwback		8-2

UNIVERSITY INFORMATION

Location Auburn, Ala. **Enrollment** 30, 440 Founded October 1, 1856 Nickname **Tigers** Colors Burnt Orange and Navy Blue **President** Dr. Jay Gogue **Athletics Director** Allen Greene Southeastern (SEC West) Conference Stadium / Capacity Samford Stadium-Hitchcock Field at Plainsman Park / 4,096

Ticket Office Phone 855-282-2010

BASEBALL COACHING / SUPPORT STAFF

Butch Thompson (Birmingham-Southern, 1992) **Head Coach** Record at Auburn / Seasons 146-113 (.564) / 5th **Career Coaching Record / Seasons** 185-134 (.580) / 6th **Assistant Coach** Karl Nonemaker (Vanderbilt, 2002) **Assistant Coach** Gabe Gross (Auburn, 2012) Tim Hudson (Auburn) **Volunteer Assistant Student Assistant** Dan Gamache (Auburn) **Director of Operations** Greg Drye (Southern Miss, 1998) Special Asst. to Head Coach Randall Dickey (Ouachita Baptist, 1983) Player Development & Data Analyst Blake Logan (Auburn, 2017) Athletic Trainer Anthony Sandersen (South Dakota State, 2004) Strength & Conditioning Chris Joyner (Minnesota State - Mankato, 2001)

PROGRAM HISTORY

Modern Era Program Record (since 1949) 1,955-1,346-4 (.592) College World Series Appearances / Last 5 / 2019 **College World Series Record** 3-10 (.231) NCAA Regional Appearances/ Last 22 / 2019 **NCAA** Regional Record 51-45 (.531) NCAA Super Regional Appearances / Last 3 / 2019 **NCAA Super Regional Record** 3-5 (.375) **Last Postseason Opponent** Louisville / 2019 College World Series Result Lost, 5-3

POSTSEASON HISTORY

College World Series Appearances: 5 (1967, 1976, 1994, 1997, 2019)

Super Regional Appearances: 3 (1999, 2018, 2019)

NCAA Regional Appearances: 22 (1963, 1967, 1976, 1978, 1987, 1989, 1993-95, 1997-2003, 2005, 2010, 2015, 2017, 2018, 2019)

NCAA Regional Titles: 7 (1967, 1976, 1994, 1997, 1999, 2018, 2019)

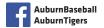
MEDIA RELATIONS

Baseball Contact: George Nunnelley, Asst. Director - Athletics Comm.

Cell: 502-609-9982

Email: gnunnelley@auburn.edu

Twitter: @gnunnelley
Associate AD: Kirk Sampson







2020 AUBURN BASEBALL ROSTER											
Name	Pos.	CI.	B/T	Ht.	Wt.	Exp.	Hometown (Previous School)				
Judd Ward	OF	Jr.	L/R	6-1	195	2L	Russellville, Ala. (Russellville)				
Brayton Brown	OF	Fr.	R/R	5-9	180	HS	Selma, Ala. (Morgan Academy)				
Rankin Woley	IF	Sr.	R/R	6-0	210	1L	Atlanta, Ga. (Chattahoochee Valley)				
Kason Howell	OF	So.	R/R	6-0	185	1L	Argyle, Texas (Liberty Christian)				
Matt Scheffler	C	Sr.	R/R	6-2	190	1L	Kirkland, Wash. (Pierce)				
Bailey Horn	LHP	R-Jr.	L/L	6-2	212	1L	West, Texas (McLennan)				
Ryan Bliss	IF	So.	R/R	5-9	165	1L	LaGrange, Ga. (Troup)				
Tyler Miller			•				Spanish Fort, Ala. (East Mississippi)				
							Roanoke, Ala. (Southern Union)				
							Colleyville, Texas (Colleyville Heritage)				
							Auburn Ala. (Auburn)				
							Buford, Ga. (Buford)				
							Cartersville, Ga. (Cartersville)				
							Oneonta, Ala. (Oneonta)				
							Russellville, Ala. (Russellville)				
							Montgomery, Ala. (Trinity Presbyterian				
							Hartselle, Ala. (Hartselle)				
							Alpharetta, Ga. (Blessed Trinity)				
							Roswell, Ga. (Blessed Trinity)				
							Tyler, Texas (All Saints Episcopal)				
							Gallatin, Tenn. (Hendersonville)				
							Brookhaven, Ga. (Marist)				
							Mobile, Ala. (McGill-Toolen)				
							Trussville, Ala. (Hewitt-Trussville)				
							Dacula, Ga. (Buford)				
							Decatur, Ala. (Decatur)				
							Albany, Ga. (Colquitt County)				
							Auburn, Ala. (Auburn)				
							Montgomery, Ala. (Chipola)				
							Dothan, Ala. (Northview)				
							Albany, Ga. (Deerfield-Windsor) Helena, Ala. (Helena)				
							Aliso Viejo, Calif. (J Serra)				
							Opelika, Ala. (Shelton State)				
							Hoover, Ala. (Shelton State)				
Garrett Farquilar	IF	Jr.	K/K	5-11	105	JC	noover, Ala. (Sherton State)				
				AFF							
•							Fifth Year				
							Third Year				
							Third Year				
							First Year				
					h		First Year				
					1.6		Fifth Year				
				tne Hea	ia Load	n	Sixth Year				
							Third Year				
						nalyst					
chris Joyner	51	rength i	t Conu	ונוטווווּצַ	3		Second Year				
CCHELLIED											
SCHEFFLER Samuel SHENKER											
	Brayton Brown Rankin Woley Kason Howell Matt Scheffler Bailey Horn Ryan Bliss Tyler Miller Chase Hall Mason Greer Brooks Fuller Austin Turner Mason Barnett Brody Moore Cody Greenhill Trace Bright Garrett Wade Peyton Glavine Conor Davis Johnny Ceccoli Hayden Mullins Seb Thomas Nate LaRue Carson Skipper Ramsey David Tanner Burns John Samuel Shenker Ryan Watson Drew Baker Blake Burkhalter Steven Williams Richard Fitts Jack Owen Jackson Reynolds Garrett Farquhar Butch Thompson Karl Nonemaker Gabe Gross Tim Hudson Dan Gamache Greg Drye Randall Dickey Anthony Sandersen Blake Logan Chris Joyner	Name Judd Ward Brayton Brown Rankin Woley Kason Howell Matt Scheffler Bailey Horn Ryan Bliss Tyler Miller Chase Hall Chase Hall Chase Hall Chasen Brown Cody Greenhill Chasen Brody Moore Cody Greenhill Chase Hall Chasen Brody Moore Cody Greenhill Chasen Brody Conor Davis Cody Greenhill Chasen Brody Conor Davis Cody Greenhill Chasen Brody Cody Greenhill Chasen Chasen Cody Greenhill Chasen Chasen Cody Greenhill Chasen Chasen Cody Greenhill Chasen Chasen Cody Greenhill Chasen Cody Greenhill Chasen Chasen Cody Greenhill Chasen Chase	Name Judd Ward Brayton Brown Rankin Woley Kason Howell Matt Scheffler Bailey Horn Ryan Bliss Tyler Miller Chase Hall Chase Hall	Name Pos. CI. B/T Judd Ward OF Jr. L/R Brayton Brown OF Fr. R/R Rankin Woley IF Sr. R/R Kason Howell OF So. R/R Matt Scheffler C Sr. R/R Bailey Horn LHP R-Jr. L/L Ryan Bliss IF So. L/R Chase Hall C R-Sr. R/R Mason Greer IF So. L/R Chase Hall C R-Sr. R/R Mason Greer IF Fr. L/R Brooks Fuller LHP So. L/L Austin Turner OF Fr. L/L Mason Barnett RHP Fr. R/R Brody Moore IF So. R/R Cody Greenhill RHP Jr. R/R Trace Bright RHP Fr. R/R Garrett Wade LHP So. L/L Peyton Glavine LHP Jr. R/L Conor Davis IF Sr. R/R Johnny Ceccoli IF Fr. L/R Hayden Mullins LHP Fr. R/R Nate LaRue C Fr. R/R Carson Skipper LHP So. L/L Ramsey David RHP Fr. R/R Tanner Burns RHP Jr. R/R John Samuel Shenker IF R-So. R/R Ryan Watson RHP Sr. R/R Drew Baker RHP So. R/R Blake Burkhalter RHP Fr. R/R Steven Williams OF Jr. L/R Richard Fitts RHP So. R/R Black Owen LHP Jr. L/L Jackson Reynolds RHP So. R/R Garrett Farquhar IF Jr. R/R FRONUNCIATION GUIDE YCECCOLI Suh-CO-lee Thompson Strength & Cond	Judd Ward Judd Ward Jir L/R Jir R/R Jir R/R	Name	Name				







BUTCH THOMPSON

HEAD COACH

THE AUBURN SKIPPER

- Eight College World Series appearances / 17 postseason appearances
- 2013 National Runner-up (Mississippi State)
- · 2001 National Champion (Birmingham-Southern)
- 2014 Baseball America/ABCA National Assistant Coach of the Year
- · 2006 FCA Coach of the Year
- · Coached 14 pitchers who went on to pitch in the Major Leagues
- Recruited and coached 31 pitchers who were drafted out of college that weren't drafted out of high school

Butch Thompson enters his fifth season at the helm of the program in 2020, posting a record of 141-110 in his first four seasons. He led the program to the first College World Series appearance in 22 years in 2019 and has taken the Tigers to three straight regionals for the first time since 2001-03.

Butch Thompson was named Auburn's head baseball coach on October 22, 2015 and enters his fifth season with the Tigers in 2020.

Thompson, who spent three seasons as an assistant coach and recruiting coordinator at Auburn from 2006-08, returned to The Plains after seven seasons at Mississippi State as both associate head coach and pitching coach.

A native of Amory, Miss., Thompson has coached 27 Division I All-Americans and 39 all-conference performers. He has seen 14 of his former pitchers make their Major League Baseball debuts, including eight since 2014. Thompson has also turned 31 pitchers who went undrafted out of high school into MLB draft picks.

Thompson had three pitchers drafted in the first 11 rounds in 2014 and five pitchers drafted, including three in the top 10 rounds, in 2013. He added a firstround selection in the 2016 draft, a third-round pick in Keegan Thompson in 2017 and the first No. 1 overall pick in program history in Casey Mize in 2018.

Along with his pitching pedigree, Thompson is also considered one of the top recruiters in the country. Since 2003, he has secured 13 recruiting classes that were ranked in the top 10 by either Baseball America or Perfect Game, including the No. 5 signing class in 2017 and a program record No. 4 class in 2018. His classes signed from 2006-08 at Auburn each ranked in the top 18 nationally, including the No. 5 class in 2008, which included All-American and SEC Player of the Year Hunter Morris.

In 27 years of coaching at the collegiate level, including 18 in the Southeastern Conference, Thompson has coached eight College World Series participants, including leading the Tigers to the program's first trip to the College World Series in 22 years in 2019. Thompson has also coached one national champion and a national runner-up, won nine conference championships and made 17 postseason appearances. He has also served as an assistant under three National Coach of the Year recipients.

Thompson was named the 2006 Fellowship of Christian Athletes SEC Coach of the Year while at Auburn and the 2014 Baseball America and American Baseball Coaches Association (ABCA) National Assistant Coach of the Year while at Mississippi State.

Thompson has returned the Tigers to prominence in four seasons on The Plains as he has guided the team to a 141-110 overall record and three straight NCAA Tournament appearances for the first time since 2001-03, including back-to-back super regionals for the first time in program history. After advancing to the College World Series a season ago and a winner-take-all game three in the Gainesville Super Regional in 2018, the Tigers have finished each of the last two seasons ranked as high as No. 8 and No. 9, respectively. It marks the third time in program history the team has finished back-to-back seasons in the top 10.

Entering the postseason as the No. 2 seed in the Atlanta Regional, Auburn became the only program to swept a regional on the road in each of the last two seasons before also becoming the first team to defeat North Carolina in a Chapel Hill Super Regional, punching its ticket to Omaha for the first time since 1997.

In seven seasons at MSU, Thompson made four NCAA regional trips, two Super Regionals, won the SEC Tournament and advanced to the College World Series finishing as NCAA runner-up in 2013. In three of his last four seasons in Starkville, the Bulldogs' staff ERA finished no higher than 3.06. Thompson's 2013 pitching staff was one of two nationally to finish in the top 15 in ERA, strikeouts per nine



innings and hits allowed per nine innings.

In addition to his experience at Auburn and Mississippi State, Thompson also spent four seasons at Georgia from 2002-05, including a trip to the College World Series in 2004. While there, he guided the development of future Major Leaguers Josh Fields, Mitchell Boggs and Brooks Brown.

Thompson launched his coaching career as pitching coach and top assistant at Huntingdon College (Ala.) in 1993, before returning to his alma mater in Birmingham, where he helped lead the Panthers to back-to-back Southern States Conference Championships and in 1995 coached BSC to its first NAIA World Series berth.

Thompson left BSC briefly to serve as head coach at Jefferson State Community College in Birmingham in 1997. While at JSCC, he was honored as the Regional Tournament Coach of the Year, the ABCA Alabama Junior College Coach of the Year and the Southeast Region Coach of the Year after guiding JSCC to a 39-21 mark, the AJCAA Region 22 State Championship and a thirdplace finish in the NJCAA Division II World Series.

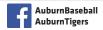
He returned to Birmingham-Southern as top assistant the following season, beginning a four-year run during the most successful span in BSC baseball history. The Panthers won 196 games and four TranSouth Conference Championships and made three-consecutive appearances in the NAIA World Series. BSC's 2001 team posted a school-best 55-11 mark and captured the NAIA National Championship.

In 2002, Thompson joined the SEC baseball coaching fraternity as a pitching coach and recruiting coordinator at Georgia and has been a part of the league for the past 17 seasons.

Thompson currently serves as the large-school representative for the Alabama Baseball Coaches Association and is an All-American committee member representing the South region for the ABCA.

Thompson prepped at Amory (Miss.) High School and later starred as a pitcher at Itawamba (Miss.) Community College from 1989-90. On Oct. 25, 2014, Thompson was inducted into the ICC Athletic Hall of Fame.

He earned a Bachelor's Degree in History at BSC in 1992 and completed a Master's Degree in Sports Administration at UAB in 1996. He is married to the former Robin Ashe of Birmingham, Ala., and they are the parents of three daughters, Anna, Olivia and Madelyn.





· Alabama A&M enters the pair of midweek contests with

a 0-8 overall record after falling in a four-game series

• Offensively, the Bulldogs are hitting .206 as a team and

are led by JanMikell Bastardo's .357 clip. Dillon Roop leads

the team with five RBI after collecting a pair in the series

• On the mound, A&M has turned in a 13.43 staff ERA and

• Auburn has struck out 95 batters in its first eight games,

marking the most strikeouts through eight games since 1997.

• The team has recorded double digit strikoutes in all eight

games this season, marking the first time in the Stat Crew

• The Tigers rank seventh in the country in strikeouts and

• Auburn has welcomed 26,106 fans through the gates

of Plainsman Park this season, including 13,747 during opening weekend. The Tigers currently rank 11th in the country in total attendance and 16th in average attendance.

• The attendance of 3,753 on Opening Night was the third-

• The 2020 season marks the first time in program history

that reserved season tickets have been sold out. The team

has increased season ticket sales in each of head coach

Butch Thompsons five seasons - 1.638 (2016), 1.645 (2017).

1,991 (2018), 2,163 (2019) and 2,297 (2020).

largest recorded for a season opener in program history.

has struck out 54 batters through the first eight games.

NATIONAL POLLS

BASEBALL AMERICA

Week 2

- 1. Florida*
- 2. Texas Tech
- 3. Vanderbilt
- 4. Mississippi State*
- 5. Michigan
- 6. Miami
- 7. Louisville
- 8. Arizona State
- 9 Arkansas
- 10. Georgia*
- 11. UCLA
- 12. Florida State
- 13. Ole Miss*
- 14. LSU*
- 15. Oklahoma
- 16. Duke
- 17. N.C. State
- 18. Dallas Baptist
- 19. Georgia Tech*
- 20. East Carolina
- 21. UCF*
- 22. North Carolina
- 23. Oklahoma State

NCBWA

Week 2

- 24. AUBURN
- 25. Arizona

1. Florida

2. Arkansas*

3. Texas Tech

4. Vanderbilt

8. N.C. State

9. Louisville

11. Arizona State

12. Florida State

13. Texas A&M*

17. East Carolina

19. Georgia Tech*

22. Dallas Baptist

23. North Carolina

28. Oklahoma State

24. Tennessee

25. UCF*

26. TCU

27. Texas

29. Clemson

30. Arizona

10. Miami

14. Duke

16. LSU*

15. Ole Miss*

18. Michigan

20. Oklahoma

21. AUBURN

6. Mississippi State*

5. Georgia*

7. UCLA

D₁ BASEBALL

Week 2

- 1. Florida*
- 2. Vanderhilt
- 3. Louisville
- 4. Georgia*
- 5. Texas Tech 6. Arkansas
- 7. Miami
- 8. Mississippi State*
- 9. Florida State
- 10. UCLA
- 11. LSU*
- 12. Arizona State
- 13. N.C. State
- 14. Duke
- 15. Ole Miss*
- 16. Michigan
- 17. Georgia Tech* 18. Texas A&M*
- 19. UCF*

20. AUBURN

- 21. East Carolina
- 22. Oklahoma
- 23. Dallas Baptist
- 24. Tennessee

1. Florida

2. Louisville

3. Vanderbilt

4. Texas Tech

6. Mississippi State*

8. Arizona State

5. Arkansas*

7. UCLA

9. Georgia*

10. Duke

11. Miami

12. Michigan

13. AUBURN

15. Oklahoma

16. Ole Miss*

17. N.C. State

18. Texas A&M*

20. North Carolina

24. Oklahoma State

21. Fast Carolina

19. Tennessee

22. LSU*

23. Texas

25. Virginia

14. Florida State

25. Long Beach State

PERFECT GAME

Week 2

USA TODAY

Preseason

- 1. Vanderbilt
- 2. Louisville
- 3. Texas Tech
- 4. Georgia*
- 5. Arkansas*
- 6. Mississippi State*
- 7. Miami
- 8. UCLA

9. AUBURN

- 10. Florida*
- 11. Michigan
- 12. LSI J*
- 13. Arizona State
- 14. Florida State*
- 15. Stanford
- 16. North Carolina
- 17. Oklahoma State
- 18 N.C. State
- 19. East Carolina
- 20. Duke
- 21. Texas A&M*
- 22. Georgia Tech*
- 23. Ole Miss*
- 24. Wake Forest
- 25. Oregon State

COLLEGIATE BASEBALL

Week 2

- 2. Florida*
- 3. Arkansas*
- 4. Texas Tech
- 5. Vanderbilt
 - 6. Mississippi State*
 - 7. Louisville
 - 8. Georgia*
 - 9. Michigan
 - 10. N.C. State 11. Florida State
 - 12. Arizona State
 - 13. Miami
 - 14. Ole Miss*
 - 15. Texas A&M*
 - 16. Texas
 - 17. UCF

18. AUBURN

- 19. LSU*
- 20. North Carolina
- 21. TCU
- 22. Pepperdine
- 23. Tennessee 24. East Carolina
- 25. Long Beach State
- 26. Clemson
- 27. Central Michigan
- 28. Oklahoma State
- 29. Tulane
- 30. Georgia Tech*

WELCOME HOME, HUDDY

NEWS & NOTES

against the Broncos.

PUNCHING 'EM OUT

SCOUTING THE BULLDOGS

against Western Michigan last weekend.

era (since 1993) to accomplish the feat.

16th in strikeouts per nine innings (12.2).

PACKED PLAINSMAN PARK

- Former Auburn great and 17-year MLB veteran Tim Hudson returns to the Auburn baseball program as the volunteer assistant and pitching coach in 2020.
- Hudson posted a 222-133 record with a 3.49 ERA in his MLB career and is the winningest MLB pitcher in SEC history. Eligible for the Hall of Fame ballot next year, Hudson was a four-time All-Star and 2014 World Series champion with the San Francisco Giants. He is a member of the Atlanta Braves Hall of Fame and Alabama Sports Hall of Fame.

HISTORIC RUN

- Auburn's appearance in the 2019 College World Series was the team's fifth all-time and the first since 1997.
- The Tigers have been to three straight regionals for the first time since 2001-03 and two straight super regionals for the first time in program history.
- The team has won 118 games in the last three seasons, marking the most wins in a three-year span since winning 124 games from 1999-2001.

AUBURN IN THE POLLS BA D1 CB NC PG USA

Pre. 13 8 8 10 6 9 2/17 12 8 8 10 5 2/24 24 20 18 21 13











GETTING IT STARTED

- Judd Ward and Ryan Bliss have hit first and second in the Auburn lineup in all eight games this season.
- The duo is hitting a combined .373 (25-for-67) with 17 runs, seven doubles, two triples, one home run and 17 RBI.
- Ward and Bliss are hitting a combined .500 (7-for-14) in the first inning this season. Ward is 3-for-7 with three runs, two doubles, a triple and a walk. Bliss is 4-for-7 with three runs, one RBI and a walk.

STRONG STARTS

- Auburn started the 2018 season 15-0, marking the second-best start in program history, and and was 20-2 to start the 2019 season, which was tied for the best 22-game start in history.
- Auburn is 43-13 (.768) against nonconference opponents in the regular season dating back to 2018, including 25-6 (.806) on the weekend.

PRESEASON RECOGNITION

- Coming off an All-American campaign in 2019, junior right-hander Tanner Burns has been named preseason All-SEC, a preseason All-American by Baseball America, Collegiate Baseball, D1 Baseball and Perfect Game, and a member of the Golden Spikes Award preseason watch list for the second straight season.
- Burns went 4-4 with a 2.82 ERA in 2019 and joined Casey Mize as just the second pitcher since 2000 to strike out 100 or more batters in a season.

GAP-TO-GAP

- Auburn ranks third in the country and first in the SEC with 24 doubles this season.
- The team hit 22 doubles in the first five games, marking the most through five games in the Stat Crew era (since 1993) and the most in any five-game stretch since hitting 26 doubles in five games from Feb. 8-13, 2000.

BULL IN THE PEN

- Junior reliever Cody Greenhill recorded his 18th career save in the season opener, ranking sixth in program history in the category. He would move into a tie for fourth in program history with two more saves.
- Greenhill ranked tied for second in the league with 12 saves in 2019, including seven in SEC play.
- He joined Burns as a preseason All-American, earning the recognition from NCBWA. He was also named preseason All-SEC and to the NCBWA Stopper of th Year Award watch list for the second straight season.

ALL-SEC TIGER TRIO

- Senior infielder Rankin Woley joined Burns and Greenhill as a preseason All-SEC honoree, marking the first time Auburn had multiple members recognized by the league's head coaches in the preseason.
- The Tigers were one of four teams joining Arkansas, Mississippi State and Vanderbilt
 with three or more preseason all-SEC honorees.

GARNERING ATTENTION

- Auburn was picked by the league's head coaches to finish tied for third in the SEC West.
- The team picked up two first-place votes in the division and one vote as the overall conference champion.
- The third place finish is the highest Auburn has been picked in the sixth addition of the preseason coaches poll.

WEALTH OF EXPERIENCE

 Auburn returns seven everyday starters and 10 pitchers, including eigth who threw 35 or more innings, from last year's College World Series team

HOME SWEET HOME

- Auburn opens the 2020 season with 23 consecutive games at Plainsman Park and has 37 home games on the schedule.
- Despite getting swept by UCF last weekend, the Tigers are 55-19 (.743) at home since the start of the 2018 season.

TIGERS IN THE DRAFT

- Auburn had five players selected in the 2019 MLB Draft, imarking the 14th straight season the team has had multiple players drafted
- The Tigers have also had at least one player selected for 45 straight years, which is tied for the longest streak in the SEC.

BIG LEAGUE TIGERS

- In 2018, former Auburn pitcher Trey Wingenter became the 51st player in Auburn history to appear in the Major Leagues. He made his MLB debut for the San Diego Padres on Aug. 7, 2018.
- Wingenter was one of three former Tigers to spend the entirety of the 2019 season on a big league roster, joining Josh Donaldson (Braves) and Garrett Cooper (Marlins). Grant Dayton also appeared for the Braves last season.
- Coming off a 2018 season in which he spent some time on the DL, Donaldson bounced back with the Braves and hit 37 home runs with 94 RBI en route to being named the NL Comeback Player of the Year.

TAKE 'EM TO SCHOOL

 Auburn has 12 players on its team that chose to attend Auburn rather than sign a professional contract, including four players who were selected in the 2019 draft in June.

Player	Year	Round	
Team			
Drew Baker	2019	16th	LA (NL)
Ryan Bliss	2018	30th	Boston
Tanner Burns	2017	37th	NY (AL)
Peyton Glavine	2017	37th	LA (AL)
Mason Greer	2019	37th	Arizona
Kason Howell	2018	20th	Boston
Nate LaRue	2019	25th	Toronto
Tyler Miller	2018	23rd	Pittsburgh
Jack Owen	2019	21st	St. Louis
Garrett Wade	2018	38th	Tampa Bay
Ryan Watson	2016	39th	LA (NL)
Steven Williams	2017	35th	NY (AL)

GAMEDAY EXPERIENCE: SAMFORD STADIUM-HITCHCOCK FIELD AT PLAINSMAN PARK

» Auburn's baseball home for the past 70 seasons, Samford Stadium-Hitchcock Field at Plainsman Park seats 4,096, including 3,227 chairback seats. Auburn's baseball field has been called a renaissance of Camden Yard proportions and received a new 24x64 foot video board, sound system and lighting prior to 2017.







THE LAST TIME...

BATTING SUPERLATIVES PITCHING SUPERLATIVES Anfernee Grier at Kennesaw St. [5-for-6] (4/12/16) Tyler Johnstone vs. Elon [6-for-7, 2B, 3B] (2/25/05) 5 hits in a game 6 hits in a game INDIVIDUAL Nine-inning no-hitter Casev Mize vs. Northeasterm (3/9/18) (combined)

Mike Mueller [2.0], Lee Carter [1.0],
Brandon Channell [1.0], Reid Price [1.0], Andrew Skinner [1.0], Arnold
Hughey [1.0], Ken Clayton [1.0], Cory Dueitt [0.2], Sean Jones [0.1] Nine-inning no-hitter (combined) Reached base 6 times Edouard Julien vs. Alabama A&M [3-3, 1BB, 2 HBP] (4/3/18) vs. UAB (3/19/02) 4 runs in a game Judd Ward vs. Illinois-Chicago (G1 - 2/15/20) 5 runs in a game 6 runs in a game Edouard Julien vs. Alabama A&M (4/3/18) Seven-inning no-hitter Jason Johnson vs. LaGrange College (4/30/91) Conor Davis, 10 games (4/19-5/7) Matt Scheffler, 10 games (4/18-5/7) Nine-inning perfect game Seven-inning perfect game Eric Brandon vs. Murray State (3/2/02) Jason Johnson vs. LaGrange College (4/30/91) 10-game hitting streak Jonah Todd, 16 games, (4/8-5/7/17) A. Grier, 22 games, (5/31/15-3/22/16) Justin Fradejas, 27 games (3/23-5/7/10) 15-game hitting streak idual) Keegan Thompson vs. Presbyterian (3/1/14) pined) Justin Camp [6.2], Terrance Dedrick [1.1], Jay Wade [0.2], Rocky McCord [0.1], at Kennesaw St. (3/11/14) Kevin Davis [3.2], Jacob Milliman [1.1], vs. Radford Nine-inning one-hitter (individual) Nine-inning one-hitter (combined) 20-game hitting streak 25-game hitting streak 30-game hitting streak Casey Dunn, 31 games (2/22 [G1]-4/15/97) Five-inning one-hitter 3 doubles in a game Jordan Ebert vs. Southern (2/26/16) (2/22/15) 4 doubles in a game Ken Dempsey vs. Georgia (1971) Tanner Burns [9.0] vs. Cincinnati (3/1/19) Nine-inning two-hitter 2 triples in a game Jay Gonzalez vs. Alabama State (2/28/12) 3 triples in a game Complete game Jack Owen vs. UTSA (3/9/19) Jack Owen vs. UTSA (3/9/19) K. Thompson vs. Arkansas & LSU (4/4 & 4/11/15) Complete game shutout Consecutive complete games Conor Davis vs. #17 Ole Miss (4/19/19) 2 home runs in one game 3 home runs in one game Tony Caldwell at Kentucky (4/9/11) Struck out 10 batters 10 by Tanner Burns vs. UTSA (3/8/19) 7 RBI in a game Steven Williams vs. Longwood (2/17/18) Struck out 11 batters 11 by Casey Mize vs. Army (6/2/18) 12 by Casey Mize at Kentucky (3/23/18) 13 by Casey Mize vs. Texas A&M (3/16/18) 8 RBI in a game Justin Bryant at Georgia (3/19/10) Hunter Morris at Georgia (3/21/10) Struck out 12 batters Struck out 13 batters 9 RBI in a game 10 RBI in a game Bob Berry vs. Huntington (4/15/82) Struck out 15 batters 15 by Tanner Burns vs. Cincinnati (3/1/19) Conor Davis at UAB (3/20/19) Grand slam home run TEAM Inside-the-park home run Edouard Julien vs. Georgia Southern (2/17/19) Will Holland at #5 Ole Miss (5/12/18) Dan Glevenyak at Jacksonville State (8th) (5/7/13) Struck out 15+ batters Garrett Wade [8], Kyle Gray [2] Elliott Anderson [6] at South Alabama (3/12/19) Brooks Fuller [4], Ryan Watson [4], Elliott Anderson [3], HR to begin game Two HR in one inning Struck out 20+ batters Cody Greenhill [4], Carson Skipper [3], Garrett Wade [2] vs. #9 Arkansas (4/5/19)
Struck out 15 batters consecutive games

vs. Ga State, at Missouri (4/5-7/16)
Shut out an opponent

14-0 [7] vs. Illinois-Chicago (2/16/20)
Consecutive shutouts

6-0 vs. UTSA / 5-0 vs. UTSA (3/8-9/19)
Three straight shutouts

2-0 vs. UT Martin / 6-0 vs. UTSA / 5-0 vs. UTSA (3/6-9/19) Edouard Julien vs. Alabama A&M (2/20/19) Edouard Julien vs. Alabama A&M/at UCF (2/20-22/19) Steven Williams vs. at UCF/vs. Cincinnati(2/24-3/1/19) HR in consecutive at-bats HR in three consecutive at-bats HR in consecutive games Brendan Venter (5/5-7/18)
Trent Mummey (4/17-23/10)
Joseph Sanders (5/10-15/08)
Mike Bianucci (5/2-9/08) HR in three consecutive games HR in three consecutive SEC games HR in four consecutive games
HR in four consecutive SEC games
HR in five consecutive games 7-0 at #12 Texas A&M (4/13/19) 7-0 at #12 Texas A&M (4/13/19) 7-0 at #12 Texas A&M (4/13/19) 5-0 and 4-0 at Miss. State (3/27-28/15) 5-0 and 4-0 at Miss. State (3/27-28/15) 4-0 at #12 Texas A&M (4/12/19) vs. #24 Missouri (4/11/18) Shut out an SEC opponent on the road Consecutive SEC shutouts Tim Lemons (4/6-10/85) Steven Williams at # 7 Georgia Tech (6/1/19) Edouard Julien vs. BYU (G1 - 3/3/18) Edouard Julien vs. BYU (G1 - 3/3/18) Walk-off HR Consecutive SEC shutouts on the road Pinch-hit HR Was shut out Pinch-hit grand slam Was held to one hit Steven Williams vs. Longwood (2/17/18) Dylan Ingram at #7 Mississippi St. (4/29/17) vs. #13 Arkansas (5/25/17) HR in first at-bat of season Was no hit HR in both games of DH FIELDING SUPERLATIVES Will Holland at #7 Georgia Tech (6/1/19) Luke Jarvis vs. Presbyterian (3/11/17) Brett Burnham at Alabama (4/5/00) Hit for the cycle Judd Ward [3B, 1B, HR, 2B] vs. Illinois-Chicago (G1 - 2/15/20) 2 errors in a game 3 errors in a game Hit from both sides of plate Damon Haecker [5th inn.] 4 errors in a game vs. Jacksonvile St. (3/15/17) Johnny Ceccoli [HR, 1B] vs. Oakland (2/19/20) in same inning Two hits in same inning 3 double plays turned in a game 4 double plays turned in a game vs. Alabama (5/3/19) vs. Georgia Tech (4/4/17) Justin Hargett vs. Davidson (Gm 2) [4th] (G1 - 3/3/10) **Ryan Bliss vs. UCF (2/21/20**) 5 double plays turned in a game Stole two bases in a game Anfernee Grier vs. Southern (2/26/16) Stole three bases in a game Triple play (Auburn) vs. Memphis (5/22/78) Triple play (Opponent) at Florida [4th] (3/15/08) Farquhar & Shenker vs. Illinois-Chicago (2) (G1 - 2/15/20) Hit by a pitch 2 times in a game Dan Glevenyak at Alabama (4) (4/11/14) Hit by a pitch 3+ times in a game Threw a runner out at HP to end game Will Holland vs. Presbyterian (3/12/17) 20 at Alabama (G2 - 4/21/18) MISC. SUPERLATIVES Scored 20 or more runs Scored 25 or more runs 25 vs. Longwood (2/17/18) Won 10 or more consecutive games 15 (2/24-3/22) Scored 30 or more runs 32 vs. Troy (3/2/94) Won 15 or more consecutive games Won 8 or more consecutive SEC games 15 (2/24-3/22 9 (4/1-21/95) 5, vs. Coastal Carolina (8th) (5/31/19) Lost 5 or more consecutive games Scored 5 runs in an Inning 7 (5/6-5/13/17) Scored 6 runs in an Inning Scored 7 runs in an Inning 6, vs. Oakland (8th) (2/19/20) 7, vs. Oakland (2nd) (2/19/20) Home winning streak 21 (1964-66) Scored 8 runs in an Inning 8, at UAB (5th) (3/19/19 Road winning streak 14 (1967/1995) Scored 9 runs in an Inning
Scored 10+ runs in an Inning 9, vs. Alabama (9th) (5/5/19) 11, vs. Illinois-Chicago (4th) (2/16/20) Season-opening winning streak 17 (2/7-3/5/97) Extra-innings victory Recorded 10+ hits in an Inning 11, vs. Furman (5th) (2/12/00 5-4, 11 innings at #20 LSU (5/18/19) Scored in every inning vs. Coppin State (3/18/14) Extra-innings loss 6-9, 15 innings vs. #9 Arkansas (G2 - 4/5/19) Recorded 15-19 hits 16, vs. Oakland (2/19/20) vs. #21 Tennessee (3/15-17/19) Swept a 3-game series 21, at #4 Mississippi State (3/24/19) Swept a road series Swept a road SEC series at Alabama (4/20-21/18) at Alabama (4/20-21/18) Recorded 20 or more hits Hit 3 or more home runs in an inning 3, vs. Northeastern (6th) (G1 - 3/10/18) Swept a SEC series vs. #21 Tennessee (3/15-17/19) Hit 3 or more home runs in a game Hit 5 or more home runs in a game 3, vs. #17 Ole Miss (4/19/19) 6, vs. Northeastern (G1 - 3/10/18) Swept a 4-game series Swept a doubleheader Illinois-Chicago (2/14-16/20) Illinois-Chicago (2/15/20) Hit 7 or more home runs in a game 7, vs. Mississippi State (5/8/10) S. Williams & R. Woley at #4 Mississippi State (6th) (3/22/19) 3 vs. UTSA (3/8-9/19) 3 vs. Miss. State (3/27-29/15) Hit back-to-back home runs S. V Hit back-to-back-to-back home runs Allowed 3 runs or fewer in a series Allowed 3 runs or fewer in a SEC series 3 vs. UTSA (3/8-9/19) 4 vs. Georgia (4/23-25/15) 3 vs. Miss. State (3/27-29/15) B. Fletcher, H. Morris & K. Patterson vs. Mississippi State (5th) (5/8/10) Allowed 4 runs or fewer in a series

AuburnBaseball AuburnTigers

Stole 5 bases in a game

Stole 6 bases in a game Stole 7 bases in a game

Stole 8 bases in a game


Walked 10+ times Did not strike out in a game

Had 5 doubles

Had 6 doubles Had 7 doubles

Had 8 doubles

Had 9+ doubles



3 vs. Miss. State (3/27-29/15)

7 runs, [7-0, 12-8] vs. Florida A&M (2/22/17)

vs. Mercer (5/30/15) [NCAA Regional] vs. Ohio State (2/15/14)

at #7 Georgia Tech (9 inn.) (6/1/19) vs. #6 Mississippi State (9 inn.) (6/16/19)

5, vs. Oakland (2/19/20) 6, vs. Georgia Tech (3/13/18) 7, vs. Alabama A&M (3/1/16) 8, vs. BYU (G1 - 3/3/18)

10, vs. Tennessee (5/15/10)

5, vs. Bethune-Cookman (5/6/14)

6, vs. #21 Tennessee (3/17/19) 7, vs. Presbyterian (5/8/12)

11, vs. #9 Arkansas (G2 - 4/5/19)

8, vs. Alcorn State (2/22/12)

vs. Belmont (3/11/12)

Allowed 4 runs or fewer in a SEC series Allowed 3 runs or fewer in a road series

Overcome a deficit of 7+ runs

Won a 1-0 game

Lost a 1-0 game

Walk-off win

Walk-off loss

Allowed 3 runs or fewer in a SEC road series

HITTER PROFILES

9 • RYAN BLISS

5-9 • 165 • SO • LaGrange, Ga. • Troup County

- · Has multiple hits in five games this season
- Turned in a career high four hits and matched a career high with four RBI vs. Oakland (2/19)
- Leads the league in hits and ranks third in RBI

CAREER STATISTICS

YEAR	AVG	GP-GS	AB	R	н	2B	3B	HR	RBI	SB-A	
2019	.281	66-66	249	50	70	11	1	3	37	11-13	
2020	.429	8-8	35	9	15	4	1	0	12	2-3	
TOTAL	.299	74-74	284	59	85	15	2	3	49	13-16	

CAREER HIGHS

RBI: 4. three times

At Bats: 6, vs. Oakland (2/19/20) Runs: 4, vs. Georgia (5/11/19) Hits: 4. vs. Oakland (2/19/20) Doubles: 2, vs. UIC (2/14/20) HR: 1, three times

SEASON HIGHS

ΙF

6, vs. Oakland (2/19) 2. four times 4. vs. Oakland (2/19) 2, vs. UIC (2/14)

4. two times

3 • BRAYTON BROWN

OF

5-9 • 180 • FR • Selma, Ala. • Morgan Academy

- · Has started in three of the last four games
- · Is 3-for-3 in pinch-hitting opportunities

CAREER STATISTICS

YEAR	AVG	GP-GS	AB	R	Н	2B	3B	HR	RBI	SB-A
2020	.364	6-3	11	3	4	2	0	0	2	0-0

SEASON HIGHS

At Bats: 4. vs. Oakland (2/19) Runs: 3, vs. Oakland (2/19) Hits: 1, four times Doubles: 1. two times RBI: 1, two times

25 • JOHNNY CECCOLI

6-2 • 210 • FR • Tyler, Texas • All Saints Episcopal

- Hit his first career home run in a pinch hit to leadoff the bottom of the 8th inning vs. Oakland (2/19)
- Came back around and hit a RBI single later in the inning

CAREER STATISTICS

YEAR	AVG	GP-GS	AB	R	н	2B	3B	HR	RBI	SB-A
2020	.273	5-2	11	2	3	0	0	1	4	0-0

SEASON HIGHS

At Bats: 4, two times Runs: 1, two times Hits: 2, vs. Oakland (2/19) HR: 1 vs Oakland (2/19) RBI: 2, two times

24 • CONOR DAVIS

6-3 • 227 • SR • Roswell, Ga. • Blessed Trinity

- · Has reached base in all eight games
- · Ranks tied for fifth in the league in walks (8)

CAREER STATISTICS

YEAR	AVG	GP-GS	AB	R	Н	2B	3B	HR	RBI	SB-A
2017	.282	52-38	163	22	46	11	0	1	29	1-4
2018	.268	53-47	164	26	44	9	0	2	34	3-6
2019	.290	63-62	252	35	73	14	1	8	36	2-2
2020	.286	8-8	21	6	6	2	0	0	6	0-1
TOTAL	.282	176-155	600	89	169	36	1	11	105	6-13

CAREER HIGHS

At Bats: 8, vs. Alabama (5/7/17) Runs: 3, vs. Longwood (2/17/18) Hits: 3. nine times Doubles: 2, three times HR: 2, vs. Ole Miss (4/19/19)

RBI: 5, vs. Vanderbilt (5/6/18)

SEASON HIGHS

5, vs. UCF (2/22) 2, vs. Oakland (2/19) 1. six times 1, two times

2. two times

47 • GARRETT FARQUHAR

5-11 • 185 • JR • Hoover, Ala. • Shelton State

- · Ranks third on the team in RBI
- His four RBI vs. UIC (2/16) are tied for a team season high

CADEED STATISTICS

YEAR	AVG	GP-GS	AB	R	Н	2B	3B	HR	RBI	SB-A
2020	.263	7-5	19	6	5	0	0	0	7	1-1

SEASON HIGHS

At Bats: 5, vs. UIC (2/16) Runs: 2, vs. UIC (2/15 - G1) Hits: 2. vs. UIC (2/16) RBI: 4. vs. UIC (2/16)

13 • MASON GREER

6-0 • 205 • FR • Colleyville, Texas • Colleyville

• Drove in his first run game one of the DH vs. UIC (2/15) and recorded his first hit in the finale (2/16)

CAREER STATISTICS

YEAR	AVG	GP-GS	AB	R	н	2B	3B	HR	RBI	SB-A
2020	.200	3-0	5	1	1	1	0	0	1	0-0

SEASON HIGHS

At Bats: 2, two times Runs: 1, vs. UIC (2/16) Hits: 1, vs. UIC (2/16) Doubles: 1 vs. LIIC (2/16) RBI: 1, vs. UIC (2/15 - G1)

CHASE HALL

6-2 • 215 • R-SR • Roanoke, Ala. • Southern Union

CAREER STATISTICS

YEAR	AVG	GP-GS	AB	R	н	2B	3B	HR	RBI	SB-A
2019	.160	13-7	25	2	4	1	0	0	3	0-0
2020	.000	1-0	0	0	0	0	0	0	0	0-0
TOTAL	.160	14-7	25	2	4	1	0	0	3	0-0

CAREER HIGHS SEASON HIGHS At Bats: 5, vs. Alabama A&M (2/19/19) Runs: 2, at Jacksonville State (4/23/19)

Hits: 1 four times Doubles: 1. vs. Alabama A&M (2/19/19) RBI: 2, vs. Alabama A&M (2/19/19)

5 • KASON HOWELL

6-0 • 185 • SO • Argyle, Texas • Liberty Christian

· Left the season opener in the bottom of the 8th inning with a hamstring injury

CAREER STATISTICS

YEAR	AVG	GP-GS	AB	R	Н	2B	3B	HR	RBI	SB-A
2019	.262	63-63	225	31	59	10	0	0	28	14-16
2020	.250	1-1	4	1	1	1	0	0	0	0-0
TOTAL	.262	64-64	229	32	60	11	0	0	28	14-16

CAREER HIGHS	SEASON HIGHS
At Bats: 6, at Mississippi State (3/24/19)	4, vs. UIC (2/14)
Runs: 3, vs. Alabama A&M (2/19/19)	1, vs. UIC (2/14)
Hits: 3, two times	1, vs. UIC (2/14)
Doubles: 1, 11 times	1, vs. UIC (2/14)
RBI: 3, vs. UTSA (3/9/19)	

28 • NATE LARUE

6-3 • 210 • FR • Mobile, Ala. • McGill-Toolen

- Made his first career start behind the plate in game one of the DH vs. UIC (2/15)
- Recorded his first career hit in the game and came off the bench to go 1-for-1 in the finale (2/16)

CAREER STATISTICS

YEAR	AVG	GP-GS	AB	R	Н	2B	3B	HR	RBI	SB-A
2020	.286	3-1	7	2	2	0	0	0	0	0-0

SEASON HIGHS

At Bats: 5. vs. UIC (2/15 - G1) Runs: 1, two times

10 • TYLER MILLER

6-2 • 193 • SO • Spanish Fort, Ala. • EMCC

- · Has started in three different positions DH, LF, RF
- · Hit a RBI triple in his first career at-bat

CARFER STATISTICS

YEAR	AVG	GP-GS	AB	R	н	2B	3B	HR	RBI	SB-A
2020	.208	7-7	24	6	5	0	1	0	4	0-0

SEASON HIGHS

At Bats: 5, vs. UCF (2/22) Hits: 1. five times RBI: 2. vs. UIC (2/15 - G1)

19 • BRODY MOORE

6-0 • 185 • SO • Oneonta, Ala. • Oneonta

- · Drove in a career high two runs in game one of the DH vs.
- Went 3-for-4 with a double in the finale vs. UCF (2/23)

CADEED STATISTICS

YEAR	AVG	GP-GS	AB	R	н	2B	3B	HR	RBI	SB-A
2019	.333	13-4	27	6	9	1	1	0	4	0-1
2020	.350	7-4	20	4	7	1	0	0	3	1-1
TOTAL	.340	20-8	47	10	16	2	1	0	7	1-2

CAREER HIGHS

SEASON HIGHS At Bats: 5, vs. Alabama (5/5/19) 4, two times Runs: 2 two times 1. three times 3, vs. UCF (2/23) Hits: 3, two times Doubles: 1. two times 1. vs. UCF (2/23) **RBI:** 2, vs. UIC (2/15/20 - G1) 2, vs. UIC (2/15 - G1)

6 • MATT SCHEFFLER

OF

6-2 • 190 • SR • Kirkland, Wash. • Pierce

- Matched a career high with three hits vs. Oakland (2/19)
- Hit his first HR of the season vs. UCF (2/21)

CAREER STATISTICS

YEAR	AVG	GP-GS	AB	R	н	2B	3B	HR	RBI	SB-A
2019	.260	61-59	219	30	57	12	0	2	28	5-6
2020	.286	7-7	21	6	6	1	0	1	6	1-1
TOTAL	.263	68-66	240	36	63	13	0	3	34	6-7

CAREER HIGHS

OF

SEASON HIGHS At Bats: 6, at Mississippi State (3/24/19) 4, three times (2/14) Runs: 2, five times 2, two times 3, vs. Oakland (2/19) 1, vs. UIC (2/16) Hits: 3. two times Doubles: 1, 13 times 1. vs. UCF (2/21) **RBI:** 3, vs. Georgia (5/11/19) 2, vs. UIC (2/16)

34 • **JOHN SAMUEL SHENKER** IF

6-3 • 250 • R-SO • Albany, Ga. • Colquitt County

- · Has started five of the last six games at DH
- · Leads qualifying hitters with a .500 OBP

CAREER STATISTICS

R H 2B 3B HR RBI YEAR AVG GP-GS AB SR-A 2020 .267 6-5 15 4 4 1 0 0 2

SEASON HIGHS

At Bats: 4, two times Runs: 2. vs. UIC (2/16) Hits: 2, vs. UIC (2/16) Doubles: 1, vs. UIC (2/15 - G1) RRI: 1 two times

16 • AUSTIN TURNER

5-11 • 170 • FR • Buford, Ga. • Buford

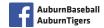
- Recorded his first career hit and RBI vs. Oakland (2/19)
- Made his first career start in CF vs. UCF (2/22)

CAREER STATISTICS

YEAR AVG GP-GS AB R H 2B 3B HR RBI SB-A 2020 .143 5-1 7 1 1 0 0 0 0-0

SEASON HIGHS

At Bats: 3. vs. UCF (2/22) Runs: 1, vs. Oakland (2/19) Hits: 1, vs. Oakland (2/19) RBI: 1, vs. Oakland (2/19)







1 • JUDD WARD

OF

6-1 • 195 • JR • Russellville, Ala. • Russellville

- · Became the first Auburn player to hit for the cycle since Clete Thomas in 2005 in game one of Saturday's DH
- Has played all three outfield positions this season

CAREER STATISTICS

YEAR	AVG	GP-GS	AB	R	н	2B	3B	HR	RBI	SB-A
2018	.250	37-21	84	9	21	2	1	0	8	0-2
2019	.272	66-65	257	42	70	12	2	5	34	5-7
2020	.313	8-8	32	8	10	3	1	1	5	1-2
TOTAL	.271	111-94	373	59	101	17	4	6	47	6-11

LAREER HIGHS	SEASUN HIGHS
At Bats: 7, vs. Arkansas (4/5/19)	6, vs. UIC (2/15 - G1)
Runs: 4, vs. UIC (2/15/20 - G1)	4, vs. UIC (2/15 - G1)
Hits: 4, vs. UIC (2/15/20 - G1)	4, vs. UIC (2/15 - G1)
Doubles: 2, at Vanderbilt (4/25/19)	1, three times
HR: 1, six times	1, vs. UIC (2/15 - G1)
RBI: 4, at Mississippi State (3/24/19)	2, two times

41 • STEVEN WILLIAMS

OF

6-3 • 216 • JR • Albany, Ga. • Deerfield-Windsor

- Reached base in all four games and drove in a run in three of four contests vs. UIC
- Left the series finale vs. UIC (2/23) in the top of the second inning with a hamstring injury

CAREER STATISTICS

YEAR	AVG	GP-GS	AB	R	н	2B	3B	HR	RBI	SB-A
2018	.291	65-65	244	54	71	10	1	12	51	1-1
2019	.247	65-64	235	40	58	8	2	9	36	3-3
2020	.364	4-4	11	3	4	2	0	0	4	0-0
TOTAL	.271	134-133	490	97	133	20	3	21	91	4-4
				_	-	_	-	-		_

CAREER HIGHS

R

Hi

AREER HIGHS	SEASON HIGHS
t Bats: 6, two times	4, vs. UIC (2/15 - G1)
uns: 4, three times	2, vs. UIC (2/15 - G1)
lits: 4, four times	2, vs. UIC (2/14)
oubles: 2, vs. BYU (G1 - 3/3/18)	1, two times
IR: 1, 21 times	

4 • RANKIN WOLEY

IF

2, vs. UIC (2/15 - G2)

6-0 • 210 • SR • Atlanta, Ga. • Chattahoochee Valley

- · Named Preseason Second Team All-SEC at first base
- Leads the league with six doubles
- Drove in a career high four runs vs. Oakland (2/19)

CAREER STATISTICS

RBI: 7, vs. Longwood (2/17/18)

YEAR	AVG	GP-GS	AB	R	Н	2B	3B	HR	RBI	SB-A
2019	.277	64-64	256	36	71	17	1	3	45	2-2
2020	.382	8-8	34	5	13	6	0	0	8	0-0
TOTAL	.290	72-72	290	41	84	23	1	3	53	2-2

CAREER HIGHS

CAREER HIGHS	SEASON HIGHS
At Bats: 7, vs. Arkansas (4/5/19)	6, vs. Oakland (2/19)
Runs: 2, nine times	2, two times
Hits: 4, vs. UIC (2/15/20 - G1)	4, vs. UIC (2/15 - G1)
Doubles: 2, four times	2, two times
UD. 1 throo times	

RBI: 4, vs. Oakland (2/19) 4, vs. Oakland (2/19)

PITCHER PROFILES

38 • DREW BAKER

6-2 • 185 • SO • Montgomery, Ala. • Chipola

- Tied for the team lead with three relief appearances
- Struck out the side in the sixth inning vs. UCF (2/23)

CAREER STATISTICS

YEAR	ERA	W-L	G/S	IP	Н	R	ER	BB	K	BAA
2020	6.00	0-0	3/0	3.0	5	2	2	2	7	.357

SEASON HIGHS

Innings: 1.0, three times Hits: 2, two times Runs: 2, vs. UCF (2/23) Earned Runs: 2, vs. UCF (2/23) Strikeouts: 3, vs. UCF (2/23) Walks: 1, two times Pitches: 28, vs. UCF (2/23)

18 • MASON BARNETT RHP

6-1 • 205 • FR • Cartersville, Ga. • Cartersville

- Made his Auburn debut in game two of the DH vs. UIC (2/15)
- Struck out a pair of batters in a perfect frame vs. Oakland (2/19)

CADEED STATISTICS

CARLER STATISTICS											
	YEAR	ERA	W-L	G/S	ΙP	н	R	ER	BB	K	BAA
	2020	13.50	0-0	2/0	2.0	4	3	3	1	4	.400

SEASON HIGHS

iiiiiiga. 1.0, two tiilies
Hits: 4, vs. UIC (2/15 - G2)
Runs: 3, vs. UIC (2/15 - G2)
Earned Runs: 3, vs. UIC (2/15 - G2)
Strikeouts: 2, two times
Walks: 1, vs. UIC (2/15 - G2)
Pitches: 32, vs. UIC (2/15 - G2)

40 • B. BURKHALTER RHP

6-0 • 185 • FR • Dothan, Ala. • Northview

Made his Auburn debut in game two of the DH vs. UIC (2/15)

CADEED STATISTICS

CARLER STATISTICS										
YEAR	ERA	W-L	G/S	ΙP	н	R	ER	ВВ	K	BAA
2020	4.50	0-0	2/0	2.0	4	1	1	2	1	.667

SEASON HIGHS

Innings: 1.0, vs. UCF (2/23) Hits: 3, vs. UCF (2/23) Runs: 1, vs. UCF (2/23) Earned Runs: 1, vs. UCF (2/23) Strikeouts: 1, vs. UIC (2/15 - G2) Walks: 1. two times Pitches: 20, vs. UCF (2/23)

32 • TANNER BURNS RHP

6-0 • 215 • JR • Decatur, Ala. • Decatur

- · Picked up the win in the season opener and suffered the loss vs. UCF (2/21)
- Named preseason All-SEC and a preseason All-American by Baseball America, Collegiate Baseball, D1 Baseball and Perfect Game

CAREER STATISTICS

YEAR	ERA	W-L G/S	IP H	R	ER	BB	K	BAA	
2018	3.01	7-4 17/17	86.2 73	41	29	37	77	.225	
2019	2.82	4-4 16/15	79.2 65	35	25	23	101	.218	
2020	4.35	1-1 2/2	10.1 10	6	5	2	14	.250	
TOTAL	3.01	12-9 35/34	176.2 148	82	59	62	192	.223	

CAREER HIGHS	SEASON HIGHS
Innings: 9.0, vs. Cincinnati (3/1/19)	5.1, vs. UCF (2/21)
Hits: 7, three times	6, vs. UCF (2/21)
Runs: 5, three times	3, two times
Earned Runs: 4, two times	3, vs. UIC (2/14)
Strikeouts: 15, vs. Cincinnati (3/1/19)	7, two times
Walks: 4, three times	1, two times
Pitches: 115. at South Carolina (3/29/19)	85. vs. UCF (2/23)

43 • RICHARD FITTS

85, vs. UIC (2/15 - G2)

0, vs. UIC (2/16)

34, vs. UIC (2/16)

6-23 • 185 • FR • Helena, Ala. • Helena

IΡ н R ER BB

5.31 5-3 21/5 62.2 78 37 37

· Picked up his first win as a starting pitcher in game two of the DH vs. UIC (2/15)

CAREER STATISTICS YEAR ERA W-L G/S

2020 4.50	1-0 2/1	6.0	ь	3	3	4	8	.2/3		
TOTAL 5.24	6-3 23/6	68.2	84	40	40	21	55	.302		
CAREER HIGH	IS						SEA	ASON H	IGHS	
Innings: 6.1, v	s. UNA (5/1	4/19)				5.0,	vs. U	IC (2/15	- G2)	
Hits: 7, three t	times					4, vs. UCF (2/22)				
Runs: 6, at No	orth Carolina	a (6/10	/19)				3, vs	s. UCF (2/22)	
Earned Runs:		3, vs	s. UCF (2/22)						
Strikeouts: 8,	7, vs. UIC (2/15 - G2)									
Walks: 3 thre	3	vs III	r (2/15	- G2)						

18 • BROOKS FULLER LHP

6-2 • 215 • SO • Auburn, Ala. • Auburn

Pitches: 93. at North Carolina (6/10/19)

· Lowered his ERA to 3.94 in 12 relief appearances in 2019

Will make his first start of the season Tuesday

CAREER STATISTICS

YEAR	ERA	W-L	G/S	ΙP	Н	R	ER	BB	K	BAA	
2019	4.50	2-2	20/8	44.0	39	30	22	35	36	.239	
2020	0.00	0-0	1/0	2.0	2	0	0	0	3	.286	
TOTAL	4.30	2-2	21/8	46.0	41	30	22	35	39	.241	
CAREE	R HIG	HS							SE	ASON H	IGHS
Inning	s: 6.0,	at Tex	as A&	M (4/1	3/19)			2.0, \	s. UIC (2/16
Hits: 5	, vs. Ol	e Miss	(4/20	/19)					2, ۱	s. UIC (2/16)
Runs: 4, two times 0, vs. UIC (2/16										2/16)	
Earned	Runs:	4, vs.	North	Alabai	ma (!	5/14/	(19)		٥, ١	s. UIC (2/16)
Ctrilion	urte: 6	ve OI	o Micc	(4/20	/19\				ο,	ic IIIC (7/16

23 • PEYTON GLAVINE LHP

5-11 • 180 • JR • Alpharetta, Ga. • Blessed Trinity

Didn't allow a run in six of his nine appearances in 2019

CAREER STATISTICS

Walks: 4, at South Carolina (3/30/19)

Pitches: 93. at Texas A&M (4/13/19)

YEAR	ERA	W-L	G/S	ΙP	Н	R	ER	BB	K	BAA
2018	27.00	0-0	5/0	3.0	10	9	9	2	5	.526
2019	5.62	1-0	9/0	8.0	10	5	5	8	12	.294
TOTA	L 11.45	1-0	14/0	11.0	20	14	14	10	17	.377

CAREER HIGHS SEASON HIGHS Innings: 1.2. two times Hits: 5, vs. Northeastern (3/10/18) Runs: 6, vs. Northeastern (3/10/18) Farned Runs: 6 vs. Northeastern (3/10/18) Strikeouts: 3, vs. Longwood (2/17/18) Walks: 2, two times Pitches: 34, at Mississippi State (3/23/19)

20 • CODY GREENHILL RHP

6-4 • 216 • JR • Russellville, Ala. • Russellville

- · Ranks sixth in program history with 18 career saves
- Named preseason All-SEC and a preseason All-American by NCBWA
- Also made the NCBWA Stopper of the Year Award watch list for the second straight season

CAREER STATISTICS

YEAR	ERA	W-L	G/S	IP	н	R	ER	BB	K	BAA
2018	2.30	6-3	21/0	58.2	53	17	15	19	55	.242
2019	3.45	2-3	28/0	57.1	53	27	22	18	44	.243
2020	0.00	0-0	2/0	7.2	3	0	0	1	9	.125
TOTAL	2.69	8-6	51/0	123.2	109	44	37	38	108	.236

CAREER HIGHS SEASON HIGHS Innings: 5.1, at LSU (5/18/19) 4.0, vs. UIC (2/14) Hits: 7, at Mississippi State (3/24/19) 3 vs IICF (2/23) Runs: 5. at Mississippi State (3/24/19) 0. two times Earned Runs: 5, at Mississippi State (3/24/19) 0, two times Strikeouts: 6, vs. Illinois-Chicago (2/14/20) 6, vs. UIC (2/14) Walks: 3, three times 1. vs. UIC (2/14) Pitches: 90, at LSU (5/18/19) 60, vs. UIC (2/14)







8 • BAILEY HORN

LHP

6-2 • 212 • R-JR • West, Texas • McLennan

Led qualifying pitchers with a 2.70 ERA in three starts and four appearances in the postseason in 2019

CARE	<u>ER 51</u>	AIIS	HUS								
YEAR	ERA	W-L	G/S	ΙP	Н	R	ER	BB	K	BAA	
2019	5.97	4-2	18/5	37.2	34	28	25	20	31	.238	
2020	5.68	1-1	2/2	6.1	7	4	4	3	9	.280	
TOTAL	5.93	5-3	20/7	44.0	41	32	29	23	40	.244	

CAREER HIGHS	SEASON HIGHS
Innings: 6.0, at Georgia Tech (6/2/19)	4.0, vs. UIC (2/16)
Hits: 5, at UCF (2/24/19)	6, vs. UCF (2/23)
Runs: 4, five times	4, vs. UCF (2/23)
Earned Runs: 4, three times	4, vs. UCF (2/23)
Strikeouts: 7, vs. Illinois-Chicago (2/16/20)	7, vs. UIC (2/16)
Walks: 6, at North Carolina (6/9/19)	2, vs. UIC (2/16)
Pitches: 88, at Georgia Tech (6/2/19)	62, vs. UIC (2/16)

26 • HAYDEN MULLINS

6-0 • 185 • FR • Gallatin, Tenn. • Hendersonville

- Made his Auburn debut in the series finale vs. UIC (2/16)
- Struck out four batters in the finale vs. UCF (2/23)

CAREER STATISTICS

YEAR	ERA	W-L	G/S	IP	Н	R	ER	BB	K	BAA
2020	10.12	0-0	2/0	2.2	3	3	3	1	5	.273

SEASON HIGHS

Innings: 1.2, vs. UCF (2/23) Hits: 2, vs. UCF (2/23) Runs: 3, vs. UCF (2/23) Earned Runs: 3. vs. UCF (2/23) Strikeouts: 4, vs. UCF (2/23) Walks: 1, vs. UCF (2/23) Pitches: 38, vs. UCF (2/23)

44 • JACK OWEN

LHP

6-2 • 174 • JR • Aliso Viejo, Calif. • JSerra Catholic

- · Didn't allow an earned run in 26.1 consecutive innings to start the 2019 season
- · Was selected by the St. Louis Cardinals in the 21st round of the 2019 MLB Draft

CAREER STATISTICS

YEAR	ERA	W-L	G/S	ΙP	Н	R	ER	ВВ	K	BAA
2018	5.97	2-2	14/7	34.2	43	24	23	16	35	.312
2019	2.75	4-2	14/10	68.2	64	22	21	14	59	.247
2020	2.70	1-1	2/2	10.0	4	4	3	4	13	.114
TOTAL	3.73	7-5	30/19	113.1	111	50	47	34	107	.257

CAREER HIGHS	SEASON HIGHS
Innings: 9.0, vs. UTSA (3/9/19)	5.0, vs. UIC (2/15 - G1)
Hits: 9, at Georgia Tech (3/20/18)	3, vs. UIC (2/15 - G1)
Runs: 6, two times	3, vs. UCF (2/22)
Earned Runs: 6, two times	2, vs. UCF (2/23)
Strikeouts: 10, vs. Cincinnati (3/2/19)	8, vs. UIC (2/15 - G1)
Walks: 3, four times	3, vs. UIC (2/15 - G1)
Pitches: 102, vs. LSU (5/23/19)	71, vs. UIC (2/15 - G1)

46 • J. REYNOLDS RHP

6-5 • 185 • SO • Opelika, Ala. • Shelton State

• Made his Auburn debut in game one of the DH vs. UIC (2/15)

CARFER STATISTICS

YEAR	ERA	W-L	G/S	ΙP	Н	R	ER	ВВ	K	BAA		
2020	4.50	0-0	2/0	2.0	3	1	1	2	0	.375		

SEASON HIGHS

Innings: 1.0. two times Hits: 2, vs. UCF (2/23) Runs: 1, vs. UCF (2/23) Earned Runs: 1, vs. UCF (2/23) Strikeouts: 0. two times Walks: 2, vs. UIC (2/15) Pitches: 26, vs. UCF (2/23)

29 • CARSON SKIPPER

LHP

6-3 • 210 • SO • Trussville, Ala. • Hewitt-Trussville

- · Tied for the team lead with three relief appearances
- Hasn't allowed a run in 4.1 IP to start the season

CAREER STATISTICS

YEAR	ERA	W-L	G/S	ΙP	н	R	ER	BB	K	BAA
2019	7.46	3-3	17/8	35.0	45	33	29	23	38	.306
2020	0.00	0-0	3/0	4.1	3	0	0	0	6	.200
TOTAL	6.64	3-3	20/8	39.1	48	33	29	23	44	.296

CAREER HIGHS	SEASON HIGHS
Innings: 4.2, vs. UTSA (3/9/19)	2.0, vs. Oakland (2/19)
Hits: 5, four times	2, vs. Oakland (2/19)
Runs: 5, two times	0, three times
Earned Runs: 5, vs. Arkansas (4/5/19)	0, three times
Strikeouts: 8, vs. Alabama A&M (2/19/19)	2, three times
Walks: 4, at Georgia Tech (4/16/19)	0, three times
Pitches: 78, vs. Arkansas (4/5/19)	28, vs. Oakland (2/19)

27 • SEB THOMAS

RHP

6-5 • 250 • FR • Brookhaven, Ga. • Marist

- Tied for the team lead with three relief appearances
- Made his Auburn debut in game one of the DH vs. UIC (2/15)

CAREER STATISTICS

YEAR	ERA	W-L	G/S	IP	Н	R	ER	BB	К	BAA
2020	3.38	0-0	3/0	2.2	2	1	1	1	3	.222

SEASON HIGHS

Innings: 1.0, two times Hits: 2, vs. UCF (2/22) Runs: 1, vs. UCF (2/22) Earned Runs: 1, vs. UCF (2/22) Strikeouts: 2, vs. UCF (2/22) Walks: 1, vs. UIC (2/15 - G1) Pitches: 14. vs. UIC (2/15 - G1)

22 • GARRETT WADE

LHP

6-2 • 205 • SO • Hartselle, Ala. • Hartselle

- Turned in a 2.89 ERA in eight relief appearances in 2019
- Hasn't allowed a run in two appearances this year

CAREER STATISTICS

YEAR	ERA	W-L	G/S	ΙP	Н	R	ER	BB	K	BAA	
2019	4.86	3-0	15/7	33.1	33	23	18	27	41	.260	
2020	0.00	0-0	2/0	2.0	1	0	0	3	3	.250	
TOTAL	4.58	3-0	17/7	35.1	34	23	18	30	44	.260	

SEASON HIGHS CARFER HIGHS Innings: 5.0, two times 1.0, two times 1, vs. UCF (2/23) Hits: 6, vs. Jacksonville State (4/9/19) Runs: 5, vs. Jacksonville State (4/9/19) 0, two times Earned Runs: 5. vs. lacksonville State (4/9/19) 0. two times 2, vs. UCF (2/23) Strikeouts: 8, two times Walks: 5, vs. Alabama (3/26/19) 2, vs. Oakland (2/19)

37 • RYAN WATSON

Pitches: 91, at South Alabama (3/12/19)

RHP

19, vs. Oakland (2/19)

6-5 • 215 • JR • Auburn, Ala. • Auburn

- · Turned in a 3.52 ERA in four relief appearances during the postseason in 2019
- Didn't allow an earned run in a career high 8.0 IP until the series finale vs. UCF (2/23)

CAREER STATISTICS

YEAR	ERA	W-L	G/S	ΙP	Н	R	ER	ВВ	К	BAA
2017	5.17	1-1	22/2	31.1	39	21	18	11	22	.298
2018	4.76	0-0	7/2	11.1	13	6	6	5	9	.310
2019	4.87	1-1	24/1	40.2	44	24	22	18	41	.284
2020	2.25	0-0	3/0	4.0	4	1	1	0	4	.267
TOTAL	4.84	2-2	56/5	87.1	100	52	47	34	76	.292

CAREER HIGHS	SEASON HIGHS
Innings: 3.1, four times	2.0, vs. UIC (2/15 - G1)
Hits: 5, two times	3, vs. UIC (2/15 - G1)
Runs: 5, at Mississippi State (3/23/19)	1, vs. UCF (2/23)
Earned Runs: 5, at Mississippi State (3/23/19)	1, vs. UCF (2/23)
Strikeouts: 5, two times	2, vs. UIC (2/15 - G1)
Walks: 3, two times	0, three times
Pitches: 60, vs. Memphis (3/14/18)	37, vs. UIC (2/15 - G1)

AUBURN IN THE NATIONAL AND SEC RANKINGS

(As of Feb. 24)

TEAM

Doubles Sac flies Hits Runs Batting average K/9.0 IP Scoring Triples	70TAL 24 9 87 67 .314 12.2 8.4 3	NCAA 3 3 7 11 16 16 21 25	1 1 2 3 2 3 4 1	
9 RYAN BLISS Hits RBI	TOTAL 15 12	NCAA 10 15	SEC 1 3	
24 CONOR DAVIS Sac flies	TOTAL	NCAA 2	SEC 1	
1 JUDD WARD Sac flies	TOTAL 2	NCAA 14	SEC 2	
4 RANKIN WOLEY Doubles	TOTAL 6	NCAA 2	SEC 1	

BIG INNINGS

Innings with four or more runs

AUBURN - 6

Date	Opponent	Inn.	Batters	R	н	Е	Score
2/15	Illinois-Chicago (G1)	4	9	4	4	0	7-1
2/15	Illinois-Chicago (G1)	6	10	6	6	0	13-1
2/15	Illinois-Chicago (G2)	1	8	4	4	0	4-0
2/16	Illinois-Chicago	4	15	11	7	2	12-0
2/19	Oakland	2	11	7	6	2	7-1
2/19	Oakland	8	11	6	5	1	17-1

Record with a big inning: 4-0 Record without a big inning: 1-3

OPPONENT - 2

Date	Opponent	Inn.	Batters	R	Н	Е	Score
2/22	UCF	6	7	4	4	1	1-6
2/23	UCF	3	8	5	5	0	0-5

Record when allowing a big inning: 0-2 Record when not allowing a big inning: 5-1



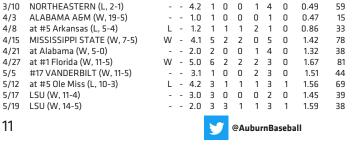
	@AUBURNBASEBALL
	4/6 *#9 ARKANSAS (L, 0-8) L - 4.1 5 5 5 3 2 1 4.84 74
PITCHING CAREERS	4/14 *at #12 Texas A6M (L, 1-4) L - 3.0 5 3 3 0 2 0 5.33 56
DREW BAKER'S CAREER APPEARANCES	4/18 #17 OLE MISS (W, 7-4) W - 4.1 4 0 0 0 4 0 4.55 57 4/26 *at #4 Vanderbilt (L, 2-5) L - 2.1 6 4 4 1 3 1 5.34 77
2020 - SOPHOMORE YEAR	5/5 *ALABAMA (W, 17-7) 3.2 7 3 3 0 3 1 5.55 64
Date Opp (Res.) DEC QS IP H R R BB SO HR ERA NP 2/15 ILLINOIS-CHICAGO (W, 7-3) - - 1.0 1 0 0 2 0 0.00 15	5/11 *#7 GEORGIA (L, 8-10) 0.0 3 3 3 0 0 1 6.31 13
2/19 OAKLAND (W, 17-1) 1.0 2 0 0 1 2 0 0.00 25	5/14 NORTH ALABAMA (W, 8-7) 6.1 4 1 1 2 8 0 5.57 82 5/22 vs. #2 Vanderbilt (L, 1-11) 4.0 7 3 3 1 5 1 5.67 75
2/23 UCF (L, 2-12) 1.0 2 2 2 1 3 0 6.00 28	6/1 at #3 Georgia Tech (W, 6-5) W - 6.0 4 0 0 0 4 0 5.02 84
MASON BARNETT'S CAREER APPEARANCES	6/10 at #14 North Carolina (W, 14-7) W - 5.1 7 6 6 3 4 2 5.49 93
2020 - FRESHMAN YEAR	6/16 vs. #6 Mississippi State (L, 4-5) 2.0 1 1 1 0 0 0 5.46 20 6/19 vs. #7 Louisville (L, 3-5) 3.1 4 1 1 1 2 0 5.31 48
Date Opp (Res.) DEC QS IP H R ER BB SO HR ERA NP	0/13 VS. #/ LOUISVIIIe (L, 5-5) 5.1 4 1 1 1 2 U 5.51 46
2/15 ILLINOIS-CHICAGO (W, 7-3) 1.0 4 3 3 1 2 0 27.00 32 2/19 OAKLAND (W, 17-1) 1.0 0 0 0 0 2 0 13.50 10	2020 - SOPHOMORE YEAR
2/13 3/11/2/11/2 (11, 17 1)	Date Opp (Res.) DEC QS IP H R ER BBSO HR ERA NP
TRACE BRIGHT'S CAREER APPEARANCES	2/15 *ILLINOIS-CHICAGO (W, 7-3)
*-Starter 2020 - FRESHMAN YEAR	2,22 32. (2,3 ,7) 110 1. 3 3 1 1 3 113 2 1
Date Opp (Res.) DEC QS IP H R ER BB SO HR ERA NP	BROOKS FULLER'S CAREER APPEARANCES
2/19 *OAKLAND (W, 17-1) W - 3.0 2 1 1 1 6 1 3.00 59	*-Starter 2019 - FRESHMAN YEAR
BLAKE BURKHALTER'S CAREER APPEARANCES	Date Opp (Res.) DEC QS IP H R ER BB SO HR ERA NP
2020 - FRESHMAN YEAR	2/16 GEORGIA SOUTHERN (L, 5-7) 1.0 1 1 1 1 0 1 9.00 21
Date Opp (Res.) DEC QS IP H R ER BB SO HR ERA NP	2/20 *ALABAMA A&M (W, 10-2)
2/15 ILLINOIS-CHICAGO (W, 7-3) 1.0 1 0 0 1 1 0 0.00 14 2/23 UCF (L, 2-12) 1.0 3 1 1 1 0 0 4.50 20	3/5 UT MARTIN (W, 15-9) 2.2 2 3 0 3 0 0 1.08 42
2/23 OCT (L, 2-12) 1.0 3 1 1 1 0 0 4.30 20	3/9 UTSA (W, 8-3) 1.0 0 0 0 1 0 0 0.96 17
TANNER BURNS' CAREER APPEARANCES	3/16 #21 TENNESSEE (W, 5-2) W - 3.2 2 1 1 2 3 0 1.38 63
*-Starter 2018 - FRESHMAN YEAR	3/23 at #4 Mississippi State (L, 2-15) 3.2 4 1 1 3 3 0 1.62 67 3/30 *at South Carolina (L, 0-4) L - 5.0 3 2 2 4 4 1 2.08 88
Date Opp (Res.) DEC OS IP H R ER BBSO HR ERA NP	4/5 *#9 ARKANSAS (L, 6-9) 3.1 3 3 2 4 4 0 2.52 76
2/18 *LONGWOOD (W, 3-0) W - 5.0 4 0 0 0 6 0 0.00 64	4/9 JACKSONVILLE STATE (L, 6-11) 0.0 0 1 1 2 0 0 2.88 15
2/24 *BRYANT (W, 3-1) - X 7.0 2 1 1 2 8 0 0.75 96	4/13 *at #12 Texas A6M (W, 7-0) W X 6.0 4 0 0 3 4 0 2.32 93 4/20 *#17 OLE MISS (W, 6-5) 4.2 5 3 3 2 6 2 2.78 79
3/3 *BYU (W, 9-5) W - 5.0 4 1 1 2 4 1 1.06 79 3/10 *NORTHEASTERN (L, 2-1) L - 4.1 5 2 2 4 5 0 1.69 84	4/26 **at #4 Vanderbilt (L, 5-9) L - 1.2 4 4 2 2 1 1 3.13 37
3/18 *#6 TEXAS AGM (L, 5-1) L - 5.0 5 3 2 3 4 1 2.05 84	5/4 *ALABAMA (L, 6-7) 3.0 3 2 2 2 3 0 3.35 61
3/25 *at #8 Kentucky (L, 13-3) L - 2.0 4 4 3 3 2 1 2.86 50	5/11 #7 GEORGIA (L, 8-10) 0.2 0 0 0 0 1 0 3.29 4 5/14 *NORTH ALABAMA (W. 8-7) - 1.1 3 4 4 3 1 0 4.04 36
4/1 *#24 MISSOURI (L, 5-0) L - 5.0 1 4 0 3 6 1 2.43 94 4/8 *at #5 Arkansas (L, 5-4) - X 6.0 4 2 1 2 7 0 2.29 94	5/14 *NORTH ALABAMA (W, 8-7) 1.1 3 4 4 3 1 0 4.04 36 5/17 at #20 LSU (L, 1-5) 1.0 1 1 1 1 0 4.15 16
4/15 *MISSISSIPPI STATE (W, 7-5) - 4.2 5 3 3 1 4 1 2.66 71	5/18 at #20 LSU (W, 5-4) 0.1 0 0 0 0 0 4.12 3
4/21 *at Alabama (W, 5-0) W X 7.0 4 0 0 1 7 0 2.29 99	5/22 vs. #2 Vanderbilt (L, 1-11) 0.1 2 2 2 0 1 0 4.50 17
4/27 *at #1 Florida (W, 11-5) 4.0 3 3 3 2 6 2 2.62 85	5/23 vs. #17 LSU (L, 3-4) 0.0 0 0 0 0 0 4.50 2
5/5 *#17 VANDERBILT (W, 11-5) W - 5.0 5 4 4 2 5 1 3.00 79 5/12 *at #5 Ole Miss (L, 10-3) 1.2 3 3 3 3 1 0 3.36 40	2020 - SOPHOMORE YEAR
5/17 *LSU (W, 11-4) W X 6.0 6 4 2 2 4 1 3.33 97	Date Opp (Res.) DEC QS IP H R ER BBSO HR ERA NP
5/23 *vs. #4 Ole Miss (W, 9-3) W X 7.0 6 3 1 2 3 0 3.13 105	2/16 ILLINOIS-CHICAGO (W, 14-0) 2.0 2 0 0 0 3 0 0.00 34
6/1 *vs. Northeastern (W, 13-4) W X 6.0 7 3 2 1 2 1 3.12 96 6/10 *vs. #1 Florida (W, 3-2) - X 6.0 5 1 1 4 3 0 3.01 97	PEYTON GLAVINE'S CAREER APPEARANCES
0/10 V3. #111011da (VV, 3-2/) - X 0.0 3 1 1 4 3 0 3.01 3/	2018 - FRESHMAN YEAR
2019 - SOPHOMORE YEAR	Date Opp (Res.) DEC QS IP H R ER BB SO HR ERA NP
Date Opp (Res.) DEC QS IP H R ER BBSO HR ERA NP 2/16 *GEORGIA SOUTHERN (L, 5-7) 5.0 3 1 1 1 7 0 1.80 74	2/17
2/16 *GEORGIA SOUTHERN (L, 5-7) 5.0 3 1 1 1 7 0 1.80 74 2/22 *at UCF (W, 4-1) W - 5.2 2 1 1 2 7 0 1.69 96	3/3 BYU (W, 9-5) 0.2 4 3 3 0 0 0 10.12 18
3/1 *CINCINNATI (W, 5-0) W X 9.0 2 0 0 0 15 0 0.92 104	3/10 NORTHEASTERN (W, 14-8) 0.0 5 6 6 1 0 0 30.38 19
3/8 *UTSA (W, 6-0) W X 7.0 4 0 0 1 10 0 0.68 99	3/25 at #8 Kentucky (L, 13-3) 0.1 1 0 0 0 1 0 27.00 9
3/15 *#21 TENNESSEE (W, 2-0) - X 6.2 4 0 0 1 9 0 0.54 111 3/22 *at #4 Mississippi State (W, 6-5) 5.0 5 5 4 3 4 0 1.41 100	2019 - SOPHOMORE YEAR
3/29 *at South Carolina (W, 4-2) W X 6.2 4 2 1 2 7 1 1.40 115	Date Opp (Res.) DEC QS IP H R ER BBSO HR ERA NP
4/5 *#9 ARKANSAS (W, 6-3) - X 6.0 7 3 3 2 10 1 1.76 106	2/16 GEORGIA SOUTHERN (L, 5-7)
4/12 *at #12 Texas A&M (L, 0-4) L X 6.0 5 3 3 1 7 0 2.05 95 4/19 *#17 OLE MISS (L, 3-5) L - 5.0 7 3 3 3 7 1 2.32 99	2/20 ALABAMA A&M (W, 10-2)
4/15 #1/ OLE MISS (L, 5-5) L - 5.0 / 5 3 5 / 1 2.52 55 4/25 *at #4 Vanderbilt (L, 6-12) L - 2.1 4 5 3 4 4 1 2.66 56	3/17 #21 TENNESSEE (W, 5-3) 0.1 0 0 0 1 0 0 0.00 8
5/11 *#7 GEORGIA (W, 4-3) 5.2 6 3 3 0 4 2 2.83 97	3/19 at UAB (W, 13-5) 1.0 0 0 0 2 0 0.00 14
5/18 *at #20 LSU (W, 5-4) 4.0 4 1 1 0 4 0 2.80 57	3/23 at #4 Mississippi State (L, 2-15) 1.2 3 1 1 1 2 0 1.59 34 4/23 at Jacksonville State (W, 14-2) W - 1.2 1 0 0 1 2 0 1.23 29
6/1 *at #3 Georgia Tech (W, 6-5) 3.0 5 5 1 0 2 0 2.81 58 6/10 *at #14 North Carolina (W, 14-7) 2.0 0 0 0 1 3 0 2.73 26	4/26 at #4 Vanderbilt (L, 2-5) 0.0 1 1 1 2 0 0 2.45 18
6/16 vs. #6 Mississippi State (L, 4-5) L - 0.2 3 3 1 2 1 0 2.82 21	5/22 vs. #2 Vanderbilt (L, 1-11) 0.2 2 3 3 1 1 0 5.62 22

2/22	*at UCF (W, 4-1)	W	-	5.2	2	1	1	2	7	0	1.69	96
3/1	*CINCINNATI (W, 5-0)	W	Χ	9.0	2	0	0	0	15	0	0.92	104
3/8	*UTSA (W, 6-0)	W	Χ	7.0	4	0	0	1	10	0	0.68	99
3/15	*#21 TENNESSEE (W, 2-0)	-	Χ	6.2	4	0	0	1	9	0	0.54	111
3/22	*at #4 Mississippi State (W, 6-5)	-	-	5.0	5	5	4	3	4	0	1.41	100
3/29	*at South Carolina (W, 4-2)	W	Χ	6.2	4	2	1	2	7	1	1.40	115
4/5	*#9 ARKANSAS (W, 6-3)	-	Χ	6.0	7	3	3	2	10	1	1.76	106
4/12	*at #12 Texas A&M (L, 0-4)	L	Χ	6.0	5	3	3	1	7	0	2.05	95
4/19	*#17 OLE MISS (L, 3-5)	L	-	5.0	7	3	3	3	7	1	2.32	99
4/25	*at #4 Vanderbilt (L, 6-12)	L	-	2.1	4	5	3	4	4	1	2.66	56
5/11	*#7 GEORGIA (W, 4-3)	-	-	5.2	6	3	3	0	4	2	2.83	97
5/18	*at #20 LSU (W, 5-4)	-	-	4.0	4	1	1	0	4	0	2.80	57
6/1	*at #3 Georgia Tech (W, 6-5)	-	-	3.0	5	5	1	0	2	0	2.81	58
6/10	*at #14 North Carolina (W, 14-7)	-	-	2.0	0	0	0	1	3	0	2.73	26
6/16	vs. #6 Mississippi State (L, 4-5)	L	-	0.2	3	3	1	2	1	0	2.82	21

<u> 2020 - </u>	<u>JUNIOR YEAR</u>											
Date	Opp (Res.)	DEC (ŞS	ΙP	Н	R	ER	BBS	50	HR	ERA	NP
2/14	*ILLINOIS-CHICAGO (W, 5-3)	W	-	5.0	4	3	3	1	7	1	5.40	81
2/21	*UCF (L, 1-3)	L	-	5.1	6	3	2	1	7	1	4.35	85

RICHARD FITT'S CAREER	APPEARANCES

RICHARD FITT'S CAREER APPEARANCES												
*-Star	ter											
2019 -	FRESHMAN YEAR											
Date	Opp (Res.)	DEC	QS	ΙP	Н	R	ER	BB	50	HR	ERA	NP
2/17	GEORGIA SOUTHERN (W, 4-3)	-	-	2.1	2	1	1	1	0	0	3.86	47
2/24	at UCF (W, 13-9)	-	-	2.0	2	1	1	0	2	1	4.15	27
3/5	UT MARTIN (W, 15-9)	W	-	2.0	2	1	1	0	1	0	4.26	26
3/9	UTSA (W, 8-3)	-	-	0.1	2	1	1	0	1	0	5.40	9
3/17	#21 TENNESSEE (W, 5-3)	-	-	0.1	1	0	0	0	0	0	5.14	7
3/19	at UAB (W, 13-5)	-	-	1.1	2	0	0	2	2	0	4.32	31
3/23	at #4 Mississippi State (L, 2-15)	-	-	1.0	4	3	3	0	1	1	6.75	22
3/26	vs. Alabama (L, 3-6)	-	-	3.2	3	0	0	1	1	0	4.85	65
3/31	at South Carolina (W, 7-5)	W	-	5.0	3	0	0	2	2	0	3.50	64



CODY GREENHILL'S CAREER APPEARANCES

DEC QS IP H R ER BBSO HR

- - 1.0 1 0 0 1 0 0 W - 3.1 0 0 0 3 4 0

- - 2.0 3 0 0 0 4 0

- - 2.0 2 0 0 1 1 0

- - 3.1 5 1 1 1 4 0 - - 2.0 0 0 0 0 3 0

23

66

39

26

48 20

ERA NP

0.00

0.00

0.00

0.00

0.77

0.66

2018 - FRESHMAN YEAR Date Opp (Res.)

2/16 LONGWOOD (W, 6-0)

2/24 BRYANT (W, 13-4)

3/3 BYU (W, 9-5) 3/6 at UAB (W, 11-8)

2/20 GEORGIA STATE (W, 3-2)

3/10 NORTHEASTERN (L, 2-1)

4/8 at #5 Arkansas (L, 5-4)

5/12 at #5 Ole Miss (L, 10-3)

5/17 LSU (W, 11-4)

5/19 LSU (W, 14-5)

4/21 at Alabama (W, 5-0)

2/27 at #15 South Alabama (W, 7-6)

2020 AUBURN BASEBALL GAME NOTES

5/22	vs. Kentucky (W, 4-3[11])	W	-	3.0	3	0	0	0	2	0	1.49	36
5/25	vs. #4 Ole Miss (L, 7-0)	-	-	2.2	4	2	2	0	2	2	1.76	48
6/3	at #11 N.C. State (W, 15-7)	W	-	4.1	6	3	3	2	5	1	2.11	86
6/10	vs. #1 Florida (W, 3-2)	W	-	3.0	2	1	1	1	1	1	2.16	42
6/11	at #1 Florida (L, 3-2)	L	-	0.1	1	1	1	0	0	1	2.30	8
2019 -	SOPHOMORE YEAR											
Date	Opp (Res.)	DEC (วร	ΙP	Н	R	ER	BBS	0	HR	ERA	NP
2/16	GEORGIA SOUTHERN (L, 5-7)	-	-	2.2	4	1	1	1	0	0	3.38	34
2/22	at UCF (W, 4-1)	-	_	1.1	0	0	0	0	1	0	2.25	18
3/2	CINCINNATI (W, 5-0)	-	-	2.0	0	0	0	1	1	0	1.29	27
3/5	UT MARTIN (W, 15-9)	-	-	2.0	1	1	1	0	0	0	2.00	15
3/9	UTSA (W, 8-3)	-	-	2.0	3	2	1	0	4	0	2.45	36
3/15	#21 TENNESSEE (W, 2-0)	-	-	2.0	0	0	0	0	4	0	2.08	26
3/17	#21 TENNESSEE (W, 5-3)	-	-	2.2	3	1	1	2	0	1	2.30	37
3/22	at #4 Mississippi State (W, 6-5)	-	-	2.0	1	0	0	0	2	0	2.04	23
3/24	at #4 Mississippi State (L, 15-20) L	-	2.1	7	5	5	0	2	0	4.05	42
3/29	at South Carolina (W, 4-2)	-	-	1.0	0	0	0	0	1	0	3.86	20
3/31	at South Carolina (W, 7-5)	-	-	1.1	2	0	0	0	0	0	3.63	24
4/5	#9 ARKANSAS (W, 6-3)	-	-	1.0	0	0	0	0	2	0	3.47	14
4/5	#9 ARKANSAS (L, 6-9)	-	-	3.0	3	0	0	2	4	0	3.08	54
4/13	at #12 Texas A&M (W, 7-0)	-	-	2.1	0	0	0	1	2	0	2.83	31
4/18	#17 OLE MISS (W, 7-4)	-	-	2.0	0	0	0	0	3	0	2.64	31
4/20	#17 OLE MISS (W, 6-5)	W	-	3.0	3	2	2	0	0	1	2.94	25
4/27	at #4 Vanderbilt (L, 5-9)	-	-	1.2	5	3	3	0	2	0	3.57	32
5/3	ALABAMA (W, 5-1)	-	-	1.0	0	0	0	0	2	0	3.47	13
5/4	ALABAMA (L, 6-7)	L	-	1.0	3	2	0	1	0	0	3.38	18
5/11	#7 GEORGIA (W, 4-3)	W	-	4.0	1	0	0	1	5	0	3.05	48
5/18	at #20 LSU (W, 5-4)	-	-	5.1	6	3	2	3	1	0	3.09	90
5/21	vs. #21 Tennessee (W,5-3)	-	-	0.2	0	0	0	0	1	0	3.00	16
5/23	vs. #17 LSU (L, 3-4)	L	-	2.2	3	3	2	1	1	0	3.24	42
6/2	at #3 Georgia Tech (W, 4-1)	-	-	3.0	1	1	1	0	4	1	3.23	39
6/8	at #14 North Carolina (W, 11-7)	-	-	2.0	3	2	2	3	1	0	3.44	46
6/10	at #14 North Carolina (W, 14-7)	-	-	1.2	3	1	1	1	0	0	3.49	43
6/16	vs. #6 Mississippi State (L, 4-5)	-	-	0.2	1	0	0	1	1	0	3.45	17
2020 -	- JUNIOR YEAR											
Dato	Onn (Pec.)	DEC (nc	ID	н	D	ED	RRC	n	ΗВ	EDΛ	ND

BAILEY HORN'S CAREER APPEARANCES

 Date
 Opp (Res.)
 DEC OS IP H
 R ER BBSO HR
 ERA NP

 2/14
 ILLINOIS-CHICAGO (W, 5-3)
 - - 4.0 0 0 0 0 1 6 0 0.00 60

 2/21
 UCF (L, 1-3)
 - - 3.2 3 0 0 0 3 0 0.00 44

2/21 UCF (L, 1-3)

<u> 2019 - </u>	REDSHIRT SOPHOMORE YEAR											
Date	Opp (Res.)	DEC	QS	ΙP	Н	R	ER	BB	50	HR	ERA	NP
2/17	GEORGIA SOUTHERN (W, 4-3)	-	-	3.0	2	0	0	1	0	0	0.00	52
2/24	*at UCF (W, 13-9)	-	-	1.0	5	4	4	0	0	1	9.00	30
3/5	*UT MARTIN (W, 15-9)	-	-	0.1	3	3	3	1	1	0	14.54	18
3/19	at UAB (W, 13-5)	W	-	3.0	0	0	0	1	2	0	8.59	34
3/24	at #4 Mississippi State (L, 15-20)	-	-	1.2	4	4	3	2	1	0	10.00	35
3/31	at South Carolina (W, 7-50	-	-	1.2	2	2	2	0	1	2	10.12	26
4/2	GEORGIA TECH (L, 3-9)	-	-	0.2	0	0	0	0	1	0	9.53	16
4/6	#9 ARKANSAS (L, 0-8)	-	-	0.0	0	0	0	1	0	0	9.53	5
4/16	at #16 Georgia Tech (L, 6-11)	-	-	1.1	2	2	2	1	2	0	9.95	35
4/23	at Jacksonville State (W, 14-2)	-	-	1.0	1	0	0	0	3	0	9.22	23
5/4	ALABAMA (L, 6-7)	-	-	0.1	0	0	0	0	0	0	9.00	2
5/5	ALABAMA (W, 17-7)	W	-	1.1	0	0	0	1	0	0	8.22	24
5/17	at #20 LSU (L, 1-7)	-	-	3.2	2	2	2	0	2	2	8.57	53
5/21	vs. #21 Tennessee (W, 5-3)	W	-	4.0	1	1	1	1	6	1	6.83	56
6/2	*at #3 Georgia Tech (W, 4-1)	W	Χ	6.0	2	0	0	1	4	0	6.10	88
6/9	*at #14 North Carolina (L, O-2)	L	-	3.1	3	2	2	6	3	0	6.03	74
6/19	*vs. #7 Louisville (L, 3-5)	L	-	3.1	3	4	2	3	3	1	5.97	65
2020 -	REDSHIRT JUNIOR YEAR											

Date	Opp (Res.)	DEC QS	IP.	Н	R	ER	BBS	0	HR	ERA	NP
2/16	*ILLINOIS-CHICAGO (W, 14-0)	W -	4.0	1	0	0	2	7	0	0.00	62
2/23	*UCF (L, 2-12)	L -	2.1	6	4	4	1	2	1	5.68	55

<u>HAYDEN MULLINS' CAREER APPEARANCES</u> 2020 - FRESHMAN YEAR

2020 -	TRESHIVIAN TEAR											
Date	Opp (Res.)	DEC	QS	ΙP	Н	R	ER	BB	50	HR	ERA	NP
2/16	ILLINOIS-CHICAGO (W, 14-0)	-	-	1.0	1	0	0	0	1	0	0.00	13
2/23	UCF (L, 2-12)	-	-	1.2	2	3	3	1	4	1	10.12	38

JACK OWEN'S CAREER APPEARANCES

*-St	arter												
2018	- FRESHMAN YEAR												
Date	Opp (Res.)	DEC	QS	ΙP	Н	R	ER	BB	50	HR	ERA	NP	
2/17	LONGWOOD (W, 25-1)	-	-	1.0	1	1	1	2	1	0	9.00	29	
3/3	BYU (W, 21-4)	-	-	3.0	2	0	0	0	1	0	2.25	33	
3/13	GEORGIA TECH (W, 12-7)	-	-	3.0	2	0	0	1	5	0	1.29	45	
3/20	*at Georgia Tech (L, 6-4)	L	-	3.1	9	6	6	2	3	1	6.10	56	
3/27	*vs. Alabama (W, 5-2)	W	-	4.0	1	0	0	2	4	0	4.40	73	
4/1	#24 MISSOURI (L, 5-0)	-	-	1.0	1	0	0	0	1	0	4.11	18	
4/3	ALABAMA A&M (W, 19-5)	-	-	1.0	4	2	2	0	1	1	4.96	26	
4/7	at #5 Arkansas (L, 13-2)	-	-	0.0	1	4	4	3	0	0	7.16	20	
4/10	*at Samford (L 12-3)	L	-	1.0	5	4	4	0	0	1	8.83	23	
4/24	*SAMFORD (W, 7-2)	W	-	5.1	6	2	2	0	5	0	7.54	77	

5/8	*SOUTH ALABAMA (W, 10-4)	-	-	4.0	3	3	2	1	6	6 0	7.09	66
5/11	at #5 Ole Miss (L, 8-3)	-	-	1.0	1	0	0	0		1 0	6.83	10
5/15	*at Troy (L, 9-5)	-	-	4.1	5	1	1	2	6	6 0	6.19	93
5/22	*vs. Kentucky (W, 4-3 [11])	-	-	2.2	2	1	1	3		1 1	5.97	43
2010 -	SOPHOMORE YEAR											
Date	Opp (Res.)	DEC (าร	ΙP	Н	R E	- D	BBS	- n	ΗВ	ERA	NP
2/17	GEORGIA SOUTHERN (W, 4-3)	W	-	4.2	4	0	0	2	4	0	0.00	67
2/23	at UCF (L, 1-6)	-	_	4.1	3	1	0	0	8	0	0.00	79
3/2	*CINCINNATI (W. 5-0)	W		7.0	3	0	0	-	10	0	0.00	88
3/9	*UTSA (W, 5-0)	W		9.0	4	0	0	0	7	n	0.00	98
3/16	*#21 TENNESSEE (W, 5-2)	-	_	4.0	2	1	1	0	4	1	0.31	55
4/20	#17 OLE MISS (W, 6-5)	_	_	2.1	0	0	0	1	1	'n	0.29	29
4/27	at #4 Vanderbilt (L. 5-9)	_	_	2.1	3	1	1	1	3	n	0.53	43
5/3	*ALABAMA (W, 5-1)			5.0	5	1	1	2	0	0	0.70	63
5/10	* #7 GEORGIA (L, 2-11)	L		3.2	7	6	6	1	3	1	1.91	65
5/17	*at #20 LSU (L. 1-5)	ī	_	7.0	8	4	4	1	6	n	2.37	97
5/23	*vs. #17 LSU (L, 3-4)	-	_	5.2	5	1	1	1	5	0	2.29	102
5/31	*vs. Coastal Carolina (W, 16-7)	_	_	3.2	6	2	2	1	4	1	2.45	86
6/8	*at #14 North Carolina (W, 11-7)	-	-	5.0	8	4	4	1	3	0	2.83	77
6/16	*vs. #6 Mississippi State (L, 4-5) -	-	5.0	6	1	1	3	1	0	2.75	102
2020	WWW.00.V540											
	- JUNIOR YEAR	DEC /										
Date		DEC (•	IP.	<u>H_</u>			BBS			ERA	NP
2/15	*ILLINOIS-CHICAGO (W, 18-1)	W	-	5.0	3	1	1	3	8	1	1.80	71
2/22	*UCF (L, 3-7)	L	-	5.0	1	3	2	1	5	1	2.70	62
	JACKSON REYNO	LDS'	CA	REER	AP	PEA	\RA	NCE	S			
2020 -	SOPHOMORE YEAR											

2020 -	SOPHOMORE YEAR											
Date	Opp (Res.)	DEC	QS	ΙP	Н	R	ER	BB	SO	HR	ERA	NP
2/15	ILLINOIS-CHICAGO (W, 18-1)	-	-	1.0	1	0	0	2	0	0	0.00	25
2/23	UCF (L, 2-12)	-	-	1.0	2	1	1	0	0	0	4.50	26

CARSON SKIPPER'S CAREER APPEARANCES

2019 -	FRESHMAN YEAR											
Date	Opp (Res.)	DEC	QS	ΙP	Н	R	ER	BB	50	HR	ERA	NP
2/15	GEORGIA SOUTHERN (W, 11-2)	-	-	3.0	3	0	0	1	1	0	0.00	48
2/19	*ALABAMA A&M (W, 10-1)	W	-	4.0	2	1	0	0	8	0	0.00	67
2/24	at UCF (W, 13-9)	W	-	2.0	3	3	3	3	1	1	3.00	58
3/2	*CINCINNATI (W, 9-5)	-	-	3.0	5	4	3	0	4	1	4.50	59
3/6	UT MARTIN (W, 2-0)	-	-	2.1	0	0	0	0	5	0	3.77	31
3/9	*UTSA (W, 8-3)	W	-	4.2	5	0	0	0	5	0	2.84	70
3/17	*#21 TENNESSEE (W, 5-3)	-	-	3.0	3	2	1	1	1	0	2.86	46
3/23	*at #4 Mississippi State (L, 2-15)	L	-	0.2	5	5	4	2	1	0	4.37	35
3/24	at #4 Mississippi State (L, 15-20)	-	-	0.1	2	3	3	1	0	1	5.48	9
3/30	*at South Carolina (W, 7-5)	-	-	1.0	4	3	3	2	1	0	6.38	43
4/5	#9 ARKANSAS (W, 6-3)	-	-	0.2	1	0	0	0	1	0	6.20	8
4/5	#9 ARKANSAS (L, 6-9)	L	-	3.0	3	5	5	3	3	2	7.16	78
4/9	JACKSONVILLE STATE (L, 6-11)	-	-	0.0	0	0	0	2	0	0	7.16	10
4/16	*at #16 Georgia Tech (L, 6-11)	-	-	2.1	1	1	1	4	3	0	6.82	53
4/23	at Jacksonville State (W, 14-2)	-	-	1.0	0	0	0	1	0	0	6.61	17
4/25	at #4 Vanderbilt (L, 6-12)	-	-	1.1	3	2	2	3	1	0	6.89	43
5/7	*UAB (L, 4-6)	L	-	2.1	5	4	4	0	3	0	7.46	48

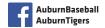
Date	Opp (Res.)	DEC QS	ΙP	Н	RΙ	ER	BBS	0	HR	ERA	NP
2/15	ILLINOIS-CHICAGO (W, 7-3)		1.0	0	0	0	0	2	0	0.00	16
2/19	OAKLAND (W, 17-1)		2.0	2	0	0	0	2	0	0.00	28
2/22	UCF (L, 3-7)		1.1	1	0	0	0	2	0	0.00	20

SEB THOMAS' CAREER APPEARANCES

2020 -	<u>- FRESHMAN YEAR</u>											
Date	Opp (Res.)	DEC	QS	ΙP	Н	R	ER	BB	50	HR	ERA	NP
2/15	ILLINOIS-CHICAGO (W, 18-1)	-	-	1.0	0	0	0	1	1	0	0.00	14
2/19	OAKLAND (W, 17-1)	-	-	1.0	0	0	0	0	0	0	0.00	6
2/22	UCF (L, 3-7)	-	-	0.2	2	1	1	0	2	0	3.38	11

GARRETT WADE'S CAREER APPEARANCES 2019 - FRESHMAN YEAR

2015 -	FRESHIVIAIN FEAR											
Date	Opp (Res.)	DEC	QS	ΙP	Н	R	ER	BB	50	HR	ERA	NP
2/16	GEORGIA SOUTHERN (L, 5-7)	-	-	0.0	0	0	0	0	1	0	0.00	4
2/20	ALABAMA A&M (W, 10-2)	W	-	4.0	3	0	0	1	4	0	0.00	61
3/6	*UT MARTIN (W, 2-0)	W	-	5.0	1	0	0	2	8	0	0.00	72
3/12	*at South Alabama (W, 6-3)	W	-	5.0	2	1	1	4	8	1	0.95	91
3/19	*at UAB (W, 13-5)	-	-	1.2	3	4	3	4	2	0	2.30	40
3/24	at #4 Mississippi State (L, 15-20) -	-	0.0	1	2	2	1	0	0	3.45	8
3/26	*vs. Alabama (L, 3-6)	-	-	3.2	4	3	2	5	4	0	3.72	69
4/2	*GEORGIA TECH (L, 3-9)	-	-	3.0	5	3	3	3	3	0	4.43	60
4/5	#9 ARKANSAS (L, 6-9)	-	-	1.0	1	0	0	1	2	0	4.24	17
4/9	*JACKSONVILLE STATE (L, 6-11)	-	-	3.0	6	5	5	3	2	0	5.47	66
4/18	*#17 OLE MISS (W, 7-4)	-	-	2.2	5	4	1	1	2	0	5.28	63
4/26	at #4 Vanderbilt (L, 2-5)	-	-	0.1	0	0	0	0	0	0	5.22	1
4/27	at #4 Vanderbilt (L, 5-9)	-	-	1.1	2	1	1	0	1	0	5.28	19
5/4	ALABAMA (L, 6-7)	-	-	1.2	0	0	0	2	3	0	5.01	31
5/7	UAB (L, 4-6)	-	-	1.0	0	0	00	0	1	0	4.86	15





*-Starter

2020 - SOPHOMORE YEAR



2020	- SOPHOMORE YEAR											
<u>Date</u>	Opp (Res.)	DEC	QS	IP	<u>H</u>	R	ER	BB :	50	HR	ERA	NP
2/19	OAKLAND (W, 17-1)	-	-	1.0	0	0	0	2	1	0	0.00	19
2/23	UCF (L, 2-12)	-	-	1.0	1	0	0	1	2	0	0.00	14
	RYAN WATSO	N'S C/	١RE	ER A	PPE	AR	ANC	ES				
*-Sta	rter											
<u> 2017 - </u>	FRESHMAN YEAR											
Date	Opp (Res.)	DE	C Q 9	5 IF) F	l R	ER	BB	SO	HR	ERA	NP
2/18	GEORGE WASHINGTON (L, 5-9)	-	-	0.2	2 2	2 1	1	0	1	0	13.50	10
2/26	HOLY CROSS (W, 13-4)	-	-	1.0) (0	0	0	2	0	5.40	15
3/3	LIPSCOMB (W, 8-0)	-	-	1.0) (0	0	0	2	0	3.38	16
3/5	LIPSCOMB (L, 7-8)	-	-	1.	1 '	1 0	0	1	2	0	2.25	29
3/10	PRESBYTERIAN (L, 8-11)	_	-	0.0) .	1 1	1	0	0	0	4.50	2
3/11	PRESBYTERIAN (W, 7-5)	W		1.		1 2	0	2	1			37
3/14	UAB (W, 4-0)	-		2.0		0	0	0	2			23
3/17	#5 FLORIDA (W, 14-3)	_	_	2.2			1	0	2		2.70	28
3/21	at Georgia Tech (W, 7-4)	_	_	1.2		0 0	0	1	0		2.31	17
3/24	at Georgia (W, 2-1)	_	-	1.0		-	1	0	0			-
3/28	vs. Alabama (W, 4-3)	_	_	2.2		10	0	2	3			43
4/2	*#6 SOUTH CAROLINA (W, 6-5)	-	_	2.0			1	0	1			33
4/8	at Texas A&M (L, 3-6)	_	_	1.0			1	1	0			23
4/11	at Samford (W, 16-15)	_	_	1.0		10	0	1	1		2.79	21
4/15	at Tennessee (W, 8-1)	_	_	1.0			1	0	1			16
				1.0			2	1	1			20
4/18	at Kennesaw State (W, 15-7)	-	-									
4/23	*#16 ARKANSAS (W, 11-6)		-	3.0			2	0	0			43
5/7	ALABAMA (L, 9-11)	L		1.			1	0	2			27
5/9	at UAB (L, 2-8)	-	-	0.2		_	3	0	0		5.13	16
5/20	OLE MISS (L, 4-8)	-	-	1.0			0	0	0			15
5/25	vs. #13 Arkansas (L, 0-12)	-	-	2.2			1	2	1			50
6/5	at #16 Florida State (L, 0-6)	-	-	1.	1 3	3 2	2	0	0	0	5.17	23
	SOPHOMORE YEAR					_						
Date		DEC	QS			R		BB		HR	ERA	NP
2/17	LONGWOOD (W, 25-1)	-	-	1.0	0	0	0	0	1	0	0.00	13
2/20	*GEORGIA STATE (W, 3-2)	-	-	3.1		2	2	0	2	0	4.70	47
3/6	at UAB (W, 11-8)	-	-	0.0	1	0	0	1	0	0	4.15	5
3/14	*MEMPHIS (W, 5-4)	-	-	3.1	4	3	3	3	2	0	5.87	60
3/20	at Georgia Tech (L, 6-4)	-	-	1.2	0	0	0	1	3	0	4.82	25
3/25	at #8 Kentucky (L, 13-3)	-	-	1.0	2	1	1	0	1	0	5.23	24
4/3	ALABAMA A&M (W, 19-5)	-	-	1.0	1	0	0	0	0	0	4.76	12
2019 -	JUNIOR YEAR											
Date	Opp (Res.)	DEC (QS	ΙP	Н	R E	R B	BSC) H	R	ERA	NP
2/16	GEORGIA SOUTHERN (L, 5-7)	L	-	3.1	2	2	2	0	2	1	5.40	44
2/20	ALABAMA A&M (W, 10-20	_	-	1.0	0	0	0	0	1	0	4.15	12
2/23	at UCF (L, 1-6)	_	_	2.1	3	1	1		0	0	4.05	33
3/5	UT MARTIN (W, 15-9)	_	-	2.0	2	1	1	4				21
3/17	#21 TENNESSEE (W, 5-3)	_		1.0				1	1	0		31
3/23	at #4 Mississippi State (L, 2-15)				7	N	n			0 n	4.15	31 15
3/26		_	-		2	0 5	0 5	0	1	0	4.15 3.72	15
3/30	vs Alahama (I 3-6)	-		1.0	4	5	5	0 2	1 0	0 0	4.15 3.72 7.59	15 30
	vs. Alabama (L, 3-6)	-	-	1.0 0.2	4 2	5	5 1	0 2 1	1 0 0	0 0 0	4.15 3.72 7.59 7.94	15 30 21
	at South Carolina (L, 0-4)	-	-	1.0 0.2 2.1	4 2 1	5 1 0	5 1 0	0 2 1 0	1 0 0 4	0 0 0 0	4.15 3.72 7.59 7.94 6.59	15 30 21 43
4/5	at South Carolina (L, 0-4) #9 ARKANSAS (L, 6-9)	-	-	1.0 0.2 2.1 2.2	4 2 1 1	5 1 0	5 1 0	0 2 1 0	1 0 0 4 4	0 0 0 0 0	4.15 3.72 7.59 7.94 6.59 5.51	15 30 21 43 43
4/5 4/9	at South Carolina (L, 0-4) #9 ARKANSAS (L, 6-9) JACKSONVILLE STATE (L, 6-11)	-	- - -	1.0 0.2 2.1 2.2 2.1	4 2 1 1 2	5 1 0 0	5 1 0 0	0 2 1 0 0	1 0 0 4 4 3	0 0 0 0 0	4.15 3.72 7.59 7.94 6.59 5.51 5.30	15 30 21 43 43 40
4/5 4/9 4/13	at South Carolina (L, 0-4) #9 ARKANSAS (L, 6-9) JACKSONVILLE STATE (L, 6-11) at #12 Texas A&M (W, 7-0)	-	- - - -	1.0 0.2 2.1 2.2 2.1 0.2	4 2 1 1 2	5 1 0 0 1	5 1 0 0 1	0 2 1 0 0	1 0 0 4 4 3	0 0 0 0 0 0	4.15 3.72 7.59 7.94 6.59 5.51 5.30 5.12	15 30 21 43 43 40 10
4/5 4/9 4/13 4/14	at South Carolina (L, 0-4) #9 ARKANSAS (L, 6-9) JACKSONVILLE STATE (L, 6-11) at #12 Texas A&M (W, 7-0) at #12 Texas A&M (L, 1-4)	-	- - - -	1.0 0.2 2.1 2.2 2.1 0.2 0.1	4 2 1 1 2 1	5 1 0 0 1 0	5 1 0 0 1 0	0 2 1 0 0 0 1	1 0 0 4 4 3 0	0 0 0 0 0 0 0	4.15 3.72 7.59 7.94 6.59 5.51 5.30 5.12 5.03	15 30 21 43 43 40 10
4/5 4/9 4/13 4/14 4/16	at South Carolina (L, 0-4) #9 ARKANSAS (L, 6-9) JACKSONVILLE STATE (L, 6-11) at #12 Texas A6M (W, 7-0) at #12 Texas A6M (L, 1-4) at #16 Georgia Tech (L, 6-11)	- - - - -		1.0 0.2 2.1 2.2 2.1 0.2 0.1 1.2	4 2 1 1 2 1 1 4	5 1 0 0 1 0 2	5 1 0 0 1 0 0 2	0 2 1 0 0 1 0 3	1 0 0 4 4 3 0 1	0 0 0 0 0 0 0	4.15 3.72 7.59 7.94 6.59 5.51 5.30 5.12 5.03 5.48	15 30 21 43 43 40 10 7 45
4/5 4/9 4/13 4/14 4/16 4/23	at South Carolina (L, 0-4) #9 ARKANSAS (L, 6-9) JACKSONVILLE STATE (L, 6-11) at #12 Texas AGM (W, 7-0) at #12 Texas AGM (L, 1-4) at #16 Georgia Tech (L, 6-11) *at Jacksonville State (W, 14-2)	-		1.0 0.2 2.1 2.2 2.1 0.2 0.1 1.2 3.1	4 2 1 1 2 1 1 4 4	5 1 0 1 0 2 1	5 1 0 0 1 0 0 2	0 2 1 0 0 1 0 3 2	1 0 4 4 3 0 1 3	0 0 0 0 0 0 0 0	4.15 3.72 7.59 7.94 6.59 5.51 5.30 5.12 5.03 5.48 5.11	15 30 21 43 43 40 10 7 45 54
4/5 4/9 4/13 4/14 4/16 4/23 4/27	at South Carolina (L, 0-4) #9 ARKANSAS (L, 6-9) JACKSONVILLE STATE (L, 6-11) at #12 Texas A&M (W, 7-0) at #12 Texas A&M (L, 1-4) at #16 Georgia Tech (L, 6-11) *at Jacksonville State (W, 14-2) at #4 Vanderbilt (L, 5-9)	-		1.0 0.2 2.1 2.2 2.1 0.2 0.1 1.2 3.1	4 2 1 1 2 1 1 4 4 1	5 1 0 1 0 2 1 0	5 1 0 0 1 0 0 2 1	0 2 1 0 0 1 0 3 2	1 0 4 4 3 0 1 3 5	0 0 0 0 0 0 0 0 0	4.15 3.72 7.59 7.94 6.59 5.51 5.30 5.12 5.03 5.48 5.11 4.91	15 30 21 43 43 40 10 7 45 54 15
4/5 4/9 4/13 4/14 4/16 4/23 4/27 5/4	at South Carolina (L, 0-4) #9 ARKANSAS (L, 6-9) JACKSONVILLE STATE (L, 6-11) at #12 Texas A&M (W, 7-0) at #12 Texas A&M (L, 1-4) at #16 Georgia Tech (L, 6-11) *at Jacksonville State (W, 14-2) at #4 Vanderbilt (L, 5-9) ALABAMA (L, 6-7)	-		1.0 0.2 2.1 2.2 2.1 0.2 0.1 1.2 3.1 1.0	4 2 1 1 2 1 4 4 1 2	5 1 0 1 0 0 2 1 0 2	5 1 0 0 1 0 0 2 1 0 2	0 2 1 0 0 1 0 3 2 1	1 0 0 4 4 3 0 1 1 3 5 1	0 0 0 0 0 0 0 0 0	4.15 3.72 7.59 7.94 6.59 5.51 5.30 5.12 5.03 5.48 5.11 4.91 5.40	15 30 21 43 43 40 10 7 45 54 15
4/5 4/9 4/13 4/14 4/16 4/23 4/27 5/4 5/5	at South Carolina (L, 0-4) #9 ARKANSAS (L, 6-9) JACKSONVILLE STATE (L, 6-11) at #12 Texas A6M (W, 7-0) at #12 Texas A6M (L, 1-4) at #16 Georgia Tech (L, 6-11) *at Jacksonville State (W, 14-2) at #4 Vanderbilt (L, 5-9) ALABAMA (L, 6-7) ALABAMA (W, 17-7)	-		1.0 0.2 2.1 2.2 2.1 0.2 0.1 1.2 3.1 1.0 1.0	4 2 1 2 1 1 4 4 1 2 1	5 1 0 0 1 0 0 2 1 0 2 1	5 1 0 0 1 0 0 2 1 0 2 1	0 2 1 0 0 0 1 0 3 2 1	1 0 0 4 4 3 0 1 3 5 1 1	0 0 0 0 0 0 0 0 0 1 0	4.15 3.72 7.59 7.94 6.59 5.51 5.30 5.12 5.03 5.48 5.11 4.91 5.40 5.53	15 30 21 43 43 40 10 7 45 54 15 16
4/5 4/9 4/13 4/14 4/16 4/23 4/27 5/4 5/5 5/7	at South Carolina (L, 0-4) #9 ARKANSAS (L, 6-9) JACKSONVILLE STATE (L, 6-11) at #12 Texas A6M (W, 7-0) at #12 Texas A6M (L, 1-4) at #16 Georgia Tech (L, 6-11) *at Jacksonville State (W, 14-2) at #4 Vanderbilt (L, 5-9) ALABAMA (L, 6-7) ALABAMA (W, 17-7) UAB (L, 4-6)	-		1.0 0.2 2.1 2.2 2.1 0.2 0.1 1.2 3.1 1.0 1.0	4 2 1 1 2 1 1 4 4 1 2 1 0	5 1 0 0 1 0 0 2 1 0 2 1 0	5 1 0 0 1 0 0 2 1 0 2 1 0	0 2 1 0 0 0 1 0 3 2 1 0 1	1 0 0 4 4 3 0 1 3 5 1 1 0 1	0 0 0 0 0 0 0 0 0 0	4.15 3.72 7.59 7.94 6.59 5.51 5.30 5.12 5.03 5.48 5.11 4.91 5.40 5.53 5.28	15 30 21 43 43 40 10 7 45 54 15 16 14 29
4/5 4/9 4/13 4/14 4/16 4/23 4/27 5/4 5/5 5/7 5/11	at South Carolina (L, 0-4) #9 ARKANSAS (L, 6-9) JACKSONVILLE STATE (L, 6-11) at #12 Texas A6M (W, 7-0) at #12 Texas A6M (L, 1-4) at #16 Georgia Tech (L, 6-11) *at Jacksonville State (W, 14-2) at #4 Vanderbilt (L, 5-9) ALABAMA (L, 6-7) ALABAMA (W, 17-7) UAB (L, 4-6) #7 GEORGIA (L, 8-10)	-		1.0 0.2 2.1 2.2 2.1 0.2 0.1 1.2 3.1 1.0 1.0 1.0	4 2 1 1 2 1 1 4 4 1 2 1 0 3	5 1 0 0 1 0 0 2 1 0 2 1 0 3	5 1 0 0 1 0 0 2 1 0 2 1 0 2 2	0 2 1 0 0 0 1 0 3 2 1 0 1 2 2 2	1 0 0 4 4 3 0 1 3 5 1 1 0 1 3 3	0 0 0 0 0 0 0 0 0 0 0 0 0	4.15 3.72 7.59 7.94 6.59 5.51 5.30 5.12 5.03 5.48 5.11 4.91 5.40 5.53 5.28 5.40	15 30 21 43 43 40 10 7 45 54 15 16 14 29
4/5 4/9 4/13 4/14 4/16 4/23 4/27 5/4 5/5 5/7 5/11 5/18	at South Carolina (L, 0-4) #9 ARKANSAS (L, 6-9) JACKSONVILLE STATE (L, 6-11) at #12 Texas A&M (W, 7-0) at #12 Texas A&M (L, 1-4) at #16 Georgia Tech (L, 6-11) *at Jacksonville State (W, 14-2) at #4 Vanderbilt (L, 5-9) ALABAMA (L, 6-7) ALABAMA (W, 17-7) UAB (L, 4-6) #7 GEORGIA (L, 8-10) at #20 LSU (W, 5-4)	- - - - - - - - W		1.0 0.2 2.1 2.2 2.1 0.2 0.1 1.2 3.1 1.0 1.0 1.1 2.2	4 2 1 1 2 1 1 4 4 1 2 1 0 3	5 1 0 0 1 0 0 2 1 0 2 1 0 2 1 0 3	5 1 0 0 1 0 0 2 1 0 2 1 0 2 0 2	0 2 1 0 0 0 1 0 3 2 1 0 1 2 2 0	1 0 0 4 4 3 0 1 3 5 1 1 0 1	0 0 0 0 0 0 0 0 0 0	4.15 3.72 7.59 7.94 6.59 5.51 5.30 5.12 5.03 5.48 5.11 4.91 5.40 5.53 5.28 5.40 5.18	15 30 21 43 43 40 10 7 45 54 15 16 14 29
4/5 4/9 4/13 4/14 4/16 4/23 4/27 5/4 5/5 5/7 5/11	at South Carolina (L, 0-4) #9 ARKANSAS (L, 6-9) JACKSONVILLE STATE (L, 6-11) at #12 Texas A6M (W, 7-0) at #12 Texas A6M (L, 1-4) at #16 Georgia Tech (L, 6-11) *at Jacksonville State (W, 14-2) at #4 Vanderbilt (L, 5-9) ALABAMA (L, 6-7) ALABAMA (W, 17-7) UAB (L, 4-6) #7 GEORGIA (L, 8-10) at #20 LSU (W, 5-4) vs. #2 Vanderbilt (L, 1-11)	-		1.0 0.2 2.1 2.2 2.1 0.2 0.1 1.2 3.1 1.0 1.0 1.0	4 2 1 1 2 1 1 4 4 1 2 1 0 3	5 1 0 0 1 0 0 2 1 0 2 1 0 3	5 1 0 0 1 0 0 2 1 0 2 1 0 2 2	0 2 1 0 0 0 1 0 3 2 1 0 1 2 2 0	1 0 0 4 4 3 0 1 3 5 1 1 0 1 3 3	0 0 0 0 0 0 0 0 0 0 0 0 0	4.15 3.72 7.59 7.94 6.59 5.51 5.30 5.12 5.03 5.48 5.11 4.91 5.40 5.53 5.28 5.40	15 30 21 43 43 40 10 7 45 54 15 16 14 29
4/5 4/9 4/13 4/14 4/16 4/23 4/27 5/4 5/5 5/7 5/11 5/18	at South Carolina (L, 0-4) #9 ARKANSAS (L, 6-9) JACKSONVILLE STATE (L, 6-11) at #12 Texas A&M (W, 7-0) at #12 Texas A&M (L, 1-4) at #16 Georgia Tech (L, 6-11) *at Jacksonville State (W, 14-2) at #4 Vanderbilt (L, 5-9) ALABAMA (L, 6-7) ALABAMA (W, 17-7) UAB (L, 4-6) #7 GEORGIA (L, 8-10) at #20 LSU (W, 5-4)	-		1.0 0.2 2.1 2.2 2.1 0.2 0.1 1.2 3.1 1.0 1.0 1.1 2.2	4 2 1 1 2 1 1 4 4 1 2 1 0 3	5 1 0 0 1 0 0 2 1 0 2 1 0 2 1 0 3	5 1 0 0 1 0 0 2 1 0 2 1 0 2 0 2	0 2 1 0 0 0 1 0 3 2 1 0 1 2 2 0 0	1 0 0 4 4 3 0 1 3 5 1 1 0 1 3 1 0	0 0 0 0 0 0 0 0 0 0 0 0 0 0 0 0 0 0 0	4.15 3.72 7.59 7.94 6.59 5.51 5.30 5.12 5.03 5.48 5.11 4.91 5.40 5.53 5.28 5.40 5.18	15 30 21 43 43 40 10 7 45 54 15 16 14 29 47
4/5 4/9 4/13 4/14 4/16 4/23 4/27 5/4 5/5 5/7 5/11 5/18 5/22	at South Carolina (L, 0-4) #9 ARKANSAS (L, 6-9) JACKSONVILLE STATE (L, 6-11) at #12 Texas A6M (W, 7-0) at #12 Texas A6M (L, 1-4) at #16 Georgia Tech (L, 6-11) *at Jacksonville State (W, 14-2) at #4 Vanderbilt (L, 5-9) ALABAMA (L, 6-7) ALABAMA (W, 17-7) UAB (L, 4-6) #7 GEORGIA (L, 8-10) at #20 LSU (W, 5-4) vs. #2 Vanderbilt (L, 1-11)	-		1.0 0.2 2.1 2.2 2.1 0.2 0.1 1.2 3.1 1.0 1.0 1.0 1.1 2.2 1.1	4 2 1 1 2 1 4 4 1 2 1 0 3 1 1 3	5 1 0 0 1 0 0 2 1 0 2 1 0 2 1 0 2 2 1 0 2 2 2 2	5 1 0 0 1 0 0 2 1 0 2 1 0 2 1 0 2 1	0 2 1 0 0 1 0 3 2 1 0 0 1 2 2 0 0	1 0 0 4 4 3 0 1 3 5 1 1 0 1 3 1 0	0 0 0 0 0 0 0 0 0 0 0 0 0 0 0 0 0 0 0	4.15 3.72 7.59 7.94 6.59 5.51 5.30 5.12 5.03 5.48 5.11 4.91 5.40 5.53 5.28 5.40 5.18 5.35	15 30 21 43 43 40 10 7 45 54 15 16 14 29 47 19
4/5 4/9 4/13 4/14 4/16 4/23 4/27 5/4 5/5 5/7 5/11 5/18 5/22 5/31	at South Carolina (L, 0-4) #9 ARKANSAS (L, 6-9) JACKSONVILLE STATE (L, 6-11) at #12 Texas A6M (W, 7-0) at #12 Texas A6M (L, 1-4) at #16 Georgia Tech (L, 6-11) *at Jacksonville State (W, 14-2) at #4 Vanderbilt (L, 5-9) ALABAMA (L, 6-7) ALABAMA (W, 17-7) UAB (L, 4-6) #7 GEORGIA (L, 8-10) at #20 LSU (W, 5-4) vs. #2 Vanderbilt (L, 1-11) vs. Coastal Carolina (W, 16-7)	-		1.0 0.2 2.1 2.2 2.1 0.2 0.1 1.2 3.1 1.0 1.0 1.1 2.2 1.1 0.2 2.2	4 2 1 1 2 1 1 4 4 1 2 1 0 3 1 1 3 3 3	5 1 0 0 1 0 0 2 1 0 2 1 0 3 0 2 2 1 0 2 2 2 2 2 2 2 2 2 2 2 2 2 2 2	5 1 0 0 1 0 0 2 1 0 2 1 0 2 1 0 2 1 0 2 1	0 2 1 0 0 1 0 3 2 1 0 0 1 2 2 0 0 1	1 0 0 4 4 3 0 1 3 5 1 1 0 1 3 1 0 0 1 5 5 1 1 0 0 1 0 1 1 1 0 0 1 1 1 1	0 0 0 0 0 0 0 0 0 0 0 0 0 0 0 0 0 0 0	4.15 3.72 7.59 7.94 6.59 5.51 5.30 5.48 5.11 4.91 5.40 5.53 5.28 5.40 5.18 5.35 5.45	15 30 21 43 40 10 7 45 54 15 16 14 29 47 19 12 50
4/5 4/9 4/13 4/14 4/16 4/23 4/27 5/4 5/5 5/7 5/11 5/18 5/22 5/31 6/9	at South Carolina (L, 0-4) #9 ARKANSAS (L, 6-9) JACKSONVILLE STATE (L, 6-11) at #12 Texas A6M (W, 7-0) at #12 Texas A6M (L, 1-4) at #16 Georgia Tech (L, 6-11) *at Jacksonville State (W, 14-2) at #4 Vanderbilt (L, 5-9) ALABAMA (L, 6-7) ALABAMA (W, 17-7) UAB (L, 4-6) #7 GEORGIA (L, 8-10) at #20 LSU (W, 5-4) vs. #2 Vanderbilt (L, 1-11) vs. Coastal Carolina (W, 16-7) at #14 North Carolina (L, 0-2)	-		1.0 0.2 2.1 2.2 2.1 0.2 0.1 1.2 3.1 1.0 1.0 1.1 2.2 1.1 0.2 2.2 2.2	4 2 1 1 2 1 1 4 4 1 2 1 0 3 1 1 3 3 3	5 1 0 0 1 0 0 2 1 0 2 1 0 3 0 2 0 2	5 1 0 0 1 0 0 2 1 0 2 1 0 2 1 0 2 0 1	0 2 1 0 0 1 0 3 2 1 0 1 2 2 0 1	1 0 0 4 4 3 0 1 1 3 5 1 1 0 1 3 1 0 1 3 0 1 1 0 1 0 1 0 1 0 1	0 0 0 0 0 0 0 0 0 0 0 0 0 0 0 0 0 0 0	4.15 3.72 7.59 7.94 6.59 5.51 5.30 5.12 5.03 5.48 5.11 4.91 5.53 5.28 5.40 5.18 5.40 5.53 5.28 5.40 5.53	15 30 21 43 43 40 10 7 45 54 15 16 14 29 47 19 12 50 47
4/5 4/9 4/13 4/14 4/16 4/23 4/27 5/4 5/5 5/7 5/11 5/18 5/22 5/31 6/9 6/19	at South Carolina (L, 0-4) #9 ARKANSAS (L, 6-9) JACKSONVILLE STATE (L, 6-11) at #12 Texas A6M (W, 7-0) at #12 Texas A6M (L, 1-4) at #16 Georgia Tech (L, 6-11) *at Jacksonville State (W, 14-2) at #4 Vanderbilt (L, 5-9) ALABAMA (L, 6-7) ALABAMA (W, 17-7) UAB (L, 4-6) #7 GEORGIA (L, 8-10) at #20 LSU (W, 5-4) vs. #2 Vanderbilt (L, 1-11) vs. Coastal Carolina (W, 16-7) at #14 North Carolina (L, 0-2) vs. #7 Louisville (L, 3-5)	-		1.0 0.2 2.1 2.2 2.1 0.2 0.1 1.2 3.1 1.0 1.0 1.1 2.2 1.1 0.2 2.2 2.2	4 2 1 1 2 1 1 4 4 1 2 1 0 3 1 1 3 3 3	5 1 0 0 1 0 0 2 1 0 2 1 0 3 0 2 0 2	5 1 0 0 1 0 0 2 1 0 2 1 0 2 1 0 2 0 1	0 2 1 0 0 1 0 3 2 1 0 1 2 2 0 1	1 0 0 4 4 3 0 1 1 3 5 1 1 0 1 3 1 0 1 3 0 1 1 0 1 0 1 0 1 0 1	0 0 0 0 0 0 0 0 0 0 0 0 0 0 0 0 0 0 0	4.15 3.72 7.59 7.94 6.59 5.51 5.30 5.12 5.03 5.48 5.11 4.91 5.53 5.28 5.40 5.18 5.40 5.53 5.28 5.40 5.53	15 30 21 43 43 40 10 7 45 54 15 16 14 29 47 19 12 50 47
4/5 4/9 4/13 4/14 4/16 4/23 4/27 5/4 5/5 5/7 5/11 5/18 5/22 5/31 6/9 6/19	at South Carolina (L, 0-4) #9 ARKANSAS (L, 6-9) JACKSONVILLE STATE (L, 6-11) at #12 Texas A6M (W, 7-0) at #12 Texas A6M (L, 1-4) at #16 Georgia Tech (L, 6-11) *at Jacksonville State (W, 14-2) at #4 Vanderbilt (L, 5-9) ALABAMA (L, 6-7) ALABAMA (W, 17-7) UAB (L, 4-6) #7 GEORGIA (L, 8-10) at #20 LSU (W, 5-4) vs. #2 Vanderbilt (L, 1-11) vs. Coastal Carolina (W, 16-7) at #14 North Carolina (L, 0-2) vs. #7 Louisville (L, 3-5) - SENIOR YEAR	- - - - - W		1.0 0.2 2.1 2.2 2.1 0.2 0.1 1.2 3.1 1.0 1.0 1.1 2.2 1.1 0.2 2.2 2.2	4 2 1 1 2 1 4 4 1 2 1 0 3 1 1 3 3 0	5 1 0 0 1 0 0 2 1 0 2 1 0 2 1 0 2 0 0 0 0	5 1 0 0 1 0 0 2 1 0 2 1 0 2 0 1 0 2 0 0 1 0 0 0 0	0 2 1 0 0 0 1 0 3 2 1 0 0 1 2 2 0 0 1 0 0 1 0 0 1 0 0 1 0 0 1 0 0 1 0 0 0 1 0 0	1 0 0 4 4 3 0 1 3 5 1 1 0 0 1 3 1 0 5 2 2 2 2 2 2 2 2 2 2 2 2 3 2 3 2 3 2 3	0 0 0 0 0 0 0 0 0 0 0 0 0 0 0 0 0 0 0 0	4.15 3.72 7.59 7.94 6.59 5.51 5.30 5.12 5.03 5.48 5.11 4.91 5.53 5.28 5.40 5.18 5.40 5.53 5.28 5.40 5.53	15 30 21 43 43 40 10 7 45 54 15 16 14 29 47 19 12 50 47 14
4/5 4/9 4/13 4/14 4/16 4/23 4/27 5/4 5/5 5/7 5/11 5/18 5/22 5/31 6/9 6/19	at South Carolina (L, 0-4) #9 ARKANSAS (L, 6-9) JACKSONVILLE STATE (L, 6-11) at #12 Texas A6M (W, 7-0) at #12 Texas A6M (L, 1-4) at #16 Georgia Tech (L, 6-11) *at Jacksonville State (W, 14-2) at #4 Vanderbilt (L, 5-9) ALABAMA (L, 6-7) ALABAMA (W, 17-7) UAB (L, 4-6) #7 GEORGIA (L, 8-10) at #20 LSU (W, 5-4) vs. #2 Vanderbilt (L, 1-11) vs. Coastal Carolina (W, 16-7) at #14 North Carolina (L, 0-2) vs. #7 Louisville (L, 3-5) - SENIOR YEAR Opp (Res.)	-	- - - - - - - - - - -	1.0 0.2 2.1 2.2 2.1 0.2 0.1 1.2 3.1 1.0 1.0 1.1 2.2 2.2 2.2 2.2 1.2	4 2 1 1 2 1 4 4 1 2 1 0 3 1 1 3 3 0 0 0 0 1 1 1 1 1 1 1 1 1	5 1 0 0 1 0 0 2 1 0 2 1 0 2 1 0 2 2 0 2 0	5 1 0 0 1 0 0 2 1 0 2 1 0 2 0 1 2 0 0 0 1 0 0 0 0	0 2 1 0 0 0 1 0 3 2 1 0 1 2 2 0 0 1 1 0 0 1	1 0 0 0 4 4 3 5 1 1 0 1 3 1 0 5 2 2 4 4 4 7 1 1 1 1 1 1 1 1 1 1 1 1 1 1 1 1	0 0 0 0 0 0 0 0 0 0 0 0 0 0 0 0 0 0 0	4.15 3.72 7.59 6.59 5.51 5.30 5.42 5.11 4.91 5.53 5.40 5.53 5.40 5.53 5.40 5.53 5.40 5.40 5.53 5.40 5.40 5.40 5.40 5.40 5.40 5.40 5.40	15 30 21 43 43 40 10 7 45 54 15 16 14 29 47 19 12 50 47 14
4/5 4/9 4/13 4/14 4/16 4/23 4/27 5/4 5/5 5/7 5/11 5/18 5/22 5/31 6/9 6/19 2020 Date 2/15	at South Carolina (L, 0-4) #9 ARKANSAS (L, 6-9) JACKSONVILLE STATE (L, 6-11) at #12 Texas A6M (W, 7-0) at #12 Texas A6M (L, 1-4) at #16 Georgia Tech (L, 6-11) *at Jacksonville State (W, 14-2) at #4 Vanderbilt (L, 5-9) ALABAMA (L, 6-7) ALABAMA (W, 17-7) UAB (L, 4-6) #7 GEORGIA (L, 8-10) at #20 LSU (W, 5-4) vs. #2 Vanderbilt (L, 1-11) vs. Coastal Carolina (W, 16-7) at #14 North Carolina (L, 0-2) vs. #7 Louisville (L, 3-5) - SENIOR YEAR Opp (Res.) ILLINOIS-CHICAGO (W, 18-1)	- - - - - W	- - - - - - - - - - - - - - -	1.0 0.2 2.1 2.2 2.1 0.2 0.1 1.2 3.1 1.0 1.0 1.1 2.2 1.1 0.2 2.2 2.2 1.2	4 2 1 1 2 1 4 4 1 2 1 0 3 1 1 3 3 0 0 0 0 0 0 0 0 0 0 0 0 0	5 1 0 0 1 0 0 2 1 0 2 1 0 2 1 0 2 0 0 2 0 0 0 0	5 1 0 0 1 0 0 2 1 0 2 1 0 2 0 0 1 2 0 0 0 0	0 2 1 0 0 0 1 0 3 2 1 0 1 2 2 0 0 1 1 0 0 1 0 0 1 0 0 1 0 0 0 0	1 0 0 0 4 4 4 3 5 1 1 0 1 3 5 1 1 0 1 3 5 1 1 1 0 1 1 1 1 1 1 1 1 1 1 1 1 1 1 1	0 0 0 0 0 0 0 0 0 0 0 0 0 0 0 0 0 0 0	4.15 3.72 7.59 6.59 5.51 5.30 5.12 5.03 5.48 5.11 4.91 5.53 5.28 5.40 5.53 5.40 5.18 5.40 6.59 6.40 6.59 6.40 6.59 6.40 6.59 6.59 6.69 6.69 6.69 6.69 6.69 6.69	15 30 21 43 43 40 10 7 45 54 15 16 14 29 47 19 12 50 47 14
4/5 4/9 4/13 4/14 4/16 4/23 4/27 5/4 5/5 5/7 5/11 5/18 5/22 5/31 6/9 6/19	at South Carolina (L, 0-4) #9 ARKANSAS (L, 6-9) JACKSONVILLE STATE (L, 6-11) at #12 Texas A6M (W, 7-0) at #12 Texas A6M (L, 1-4) at #16 Georgia Tech (L, 6-11) *at Jacksonville State (W, 14-2) at #4 Vanderbilt (L, 5-9) ALABAMA (L, 6-7) ALABAMA (W, 17-7) UAB (L, 4-6) #7 GEORGIA (L, 8-10) at #20 LSU (W, 5-4) vs. #2 Vanderbilt (L, 1-11) vs. Coastal Carolina (W, 16-7) at #14 North Carolina (L, 0-2) vs. #7 Louisville (L, 3-5) - SENIOR YEAR Opp (Res.)	- - - - - W	- - - - - - - - - - - - - - - - - - -	1.0 0.2 2.1 2.2 2.1 0.2 0.1 1.2 3.1 1.0 1.0 1.1 2.2 2.2 2.2 2.2 1.2	4 2 1 1 2 1 4 4 1 2 1 0 3 1 1 3 3 0 0 0 0 0 0 0 0 0 0 0 0 0	5 1 0 0 1 0 0 2 1 0 2 1 0 2 1 0 2 2 0 2 0	5 1 0 0 1 0 0 2 1 0 2 1 0 2 0 1 2 0 0 0 1 0 0 0 0	0 2 1 0 0 0 1 0 0 1 1 0 0 0 0 0 0 0 0 0	1 0 0 0 4 4 4 3 5 1 1 1 0 1 3 1 0 1 1 3 1 1 0 1 1 1 1 1 1	0 0 0 0 0 0 0 0 0 0 0 0 0 0 0 0 0 0 0	4.15 3.72 7.59 6.59 5.51 5.30 5.42 5.11 4.91 5.53 5.40 5.53 5.40 5.53 5.40 5.53 5.40 5.40 5.53 5.40 5.40 5.40 5.40 5.40 5.40 5.40 5.40	15 30 21 43 43 40 10 7 45 54 15 16 14 29 47 19 12 50 47 14

2020 - SOPHOMORE YEAR





SUPERLATIVES AND MISCELLANEOUS NOTES

STARTS BY POSITION						
STARTING PITCHE	R					
Tanner Burns	2	1-1				
Jack Owen	2	1-1				
Bailey Horn	2	1-1				
Trace Britt	1	1-0				
Richard Fitts	1	1-0				
CATCHER						
Matt Scheffler	7	4-3				
Nate LaRue	1	1-0				
FIRST BASE						
Conor Davis	8	5-3				
SECOND BASE						
Garrett Farquhar	5	3-2				
Brody Moore	3	2-1				
THIRD BASE						
Rankin Woley	8	5-3				
SHORTSTOP						
Ryan Bliss	8	5-3				
LEFT FIELD						
Brayton Brown	3	1-2				
Tyler Miller	3	3-0				
Judd Ward	2	1-1				
CENTER FIELD						
Judd Ward	6	4-2				
Kason Howell	1	1-0				
Austin Turner	1	0-1				
RIGHT FIELD						
Steven Williams	4	4-0				
Tyler Miller	3	1-2				
Brody Moore	1	0-1				
DESIGNATED HITT						
J.S. Shenker	5 2	3-2				
Johnny Ceccoli		1-1				
Tyler Miller	1	1-0				

2020 AUBURN & OPPONENT HIGHS								
TEAM BATTING	AUBURN	OPPONENT						
Runs in a game	18, vs. UIC (2/15 - G1)	12, UCF (2/23)						
Runs in an inning	11, [4th] vs. UIC (2/16)	5, [3rd] UCF (2/23)						
Most Hits in a game	17, vs. UIC (2/15 - G1)	17, UCF (2/23)						
Fewest Hits in a game	6, vs. UCF (2/21)	4, two times						
Hits in an inning	7, [4th] vs. UIC (2/16)	5, [3rd] UCF (2/23)						
2B in a game	5, two times	4, two times						
3B in a game	1, three times	1, UIC (2/15 - G2)						
HR in a game	1, three times	2, UCF (2/23)						
SB in a game	2, vs. UCF (2/21)	2, UCF (2/21)						
LOB in a game	11, two times	10, UIC (2/15 - G1)						
K in a game	12, vs. UCF (2/22)	14, UIC (2/15 - G2)						
BB in a game	9, two times	6, UIC (2/15 - G1)						
DD III a gaine	s, two times	0, 010 (2) 13 01)						
TEAM PITCHING	AUBURN	OPPONENT						
K in a game	14, vs. UIC (2/15 - G2)	12, UCF (2/22)						
BB in a game	6, vs. UIC (2/15 - G1)	9, two times						
Pitchers used	7, vs. UCF (2/23 - G3)	5, vs. Oakland (2/19)						
Total Quality Starts	0	1						
TEAM FIELDING	AUBURN	OPPONENT						
Errors in a game	3, vs. UCF (2/22 - G2)	4, vs. Oakland (2/19)						
DP turned in a game	2, two times	2, UCF (2/23)						
IND DATTING								
IND. BATTING	AUBURN	OPPONENT						
Hits in a game	4, three times	4, four times						
Hits in a game Runs in a game	4, three times 4, Ward vs. UIC (2/15 - G1)	4, four times 2, eight times						
Hits in a game Runs in a game 2B in a game	4, three times 4, Ward vs. UIC (2/15 - G1) 2, three times	4, four times 2, eight times 2, Wingo [UCF] (2/23)						
Hits in a game Runs in a game 2B in a game 3B in a game	4, three times 4, Ward vs. UIC (2/15 - G1) 2, three times 1, three times	4, four times 2, eight times 2, Wingo [UCF] (2/23) 1, Bottcher [UIC] (2/15 - G2)						
Hits in a game Runs in a game 2B in a game 3B in a game HR in a game	4, three times 4, Ward vs. UIC (2/15 - G1) 2, three times 1, three times 1, three times	4, four times 2, eight times 2, Wingo [UCF] (2/23) 1, Bottcher [UIC] (2/15 - G2) 1, seven times						
Hits in a game Runs in a game 2B in a game 3B in a game HR in a game RBI in a game	4, three times 4, Ward vs. UIC (2/15 - G1) 2, three times 1, three times 1, three times 4, four times	4, four times 2, eight times 2, Wingo [UCF] (2/23) 1, Bottcher [UIC] (2/15 - G2) 1, seven times 3, two times						
Hits in a game Runs in a game 2B in a game 3B in a game HR in a game RBI in a game XBH in a game	4, three times 4, Ward vs. UIC (2/15 - G1) 2, three times 1, three times 1, three times 4, four times 3, Ward vs. UIC (2/15 - G1)	4, four times 2, eight times 2, Wingo [UCF] (2/23) 1, Bottcher [UIC] (2/15 - G2) 1, seven times 3, two times 2, three times						
Hits in a game Runs in a game 2B in a game 3B in a game HR in a game RBI in a game XBH in a game SB in a game	4, three times 4, Ward vs. UIC (2/15 - G1) 2, three times 1, three times 1, three times 4, four times 3, Ward vs. UIC (2/15 - G1) 2, Bliss vs. UCF (2/21 - G1)	4, four times 2, eight times 2, Wingo [UCF] (2/23) 1, Bottcher [UIC] (2/15 - G2) 1, seven times 3, two times 2, three times 2, Pena [UCF] (2/21 - G1)						
Hits in a game Runs in a game 2B in a game 3B in a game HR in a game RBI in a game XBH in a game SB in a game BB in a game	4, three times 4, Ward vs. UIC (2/15 - G1) 2, three times 1, three times 4, four times 3, Ward vs. UIC (2/15 - G1) 2, Bliss vs. UCF (2/21 - G1) 3, two times	4, four times 2, eight times 2, Wingo [UCF] (2/23) 1, Bottcher [UIC] (2/15 - G2) 1, seven times 3, two times 2, three times 2, Pena [UCF] (2/21 - G1) 3, Lin-Peistrup [UIC] (2/15 - G1)						
Hits in a game Runs in a game 2B in a game 3B in a game HR in a game RBI in a game XBH in a game SB in a game BB in a game HBP in a game	4, three times 4, Ward vs. UIC (2/15 - G1) 2, three times 1, three times 1, three times 4, four times 3, Ward vs. UIC (2/15 - G1) 2, Bliss vs. UCF (2/21 - G1) 3, two times 2, two times	4, four times 2, eight times 2, Wingo [UCF] (2/23) 1, Bottcher [UIC] (2/15 - G2) 1, seven times 3, two times 2, three times 2, Pena [UCF] (2/21 - G1) 3, Lin-Peistrup [UIC] (2/15 - G1) 1, Josten [UCF] (2/21 - G1)						
Hits in a game Runs in a game 2B in a game 3B in a game HR in a game RBI in a game XBH in a game SB in a game BB in a game HBP in a game K in a game	4, three times 4, Ward vs. UIC (2/15 - G1) 2, three times 1, three times 4, four times 3, Ward vs. UIC (2/15 - G1) 2, Bliss vs. UCF (2/21 - G1) 3, two times 2, two times 3, three times	4, four times 2, eight times 2, Wingo [UCF] (2/23) 1, Bottcher [UIC] (2/15 - G2) 1, seven times 3, two times 2, three times 2, Pena [UCF] (2/21 - G1) 3, Lin-Peistrup [UIC] (2/15 - G1) 1, Josten [UCF] (2/21 - G1) 3, seven times						
Hits in a game Runs in a game 2B in a game 3B in a game HR in a game RBI in a game XBH in a game SB in a game BB in a game HBP in a game K in a game HHP in a game	4, three times 4, Ward vs. UIC (2/15 - G1) 2, three times 1, three times 1, three times 4, four times 3, Ward vs. UIC (2/15 - G1) 2, Bliss vs. UCF (2/21 - G1) 3, two times 2, two times 3, three times 7 g, Bliss (2/14-2/22)	4, four times 2, eight times 2, Wingo [UCF] (2/23) 1, Bottcher [UIC] (2/15 - G2) 1, seven times 3, two times 2, three times 2, Pena [UCF] (2/21 - G1) 3, Lin-Peistrup [UIC] (2/15 - G1) 1, Josten [UCF] (2/21 - G1) 3, seven times 3 g, four times						
Hits in a game Runs in a game 2B in a game 3B in a game HR in a game RBI in a game XBH in a game SB in a game BB in a game HBP in a game K in a game	4, three times 4, Ward vs. UIC (2/15 - G1) 2, three times 1, three times 4, four times 3, Ward vs. UIC (2/15 - G1) 2, Bliss vs. UCF (2/21 - G1) 3, two times 2, two times 3, three times	4, four times 2, eight times 2, Wingo [UCF] (2/23) 1, Bottcher [UIC] (2/15 - G2) 1, seven times 3, two times 2, three times 2, Pena [UCF] (2/21 - G1) 3, Lin-Peistrup [UIC] (2/15 - G1) 1, Josten [UCF] (2/21 - G1) 3, seven times						
Hits in a game Runs in a game 2B in a game 3B in a game HR in a game RBI in a game XBH in a game SB in a game BB in a game HBP in a game K in a game HHP in a game	4, three times 4, Ward vs. UIC (2/15 - G1) 2, three times 1, three times 1, three times 4, four times 3, Ward vs. UIC (2/15 - G1) 2, Bliss vs. UCF (2/21 - G1) 3, two times 2, two times 3, three times 7 g, Bliss (2/14-2/22) None	4, four times 2, eight times 2, Wingo [UCF] (2/23) 1, Bottcher [UIC] (2/15 - G2) 1, seven times 3, two times 2, three times 2, Pena [UCF] (2/21 - G1) 3, Lin-Peistrup [UIC] (2/15 - G1) 1, Josten [UCF] (2/21 - G1) 3, seven times 3 g, four times Rathbone [UCF] (2/21-22)						
Hits in a game Runs in a game 2B in a game 3B in a game HR in a game KBI in a game KBI in a game SB in a game BB in a game BB in a game HBP in a game K in a game K in a game K onsec. G w/HR	4, three times 4, Ward vs. UIC (2/15 - G1) 2, three times 1, three times 1, three times 4, four times 3, Ward vs. UIC (2/15 - G1) 2, Bliss vs. UCF (2/21 - G1) 3, two times 2, two times 3, three times 7 g, Bliss (2/14-2/22) None	4, four times 2, eight times 2, Wingo [UCF] (2/23) 1, Bottcher [UIC] (2/15 - G2) 1, seven times 3, two times 2, three times 2, Pena [UCF] (2/21 - G1) 3, Lin-Peistrup [UIC] (2/15 - G1) 1, Josten [UCF] (2/21 - G1) 3, seven times 3 g, four times Rathbone [UCF] (2/21-22)						
Hits in a game Runs in a game 2B in a game 3B in a game HR in a game RBI in a game XBH in a game SB in a game BB in a game HBP in a game K in a game HBP in a game HTting Streak Consec. G w/HR	4, three times 4, Ward vs. UIC (2/15 - G1) 2, three times 1, three times 1, three times 4, four times 3, Ward vs. UIC (2/15 - G1) 2, Bliss vs. UCF (2/21 - G1) 3, two times 2, two times 3, three times 7 g, Bliss (2/14-2/22) None	4, four times 2, eight times 2, Wingo [UCF] (2/23) 1, Bottcher [UIC] (2/15 - G2) 1, seven times 3, two times 2, three times 2, Pena [UCF] (2/21 - G1) 3, Lin-Peistrup [UIC] (2/15 - G1) 1, Josten [UCF] (2/21 - G1) 3, seven times 3 g, four times Rathbone [UCF] (2/21-22) 9, Holloway [UCF] (2/22) 5, Nolin [OAK] (2/19)						
Hits in a game Runs in a game 2B in a game 3B in a game HR in a game HB in a game SB in a game SB in a game BB in a game HBP in a game K in a game HBP in a game K in A game HTiting Streak Consec. G w/HR IND. PITCHING K by a starter	4, three times 4, Ward vs. UIC (2/15 - G1) 2, three times 1, three times 1, three times 4, four times 3, Ward vs. UIC (2/15 - G1) 2, Bliss vs. UCF (2/21 - G1) 3, two times 2, two times 3, three times 7 g, Bliss (2/14-2/22) None AUBURN 8, Owen vs. UIC (2/15 - G1)	4, four times 2, eight times 2, Wingo [UCF] (2/23) 1, Bottcher [UIC] (2/15 - G2) 1, seven times 3, two times 2, three times 2, Pena [UCF] (2/21 - G1) 3, Lin-Peistrup [UIC] (2/15 - G1) 1, Josten [UCF] (2/21 - G1) 3, seven times 3 g, four times Rathbone [UCF] (2/21-22) 9, Holloway [UCF] (2/22) 5, Nolin [OAK] (2/19) 5, Nicholson [UIC] (2/16)						
Hits in a game Runs in a game 2B in a game 3B in a game HR in a game KBI in a game KBH in a game SB in a game BB in a game HBP in a game K in a game HBP in a game K in A game HHTLING THE STECHNING K by a starter K by a reliever	4, three times 4, Ward vs. UIC (2/15 - G1) 2, three times 1, three times 1, three times 4, four times 3, Ward vs. UIC (2/15 - G1) 2, Bliss vs. UCF (2/21 - G1) 3, two times 2, two times 3, three times 7 g, Bliss (2/14-2/22) None AUBURN 8, Owen vs. UIC (2/15 - G1) 6, Greenhill vs. UIC (2/14)	4, four times 2, eight times 2, Wingo [UCF] (2/23) 1, Bottcher [UIC] (2/15 - G2) 1, seven times 3, two times 2, three times 2, Pena [UCF] (2/21 - G1) 3, Lin-Peistrup [UIC] (2/15 - G1) 1, Josten [UCF] (2/21 - G1) 3, seven times 3 g, four times Rathbone [UCF] (2/21-22) 9, Holloway [UCF] (2/22) 5, Nolin [OAK] (2/19)						
Hits in a game Runs in a game 2B in a game 3B in a game HR in a game HR in a game KBH in a game SB in a game BB in a game HBP in a game HBP in a game K in a game K in a game HTHING THE STEPLING K by a starter K by a reliever BB by a starter	4, three times 4, Ward vs. UIC (2/15 - G1) 2, three times 1, three times 1, three times 4, four times 3, Ward vs. UIC (2/15 - G1) 2, Bliss vs. UCF (2/21 - G1) 3, two times 2, two times 3, three times 7 g, Bliss (2/14-2/22) None AUBURN 8, Owen vs. UIC (2/15 - G1) 6, Greenhill vs. UIC (2/14) 3, Owen vs. UIC (2/15 - G1)	4, four times 2, eight times 2, Wingo [UCF] (2/23) 1, Bottcher [UIC] (2/15 - G2) 1, seven times 3, two times 2, three times 2, Pena [UCF] (2/21 - G1) 3, Lin-Peistrup [UIC] (2/15 - G1) 1, Josten [UCF] (2/21 - G1) 3, seven times 3 g, four times Rathbone [UCF] (2/21-22) 9, Holloway [UCF] (2/22) 5, Nolin [OAK] (2/19) 5, Nicholson [UIC] (2/16)						
Hits in a game Runs in a game 2B in a game 3B in a game HR in a game HR in a game KBI in a game SB in a game BB in a game BB in a game HBP in a game HBP in a game K in a game HHTting Streak Consec. G w/HR IND. PITCHING K by a starter K by a reliever BB by a reliever	4, three times 4, Ward vs. UIC (2/15 - G1) 2, three times 1, three times 1, three times 4, four times 3, Ward vs. UIC (2/15 - G1) 2, Bliss vs. UCF (2/21 - G1) 3, two times 2, two times 3, three times 7 g, Bliss (2/14-2/22) None AUBURN 8, Owen vs. UIC (2/15 - G1) 6, Greenhill vs. UIC (2/14) 3, Owen vs. UIC (2/15 - G1) 2, Reynolds vs. UIC (2/15 - G1)	4, four times 2, eight times 2, Wingo [UCF] (2/23) 1, Bottcher [UIC] (2/15 - G2) 1, seven times 3, two times 2, three times 2, Pena [UCF] (2/21 - G1) 3, Lin-Peistrup [UIC] (2/15 - G1) 1, Josten [UCF] (2/21 - G1) 3, seven times 3 g, four times Rathbone [UCF] (2/21-22) 9, Holloway [UCF] (2/22) 5, Nolin [OAK] (2/19) 5, Nicholson [UIC] (2/16) 3, Nolin [OAK] (2/19)						
Hits in a game Runs in a game 2B in a game 3B in a game HR in a game HR in a game KBH in a game SB in a game BB in a game BB in a game HBP in a game K in a game HBP in a game K in a game HBY in a game HITTING K by a starter K by a reliever BB by a starter BB by a reliever IP by a reliever	4, three times 4, Ward vs. UIC (2/15 - G1) 2, three times 1, three times 1, three times 4, four times 3, Ward vs. UIC (2/15 - G1) 2, Bliss vs. UCF (2/21 - G1) 3, two times 2, two times 3, three times 7 g, Bliss (2/14-2/22) None AUBURN 8, Owen vs. UIC (2/15 - G1) 6, Greenhill vs. UIC (2/14) 3, Owen vs. UIC (2/15 - G1) 2, Reynolds vs. UIC (2/15 - G1) 5.1, Burns vs. UCF (2/21 - G1) 4.0, Greenhill vs. UIC (2/14)	4, four times 2, eight times 2, Wingo [UCF] (2/23) 1, Bottcher [UIC] (2/15 - G2) 1, seven times 3, two times 2, three times 2, Pena [UCF] (2/21 - G1) 3, Lin-Peistrup [UIC] (2/15 - G1) 1, Josten [UCF] (2/21 - G1) 3, seven times 3 g, four times Rathbone [UCF] (2/21-22) 9, Holloway [UCF] (2/21-22) 9, Holloway [UCF] (2/21) 5, Nolin [OAK] (2/19) 5, Nicholson [UIC] (2/16) 3, Nolin [OAK] (2/19) 6.0, two times						
Hits in a game Runs in a game 2B in a game 3B in a game HR in a game HR in a game KBI in a game SB in a game BB in a game HBP in a game HBP in a game K in a game HBP in a game K in a game HItting Streak Consec. G w/HR IND. PITCHING K by a starter K by a reliever BB by a starter BB by a reliever IP by a starter	4, three times 4, Ward vs. UIC (2/15 - G1) 2, three times 1, three times 1, three times 4, four times 3, Ward vs. UIC (2/15 - G1) 2, Bliss vs. UCF (2/21 - G1) 3, two times 2, two times 3, three times 7 g, Bliss (2/14-2/22) None AUBURN 8, Owen vs. UIC (2/15 - G1) 6, Greenhill vs. UIC (2/14) 3, Owen vs. UIC (2/15 - G1) 2, Reynolds vs. UIC (2/15 - G1) 5.1, Burns vs. UCF (2/21 - G1)	4, four times 2, eight times 2, Wingo [UCF] (2/23) 1, Bottcher [UIC] (2/15 - G2) 1, seven times 3, two times 2, three times 2, Pena [UCF] (2/21 - G1) 3, Lin-Peistrup [UIC] (2/15 - G1) 1, Josten [UCF] (2/21 - G1) 3, seven times 3 g, four times Rathbone [UCF] (2/21-22) 9, Holloway [UCF] (2/21-22) 9, Holloway [UCF] (2/21) 5, Nolin [OAK] (2/19) 5, Nicholson [UIC] (2/16) 3, Nolin [OAK] (2/19) 6.0, two times						

Biggest blown lead loss

Largest margin of victory

Largest martin of defeat

Longest game, Time

Longest game, Innings

Largest crowd, Home

Largest crowd, Road

Largest crowd, Neutral

None

None

None

Longest game, Time (9 inn) 3:26, vs. Oakland (2/19) Shortest game, Time (9 inn) 2:37, vs. UIC (2/14)

17, vs. UIC (2/15 - G1)


9, seven times

10, vs. UCF (2/23 - G3)

3:26, vs. Oakland (2/19)

4,061, vs. UIC (2/15 - G2)

STARTS BY ORDER						
LEADOFF						
Judd Ward	8	5-3				
2ND SPOT Ryan Bliss	8	5-3				
	0	5-5				
3RD SPOT Steven Williams	4	4-0				
	-					
Conor Davis	3 1	1-2				
Matt Scheffler	ı	0-1				
CLEANUP						
Conor Davis	5 2 1	4-1				
Rankin Woley	2	0-2				
Tyler Miller	1	1-0				
5TH SPOT						
Tyler Miller	6	4-2				
Rankin Woley	2	1-1				
6TH SPOT						
Rankin Woley	4	4-0				
J.S. Shenker	2	1-1				
Garrett Farguhar	1	0-1				
Matt Scheffler	1	0-1				
7TH SPOT						
J.S. Shenker	3	2-1				
Johnny Ceccoli	3 2 2 1	1-1				
Matt Scheffler	2	1-1				
Garrett Farquhar	1	1-0				
8TH SPOT						
Matt Scheffler	3	3-0				
Brody Moore	2	1-1				
Brayton Brown	1	0-1				
Garrett Farguhar	1	0-1				
Nate LaRue	1	1-0				
9TH SPOT						
Garrett Farquhar	2	2-0				
Brayton Brown	2 2 2 1	1-1				
Brody Moore	2	1-1				
Kason Howell		1-0				
Austin Turner	1	0-1				







PITCHING NOTES

2020 BULLPEN BY NUM	IBERS
Total App	26
Saves/Opp	1/1
IR/IRS	5/4
BA Against	.297
ERA	3.82

SAVI	S/OPP
Cody Greenhill	1/1

1ST BATTER FACED/RET	<u> </u>
Drew Baker	3/0
Mason Barnett	2/1
Blake Burkhalter	2/0
Brooks Fuller	1/1
Richard Fitts	1/0
Cody Greenhill	2/2
Hayden Mullins	2/2
Jackson Reynolds	2/0
Carson Skipper	3/3
Seb Thomas	3/3
Garrett Wade	2/0
Ryan Watson	3/1

REI	LIEF ERA
Brooks Fuller	0.00
Cody Greenhill	0.00
Carson Skipper	0.00
Garrett Wade	0.00
Ryan Watson	2.25
Séb Thomas	3.38
Blake Burkhalter	4.50
Jackson Reynolds Drew Baker	4.50
Drew Baker	6.00
Hayden Mullins	10.12
Mason Barnett	13.50
Richard Fitts	27.00

BP SCORELESS IP (current	t/long)
Drew Baker0.2	2.1
Mason Barnett1.1	1.1
Blake Burkhalter0.2	1.1
Tanner Burns	0.1
Richard Fitts1.0	11.1
Brooks Fuller2.0	5.0
Peyton Glavine	4.1
Cody Greenhill	11.2
Bailey Horn	6.2
Hayden Mullins	1.1
Jack Owen 1.2	7.1
Jackson Reynolds0.1	1.1
Carson Skipper4.1	4.1
Seb Thomas	2.2
Garrett Wade 5.1	5.1
Ryan Watson0.1	8.0

2020 Auburn Baseball Team Game-by-Game for Auburn (as of Feb 23, 2020) Pitching (All games)

_Date	Opponent	ip	h	r	er	bb	SO	2b	3b	hr	wp	bk	hbp	dp	ibb	score	w-l	SV	era
Feb 14	ILLINOIS-CHICAGO	9.0	4	3	3	2	13	1	0	1	1	0	0	0	0	5-3	1-0	1	3.00
Feb 15	ILLINOIS-CHICAGO	9.0	7	1	1	6	11	0	0	1	0	0	0	2	0	18-1	2-0	1	2.00
Feb 15	ILLINOIS-CHICAGO	9.0	8	3	3	5	14	1	1	0	2	0	0	1	0	7-3	3-0	1	2.33
Feb 16	ILLINOIS-CHICAGO	7.0	4	0	0	2	11	0	0	0	0	0	0	1	0	14-0	4-0	1	1.85
Feb 19	OAKLAND	9.0	6	1	1	4	13	1	0	1	2	0	0	0	0	17-1	5-0	1	1.67
Feb 21	UCF	9.0	9	3	2	1	10	1	0	1	1	0	1	2	0	1-3	5-1	1	1.73
Feb 22	UCF	9.0	8	7	6	2	11	4	0	1	1	0	0	0	0	3-7	5-2	1	2.36
Feb 23	UCF	9.0	17	12	12	5	12	4	0	2	3	0	0	0	0	2-12	5-3	1	3.60
Totals		70.0	63	30	28	27	95	12	1	7	10	0	1	6	0	67-30	5-3	1	3.60

AUBURN STARTING PITCHER BREAKDOWN

		Quality	Run	RS/	Auburn
Starter	GS	Starts	Support	Start	Record
T. Burns	2	0	6	3.0	1-1
B. Horn	2	0	12	6.0	1-1
J. Owen	2	0	8	4.0	1-1
T. Bright	1	0	7	7.0	1-0
R. Fitts	1	0	6	6.0	1-0

Auburn Ov	erall Ran	kings	Auburn SEC-Only Rankings						
Category	Rank	No.	Category	Rank	No.				
ERA	12th	3.60	ERA						
Opp BA	13th	.247	Орр ВА						
Hits Allowed	14th	63	Hits Allowed						
Walks	9th	27	Walks						
Strikeouts	3rd	95	Strikeouts						

AUBURN PITCHING BREAKDOWN																
CTARTERS.																
STARTERS RELIEVERS																
TOTALS																





TEAM NOTES



HITTING NOTES

202	o N	4UL	JI-	ніт	GAMES
	2	3	4	5+	Total
Ryan Bliss	3	1	1	-	5
Rankin Woley	1	1	1	-	3
Brody Moore	1	1	-	-	2
Judd Ward	1	-	1	-	2
Johnny Ceccoli	1	-	-	-	1
Garrett Farquhar	1	-	-	-	1
Matt Scheffler	-	1	-	-	1
J.S. Shenker	1	-	-	-	1
Steven Williams	1	-	-	-	1

CARE	R M	IUL	JI-	ніт	GAMES
	2	3	4	5+	Total
Conor Davis	39	9	-	-	48
Steven Williams	22	8	4	-	34
Ryan Bliss	21	5	1	-	27
Judd Ward	19	7	1	-	27
Rankin Woley	17	5	1	-	23
Kason Howell	13	2	-	-	15
Matt Scheffler	12	2	-	-	14
Brody Moore	2	2	-	-	4
Johnny Ceccoli	1	-	-	-	1
Garrett Farquhar	1	-	-	-	1
J.S. Shenker	1	-	-	-	1

202	۸ 0	1UL	<u>TI-</u>	RBI	GAMES
	2	3	4	5+	Total
Ryan Bliss	1	-	2	-	3
Johnny Ceccoli	2	-	-	-	2
Conor Davis	2	-	-	-	2
Garrett Farquhar	1	-	1	-	2
Judd Ward	2	-	-	-	2
Rankin Woley	1	-	1	-	2
Tyler Miller	1	-	-	-	1
Brody Moore	1	-	-	-	1
Matt Scheffler	1	-	-	-	1
Steven Williams	1	-	-	-	1

CAREE	R M	IUL	TI-	RBI	GAMES
	2	3	4	5+	Total
Conor Davis	18	5	4	1	28
Steven Williams	12	8	2	2	24
Rankin Woley	10	4	1	-	15
Ryan Bliss	9	2	3	-	14
Judd Ward	7	3	1	-	11
Matt Scheffler	4	1	-	-	5
Johnny Ceccoli	2	-	-	-	2
Garrett Farquhar	1	-	1	-	2
Kason Howell	1	1	-	-	2
Chase Hall	1	-	-	-	1
Tyler Miller	1	-	-	-	1

	CA	REER STARTS
	Career	Consec.
Conor Davis	155	59
Steven Williams	133	-
Judd Ward	96	61
Ryan Bliss	74	74
Rankin Woley	72	27
Kason Howell	64	-
Matt Scheffler	66	6
Chase Hall	7	-
Brody Moore	8	1
Tyler Miller	7	-
Garrett Farquhar	5	2
J.S. Shenker	5	1
Brayton Brown	3	1
Johnny Ceccoli	2	-
Nate LaRue	1	-
Austin Turner	1	-

Auburn Ove	erall SEC R	ankings	Auburn S	EC-Only Ra	nkings
Category	Rank	No.	Category	Rank	No.
Avg.	2nd	.314	Avg.		
Hits	2nd	87	Hits		
2B	1st	26	2B		
HR	13th	3	HR		
BB	T-7th	38	BB		

	2020 AUBURN HOME RUNS												
No.	Player (#)	Opponent (Date)	0r	Out	s Inn.	Pitcher							
1 2 3	Judd Ward (1) Johnny Ceccoli (1) Matt Scheffler (1)	Illinois-Chicago (2/15) Oakland (2/19) UCF (2/21)	0 0 0	0 0 2	6th 8th 2nd	Oliff (R) Hoffman (L) Gordon (L)							

AUBURN CAREER HOME RUN BREAKDOWN													
	1R	2R	3R	GS	Career	Home	Road	Last					
Bliss	3				3	1	2	6/1/19					
Ceccoli	1				1	1		2/19/20					
Davis	5	2	3	1	11	6	5	6/19/19					
Scheffler	2	1			3	2	1	2/21/20					
Ward	3	1	2	0	6	3	3	2/15/20					
Williams	6	7	7	1	21	10	11	6/8/19					
Woley	2		1		3		3	4/27/19					

	HITTING STREAKS											
	Current	'20	Career									
Ryan Bliss	-	7	10									
Rankin Woley	2	5	5									
Tyler Miller	1	4	4									
Conor Davis	4	4	11									
Brayton Brown	-	3	3									
Garrett Farquha	r -	3	3									
Brody Moore	1	3	3									
Matt Scheffler	-	3	10									
Judd Ward	3	3	7									
Johnny Ceccoli	-	2	2									
Nate LaRue	-	2	2									
J.S. Shenker	1	2	2									
Steven Williams	2	2	6									
Mason Greer	-	1	1									
Kason Howell	4	1	5									
Austin Turner	-	1	1									
Chase Hall	-	-	2									

REA	CHED B	ASE S	<u> </u>
	urrent	'20	Career
Conor Davis	13	8	19
Judd Ward	8	8	18
Ryan Bliss	-	7	10
Matt Scheffler	-	6	13
J.S. Shenker	6	6	6
Rankin Woley	2	5	17
Brody Moore	1	4	4
Tyler Miller	2	4	4
Steven Williams	13	4	25
Brayton Brown	2	3	3
Johnny Ceccoli	-	3	3
Garrett Farquhar	2	3	3
Nate LaRue	-	2	2
Mason Greer	-	1	1
Kason Howell	12	1	17
Austin Turner	-	1	1
Chase Hall	-	-	3

l	BUNT HITS
Plaver	No.
Player Ryan Bliss	1
TOTAL	1
	SAC BUNTS
<u>Player</u>	No.
Judd Ward	1
TOTAL	1
	SAC FLIES
Player	
Conor Davis	
Judd Ward	
Ryan Bliss	
Tyler Miller	
Matt Scheffler	
Steven Williams	
TOTAL	9
OUT	FIFI N ASSISTS
Player	
Brayton Brown	2
TOTAL	
	PINCH HITS
Player	
Brayton Brown	3
Johnny Ceccoli	
Mason Greer	
TOTAL	



9 Howell

Farquhar

Moore

Farquhar Brown

Brown

Turner

Moore



SP Burns

Owen

Fitts

Horn

Bright

Burns

Owen

Horn

									@AU
			AUBUF	RN 2019 GA	ME-BY-GA	ME START	ING LINEU	PS	
DATE		1	2	3	4	5	6	7	8
2/14	Illinois-Chicago	Ward	Bliss	Williams	Davis	Miller	Woley	Scheffler	Moore
2/15	Illinois-Chicago	Ward	Bliss	Williams	Davis	Miller	Woley	Ceccoli	LaRue
2/15	Illinois-Chicago	Ward	Bliss	Williams	Davis	Miller	Woley	Shenker	Scheffler
2/16	Illinois-Chicago	Ward	Bliss	Williams	Davis	Miller	Woley	Shenker	Scheffler
2/19	Oakland	Ward	Bliss	Davis	Miller	Woley	Shenker	Farquhar	Scheffler
2/21	UCF	Ward	Bliss	Davis	Woley	Miller	Shenker	Scheffler	Moore
2/22 2/23	UCF UCF	Ward Ward	Bliss Bliss	Davis Scheffler	Woley Davis	Miller Woley	Scheffler Farquhar	Ceccoli Shenker	Farquhar Brown
2/25 2/25	Alabama A&M	vvalu	DIISS	Schenie	Davis	vvoley	raiquiiai	SHEHKEI	DIUWII
2/26	Alabama A&M								
2/28	Wright State								
2/29	Wright State								
3/1	Wright State								
3/3	Samford								
3/6	Chicago State								
3/7	Chicago State								
3/8	Chicago State								
3/10	Georgia Tech								
3/13	Texas A&M*								
3/14	Texas A&M*								
3/15	Texas A&M*								
3/17	Alabama State								
3/20 3/21	at Missouri* at Missouri*								
3/21	at Missouri*								
3/26	at Alabama*								
3/27	at Alabama*								
3/28	at Alabama*								
3/31	at UAB								
4/3	Mississippi State*								
4/4	Mississippi State*								
4/5	Mississippi State								
4/7	at Georgia Tech								
4/9	at Georgia*								
4/10	at Georgia*								
4/11 4/14	at Georgia* at Samford								
4/16	Kentucky*								
4/17	Kentucky*								
4/18	Kentucky*								
4/21	Florida A&M								
4/24	at Arkansas*								
4/25	at Arkansas*								
4/26	at Arkansas*								
5/1	Florida*								
5/2	Florida*								
5/3	Florida*								
5/5	UAB								
5/8	at Ole Miss*								
5/9 5/10	at Ole Miss* at Ole Miss*								
5/10 5/14	LSU*								
5/1 4 5/15	LSU*								
5/16	LSU*								
٥, .٠									

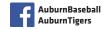
^{* -} SEC Game





3	2020 AUBURN BAS	SEBALL GAME	NOTES									
	AUBURN 2019 GAME-BY-GAME STARTERS											
DATE	OPP	SP	С	1B	2B	3B	SS	LF	CF	RF	DH	
2/14	Illinois-Chicago	Burns	Scheffler	Davis	Moore	Woley	Bliss	Ward	Howell	Williams	Miller	
2/15	Illinois-Chicago	Owen	LaRue	Davis	Farquhar	Woley	Bliss	Miller	Ward	Williams	Ceccoli	
2/15	Illinois-Chicago	Fitts	Scheffler	Davis	Moore	Woley	Bliss	Miller	Ward	Williams	Shenker	
2/16	Illinois-Chicago	Horn	Scheffler	Davis	Farquhar	Woley	Bliss	Miller	Ward	Williams	Shenker	
2/19	Oakland	Bright	Scheffler	Davis	Farquhar	Woley	Bliss	Brown	Ward	Miller	Shenker	
2/21	UCF	Burns	Scheffler	Davis	Moore	Woley	Bliss	Brown	Ward	Miller	Shenker	
2/22	UCF	Owen	Scheffler	Davis	Farquhar	Woley	Bliss	Ward	Turner	Miller	Ceccoli	
2/23	UCF	Horn	Scheffler	Davis	Farquhar	Woley	Bliss	Brown	Ward	Moore	Shenker	
2/25	Alabama A&M					•						
2/26	Alabama A&M											
2/28	Wright State											
2/29	Wright State											
3/1	Wright State											
3/3	Samford											
3/6	Chicago State											
3/7	Chicago State											
3/8	Chicago State											
3/10	Georgia Tech											
3/13	Texas A&M*											
3/14	Texas A&M*											
3/15	Texas A&M*											
3/17	Alabama State											
3/20	at Missouri*											
3/21	at Missouri*											
3/22	at Missouri*											
3/26	at Alabama*											
3/27	at Alabama*											
3/28	at Alabama*											
3/31	at UAB											
4/3	Mississippi State*											
4/4	Mississippi State*											
4/5	Mississippi State											
4/7	at Georgia Tech											
4/9	at Georgia*											
4/10	at Georgia*											
4/11	at Georgia*											
4/14	at Samford											
4/16	Kentucky*											
4/17	Kentucky*											
4/18	Kentucky* Florida A&M											
4/21												
4/24	at Arkansas*											
4/25 4/26	at Arkansas* at Arkansas*											
5/1	Florida*											
5/2	Florida*											
5/3	Florida*											
5/5 5/5	UAB											
5/8	at Ole Miss*											
5/9	at Ole Miss*											
5/10	at Ole Miss*											
5/14	LSU*											
5/15	LSU*											
5/16	LSU*											
5, 10												

^{* -} SEC Game







OVERALL STATS



2020 Auburn Baseball Overall Statistics for Auburn (as of Feb 23, 2020) (All games Sorted by Batting avg)



Record: 5-3 Home: 5-3 Away: 0-0 SEC: 0-0

Player	avg	gp-gs	ab	r	h	2b	3b	hr	rbi	tb	slg%	bb	hp	so :	gdp	ob%	sf	sh	sb-att	ро	а	e fl	ld%
9 Bliss, Ryan	.429	8-8	35	9	15	4	1	0	12	21	.600	2	0	3	0	.447	1	0	2-3	13	12	0 1	.000
4 Woley, Rankin	.382	8-8	34	5	13	6	0	0	8	19	.559	1	1	10	0	.417	0	0	0-0	3	14	2 .	.895
19 Moore, Brody	.350	7-4	20	4	7	1	0	0	3	8	.400	1	1	3	0	.409	0	0	1-1	13	6	0 1	.000
1 Ward, Judd	.313	8-8	32	8	10	3	1	1	5	18	.563	5	0	11	0	.385	2	1	1-2	9	0	0 1	.000
24 Davis, Conor	.286	8-8	21	6	6	2	0	0	6	8	.381	8	1	5	0	.455	3	0	0-1	49	3	0 1	.000
6 Scheffler, Matt	.286	7-7	21	6	6	1	0	1	6	10	.476	4	2	3	0	.429	1	0	1-1	77	9	1 .	.989
34 Shenker, John Sam	.267	6-5	15	4	4	1	0	0	2	5	.333	4	3	7	0	.500	0	0	0-0	1	0	0 1	.000
47 Farquhar, Garrett	.263	7-5	19	6	5	0	0	0	7	5	.263	2	2	2	1	.391	0	0	1-1	8	7	2 .	.882
10 Miller, Tyler	.208	7-7	24	6	5	0	1	0	4	7	.292	4	0	4	0	.310	1	0	0-0	3	0	0 1	.000
41 Williams, Steven	.364	4-4	11	3	4	2	0	0	4	6	.545	3	0	1	0	.467	1	0	0-0	4	0	0 1	.000
3 Brown, Brayton	.364	6-3	11	3	4	2	0	0	2	6	.545	3	1	4	0	.533	0	0	0-0	3	2	0 1	.000
28 LaRue, Nate	.286	3-1	7	2	2	0	0	0	0	2	.286	0	0	1	0	.286	0	0	0-0	15	2	0 1	.000
25 Ceccoli, Johnny	.273	5-2	11	2	3	0	0	1	4	6	.545	1	0	4	0	.333	0	0	0-0	0	0	0 .	.000
5 Howell, Kason	.250	1-1	4	1	1	1	0	0	0	2	.500	0	0	0	0	.250	0	0	0-0	2	0	0 1	.000
13 Greer, Mason	.200	3-0	5	1	1	1	0	0	1	2	.400	0	0	0	0	.200	0	0	0-0	0	0	1 .	.000
16 Turner, Austin	.143	5-1	7	1	1	0	0	0	1	1	.143	0	0	4	0	.143	0	0	0-0	6	0	0 1	.000
11 Hall, Chase	.000	1-0	0	0	0	0	0	0	0	0	.000	0	0	0	0	.000	0	0	0-0	1	0	0 1	.000
Totals	.314	8	277	67	87	24	3	3	65	126	.455	38	11	62	1	.406	9	1	6-9	210	61	6 .	.978
Opponents	.247	8	255	30	63	12	1	7	28	98	.384	27	1	95	5	.319	2	3	4-6	198	54	10 .	.962

LOB - Team (71), Opp (49). DPs turned - Team (6), Opp (2). CI - Team (1), Scheffler, M 1. IBB - Team (1), Bliss, R. 1. Picked off - Williams, S. 1.

(All games Sorted by Earned run avg)

Player	era	w-I	app gs	cg	sho	sv	ip	h	r	er	bb	so	2b	3b	hr	b/avg	wp	hp	bk s	sfa s	<u>sha</u>
20 Greenhill, Cody	0.00	0-0	2 0	0	0/0	1	7.2	3	0	0	1	9	0	0	0	.125	0	1	0	0	0
44 Owen, Jack	2.70	1-1	2 2	0	0/0	0	10.0	4	4	3	4	13	0	0	2	.114	0	0	0	0	1
32 Burns, Tanner	4.35	1-1	2 2	0	0/0	0	10.1	10	6	5	2	14	2	0	2	.250	2	0	0	0	0
43 Fitts, Richard	4.50	1-0	2 1	0	0/0	0	6.0	6	3	3	4	8	2	0	0	.273	1	0	0	0	0
8 Horn, Bailey	5.68	1-1	2 2	0	0/1	이	6.1	7	4	4	3	9	2	0	1	.280	0	0	0	0	1
	1																				
29 Skipper, Carson	0.00	0-0	3 0	0	0/0	0	4.1	3	0	0	0	6	1	0	0	.200	1	0	0	0	0
22 Wade, Garrett	0.00	0-0	2 0	0	0/0	0	2.0	1	0	0	3	3	0	0	0	.250	0	0	0	0	0
14 Fuller, Brooks	0.00	0-0	1 0	0	0/1	0	2.0	2	0	0	0	3	0	0	0	.286	0	0	0	0	0
37 Watson, Ryan	2.25	0-0	3 0	0	0/0	0	4.0	4	1	1	0	4	1	0	0	.267	0	0	0	1	0
21 Bright, Trace	3.00	1-0	1 1	0	0/0	0	3.0	2	1	1	1	6	0	0	1	.200	1	0	0	0	1
27 Thomas, Seb	3.38	0-0	3 0	0	0/0	0	2.2	2	1	1	1	3	2	0	0	.222	0	0	0	0	0
46 Reynolds, Jackson	4.50	0-0	2 0	0	0/0	0	2.0	3	1	1	2	0	0	0	0	.375	1	0	0	0	0
40 Burkhalter, Blake	4.50	0-0	2 0	0	0/0	0	2.0	4	1	1	2	1	0	0	0	.667	0	0	0	1	0
38 Baker, Drew	6.00	0-0	3 0	0	0/0	0	3.0	5	2	2	2	7	1	0	0	.357	3	0	0	0	0
26 Mullins, Hayden	10.12	0-0	2 0	0	0/1	0	2.2	3	3	3	1	5	0	0	1	.273	0	0	0	0	0
18 Barnett, Mason	13.50	0-0	2 0	0	0/0	0	2.0	4	3	3	1	4	1	1	0	.400	1	0	0	0	0
Totals	3.60	5-3	8 8	0	1/1	1	70.0	63	30	28	27	95	12	1	7	.247	10	1	0	2	3
Opponents	6.82	3-5	8 8	0	0/0	2	66.0	87	67	50	38	62	24	3	3	.314	15	11	0	9	1

PB - Team (1), Scheffler, M 1, Opp (1). Pickoffs - Team (4), Scheffler, M 2, Fitts, R. 1, Burkhalter 1, Opp (1). SBA/ATT - Scheffler, M (4-5), Fitts, R. (1-2), Greenhill, C (1-1), LaRue, N. (0-1), Reynolds, J. (0-1), Burkhalter (1-1), Burns, T. (1-1).







GAMES SUMMARY



2020 Auburn Baseball Games Summary for Auburn (as of Feb 23, 2020) (All games)



Score by innings	1	2	3	4	5	6	7	8	9	Total
Auburn	10	8	4	17	1	8	8	9	2	67
Opponents	0	1	7	6	3	7	2	0	4	30

Opponents		U		/	0 3	/ 4	2 0	4	30	
Орропенть	5-3 0-0 5-3 5-3 0-0 0-0 5-3 0-0 2-2 3-1 0-0 1-1 3-1 0-0 1-0 0-2 1-1 1-0 3-0	0 3		After After After Hit 0 h 1 2+ h hent 0 h 1 Mad	ome ru home r 2+ H e 0 erro 1 erro 2+ erro	ng ed ng ng ed ng ed ns un ns un Rs ors	5-0 0-3 0-0 4-0 0-3 0-0 4-0 0-3 0-0 3-2 2-1 0-0 2-0 3-1 2-1 0-1			
	ns ns ns	2-1 0-1 0-1		Ор		e 0 erro 1 err 2+ erro	or	3-1 0-1 2-1		
	Scored in 1st inning Opp. scored in 1st Scores first Opp. scores first						Out-hit t-hit by Hit		ent	5-0 0-2 0-1
Record who Runs 0 W-L 0-0	en team so 1 0-1	cores: 2 0-1	3 0-1	4 0-0	5 1-0	6 0-0	7 1-0	8 0-0	9 0-0	10+ 3-0
Record who Runs 0 W-L 1-0	1	ent sco 2 0-0	ores: 3 2-1	4 0-0	5 0-0	6 0-0	7 0-1	8 0-0	9 0-0	10+ 0-1
Record who Inn. 1 W-L 4-0	en leading 2 5-1	after 3 5-2	: 4 5-0	5 5-0	6 5-0	7 4-0	8 4-0			
Record who Inn. 1 W-L 0-0	en trailing 2 0-0	after 3 0-1	: 4 0-3	5 0-3	6 0-3	7 0-3	8 0-3			
Record who Inn. 1 W-L 1-3	en tied aft 2 0-2	er: 3 0-0	4 0-0	5 0-0	6 0-0	7 0-0	8 0-0			
Current losin	g streak: 3	3								

Current losing streak: 3 Longest winning streak: 5 Longest losing streak: 3

Home attendance : 26106 (8 dates avg = 3263) Away attendance : 0 (0 dates avg = 0) Total attendance: 26106 (8 dates avg = 3263)






TV/RADIO ROSTER



1 JUDD WARD



3 BRAYTON BROWN



4 RANKIN WOLEY



5 KASON HOWELL



6 MATT SCHEFFLER



8 BAILEY HORN



g RYAN BLISS



10 TYLER MILLER



11 CHASE HALL




13 MASON GREER



14 BROOKS FULLER



16 AUSTIN TURNER



18 MASON BARNETT



19 BRODY MOORE



20 CODY GREENHILL



21 TRACE BRIGHT



22 GARRETT WADE




23 PEYTON GLAVINE



24 CONOR DAVIS



25 JOHNNY CECCOLI



26 HAYDEN MULLINS



27 SEB THOMAS



28 NATE LARUE



29 CARSON SKIPPER



31 RAMSEY DAVID




32 TANNER BURNS



34 JOHN SAMUEL SHENKER



37 RYAN WATSON



38 DREW BAKER



40 BLAKE BURKHALTER



41 STEVEN WILLIAMS



43 RICHARD FITTS



44 JACK OWEN



46 JACKSON REYNOLDS



47 GARRETT FARQUHAR





35 KARL NONEMAKER



39 GABE GROSS



15 TIM HUDSON

