11 SEC CHAMPIONSHIPS | 26 ALL-AMERICANS | 13 SEC PLAYERS OF THE YEAR | 49 NBA DRAFT PICKS

## THE MATCHUP

#### **TENNESSEE VOLUNTEERS**

15-11, 7-6 SEC



**Head Coach:** Rick Barnes **Record at Tennessee:** 103-61 (.628) / 5th year **Career Record:** 707-375 (.653) / 33rd year

vs. Auburn: 3-4

## vs

#### **#13 AUBURN TIGERS**

22-4, 9-4 SEC

Head Coach: Bruce Pearl

**Record at Auburn:** 122-76 (.616) / 6th year **Career Record:** 353-175 (.669) / 16th year

vs. Tennessee: 4-4

### GAME 27 | TENNESSEE at AUBURN - Feb. 22, 2020 | 12:00 p.m. ET / 11 a.m. CT | Auburn Arena (9,121)



## **BROADCAST INFORMATION**

TV | CBS

Spero Dedes, PxP Clark Kellogg, analyst Ken Mack, producer

**VIDEO STREAM** 

CBS Sports app

RADIO | Vol Network

Bob Kesling, PxP Bert Bertelkamp, analyst Tim Berry, engineer

SATELLITE RADIO | SiriusXM

Sirius: 380 | XM: 970



AUBURNTIGERS.COM

### **PROBABLE STARTERS**

Tennessee			Ht. Wt.		Yr.	Hometown	n PPG		Other
G	25	Santiago Vescovi	6-3	188	Fr.	Montevideo, Uruguay	11.4	3.8	.383 3FG%
G	23	Jordan Bowden	6-5	193	Sr.	Knoxville, Tenn.	13.0	4.1	2.5 apg
G	5	Josiah-Jordan James	6-6	208	Fr.	Charleston, S.C.	7.5	5.5	2.9 apg
F	35	Yves Pons	6-6	215	Jr.	Fuveau, France	11.1	5.1	2.6 bpg
F	10	John Fulkerson	6-9	212	RS-Jr.	Kingsport, Tenn.	13.0	6.2	.629 FG%
Auburn									
Aub	urn		Ht.	Wt.	Yr.	Hometown	PPG	RPG	Other
Aub G	<b>urn</b> 5	J'Von McCormick	<b>Ht.</b> 6-0	<b>Wt.</b> 185	<b>Yr.</b> Sr.	Hometown New Orleans, La.	<b>PPG</b> 12.2	<b>RPG</b> 4.2	Other 4.5 apg
		J'Von McCormick Samir Doughty							
G	5		6-0	185	Sr.	New Orleans, La.	12.2	4.2	4.5 apg
G G	5 10	Samir Doughty	6-0 6-4	185 195	Sr. Sr.	New Orleans, La. Philadelphia, Pa.	12.2 16.0	4.2 4.0	4.5 apg 1.1 spg

## **COME FLY WITH US**

#### **THE SERIES**

- Tennessee leads its all-time series with Auburn, 78-41, dating to 1927.
- The Tigers have a 28-23 edge when the series is played in Auburn.
- Tennessee has won 11 of the last 15 meetings in the series.

## A WIN WOULD...

- Give the Vols three victories this season over opponents ranked in the AP Top 25.
- Stand as UT's first true road win over a ranked opponent since the Vols beat #24 Kentucky at Rupp Arena on Feb. 6, 2018.
- Snap Tennessee's three-game losing streak vs. Auburn.
- Be Tennessee's 50th regularseason SEC victory under head coach Rick Barnes.

#### **STORYLINES**

- Tennessee has five regular-season games left on its schedule, and those opponents combine to own a 76-28 (.731) record and an average NET rating of 33.3.
- Due to Auburn hosting the 2020 SEC Swimming & Diving Championships, the UT basketball travel party is split between three hotels during its stay on The Plains.
- Jordan Bowden is the only active Vol who scored the last time UT faced Auburn. He had 10 points in that March 17 loss in Nashville.
- With 175 career 3-point makes, Jordan Bowden ranks ninth on Tennessee's all-time list. VFLs Jordan McRae and Vincent Yarbrough are tied for eighth with 179 3-pointers.
- In SEC road games, Jordan Bowden and John Fulkerson lead the Vols in scoring with 13.8 ppg and 13.7 ppg, respectively.
- During SEC play, freshmen account for 39.8 percent of Tennessee's total minutes played.

## **LAYUP LINES**

- Tennessee ranks fourth nationally in average home attendance, drawing 18,795 fans per game this season.
- During SEC play, Tennessee leads the league in blocks (6.2 bpg) and owns the conference's best scoring defense (64.9 ppg).
- SEC Defensive Player of the Year candidate Yves Pons has blocked at least one shot in every game this season. He leads the SEC and ranks 20th nationally with 2.5 bpg. His 2.7 bpg during SEC play also leads the league.
- Freshman point guard **Santiago Vescovi** has made at least one 3-pointer in every game in which he's appeared (14), averaging 2.2 made threes per game.
- Barring injury or illness, senior guard Jordan Bowden will finish his career in the top five on Tennessee's list for career games played. Saturday will be the 128th game in which he's appeared.

## **2019-20 SCHEDULE**

RECORD	15-11
SEC	7-6
NON-CONFERENCE	8-5
HOME	10-5
AWAY	3-5
NEUTRAL	2-1

NEU	TRAL	
DATE	OPPONENT (TV) TIME	E/RESUL
N5	UNC Asheville (SEC Network+)	W, 78-6
N12	Murray State (SEC Network)	W, 82-6
N16	1-vs. #20 Washington (ESPN+/TSN)	W, 75-6
N20	Alabama State (SEC Network+)	W, 76-4
N25	Chattanooga (SEC Network)	W, 58-4
N29	2-vs. Florida State (CBS Sports)	L, 60-5
N30	2-vs. #20 VCU	W, 72-6
D4	Florida A&M (SEC Network)	W, 72-4
D14	#13 Memphis (ESPN)	L, 51-4
D18	at Cincinnati (ESPN2)	L, 78-6
D21	Jacksonville State (SEC Network+)	W, 75-5
D28	Wisconsin (CBS)	L, 68-4
J4	LSU* (ESPNU)	L, 78-6
J7	at Missouri* (SEC Network)	W, 69-5
J11	South Carolina* (SEC Network)	W, 56-5
J15	at Georgia* (ESPNU)	L, 80-6
J18	at Vanderbilt* (SEC Network)	W, 66-4
J21	Ole Miss* (SEC Network)	W, 73-4
J25	3-at #3 Kansas (ESPN)	L, 74-6
J28	Texas A&M* (SEC Network)	L, 63-5
F1	at Mississippi State* (ESPNU)	L, 86-7
F4	at Alabama* (ESPNU)	W, 69-6
F8	#15 Kentucky* (CBS)	L, 77-6
F11	Arkansas* (SEC Network)	W, 82-6
F15	at South Carolina* (SEC Network)	L, 63-6
F18	Vanderbilt* (SEC Network)	W, 65-6
F22	at #13 Auburn* (CBS)	Noo
F26	at Arkansas* (SEC Network)	8:30 p.m
F29	Florida* (ESPN/ESPN2)	2 p.m
M3	at Kentucky* (ESPN/ESPN2)	9 p.m
M7	Auburn* (ESPN/ESPN2)	Noo
M11-15	SEC Tournament (SEC Network)	

#### Schedule Key

1-James Naismith Classic (Toronto, Ontario) 2-Emerald Coast Classic (Niceville, Fla.) 3-Big 12/SEC Challenge

\*SEC Game

All Times Eastern; Opponent Rankings are AP



Are you viewing these game notes on a wifi-enabled mobile device? If so, click on any game's score above to view the video highlights from that contest.

## **JOINING THE ELITE**

**Rick Barnes** has orchestrated an impressive ascension over the last two-plus seasons. Since the 2017-18 campaign began, Tennessee owns a 72-26 record. The Vols' 57-15 record spanning the 2017-18 and 2018-19 campaigns led the SEC both in terms of wins and winning percentage.

## **OUICK FACTS**

#### **THE BASICS**

Location: Knoxville, Tenn. Founded: 1794 Conference: Southeastern Enrollment: 29,460 Colors: Orange & White Nickname: Volunteers Mascot: Smokey Band: Pride of the Southland

Interim University President: Randy Boyd Knoxville Chancellor: Dr. Donde Plowman Faculty Representative: Dr. Donald Bruce Director of Athletics: Phillip Fulmer Athletic Department Phone: 865-974-1220 Ticket Office Phone: 1-800-332-VOLS (8657)

#### **COURT FACTS**

#### THOMPSON-BOLING ARENA

Capacity: 21.678 Record in Arena: 395-134 (.747), 33rd season Record on Current Court: 64-16 (.800), 5th season Largest Crowd: 25,610 vs. Kentucky (1/21/89) Largest Crowd at Current Capacity: 22,326 vs. Gonzaga (1/7/09)

## **MEDIA INFORMATION**

#### **CREDENTIALS**

Outlets interested in obtaining credentials to cover Tennessee basketball home games must apply for credentials via Sports Systems:

www.sportssystems.com/clients/seccredentials/

Applications for single-game credentials should be submitted at least one week in advance of the game(s) one plans to cover.

#### **COVERING PRACTICE**

Only select Tennessee basketball practices are open to the media. Contact Associate AD Tom Satkowiak (tomsid@tennessee.edu) for dates and times. See Page 281 of the Tennessee Media Guide for specific coverage guidelines.

#### **WEEKLY PRESS CONFERENCES**

During SEC play, Rick Barnes hosts weekly media press conferences in the Ray and Lucy Hand Digital Studio. Lunch for attendees is provided in the Media Relations office.

### **SEC COACHES TELECONFERENCE**

This year's SEC coaches teleconferences are scheduled to occur Jan. 2 and 23 as well as March 9. The postseason call takes place March 16. All SEC teleconferences can be listened to online at SECsports.com shortly after conclusion

### Order of Annearance (All Times Fastern)

Oraci of Appear	ance (An innes Lustern)
11:00 a.m.	Jerry Stackhouse, Vanderbill
11:07 a.m.	Michael White, Florida
11:14 a.m.	Frank Martin, South Carolina
11:21 a.m.	Tom Crean, Georgia
11:28 a.m.	Will Wade, LSU
11:35 a.m.	John Calipari, Kentucky
11:42 a.m.	Rick Barnes, Tennessee
11:49 a.m.	Eric Musselman, Arkansas
11:56 a.m.	Nate Oats, Alabama
12:03 p.m.	Bruce Pearl, Auburr
12:10 pm.	Kermit Davis, Ole Miss
12:17 p.m.	Ben Howland, Mississippi State
12:24 p.m.	Cuonzo Martin, Missour
12:31 p.m.	Buzz Williams, Texas A&M



## TENNESSEE ROSTER

No.	Name	Pos.	Ht.	Wt.	CI.	Hometown (Previous School)
12	Victor Bailey Jr.	G	6-4	186	Jr.	Austin, Texas (University of Oregon)
23	Jordan Bowden	G	6-5	193	Sr.	Knoxville, Tenn. (22 Feet Academy [S.C.])
4^	Jacob Fleschman	G	6-3	176	RS-Jr.	Austin, Texas (Westlake High School)
10	John Fulkerson	F	6-9	212	RS-Jr.	Kingsport, Tenn. (The Christ School [N.C.])
0	Davonte Gaines	G	6-7	178	Fr.	Buffalo, N.Y. (Hargrave Military Academy [Va.])
5	Josiah-Jordan James	G	6-6	208	Fr.	Charleston, S.C. (Porter-Gaud School)
30^	Brock Jancek	F	6-8	222	So.	Knoxville, Tenn. (Knoxville Catholic HS)
13	Jalen Johnson	G	6-6	196	RS-Jr.	Durham, N.C. (Wesleyan Christian Academy)
24^	Kofi Maze	G	6-3	183	Jr.	Bowie, Md. (Independence CC [Kan.])
21	Olivier Nkamhoua	F	6-8	224	Fr.	Helsinki, Finland (Bishop Walsh School)
3	Drew Pember	F	6-9	207	Fr.	Knoxville, Tenn. (Bearden HS)
34	Uroš Plavšić	F	7-0	240	RS-Fr.	Ivanjica, Serbia (Arizona State University)
35	Yves Pons	G/F	6-6	215	Jr.	Fuveau, France (INSEP Academy)
1	Lamonté Turner	G	6-2	187	RS-Sr.	Florence, Ala. (IMG Academy [Fla.])
25	Santiago Vescovi	G	6-3	188	Fr.	Montevideo, Uruguay (NBA Global Academy)

<sup>^</sup>walk-on

## STAFF

Head Coach: Rick Barnes

Record at Tennessee: 103-61 (5th Year) Overall Record: 707-375 (33rd Year) Associate Head Coach: Michael Schwartz Assistant Coach: Desmond Oliver Assistant Coach: Kim English

Sports Performance Coach: Garrett Medenwald

Athletic Trainer: Chad Newman

Director of Player Development/Video Coord.: Bryan Lentz Director of Basketball Operations: Mary-Carter Eggert Director of Student-Athlete Development: Aubin Goporo Assistant to the Head Coach: IJ. Poole

Graduate Managers: Lucas Campbell, Luke Schapker,

Brad Woodson

### PRONUNCIATION GUIDE

Jordan Bowden	BAU-din (like old FSU coach)
Davonte Gaines	duh-VAHN-tay
Aubin Goporo	aw-bin guh-POR-oh
Brock Jancek	JAN-sik
Kofi Maze	CO-fee
Garrett Medenwald	MAY-dihn-wald
Olivier Nkamhoua	OH-liv-ee-AY KAHM-wuh
Uroš Plavšić	Ü-rōsh PLÄV-chich
Yves Pons	EEV POHNS
Lamonté Turner	luh-MAHN-tay
Santiago Vescovi	sahn-tee-AH-go vess-CO-vee

### TENNESSEE BASKETBALL MEDIA RELATIONS



**TOM SATKOWIAK** Associate AD for Communications Cell: 865-696-2897 Email: TomSID@tennessee.edu

Twitter: @TomSatkowiak

DOM PALUMBO



Media Relations Graduate Assistant Cell: 703-967-0776 Email: dpalumb1@vols.utk.edu Twitter: @Dom\_Palumbo9

SOCIAL















## BY THE NUMBERS



There are only six active NCAA head coaches who have more career Division I wins to their credit than **Rick Barnes** (707).



Three Tennessee players were selected in the 2019 NBA Draft. No school in the country produced more.

64.7

Tennessee ranks <u>second</u> among Division I teams in assist percentage, having assisted on 64.7 percent of its field goals this season.

## **NOTEWORTHY**

### SECOND TIME'S A CHARM

- Over the last three seasons, Rick Barnes and his staff guided the Volunteers to an 11-1 record in regularseason rematch games (SEC Tournament games not included).
- The lone loss came this season at South Carolina.

## VOLS SUCCESSFUL ON THE IN-STATE CIRCUIT

- Tennessee has won 10 of its last 11 games against instate opponents and is 17-5 vs. in-state foes under coach Rick Barnes
- Those 17 wins include triumphs over Chattanooga, ETSU (twice), Lipscomb (twice), Memphis, Tennessee State, Tennessee Tech (twice) and Vanderbilt (eight times).

#### FULKY FEASTING AT THE FOUL LINE

- Over Tennessee's last four games, junior forward John Fulkerson has taken 43 percent of the Vols' total freethrow attempts (45 of 104).
- He's attempted 45 free throws during that span—11.3 per game—and has made 34 of them (.756).

#### TENACIOUS D

- Even when the Vols have struggled to produce offense, their smothering defense has kept them afloat.
- Tennessee has allowed only six of 26 opponents to score 70 points, and the Vols rank among the top 25 nationally in both scoring defense (22nd, 62.1 ppg) and field-goal percentage defense (25th, .391).
- The Vols also rank sixth nationally—and first in the SEC—with 5.9 blocks per game.

## **BOWDEN AMONG SEC's BEST**

- Senior guard Jordan Bowden ranks among the SEC's active career leaders in several statistical categories.
- He ranks third in points (1,280), fourth in steals (126), eighth in assists (242) and ninth in rebounds (443).
- Only Breein Tyree (Ole Miss) and Skylar Mays (LSU) have scored more career points among active players.

## VESCOVI LOCKED IN FROM DEEP

- In his first 14 collegiate games, Vols true freshman **Santiago Vescovi** is shooting a team-best .383 (31 for 81) from 3-point range.
- After only four practices with his new teammates, he earned a starting nod in his debut Jan. 4 vs. LSU (seven days after arriving in the U.S.) and scored 18 points on six 3-pointers.
- Josiah-Jordan James on Vescovi's lefty release: "He has a slower jump shot. But if he gets it off, it's going in. It is so methodical."

## YVES' OFFENSIVE EVOLUTION

- Yves Pons totaled 94 points while appearing in 59 games during his first two seasons as a Vol.
- In his first eight *games* as a junior, he scored 101 points (12.6 ppq).
- Now Tennessee's fourth-leading scorer with 11.1 ppg, Pons is shooting .493 from the field this year and has scored 10 or more points 15 times.
- In the ESPN 2021 NBA Mock Draft released Jan. 22, Pons was projected as the 52nd overall pick, going to Philadelphia.

#### PONS RIDING BLOCK STREAK

- Yves Pons, the SEC's leading shot-blocker, has blocked at least one shot in every game this season.
- His streak of 26 straight games with at least one block is the longest such streak by a Vol since at least the 1988-89 season (research is ongoing).
- Pons has blocked three or more shots in 15 games this season, including a program-record-tying six-block effort against Jacksonville State on Dec. 21.
- With five regular-season games left to play, he already ranks second on UT's single-season blocks list. The record is 73, by C.J. Black in 1997-98.

RANK	PLAYER, SEASON	<b>BLOCKS</b>	GAMES	BPG
1	C.J. Black, 1997-98	73	29	2.52
2	Yves Pons, 2019-20	66	26	2.54
3	Kyle Alexander, 2018-19	64	37	1.73
4	Grant Williams, 2016-17	61	32	1.91
5	Doug Roth, 1988-89	60	30	2.00
6	Kyle Alexander, 2017-18	57	34	1.68
T-7	Grant Williams, 2018-19	55	37	1.49
T-7	C.J. Black, 1999-00	55	32	1.72
9	Armani Moore, 2015-16	54	33	1.64
10	Dyron Nix, 1986-87	53	29	1.83

## VOLS ADJUSTING TO NEW, DEEPER 3-POINT LINE

- Per legislation passed in June of 2019, the NCAA this season extended the 3-point line from 20 feet 9 inches to match the international distance of 22 feet 13/4 inches.
- During Rick Barnes' previous four seasons at Tennessee, with the shorter distance in play, the Vols shot .351 (975 of 2,778) from beyond the arc.
- This season, with the line extended, Tennessee is shooting .304 (155 of 510) from 3-point range.

## FRONTCOURT EFFICIENCY

- Through 26 games, starting forwards John Fulkerson and Yves Pons have combined to shoot 236-of-424 (.557) from the field.
- Fulkerson is averaging a team-best 1.71 points per shot this season.
- Fulkerson (+6.5) and Pons (+3.6) rank first and fourth among active Vols in plus/minus average, respectively.


## ROAD WARRIORS

- Dating to the start of the 2017-18 season, Tennessee has won more than half of its true road games, going 18-12 (.600).
- That includes victories at Kentucky, Iowa State, Georgia Tech, Wake Forest, Memphis, Alabama and Florida.

#### WIN/LOSS COMPARISON

 Several statistical differences stand out in a comparison of Tennessee's wins vs. its losses

WINS	STATISTIC	LOSSES
71.2	Points Per Game	60.8
55.8	Points Allowed Per Game	70.7
.352	FG Pct. Defense	.444
+6.3	Rebound Margin	-5.0
+0.9	Turnover Margin	-1.7
14.9	Jordan Bowden PPG	10.5
14.3	John Fulkerson PPG	11.2
.306 (26-85)	Jordan Bowden 3FG Pct.	.203 (12-59)



## **SPECIALTY STAT TRACKER**

Opponent			2nd Chance	
UNC Asheville	48	13	16	24
Murray State	26	18	9	18
vs. #20 Washingto		11	5	3
Alabama State	40	21	16	23
Chattanooga	18	3	11	5
vs. Florida State	14	11	5	2
vs. #20 VCU	30	4	9	13
Florida A&M	40	21	22	20
#13 Memphis	20	11	10	8
at Cincinnati	30	18	8	8
Jacksonville State		19	6	11
Wisconsin	18	7	8	17
LSU	18	9	10	4
at Missouri	16	13	5	11
South Carolina	28	14	11	8
at Georgia	28	6	16	19
at Vanderbilt	42	20	4	10
Ole Miss	30	15	5	24
at #3 Kansas	32	8	11	1
Texas A&M	30	18	3	3
at Miss. State	20	11	17	17
at Alabama	30	21	20	<u>2</u> 3
Kentucky	18	6	19	
Arkansas	40	8	13	16
at South Carolina	28	16	3	11
Vanderbilt	32	13	8	9
at Auburn				
at Arkansas				
Florida				
at Kentucky				
Auburn				
SEC Tournament				
Total +/-	+36	-13	+34	-128
Season Highs	48	21 (2x)	) 22 2	4 (2x)

## **FAST BREAK**

The Volunteers under head coach **Rick Barnes** are 5-1 at home against bitter rival Kentucky, defeating the Wildcats in Thompson-Boling Arena in 2016, 2017, 2018 and 2019.

## THE OPPONENT

## **NOTING THE TIGERS**



#### **STAT LEADERS**

SCORING	G-GS	Pts.	PPG
Samir Doughty	26-26	416	16.0
J'Von McCormick	26-26	317	12.2
REBOUNDING	G-GS	Rebs.	RPG

REBOUNDING	G-G5	Rebs.	RPG
Austin Wiley	26-26	244	9.4
Danjel Purifoy	25-22	117	4.7

ASSISTS	G-GS	Asts.	APG
J'Von McCormick	26-26	118	4.5
Samir Doughty	26-26	67	2.6

BLOCKS	G-GS	Blks.	BPG
Austin Wiley	26-26	41	1.6
Anfernee McLemore	26-4	33	1.3

STEALS	G-GS	Stls.	SPG
Samir Doughty	26-26	28	1.1
J'Von McCormick	26-26	27	1.0

## ABOUT AUBURN

- Heading into Saturday's contest on The Plains, Auburn is coming off back-to-back road losses to Missouri and Georgia. The Tigers were without freshman forward Isaac Okoro in both games. Okoro is currently averaging 13.1 ppg and 4.8 rpg, both of which ranked second on the team prior to his injury.
- Auburn currently sits in second in the SEC with a 9-4 mark in league play and a record of 22-4 overall. Auburn began the year 15-0 and was one of two undefeated teams remaining in Division I as January reached its midpoint. All of this comes one year after the Tigers won the 2019 SEC Tournament and played their way to the program's first-ever Final Four appearance.
- Even with Okoro's injury, the Tigers are led by their senior backcourt duo of Samir Doughty and J'Von McCormick. Doughty leads the Tigers in scoring (16.0 ppg) and steals (1.1 spg) and ranks second in assists (2.6 apg). McCormick ranks second for Auburn in scoring (12.2 ppg) and steals (1.0 spg), but is the Tigers' leading assist man, with 4.5 helpers per contest.
- In the paint, the Tigers have seen solid production from senior center Austin Wiley. Wiley is averaging 10.5 ppg, which ranks third on the team, and his team-leading 9.4 rpg rank second in the SEC, trailing only Mississippi State's Reggie Perry.
- Auburn University was not given its current name until 1960. From its opening in 1856 through 1960, the institution went through multiple name changes which included the East Alabama Male College and the Alabama Polytechnic Institute. Its name officially changed to Auburn in 1960 after the Alabama Legislature granted it university status. Its new name better expressed the expanded curriculum the school had been offering for years.

#### LAST TIME VS. AUBURN

- No. 8 Tennessee couldn't match No. 22 Auburn's hot shooting, falling, 84-64, in the SEC Tournament Championship Game on March 17, 2019, at Bridgestone Arena.
- The Vols played one of their least efficient games of the season on the offensive end, turning the ball over 17 times. That led to 21 points for Auburn. The Tigers rained 3-pointers to keep the momentum in their favor, connecting on 15 long balls.
- Tennessee's offense went cold in the first half, going on a seven-minute scoring drought and missing 10 consecutive shots. UT was up early on the Tigers with a 17-13 lead.
- Auburn capitalized on its opportunities and swung the momentum in its favor. While the Vols struggled on offense, the Tigers rattled off a 16-0 run to take a commanding 13-point lead. On the defensive end, AU forced the Vols into 12 turnovers and held the Big Orange to 32 percent shooting from the floor. At the break, Auburn held a 32-23 advantage over the Vols.
- Vols junior Lamonté Turner was hot early on, scoring eight points behind a pair of 3-pointers in the first four minutes. He finished with a season-high 24 points on 7-of-12 shooting and four 3-pointers.
- The only success UT found in the opening period was on the glass, where it held a 26-19 advantage and limited Auburn to just four offensive rebounds.
- SEC Player of the Year **Grant Williams** finished with 13 points, eight rebounds, two assists and two blocks.
- Despite the loss, Tennessee players were recognized for their play throughout the tournament, as Williams and All-SEC wing **Admiral Schofield** were named to the 2019 SEC All-Tournament Team.

## MEMORABLE VOL PERFORMANCES AGAINST AUBURN

- Carl Widseth made a then-school-record 17 free throws on The Plains against the Tigers en route to another school record, 47 points, on Feb. 25, 1956, in a 91-87 Tennessee triumph.
- Dalen Showalter recorded a double-double with 27 points and 13 rebounds as the unranked Vols upset No. 2 Auburn, 56-55, at UT's Armory Fieldhouse on Feb. 23, 1959.
- Playing a team four times in a calendar year is rare. In 1979, UT played a home-and-home series with Auburn. They met again in the 1979 SEC Tournament. The first game of the 1979-80 series was played in December. The Vols were 4-0 vs. Auburn in 1979 (Feb. 2 & 7, March 2, Dec. 12).
- Tony White broke UT's single-game scoring record with 51 points against the Tigers in Stokely Athletics Center on Valentine's Day 1987. UT won 103-84.

#### VOLS VS. FORMER HEAD COACHES

 Tennessee is 10-7 all-time when facing a team led by a former UT head coach. This is the ninth time the Vols will oppose **Bruce Pearl** since his tenure at UT ended.

HEAD	LATER	TENNESSEE'S
COACH	<b>COACHED AT</b>	RECORD VS.
Don DeVoe, 1979-89	Florida	2-0
Kevin O'Neill, 1994-97	USC	0-2
Bruce Pearl, 2005-11	Auburn	4-4
*Cuonzo Martin, 2011-14	1 Missouri	4-1

\* Martin suffered a loss with Missouri State (11/17/11) prior to his tenure at UT.

## PRESEASON & IN-SEASON HONORS



#### Jordan Bowden

Naismith Memorial Basketball Hall of Fame

• Jerry West Award Watch List

Street & Smith's Superlatives

• SEC All-Sharpshooter Team

NCAA March Madness (Andy Katz)

• Top 11 Breakout Candidates

Preseason All-SEC

Coaches (2nd)

SEC Player of the Week (Nov. 18, 2019)



#### Josiah-Jordan James

Athlon Sports Superlatives

• No. 9 Impact Freshman ESPN.com

• No. 10 Impact Freshman



#### Lamonté Turner

Naismith Memorial Basketball Hall of Fame

Bob Cousy Award Watch List


Preseason All-SEC

• Blue Ribbon, Coaches (2nd)

Street & Smith's Superlatives

SEC All-Defense Team

James Naismith Classic Game MVP (Nov. 16, 2019) Emerald Coast Classic All-Tournament Team



#### SO MANY ROSTER MOVES!

- The biggest storyline of of Tennessee's season has been the unusual abundance of roster moves the team had to work through. A timeline follows...
- Preseason The Vols received word that transfer big man Uroš Plavšic's waiver for immediate eligibility was denied; it was also denied on appeal shortly thereafter.
- Nov. 20 It was announced that redshirt sophomore forward Zach Kent decided to step away from the program indefinitely.
- Dec. 11 Kent entered the NCAA Transfer Portal (he has since transferred to Delaware State).
- Dec. 21 Fifth-year guard Lamonté Turner announced that he was ending his UT playing career immediately due to thoracic outlet syndrome.
- Dec. 28 18-year-old, Uruguayan guard Santiago Vescovi arrived in Knoxville and joined the team. He started in his college debut seven days later.
- Jan. 14 The NCAA's Committee for Legislative Relief informed UT that Plavšic's final appeal resulted in a reversal of the NCAA's initial decision. Plavsic became eligible to compete immediately (after being forced to sit out the team's first 15 games).
- Feb. 1-11 Starting guard **Josiah-Jordan James** misses four straight games with a groin injury.

#### WINDICATORS

- Tennessee under **Rick Barnes** is 50-6 when holding its opponent below a .390 field-goal percentage.
- Tennessee under **Rick Barnes** is 44-3 when it takes a double-digit lead into halftime.
- The Vols are 9-1 this season when they total 16 or more assists as a team.
- The Vols are 5-2 during Josiah-Jordan James career when he records five or more assists

#### GUARDS HITTING THE GLASS

- Did you know that Vols senior **Jordan Bowden** has the ninth-most career rebounds among all active players in the SEC? He has 443 boards in his career.
- True freshman Josiah-Jordan James ranks second on the team with 5.5 rpg. He stands as one of the league's top-rebounding freshmen.
- James pulled down 13 rebounds in UT's win over Alabama State on Nov. 20 and has totaled 10+ rebounds twice this year.

#### TURNOVER WOES UNUSUAL

- Approaching the end of the regular season, this is the most turnover-prone team of Rick Barnes' tenure at Tennessee.
- These Vols average 13.5 turnovers per game (also 13.5 in SEC play). Tennessee's previous high under Barnes was the 2016-17 squad, which averaged 12.5 tpg. It's the highest average for any Barnes team since his 2012-13 Texas squad averaged 14.8 tpg.
- Upperclassmen are responsible for 53.4 percent of those turnovers (23.9 percent by seniors and 29.5 percent by juniors).
- Freshmen have committed 44.3 percent of the team's turnovers.
- To add some context, upperclassmen account for 63.6 of the team's total minutes played. Freshmen own 36.0 percent of the team's minutes.

#### UT ROSTER FEATURES SEVEN LEFTIES

- While most studies estimate that 10 percent of the population ils left-handed, lefties make up nearly half of this Tennessee basketball team. Seven current Vols are "southpaws."
- UT's left-handers include: Victor Bailey Jr., John Fulkerson, Davonte Gaines, Josiah-Jordan James, Jalen Johnson, Yves Pons and Santiago Vescovi.
- Tennessee has more left-handed players than any other team in the SEC this season.
- During the season-opening win vs. UNC Asheville (11/5/19), UT had five lefties on the court for a stretch.

### INITIATE LOCKDOWN SEQUENCE

- History indicates that teams are likely to experience a lengthy scoring drought when they face the Vols.
- 14 times this season, Tennessee has held an opponent scoreless or without a field goal for a span exceeding five minutes of game action.

DURATION	OPPONENT	DETAILS
12:02	Memphis	One field goal (1-13)
9:39	Alabama State	No field goals (0-11)
8:40	VCU	No field goals (0-11)
7:21	Murray State	Scoreless (0-10)
6:38	Florida State	No field goals (0-6)
6:14	Chattanooga	Scoreless (0-9)
6:11	South Carolina (H)	No field goals (0-10)
5:52	Arkansas (H)	Scoreless (0-3)
<u>5:41</u>	Florida A&M	No field goals (0-6)
5:35	Kansas	No field goals (0-2)
5:34	Vanderbilt (H)	Scoreless (0-7)
5:31	UNC Asheville	No field goals (0-5)
5:05	Vanderbilt (A)	No field goals (0-3)
5:00	Texas A&M	No field goals (0-8)

## **NATIONAL POLLS**

## **ASSOCIATED PRESS POLL**

Updat	ted: Feb. 17		
Rank	School	Record	Points
1	Baylor (48)	23-1	1559
2	Gonzaga (14)	26-1	1518
$\frac{1}{2}$ $\frac{3}{4}$ $\frac{5}{6}$	Kansas (1)	22-3	1434
4	San Diego State	26-0	1404
5	Dayton	23-2	1294
6	Duke	22-3	1285
7 8 9	Maryland	21-4	1194
8	Florida State	21-4	1088
	Penn State	20-5	1024
10	Kentucky	20-5	1011
11	Louisville	21-5	837
12	Villanova	19-6	824
13	Auburn	22-3	818
14	Oregon	20-6	742
15	Creighton	20-6	718
16	Seton Hall	18-7	672
17	West Virginia	18-7	552
18	Colorado	20-6	501
19	Marquette	17-7	404
20	lowa	18-8	254
21	Butler	19-7	242
22	Houston	20-6	237
23	BYU	21-7	188
24	Arizona	18-7	102
25	Ohio State	17-8	95

Receiving votes: Texas Tech 92, Michigan State 87, Michigan 83, LSU 55, Rhode Island 39, Virginia 32, Cincinnati 14, Stephen F. Austin 14, Illinois 12, Northern Iowa 9, Utah State 8, Florida 6, Rutgers 6, ETSU 5, Saint Mary's 4, Richmond 3, Tulsa 3, New Mexico State 2, SMU 2, Arizona State 1, Wright State 1

Dropped from rankings: Illinois 22, Texas Tech 24, LSU 25

## **USA TODAY COACHES' POLL**

Updated: Feb. 17

-	C-l	Decemb	Delete.
Rank		Record	Points
1	Baylor (21)	23-1	788
2 3 4 5 6	Gonzaga (11)	26-1	772
3	Kansas	22-3	723
4	San Diego State	26-0	717
5	Dayton	23-2	659
6	Duke	22-3	652
7	Maryland	21-4	601
8 9	Florida State	21-4	524
9	Penn State	20-5	503
10	Kentucky	20-5	488
11	Louisville	21-5	466
12	Auburn	22-3	398
13	Villanova	19-6	383
14	Seton Hall	18-7	355
15	Creighton	20-6	340
16	Oregon	20-6	311
17	Colorado	20-6	287
18	West Virginia	18-7	279
19	Marquette	17-7	171
20	lowa	18-8	168
21	Arizona	18-7	132
22	Houston	20-6	131
23	Butler	19-7	124
24	Ohio State	17-8	79
25	Michigan State	17-9	76

Receiving Votes: Texas Tech 59, BYU 56, Michigan 44, Illinois 24, Virginia 20, LSU 16, Northern Iowa 10, Rhode Island 9, SMU 6, Oklahoma 6, Florida 5, Saint Mary's 5, Cincinnati 3, ETSU 3, Rutgers 3, Stephen F. Austin 2, Arizona State 1, Wisconsin 1

**Dropped from rankings:** Illinois 23, Texas Tech 24

## TRACKING TENNESSEE

	AP	Coaches
Pre	RV	25
11/11	RV	no poll
11/18	20	17
11/25	17	16
12/2	21	20
12/9	19	T-17
12/16	21	21
12/23	RV	RV
12/30	NR	NR
1/6	NR	NR
1/13	NR	NR
1/20	NR	NR
1/27	NR	NR
2/3	NR	NR
2/10	NR	NR
2/17	NR	NR
2/24	-	-
3/2	-	-
3/9	-	-
Final	-	-

Ratings Tracker(through Feb. 19)ESPN.com BPI55KenPom.com62NCAA NET Rankings64Sagarin51

Tennessee's "Best" NET Wins: 44 Alabama, 48 Arkansas, 49 VCU, 62 South Carolina

## 2019-20 SEC STANDINGS (through Feb. 21)

	SEC	Pct.	Н	Α		ALL	Pct.	Н	Α	N	Postseason
Kentucky	11-2	.846	6-0	5-2	:	21-5	.808	14-1	62	1-2	W5
Auburn	9-4	.692	6-0	3-4	:	22-4	.846	14-0	4-4	4-0	L2
Florida	9-4	.692	6-1	3-3	1	17-9	.654	10-3	3-5	4-1	W3
LSU	9-4	.692	6-1	3-3	1	18-8	.692	13-2	4-4	1-2	L2
Mississippi State	8-5	.615	6-1	2-4	1	17-9	.654	12-2	3-5	2-2	W2
South Carolina	8-5	.615	5-1	3-4	1	16-10	.615	10-4	6-4	0-2	L1
Tennessee	7-6	.539	4-3	3-3	1	15-11	.577	10-5	3-5	2-1	W1
Texas A&M	7-6	.539	3-3	4-3	1	13-12	.520	9-5	4-3	0-4	W2
Alabama	6-7	.462	4-3	2-4	1	14-12	.539	9-4	3-6	2-2	L1
Missouri	5-8	.385	5-2	0-6	1	13-13	.500	11-3	1-8	1-2	W2
Arkansas	4-9	.308	2-4	2-5	1	16-10	.615	12-4	4-6	0-0	L5
Ole Miss	4-9	.308	3-3	1-6	1	13-13	.500	10-4	1-8	2-1	L2
Georgia	3-10	.231	3-4	0-6	1	13-13	.500	11-4	1-7	1-2	W1
Vanderbilt	1-12	.077	1-5	0-7	9	9-17	.346	9-8	0-8	0-1	L4



## **TEAM NOTES**

## **BOWDEN'S HS JERSEY RETIRED**

- On Thursday, Dec. 19, Knoxville's Carter High School retired **Jordan Bowden's** No. 3 jersey.
- All of Bowden's Tennessee teammates attended the ceremony, joining Bowden and his family on the court.

#### **VOLS SIGN NATION'S #4 CLASS**

- Nov. 13, 2019, was an historic day for the Tennessee basketball program, as the Volunteers received signed National Letters of Intent from three elite prospects who comprise one of the most outstanding recruiting classes in program history.
- Five-star prospects Keon Johnson and Jaden Springer and four-star prospect Corey Walker Jr. give Tennessee a signing class that is ranked as high as No. 4 nationally by 247Sports, Rivals and ESPN. All three of those services also list Tennessee's three signees among the top 40 prospects in the Class of 2020.
- All three signees are expected to enroll in the summer of 2020 and will be freshmen next season.
- All three also were named to the Atlanta Tipoff Club's watch list for the 2020 Jersey Mike's Naismith High School Trophy for Boys Player of the Year Award.
- Springer is a 2020 McDonald's All-American.
- Including current freshman Josiah-Jordan James, Tennessee has now signed four national top 50 recruits during the Barnes era.

#### **FUTURE FOES**

- Tennessee next season will finish up home-and-home series with Cincinnati (in Knoxville) and Wisconsin (in Madison). Both series began this season.
- And as the third and final game of the current contract, Tennessee will face in-state foe Memphis next season in Nashville at Bridgestone Arena.

## TENNESSEE SET TO PLAY IN 2020 CHARLESTON CLASSIC

- Tennessee is set to join the eight-team field at the 2020 Charleston Classic, which takes place Nov. 19-22, 2020, in beautiful and historic Charleston, South Carolina.
- The tournament field also includes Florida State, Houston, Oklahoma State, Penn State, Seton Hall, VCU and host College of Charleston.
- Games will take place at CofC's 5,100-seat TD Arena.

## DIPLOMA CULTURE

- Having graduated last May, senior **Lamontè Turner** is taking graduate-level courses this season.
- Junior guard Jalen Johnson graduated Dec. 13, while fellow juniors Jacob Fleschman and John Fulkerson project to complete their degrees in May.

### SEVEN EARN VOLSCHOLAR STATUS

- Seven members of Tennessee's roster are wearing the VOLScholar patch on their jersey this semester: Jacob Fleschman, John Fulkerson, Davonte Gaines, Brock Jancek, Kofi Maze, Drew Pember and Uroš Plavšic.
- To be eligible to wear the patch, UT student-athletes must achieve a 3.0 GPA in either of the two previous semesters, or they must own a cumulative 3.0 GPA.

#### WE LOVE A PACKED HOUSE

- Dating to the start of last season, Tennessee has played 19 games in front of sold-out—and sometimes over-capacity—crowds.
- That includes seven home games as well as games at Memphis, Florida, Vanderbilt, South Carolina, Kentucky, LSU, Ole Miss, Auburn, the 2019 Emerald Coast Classic (two games), Cincinnati and Kansas.

## VOLS' SIX FRESHMEN AVERAGE 6-7<sup>1/2</sup>

- Tennessee's six scholarship freshmen have an average height of 6-71/2.
- Santiago Vescovi is the shortest of the bunch at 6-3.
   The others, in ascending order, are Josiah-Jordan James (6-6), Davonte Gaines (6-7), Olivier Nkamhoua (6-8), Drew Pember (6-9) and Uroš Plavšic (7-0).
- The full team boasts an average height of 6-6.

## COMPREHENSIVE EXCELLENCE

- Five Tennessee athletics teams are currently ranked in the top 25 of their respective sports—including one ranked No. 3.
- Those teams include women's swimming (No. 3, TYR/ CSCAA), men's track & field (No. 9, USTFCCCA), men's tennis (No. 10, ITA), softball (No. 11, ESPN preseason), men's swimming (No. 12, TYR/CSCAA)
- Women's tennis is ranked just outisde the top 25, landing at No. 26 (ITA).

## ONE-LOSS VOL MANAGERS RANKED NO. 3 IN THE COUNTRY

- Tennessee's manager team is 8-1 this season and has ranked No. 3 the @ManagerGames\_ national rankings.
- The Vol managers—who spent much of the season ranked No. 1 in the country—own a +9.7 scoring margin, with victories over Memphis (73-70), Wisconsin (87-53), LSU (72-61), Missouri (74-64), Ole Miss (76-74), Texas A&M (70-50), Mississippi State (63-58) and South Carolina (77-60).
- The Tennessee managers' lone loss came on the road at Alabama on Feb. 3. It was a miserable shooting performance by the cagers in orange, who fell, 61-46.

# "QUOTES"

### COMMENTS THAT TELL A STORY

"What he's done is turn himself from being college basketball's apex athletic freak into a very legitimate NBA prospect. He's one of the best defenders you'll find in the collegiate ranks. He's built like D.K. Metcalf, he can move like a ballet dancer and he has the vertical of someone that can win an NBA dunk contest. Players like that don't come around too often."

- Rob Dauster (NBC Sports) on Yves Pons

"He's adjusting way easier than I would if I went to Uruguay. He's tough. He's a competitor, and he has a lot of fight in him. I love that about him."

- Jordan Bowden on Santiago Vescovi

"I grew up coming to all the games when I was younger with my mom and seeing all of the tradition and all of the fans. It's something that I wanted to be a part of, so coming here to play basketball was a dream come true."

- Jordan Bowden, Knoxville native

"I want to play more than I have in past seasons. I want to be solid, be able to bring something to the table every day and be consistent, not just a one-trick pony. I want to do all things—make shots but finish some in transition, rebound, a steal here, a block there, a deflection—just be an all-around player. I want to focus on that role and be able to expand on it if called to do so."

- Jalen Johnson

"I was not always the tall kid. In high school I was 6-foot. I had always been a guard. I played guard all through middle school, freshmen year. So then freshmen to sophomore year I went from 6-foot to 6-6. You can see it on my learner's permit. So I went from 6-foot to 6-6, then 6-6 to 6-8 and then 6-8 to 6-10."

- Drew Pember

"Coach Barnes coaches the walk-ons, everybody the same, the same treatment. You would think, 'Coach, why you spending time coaching him? That doesn't make sense. Why?' But he has a motive for everything. I've seen it with me. He coached me (tough) my sit-out year. The next year, I knew everything. So he has a reason why he does stuff. I talk to VJ (Bailey) a lot about that."

- Lamonté Turner

#### 255 WEEKS IN THE TOP 25 RANKINGS

 During his 33 seasons as a head coach, Rick Barnes has guided his teams to a total of 255 weeks in the Associated Press Top 25 rankings. That includes 118 total weeks in the top 10.

SCHOOL	WEEKS IN TOP 25	WEEKS IN TOP 10
George Mason	0	0
Providence	2	0
Clemson	34	14
Texas	180	84
Tennessee	39	20
TOTAL	255	118

## VOLS SEE NATION'S LONGEST HOME WIN STREAK HALTED AT 31

- Tennessee's Dec. 14 loss to 13th-ranked Memphis ended a 31-game home win streak for the Vols. It was the longest active streak in the nation at the time.
- The streak dated to the 2017-18 season. The Vols won their final eight games at Thompson-Boling Arena that year before going 18-0 at home last season.
- Tennessee's most recent previous loss in Knoxville was a 94-84 loss to Auburn on Jan. 2, 2018.

# TENNESSEE LOST 70 PERCENT OF ITS SCORING, TOP THREE SCORERS

- After losing four of the five starters from last year's squad and eight total players, the Vols have gone from one of the most experienced rosters in college basketball to one of the greenest.
- Of its 3,035 total points scored last season, Tennessee returned just 922 points—30 percent of its total scoring.
- UT's top three scorers from a year ago in Grant Williams (18.8 ppg), Admiral Schofield (16.5 ppg) and Jordan Bone (13.5 ppg) either graduated or elected to forgo their senior season to pursue a professional playing career.
- In addition to scoring, Tennessee also lost the majority of its production from last season in blocks (71.9%), assists (66.0%) and rebounding (65.1%).

#### BAILEY ON THE BENCH THIS YEAR

- After transferring from Oregon this past summer, guard Victor Bailey Jr. is sitting out this season and will have two years of remaining eligibility starting next year.
- Bailey played in 73 games at Oregon, including eight starts, and averaged 7.0 points in 17.9 minutes per game. As a sophomore last season, he scored in double figures 13 times and dropped a season-high 20 points on UCLA.
- Residents of Austin, Texas, the Bailey family is very familiar with Rick Barnes. Bailey's mother, 1996 Olympic bronze medalist Tonja Buford-Bailey, was an assistant track coach at the University of Texas while Barnes was leading the Longhorns' hoops program.
- Bailey Jr.'s father, Victor Bailey Sr., was a second-round NFL Draft pick out of Missouri in 1993 (wide receiver).

## SCHWARTZ PROMOTED; RISING STAR ENGLISH JOINS STAFF

- After former lead assistant Rob Lanier accepted the head coaching job at Georgia State last spring, Rick Barnes promoted Mike Schwartz to associate head coach (the same title Lanier held).
- The vacancy created by Lanier's departure was very quickly filled, as Barnes immediately hired rising star Kim English as an assistant coach. A former All-Big 12 performer at Missouri and NBA Draft pick, English had previously worked as an assistant at Tulsa and most recently Colorado.
- Immensely confident in each of his assistants, Barnes often publicly asserts that each of them, **Desmond Oliver** included, is ready to take the reins as a Division I coach now.

## VOLS' ROSTER BOASTS INTERNATIONAL FLAVOR

- •Tennessee head coach **Rick Barnes** has vastly expanded the program's recruiting pipelines since arriving on Rocky Top, including internationally. Since his hiring in 2015, Barnes has now signed six international players.
- Junior wing **Yves Pons**, from Fuveau, France, has seen his role increase significantly this season.
- Pons—who was born in Port-au-Prince, Haiti—attended the INSEP (National Institute of Sport and Physical Education) Academy in Paris. Other notable INSEP basketball alums include Boris Diaw, Tony Parker and Ronny Turiaf.
- The Vols' other international team members this season are forwards Olivier Nkamhoua, from Helsinki, Finland, Uroš Plavšic, from Ivanjica, Serbia, and Santiago Vescovi, from Montevideo, Uruguay.
- Nkamhoua competed for Finland (as a 6-4 point guard) in 2016 FIBA U16 European Championships divisional play. He is a true freshman this season.
- Plavšic, a redshirt freshman, has competed against fellow Serbian and NBA All-Star Nikola Jokic of the Denver Nuggets, as well as Croatian NBA center Ivica Zubac.
- Vescovi is a mid-year enrollee who joined the team in December of 2019. The true freshman guard came to UT from the NBA Global Academy in Canberra, Australia.
- All four players are the first from their respective countries to play for the Vols. Overall, Tennessee has signed 11 international players in its program history.

#### INTERNATIONAL LINEUP

- It hasn't happend yet, but this year's Vols could potentially play a lineup that features five different nationalities: American (multiple Vols), Finnish (Nkamhoua), French (Pons), Serbian (Plavšić) and Uruguayan (Vescovi).
- For three straight games in February, four nationalities were represented in UT's starting lineup. That was a first in program history.

#### PONS LOGGED FIBA MINUTES IN FRANCE

- Junior Yves Pons spent the summer training with the U20 French National Team and then competing in the FIBA U20 European Championships July 13-21 in Israel.
- Pons started all seven games for France, averaging 2.6 points per game.
- The French team fell to Germany in the third-place game.

#### EGGERT'S EFFICIENCY AN ASSET

- Mary-Carter Eggert is one of only two women who serve as the Director of Basketball Operations with a men's program at the "major-conference" level (Cal employs the other).
- Now in her fifth year in that vitally important role, Eggert keeps the program organized, efficient and running smoothly like a well-oiled machine.
- Vols freshman Josiah-Jordan James: "MC is really
  the mastermind behind it all. She's our coach off
  the court. She plays a big role in all of the players'
  lives by checking on us daily, making sure we have
  everything we need, and she always keep our
  spirits up. She brightens every room she's in, and
  Tennessee basketball wouldn't be as great as it is
  without her."

## "BLACKJACK" EARNS SCHOLARSHIP

- Redshirt junior guard **Jacob Fleschman**, known to his coaches and teammates as "Blackjack," has been placed on scholarship after spending his first three and a half years with the program as a walk-on.
- Coach Rick Barnes made the surprise announcement in the locker room following Tennessee's win at Vanderbilt on Jan. 20.

## **TEAM STAT RANKINGS (SEC & NGAA)**

Category   Stat	SEC	NCAA	SEC*
Scoring Offense   66.8	13	292	66.4   12
Scoring Defense   62.1	1	22	64.9   1
Scoring Margin   +4.7	8	113	+1.5   7
FG Pct.   .428	11	229	.425   7
FG Pct. Defense   .391	3	25	.390   2
3FG Pct.   .304	11	305	.305   10
3FG Pct. Defense   .315	9	98	.308   7
Free Throw Pct.   .751	4	48	.760   6
Rebounds Per Game   35.4	9	183	33.3   10
Rebound Defense   33.9	5	-	34.9   5
Rebound Margin   +1.5	8	141	-1.5   8
Off. Rebs Per Game   10.0	10	182	9.7   11
Def. Rebs Per Game   25.4	9	196	23.8   10
Assists Per Game   14.9	1	45	14.3   T-2
Assist/Turnover   1.1	1	97	1.1   2
Turnovers Per Game   13.5	8	202	13.5   8
Turnover Margin   -0.2	9	211	-0.2   8
Blocks Per Game   5.9	1	6	6.2   2
Steals Per Game   6.3	10	188	6.5   7
Fouls Per Game   18.0		216	20.1   -
SEC thru Feb. 19   NCAA thru Feb. 1	9	* Conferer	nce games <u>only</u>

## **GAMES STARTED**

	Streak	2019-20	Career	SEC
Victor Bailey Jr.	-	-	8	-
Jordan Bowden	26	26	94	49
John Fulkerson	26	26	33	13
Davonte Gaines	-	1	1	-
Josiah-Jordan James	1	21	21	68
Jalen Johnson	-	2	2	2
Olivier Nkamhoua	-	-	-	-
Drew Pember	-	-	-	-
Uroš Plavšić	-	3	3	3
Yves Pons	26	26	39	19
Lamonté Turner	-	11	35	17
Santiago Vescovi	14	14	14	13

## **NON-CONFERENCE BREAKDOWN**

Team	<b>Current Record</b>	Result
UNC Asheville	12-13	W, 78-63
Murray State	19-7	W, 82-63
Washington	12-14_	W, 75-62
Alabama State	8-17	W, 76-41
Chattanooga	17-11	W, 56-48
Florida State	22-4_	L, 60-57
VCU	17-9	W, 72-69
Florida A&M	10-14	W, 72-43
Memphis	18-8_	L, 51-47
Cincinnati	17-9	L, 78-66
Jacksonville State	e 10-17	W, 75-53
Wisconsin	16-10_	L, 68-48
Kansas	23-3	L, 74-68
		through Feb. 19



## THOMPSON-BOLING ARENA



CAPACITY: 21,678 | OVERALL RECORD IN 33 YEARS AT THOMPSON-BOLING ARENA: 395-134

## **FACILITIES NOTES**

#### 15-YEAR STREAK OF TOP-20 ATTENDANCE

- Tennessee finished fourth nationally in average regularseason home attendance last year, drawing an average of 19,034 fans to 18 games at Thompson-Boling Arena.
- Last season's average home attendance of 19,034 was Tennessee's highest since the 2009-10 campaign, during which it drew an average of 19,168 fans per game at Thompson-Boling Arena.
- The Vols have ranked among the top 20 in men's college basketball attendance for 15 consecutive years, including seven seasons ranked in the top five nationally.

#### **2018-19 AVERAGE HOME ATTENDANCE LEADERS**

1. Syracuse	21,992	6. Creighton	17,108
2. Kentucky	21,695	7. Kansas	16,236
3. North Carolina	19,715	8. Indiana	16,187
4. Tennessee	19,034	9. Louisville	15,748
5. Wisconsin	17,170	10. Nebraska	15,649

### SEASON-TICKET SALES STAGGERING

- Tennessee has sold 15,291 season tickets this season, marking the program's highest total since 2008-09 (16.645).
- Before selling any single-game tickets, UT's season-ticket total by itself would be high enough to ensure a top-12 finish in average home attendance.
- The total of Tennessee's season-tickets sold is more than the <u>capacity</u> of most (close to 300) Division I basketball venues, including 48 of the 65 "Power Five" arenas.

#### HOME HOOPS DURING THE BARNES ERA

- The Volunteers own a 64-16 record at Thompson-Boling Arena under the direction of head coach Rick Barnes.
- With Barnes on the bench, Tennessee is 30-12 at home against SEC opposition.
- The Vols' recent 31-game home win streak was longest of the Barnes era and also was the third-longest home win streak in program history (it ended Dec. 14).
- Barnes has led the Vols to a 4-5 home record against AP top-25 opponents.

#### **AVERAGE HOME ATTENDANCE DURING THE BARNES ERA**

Season	Average	NCAA Rank
2015-16	14,233	17th
2016-17	13,637	20th
2017-18	16,210	8th
2018-19	19,034	4th
2019-20	18,795	4th

### VOL FANS EAGER TO PACK TBA

- Four of Tennessee's home games this season sold out before the end of October: Memphis (Dec. 14), Kentucky (Feb. 8), Florida (Feb. 29) and Auburn (March 7).
- A fifth home game, against Wisconsin (Dec. 28), sold out on Nov. 11.
- · Last season, Tennessee also had five sellouts.
- The Vols and Lady Vols combined for a total attendance of 476,317 last season—the most of any school in the country.

### 20,000 STRONG

- Since Rick Barnes was named head coach prior to the 2015-16 campaign, Tennessee has played in front of 14 home crowds of 20,000 or larger. That includes eight games last season and three this season.
- Tennessee has played in front of 64 home crowds larger than 20,000 over the last 13 seasons.

## **LARGEST VENUES & LEGENDS IN THE RAFTERS**

## **LARGEST COLLEGE ARENAS**

1. The Carrier Dome (Syracuse)	35,446	
2. Rupp Arena (Kentucky)	23,500	
3. KFC Yum! Center (Louisville)	22,090	Т
4. Dean Smith Center (North Carolina)	21,750	Т
5. Thompson Boling Arena (Tennessee)	21,678	
6. Bud Walton Arena (Arkansas)	19,368	
7. Marriott Center (BYU)	19,000	
8. Value City Arena (Ohio State)	18,809	Т
T9. Thomas and Mack Center (UNLV)	18,000	Т
T9. Colonial Life Arena (South Carolina)	18,000	

## **LEGENDS IN THE RAFTERS**

## RETIRED NUMBERS

Dale Ellis

March 1, 2006 March 1, 2006	
March 1, 2006	
Feb. 13, 2007	
March 2, 2008	
March 6, 2011	
	March 2, 2008

March 1, 2014

\* Honored with a personalized banner bearing the "Power T" logo

## COMMITMENT TO BASKETBALL

- Prior to the 2007-08 season, UT added a basketball-only practice facility, Pratt Pavilion, which houses two full-size gyms as well as an athletic training room, weight room and film-study room.
- Construction of Pratt Pavilion also marked the beginning of the "first phase" of renovations to Thompson-Boling Arena. This \$19 million phase included the addition of 32 luxury suites located in the north balcony, a loge area just below the suites that includes 166 side court seats, new seats for the entire arena, a \$3 million center-hung scoreboard and concourse refurbishments, such as graphics and other amenities.
- In the "second phase" of Thompson-Boling Arena renovations, the athletics department overhauled the men's and women's basketball offices during the 2010-11 campaign, creating a new and impressive "front door" for both programs.
- New to Thompson-Boling Arena for the 2013-14 season was a 360-degree LED ribbon board that runs along the bottom of the upper deck.
- In March of 2014, Thompson-Boling Arena became the third college basketball arena to install an LED lighting system, which features fixtures that are smaller, brighter, and up to 85 percent more efficient than conventional arena metal halide lights.
- The weight room in Pratt Pavilion was renovated and expanded to 4,350 square feet in the summer of 2016. Additions include a full-court-length stretch of synthetic turf, a custom rubber floor, a 40-foot, steel-reinforced throwing wall, six Keiser Functional Trainers, four TRUEStretch Cages, three custom, 10foot Power Lift pulley units (ideal for taller student-athletes), seven sets of 90-pound PowerBlocks and a zoned, high-powered stereo system.
- In September 2018, work concluded on a \$5 million locker-room renovation at Thompson-Boling Arena. In addition to the beautifully revamped spaces for the men's and women's teams, the Larry Pratt Basketball Locker Room Complex also includes an athletic training facility featuring world-class hydrotherapy systems.

### VOLS WELL REPRESENTED IN THE NBA

- Multiple Tennessee alums have a presence in the NBA in 2019-20—highlighted by a pair of veteran starters with the Philadelphia 76ers in forward Tobias Harris (2010-11) and guard Josh Richardson (2011-15).
- Three VFLs had their names called in June's NBA Draft.
   Grant Williams was drafted in the first round (22nd overall) by the Boston Celtics. Admiral Schofield was selected 42nd overall, and Jordan Bone was taken with the 57th pick. Draft-day trades sent Schofield to Washington and Bone to Detroit.
- Tennessee was one of five schools to have three players selected in the NBA Draft, and UT was the first school to have three upperclassmen selected in the same draft since Vanderbilt in 2012.
- Harris is in his ninth NBA season. He started all 82 regular-season games last year (55 with the Los Angeles Clippers and 27 with the 76ers). He averaged a career-best 20.0 points per game, and his 18.2 ppg with the Sixers ranked second on the team. For his career, Harris averages 15.4 points, 6.0 rebounds and 1.9 assists while shooting .364 from 3-point range.
- Richardson is playing his fifth NBA season—the previous four with Miami. The 26-year-old has started 154 games over the last two seasons and averages 12.1 points, 3.2 rebounds and 2.9 assists during his NBA career. He also shoots at a .368 clip from 3-point range.
- Shooting guard Jordan McRae (2010-14), now in his sixth season as a pro, was traded from the Washington Wizards to the Denver Nuggets on Feb. 6. He was averaging 12.8 ppg with the Wizards.
- New York Knicks Assistant GM Allan Houston (1989-93) continues to play a key insider's role with the franchise he once starred for. He also serves as GM of the NBA G-League's Westchester Knicks.

#### VFLs KNOCKING ON NBA'S DOOR

- Tennessee has two alums on two-way NBA contracts and another on an NBA G League roster.
- Rookie point guard Jordan Bone (2016-19) is on a twoway contract with the Detroit Pistons and is putting up big numbers with the Grand Rapids Drive this season.
- Rookie big man Kyle Alexander (2015-19) has a twoway contract with the Miami Heat and is starring for the Sioux Falls Skyforce.
- NBA teams may carry no more than two players on two-way contracts. Those players spend the majority of their time in the G League but can spend up to 45 days of the season with the NBA team.
- Veteran guard Devon Baulkman (2014-16) is playing for the G-League's Grand Rapids Drive this season.

#### PONS ON NBA MOCK DRAFT BOARD

- Junior forward **Yves Pons** currently appears on ESPN's latest 2021 NBA Mock Draft, released Jan. 22.
- ESPN projects Pons to go to the Philadelphia 76ers as the 52nd overall pick.

### HISTORIC NIGHT FOR TURNER

- Lamonté Turner's 14-assist performance in the Nov. 12 win over Murray State made him one of only seven Vols to ever dish out 14 or more in a single game.
- It was the most assists by a Vol since **LaMarcus Golden** had 14 at South Carolina on Jan. 19, 1994.

#### TURNER SHUTS IT DOWN

- After battling through shoulder problems since the 2017-18 season, redshirt senior guard Lamonté Turner announced on Dec. 21 that he was ending his UT playing career due to thoracic outlet syndrome.
- He underwent surgery Dec. 30.
- Turner graduated in May of 2019 (Communication Studies). He scored 1,086 career points and ranks tied for 10th in program history with 171 made 3-pointers.
- It was a significant blow to this UT roster, as Turner was the team's unquestioned leader. Jordan Bowden is now the team's lone active senior.

### TURNER 10th ON UT's 3-POINT LIST

- Senior guard Lamontè Turner finished his UT career tied for 10th in Tennessee history with 171 career 3-pointers and now ranks tied for 11th.
- When he made the decision to shut it down after UT's game on Dec. 21, he had the second-most makes among all active players in the SEC (trailing only **Tyson** Carter of Mississippi State).
- Fellow senior Jordan Bowden has now made 173 career 3-pointers and is stands alone in 10th place on UT's career list.

## UTK 225: LIGHTING THE WAY

- UT is celebrating 225 years of service to the state of Tennessee with a "Lighting the Way" celebration throughout this 2019–20 academic year.
- UT was the first public college chartered west of the Appalachian Divide. The state's flagship campus and premier public institution began as Blount College on Sept. 10, 1794, two years before Tennessee became a state. UT is now a land-grant university with a commitment to teaching, research, and service.
- A timeline of the university's history from 1794 to present can be found online at the university's 225th anniversary website, 225.utk.edu.





## **LAST THREE GAMES**

					Tota	I	3-Poi	nt	F-Thre	ow	ı	Rebou	nds									
##	Player	gp-gs	min	avg	fg-fga	fg%	3fg-fga	3fg%	ft-fta	ft%	off	def	tot	avg	pf	dq	а	to	blk	stl	pts	avg
10	Fulkerson, John	3-3	94	31.3	16-26	.615	0-1	.000	24-33	.727	9	15	24	8.0	10	0	2	9	5	3	56	18.7
25	Santiago Vescovi	3-3	99	33.0	13-29	.448	7-15	.467	8-11	.727	0	9	9	3.0	11	1	20	13	0	6	41	13.7
23	Bowden, Jordan	3-3	106	35.3	12-33	.364	4-15	.267	10-10	1.000	1	12	13	4.3	8	0	10	5	1	3	38	12.7
35	Pons,Yves	3-3	98	32.7	15-26	.577	1-4	.250	2-3	.667	6	11	17	5.7	7	0	1	6	5	2	33	11.0
05	James, Josiah-Jordan	2-1	43	21.5	3-10	.300	2-5	.400	1-2	.500	2	6	8	4.0	7	0	6	3	4	1	9	4.5
00	Gaines, Davonte	3-0	55	18.3	3-8	.375	0-2	.000	6-9	.667	3	7	10	3.3	9	0	2	2	1	6	12	4.0
21	Nkamhoua, Olivier	3-0	34	11.3	2-4	.500	0-1	.000	7-10	.700	3	7	10	3.3	5	0	2	1	1	0	11	3.7
13	Johnson, Jalen	3-2	52	17.3	3-9	.333	0-3	.000	2-2	1.000	0	8	8	2.7	8	1	5	4	2	3	8	2.7
30	Jancek,Brock	1-0	1	1.0	0-1	.000	0-0	.000	0-0	.000	1	0	1	1.0	0	0	0	0	0	0	0	0.0
03	Pember,Drew	3-0	7	2.3	0-0	.000	0-0	.000	0-0	.000	0	0	0	0.0	1	0	0	0	0	0	0	0.0
34	Plavsic, Uros	3-0	10	3.3	0-4	.000	0-0	.000	0-0	.000	0	2	2	0.7	2	0	0	3	0	0	0	0.0
04	Fleschman, Jacob	1-0	1	1.0	0-0	.000	0-0	.000	0-0	.000	1	0	1	1.0	1	0	1	0	0	0	0	0.0
	Team										4	1	5									
	Total	3	600		67-150	.447	14-46	.304	60-80	.750	30	78	108	36.0	69	2	49	46	19	24	208	69.3
	Opponents	3	600		56-157	.357	17-56	.304	56-81	.691	32	61	93	31.0	71	-	20	40	9	25	185	61.7



## **CAREER RECORDS**

Overall Record: 707-375

Conference Games (regular season): 319-226 Non-Conference Games (regular season): 322-89

Year

School

Conference Tournament: 37-31 NCAA Tournament: 24-24 Overtime Games: 32-39 One-Point Games: 19-24 vs. AP Top 25: 104-176

### **VS. CURRENT SEC HEAD COACHES**

COACH	All	Tenn	Tex	Clem	Prov	GMU
Calipari, John	8-7	6-5	2-2	-	-	-
Crean, Tom	1-1	1-1	-	-	-	-
Davis, Kermit	2-0	2-0	-	-	-	-
Howland, Ben	9-3	6-2	3-1	-	-	-
Martin, Cuonzo	4-1	3-1	1-0	-	-	-
Martin, Frank	9-8	6-4	3-4	-	-	-
Musselman, Eric	1-0	1-0	-	-	-	-
Oats, Nate	1-0	1-0	-	-	-	-
Pearl, Bruce	4-6	3-4	1-2	-	-	-
Stackhouse, Jerry	2-0	2-0	-	-	-	-
Wade, Will	1-2	1-2	-	-	-	-
White, Mike	4-1	4-1	-	-	-	-
Williams, Buzz	0-1	0-1	-	-	-	-
TOTAL	46-30	36-21	10-9			

## vs. BARNES...

Calipari, John	was 1-2 at Memphis; 5-6 at Kentucky
Crean, Tom	is 1-1 at Georgia
Davis, Kermit	is 0-2 at Ole Miss
Howland, Ben	was 1-3 at UCLA; 2-5 at Miss. State
Martin, Cuonzo	is 1-3 at Missouri; was 0-1 at Cal
Martin, Frank	was 4-3 at K-State; 4-6 at SC
Musselman, Eric	is 0-1 at Arkansas
Oats, Nate	is 0-1 at Alabama
Pearl, Bruce	was 2-1 at Tennessee, 3-4 at Auburn
Stackhouse, Jerry	is 0-2 at Vanderbilt
Wade, Will	is 2-1 at LSU
White, Mike	is 1-4 at Florida
Williams, Buzz	is 1-0 at Texas A&M

## ► COACH BARNES: CAREER BREAKDOWN Overall

1987-88	George Mason	20-10	.667	9-5	.643	T-2nd		-/-	103
Totals	One Season	20-10	.667	9-5	.643				
1988-89	Providence	18-11	.621	7-9	.438	T-6th	NCAA Tournament First Round	-/-	29
1989-90	Providence	17-12	.586	8-8	.500	T-6th	NCAA Tournament First Round	-/-	36
1990-91	Providence	19-13	.594	7-9	.438	T-7th	NIT Quarterfinals	-/-	53
1991-92	Providence	14-17	.452	6-12	.333	9th		-/-	119
1992-93	Providence	20-13	.606	9-9	.500	T-4th	NIT Semifinals	-/-	41
1993-94	Providence	20-10	.667	10-8	.556	T-4th	NCAA Tournament First Round	-/-	23
Totals	Six Seasons	108-76	.587	47-55	.461				50.2
1994-95	Clemson	15-13	.536	5-11	.313	T-6th	NIT First Round	-/-	33
1995-96	Clemson	18-11	.621	7-9	.438	6th	NCAA Tournament First Round	-/-	44
1996-97	Clemson	23-10	.697	9-7	.563	4th	NCAA Tournament Sweet Sixteen	14/8	39
1997-98	Clemson	18-14	.563	7-9	.438	T-4th	NCAA Tournament First Round	-/-	25
Totals	Four Seasons	74-48	.607	28-36	.438				35.3
1000.00	<del>-</del>	10.17	50.4	17.7	017	1.1	NCAA T	,	45
1998-99	Texas	19-13	.594	13-3	.813	1st	NCAA Tournament First Round	-/-	45
1999-00	Texas	24-9	.727	13-3	.813	2nd	NCAA Tournament Second Round	15/21	8
2000-01	Texas	25-9	.735	12-4	.750	T-2nd	NCAA Tournament First Round	18/-	13
2001-02	Texas	22-12	.647	10-6	.625	T-3rd	NCAA Tournament Sweet Sixteen	-/T18	15
2002-03	Texas	26-7	.788	13-3	.813	2nd	NCAA Tournament Final Four	5/3	5
2003-04		25-8	.758	12-4	.750	T-2nd	NCAA Tournament Sweet Sixteen	12/10	9
2004-05	Texas	20-11	.645	9-7	.563	T-5th	NCAA Tournament First Round	-/-	38
2005-06	Texas	30-7	.811	13-3	.813	T-1st	NCAA Tournament Elite Eight	9/9	10
2006-07		25-10	.714	12-4	.750	3rd	NCAA Tournament Second Round	11/16	26
2007-08	Texas	31-7	.816	13-3	.813	T-1st	NCAA Tournament Elite Eight	7/5	6
2008-09	Texas	23-12	.657	9-7	.563	T-4th	NCAA Tournament Second Round	-/23	38
2009-10	Texas	24-10		9-7	.563	T-6th	NCAA Tournament First Round	-/-	35
2010-11	Texas	28-8	.778	13-3	.813	2nd	NCAA Tournament Third Round	8/16	11
2011-12	Texas	20-14	.588	9-9	.500	6th	NCAA Tournament Second Round	-/-	57
2012-13	Texas	16-18	.471	7-11	.389	7th	CBI Opening Round	-/-	121
2013-14	Texas	24-11	.686	11-7	.611	T-3rd	NCAA Tournament Third Round	-/-	41
2014-15	Texas	20-14	.588	8-10	.444	T-6th	NCAA Tournament Second Round	-/-	51
Totals	17 Seasons	402-180	.691	186-94	.664				31.1
2015-16	Tennessee	15-19	.441	6-12	.333	12th		-/-	142
2015-10	Tennessee	16-16		8-10	.444	IZUI		-/-	80
2017-18	Tennessee	26-9	.743	13-5	.722	T-1st	NCAA Tournament Second Round	13/16	10
2017-18	Tennessee	31-6	.838	15-3	.833	T-2nd	NCAA Tournament Sweet Sixteen	6/5	9
			.838			1-2110	NCAA TOUTHAITIETIL SWEEL SIXLEETI	0/3	9
2019-20 Totals	Tennessee	15-11 <b>103-61</b>		7-6 <b>49-36</b>	.538 . <b>576</b>				60.3
Totals	5 Seasons	103-61	.028	49-36	.5/6				60.3
OVERALL	33 Seasons	707-375	.653	318-226	.585				41.1

Conference Finish

Postseason

Ranking

RPI

■ 20-WIN SEASONS - ACTIVE HEAD COACHES							
RANK	COACH	20-WIN SEASONS					
1	Mike Krzyzewski	35					
2	Jim Boeheim	33					
3	Roy Williams	29					
4	Bob Huggins	28					
5	John Calipari	27					
6	Bill Self	22					
T-7	Rick Barnes	21					
T-7	Tubby Smith	20					

through 2018-19 season

	ISION I WINS - AC	TIVE HEAD COACHES	
RANK	COACH	SCHOOL	WINS
1	Mike Krzyzewski	Duke	1,154
2	Jim Boeheim	Syracuse	960
3	Roy Williams	North Carolina	881
4	Bob Huggins	West Virginia	808
<u>4</u> 5	Cliff Ellis	Coastal Carolina	778
6	John Calipari	Kentucky	729
7	Rick Barnes	Tennessee	707
8	Bill Self	Kansas	703
9	Dana Altman	Oregon	666
10	Lon Kruger	Oklahoma	655
11	Jim Larranaga	Miami (Fla.)	632
12	Tom Izzo	Michigan State	623
13	Tubby Smith	High Point	621
14	Bob McKillop	Davidson	591
through	Feb. 19		

■ NC	AA TOURNAMENTS	- ACTIVE SEC CC	ACHES
RANK	COACH	SCHOOL	BERTHS
1	Rick Barnes	Tennessee	24
2	John Calipari	Kentucky	18
3	Ben Howland	Mississippi St.	11_
4	Bruce Pearl	Auburn	10
<u>4</u> 5	Tom Crean	Georgia	9 8
6	Buzz Williams	Texas A&M	8
7	Kermit Davis	Ole Miss	6
8	Frank Martin	South Carolina	5_
T-9	Eric Musselman	Arkansas	3
T-9	Cuonzo Martin	Missouri	3
T-9	Will Wade	LSU	3_
T-9	Michael White	Florida	5 3 3 3 3 3
T-9	Nate Oats	Alabama	3
14	Jerry Stackhouse	Vanderbilt	0

III NCAA TOUDNAMENT V	JING - ACTIVE O	EC COACHE

RANK	COACH	SCHOOL	WINS
1	John Calipari	Kentucky	46
2	Rick Barnes	Tennessee	24
3	Ben Howland	Mississippi State	19
4	Bruce Pearl	Auburn	15
5	Tom Crean	Georgia	11
T-6	Frank Martin	South Carolina	10
T-6	Buzz Williams	Texas A&M	10
8	Michael White	Florida	5
9	Cuonzo Martin	Missouri	3
T-10	Kermit Davis	Ole Miss	2
T-10	Eric Musselman	Arkansas	2
T-10	Nate Oats	Alabama	2
13	Will Wade	LSU	1
14	Jerry Stackhouse	Vanderbilt	0

through 2018-19 season

through 2018-19 season

#### BARNES 22<sup>nd</sup> ON DIVISION I WINS LIST

- When the Vols defeated Jacksonville State on Dec. 21, **Rick Barnes** became the seventh active head coach (and the 22nd all-time) to log 700 Division I victories
- Barnes currently ranks 22nd on the all-time Division I list with 705 wins.
- He is now chasing Phog Allen and Don Haskins, each of whom totaled 719 career wins and are tied for 20th.

## UNDER BARNES, VOLS ARE 55-17 AS AN AP-RANKED TEAM

 Tennessee has played 72 games as a ranked team (AP poll) under head coach **Rick Barnes**, and the Vols are 55-17 (.764) in those contests.

#### TOP SPOT: BARNES IS ONE OF SIX

- Rick Barnes led Texas to the No. 1 ranking for two weeks in January 2010. He most recently guided Tennessee to four straight weeks at No. 1 last year.
- He is one of six coaches ever to lead multiple schools to a No. 1 ranking: John Calipari, Frank McGuire, Rick Pitino, Eddie Sutton and Roy Williams.

# LAST YEAR'S SWEET SIXTEEN PUT RICK BARNES IN RARE COMPANY

- Rick Barnes last season became one of only a dozen head coaches ever to lead at least three different schools to an NCAA Tournament Round of 16 appearance (Clemson, Texas, Tennessee).
- The 12 coaches who have led at least three different schools to the Round of 16 are: Lon Kruger (has done it with four schools), Barnes, Gene Bartow, John Calipari, Frank McGuire, Ralph Miller, Rick Pitino, Bruce Pearl, Bill Self, Eddie Sutton, Tubby Smith and Bruce Weber.

## BARNES CLAIMS TWO 2019 NATIONAL COACH OF THE YEAR AWARDS

- Rick Barnes last season earned his first two career National Coach of the Year awards, as he received the Werner Ladder Naismith Trophy for Men's College Coach of the Year Award and the USBWA's Henry Iba National Coach of the Year Award.
- One year removed from leading Tennessee to the SEC Championship and a 26-9 overall record, Barnes guided the Volunteers to a 31-5 mark. That impressive record included a school-record 19-game winning streak and three victories over top-five opponents.
- The Vols spent four weeks atop the Associated Press Top 25 rankings. And for the first time in program history, Tennessee spent the entire season ranked among the top 10.



#### Keep up with the Vols on Twitter:

@vbailey\_ballisl - Victor Bailey Jr., Guard
@jordybow3 - Jordan Bowden, Guard
@jifleschman4 - Jacob Fleschman, Guard
@fulkerson\_john - John Fulkerson, Forward
@therealticket0 - Davonte Gaines, Guard
@jjjames30 - Josiah-Jordan James, Guard
@brockjancek - Brock Jancek, Forward
@the\_jalen\_ - Jalen Johnson, Guard
@olivier\_rn - Olivier Nkamhoua, Forward
@drewpember7 - Drew Pember, Forward
@urosp34 - Uroš Plavšic, Forward
@airpons - Yves Pons, Guard/Forward
@lturn1 - Lamonté Turner, Guard



#### Here is a list of reporters who regularly cover the Tennessee basketball beat and tweet about the Vols:

@vincesports - Vince Ferrara, The Sports Animal
@genehenley3 - Gene Henley, Chattanooga Times Free Press
@volquest\_rob - Rob Lewis, VolQuest.com
@jimmyhyams - Jimmy Hyams, Sports Animal WNML
@stevemegargee - Steve Megargee, Associated Press
@troy\_provost - Troy Provost-Heron, Maryville Daily Times
@grantramey - Grant Ramey, GoVols247.com
@wesrucker247 - Wes Rucker, GoVols247.com
@corysanning - Cory Sanning, Maven/Sports Illustrated
@davidubben - David Ubben, The Athletic
@rschump00 - Ryan Schumpert, The Daily Beacon
@bynoahtaylor - Noah Taylor, The Daily Beacon
@treywallace\_ - Trey Wallace, FOX Sports Knoxville
@josh\_ward - Josh Ward, Sports Animal WNML
@bymikewilson - Mike Wilson, Knoxville News Sentinel



## **BARNES vs. THE SEC**

#### vs. Southeastern Conference: 108-65

OPPONENT	All	Tenn	Tex	Clem	Prov	GMU
Alabama	3-3	3-2	-	-	0-1	-
Arkansas	6-5	3-4	3-1	-	-	-
Auburn	3-4	3-4	-	-	-	-
Florida	4-1	4-1	-	-	-	-
Georgia	3-7	2-5	1-1	0-1	-	-
Kentucky	7-7	6-5	0-1	1-1	-	-
LSU	3-7	2-4	1-3	-	-	-
Ole Miss	5-2	4-2	-	-	-	-
Mississippi State	9-2	6-2	3-0	-	-	-
Missouri	15-9	4-2	10-7	1-0	-	-
South Carolina	11-4	6-4	-	4-0	1-0	-
Tennessee	2-2	-	2-2	-	-	-
Texas A&M	28-9	3-2	23-7	2-0	-	-
Vanderbilt	9-3	8-3	1-0	-	-	-

## ON THE BENCH



## MICHAEL SCHWARTZ

## Associate Head Coach • Texas. 1999

- Fourth season at Tennessee; played two years under Barnes at Texas and was a member of the 1999 Big 12 Championship team (then became a GA on Texas' staff).
- Spent the 2015-16 season as an assistant coach and recruiting coordinator at Tulsa, helping the Golden Hurricane advance to the NCAA Tournament.
- Prior to that, he spent four seasons as the lead assistant under Rodney Terry (another Barnes pupil) at Fresno State, including one year as associate head coach.
- · No stranger to the Southeast and East Coast, Schwartz spent six years on staff at Miami (Fla.) in the ACC.



## **DESMOND OLIVER**

## Assistant Coach • Dominican College, 1992

- Fifth season at Tennessee; before joining the Vols, he spent five seasons as an assistant coach at Charlotte.
- This is his 24th season in the Division I coaching ranks; he has experience in the Atlantic 10, Big 12, Ivy League and Metro Atlantic Athletic Conference.
- Also boasts five years of previous SEC coaching experience at Georgia from 2004-09.
- · A native of Buffalo, New York.



## KIM ENGLISH

## Assistant Coach • Missouri, 2012

- Joined the Tennessee staff in April 2019 after two years as an assistant coach under Tad Boyle at Colorado and was an assistant at Tulsa during the 2016-17 season.
- In May 2018, the NABC included English on its 2017-18 Under Armour 30-under-30 listing, one of only five selections from "Power Five" programs.
- The Pistons selected English with the 44th overall pick in the 2012 NBA Draft, and he appeared in 41 games during the 2012-13 season.
- Was a four-year letterman at Missouri (2008-12), earning All-Big 12 honors; Mizzou won 107 games durng his career (winningest player in program history).



## **GARRETT MEDENWALD**

## Director of Sports Performance • Wisconsin-Whitewater, 2013

- Fifth season at Tennessee; he had three previous years of experience working alongside head coach Rick Barnes at Texas from 2012-15.
- As a football running back at UW-Whitewater, he helped lead the Warhawks to back-to-back national championships in 2010 and 2011.
- An elite powerlifter, Medenwald was a national qualifier in Olympic weightlifting and was a coach and co-founder of the UW-Whitewater Olympic Lifting Club.
- Native of Green Bay, Wisconsin (lifelong Green Bay Packers fan).



## **CHAD NEWMAN**

## Athletic Trainer • Tennessee, 1994

- 24th season with the Tennessee basketball program.
- Under his care, the Vols have advanced to postseason play 15 times, including 11 NCAA Tournament berths and six Sweet Sixteen appearances.
- 2009 Tennessee Athletic Trainer's Society (TATS) Athletic Trainer of the Year.
- Native of Chattanooga, Tennessee

# 3

## BRYAN LENTZ

## Director of Player Development/ Video Coordinator • Lenoir-Rhyne, 2000

- Second season at Tennessee; is a North Carolina native.
- Had four previous years of experience as a member of Rick Barnes' basketball staff at Texas.
- His father, John Lentz, was a legendary head coach at Lenoir-Rhyne and was Barnes' roommate during college.
- Spent the 2014-18 seasons as an assistant coach at Appalachian State University in Boone, N.C.



## **MARY-CARTER EGGERT**

## Director of Basketball Operations • Tennessee, 2011

- A two-time Tennessee graduate, Eggert is in her fifth season working in a basketball operations role.
- One of only two women currently holding the role of director of basketball operations with a men's program at a major-conference school.
- Spent three years on UT's media relations staff, working closely with the Tennessee football program from 2012 to 2014.
- Native of Richmond, Virginia



## **AUBIN GOPORO**

## Director of Student-Athlete Development • Florida Tech. 1996

- A native of the Central African Republic, Goporo is in his third season as a part of the basketball staff
- Coordinates community outreach and service efforts and also serves as a student-athlete mentor for personal and professional development.
- Served as the Director of Student-Athlete Development last season at the University of Louisiana at Lafayette.
- Spent 15 years at the helm of the boys basketball program at Florida Air Academy in Melbourne, Florida.



### I.J. POOLE

## Assistant to the Head Coach • Texas, 2015

- In April 2019, Poole returned for his second stint on Rick Barnes' Tennessee staff.
- He previously was a graduate manager at Tennessee from 2015-17; this is his fifth overall year working with Barnes, as he was a two-year student manager at Texas.
- Prior to returning to Tennessee, Poole worked for two seasons on the full-time staff at Appalachian State.
- In 2017-18, he served as App State's director of basketball operations. He then was promoted to assistant coach for the 2018-19 campaign.



# **12 VICTOR BAILEY JR.**

JR Guard | 6-4 | 186 | Political Science Austin, Texas | University of Oregon



## **SEASON/CAREER BESTS**

#### **POINTS**

Season ·

Career 23 vs. Rider (3/13/18)

#### **REBOUNDS**

Season -

Career 6 vs. Omaha (12/8/18)

#### **ASSISTS**

Season -

Career 4 vs. Cal (2/6/19)

#### **BLOCKS**

Season -

Career 2 vs. Ball State (11/19/17)

#### **STEALS**

Season -

Career 3 (2x), last vs. Washington State (3/13/19)

#### **MINUTES**

Season -

Career 33 (2x), last vs. UCLA (1/10/19)

#### **FIELD GOALS MADE**

Season ·

Career 8 vs. Rider (3/13/18)

## FIELD GOALS ATTEMPTED

Season

Career 18 vs. UCLA (1/10/19)

#### **3-PT. FIELD GOALS MADE**

Season

Career 7 vs. Rider (3/13/18)

## **3-PT. FIELD GOALS ATTEMPTED**

Season -

Career 10 vs. UCLA (1/10/19)

#### **FREE THROWS MADE**

Season -

Career 4 (3x), last vs. UCLA (1/10/19)

#### **FREE THROWS ATTEMPTED**

Season

Career 7 vs. Alabama State (11/17/17)

## VBAILEY\_BALLISL

- Sitting out this season after transferring from Oregon in June.
- Received a travel waiver to join his teammates on road trips this season.
- Has a running series of 1-on-1 games against assistant coach Kim English; the series is intensely spirited.
  He appeared in 73 games with the Ducks over the last two seasons, making eight starts and averaging 7.0 ppg.
- Finished as Oregon's fifth-leading scorer (7.4 ppg) and most accurate 3-point (.398) and free-throw shooter (.911) last season.
- Is adjusting to Tennessee's defensive system after playing primarily under zone defensive principles at Oregon.
- $\bullet \ \text{Has been a valuable member of the scout team, preparing his teammates for opponent schemes and game plans.}\\$
- His mother, Tonja attended Illinois and was the bronze medalist in the 400 meter hurdles at the 1996 Summer Olympics in Atlanta.
- His mother knew Rick Barnes from her time as an assistant track & field coach with the Longhorns.
- His father, Victor Sr. played wide receiver at Missouri and was a second-round NFL Draft pick (50th overall selection) in 1993.

SHIMIN EGJEGA DOT JEGJEGA DOT ETJETA DOT DEE DEE TOT DE A T/O RIK

## 2019-20 GAME-BY-GAME STATS

ODDONENT

OPPONENT	DATE	St	MIN	FG-FG/	PCI	3FG-FG	A PCI	FT-FTA PCT	OFF DE	:F 101	PF	Α	1/0	RFK	STL PTS
UNC Asheville	11/5/19							INACTIVE							
Murray State	11/12/19							INACTIVE							
vs. Washington	11/16/19							INACTIVE							
Alabama State	11/20/19							INACTIVE							
Chattanooga	11/25/19							INACTIVE							
vs. Florida State	11/29/19							INACTIVE							
vs. VCU	11/30/19							INACTIVE							
Florida A&M	12/4/19							INACTIVE							
Memphis	12/14/19							INACTIVE							
at Cincinnati	12/18/19							INACTIVE							
Jacksonville State	12/21/19							INACTIVE							
Wisconsin	12/28/19							INACTIVE							
LSU	1/4/20							INACTIVE							
at Missouri	1/7/20							INACTIVE							
South Carolina	1/11/20							INACTIVE							
at Georgia	1/15/20							INACTIVE							
at Vanderbilt	1/18/20							INACTIVE							
Ole Miss	1/21/20							INACTIVE							
at Kansas	1/25/20							INACTIVE							
Texas A&M	1/28/20							INACTIVE							
at Mississippi St.	2/1/20							INACTIVE							
at Alabama	2/4/20							INACTIVE							
Kentucky	2/8/20							INACTIVE							
Arkansas	2/11/20							INACTIVE							
at South Carolina	2/15/20							INACTIVE							
Vanderbilt	2/18/20							INACTIVE							
at Auburn	2/22/20														
at Arkansas	2/26/20														
Florida	2/29/20														
at Kentucky	3/3/20														
Auburn	3/7/20														
SEC Tournament															

## PRODUCTION TRACKER

	Last Season	This Season	Career
Scored 10+ Points	13	-	24
Scored 20+ Points	1	-	2
Had 5+ Assists	-	-	-
Had Multiple Steals	4	-	9
Had 3+ Steals	2	-	3
Made Multiple 3-Pointers	12	-	21
Made 4+ 3-Pointers	3	-	4
Had a Positive Assist/TO Ratio	13	-	22



	GP-GS	Min	Avg	FG-A	Pct	3FG-A	Pct	FT-A	Pct	Off-Def-Rebs	Avg	PF-FO	Ast	TO	Blk	Stl	Pts	Avg
2017-18	36-0	597	16.6	81-194	.418	32-88	.364	47-54	.870	21-41-62	1.7	42-1	31	29	4	15	241	6.7
2018-19	37-8	708	19.1	92-223	.413	47-118	.398	41-45	.911	16-58-74	2.0	41-0	34	31	0	24	272	7.4
2019-20	-	-	-	-	-	-	-	-	-	-	-	-	-	-	-	-	-	-
TOTAL	73-8	1305	17.9	173-417	.415	79-206	.383	88-99	.889	37-99-136	1.9	83-1	65	60	4	39	513	7.0

## **23** Jordan Bowden

SR Guard | 6-5 | 193 | Africana Studies Knoxville, Tennessee | 22 Feet Academy (S.C.)



## **SEASON/CAREER BESTS**

#### **POINTS**

Season 26 vs. Murray State (11/12/19)

Career Same

#### **REBOUNDS**

Season 12 vs. Chattanooga (11/25/19)

Career Same

#### **ASSISTS**

Season 6 (2x), last vs. LSU (1/4/20) Career 7 vs. Georgia (3/3/18)

#### **BLOCKS**

Season 2 (2x), last vs. South Carolina (1/11/20) Career 2 (4x), last vs. South Carolina (1/11/20)

Season 6 at Alabama (2/4/20)

Career Same

**MINUTES** 

#### Season 40 at Missouri (1/7/20)

Career Same

#### **FIELD GOALS MADE**

Season 8 vs. Murray State (11/12/19) Career 8 (2x), last vs. Murray State (11/12/19)

### FIELD GOALS ATTEMPTED

Season 17 (2x), last at Alabama (2/4/20)

Career Same

#### **3-PT. FIELD GOALS MADE**

Season 6 vs. Murray State (11/12/19)

Career Same

## **3-PT. FIELD GOALS ATTEMPTED**

Season 12 vs. South Carolina (1/11/20)

Career Same

#### **FREE THROWS MADE**

Season 10 at Alabama (2/4/20)

Career Same

#### **FREE THROWS ATTEMPTED**

Season 11 at Alabama (2/4/20)

Career Same

## @JORDYBOW3

Last name pronounced: BAU-din (like the former Florida State football coach)

- On track to complete his degree in Africana Studies in May.
- Ranks ninth all-time in program history with 175 career 3-point makes.
- Leads the Vols and ranks eighth in the SEC in minutes played, averaging 33.9 per game.
- Ranks third among active SEC players in career points (1,280) and fourth in steals (126) and 3-point makes (175).
- Put in a complete performance in UT's home win over Vanderbilt (2/18/20), scoring 17 points, dishing off five assists and pulling in four rebounds while finishing a perfect 7-of-7 from the foul line.
- At Alabama (2/4/20), he scored 20 points, knocking down a career-high 10 attempts from the foul line and tallied a career-high six steals in UT's conference road triumph.
- Scored 16 points in UT's win over Alabama State (11/20/19), joining Tennessee's 1,000-Point Club.
- Poured in a career-high 26 points, draining six-of-eight shots from behind the 3-point arc in UT's 82-63 win over Murray State (11/12/19); he scored one point per minute, as foul trouble limited him to 26 minutes.
- Knoxville's Carter High School retired his No. 3 jersey on Dec. 19.
- The Vols are a perfect 7-0 when he scores 20+ points.

## 2019-20 GAME-BY-GAME STATS

OPPONENT	DATE	St	MIN	FG-FGA	PCT	3FG-FGA	PCT	FT-FTA	PCT	OFF	DEF	TOT	PF	Α	T/O	BLK	STL	PTS
UNC Asheville	11/5/19	g	32	5-10	.500	0-1	.000	0-0	.000	0	4	4	1	3	4	0	0	10
Murray State	11/12/19	g	26	<b>8</b> -15	.533	6-8	.750	4-5	.800	0	2	2	3	1	0	0	0	26
vs. Washington	11/16/19	g	39	6-13	.462	3-5	.600	3-5	.600	0	6	6	0	3	0	0	2	18
Alabama State	11/20/19	g	30	5-12	.416	3-7	.428	3-4	.750	0	2	2	2	1	2	1	4	16
Chattanooga	11/25/19	g	39	6-15	.400	1-5	.200	0-0	.000	0	12	12	2	3	0	2	0	13
vs. Florida State	11/29/19	g	37	3-10	.300	2-7	.286	3-3	1.000	1	4	5	3	0	2	0	1	11
vs. VCU	11/30/19	g	27	4-6	.667	0-1	.000	6-6	1.000	1	5	6	3	1	3	0	0	14
Florida A&M	12/4/19	g	26	1-7	.143	1-4	.250	0-0	.000	0	2	2	2	4	1	0	1	3
Memphis	12/14/19	g	34	2-10	.200	1-6	.167	0-0	.000	0	1	1	2	2	1	0	0	5
at Cincinnati	12/18/19	g	37	4-12	.333	1-5	.200	4-4	1.000	0	2	2	2	6	1	1	0	13
Jacksonville State	12/21/19	g	34	7-15	.466	4-10	.400	1-1	1.000	0	3	3	1	2	1	0	3	19
Wisconsin	12/28/19	g	38	2-13	.154	1-8	.125	2-2	1.000	2	4	6	1	3	3	1	0	7
LSU	1/4/20	g	37	1-12	.083	1-6	.167	0-0	.000	0	3	3	3	6	0	0	1	3
at Missouri	1/7/20	g	40	5-12	.416	2-7	.286	1-2	.500	0	4	4	1	3	1	0	0	13
South Carolina	1/11/20	g	33	1-17	.059	1-12	.083	3-4	.750	2	3	5	1	2	3	2	2	6
at Georgia	1/15/20	g	28	5-12	.416	0-5	.000	2-3	.667	1	2	3	4	1	1	0	1	12
at Vanderbilt	1/18/20	g	29	7-11	.636	0-2	.000	7-8	.875	0	2	2	3	2	2	0	3	21
Ole Miss	1/21/20	g	35	3-8	.375	1-5	.200	4-6	.667	0	3	3	1	2	1	0	0	11
at Kansas	1/25/20	g	27	6-13	.462	3-5	.600	4-5	.800	0	1	1	4	3	2	0	1	19
Texas A&M	1/28/20	g	36	4-12	.333	1-7	.143	4-7	.571	0	3	3	3	2	3	0	1	13
at Mississippi St.	2/1/20	g	34	5-8	.625	1-3	.333	1-2	.500	0	2	2	3	2	2	0	0	12
at Alabama	2/4/20	g	39	5-17	.294	0-6	.000	<b>10</b> -11	.909	2	5	7	0	2	2	0	6	20
Kentucky	2/8/20	g	38	5-12	.417	1-4	.250	5-6	.833	2	7	9	2	2	2	1	0	16
Arkansas	2/11/20	g	38	7-16	.438	2-7	.286	0-0	.000	0	6	6	1	3	2	0	0	16
at South Carolina	2/15/20	g	31	1-7	.143	0-3	.000	3-3	1.000	1	2	3	4	2	2	0	2	5
Vanderbilt	2/18/20	g	37	4-10	.400	2-5	,400	7-7	1.000	0	4	4	3	5	1	1	1	17
at Auburn	2/22/20																	
at Arkansas	2/26/20																	
Florida	2/29/20																	
at Kentucky	3/3/20																	
Auburn	3/7/20																	
SEC Tournament																		

## PRODUCTION TRACKER

	Last Season	This Season	Career
Scored 10+ Points	21	20	64
Scored 20+ Points	2	3	7
Had 5+ Assists	4	3	9
Led the Vols in Assists	2	2	11
Had Multiple Steals	7	7	32
Had 3+ Steals	-	4	12
Led the Vols in Steals	6	9	39
Had Multiple Blocks	-	2	4
Made Multiple 3-Pointers	15	8	48
Made 4+ 3-Pointers	3	2	11
Had a Positive Assist/TO Ratio	19	12	63



	GP-GS	Min	Avg	FG-A	Pct	3FG-A	Pct	FT-A	Pct	Off-Def-Rebs	Avg	PF-FO	Ast	то	Blk	Stl	Pts	Avg
2016-17	30-28	683	22.8	75-202	.371	35-111	.315	53-63	.841	24-63-87	2.9	62-1	40	22	5	27	238	7.9
2017-18	35-35	978	27.9	98-249	.394	51-129	.395	73-99	.737	32-93-125	3.6	86-3	66	39	11	39	320	9.1
2018-19	36-5	1002	27.8	128-279	.459	51-135	.378	76-93	.817	21-104-125	3.5	74-1	70	35	11	31	383	10.6
2019-20	26-26	881	33.9	112-305	.367	38-144	.264	77-94	.819	12-94-106	4.1	55-0	66	42	9	29	339	13.0
TOTAL	127-94	3544	27.9	413-1035	.399	175-519	.337	279-349	.799	89-354-443	3.5	277-5	242	138	36	126	1280	10.1

# **4** JACOB FLESCHMAN

**JR** Guard | 6-3 | 176 | Business Finance Austin, Texas | Westlake High School



## **SEASON/CAREER BESTS**

#### **POINTS**

Season 3 vs. Alabama State (11/20/19) Career 3 (2x), last vs. Alabama State (11/20/19)

#### **REBOUNDS**

Season 1 vs. Arkansas (2/11/20) Career 1 (2x), last vs. Arkansas (2/11/20)

#### **ASSISTS**

Season 1 (2x), last vs. Arkansas (2/11/20) Career 1 (3x), last vs. Arkansas (2/11/20)

#### **BLOCKS**

Season -Career -

#### **STEALS**

Season -Career -

## MINUTES

Season 2 (3x), last vs. Jacksonville State (12/21/19) Career 4 vs. Tennessee Tech (12/29/18)

#### **FIELD GOALS MADE**

Season 1 vs. Alabama State (11/20/19) Career 1 (2x), last vs. Alabama State (11/20/19)

## FIELD GOALS ATTEMPTED

Season 1 (2x), last vs. Florida A&M (12/4/19) Career 2 (2x), last vs. Tennessee Tech (12/29/18)

### **3-PT. FIELD GOALS MADE**

Season 1 vs. Alabama State (11/20/19) Career 1 (2x), last vs. Alabama State (11/20/19)

## **3-PT. FIELD GOALS ATTEMPTED**

Season 1 (2x), last vs. Florida A&M (12/4/19) Career 2 (2x), last vs. Tennessee Tech (12/29/18)

#### **FREE THROWS MADE**

Career -

### **FREE THROWS ATTEMPTED**

Season -Career -

## **@JFLESCHMAN4**

- Former walk-on was surprised in the locker room following UT's win at Vanderbilt (1/18/20) when coach Rick Barnes announced to the team that Fleschman was being placed on scholarship (VIDEO).
- On track to complete his degree in Business Finance in May.
- Earned the VOLScholar patch on his jersey after posting a GPA of 3.0 or higher during the previous two semesters.
- Has appeared in 12 career games, including five this season.
- Against Arkansas (2/11/20) he grabbed an offensive rebound and dished off an assist in UT's 82-61 victory.
- Scored his first points of 2019-20 on a 3-pointer in two minutes of action in UT's win over Alabama State (11/20/19).
- Is an extremely accurate shooter.
- Known to his teammates by his nickname, "Blackjack" (given to him at 8-years-old by Kevin Durant).
- For each of the past two summers, he has interned with Austin Ventures, a private equity firm in his hometown of Austin, Texas.
- His high school has produced several high-profile athletes, including NFL quarterbacks Drew Brees and Nick Foles and MLB pitcher Huston Street.

## 2019-20 GAME-BY-GAME STATS

OPPONENT	DATE	St	MIN	FG-FGA	PCT	3FG-FGA	PCT	FT-FTA	PCT	OFF	DEF	TOT	PF	Α	T/O	BLK	STL	PTS
UNC Asheville	11/5/19							DNP										
Murray State	11/12/19							DNP										
vs. Washington	11/16/19							DNP										
Alabama State	11/20/19	-	2	1-1	1.000	1-1	1.000	0-0	.000	0	0	0	0	0	0	0	0	3
Chattanooga	11/25/19							DNP										
vs. Florida State	11/29/19							DNP										
vs. VCU	11/30/19							DNP										
Florida A&M	12/4/19	-	2	0-1	.000	0-1	.000	0-0	.000	0	0	0	0	0	1	0	0	0
Memphis	12/14/19							DNP										
at Cincinnati	12/18/19							DNP										
Jacksonville State	12/21/19	-	2	0-1	.000	0-1	.000	0-0	.000	0	0	0	0	1	0	0	0	0
Wisconsin	12/28/19							DNP										
LSU	1/4/20							DNP										
at Missouri	1/7/20							DNP										
South Carolina	1/11/20							DNP										
at Georgia	1/15/20							DNP										
at Vanderbilt	1/18/20							DNP										
Ole Miss	1/21/20	-	1	0-0	.000	0-0	.000	0-0	.000	0	0	0	0	0	0	0	0	0
at Kansas	1/25/20							DNP										
Texas A&M	1/28/20							DNP										
at Mississippi St.	2/1/20							DNP										
at Alabama	2/4/20							DNP										
Kentucky	2/8/20							DNP										
Arkansas	2/11/20	-	1	0-0	.000	0-0	.000	0-0	.000	1	0	1	1	1	0	0	0	0
at South Carolina	2/15/20							DNP										
Vanderbilt	2/18/20							DNP										
at Auburn	2/22/20																	
at Arkansas	2/26/20																	
Florida	2/29/20																	
at Kentucky	3/3/20																	
Auburn	3/7/20																	
SEC Tournament																		
																		_



	GP-GS	Min	Avq	FG-A	Pct	3FG-A	Pct	FT-A	Pct	Off-Def-Rebs	Avq	PF-FO	Ast	TO	Blk	Stl	Pts	Avg
2016-17	0. 00		75		. •••	0.07.		REDSHI		0.1. 20. 1.020	5		71.00			-		9
2017-18	2-0	5	2.5	0-0	.000	0-0	.000	0-0	.000	0-0-0	0.0	0-0	0	0	0	0	0	0.0
2018-19	5-0	12	2.4	1-4	.250	1-3	.333	0-0	.000	0-1-1	0.2	2-0	1	3	0	0	3	0.6
2019-20	5-0	8	1.6	1-3	.333	1-3	.333	0-0	.000	1-0-1	0.2	1-0	2	1	0	0	3	0.6
TOTAL	12-0	25	21	2-7	286	2-6	333	0-0	000	1-1-2	0.2	3-0	3	4	0	0	6	0.5

## **10** John Fulkerson

**JR** Forward | 6-9 | 212 | Recreation and Sport Management Kingsport, Tennessee | The Christ School (N.C.)



## **SEASON/CAREER BESTS**

#### **POINTS**

Season 25 at South Carolina (2/15/20)

Career Same

#### **REBOUNDS**

Season 12 at Kansas (1/25/20)

Career Same

#### **ASSISTS**

Season 3 (4x), last vs. LSU (1/4/20) Career 5 vs. Presbyterian (11/10/17)

#### **BLOCKS**

Season 3 (3x), last vs. Vanderbilt (2/18/20) Career 5 vs. Oregon (11/22/16)

#### STEALS

Season 4 at Cincinnati (12/18/19)

Career Same

#### **MINUTES**

Season 37 vs. South Carolina (1/11/20) Career 37 (2x), last vs. South Carolina (1/11/20)

## FIELD GOALS MADE

Season 8 (3x), last at South Carolina (2/15/20)

Career Same

#### **FIELD GOALS ATTEMPTED**

Season 12 (2x), last at South Carolina (2/15/20)

Career Same

## **3-PT. FIELD GOALS MADE**

Season -

Career -

#### **3-PT. FIELD GOALS ATTEMPTED**

Season 1 vs. Arkansas (2/11/20)

Career Same

#### **FREE THROWS MADE**

Season 10 vs Kentucky (2/8/20)

Career Same

#### **FREE THROWS ATTEMPTED**

Season 14 at South Carolina (2/15/20) Career 14 at South Carolina (2/15/20)

## @FULKERSON\_JOHN

- On track to complete his degree in Recreation and Sport Management in May.
- Averaging 18.8 ppg over the team's last five games, scoring 20+ twice and 15+ four times during that stretch.
- During SEC play, he leads the team in scoring (14.1 ppg) and rebounding (6.8 rpg).
- Has attempted 45 free throws over the last four games (43 percent of the team's total attempts).
- Ranks 17th in the SEC in scoring (14.1 ppg) and 13th in rebounding (6.8 rpg) during league games.
- In UT's home win over Vanderbilt (2/18/20) he poured in 17 points, finishing 9 of 11 from the charity stripe, while bringing in seven rebounds.
- At South Carolina (2/15/20), he knotched a career-high 25 points on a career-high-tying eight made field goals and brought down a game-high nine rebounds.
- Battled through flu-like symptoms vs. Arkansas (2/11/20), tallying 14 points and a game-high eight boards.
- At Alabama (2/4/20), he posted a career-high 22 points on 8-of-9 shooting and also blocked three shots.
- Serves on the SEC Men's Basketball Leadership Council.
- Also serves on UT's Student-Athlete Advisory Committee (SAAC), along with fellow team rep Jalen Johnson.

## 2019-20 GAME-BY-GAME STATS

OPPONENT	DATE	St	MIN	FG-FGA	PCT	3FG-FGA	PCT	FT-FTA	PCT	OFF	DEF	TOT	PF	Α	T/O	BLK	STL	PTS
UNC Asheville	11/5/19	f	27	5-6	.833	0-0	.000	0-0	.000	4	5	9	3	3	3	1	1	10
Murray State	11/12/19	f	17	3-4	.750	0-0	.000	3-5	.600	2	7	9	4	3	2	0	2	9
vs. Washington	11/16/19	f	30	4-8	.500	0-0	.000	6-6	1.000	2	4	6	3	2	1	2	2	14
Alabama State	11/20/19	f	28	5-6	.833	0-0	.000	0-2	.000	2	2	4	1	1	2	1	2	10
Chattanooga	11/25/19	f	33	4-4	1.000	0-0	.000	6-9	.667	1	3	4	2	0	2	1	0	14
vs. Florida State	11/29/19	f	29	1-2	.500	0-0	.000	0-0	.000	1	1	2	5	2	1	1	1	2
vs. VCU	11/30/19	f	26	<b>7</b> -10	.700	0-0	.000	3-4	.750	1	6	7	3	1	1	1	0	17
Florida A&M	12/4/19	f	26	<b>7</b> -12	.583	0-0	.000	1-2	.500	2	3	5	2	0	0	0	1	15
Memphis	12/14/19	f	34	3-8	.375	0-0	.000	3-5	.600	2	5	7	4	3	1	3	2	9
at Cincinnati	12/18/19	f	33	6-8	.750	0-0	.000	2-2	1.000	1	1	2	3	1	3	1	4	14
Jacksonville State	12/21/19	f	25	8-11	.727	0-0	.000	0-0	.000	1	2	3	2	1	3	0	2	16
Wisconsin	12/28/19	f	25	3-3	1.000	0-0	.000	3-5	.600	1	2	3	4	0	1	0	1	9
LSU	1/4/20	f	36	3-7	.429	0-0	.000	0-0	.000	2	2	4	1	3	1	1	1	6
at Missouri	1/7/20	f	29	3-6	.500	0-0	.000	5-6	.833	3	3	6	3	1	5	0	2	11
South Carolina	1/11/20	f	37	5-7	.714	0-0	.000	5-5	1.000	2	8	10	3	0	2	1	0	15
at Georgia	1/15/20	f	22	2-2	1.000	0-0	.000	2-2	1.000	0	4	4	4	2	0	0	0	6
at Vanderbilt	1/18/20	f	31	5-10	.500	0-0	.000	2-2	1.000	1	7	8	3	2	2	1	2	12
Ole Miss	1/21/20	f	27	7-8	.875	0-0	.000	4-5	.800	1	9	10	1	2	2	0	3	18
at Kansas	1/25/20	f	33	7-12	.583	0-0	.000	1-1	1.000	7	5	12	4	2	4	1	0	15
Texas A&M	1/28/20	f	36	7-9	.778	0-0	.000	1-2	.500	3	4	7	4	1	1	1	0	15
at Mississippi St.	2/1/20	f	29	2-9	.222	0-0	,000	2-2	1.000	2	3	5	4	1	0	0	1	6
at Alabama	2/4/20	f	33	<b>8</b> -9	.889	0-0	.000	6-8	.750	1	2	3	1	0	2	3	1	22
Kentucky	2/8/20	f	32	3-10	.300	0-0	.000	<b>10</b> -12	.833	4	3	7	4	2	0	0	1	16
Arkansas	2/11/20	f	28	4-6	.667	0-1	.000	6-8	.750	2	6	8	4	0	1	1	1	14
at South Carolina	2/15/20	f	35	<b>8</b> -12	.667	0-0	.000	9-14	.643	4	5	9	4	1	6	1	1	25
Vanderbilt	2/18/20	f	31	4-8	.500	0-0	.000	9-11	.818	3	4	7	2	1	2	3	1	17
at Auburn	2/22/20																	
at Arkansas	2/26/20																	
Florida	2/29/20																	
at Kentucky	3/3/20																	
Auburn	3/7/20																	
SEC Tournament																		

## PRODUCTION TRACKER

	<b>Last Season</b>	This Season	Career
Scored 10+ Points	2	19	23
Led the Vols in Scoring	-	10	10
Had 5+ Rebounds	5	17	27
Had 10+ Rebounds	-	3	4
Led the Vols in Rebounds	-	11	14
Had a Double-Double	-	2	3
Had Multiple Assists	8	10	24
Had Multiple Steals	5	9	21
Had Multiple Blocks	6	4	13
Led the Vols in Blocks	7	5	17
Had a Positive Assist/TO Ratio	9	8	27



	GP-GS	Min	Avg	FG-A	Pct	3FG-A	Pct	FT-A	Pct	Off-Def-Rebs	Avg	PF-FO	Ast	то	Blk	Stl	Pts	Avg
2016-17	10-6	160	16.0	17-30	.567	0-0	.000	13-20	.650	14-32-46	4.6	23-0	10	8	9	11	47	4.7
2017-18	30-1	279	9.3	18-42	.429	0-0	.000	16-22	.727	18-31-49	1.6	36-0	16	22	9	16	52	1.7
2018-19	36-0	434	12.1	42-72	.583	0-0	.000	29-45	.644	39-56-95	2.6	67-0	24	21	25	18	113	3.1
2019-20	26-26	772	29.7	124-197	.629	0-1	.000	89-118	.754	55-106-161	6.2	78-1	35	48	24	32	337	13.0
TOTAL	102-33	1645	16.1	201-341	.589	0-1	.000	147-205	.717	126-225-351	3.4	204-1	85	99	67	77	549	5.4

## DAVONTE GAINES

FR Guard | 6-7 | 178 | Recreation and Sport Management Buffalo, New York | Hargrave Military Academy (Va.)



## **SEASON/CAREER BESTS**

#### **POINTS**

Season 9 vs. UNC Asheville (11/5/19)

Career Same

#### **REBOUNDS**

Season 7 vs. Arkansas (2/11/20) Career Same

#### **ASSISTS**

Season 3 vs. Jacksonville State (12/21/19)

Career Same

#### **BLOCKS**

Season 1 (4x), last vs. Wisconsin (12/28/19)

Career Same

Season 3 (2x) vs. Arkansas (2/21/20)

Career Same

#### **MINUTES**

Season 26 (2x) vs. Arkansas (2/11/20)

Career Same

### FIELD GOALS MADE

Season 4 vs. UNC Asheville (11/5/19)

Career Same

## **FIELD GOALS ATTEMPTED**

Season 8 vs. Wisconsin (12/28/19)

Career Same

#### **3-PT. FIELD GOALS MADE**

Season 1(3x), last vs. Jacksonville State (12/21/19)

Career Same

## **3-PT. FIELD GOALS ATTEMPTED**

Season 3 vs. Jacksonville State (12/21/19)

Career Same

#### **FREE THROWS MADE**

Season 4 (5x), last vs. Arkansas (2/11/20)

Career Same

### **FREE THROWS ATTEMPTED**

Season 6 vs. Florida A&M (12/4/19)

Career Same

## **@THEREALTICKET11**

First name pronounced: duh-VAHN-tav

- The coaching staff loves his effort and intensity level, particularly on the defensive end of the floor.
- True freshman is averaging 10.4 minutes off the bench, appearing in all but two games thus far.
- Was big for the Vols against Arkansas (2/11/20), pulling in a season-high seven rebounds, nabbing three steals and knocking down 4-of-5 attempts from the foul line in a season-high-tying 26 minutes of action.
- Provided a burst of energy off the bench at Alabama (2/4/20), nabbing two steals in 15 impactful minutes.
- Was productive off the bench against Ole Miss (1/21/20), tallying two points and three defensive rebounds.
- Earned his first career start in Tennessee's matchup with Wisconsin (12/28/19).
- Dished off a season-high three assists and scored seven points in the UT's win over Jacksonville State (12/21/19).
- Recorded a season-high three steals, along with four points and three rebounds against Cincinnati (12/18/19).
- Played a strong 20 minutes off the bench in UT's win over Florida A&M (12/4/19), scoring seven points, pulling in four rebounds, dishing off two assists, nabbing two steals and recording a block.
- Pulled in a season-high six rebounds in 14 minutes of action in UT's victory over Alabama State (11/20/19).
- Tallied nine points and three boards in his collegiate debut against UNC Asheville (11/5/19).

## 2019-20 GAME-BY-GAME STATS

OPPONENT	DATE	St	MIN	FG-FGA	PCT	3FG-FGA	PCT	FT-FTA	PCT	OFF	DEF	TOT	PF	Α	T/O	BLK	STL	PTS
UNC Asheville	11/5/19	-	10	4-7	.571	1-1	1.000	0-0	.000	2	1	3	1	1	0	0	1	9
Murray State	11/12/19	-	2	0-0	.000	0-0	.000	0-0	.000	0	0	0	1	0	1	0	0	0
vs. Washington	11/16/19							DNP										
Alabama State	11/20/19	-	14	2-2	1.000	0-0	.000	0-1	.000	1	5	6	0	2	0	0	1	4
Chattanooga	11/25/19	-	3	0-1	.000	0-0	.000	0-0	.000	0	0	0	0	0	0	0	0	0
vs. Florida State	11/29/19	-	15	0-1	.000	0-1	.000	2-3	.667	0	1	1	0	0	0	0	1	2
vs. VCU	11/30/19	-	13	0-2	.000	0-2	.000	4-4	1.000	0	1	1	1	0	0	1	0	4
Florida A&M	12/4/19	-	20	1-3	.333	1-2	.500	4-6	.667	1	3	4	2	2	1	1	2	7
Memphis	12/14/19	-	5	0-1	.000	0-1	.000	2-2	1.000	0	1	1	1	0	1	0	0	2
at Cincinnati	12/18/19	-	17	0-2	.000	0-1	.000	4-4	1.000	1	2	3	1	1	0	1	3	4
Jacksonville State	12/21/19	-	13	1-3	.333	1-3	.333	4-4	1.000	0	0	0	2	3	0	0	0	7
Wisconsin	12/28/19	g	26	2-8	.250	0-1	.000	2-2	1.000	1	3	4	1	1	2	1	2	6
LSU	1/4/20	-	3	0-1	.000	0-0	.000	0-0	.000	0	0	0	1	0	0	0	0	0
at Missouri	1/7/20	-	4	0-0	.000	0-0	.000	0-0	.000	0	2	2	0	0	0	0	0	0
South Carolina	1/11/20	-	7	0-1	.000	0-1	.000	0-0	.000	0	0	0	0	0	1	0	1	0
at Georgia	1/15/20	-	2	1-2	.500	0-1	.000	0-0	.000	1	0	1	0	0	0	0	0	2
at Vanderbilt	1/18/20	-	2	0-0	.000	0-0	.000	0-0	.000	0	0	0	0	0	0	0	0	0
Ole Miss	1/21/20	-	4	1-1	1.000	0-0	.000	0-0	.000	0	3	3	1	0	0	0	0	2
at Kansas	1/25/20	-	8	0-0	.000	0-0	.000	0-0	.000	0	0	0	1	0	0	0	0	0
Texas A&M	1/28/20							DNP										
at Mississippi St.	2/1/20	-	7	0-0	.000	0-0	.000	0-0	.000	0	2	2	1	0	0	0	0	0
at Alabama	2/4/20	-	15	0-3	.000	0-1	.000	0-0	.000	0	1	1	4	0	0	0	2	0
Kentucky	2/8/20	-	5	0-0	.000	0-0	.000	0-2	.000	0	1	1	1	0	1	0	1	0
Arkansas	2/11/20	-	26	1-5	.200	0-1	.000	4-5	.800	2	5	7	3	1	0	1	3	6
at South Carolina	2/15/20	-	15	0-0	.000	0-0	.000	2-4	.500	0	1	1	4	1	2	0	1	2
Vanderbilt	2/18/20	-	14	2-3	.667	0-1	.000	0-0	.000	1	1	2	2	0	0	0	2	4
at Auburn	2/22/20																	
at Arkansas	2/26/20																	
Florida	2/29/20																	
at Kentucky	3/3/20																	
Auburn	3/7/20																	
SEC Tournament																		

	This Season
Scored 5+ Points	4
Scored 10+ Points	-
Made Multiple 3-Pointers	-
Had 5+ Rebounds	1
Had 3+ Assists	1
Had Multiple Steals	5
Led the Vols in Steals	3
Had a Positive Assist/TO Ratio	5
Played 10+ Minutes	12
Had Multiple Dunks	-



	GP-GS	Min	Avg	FG-A	Pct	3FG-A	Pct	FT-A	Pct	Off-Def-Rebs	Avg	PF-FO	Ast	то	Blk	Stl	Pts	Avg
2019-20	24-1	250	10.4	15-46	.326	3-17	.176	28-37	.757	10-33-43	1.8	28-0	12	9	5	20	61	2.5
TOTAL	24-1	250	10.4	15-46	326	<b>3-17</b>	176	28-37	757	10-33-43	1.8	28-0	12	٩	5	20	61	2.5

## **5 JOSIAH-JORDAN JAMES**

**FR** Guard | 6-6 | 208 | Communication Studies Charleston, S.C. | Porter-Gaud School



## **SEASON/CAREER BESTS**

#### **POINTS**

Season 15 vs. LSU (1/4/20)

Career Same

#### **REBOUNDS**

Season 13 vs. Alabama State (11/20/19)

Career Same

#### **ASSISTS**

Season 6 (2x), last vs. Ole Miss (1/21/20)

Career Same

#### **BLOCKS**

Season 3 at Vanderbilt (1/18/20)

Career Same

#### **STEALS**

Season 3 vs. Memphis (12/14/19)

Career Same

#### **MINUTES**

Season 39 vs. LSU (1/4/20)

Career Same

#### **FIELD GOALS MADE**

Season 5 vs. LSU (1/4/20)

Career Same

### **FIELD GOALS ATTEMPTED**

Season 11 (2x), last vs. LSU (1/4/20)

Career Same

#### **3-PT. FIELD GOALS MADE**

Season 3 (4x), last at Georgia (1/15/20)

Career Same

## **3-PT. FIELD GOALS ATTEMPTED**

Season 6 (3x), last at Georgia (1/15/20)

Career Same

#### **FREE THROWS MADE**

Season 5 vs. Florida State (11/29/19)

Career Same

### **FREE THROWS ATTEMPTED**

Season 5 (2x), last vs. Ole Miss (1/21/20)

Career Same

## **CAREER STATS**

## @JJJAMES30

- True freshman has started all but one game in which he's appeared this season.
- Missed four games in February with a groin injury suffered vs. Texas A&M (1/28/20).
- Ranks second on the team in 3-point percentage (.369), rebounding (5.0 rpg) and assists (2.9 apg).
- Ranks second on the team with 3.0 assists per game during league play.
- In his first appearance back from injury at South Carolina (2/15/20), he played 30 solid minutes, scoring nine points and dishing off five assists.
- Dished off a season-high-tying six assists and scored 11 points in UT's win over Ole Miss (1/21/20).
- Scored 11 points, pulled down a team-high seven rebounds, dished off four assists and recorded the second multiblock game of his career in Tennessee's victory over Missouri (1/7/20).
- Played a career-high 39 minutes and poured in a career-high 15 points while knocking down three 3-pointers in UT's matchup with LSU (1/4/20).
- Poured in a then-season-high 14 points, finishing 3-of-6 from 3-point land against Memphis (12/14/19).

## 2019-20 GAME-BY-GAME STATS

OPPONENT	DATE	St	MIN	FG-FG/	PCT	3FG-FG	A PCT	FT-FTA	PCT	OFF	DEF	TOT	PF	Α	T/O	BLK	STL	PTS
UNC Asheville	11/5/19	g	24	1-5	.200	0-1	.000	0-0	.000	0	6	6	4	2	3	1	0	2
Murray State	11/12/19	g	32	1-4	.250	1-1	1.000	2-2	1.000	0	2	2	0	1	1	1	0	5
vs. Washington	11/16/19	g	36	4-4	1.000	1-1	1.000	0-0	.000	0	4	4	3	5	3	0	2	9
Alabama State	11/20/19	g	31	1-7	.143	0-3	.000	1-1	1.000	2	11	13	3	5	3	0	0	3
Chattanooga	11/25/19	g	23	2-6	.333	0-1	.000	0-2	.000	4	7	11	3	0	1	1	1	4
vs. Florida State	11/29/19	g	29	2-6	.333	0-3	.000	5-5	1.000	2	5	7	4	1	5	2	0	9
vs. VCU	11/30/19	g	30	3-5	.600	1-1	1.000	0-0	.000	2	5	7	1	2	2	0	0	7
Florida A&M	12/4/19	g	27	3-8	.375	0-2	.000	4-4	1.000	2	2	4	2	2	5	0	0	10
Memphis	12/14/19	g	36	4-11	.364	<b>3</b> -6	.500	3-4	.750	2	3	5	3	1	2	1	3	14
at Cincinnati	12/18/19	g	33	3-8	.375	1-5	.200	1-1	1.000	0	4	4	5	2	1	0	1	8
Jacksonville State	12/21/19	g	30	4-10	.400	1-6	.167	1-1	1.000	1	5	6	1	6	1	0	0	10
Wisconsin	12/28/19	g	32	1-6	.167	1-2	.500	1-2	.500	0	3	3	1	5	3	0	1	4
LSU	1/4/20	g	39	5-11	.455	<b>3</b> -5	.600	2-2	1.000	2	3	5	1	1	0	0	1	15
at Missouri	1/7/20	g	35	4-7	.571	<b>3</b> -6	.500	0-1	.000	1	6	7	4	4	4	2	1	11
South Carolina	1/11/20	g	29	4-7	.571	2-2	1.000	0-0	.000	0	6	6	5	0	3	1	1	10
at Georgia	1/15/20	g	31	3-9	.333	<b>3</b> -6	.500	2-2	1.000	1	3	4	2	3	1	0	2	11
at Vanderbilt	1/18/20	g	37	2-8	.250	0-2	.000	2-2	1.000	0	9	9	0	5	3	3	0	6
Ole Miss	1/21/20	g	31	3-10	.300	1-4	.250	4-5	.800	0	1	1	2	6	0	0	1	11
at Kansas	1/25/20	g	26	0-6	.000	0-0	.000	0-0	.000	1	6	7	1	4	6	1	0	0
Texas A&M	1/28/20	g	23	3-5	.600	1-3	.333	0-0	.000	0	3	3	5	2	4	1	2	7
at Mississippi St.	2/1/20							INJ										
at Alabama	2/4/20							INJ										
Kentucky	2/8/20							INJ										
Arkansas	2/11/20							INJ										
at South Carolina	2/15/20	-	30	3-8	.375	2-3	.667	1-2	.500	1	2	3	3	5	1	2	1	9
Vanderbilt	2/18/20	g	13	0-2	.000	0-2	.000	0-0	.000	1	4	5	4	1	2	2	0	0
at Auburn	2/22/20																	
at Arkansas	2/26/20																	
Florida	2/29/20																	
at Kentucky	3/3/20																	
Auburn	3/7/20																	
SEC Tournament																		

## PRODUCTION TRACKER

	This Season
Scored 10+ Points	8
Scored 15+ Points	1
Led the Vols in Scoring	1
Had 10+ Assists	-
Led the Vols in Assists	7
Had a Double-Double	-
Had 3+ Steals	1
Led the Vols in Steals	3
Made Multiple 3-Pointers	6
Had a Positive Assist/TO Ratio	10
Had Multiple Dunks	-



	GP-GS	Min	Avg	FG-A	Pct	3FG-A	Pct	FT-A	Pct	Off-Def-Rebs	Avg	PF-FO	Ast	то	Blk	Stl	Pts	Avg
2019-20	22-21	657	29.9	56-153	.366	24-65	.369	29-36	.806	22-100-122	5.5	57-3	63	54	18	17	165	7.5
TOTAL	22-21	657	29.9	56-153	366	24-65	369	29-36	806	22-100-122	5.5	57-3	63	54	18	17	165	7.5

# **30 BROCK JANCEK**

**SO** Forward | 6-8 | 222 | Civil Engineering Knoxville, Tennessee | Knoxville Catholic High School



## **SEASON/CAREER BESTS**

#### **POINTS**

Season -

Career -

#### **REBOUNDS**

Season 1 vs. Arkansas (2/11/20) Career 1 (3x), last vs. Arkansas (2/11/20)

#### **ASSISTS**

Season -

Career -

#### **BLOCKS**

Season

Career 1 vs. Georgia (1/5/19)

#### **STEALS**

Season -

Career -

#### **MINUTES**

Season 2 (2x), last vs. Jacksonville State (12/21/19) Career 2 (5x), last vs. Jacksonville State (12/21/19)

#### **FIELD GOALS MADE**

Season -Career -

## FIELD GOALS ATTEMPTED

Season 1 vs. Ole Miss (1/21/20)

Career 1 (4x), last vs. Ole Miss (1/21/20)

### **3-PT. FIELD GOALS MADE**

Season -

Career

## **3-PT. FIELD GOALS ATTEMPTED**

Season -

Career -

#### **FREE THROWS MADE**

Season -Career -

## FREE THROWS ATTEMPTED

Season -

Career -

## BROCKJANCEK

- Has seen action in five games this season.
- Earned the VOLScholar patch on his jersey after posting a GPA of 3.0 or higher for the Fall semester.
- Scored two points and grabbed a rebound during UT's exhibition win over Eastern New Mexico (10/30/19).
- Appeared in six games last season, wearing jersey No. 34.
- Recorded a rebound and a block in last year's home win over Georgia (1/5/19).
- One of two walk-ons on the team, along with junior guard Kofi Maze; has arguably the best hair on the team.
- Graduated from Knoxville Catholic High School, where he earned TSWA All-State honors as a senior after averaging 21.0 points and eight rebounds per game.
- His father was the Tennessee football program's defensive coordinator from 2013-15 and held that same title at Colorado State in 2018 and 2019.
- His older brother, Zac, was a quarterback on the Tennessee football team and completed his eligibility in 2018; Zac is now a defensive graduate assistant at Colorado State.

SH MIN EGLEGA DOT REGLEGA DOT ETLETA DOT DEE TOT DE

• Brock also has a younger brother, Jack, who plays quarterback for his high school.

## 2019-20 GAME-BY-GAME STATS

ODDONENT

OPPONENT	DATE	St	MIN	FG-FGA	PCT	3FG-FGA	PCT	FT-FTA	PCT	OFF	DEF	TOT	PF	Α	T/O	BLK	STL	PTS
UNC Asheville	11/5/19							DNP										
Murray State	11/12/19							DNP										
vs. Washington	11/16/19							DNP										
Alabama State	11/20/19	-	1	0-0	.000	0-0	.000	0-0	.000	0	0	0	0	0	0	0	0	0
Chattanooga	11/25/19							DNP										
vs. Florida State	11/29/19							DNP										
vs. VCU	11/30/19							DNP										
Florida A&M	12/4/19	-	2	0-0	.000	0-0	.000	0-0	.000	0	0	0	0	0	0	0	0	0
Memphis	12/14/19							DNP										
at Cincinnati	12/18/19							DNP										
Jacksonville State	12/21/19	-	2	0-0	.000	0-0	.000	0-0	.000	0	0	0	0	0	0	0	0	0
Wisconsin	12/28/19							DNP										
LSU	1/4/20							DNP										
at Missouri	1/7/20							DNP										
South Carolina	1/11/20							DNP										
at Georgia	1/15/20							DNP										
at Vanderbilt	1/18/20							DNP										
Ole Miss	1/21/20	-	1	0-1	.000	0-0	.000	0-0	.000	0	0	0	0	0	0	0	0	0
at Kansas	1/25/20							DNP										
Texas A&M	1/28/20							DNP										
at Mississippi St.	2/1/20							DNP										
at Alabama	2/4/20							DNP										
Kentucky	2/8/20							DNP										
Arkansas	2/11/20	-	1	0-1	.000	0-0	.000	0-0	.000	1	0	1	0	0	0	0	0	0
at South Carolina	2/15/20							DNP										
Vanderbilt	2/18/20							DNP										
at Auburn	2/22/20																	
at Arkansas	2/26/20																	
Florida	2/29/20																	
at Kentucky	3/3/20																	
Auburn	3/7/20																	
SEC Tournament																		



	GP-GS	Min	Avg	FG-A	Pct	3FG-A	Pct	FT-A	Pct	Off-Def-Rebs	Avg	PF-FO	Ast	TO	Blk	Stl	Pts	Avg
2018-19	6-0	9	1.5	0-3	.000	0-0	.000	0-0	.000	0-2-2	0.3	0-0	0	0	1	0	0	0.0
2019-20	5-0	7	1.4	0-2	.000	0-0	.000	0-0	.000	1-0-1	0.2	0-0	0	0	0	0	0	0.0
TOTAL	11-0	16	1.5	0-5	.000	0-0	.000	0-0	.000	1-2-3	0.3	0-0	0	0	1	0	0	0.0

## **13** Jalen Johnson

JR Guard | 6-6 | 196 | Communication Studies Durham, North Carolina | Wesleyan Christian Academy





#### **POINTS**

Season 13 at Mississippi State (2/1/20)

Career Same

#### **REBOUNDS**

Season 6 (2x), last vs. Wisconsin (12/28/19) Career 6 (2x), last vs. Wisconsin (12/28/19)

#### **ASSISTS**

Season 5 at Mississippi State (2/1/20)

Career Same

#### **BLOCKS**

Season 3 vs. Texas A&M (1/28/20) Career Same

career Same

#### STEALS

Season 4 at Mississippi State (2/1/20)

Career Same

## MINUTES

Season 29 (2x), last at Mississippi State (2/1/20) Career 29 (2x), last at Mississippi State (2/1/20)

## FIELD GOALS MADE

Season 4 at Mississippi State (2/1/20)

Career Same

#### **FIELD GOALS ATTEMPTED**

Season 7 at Mississippi State (2/1/20)

Career Same

#### **3-PT. FIELD GOALS MADE**

Season 3 (2x), last at Mississippi State (2/1/20) Career 3 (2x), last at Mississippi State (2/1/20)

#### **3-PT. FIELD GOALS ATTEMPTED**

Season 6 at Mississippi State (2/1/20)

Career Same

#### **FREE THROWS MADE**

Season 2 (5x), last at Mississippi State (2/1/20) Career 2 (5x), last at Mississippi State (2/1/20)

## **FREE THROWS ATTEMPTED**

Season 2 (7x), last at Mississippi State (2/1/20) Career 2 (9x), last at Mississippi State (2/1/20)

## @THE\_JALEN\_

- Completed his degree in Communication Studies in December and now wears the "SEC Graduate" patch.
- Owns a team-leading 2.56 assist/turnover ratio during SEC play (23 assists to 9 turnovers)
- Earned his first career start against Arkansas (2/11/20), finishing with four points, two blocks and two steals.
- Posted a career day at Mississippi State (2/1/20), tallying career-highs in points (13), assists (5), made field goals (4) and steals (4), while knocking down a career-high-tying three 3-pointers in 29 minutes of action off the bench.
- Against Texas A&M (1/28/20), he rejected a career-high three shots in 22 minutes off the bench.
- Scored eight points and pulled in four rebounds in 21 minutes in UT's victory over Ole Miss (1/21/20).
- Played 29 minutes, scored 11 points and knocked down three 3-point attempts to propel UT's first-half run in its victory at Missouri (1/7/20).
- Serves on UT's Student-Athlete Advisory Committee (SAAC), along with fellow team rep John Fulkerson.
- Enrolled in UT's VOLeaders Academy, an intensive, year-long leadership curriculum.
- Was part of Athletes in Action collegiate contingent that traveled to Israel this past summer, and he was baptized in the Jordan River.

SHIMIN EGEGA DOT REGEGA DOT ETETA DOT OFF DEFINITION DE A TIO DIVISTI DES

## 2019-20 GAME-BY-GAME STATS

ODDONENT

OPPONENT	DATE	St	MIN	FG-FGA	PCT	3FG-FGA	PCT	FT-FTA	PCT	OFF	DEF	TOT	PF	Α	T/O	BLK	STL	PTS
UNC Asheville	11/5/19	-	23	2-5	.400	2-4	.500	2-2	1.000	1	5	6	1	2	0	1	0	8
Murray State	11/12/19	-	19	<b>3</b> -6	.500	1-4	.250	0-0	.000	0	2	2	0	1	0	0	0	7
vs. Washington	11/16/19	-	6	0-1	.000	0-0	.000	0-0	.000	0	0	0	0	1	0	0	0	0
Alabama State	11/20/19	-	10	0-3	.000	0-3	.000	0-0	.000	1	0	1	1	0	0	0	0	0
Chattanooga	11/25/19	-	10	0-0	.000	0-0	.000	0-0	.000	0	1	1	1	0	1	0	0	0
vs. Florida State	11/29/19	-	2	0-0	.000	0-0	.000	0-0	.000	0	0	0	0	0	2	1	0	0
vs. VCU	11/30/19	-	14	2-2	1.000	1-1	1.000	0-0	.000	1	3	4	2	0	1	0	0	5
Florida A&M	12/4/19	-	11	1-1	1.000	0-0	.000	0-0	.000	0	0	0	0	0	1	0	0	2
Memphis	12/14/19	-	2	0-1	.000	0-1	.000	0-0	.000	0	1	1	0	0	0	0	0	0
at Cincinnati	12/18/19	-	4	0-1	.000	0-0	.000	0-0	.000	0	0	0	0	0	0	0	0	0
Jacksonville State	12/21/19	-	9	0-3	.000	0-3	.000	0-0	.000	0	1	1	1	0	0	0	0	0
Wisconsin	12/28/19	-	22	<b>3</b> -6	.500	2-3	.667	1-1	1.000	1	5	6	0	2	1	0	0	9
LSU	1/4/20	-	9	0-1	.000	0-1	.000	0-0	.000	2	2	4	0	2	0	0	0	0
at Missouri	1/7/20	-	29	<b>3</b> -5	.600	<b>3</b> -5	.600	2-2	1.000	0	3	3	1	1	1	1	1	11
South Carolina	1/11/20	-	19	0-5	.000	0-4	.000	1-2	.500	1	0	1	3	3	0	2	0	1
at Georgia	1/15/20	-	20	1-4	.250	1-3	.333	2-2	1.000	1	1	2	2	1	0	0	1	5
at Vanderbilt	1/18/20	-	16	1-2	.500	0-1	.000	0-0	.000	1	3	4	5	0	1	0	0	2
Ole Miss	1/21/20	-	21	2-3	.667	2-3	.667	2-2	1.000	1	3	4	1	1	0	0	0	8
at Kansas	1/25/20	-	23	0-1	.000	0-1	.000	1-2	.500	0	1	1	1	0	0	1	0	1
Texas A&M	1/28/20	-	22	1-2	.500	1-2	.500	0-0	.000	0	1	1	4	1	1	3	0	3
at Mississippi St.	2/1/20	-	29	<b>4</b> -7	.571	<b>3</b> -6	.500	2-2	1.000	1	2	3	3	5	0	0	4	13
at Alabama	2/4/20	-	16	0-1	.000	0-1	.000	0-0	.000	0	2	2	2	1	2	0	0	0
Kentucky	2/8/20	-	28	1-5	.200	1-5	.200	0-0	.000	0	1	1	4	3	0	1	0	3
Arkansas	2/11/20	g	20	1-3	.333	0-2	.000	2-2	1.000	0	3	3	5	1	3	2	2	4
at South Carolina	2/15/20	g	13	0-1	.000	0-1	.000	0-0	.000	0	1	1	2	1	0	0	0	0
Vanderbilt	2/18/20	-	19	2-5	.400	0-0	.000	0-0	.000	0	4	4	1	3	1	0	1	4
at Auburn	2/22/20																	
at Arkansas	2/26/20																	
Florida	2/29/20																	
at Kentucky	3/3/20																	
Auburn	3/7/20																	
SEC Tournament																		

## PRODUCTION TRACKER

	Last Season	This Season	Career
Scored 5+ Points	3	8	12
Scored 10+ Points	-	2	2
Had Multiple Assists	3	7	10
Led the Vols in Assists	-	3	3
Had Multiple Steals	-	1	1
Had 3+ Steals	-	1	1
Led the Vols in Steals	1	1	3
Had Multiple Blocks	-	3	3
Made Multiple 3-Pointers	2	5	8
Had a Positive Assist/TO Ratio	5	9	16
Had Multiple Dunks	-	-	-



	GP-GS	Min	Avg	FG-A	Pct	3FG-A	Pct	FT-A	Pct	Off-Def-Rebs	Avg	PF-FO	Ast	TO	Blk	Stl	Pts	Avg
2016-17									REDSH	IRT								
2017-18	13-0	66	5.1	6-11	.545	3-6	.500	1-2	.500	3-7-10	0.8	0-0	5	2	2	2	16	1.2
2018-19	26-0	150	5.8	14-29	.483	9-20	.450	2-3	.667	7-12-19	0.7	17-0	8	6	1	2	39	1.5
2019-20	26-2	416	16.0	27-74	.365	17-54	.315	15-17	.882	11-45-56	2.2	40-2	29	15	12	9	86	3.3
TOTAL	65-2	632	9.7	47-114	.412	29-80	.363	18-22	.818	21-64-85	1.3	57-2	42	23	15	13	141	2.2



JR Guard | 6-3 | 183 | Communications Studies Glendale, Md. | Independence Community College (Kan.)



## **SEASON/CAREER BESTS**

#### **POINTS**

- Season -
- Career -

#### **REBOUNDS**

- Season -
- Career -

#### **ASSISTS**

- Season -
- Career -

#### **BLOCKS**

- Season -Career -
- **STEALS**
- Season -Career -

## MINUTES

Season -Career -

## FIELD GOALS MADE

Season -Career -

## **FIELD GOALS ATTEMPTED**

Season -Career -

## 3-PT. FIELD GOALS MADE

Season -

#### Career

## **3-PT. FIELD GOALS ATTEMPTED**

Season -

Career -

#### **FREE THROWS MADE**

Season -Career -

## FREE THROWS ATTEMPTED

Season -

Career -

## @THEMAZE\_

- Joined the program in the fall as a walk-on and practices with the team daily.
- Earned the VOLScholar patch on his jersey after posting a GPA of 3.0 or higher during the Fall semester.
- Dressed for the first time when UT hosted Alabama State (11/20/19).
- Impressed assistant coach Kim English prior to UT's matchup with Vanderbilt (2/18/20), by taking down fellow junior guard Victor Bailey Jr., in a hotly contested game of 1-on-1.
- One of two walk-ons on the team, along with sophomore forward Brock Jancek.
- Graduated from Independence Community College in Independence, Kansas, in May 2019 with an associate's degree in Liberal Studies.
- During his two seasons with the Pirates, he appeared in 51 games.
- Graduated from DuVal High School in Lanham, Maryland, in 2016.
- His older brother, Bobby Maze, lettered for the Vols for two seasons from 2008-10 and was the starting point guard on UT's 2010 Elite Eight team.

OPPONENT	DATE	St	MIN	FG-FGA	PCT	3FG-FGA	PCT	FT-FTA	PCT	OFF D	EF TOT	PF	Α	T/O	BLK	STL	PTS
UNC Asheville	11/5/19																
Murray State	11/12/19																
vs. Washington	11/16/19																
Alabama State	11/20/19							DNP									
Chattanooga	11/25/19							DNP									
vs. Florida State	11/29/19							DNP									
vs. VCU	11/30/19							DNP									
Florida A&M	12/4/19							DNP									
Memphis	12/14/19							DNP									
at Cincinnati	12/18/19							DNP									
Jacksonville State	12/21/19							DNP									
Wisconsin	12/28/19							DNP									
LSU	1/4/20							DNP									
at Missouri	1/7/20							DNP									
South Carolina	1/11/20							DNP									
at Georgia	1/15/20							DNP									
at Vanderbilt	1/18/20							DNP									
Ole Miss	1/21/20							DNP									
at Kansas	1/25/20							DNP									
Texas A&M	1/28/20							DNP									
at Mississippi St.	2/1/20							DNP									
at Alabama	2/4/20							DNP									
Kentucky	2/8/20							DNP									
Arkansas	2/11/20							DNP									
at South Carolina	2/15/20							DNP									
Vanderbilt	2/18/20							DNP									
at Auburn	2/22/20																
at Arkansas	2/26/20																
Florida	2/29/20																
at Kentucky	3/3/20																
Auburn	3/7/20																
SEC Tournament																	



## **CAREER STATS**


GP-GS Min Avg FG-A Pct 3FG-A Pct FT-A Pct Off-Def-Rebs Avg PF-FO Ast TO Blk Stl Pts Avg

2019-20

TOTAL

## **OLIVIER NKAMHOUA**

FR Forward | 6-8 | 224 | Business Management Helsinki, Finland | Bishop Walsh School



#### **POINTS**

Season 11 vs. Florida A&M (12/4/19)

Career Same

#### **REBOUNDS**

Season 13 vs. Florida A&M (12/4/19)

Career Same

#### **ASSISTS**

Season 2 vs. Arkansas (2/11/20)

Career Same

#### **BLOCKS**

Season 3 vs. Texas A&M (1/28/20)

Career Same

Season 1 (3x), last vs. Cincinnati (12/18/19)

Career Same

#### **MINUTES**

Season 23 vs. Florida A&M (12/4/19)

Career Same

#### **FIELD GOALS MADE**

Season 5 vs. Florida A&M (12/4/19)

Career Same

### **FIELD GOALS ATTEMPTED**

Season 9 vs. Florida A&M (12/4/19)

Career Same

#### **3-PT. FIELD GOALS MADE**

Season 1 vs. Chattanooga (11/25/19)

Career Same

## **3-PT. FIELD GOALS ATTEMPTED**

Season 2 vs. Chattanooga (11/25/19)

Career Same

#### **FREE THROWS MADE**

Season 6 vs. Arkansas (2/11/20)

Career Same

### **FREE THROWS ATTEMPTED**

Season 8 vs. Arkansas (2/11/20)

Career Same

## @OLIVIER\_RN

Name pronounced: OH-liv-ee-AY KAHM-wuh

- True freshman has appeared in all 26 games for the Vols, scoring in 19 contests and averaging 12.5 minutes.
- In limited action in a reserve role, he is shooting .722 (13-of-18) during SEC play
- Scored 10 points off the bench in UT's home victory over Arkansas (2/11/20).
- Went 3-for-3 from the field in UT's win over Ole Miss (1/21/20) and knocked down all four of his free-throw attempts, finishing with 10 points and four rebounds in 19 minutes.
- Scored four points and grabbed four rebounds in 13 minutes off the bench at Vanderbilt (1/18/20).
- Had 10 rebounds against Wisconsin (12/28/19); the second time he's posted double-digit boards.
- Put together his best performance of the season in UT's win over Florida A&M (12/4/19), recording his first career double-double with 11 points and 13 rebounds, while adding two blocks and a steal.
- Shot an efficient 4-of-8 from the field, netting a season-high-tying eight points, while also pulling down five rebounds in Tennessee's win over Alabama State (11/20/19).
- Played 15 solid minutes off the bench, tallying seven points, while pulling in seven rebounds in his collegiate debut against UNC Asheville (11/5/19).

SHIMIN EGLEGA DET REGLEGA DET ETLETA DET DEE NOT DE A T/O DIV STI DES

## 2019-20 GAME-BY-GAME STATS

ODDONENT

OPPONENT	DATE	St	MIN	FG-FGA	PCT	3FG-FGA	PCT	FT-FTA	PCT	OFF	DEF	TOT	PF	Α	T/O	BLK	STL	PTS
UNC Asheville	11/5/19	-	15	3-7	.428	0-0	.000	1-2	.500	4	3	7	3	0	1	1	0	7
Murray State	11/12/19	-	19	3-5	.600	0-0	.000	2-4	.500	3	4	7	3	0	1	0	0	8
vs. Washington	11/16/19	-	16	1-2	.500	0-0	.000	1-2	.500	0	0	0	3	0	1	2	1	3
Alabama State	11/20/19	-	19	4-8	.500	0-0	.000	0-0	.000	1	4	5	4	1	0	1	0	8
Chattanooga	11/25/19	-	15	2-4	.500	1-2	.000	0-0	.000	1	2	3	0	0	1	0	0	5
vs. Florida State	11/29/19	-	8	0-0	.000	0-0	.000	0-0	.000	1	2	3	2	0	2	0	0	0
vs. VCU	11/30/19	-	14	2-4	.500	0-0	.000	0-0	.000	1	0	1	0	0	1	0	0	4
Florida A&M	12/4/19	-	23	<b>5</b> -9	.556	0-0	.000	1-2	.500	7	6	13	3	0	3	2	1	11
Memphis	12/14/19	-	12	1-4	.250	0-2	.000	0-0	.000	1	4	5	3	1	1	0	0	2
at Cincinnati	12/18/19	-	10	1-1	1.000	0-0	.000	0-0	.000	1	1	2	1	0	1	0	1	2
Jacksonville State	12/21/19	-	16	2-4	.500	0-0	.000	0-0	.000	1	2	3	1	0	0	0	0	4
Wisconsin	12/28/19	-	21	2-4	.500	0-0	.000	1-4	.250	3	7	10	2	1	2	0	0	5
LSU	1/4/20	-	10	2-3	.667	0-0	.000	0-0	.000	0	0	0	3	1	3	0	0	4
at Missouri	1/7/20	-	7	0-0	.000	0-0	.000	0-0	.000	0	0	0	2	1	2	1	0	0
South Carolina	1/11/20	-	13	1-2	.500	0-0	.000	0-1	.000	1	1	2	1	0	0	0	0	2
at Georgia	1/15/20	-	13	2-3	.667	0-0	.000	0-0	.000	2	1	3	1	0	3	1	0	4
at Vanderbilt	1/18/20	-	13	2-2	1.000	0-0	.000	0-0	.000	2	2	4	2	0	2	0	0	4
Ole Miss	1/21/20	-	19	3-3	1.000	0-0	.000	4-4	1.000	0	4	4	1	1	1	2	0	10
at Kansas	1/25/20	-	9	0-0	.000	0-0	.000	0-0	.000	0	0	0	2	1	3	1	0	0
Texas A&M	1/28/20	-	8	0-0	.000	0-0	.000	0-0	.000	0	2	2	2	0	0	3	0	0
at Mississippi St.	2/1/20	-	4	1-1	1.000	0-0	.000	0-0	.000	0	0	0	2	0	0	0	0	2
at Alabama	2/4/20	-	2	0-0	.000	0-0	.000	0-0	.000	0	0	0	0	0	0	0	0	0
Kentucky	2/8/20	-	5	0-0	.000	0-0	.000	0-0	.000	0	2	2	0	0	0	0	0	0
Arkansas	2/11/20	-	19	2-2	1.000	0-0	.000	6-8	.750	3	3	6	4	2	1	1	0	10
at South Carolina	2/15/20	-	9	0-1	.000	0-1	.000	0-0	.000	0	2	2	1	0	0	0	0	0
Vanderbilt	2/18/20	-	6	0-1	.000	0-0	.000	1-2	.500	0	2	2	0	0	0	0	0	1
at Auburn	2/22/20																	
at Arkansas	2/26/20																	
Florida	2/29/20																	
at Kentucky	3/3/20																	
Auburn	3/7/20																	
SEC Tournament																		

## PRODUCTION TRACKER

	This Season
Scored 5+ Points	8
Scored 10+ Points	3
Led the Vols in Scoring	-
Had 5+ Rebounds	7
Had 10+ Rebounds	2
Led the Vols in Rebounding	2
Had a Double-Double	1
Had Multiple Steals	-
Had Multiple Blocks	4
Had Multiple Dunks	1



	GP-GS	Min	Avg	FG-A	Pct	3FG-A	Pct	FT-A	Pct	Off-Def-Rebs	Avg	PF-FO	Ast	TO	Blk	Stl	Pts	Avg
2019-20	26-0	325	12.5	39-70	.557	1-5	.200	17-29	.586	32-54-86	3.3	46-0	9	29	15	3	96	3.7
TOTAL	26-0	325	12.5	39-70	.557	1-5	.200	17-29	.586	32-54-86	3.3	46-0	9	29	15	3	96	3.7

# **3 DREW PEMBER**

**FR** Forward | 6-9 | 207 | Recreation and Sport Management Knoxville, Tenn. | Bearden High School



## **SEASON/CAREER BESTS**

#### **POINTS**

Season 8 vs. Alabama State (11/20/19

Career Same

#### **REBOUNDS**

Season 5 vs. Alabama State (11/20/19) Career Same

Curcer Sur

#### **ASSISTS**

Season 1(5x), last at Mississippi State (2/1/20)

Career Same

#### **BLOCKS**

Season 2 vs. Alabama State (11/20/19)

Career Same

#### **STEALS**

Season 1 vs. Chattanooga (11/25/19)

Career Same

#### **MINUTES**

Season 15 vs. Florida A&M (12/4/19)

Career Same

### FIELD GOALS MADE

Season 1 (8x), last at Alabama (2/4/20)

Career Same

### **FIELD GOALS ATTEMPTED**

Season 4 (2x) at Alabama (2/4/20)

Career Same

#### **3-PT. FIELD GOALS MADE**

Season 1 (3x), last at Georgia (1/15/20)

Career Same

## **3-PT. FIELD GOALS ATTEMPTED**

Season 3 at Alabama (2/4/20)

Career Same

#### **FREE THROWS MADE**

Season 6 vs. Alabama State (11/20/19)

Career Same

### **FREE THROWS ATTEMPTED**

Season 10 vs. Alabama State (11/20/19)

Career Same

## @DREWPEMBER7

- Earned the VOLScholar patch on his jersey after posting a GPA of 3.0 or higher during the Fall semester.
- Provided a spark for the Vols in nine minutes off the bench during the win at Alabama (2/4/20).
- Came up big for UT in its home win over South Carolina (1/11/20), scoring five points in 10 important minutes off the bench.
- Made his first career 3-pointer when the Vols hosted Wisconsin (12/28/19).
- Made an instant impact off the bench in UT's game against #13 Memphis (12/14/19), finishing with four points, four rebounds and an assist.
- Played a season-high 15 minutes off the bench in UT's win over Florida A&M (12/4/19), recording three rebounds and an assist.
- Saw his first significant action of the season in UT's win over Alabama State (11/20/19), scoring eight points, pulling down five rebounds, sending back two blocks and dishing off his first career assist.
- Made his collegiate debut in Tennessee's 82-63 win over Murray State (11/12/19).

## 2019-20 GAME-BY-GAME STATS

OPPONENT	DATE	St	MIN	FG-FGA	PCT	3FG-FGA	PCT	FT-FTA	PCT	OFF	DEF	TOT	PF	Α	T/O	BLK	STL	PTS
UNC Asheville	11/5/19							INJ										
Murray State	11/12/19	-	2	0-0	.000	0-0	.000	0-0	.000	1	0	1	1	0	0	0	0	0
vs. Washington	11/16/19							DNP										
Alabama State	11/20/19	-	8	1-2	.500	0-1	.000	6-10	.600	2	3	5	1	1	0	2	0	8
Chattanooga	11/25/19	-	10	0-0	.000	0-0	.000	0-0	.000	1	1	2	0	0	0	0	1	0
vs. Florida State	11/29/19	-	6	0-1	.000	0-1	.000	0-0	.000	0	1	1	2	0	0	0	0	0
vs. VCU	11/30/19							DNP										
Florida A&M	12/4/19	-	15	0-1	.000	0-1	.000	0-0	.000	1	2	3	0	1	0	0	0	0
Memphis	12/14/19	-	13	1-4	.250	0-2	.000	2-2	1.000	2	2	4	0	1	0	0	0	4
at Cincinnati	12/18/19	-	4	1-2	.500	0-0	.000	0-0	.000	1	0	1	0	0	1	0	0	2
Jacksonville State	12/21/19	-	4	0-2	.000	0-1	.000	0-0	.000	0	0	0	1	0	0	0	0	0
Wisconsin	12/28/19	-	9	1-2	.500	1-2	.500	0-0	.000	0	0	0	1	0	2	0	0	3
LSU	1/4/20							DNP										
at Missouri	1/7/20	-	2	0-0	.000	0-0	.000	0-0	.000	0	0	0	2	0	0	0	0	0
South Carolina	1/11/20	-	10	1-2	.500	1-1	1.000	2-2	1.000	0	2	2	2	0	0	0	0	5
at Georgia	1/15/20	-	6	1-2	.500	1-2	.500	0-0	.000	0	0	0	1	0	1	0	0	3
at Vanderbilt	1/18/20	-	1	0-0	.000	0-0	.000	0-0	.000	0	0	0	2	0	0	0	0	0
Ole Miss	1/21/20	-	2	0-0	.000	0-0	.000	0-0	.000	0	0	0	0	1	0	0	0	0
at Kansas	1/25/20	-	1	0-0	.000	0-0	.000	0-0	.000	0	0	0	0	0	0	0	0	0
Texas A&M	1/28/20							DNP										
at Mississippi St.	2/1/20	-	9	1-1	1.000	0-0	.000	0-0	.000	1	0	1	0	1	0	0	0	2
at Alabama	2/4/20	-	9	1-4	.250	0-3	.000	0-0	.000	1	1	2	0	0	1	0	0	2
Kentucky	2/8/20	-	3	0-1	.000	0-1	.000	0-0	.000	0	0	0	0	0	0	0	0	0
Arkansas	2/11/20	-	2	0-0	.000	0-0	.000	0-0	.000	0	0	0	0	0	0	0	0	0
at South Carolina	2/15/20	-	5	0-0	.000	0-0	.000	0-0	.000	0	0	0	1	0	0	0	0	0
Vanderbilt	2/18/20	-	0+	0-0	.000	0-0	.000	0-0	.000	0	0	0	0	0	0	0	0	0
at Auburn	2/22/20																	
at Arkansas	2/26/20																	
Florida	2/29/20																	
at Kentucky	3/3/20																	
Auburn	3/7/20																	
SEC Tournament																		

## PRODUCTION TRACKER

	This Season
Scored 5+ Points	2
Scored 10+ Points	-
Had 3+ Assists	-
Had 5+ Rebounds	1
Had Multiple Steals	-
Had 3+ Steals	-
Led the Vols in Steals	-
Made Multiple 3-Pointers	-
Had a Positive Assist/TO Ratio	5
Had Multiple Dunks	-



	GP-GS	Min	Avg	FG-A	Pct	3FG-A	Pct	FT-A	Pct	Off-Def-Rebs	Avg	PF-FO	Ast	то	Blk	Stl	Pts	Avg
2019-20	21-0	121	5.8	8-24	.333	3-15	.200	10-14	.714	10-12-22	1.0	14-0	5	5	2	1	29	1.4
ΤΟΤΔΙ	21-0	121	5.8	8-24	777	7-15	200	10-14	714	10-12-22	10	14-0	5	5	2	1	20	1.4

# **34 UROŠ PLAVŠIĆ**

**RS-FR** Forward | 7-0 | 240 | Recreation and Sport Management Ivanjica, Serbia | Arizona State University



## **SEASON/CAREER BESTS**

#### **POINTS**

Season 16 at Mississippi State (2/1/20)

Career Same

#### **REBOUNDS**

Season 3 (3x), last at Alabama (2/4/20) Career Same

#### **ASSISTS**

Season 2 at Mississippi State (2/1/20)

Career Same

#### **BLOCKS**

Season -Career -

#### STEALS

Season 1(2x), last at Alabama (2/4/20)

Career Same

## **MINUTES**

Season 26 at Mississippi State (2/1/20)

Career Same

### **FIELD GOALS MADE**

Season 6 at Mississippi State (2/1/20)

Career Same

## FIELD GOALS ATTEMPTED

Season 12 at Mississippi State (2/1/20)

Career Same

#### **3-PT. FIELD GOALS MADE**

Season -

Career -

## **3-PT. FIELD GOALS ATTEMPTED**

Season -

Career -

#### **FREE THROWS MADE**

Season 4 at Mississippi State (2/1/20)

Career Same

### **FREE THROWS ATTEMPTED**

Season 6 at Mississippi State (2/1/20)

Career Same

## **CAREER STATS**

## **@**UROSP34

Name pronounced: Ü-rōsh PLÄV-shich

- Arizona State transfer was inactive for UT's first 15 games, as his NCAA waiver for immediate eligibility was denied.
- Was finally ruled eligible by the NCAA's Committee for Legislative Relief on Jan. 14.
- Earned his first career start against Mississippi State (2/1/20), totaling season-highs in points (16), minutes played (26) and field goals made (6), while finishing 4-of-6 from the foul line and pulling in three rebounds.
- Tallied four points in 11 minutes of action in his home debut against Ole Miss (1/21/20).
- Scored four points and tallied his first career steal in 10 minutes off the bench at Vanderbilt (1/18/20).
- Played 17 minutes off the bench in his collegiate debut at Georgia (1/15/20), totaling five points and three rebounds.
- Graduated from Hamilton Heights Christian Academy in Chattanooga before redshirting last season at ASU.
- Just the sixth 7-footer in program history and the first since Steve Hamer (1992-96).
- Earned the VOLScholar patch on his jersey after posting a GPA of 3.0 or higher during the Fall semester.
- Has competed against fellow Serbian and NBA All-Star Nikola Jokić, as well as Croatian NBA center Ivica Zubac.
- One of four international players on the roster, joining Yves Pons (France), Olivier Nkamhoua (Finland) and Santiago Vescovi (Uruguay).

## 2019-20 GAME-BY-GAME STATS

OPPONENT	DATE	St	MIN	FG-FGA	PCT	3FG-FGA	PCT	FT-FTA	PCT	OFF	DEF	TOT	PF	Α	T/O	BLK	STL	PTS
UNC Asheville	11/5/19							INACTIV	E									
Murray State	11/12/19							INACTIV	E									
vs. Washington	11/16/19							INACTIV	E									
Alabama State	11/20/19							INACTIV	E									
Chattanooga	11/25/19							INACTIV	E									
vs. Florida State	11/29/19							INACTIV	E									
vs. VCU	11/30/19							INACTIV	E									
Florida A&M	12/4/19							INACTIV	E									
Memphis	12/14/19							INACTIV	E									
at Cincinnati	12/18/19							INACTIV	E									
Jacksonville State	12/21/19							INACTIV	E									
Wisconsin	12/28/19							INACTIV	E									
LSU	1/4/20							INACTIV	E									
at Missouri	1/7/20							INACTIV	E									
South Carolina	1/11/20							INACTIV	E									
at Georgia	1/15/20	-	17	2-6	.333	0-0	.000	1-3	.333	1	2	3	2	0	1	0	0	5
at Vanderbilt	1/18/20	-	10	2-3	.667	0-0	.000	0-0	.000	1	0	1	3	0	1	0	1	4
Ole Miss	1/21/20	-	11	2-3	.667	0-0	.000	0-0	.000	0	0	0	1	0	1	0	0	4
at Kansas	1/25/20	-	4	0-0	.000	0-0	.000	0-0	.000	0	0	0	1	0	0	0	0	0
Texas A&M	1/28/20	-	2	0-0	.000	0-0	.000	0-0	.000	0	0	0	1	0	0	0	0	0
at Mississippi St.	2/1/20	f	26	6-12	.500	0-0	.000	4-6	.667	2	1	3	3	2	0	0	0	16
at Alabama	2/4/20	f	9	1-5	.200	0-0	.000	1-2	.500	2	1	3	4	0	0	0	1	3
Kentucky	2/8/20	f	11	1-3	.333	0-0	.000	0-0	.000	1	0	1	3	0	1	0	0	2
Arkansas	2/11/20	-	4	0-2	.000	0-0	.000	0-0	.000	0	1	1	0	0	0	0	0	0
at South Carolina	2/15/20	-	2	0-0	.000	0-0	.000	0-0	.000	0	0	0	2	0	3	0	0	0
Vanderbilt	2/18/20	-	4	0-2	.000	0-0	.000	0-0	.000	0	1	1	0	0	0	0	0	0
at Auburn	2/22/20																	
at Arkansas	2/26/20																	
Florida	2/29/20																	
at Kentucky	3/3/20																	
Auburn	3/7/20																	
SEC Tournament																		

## PRODUCTION TRACKER

	This Season
Scored 5+ Points	2
Scored 10+ Points	1
Led the Vols in Scoring	1
Had 10+ Rebounds	-
Led the Vols in Rebounding	-
Had a Double-Double	-
Had 3+ Blocks	-
Led the Vols in Blocks	-
Made Multiple 3-Pointers	-
Had a Positive Assist/TO Ratio	1
Had Multiple Dunks	-



	GP-GS	Min	Avg	FG-A	Pct	3FG-A	Pct	FT-A	Pct	Off-Def-Rebs	Avg	PF-FO	Ast	то	Blk	Stl	Pts	Avg
2019-20	11-3	100	9.1	14-36	.389	0-0	.000	6-11	.545	7-6-13	1.2	20-0	2	7	0	2	34	3.1
TOTAL	11-3	100	9.1	14-36	.389	0-0	.000	6-11	.545	7-6-13	1.2	20-0	2	7	0	2	34	3.1

JR Guard/Forward | 6-6 | 215 | Recreation and Sport Management Fuveau, France | INSEP Academy



## **SEASON/CAREER BESTS**

#### **POINTS**

Season 24 at Kansas (1/25/20)

Career Same

#### **REBOUNDS**

Season 14 at Alabama (2/4/20)

Career Same

#### **ASSISTS**

Season 3 (3x), last vs Kentucky (2/8/20)

Career 4 vs. Samford (12/19/18)

#### **BLOCKS**

Season 6 vs. Jacksonville State (12/21/19)

Career Same

#### **STEALS**

Season 2 (3x), last vs. Vanderbilt (2/18/20) Career 2 (4x), last vs. Vanderbilt (2/18/20)

Season 40 vs. VCU (11/30/19)

Career Same

### **FIELD GOALS MADE**

Season 8 (2x), last at Kansas (1/25/20) Career 8 (2x), last at Kansas (1/25/20)

## **FIELD GOALS ATTEMPTED**

Season 14 at Kansas (1/25/20)

Career Same

#### **3-PT. FIELD GOALS MADE**

Season 3 (2x), last vs. LSU (1/4/20) Career 3 (2x), last vs. LSU (1/4/20)

#### **3-PT. FIELD GOALS ATTEMPTED**

Season 6 vs. Florida State (11/29/19)

Career Same

#### **FREE THROWS MADE**

Season 6 (2x), last at Kansas (1/25/20) Career 6 (2x), last at Kansas (1/25/20)

### **FREE THROWS ATTEMPTED**

Season 8 vs. Florida A&M (12/4/19)

Career Same

## @AIRPONS

#### Name Pronounced: EEV PAHNS

- Has scored 10+ points 16 times this season after doing so only once in his first two years combined.
- Has become a true scoring threat as a junior, ranking fourth on the team with 11.1 ppg.
- Leads the SEC and ranks 20th in Division I with 2.5 blocks per game; leads the SEC with 2.7 bpg in league play.
- Needs just eight blocks to break UT's single-season blocks record (has blocked a shot in every game this season).
- · Has blocked three or more shots on 15 different occasions and has blocked four or more shots five times.
- Scored 13 points at South Carolina (2/15/20) and also blocked three shots.
- Recorded his second career double-double at Alabama (2/4/20) with 14 points and a career-high 14 rebounds; eight of his rebounds came on the offensive glass, marking a new Tennessee Barnes-era high.
- Scored a career-high 24 points at #3 Kansas (1/25/20), knocking down a career-high-tying eight field goals, and was an efficient 6-of-7 from the foul line.
- Scored 18 points, knocking down a career-high-tying three 3-pointers, and blocked three shots in UT's SEC opener against LSU (1/4/20).
- Blocked a program-record-tying six shots in UT's win over Jacksonville State (12/21/19).

## 2019-20 GAME-BY-GAME STATS

OPPONENT	DATE	St	MIN	FG-FGA	PCT	3FG-FGA	PCT	FT-FTA	PCT	OFF	DEF	TOT	PF	Α	T/O	BLK	STL	PTS
UNC Asheville	11/5/19	f	29	6-8	.750	1-2	.500	2-3	.666	5	2	7	1	2	0	3	1	15
Murray State	11/12/19	f	38	<b>8</b> -10	.800	<b>3</b> -4	.750	0-0	.000	1	3	4	1	1	2	4	0	19
vs. Washington	11/16/19	f	34	7-13	.538	1-2	.500	0-0	.000	1	2	3	3	0	1	1	0	15
Alabama State	11/20/19	f	30	3-5	.600	1-2	.500	4-4	1.000	1	4	5	1	1	2	3	0	11
Chattanooga	11/25/19	f	31	1-5	.200	0-2	.000	3-4	.750	2	2	4	2	2	3	3	1	5
vs. Florida State	11/29/19	f	38	4-8	.500	2-6	.333	3-4	.750	1	9	10	2	0	1	3	0	13
vs. VCU	11/30/19	f	40	3-11	.273	1-5	.200	2-2	1.000	0	4	4	3	1	0	1	0	9
Florida A&M	12/4/19	f	27	4-7	.571	0-2	.000	6-8	.750	2	5	7	2	0	1	1	2	14
Memphis	12/14/19	f	25	3-10	.300	0-3	.000	0-1	.000	2	3	5	3	0	0	1	0	6
at Cincinnati	12/18/19	f	34	5-9	.556	1-3	.333	0-0	.000	1	3	4	4	0	1	1	0	11
Jacksonville State	12/21/19	f	33	5-9	.556	1-2	.500	0-0	.000	0	9	9	2	1	0	6	1	11
Wisconsin	12/28/19	f	27	2-4	.500	1-2	.500	0-3	.000	2	1	3	4	0	3	1	1	5
LSU	1/4/20	f	34	7-12	.583	<b>3</b> -5	.600	1-3	.333	1	2	3	3	1	1	3	0	18
at Missouri	1/7/20	f	35	5-9	.556	1-3	.333	0-1	.000	0	2	2	4	2	3	3	1	11
South Carolina	1/11/20	f	30	0-7	.000	0-5	.000	4-6	.667	3	4	7	3	2	3	5	0	4
at Georgia	1/15/20	f	36	4-13	.308	0-5	.000	0-0	.000	2	6	8	1	1	1	2	0	8
at Vanderbilt	1/18/20	f	36	5-7	.714	0-0	.000	2-2	1.000	1	0	1	4	3	2	4	0	12
Ole Miss	1/21/20	f	26	2-7	.286	0-0	.000	2-2	1.000	1	2	3	3	1	1	3	0	6
at Kansas	1/25/20	f	37	<b>8</b> -14	.571	2-4	.500	<b>6</b> -7	.857	2	5	7	4	1	0	3	0	24
Texas A&M	1/28/20	f	36	4-8	.500	2-4	.500	0-0	.000	0	3	3	0	3	1	2	0	10
at Mississippi St.	2/1/20	g	31	2-6	.333	2-4	.500	0-0	.000	1	2	3	3	1	1	1	0	6
at Alabama	2/4/20	g	39	5-8	.625	1-2	.500	3-7	.429	8	6	14	1	0	5	3	0	14
Kentucky	2/8/20	g	39	4-11	.364	1-5	.200	0-0	.000	1	0	1	4	3	1	4	2	9
Arkansas	2/11/20	f	31	5-8	.625	1-1	1.000	1-1	1.000	1	3	4	3	1	1	1	0	12
at South Carolina	2/15/20	f	29	6-10	.600	0-1	.000	1-2	.500	3	4	7	3	0	2	3	0	13
Vanderbilt	2/18/20	f	38	4-8	.500	0-2	.000	0-0	.000	2	4	6	1	0	3	1	2	8
at Auburn	2/22/20																	
at Arkansas	2/26/20																	
Florida	2/29/20																	
at Kentucky	3/3/20																	
Auburn	3/7/20																	
SEC Tournament																		

## PRODUCTION TRACKER

	Last Season	inis Season	Career
Scored 10+ Points	1	16	17
Scored 15+ Points	-	5	5
Had 5+ Rebounds	5	11	16
Had Multiple Blocks	3	17	20
Led the Vols in Blocks	2	20	22
Made Multiple 3-Pointers	1	6	7
Had Multiple Steals	1	3	4
Led the Vols in Steals	1	3	6
Had a Positive Assist/TO Ratio	6	7	16
Had Multiple Dunks	4	7	12



	GP-GS	Min	Avg	FG-A	Pct	3FG-A	Pct	FT-A	Pct	Off-Def-Rebs	Avg	PF-FO	Ast	TO	Blk	Stl	Pts	Avg
2017-18	24-0	124	5.2	7-14	.500	2-3	.667	1-2	.500	4-11-15	0.6	17-0	5	5	2	3	17	0.7
2018-19	35-13	411	11.7	32-62	.516	7-25	.280	6-15	.400	17-45-62	1.8	42-0	17	22	15	9	77	2.2
2019-20	26-26	863	33.2	112-227	.493	25-76	.329	40-60	.667	43-89-132	5.1	65-0	27	40	66	11	289	11.1
TOTAL	85-39	1398	16.4	151-303	.498	34-104	.327	47-77	.610	64-145-209	2.5	124-0	49	67	83	23	383	4.5

# **1 LAMONTÉ TURNER**

SR Guard | 6-2 | 187 | Graduate-Level Courses (A.L.E.C. Program) Florence, Alabama | IMG Academy (Fla.)





#### **POINTS**

Season 20 vs. Florida State (11/29/19) Career 25 (2x), last at South Carolina (1/20/18)

Season 7 vs. Washington (11/16/19) Career 9 vs. North Carolina (12/17/17))

Season 14 vs. Murray State (11/12/19) Career 14 vs. Murray State (11/12/19)

#### **BLOCKS**

Season 1 (2x), last vs. Washington (11/16/19) Career 1 (12x), last vs. Washington (11/16/19)

#### **STEALS**

Season 3 (2x), last vs. Florida A&M (12/4/19) Career 4 (2x), last Mississippi State (3/15/19)

Season 39 (2x) vs. Washington (11/16/19) Career 41 (2x), last vs. Purdue (3/28/19)

### FIELD GOALS MADE

Season 7 vs. UNC Asheville (11/5/19) Career 8 (4x), last at Ole Miss (2/27/19)

#### **FIELD GOALS ATTEMPTED**

Season 17 vs. UNC Asheville (11/5/19) Career Same

### **3-PT. FIELD GOALS MADE**

Season 3 vs. Chattanooga (11/25/19) Career 7 vs. Presbyterian (12/6/16)

### **3-PT. FIELD GOALS ATTEMPTED**

Season 8 (2x) vs. Chattanooga (11/25/19) Career 11 vs. Presbyterian (12/6/16)

#### **FREE THROWS MADE**

Season 11 vs. Florida State (11/29/19) Career 13 vs. Auburn (1/2/18)

#### **FREE THROWS ATTEMPTED**

Season 14 (2x), last vs. VCU (11/30/19) Career 14 (2x), last vs. VCU (11/30/19)

## @LTURN1

#### First name pronounced: luh-MAHN-tay

- Graduated in May 2019 (Communication Studies) and is taking graduate-level courses this year.
- Announced following UT's win over Jacksonville State (12/21/19) that he will miss the rest of the season due to thoracic outlet syndrome, thus ending his Tennessee career; he had surgery on Dec. 30.
- Is one of only five Vols ever to total 1,000 points, 300 rebounds and 300 assists.
- At the time he shut it down, his 7.1 assists per game ranked second in the SEC and 11th in Division I.
- Recorded at least one steal in each of the 11 games in which he appeared, tallying multiple steals seven times.
- Preseason Bob Cousy Award candidate finished his career with 347 assists (12th-most in program history).
- His 171 career 3-pointers are tied for 11th-most in program history.
- Drained a game-winning, buzzer-beating 3-pointer to lift Tennessee past 20th-ranked VCU (11/30/19).
- Scored 13 points in UT's win over Alabama State (11/20/19), becoming the 52nd member of UT's 1,000-point club.
- Tallied his first and only career double-double in UT's win over Chattanooga (11/25/19), pouring in 17 points, while dishing off 12 assists with just a single turnover.
- Dished out a career-high 14 assists, with no turnovers, in UT's victory over Murray State (11/12/19).

## 2019-20 GAME-BY-GAME STATS

OPPONENT	DATE	St	MIN	FG-FGA	PCT	3FG-FGA	PCT	FT-FTA	PCT	OFF	DEF	TOT	PF	Α	T/O	BLK	STL	PTS
UNC Asheville	11/5/19	g	36	7-17	.412	2-8	.250	1-5	.200	0	2	2	3	6	5	0	2	17
Murray State	11/12/19	g	39	2-12	.166	0-3	.000	1-2	.500	2	3	5	1	14	0	1	2	5
vs. Washington	11/16/19	g	39	3-12	.250	1-5	.200	9-11	.818	1	6	7	2	8	6	1	2	16
Alabama State	11/20/19	g	27	5-13	.385	1-4	.250	2-3	.667	1	2	3	1	6	3	0	2	13
Chattanooga	11/25/19	g	36	4-16	.250	3-8	.375	6-8	.750	1	2	3	1	12	1	0	1	17
vs. Florida State	11/29/19	g	36	4-14	.286	1-4	.250	11-14	.786	0	3	3	2	2	8	0	1	20
vs. VCU	11/30/19	g	36	5-14	.357	2-5	.400	0-0	.000	0	5	5	3	7	5	0	3	12
Florida A&M	12/4/19	g	21	2-6	.333	1-4	.250	5-6	.833	0	2	2	1	6	2	0	3	10
Memphis	12/14/19	g	39	1-11	.090	0-5	.000	3-4	.750	1	4	5	2	3	3	0	2	5
at Cincinnati	12/18/19	g	28	3-8	.375	0-1	.000	6-6	1.000	0	1	1	2	3	4	0	1	12
Jacksonville State	12/21/19	g	32	4-6	.667	0-0	.000	0-0	.000	1	2	3	3	11	5	0	1	8
Wisconsin	12/28/19							INACTIV	Æ									
LSU	1/4/20							INACTIV	Æ									
at Missouri	1/7/20							INACTIV	Æ									
South Carolina	1/11/20							INACTIV	Æ									
at Georgia	1/15/20							INACTIV	Æ									
at Vanderbilt	1/18/20							INACTIV	Æ									
Ole Miss	1/21/20							INACTIV	Æ									
at Kansas	1/25/20							INACTIV	Æ									
Texas A&M	1/28/20							INACTIV	Æ									
at Mississippi St.	2/1/20							INACTIV	Æ									
at Alabama	2/4/20							INACTIV	Æ									
Kentucky	2/8/20							INACTIV	Æ									
Arkansas	2/11/20							INACTIV	Æ									
at South Carolina	2/15/20							INACTIV	Æ									
Vanderbilt	2/18/20							INACTIV	Æ									
at Auburn	2/22/20																	
at Arkansas	2/26/20																	
Florida	2/29/20																	
at Kentucky	3/3/20																	
Auburn	3/7/20																	
SEC Tournament																		

## PRODUCTION TRACKER

Last Season	This Season	Career
7	4	25
3	1	9
3	3	19
9	7	24
7	9	31
10	7	25
3	2	8
10	5	28
16	3	49
1	-	9
21	6	63
	7 3 3 9 7 10 3 10 16	3 3 9 7 7 9 10 7 3 2 10 5 16 3



	(	GP-GS	Min	Avg	FG-A	Pct	3FG-A	Pct	FT-A	Pct	Off-Def-Rebs	Avg	PF-FO	Ast	TO	Blk	Stl	Pts	Avg
201	5-16								REDSHIR	Γ									
201	6-17 3	32-6	663	20.7	76-214	.355	41-125	.328	70-91	.769	10-71-81	2.5	67-0	86	55	6	19	263	8.2
201	7-18 3	35-0	885	25.3	118-296	.399	70-177	.395	75-85	.882	19-92-111	3.2	70-2	78	43	2	24	381	10.9
201	8-19 2	28-19	867	31.0	109-258	.422	49-153	.320	40-51	.784	9-68-77	2.8	70-1	105	42	3	35	307	11.0
201	9-20 1	11-11	369	33.5	40-129	.310	11-47	.234	44-59	.746	7-32-39	3.5	21-0	78	42	2	20	135	12.3
TO	ΓAL 1	106-36	2784	26.3	343-897	7 .382	171-502	.341	229-286	.801	45-263-308	2.9	228-3	347	182	13	98	1086	10.2

## **25 SANTIAGO VESCOVI**

**FR** Guard | 6-3 | 188 | Business

Montevideo, Uruguay | NBA Global Academy (Canberra, Australia)



## **SEASON/CAREER BESTS**

#### **POINTS**

Season 20 vs. Arkansas (2/11/20)

Career Same

#### **REBOUNDS**

Season 8 at Alabama (2/4/20)

Career Same

#### **ASSISTS**

Season 8 vs. Arkansas (2/11/20)

Career Same

#### **BLOCKS**

Season 1 at Missouri (1/7/20)

Career Same

#### **STEALS**

Season 3 (2x), last at South Carolina (2/15/20)

Career Same

#### **MINUTES**

Season 39 vs Kentucky (2/8/20)

Career Same

#### **FIELD GOALS MADE**

Season 6 (3x), last vs. Arkansas (2/11/20)

Career Same

### **FIELD GOALS ATTEMPTED**

Season 15 at Alabama (2/4/20)

Career Same

#### **3-PT. FIELD GOALS MADE**

Season 6 vs. LSU (1/4/20)

Career Same

## **3-PT. FIELD GOALS ATTEMPTED**

Season 9 (2x), last at Mississippi State (2/1/20)

Career Same

#### **FREE THROWS MADE**

Season 7 vs. South Carolina (1/11/20)

Career Same

### **FREE THROWS ATTEMPTED**

Season 8 vs. South Carolina (1/11/20)

Career Same

## **CAREER STATS**

## Name pronounced: sahn-tee-AH-go vess-CO-vee

• Mid-year enrollee arrived in Knoxville on Dec. 28 and received official NCAA clearence on Jan. 3, one day before the Vols opened SEC play, where he started against LSU (after practicing only four times).

• Ranks sixth in the SEC in 3-point makes, with 30 3-point baskets during league play (2.3 per game).

• Leads the Vols and ranks fifth in the SEC in assists during league play with 4.3 per game.

- Has dished out 5+ assists in six of the Vols' last seven games, averaging 5.4 per game during that stretch.
- In the home win vs. Arkansas (2/11/20), he posted season-highs for points (20) and assists (8).
- Scored a season-high-tying 18 points against Kentucky (2/8/20), connecting on four 3-point attempts.
   At Mississippi State (2/1/20), he poured in 16 points on a season-high-tying six made field goals.
- Against Texas A&M (1/28/20) he dished off a season-high six assists and scored 10 points.
- Tallied nine points, five rebounds, three assists and committed no turnovers at #3 Kansas (1/25/20).
- His six 3-pointers against LSU were the most-ever makes by a Vol in his debut game.
- His 10 made 3-pointers in his first three games as a Vol were the most since the SEC's all-time 3-point king, Chris Lofton, totaled 10 makes in his first three games in 2004-05.

## 2019-20 GAME-BY-GAME STATS

OPPONENT	DATE	St	MIN	FG-FGA	PCT	3FG-FGA	PCT	FT-FTA	PCT	OFF	DEF	TOT	PF	Α	T/O	BLK	STL	PTS
UNC Asheville	11/5/19																	
Murray State	11/12/19																	
vs. Washington	11/16/19																	
Alabama State	11/20/19																	
Chattanooga	11/25/19																	
vs. Florida State	11/29/19																	
vs. VCU	11/30/19																	
Florida A&M	12/4/19																	
Memphis	12/14/19																	
at Cincinnati	12/18/19																	
Jacksonville State	12/21/19																	
Wisconsin	12/28/19																	
LSU	1/4/20	g	32	6-13	.462	6-9	.667	0-0	.000	1	5	6	3	4	9	0	1	18
at Missouri	1/7/20	g	19	3-4	.750	2-3	.667	4-4	1.000	1	3	4	3	2	5	1	1	12
South Carolina	1/11/20	g	22	2-6	.333	2-6	.333	7-8	.875	0	3	3	4	3	7	0	1	13
at Georgia	1/15/20	g	25	3-7	.429	1-4	.250	0-0	.000	1	2	3	1	3	2	0	0	7
at Vanderbilt	1/18/20	g	25	2-6	.333	1-3	.333	0-0	.000	0	4	4	3	2	5	0	0	5
Ole Miss	1/21/20	g	22	1-5	.200	1-5	.200	0-0	.000	1	3	4	3	4	2	0	2	3
at Kansas	1/25/20	g	32	4-9	.444	1-5	.200	0-1	.000	0	5	5	5	3	0	0	1	9
Texas A&M	1/28/20	g	37	2-9	.222	1-6	.167	5-6	.833	0	0	0	3	6	2	0	2	10
at Mississippi St.	2/1/20	g	31	6-14	.429	4-9	.444	0-1	.000	1	3	4	3	5	3	0	1	16
at Alabama	2/4/20	g	38	2-15	.133	1-5	.200	3-4	.750	3	5	8	2	5	1	0	3	8
Kentucky	2/8/20	g	39	5-13	.385	4-11	.364	4-4	1.000	1	2	3	2	2	3	0	1	18
Arkansas	2/11/20	g	30	6-10	.600	3-4	.750	5-6	.833	0	1	1	5	8	3	0	1	20
at South Carolina	2/15/20	g	31	2-8	.250	2-5	.400	1-3	.333	0	4	4	4	5	4	0	3	7
Vanderbilt	2/18/20	g	38	5-11	.455	2-6	.333	2-2	1.000	0	4	4	2	7	6	0	2	14
at Auburn	2/22/20																	
at Arkansas	2/26/20																	
Florida	2/29/20																	
at Kentucky	3/3/20																	
Auburn	3/7/20																	
SEC Tournament																		

## PRODUCTION TRACKER

	This Season
Scored 10+ Points	8
Scored 20+ Points	1
Led the Vols in Scoring	4
Made Multiple 3-Pointers	8
Had 5+ Rebounds	3
Had 5+ Assists	6
Had 10+ Assists	-
Led the Vols in Assists	7
Had Multiple Steals	5
Led the Vols in Steals	5
Had a Positive Assist/TO Ratio	9



	GP-GS	Min	Avg	FG-A	Pct	3FG-A	Pct	FT-A	Pct	Off-Def-Rebs	Avg	PF-FO	Ast	то	Blk	Stl	Pts	Avg
2019-20	14-14	421	30.1	49-130	.377	31-81	.383	31-39	.795	9-44-53	3.8	43-2	59	52	1	19	160	11.4
TOTAL	14-14	421	30.1	49-130	.377	31-81	.383	31-39	.795	9-44-53	3.8	43-2	59	52	1	19	160	11.4

## THE LAST TIME...

### **LAST TIME A TENNESSEE PLAYER...**

- **Scored 40 Points:** 43 by Grant Williams at Vanderbilt (1/23/19)
- **Scored 35 Points:** 43 by Grant Williams at Vanderbilt (1/23/19)
- Scored 30 Points: 43 by Grant Williams at Vanderbilt (1/23/19)
- Scored 25 Points: 25 by John Fulkerson at South Carolina (2/15/20)
- Scored 30 Or More Points In Back-To-Back Games: Chris Lofton with 34 vs. Memphis (12/6/06) and 32 vs. Western Kentucky (12/16/06)
- Scored 25 or More Points in Back-To-Back Games: Admiral Schofield with 30 vs. #1 Gonzaga (12/9/18) and 29 at Memphis (12/15/18)
- Scored 20 or More Points in Five Consecutive Games:
  Seven Games: Kevin Punter Jr. with 24 vs. Gardner-Webb (11/22/15), 26 vs. Army West Point (11/24/15), 24 vs. George Washington (12/27/15), 23 vs. Nebraska (11/28/15), 27 at Butler (12/12/15), 24 vs. Florida Atlantic (12/16/15) and 23 vs. Gonzaga (12/19/15)
- **Grabbed 20 Rebounds:** 20 by Jeronne Maymon vs. Memphis (11/22/11)
- **Grabbed 15 Rebounds:** 17 by Kyle Alexander at Missouri (1/8/19)
- **Grabbed 10 Offensive Rebounds:** 10 by Jeronne Maymon vs. NC State (12/18/13)
- **Made 15 Field Goals:** 15 (15-19) by Dyron Nix vs. Tennessee Tech (11/25/88)
- Made 10 Field Goals: 11 (11-15) by Jordan Bone vs. Kentucky (3/2/19)
- Attempted 25 Field Goals: 27 (14-27) by Allan Houston vs. LSU (2/10/90)
- Attempted 20 Field Goals: 22 (11-22) by Admiral Schofield at LSU (2/23/19)
- **Made 8 3-pointers:** 8 (8-11) by Jordan McRae at Georgia (3/2/13)
- Made 7 3-pointers: 7 (7-11) by Lamonté Turner vs. Presbyterian (12/6/16)
- **Made 6 3-pointers:** 6 (6-9) by Santiago Vescovi vs. LSU (1/4/20)
- **Attempted 15 3-pointers:** 15 (6-15) by Chris Lofton at Vanderbilt (2/26/08)
- Attempted 10 3-pointers: 11 (4-11) by Santiago Vescovi vs. Kentucky (2/8/20)
- **Made 15 Free Throws:** 23 (23-23) by Grant Williams at Vanderbilt (1/23/19)
- Made 10 Free Throws: 10 (10-12) by John Fulkerson vs. Kentucky (2/8/20)
- Attempted 20 Free Throws: 23 (23-23) by Grant Williams at Vanderbilt (1/23/19)
- Attempted 15 Free Throws: 23 (23-23) by Grant Williams at Vanderbilt (1/23/19)
- Had 15 Assists: 15 by Fred Jenkins vs. Georgia (2/28/87) Had 10 Assists: 11 by Lamonté Turner vs. Jacksonville State (12/21/19)
- **Had 6 Steals:** 6 by Jordan Bowden at Alabama (2/4/20) **Had 5 Steals:** 6 by Jordan Bowden at Alabama (2/4/20)
- Had 5 Blocks: 5 by Yves Pons vs. South Carolina (1/11/20)
- **Played Every Minute Of A Game:** 40 minutes by Jordan Bowden at Missouri (1/7/20)
- **Converted A 4-Point Play:** Yves Pons vs. Arkansas (2/11/20)

#### Hit A Shot At The Buzzer To Send A Game To Overtime:

Robert Hubbs III hit a driving layup as time expired to tie the game 67-67. Tennessee won 76-73 in overtime at Vanderbilt (2/11/15).

- **Hit A Shot In The Closing Seconds To Send A Game To Overtime:** Grant Williams made a driving layup with 33 seconds left in regulation, tying the game at 71. Tennessee went on to lose, 82-80, in overtime (2/23/19)
- Hit A Shot At The Buzzer To Win A Game: With 1.7 seconds to play, Josiah-Jordan James inbounded the ball to Lamonté Turner, who hit a game-winning 3-pointer from the corner after coming off a John Fulkerson screen; the Vols beat VCU, 72-69 at the Emerald Coast Classic (11/30/19)
- **Hit A Closing-Seconds Shot To Win A Game:** Grant Williams made a go-ahead driving layup with 3 seconds left to play in UT's 73-71 victory at Ole Miss (2/27/19)
- Scored 20 or more points in a first half: Jordan McRae (20 of his 24) vs. South Carolina (2/8/14)
- Scored 20 or more points in a second half: Grant Williams (25 of his 43) at Vanderbilt (1/23/19)
- Had A Triple-Double: Tyler Smith (12 points, 10 rebounds, 10 assists) vs. UNC Asheville (12/3/08)

  The only triple-double in Tennessee basketball history

#### **LAST TIME TENNESSEE...**

Scored 110 Points: 124 vs. UNC Asheville (11/17/09) Scored 105 Points: 106 vs. Arkansas (1/15/19) Scored 100 Points: 106 vs. Arkansas (1/15/19)

Allowed 100 Points: 105 vs. Texas (12/23/06, OT)

- Scored 60 Points in a Half: 62 (2nd half) vs. East Carolina (11/20/09)
- **Did Not Score 20+ Points in a Half:** 18 (1st half) vs. Vanderbilt (2/22/17)
- Grabbed 55 Rebounds: 58 vs. UT Martin (11/18/08) Grabbed 50 Rebounds: 50 vs. Eastern Kentucky (11/28/18)
- **Made 40 Field Goals:** 40 (40-62) at Texas A&M (2/2/19)
- Attempted 90 Field Goals: 91 (38-91) vs. LSU (2/10/90) Attempted 80 Field Goals: 80 (29-80) vs. Purdue (11/22/17) Attempted 70 Field Goals: 72 (29-72) vs. Gonzaga (12/9/18)
- **Made 15 3-pointers:** 16 (16-33) vs. Presbyterian (12/6/16) **Made 10 3-pointers:** 10 (10-22) at Mississippi State (2/1/20)
- **Attempted 35 3-pointers:** 39 (13-39) vs. Chattanooga (1/2/12) **Attempted 30 3-pointers:** 31 (6-31) vs. South Carolina (1/11/20)
- **Made 45 Free Throws:** 45 (45-60) vs. George Washington (12/28/00)
- Made 40 Free Throws: 45 (45-60) vs. George Washington (12/28/00)
- **Did Not Miss a Free Throw:** 6-6 vs. Jacksonville State (12/21/19)
- **Attempted 55 Free Throws:** 60 (45-60) vs. George Washington (12/28/00)

Had 30 Assists: 30 vs. Tusculum (1/4/14) Had 25 Assists: 25 vs. Jacksonville State (12/21/19) Had 20 Steals: 21 vs. North Carolina A&T (12/23/09) Had 15 Steals: 15 at Vanderbilt (2/22/11) Had 12 Blocks: 12 vs. Tennessee Tech (12/29/18) **Never trailed in a game:** vs. lowa (3/24/19)

- Faced a 25-Point Deficit: Trailed 80-54 in second half at Georgia (1/15/20); lost 80-63
- Faced a 20-Point Deficit: Trailed 80-59 in second half at Georgia (1/15/20): lost 80-63
- Faced a 15-Point Deficit: Trailed 39-22 in first half at Alabama (2/4/20); won 69-68
- Overcame a 20-Point Deficit To Win: Trailed 13-34 in first half, won 84-77 vs. Kentucky (2/2/16)
- Overcame a 15-Point Deficit To Win: Trailed 39-22 in first half at Alabama (2/4/20); won 69-68
- **Overcame a 10-Point Deficit To Win:** Trailed 39-22 in first half at Alabama (2/4/20); won 69-68
- Overcame a 15-Point Halftime Deficit To Win: Trailed 35-50 at halftime, won 111-105 in overtime vs. Texas (12/23/06)
- Overcame a 10-Point Halftime Deficit To Win: Trailed 45-35 at halftime, won 92-84 at Vanderbilt (1/9/18)
- **Did Not Make A 3-Pointer:** 0 (0-8) vs. Duke (11/21/11) Active 3-point streak: 297 games
- **Played a Half Without a Committing a Turnover:** Second half vs. George Washington (11/27/15)
- Had Six Players Score In Double Figures in Same Game:
  Jordan Bowden (13), Santiago Vescovi (12), John
  Fulkerson (11), Josiah-Jordan James (11), Jalen Johnson
  (11) and Yves Pons (11) at Missouri (1/7/20
- Had Seven Players Score In Double Figures in Same Game: Vincent Yarbrough (18), Charles Hathaway (12), Harris Walker (12), Marcus Haislip (12), Isiah Victor (11), Tony Harris (11), Terrence Woods (11) vs. East Tennessee State (11/19/00)
- Had Two Players Record Double-Doubles in Same Game: Jordan Bowden (13 pts, 12 rebs) and Lamonté Turner (17 pts, 12 assts) vs. Chattanooga (11/25/19)
- Tennessee Did Not Have A Player Score in Double Figures: vs. Wisconsin (12/28/19)
- Opponent Did Not Have A Player Score in Double Figures: vs. Chattanooga (11/25/18)
- Had Three Players Score 20+ Points in Same Game: Jordan McRae (21), Josh Richardson (20) and Jarnell Stokes (20) vs. Virginia (12/30/13)
- Had Two Players Score 25+ Points in Same Game: Armani Moore (29) and Kevin Punter Jr. (26) vs. Army West Point (11/24/15)
- **Tennessee Player Made SportCenter's Top 10 Plays:**Admiral Schofield vs. Mississippi State (3/15/19).
  Vicious, driving, one-handed jam over a defender with
- no regard for the defender or his family (No. 1 play)
- **Tennessee Player was Called for a Technical Foul:** Uros Plavsic at Alabama (2/4/20)
- Tennessee Player was Ejected: Yemi Makanjuola (type-2 flagrant foul) at Vanderbilt (1/24/12)
- Tennessee Head Coach was Called for a Technical Foul: Rick Barnes at Missouri (1/8/19)
- **Tennessee Head Coach was Ejected:** Bruce Pearl vs. College of Charleston (12/31/10)
- Opposing Player was Ejected: Trayvon Reed of Auburn (technical foul and a type-1 flagrant foul, 1/31/15)
- **Opposing Head Coach was Ejected:** Mark Fox of Georgia (2/4/12)

## TENNESSEE BASKETBALL

## **RECORD & RESULTS**

Record:	Overall	Home	Away	Neutral
All Games	15-11	10-5	3-5	2-1
Conference	7-6	4-3	3-3	0-0
Non-Conference	8-5	6-2	0-2	2-1

Date	Time	Opponent	Score	Attendance	High Points	High Rebounds	High Assists
Nov. 5	7 p.m.	UNC Asheville (SEC Network+)	W. 78-63	19.273	17 Lamonté Turner	9 John Fulkerson	6 Lamonté Turner
Nov. 12	9 p.m.	Murray State (SEC Network+)	W, 82-63	16,913	26 Jordan Bowden	9 John Fulkerson	14 Lamonté Turner
Nov. 16	5 p.m.	1-vs. #20 Washington (ESPN+/TSN)		6,802	18 Jordan Bowden	7 Lamonté Turner	8 Lamonté Turner
Nov. 20	7 p.m.	Alabama State (SEC Network+)	W. 76-41	18,176	16 Jordan Bowden	13 Josiah-Jordan James	6 Lamonté Turner
Nov. 25	7 p.m.	Chattanooga (SEC Network)	W, 56-48	18,556	17 Lamonté Turner	12 Jordan Bowden	12 Lamonté Turner
Nov. 29	7 p.m.	2-vs. Florida State (CBS Sports Network)		2.500	20 Lamonté Turner	10 Yves Pons	2 John Fulkerson
1101. 23	, b.iii.	2 V3. I TOTICA State (cbs spots network)	L, 00 37	2,500	20 Lamonte ramer	10 1 7 65 1 0115	2 Lamonté Turner
Nov. 30	4 p.m.	2-vs. #20 VCU	W, 72-69	2,500	17 John Fulkerson	7 John Fulkerson	7 Lamonté Turner
1404. 50	4 p.m.	2 v3. #20 v CO	VV, 72 03	2,300	17 JOHN FURCISON	7 Josiah-Jordan James	/ Lamonte ramer
Dec. 4	7 p.m.	Florida A&M (SEC Network)	W, 72-43	17,187	15 John Fulkerson	13 Olivier Nkamhoua	6 Lamonté Turner
Dec. 4	3 p.m.	#13 Memphis (ESPN)	L, 51-47	21,868	14 Josiah-Jordan James		3 John Fulkerson
Dec. 14	3 p.m.	#13 Memphis (ESPN)	L, 31-47	21,000	14 Josian-Jordan James	5 / JUIIII FUIKEISUII	3 Lamonté Turner
Dec. 18	7 p.m.	at Cincinnati (ESPN2)	L, 78-66	12,012	14 John Fulkerson	4 Josiah-Jordan James	6 Jordan Bowden
Dec. 10	7 p.m.	at Cilicilliati (ESPNZ)	L, 70-00	12,012	14 JOHN FUIKEISON	4 Yves Pons	o Jordan Bowden
Doc 21	1 0 00	la elegan villa Ctata essa villa Li	W, 75-53	10.247	19 Jordan Bowden	9 Yves Pons	11 Lamontó Turnor
Dec. 21 Dec. 28	1 p.m. 1:30 p.m.	Jacksonville State (SEC Network+)	L. 68-48	18,247	9 John Fulkerson	10 Olivier Nkamhoua	11 Lamonté Turner 5 Josiah-Jordan James
Dec. 28	1:30 p.m.	Wisconsin (CBS)	L, 68-48	21,678		10 Olivier inkamnoua	5 Josian-Jordan James
1 4	NI	LCII*	1 70 64	10.057	9 Jalen Johnson	C Continue Manage	C. Leveler Develer
Jan. 4	Noon	LSU* (ESPNU)	L, 78-64	18,653	18 Yves Pons	6 Santiago Vescovi	6 Jordan Bowden
			144 60 50	0.007	18 Santiago Vescovi	7	
Jan. 7	7 p.m.	at Missouri* (SEC Network)	W, 69-59	8,663	13 Jordan Bowden	7 Josiah-Jordan James	4 Josiah-Jordan James
Jan. 11	1 p.m.	South Carolina* (SEC Network)	W, 56-55	19,603	15 John Fulkerson	10 John Fulkerson	3 Jalen Johnson
				40 747	40 1 1 5 1		3 Santiago Vescovi
Jan. 15	7 p.m.	at Georgia* (ESPNU)	L, 80-63	10,313	12 Jordan Bowden	8 Yves Pons	3 Josiah-Jordan James
							3 Santiago Vescovi
Jan. 18	6 p.m.	at Vanderbilt* (SEC Network)	W, 66-45	12,693	21 Jordan Bowden	9 Josiah-Jordan James	5 Josiah-Jordan James
Jan. 21	9 p.m.	Ole Miss* (SEC Network)	W, 73-48	17,031	18 John Fulkerson	10 John Fulkerson	6 Josiah-Jordan James
Jan. 25	4 p.m.	3-at #3 Kansas (ESPN)	L, 74-68	16,300	24 Yves Pons	12 John Fulkerson	4 Josiah-Jordan James
Jan. 28	6:30 p.m.	Texas A&M* (SEC Network)	L, 63-58	17,722	15 John Fulkerson	7 John Fulkerson	6 Santiago Vescovi
Feb. 1	2 p.m.	at Mississippi State* (ESPNU)	L, 86-73	8,113	16 Uroš Plavšić	5 John Fulkerson	5 Jalen Johnson
					16 Santiago Vescovi		5 Santiago Vescovi
Feb. 4	7 p.m.	at Alabama* (ESPNU)	W, 69-68	9,651	22 John Fulkerson	14 Yves Pons	5 Santiago Vescovi
Feb. 8	1 p.m.	#15 Kentucky* (CBS)	L, 77-64	21,232	18 Santiago Vescovi	9 Jordan Bowden	3 Jalen Johnson
							3 Yves Pons
Feb. 11	7 p.m.	Arkansas* (SEC Network)	W, 82-61	17,222	20 Santiago Vescovi	8 John Fulkerson	8 Santiago Vescovi
Feb. 15	6 p.m.	at South Carolina* (SEC Network)	L, 63-61	15,085	25 John Fulkerson	9 John Fulkerson	5 Josiah-Jordan James
							5 Santiago Vescovi
Feb. 18	6:30 p.m.	Vanderbilt* (SEC Network)	W, 65-61	18,562	17 Jordan Bowden	7 John Fulkerson	7 Santiago Vescovi
					17 John Fulkerson		
Feb. 22	Noon	at Auburn* (CBS)					
Feb. 26	8:30 p.m.	at Arkansas* (SEC Network)					
Feb. 29	2 p.m.	Florida* (ESPN/ESPN2)					
March 3	9 p.m.	at Kentucky* (ESPN/ESPN2)					
March 7	Noon	Auburn* (ESPN/ESPN2)					
	· 12	SEC Tournament (SEC Network)					

<sup>1-</sup>James Naismith Classic (Toronto, Ontario, Canada) 2-Emerald Coast Classic (Niceville, Fla.) 3-Big 12/SEC Challenge \*-Southeastern Conference Game

Rankings listed are Associated Press All Times Eastern

## TENNESSEE BASKETBALL

## **GAME-BY-GAME COMPARISON**

									Rebounds								Pts. at
	Date	Result	FG-A	Pct	3FG-A		FT-A	Pct	O-D-Total	PF	Pts	Α	ТО	Blk	Stl	Min	Half
UNC Asheville		== ==	24-64		5-21	.238	10-14	.714	11-18-29	18	63	4	14	3	13	200	28
at Tennessee	Nov. 5	W, 78-63	33-65	.508	6-17	.353	6-12	.500	17-32-49	17	78	19	17	7	5	200	36
Murray State	Na. 12	W 00 C7	23-56		9-23	.391	8-11	.727	9-25-34	19	63	17	13	4	4	200	44
at Tennessee	Nov. 12	W, 82-63			12-22	.545	12-18	.667	9-26-35	15	82	21	9	6	4	200	35
vs. #20 Washington Tennessee	Nov. 16	W, 75-62	26-65 25-53	.400 .472	5-18 6-13	.278 .462	5-10 19-24	.500 .792	15-27-42 6-26-32	21 14	62 75	15 19	17 14	4 6	8 9	200 200	28 40
Alabama State	NOV. 10	VV, 75-02	14-50	.280	4-20	.200	9-13	.692	4-26-30	22	41	4	19	0	7	200	23
at #20 Tennessee	Nov. 20	W. 76-41	27-59	.458	6-21	.286	16-25	.640	12-33-45	14	76	18	12	8	9	200	34
Chattanooga	1404. 20	VV, 70-41	19-56	.339	6-19	.316	2-4	.500	6-24-30	20	46	6	9	0	4	200	18
at #17 Tennessee	Nov. 25	W, 56-48	19-51	.373	5-18	.278	15-23	.652	13-30-43	11	58	17	10	7	4	200	28
vs. Florida State	1101. 23	vv, 50 40	19-54	.352	3-11	.273	19-29	.655	8-23-31	21	60	7	13	2	13	200	29
#17 Tennessee	Nov. 29	L, 60-57	14-42	.333	5-22	.227	24-29	.828	7-26-33	20	57	5	21	7	4	200	24
vs. #20 VCU		_, -,	22-57	.386	7-15	.467	18-23	.783	9-19-28	18	69	10	5	5	6	200	26
#17 Tennessee	Nov. 30	W, 72-69	26-54	.481	5-15	.333	15-16	.938	7-30-37	16	72	12	13	3	3	200	37
Florida A&M			16-45	.356	2-6	.333	9-16	.563	5-20-25	23	43	9	20	2	9	200	18
at #21 Tennessee	Dec. 4	W, 72-43	24-55	.436	3-16	.188	21-28	.750	16-27-43	14	72	15	15	4	10	200	39
#13 Memphis			19-56	.339	5-13	.385	8-13	.615	13-36-49	17	51	5	17	6	6	200	25
at #19 Tennessee	Dec. 14	L, 51-47	15-60	.250	4-26	.154	13-18	.722	12-27-39	18	47	11	9	5	7	200	24
at Cincinnati			31-55	.564	5-15	.333	11-16	.688	11-21-32	16	78	17	15	2	2	200	38
#21 Tennessee	Dec. 18	L, 78-66	23-51	.451	3-15	.200	17-17	1.000	6-15-21	18	66	13	14	4	10	200	34
Jacksonville State			20-54	.370	6-20	.300	7-15	.467	9-24-33	11	53	11	16	5	6	200	26
at #21 Tennessee	Dec. 21	W, 75-53	31-64	.484	7-26	.269	6-6	1.000	8-27-35	14	75	25	10	6	7	200	30
Wisconsin			25-57	.439	11-26	.423	7-9	.778	6-26-32	20	68	13	9	2	7	200	38
at Tennessee	Dec. 28	L, 68-48	16-46	.348	6-18	.333	10-19	.526	10-27-37	14	48	12	17	3	5	200	24
LSU		. =0.04	28-60		10-21	.476	12-14	.857	11-22-33	13	78	12	8	4	8	200	38
at Tennessee	Jan. 4	L, 78-64	24-60		13-26	.500	3-5	.600	13-21-34	15	64	18	14	4	4	200	37
at Missouri		\\\ CO FO	19-54	.352	9-25	.360	12-18	.667	11-18-29	19	59	14	13	2	6	200	28
Tennessee	Jan. 7	W, 69-59	23-43		11-24	.458	12-17	.706	5-28-33	20	69	14	21	8	6	200	32
South Carolina	lan 11	W EC EE	20-61	.328 .259	2-13	.154	13-22	.591	18-29-47	29	55 56	9	19	8	12 5	200	26 25
at Tennessee	Jan. 11	W, 56-55	14-54 27-57	.474	6-31 10-23	.194	22-28 16-21	.786 .762	13-29-42 10-27-37	22 13	80	10 12	19 10	11 1	9	200 200	25 47
at Georgia Tennessee	Jan. 15	L, 80-63	24-60		6-26	.231	9-12	.750	11-23-34	18	63	11	10	3	4	200	28
at Vanderbilt	Jan. 13	L, 60-03	12-51	.235	0-25	.000	21-26	.808	12-17-29	16	45	3	17	2	7	200	20
Tennessee	Jan. 18	W, 66-45	26-49	.531	1-8	.125	13-14	.929	7-28-35	25	66	14	18	8	6	200	21
Ole Miss	Juli. 10	VV, 00 +3	19-63	.302	5-25	.200	5-11	.455	14-24-38	22	48	6	10	2	6	200	23
at Tennessee	Jan. 21	W, 73-48	24-49	.490	5-17	.294	20-24		4-29-33	14	73	18	8	5	6	200	42
at #3 Kansas		.,,	25-54	.463	4-17	.235	20-33	.606	10-22-32	16	74	12	6	5	9	200	37
Tennessee	Jan. 25	L, 74-68	25-55	.455	6-15	.400	12-16	.750	11-25-36	23	68	14	15	7	2	200	30
Texas A&M		·	17-56	.304	7-26	.269	22-29	.759	23-23-46	17	63	7	14	2	8	200	25
Tennessee	Jan. 28	L, 63-58	21-45	.467	6-22	.273	10-15	.667	4-17-21	22	58	15	13	10	5	200	24
at Mississippi State			28-49	.571	5-12	.417	25-30	.833	9-27-36	14	86	16	8	3	2	200	28
Tennessee	Feb. 1	L, 86-73	27-58	.466	10-22	.455	9-13	.692	8-16-24	22	73	17	6	1	6	200	34
at Alabama			26-57		11-27	.407	5-8	.625	9-24-33	26	68	14	20	4	9	200	40
Tennessee	Feb. 4	W, 69-68	22-62		2-18	.111	23-32		19-23-42	14	69	8	13	6	13	200	32
#15 Kentucky			25-46		5-10	.500	22-25		7-26-33	21	77	10	14	3	6	200	37
at Tennessee	Feb. 8	W, 77-64	19-55		7-26	.269	19-24		12-17-29	20	64	12	8	6	5	200	30
Arkansas			15-49		5-16	.313	26-36		11-18-29	26	61	6	14	2	9	200	23
at Tennessee	Feb. 11	W, 82-61	26-53		6-16	.375	24-30		11-29-40	26	82	17	11	6	7	200	40
at South Carolina	E.I. 15	L C7 C1	20-50		4-13	.308	19-32		11-22-33	24	63	6	14	5	5	200	30
Tennessee	Feb. 15	L, 63-61	20-47		4-14	.286	17-28	.607	10-21-31	28	61	15	20	6	8	200	29
Vanderbilt	Fab. 10	W CF C1		.362	8-27	.296	11-13	.846	10-21-31	21	61	8	12	2 7	11 9	200	28
at Tennessee	Feb. 18	W, 65-61	21-50	.420	4-16	.250	19-22	.804	9-28-37	15	65	17	15	/	9	200	28
at Auburn	Feb. 22																
Tennessee at Arkansas	I CD. ZZ																
Tennessee	Feb. 26																
Florida	1 CD. 20																
at Tennessee	Feb. 29																
at Kentucky	1 00. 23																
Tennessee	March 3																
Auburn																	
at Tennessee	March 7																

Rankings listed are Associated Press

## **GAME-BY-GAME POINTS, REBOUNDS & ASSISTS**

	Jordan Bowden	Jacob Fleschman	John Fulkerson	Davonte Gaines	Josiah-J. James	Brock Jancek	Jalen Johnson	Zach Kent	Olivier Nkamhoua	Drew Pember	Uroš Plavšić	Yves Pons	Lamonté Turner	Santiago Vescovi
UNC Asheville	10-4-3	DNP	10-9-3	9-3-1	2-6-2	DNP	8-6-2	0-0-0	7-7-0	INJ	INACTIVE	15-7-2	17-2-6	
Murray State	26-2-1	DNP	9-9-3	0-0-0	5-2-1	DNP	7-2-1	3-2-0	8-7-0	0-1-0	INACTIVE	19-4-1	5-5-14	
vs. #20 Washington	18-6-3	DNP	14-6-2	DNP	9-4-5	DNP	0-0-1	DNP	3-0-0	DNP	INACTIVE	15-3-0	16-7-8	
Alabama State	16-2-1	3-0-0	10-4-1	4-6-2	3-13-15	0-0-0	0-1-0	DNP	8-5-1	8-5-1	INACTIVE	11-5-1	13-3-6	
Chattanooga	13-12-3	DNP	14-4-0	0-0-0	4-11-0	DNP	0-1-0	DNP	5-3-0	0-2-0	INACTIVE	5-4-2	17-3-12	
vs. Florida State	11-5-0	DNP	2-2-2	2-1-0	9-7-1	DNP	0-0-0	DNP	0-3-0	0-1-0	INACTIVE	13-10-0	20-3-2	
vs. #20 VCU	14-6-1	DNP	17-7-1	4-1-0	7-7-2	DNP	5-4-0	DNP	4-1-0	DNP	INACTIVE	9-4-1	12-5-7	
Florida A&M	3-2-4	0-0-0	15-5-0	7-4-2	10-4-2	0-0-0	2-0-0	DNP	11-13-0	0-3-1	INACTIVE	14-7-0	10-2-6	
#13 Memphis	5-2-2	DNP	9-7-3	2-1-0	14-5-1	DNP	0-1-0		2-5-1	4-4-1	INACTIVE	6-3-0	5-5-3	
at Cincinnati	13-2-6	DNP	14-2-1	4-3-1	8-4-2	DNP	0-0-0		2-2-0	2-1-0	INACTIVE	11-4-0	12-1-3	
Jacksonville State	19-3-2	0-0-1	16-3-1	7-0-3	10-6-6	0-0-0	0-1-0		4-3-0	0-0-0	INACTIVE	11-9-1	8-3-11	
Wisconsin	7-6-3	DNP	9-3-0	6-4-1	4-3-5	DNP	9-6-2		5-10-1	3-0-0	INACTIVE	5-3-0	INJ	
LSU	3-3-6	DNP	6-4-3	0-0-0	15-5-1	DNP	0-4-2		4-0-1	DNP	INACTIVE	18-3-1	INJ	18-6-4
at Missouri	13-4-3	DNP	11-6-1	0-2-0	11-7-4	DNP	11-3-1		0-0-1	0-0-0	INACTIVE	11-2-2	INJ	12-4-2
South Carolina	6-5-2	DNP	15-10-0	0-0-0	10-6-0	DNP	1-1-3		2-2-0	5-2-0	INACTIVE	4-7-2	INJ	13-3-3
at Georgia	12-3-1	DNP	6-4-2	2-1-0	11-4-3	DNP	5-2-1		4-3-0	3-0-0	5-3-0	8-8-1	INJ	7-3-3
at Vanderbilt	21-2-2	DNP	12-8-2	0-0-0	6-9-5	DNP	2-4-0		4-4-0	0-0-0	4-1-0	12-1-3	INJ	5-4-2
Ole Miss	11-3-2	0-0-0	18-10-2	2-3-0	11-1-6	0-0-0	8-4-1		10-4-1	0-0-1	4-0-0	6-3-1	INJ	3-4-4
at #3 Kansas	19-1-3	DNP	15-12-2	0-0-0	0-7-4	DNP	1-1-0		0-0-1	0-0-0	0-0-0	24-7-1	INJ	9-5-3
Texas A&M	13-5-2	DNP	15-7-1	DNP	7-3-2	DNP	3-1-1		0-2-0	DNP	0-0-0	10-3-3	INJ	10-0-6
at Mississippi State	12-2-2	DNP	6-5-1	0-2-0	INJ	DNP	13-3-5		2-0-0	2-1-1	16-3-2	6-3-1	INJ	16-4-5
at Alabama	20-7-2	DNP	22-3-0	0-1-0	INJ	DNP	0-2-1		0-0-0	2-2-0	3-3-0	14-14-0	INJ	8-8-5
#15 Kentucky	16-9-2	DNP	12-7-2	0-1-0	INJ	DNP	3-1-3		0-2-0	0-0-0	2-1-0	9-1-3	INJ	18-3-2
Arkansas	16-6-3	0-1-1	14-8-0	6-7-1	INJ	0-1-0	4-3-1		10-6-2	0-0-0	0-1-0	12-4-1	INJ	20-1-8
at South Carolina	5-3-2	DNP	25-9-1	2-1-1	9-3-5	DNP	0-1-1		0-2-0	0-0-0	0-0-0	13-7-0	INJ	7-4-5
Vanderbilt	17-5-5	DNP	17-7-1	4-2-0	0-5-1	DNP	4-4-3		1-2-0	0-0-0	0-1-0	8-6-0	INJ	14-4-7

at Auburn

at Arkansas

Florida

at Kentucky

Auburn

SEC Tournament

Rankings listed are Associated Press

GAME-BY-GA	AME ST	ARTERS									
OPPONENT	1	2	3	4	5	OPPONENT	1	2	3	4	5
UNC Asheville	Turner	Bowden	James	Pons	Fulkerson	at Mississippi State	Vescovi	Bowden	Pons	Fulkerson	Plavšić
Murray State	Turner	Bowden	James	Pons	Fulkerson	at Alabama	Vescovi	Bowden	Pons	Fulkerson	Plavšić
vs. #20 Washington	n Turner	Bowden	James	Pons	Fulkerson	#15 Kentucky	Vescovi	Bowden	Pons	Fulkerson	Plavšić
Alabama State	Turner	Bowden	James	Pons	Fulkerson	Arkansas	Vescovi	Bowden	Johnson	Pons	Fulkerson
Chattanooga	Turner	Bowden	James	Pons	Fulkerson	at South Carolina	Vescovi	Bowden	Johnson	Pons	Fulkerson
vs. Florida State	Turner	Bowden	James	Pons	Fulkerson	Vanderbilt	Vescovi	Bowden	James	Pons	Fulkerson
vs. #20 VCU	Turner	Bowden	James	Pons	Fulkerson	at Auburn					
Florida A&M	Turner	Bowden	James	Pons	Fulkerson	at Arkansas					
#13 Memphis	Turner	Bowden	James	Pons	Fulkerson	Florida					
at Cincinnati	Turner	Bowden	James	Pons	Fulkerson	at Kentucky					
Jacksonville State	Turner	Bowden	James	Pons	Fulkerson	Auburn					
Wisconsin	James	Bowden	Gaines	Pons	Fulkerson	SEC Tournament					
LSU	Vescovi	Bowden	James	Pons	Fulkerson						
at Missouri	Vescovi	Bowden	James	Pons	Fulkerson						
South Carolina	Vescovi	Bowden	James	Pons	Fulkerson						
at Georgia	Vescovi	Bowden	James	Pons	Fulkerson						
at Vanderbilt	Vescovi	Bowden	James	Pons	Fulkerson						
Ole Miss	Vescovi	Bowden	James	Pons	Fulkerson						
at #3 Kansas	Vescovi	Bowden	James	Pons	Fulkerson						
Texas A&M	Vescovi	Bowden	James	Pons	Fulkerson						

## TENNESSEE BASKETBALL

## HIGHS & LOWS

Individual Category	Tennessee	Opponent
Points	26 by Jordan Bowden vs. Murray State (11/12/19)	26 by Anthony Edwards, Georgia (1/15/20)
Points (Half)	19 (2nd Half) by J. Bowden vs. Murray St. (11/12/19) and at Kansas (1/25/20)	20 by Anthony Edwards, Georgia (1st Half, 1/15/20)
Field Goals Made	8 several times; last by John Fulkerson at South Carolina (2/15/20)	9 by LJ Thorpe, UNC Asheville (11/5/19)
Field Goals Attempted	17 several times, last by Jordan Bowden at Alabama (2/4/20)	22 by Breein Tyree, Ole Miss (1/21/20)
Field Goal Percentage (min. 5 made)	.889 (8-9) by John Fulkerson vs. Ole Miss (1/21/20)	1.000 (5-5) by Nick Richards, Kentucky (2/8/20)
3-Pointers Made	6 by J. Bowden vs. Murray St. (11/12/19) and S. Vescovi vs. LSU (1/4/20)	5 (3x), last by Anthony Edwards, Georgia (1/15/20)
3-Pointers Attempted	12 by Jordan Bowden vs. South Carolina (1/11/20)	14 by Wendell Mitchell, Texas A&M (1/28/20)
	.750 (6-8) by Jordan Bowden vs. Murray State (11/12/19)	
3-Point Percentage (min. 2 made)		1.000 (3-3) by Rayshaun Hammonds, Georgia (1/15/20)
Free Throws Made	11 by Lamonté Turner vs. Florida State (11/29/19)	12 by Reggie Perry, Mississippi State (2/1/20)
Free Throws Attempted	14 by L. Turner vs. Florida St. (11/29/19) and J. Fulkerson at S. Carolina (2/15/20)	
Free Throw Percentage (min. 3 made)	1.000 several times; last by Jordan Bowden vs. Vanderbilt (2/18/20)	1.000 (10-10) by Scotty Pippen Jr., Vanderbilt (1/18/20)
Offensive Rebounds	8 by Yves Pons at Alabama (2/4/20)	7 by Jonathan Aku, Texas A&M (1/28/20)
Defensive Rebounds	12 by Jordan Bowden vs. Chattanooga (11/25/19)	10 several times, last by John Petty Jr., Alabama (2/4/20)
Total Rebounds	14 by Yves Pons at Alabama (2/4/20)	13 by Precious Achiuwa, Memphis (12/14/19)
Assists	14 by Lamonté Turner vs. Murray State (11/12/19)	9 by Nick Weatherspoon, Mississippi State (2/1/20)
Blocks	6 by Yves Pons vs. Jacksonville State (12/21/19)	4 by Udoka Azubuike, Kansas (1/25/20)
Steals	6 by Jordan Bowden at Alabama (2/4/20)	5 by L. Batts Jr. and LJ Thorpe, UNC Asheville (11/5/19)
Minutes Played	40:00 by Y. Pons vs. VCU (11/30/19) and J. Bowden at Missouri (1/7/20)	***
- Indices Fraged	10.00 by 1.11 ons 13. 100 (1) 50/ 15/ dild 8. Donach de l'issouri (1///20/	55.55 by 5111111y 11111cc 51.1, / 111.cc 153.
Team Category	Tennessee	Opponent
Points	82 vs. Murray State (11/12/19) and vs. Arkansas (2/11/20)	86 by Mississippi State (2/1/20)
Low	47 vs. Memphis (12/14/19)	41 by Alabama State (11/20/19)
Points (Half)	47 (2nd Half) vs. Murray State (11/12/19)	58 (2nd Half) by Mississippi State (2/1/20)
Low	20 (1st Half) at Vanderbilt (1/18/20)	18 (2nd Half) by Alabama State (11/20/19)
		18 (1st Half) by Chattanooga (11/25/19)
		18 (1st Half) by Florida A&M (12/4/19)
Field Goals Made	33 vs. UNC Asheville (11/5/19)	31 by Cincinnati (12/18/19)
Low	14 vs. Florida State (11/29/19)	12 by Vanderbilt (1/18/20)
Field Goals Attempted	65 vs. UNC Asheville (11/5/19)	65 by Washington (11/16/19)
Low	42 vs. Florida State (11/29/19)	45 by Florida A&M (12/4/19)
Field Goal Percentage	.535 (23-43) at Missouri (1/7/20)	.571 (28-49) by Mississippi State (2/1/20)
Low	.250 (15-60) vs. Memphis (12/14/19)	.235 (12-51) by Vanderbilt (1/18/20)
3-Pointers Made	13 vs. LSU (1/4/20)	11 by Wisconsin (12/28/19) and Alabama (2/4/20)
Low	1 at Vanderbilt (1/18/20)	0 by Vanderbilt (1/18/20)
3-Pointers Attempted	31 vs. South Carolina (1/15/20)	27 by Alabama (2/4/20) and Vanderbilt (2/18/20)
Low 7 Deint Dercentage	8 at Vanderbilt (1/18/20)	6 by Florida A&M (12/4/19)
3-Point Percentage Low	.545 (12-22) vs. Murray State (11/12/19) .111 (2-18) at Alabama (2/4/20)	.500 (5-10) by Kentucky (2/8/20) .000 (0-25) by Vanderbilt (1/18/20)
Free Throws Made	24 vs. Florida State (11/29/19) and vs. Arkansas (2/11/20)	26 by Arkansas (2/11/20)
Low	3 vs. LSU (1/4/20)	2 by Chattanooga (11/25/19)
Free Throws Attempted	32 at Alabama (2/4/20)	36 by Arkansas (2/11/20)
Low	5 vs. LSU (1/4/20)	4 by Chattanooga (11/25/19)
Free Throw Percentage	1.000 (17-17) at Cincinnati (12/18/19) and (6-6) vs. JSU (12/21/19)	.880 (22-25) by Kentucky (2/8/20)
Low	.500 (6-12) vs. UNC Asheville (11/5/19)	.455 (5-11) by Ole Miss (1/21/20)
Personal Fouls	28 at South Carolina (2/15/20)	29 by South Carolina (1/11/20)
Low	11 vs. Chattanooga (11/25/19)	11 by Jacksonville State (12/21/19)
Total Rebounds	49 vs. UNC Asheville (11/5/19)	49 by Memphis (12/14/19)
Low	21 at Cincinnati (12/18/19)	25 by Florida A&M (12/4/19)
Offensive Rebounds	19 at Alabama (2/4/20)	23 by Texas A&M (1/28/20)
Low	4 vs. Ole Miss (1/21/20)	4 by Alabama State (11/20/19)
Assists	25 vs. Jacksonville State (12/21/19)	17 by Murray State (11/12/19) and by Cincinnati (12/18/19)
Low	5 vs. Florida State (11/29/19)	3 by Vanderbilt (1/18/20)
Turnovers	21 vs. Florida State (11/29/19) and at Missouri (1/7/20)	20 by Florida A&M (12/4/19) and Alabama (2/4/20)
Low	6 at Mississippi State (2/1/20)	5 by VCU (11/30/19)
Blocks	11 vs. South Carolina (1/11/20)	8 by South Carolina (1/11/20)
Low	1 at Mississippi State (2/1/20)	0 by Alabama State (11/20/19) and Chattanooga (11/25/19)
Steals	13 at Alabama (2/4/20)	13 by UNC Asheville (11/5/19) and by FSU (11/29/19)
Low	2 at Kansas (1/25/20)	2 by Cincinnati (12/18/19) and Mississippi State (2/1/20)
Dunks	6 vs. UNC Asheville (11/5/19)	
Low	0 vs. vs. Chattanooga (11/25/19) and vs. Memphis (12/14/19)	

## **SUPERLATIVES**

ATTENDANCE SUMMARY				
	Games	Totals	Average	
Home	15	281,923	18,795	
Away	8	92,830	11,604	
Neutral	3	11,802	3,934	
Total	26	386,555	14,868	

TENNESSEE'S RECORD WHEN
Leading at halftime
Leading with 10:00 remaining
Leading with 5:00 remaining
In Overtime0-0
Tennessee out-rebounds opponent
Tennessee commits more turnovers
Tennessee shoots 50 percent or better4-0 Opponent shoots 50 percent or better0-3
Tennessee shoots less than 50 percent11-11 Opponent shoots less than 50 percent15-8
Tennessee shoots better than opponent
Tennessee has more free-throw attempts
Tennessee bench outscores opponent bench
Tennessee scores less than 50       0-2         Tennessee scores between 50-59       2-2         Tennessee scores between 60-69       4-5         Tennessee scores between 70-79       7-2         Tennessee scores between 80-89       2-0         Tennessee scores between 90-99       0-0         Tennessee scores 100 or more       0-0
Opponent scores less than 50         5-0           Opponent scores between 50-59         3-1           Opponent scores between 60-69         7-5           Opponent scores between 70-79         0-3           Opponent scores between 80-89         0-2           Opponent scores between 90-99         0-0           Opponent scores 100 or more         0-0
In November       6-1         In December       2-3         In January       4-4         In February       3-3         In March       0-0
On Monday       1-0         On Tuesday       7-1         On Wednesday       2-2         On Thursday       0-0         On Friday       0-1         On Saturday       5-7         On Sunday       0-0

<b>Starting L W-L</b> 8-3 0-1 5-4 1-2 1-1	Turne Jame Vesco Vesco	er, Bowd s, Bowd ovi, Bow ovi, Bow ovi, Bow	len, Jai len, Ga den, J den, P	mes, F ines, F ames, ons, F	Pons, Fons, Pons, Pons, Ulkers	Fulkers Fulker Fulke Son, Pl	son rson erson lavšić	n
	1 2	y/Defea 2 3 - 1	<b>4</b> 1	5	6	7	8	
Losses	-	1 1	1	1	1	-	-	
Most First I Tennessee Opponents	40	VS	. Wash. eorgia			Ark. (2/	11/20)	
Fewest Firs Tennessee Opponents	21 18	at U	: Vande TC (11/2	,	, ,	,	/4/19)	
Tennessee Opponents	21	VS	s. Florio eorgia			4/19)		
Jump Balls Tennessee Opponents		<b>rolled</b> 11 15	Jo Jo	ints Lo hn Ful rdan E ntiago	kersoi Bowde	n 10 en 8	<b>Car</b> 10 14 4	
How Score Jump Shot 3-Pointer Lay-up Tip-in Free Throw		Points 14 8 2 1 1	La Yv Jo Ja	monté es Por siah Ja len Jol os Pla	Turnens ames hnson	er 3 2 1	19 2 1 1	
Dunk Hook/Over		-	Jo	<b>b. Lea</b> hn Ful siah Ja	kersoı		<b>Car</b> 16 5	
Scored UT' Jordan Bov Yves Pons John Fulker	vden	<b>Points</b> 7 7 5	Jo Ol	es Por rdan E ivier N monté	Bowde kamh	oua 2	6 9 2 6	

rves Pons		/	1 0
John Fulkers	on	5	La
Josiah James	S	4	Sa
Davonte Gair	nes	1	
Lamonté Tur	ner	1	A
Santiago Ves	covi	1	Lá
			Sa
First Off UT	Bench <sup>^</sup>		Jo
Olivier Nkam	ihoua	15	Jā
Jalen Johnso	n	9	Jo
Davonte Gair	nes	3	Jo
Josiah James	S	1	Y۱
Drew Pembe	r	1	
^ includes m	ultiple su	bs	St
			Jo
Dunks	Sea	Car	Jo

Dunks	Sea	Car
John Fulkerson	26	45
Yves Pons	24	42
Olivier Nkamhou	ua 8	8
Jordan Bowden	4	31
Josiah James	4	4
Jalen Johnson	4	7
<b>Davonte Gaines</b>	2	2
Uros Plavsic	1	1
Lamonté Turner	-	3

Points Leader* S	ea	Car
John Fulkerson	10	10
Jordan Bowden	8	14
Santiago Vescovi	4	4
Lamonté Turner	3	19
Yves Pons	2	2
Josiah James	1	1
Jalen Johnson	1	1
Uros Plavsic	1	1

Reb. Leader*	Sea	Car
John Fulkerson	12	16
Josiah James	5	5
Yves Pons	5	6
Jordan Bowden	2	9
Olivier Nkamhou	ua 2	2
Lamonté Turner	1	6
Santiago Vescov	/i 1	1
Assists Leader*	Sea	Car

Assists Leader"	sea	Car
Lamonté Turner	10	33
Santiago Vescov	i 8	8
Josiah James	7	7
Jalen Johnson	3	3
Jordan Bowden	2	12
John Fulkerson	2	5
Yves Pons	1	1

Steals Leader*	Sea	Car
Jordan Bowden	8	39
John Fulkerson	6	21
Lamonté Turner	6	31
Josiah James	5	5
Davonte Gaines	4	4
Yves Pons	4	7
Santiago Vescov	i 4	4
Jalen Johnson	1	3
Drew Pember		1

## **Most Second Half Points**

1

11-15

3

4

8 9 10

Tennessee	47	vs. Murray State (11/12/19)
Opponents	58	Mississippi State (2/1/20)

16-19

1

1

20-24

3

1

25+

3

### **Fewest Second Half Points**

Tennessee	23	vs. Memphis (12/14/19)
Opponents	18	Alabama State (11/2019)

## **Largest Margin of Victory**

Tennessee	35	vs. Alabama State (11/20/19)
Opponents	20	Wisconsin (12/28/19)

Blocks Leader*	Sea	Car
Yves Pons	20	23
John Fulkerson	6	18
Davonte Gaines	3	3
Olivier Nkamho	ua 3	3
Jordan Bowden	2	9
Jalen Johnson	2	2
Lamonté Turner	-	1

10+ Points	Sea	Car
Jordan Bowden	20	64
John Fulkerson	19	23
Yves Pons	16	17
Josiah James	8	8
Lamonté Turner	8	52
Santiago Vescov	'i 8	8
Jalen Johnson	2	2
Olivier Nkamhou	ıa 3	3
Uros Playsic	1	1

20+ Points	Sea	Car
Jordan Bowden	3	7
John Fulkerson	2	2
Yves Pons	1	1
Lamonté Turner	1	9
Santiago Vescov	/i 1	1

30+ Points Sea Ca
-------------------

10+ Rebounds S	ea	Car
John Fulkerson	3	4
Josiah James	2	2
Olivier Nkamhoua	2	2
Yves Pons	2	2
Jordan Bowden	1	2

10+ Assists Sea Car Lamonté Turner 3 3

Double-Doubles So	ea	Ca
John Fulkerson	3	4
Yves Pons	2	2
Jordan Bowden	1	
Olivier Nkamhoua	1	
Lamonté Turner	1	

Charges Drawn S	ea	Ca
John Fulkerson	5	7
Yves Pons	5	8
Davonte Gaines	2	2
Jordan Bowden	1	1
Josiah James	1	1
Jalen Johnson	1	1
Lamonté Turner	1	7
Santiago Vescovi	1	1

## Floor Burns

(Diving Efforts)	Sea	Car
John Fulkerson	21	45
Davonte Gaines	13	13
Jordan Bowden	9	39
Lamonté Turner	8	26
Yves Pons	7	14
Santiago Vescov	i 7	7
Josiah James	5	5
Jalen Johnson	5	5
Drew Pember	3	3
Olivier Nkamhou	a 2	2

## Free Throws in

Final Four Minutes	
Davonte Gaines	2-2
Santiago Vescovi	12-13
Lamonté Turner	15-17
Jalen Johnson	8-9
Josiah James	7-8
John Fulkerson	11-14
Jordan Bowden	14-18
Yves Pons	6-8
Drew Pember	1-2
Olivier Nkamhoua	0-2

\* Includes all ties

<sup>^</sup> also includes <u>all</u> of OT



- Behind four double-figure scorers, Tennessee grabbed a 78-63 opening-night victory over UNC Asheville on Nov. 5, 2019, in Thompson-Boling Arena.
   After the Bulldogs (0-1) scored on their first possession of the second half, the Vols
- (1-0) proceeded to go on a 15-1 run to extend their lead to 20 points. UNC Asheville was
- held without a field goal for 5:31, as they were 0-0f-5 from the field during the stretch.

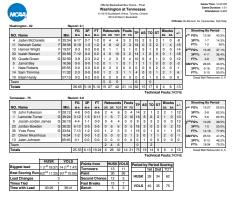
   Lamonté Turner helped Tennessee close out its first win of the season with 10 of his game-high 17 points coming in the second half while also leading the Vols with six assists on the night.
- Fellow upperclassman Yves Pons posted a career-high 15 points on 6-of-8 shooting while also tying his career-high with three blocks. He helped Tennessee control the glass, as he snagged seven rebounds.
- Pons was one of five Vols who collected six or more rebounds in the game, as the team finished with 49 boards, including 17 offensive rebounds. John Fulkerson tallied a game-high nine rebounds, as he nearly finished with a double-double (10 points).
- One of those players who finished with six or more rebounds was **Jalen Johnson**, who like Pons had a career night against the Bulldogs. Johnson finished the game with a career-high eight points, career-high six rebounds and he tied his career-high with a pair of assists.
- Freshmen Josiah-Jordan James, Olivier Nkamhoua and Dayonte Gaines all made their

						M 11/12/1	urra 9 Tho	y S	tate n-Bole	at To	enn a, K	ess ror/	ee k, To	m.			Offic	ilelis:	Terry Oplinsby, Br	Game Atten	Time: 9:07 Duration: 1 dance: 16,6 Gerald Willia
Aum	ay State - 63		R	ecord: 1	1-1																
NO.	. Name		Min	FG M-A	3P M-A		Ret			Fou PF I		TP	AS	то	ST	Blo BS	ecks BA	+/-	Shooti	ing By P 15-30	eriod 50,0%
23	KJ W Jams	F	28:22	4-6	2-3	0-0	1	4	5	0	1	10	3	0	0	2	0	-12	3PT%	8-14	57,1%
24	Anthony Smith	F	24:43	3-7	0-0	0-0	4	3	7	2	1	6	0	3	0	0	2	-8	FT%	6-7	85,7%
1	DeQuan Smitt	n G	31:20	3-7	0-4	0-0	0	1	1	2	2	6	3	2	1	0	0	-20	2nd FG%	8-26	30.8%
10	Tevin Brown	G	34:55	6-15	5-10	0-1	0	5	5	3	3	17	6	3	1	0	3	-15	3PT%	1-9	11,1%
14	Jaiveon Eaves	G	28:08	4-10	2-5	3-4	1	2	3	1	2	13	1	2	0	0	1	-6	FT%	2-4	50%
32	Damel Cowar	t	18:36	2-7	0-0	5-5	1	4	5	3	1	9	1	2	0	1	0	-17	GM FG%	23-56	41.1%
2	Chico Carter.	år.	08:08	0-2	0-0	0-0	0	2	2	1	ŝΙ	0	2	0	0	0	0	1	3PT%	9-23	39.1%
45	Jason Holliday		15:40	0-1	0-1	0-0	0	1	1	4	1	0	1	0	1	1	0	-16	FT%	8-11	72,7%
13	Devin Gilmore		10:08	1-1	0.0	0.1		1	2		il	2	o l	0	1	ò	n	-2	Dead	Ball Reb	ounds: 1, 0
Tear	n				1	-	1	2	3	-	+	0	-	1	÷	-	_	-			
Tota			_	23-56	9-23	8-11			34	19 1			17	13	4	4	6	-19	1		
NO,	Name		Min	FG M-A	3P N-A	FT M-A		DR	unds TOT	Fo	RD.	TP	AS	то	ST	BS.	ocks BA	+/-	1st FG%	ing By P	46.4%
10	John Fulkersor	n F	17:41																		
				3-4	0-0	3-5	2	7	9	4	4	9	3	2	2	0	0	23	3PT%	7-14	50.0%
1	Lamonte Turn			2-12	0-0	3-5 1-2	2 2	7	9	4	5	9 5	3 14	2	2 2	0	0	23 18	FT%	2.3	50.0% 66.7%
1 5	Lamonte Turni Josiah-Jordan	er G		2-12			0	3	5	1 0		5		0	2	1		18 17	FT% 2nd FG%	2-3 16-30	50.0% 66.7% 53.3%
5		er G James G	39:22	2-12	0-3	1-2	2	3	5	1	5	5	14	0	2	1	0	18 17 21	FT% 2 <sup>nd</sup> FG% 3PT%	2-3 16-30 5-8	50.0% 66.7% 53.3% 62.5%
5	Josiah-Jordan	er G James G	39:22 32:17	2-12 1-4 8-15 8-10	0-3	1-2 2-2 4-5 0-0	0 0 1	2 2 3	5 2 2 4	1 0 3 1	5 3 4 0	5 5 26 19	14 1 1 1	0 1 0 2	0 0	1 0 4	0	18 17 21 22	FT% 2 <sup>nd</sup> FG% 3PT% FT%	2-3 16-30 5-8 10-15	50,0% 66,7% 53,3% 62,5% 66,7%
5 23	Josiah-Jordan Jordan Bowde	or G James G n G	39:22 32:17 25:33	2-12 1-4 8-15	0-3 1-1 6-8	1-2 2-2 4-5	0 0	2 2	2 2	1 0 3	5 3 4	5 5 26 19 8	14	1 0	0 0	1 1 0	0	18 17 21	FT% 2 <sup>nd</sup> FG% 3PT% FT% GM FG%	2-3 16-30 5-8 10-15 29-58	50.0% 66.7% 53.3% 62.5% 66.7% 50.0%
5 23 35 21 13	Josiah-Jordan Jordan Bowde Yves Pons Olivier Nicamh Jalen Johnson	or G James G n G oua	39:22 32:17 25:33 38:20 18:18 18:24	2-12 1-4 8-15 8-10 3-5 3-6	0-3 1-1 6-8 3-4 0-0 1-4	1-2 2-2 4-5 0-0 2-4 0-0	0 0 1 3 0	3 2 2 3 4 2	5 2 2 4 7 2	1 0 3 1 3 0	5 3 4 0 2 1	5 5 26 19 8 7	14 1 1 1 0 1	0 1 0 2 1 0	0 0 0	1 1 0 4 0 0	0 0 1 1 1 0	18 17 21 22 -2 5	FT% 2 <sup>nd</sup> FG% 3PT% FT% GM FG% 3PT%	2-3 16-30 5-8 10-15 29-58 12-22	50,0% 68,7% 53,3% 62,5% 68,7% 50,0% 54,5%
5 23 35 21 13 0	Josiah-Jordan Jordan Bowde Yves Pons Olivier Nkamhi Jalen Johnson Davonte Gaine	or G James G n G oua	39:22 32:17 25:33 38:20 18:18 18:24 02:00	2-12 1-4 8-15 8-10 3-5 3-6 0-0	0-3 1-1 6-8 3-4 0-0 1-4 0-0	1-2 2-2 4-5 0-0 2-4 0-0 0-0	2 0 0 1 3 0	3 2 2 3 4 2 0	5 2 2 4 7 2 0	1 0 3 1 3 0 1	5 3 4 0 2 1 0	5 5 26 19 8 7 0	14 1 1 1 0 1	0 1 0 2 1 0 1	0 0 0 0	1 0 4 0 0 0 0	0 0 1 1 1 0 0 0	18 17 21 22 -2 5 -4	FT% 2 <sup>nd</sup> FG% 3PT% FT% GM FG% 3PT% FT%	2-3 16-30 5-8 10-15 29-58 12-22 12-18	50,0% 68,7% 53,3% 62,5% 60,7% 50,0% 54,5% 66,7%
5 23 35 21 13 0 33	Josiah-Jordan Jordan Bowde Yves Pons Ofivier Nkamh Jalen Johnson Davonte Geine Zach Kent	or G James G n G oua	39:22 32:17 25:33 38:20 18:18 18:24 02:00 05:41	2-12 1-4 8-15 8-10 3-5 3-6 0-0 1-2	0-3 1-1 6-8 3-4 0-0 1-4 0-0 1-2	1-2 2-2 4-5 0-0 2-4 0-0 0-0 0-0	0 0 1 3 0 0	3 2 2 3 4 2 0 2	5 2 2 4 7 2	1 0 3 1 3 0 1 1 1	5 3 4 0 2 1 0 0	5 5 26 19 8 7 0 3	14 1 1 1 0 1 0 0	0 1 0 2 1 0 1 1	0 0 0 0 0	1 0 4 0 0 0 0 0	0 0 1 1 1 0 0	18 17 21 22 -2 5 -4 -5	FT% 2 <sup>nd</sup> FG% 3PT% FT% GM FG% 3PT% FT%	2-3 16-30 5-8 10-15 29-58 12-22 12-18	50,0% 68,7% 53,3% 62,5% 68,7% 50,0% 54,5%
5 23 35 21 13 0	Josiah-Jordan Jordan Bowde Yves Pons Olivier Nkamhi Jalen Johnson Davonte Gaine	or G James G n G oua	39:22 32:17 25:33 38:20 18:18 18:24 02:00	2-12 1-4 8-15 8-10 3-5 3-6 0-0	0-3 1-1 6-8 3-4 0-0 1-4 0-0	1-2 2-2 4-5 0-0 2-4 0-0 0-0	2 0 1 3 0 0 1	3 2 2 3 4 2 0	5 2 2 4 7 2 0	1 0 3 1 3 0 1	5 3 4 0 2 1 0	5 5 26 19 8 7 0 3 0	14 1 1 1 0 1	0 1 0 2 1 0 1	0 0 0 0	1 0 4 0 0 0 0	0 0 1 1 1 0 0 0	18 17 21 22 -2 5 -4	FT% 2 <sup>nd</sup> FG% 3PT% FT% GM FG% 3PT% FT%	2-3 16-30 5-8 10-15 29-58 12-22 12-18	50,0% 68,7% 53,3% 62,5% 60,7% 50,0% 54,5% 66,7%
5 23 35 21 13 0 33 3	Josiah-Jordan Jordan Bowde Yves Pons Olivier Nkamin Jalen Johnson Davonte Gaine Zach Kent Drew Pember	or G James G n G oua	39:22 32:17 25:33 38:20 18:18 18:24 02:00 05:41	2-12 1-4 8-15 8-10 3-5 3-6 0-0 1-2	0-3 1-1 6-8 3-4 0-0 1-4 0-0 1-2	1-2 2-2 4-5 0-0 2-4 0-0 0-0 0-0	2 0 1 3 0 0 1	3 2 2 3 4 2 0 2	5 2 4 7 2 0 2 1	1 0 3 1 3 0 1 1 1	5 3 4 0 2 1 0 0	5 5 26 19 8 7 0 3	14 1 1 1 0 1 0 0	0 1 0 2 1 0 1 1	0 0 0 0 0	1 0 4 0 0 0 0 0	0 0 1 1 1 0 0	18 17 21 22 -2 5 -4 -5	FT% 2 <sup>nd</sup> FG% 3PT% FT% GM FG% 3PT% FT%	2-3 16-30 5-8 10-15 29-58 12-22 12-18	50,0% 68,7% 53,3% 62,5% 60,7% 50,0% 54,5% 66,7%
5 23 35 21 13 0 33 3 Tean	Josiah-Jordan Jordan Bowde Yves Pons Olivier Nkamin Jalen Johnson Davonte Gaine Zach Kent Drew Pember n	or G James G n G oua	39:22 32:17 25:33 38:20 18:18 18:24 02:00 05:41	2-12 1-4 8-15 8-10 3-5 3-6 0-0 1-2	0-3 1-1 6-8 3-4 0-0 1-4 0-0 1-2	1-2 2-2 4-5 0-0 2-4 0-0 0-0 0-0	2 0 1 3 0 0 1	3 2 2 3 4 2 0 2 0	5 2 2 4 7 2 0 2	1 0 3 1 3 0 1 1 1	5 3 4 0 2 1 0 0	5 5 26 19 8 7 0 3 0	14 1 1 1 0 0 0 0	0 1 0 2 1 0 1 1 0 1	0 0 0 0 0	1 1 0 4 0 0 0 0	0 0 1 1 1 0 0 1 0	18 17 21 22 -2 5 -4 -5 0	FT% 2nd FG% 3PT% FT% GM FG% 3PT% FT% Dead	2-3 16-30 5-8 10-15 29-58 12-22 12-18	50,0% 68,7% 53,3% 62,5% 60,7% 50,0% 54,5% 66,7%
5 23 35 21 13 0 33 3 Tean	Josiah-Jordan Jordan Bowde Yves Pons Olivier Nkamin Jalen Johnson Davonte Gaine Zach Kent Drew Pember n	er G James G n G oua	39:22 32:17 25:33 38:20 18:18 18:24 02:00 05:41 02:24	2-12 1-4 8-15 8-10 3-5 3-6 0-0 1-2 0-0 29-58	0-3 1-1 6-8 3-4 0-0 1-4 0-0 1-2 0-0	1-2 2-2 4-5 0-0 2-4 0-0 0-0 0-0	2 0 1 3 0 0 1	3 2 2 3 4 2 0 2 0	5 2 4 7 2 0 2 1	1 0 3 1 3 0 1 1 1 1	5 3 4 0 2 1 0 0	5 5 26 19 8 7 0 3 0	14 1 1 1 0 0 0 0	0 1 0 2 1 0 1 1 0 1	0 0 0 0 0	1 1 0 4 0 0 0 0	0 0 1 1 1 0 0 1	18 17 21 22 -2 5 -4 -5 0	FT% 2nd FG% 3PT% FT% GM FG% 3PT% FT% Dead	2-3 16-30 5-8 10-15 29-58 12-22 12-18	50,0% 68,7% 53,3% 62,5% 60,7% 50,0% 54,5% 66,7%
5 23 35 21 13 0 33 3 Tear	Josish-Jordan Jordan Bowde Yves Pons Olivier Nisamh Jelen Johnson Davonte Geine Zach Kant Drew Pernber n.	or G James G n G oua	39:22 32:17 25:33 38:20 18:18 18:24 02:00 05:41 02:24	2-12 1-4 8-15 8-10 3-6 3-6 0-0 1-2 0-0 29-58	0-3 1-1 6-8 3-4 0-0 1-4 0-0 1-2 0-0	1-2 2-2 4-5 0-0 2-4 0-0 0-0 0-0	2 0 0 1 3 0 0 0 1 0 0 9	3 2 2 3 4 2 0 2 0 1	5 2 4 7 2 0 2 1	1 0 3 1 3 0 1 1 1 1 1 1 1 1 1 1 1 1 1 1	5 3 4 0 2 1 0 0	5 5 26 19 8 7 0 3 0 0 82	14 1 1 1 1 0 1 0 0 0	0 1 0 2 1 0 1 1 0 1 1 9	0 0 0 0 0 0 0 4	1 1 0 4 0 0 0 0 0	0 0 1 1 1 0 0 1 0	18 17 21 22 -2 5 -4 -5 0	FT% 2nd FG% 3PT% FT% GM FG% 3PT% FT% Dead	2-3 16-30 5-8 10-15 29-58 12-22 12-18	50,0% 68,7% 53,3% 62,5% 60,7% 50,0% 54,5% 66,7%
5 23 35 21 13 0 33 3 Team	Josish-Jordan Jordan Bowde Yves Pons Olivier Nkamih Jelen Johnson Davonte Gaine Zach Kant Drew Pernber n	or G James G n G oua s  MURR 12 (1 <sup>st</sup> 1:41)	39:22 32:17 25:33 38:20 18:18 18:24 02:00 05:41 02:24 TEN	2-12 1-4 8-15 8-10 3-5 3-6 0-0 1-2 0-0 29-58	0-3 1-1 6-8 3-4 0-0 1-4 0-0 1-2 0-0 12-22 Point	1-2 2-2 4-5 0-0 2-4 0-0 0-0 0-0 12-18	2 0 0 1 3 0 0 0 1 0 0 9	3 2 2 3 4 2 0 2 0 1 26	5 2 2 4 7 2 0 2 1 1 35	1 0 3 1 3 0 1 1 1 1 1 1 1 1 1 1 1 1 1 1	5 3 4 0 2 1 0 0	5 5 26 19 8 7 0 3 0 0 82	14 1 1 1 1 0 1 0 0 0	0 1 0 2 1 0 1 1 1 0 1 1 9	2 0 0 0 0 0 0 0 0 0	1 1 0 4 0 0 0 0 0	0 0 1 1 1 0 0 1 0	18 17 21 22 -2 -5 -4 -5 0	FT% 2nd FG% 3PT% FT% GM FG% 3PT% FT% Dead	2-3 16-30 5-8 10-15 29-58 12-22 12-18	50,0% 68,7% 53,3% 62,5% 60,7% 50,0% 54,5% 66,7%
5 23 35 21 13 0 33 3 Team Tota	Josiah-Jordan Jordan Bowde Yves Pons Olivier Namih Jalen Johnson Davonte Gaint Zach Kent Drew Pember n. Jals Jest lead t Scoring Run	or G James G n G oua s  MURR 12 (1 <sup>st</sup> 1:41)	39:22 32:17 25:33 38:20 18:18 18:24 02:00 05:41 02:24	2-12 1-4 8-15 8-10 3-5 3-6 0-0 1-2 0-0 29-58	0-3 1-1 6-8 3-4 0-0 1-4 0-0 1-2 0-0 12-22 Point Turns Paint	1-2 2-2 4-5 0-0 2-4 0-0 0-0 0-0 12-18	2 0 0 1 3 0 0 0 1 1 0 9	3 2 2 3 4 2 0 2 0 1 26	5 2 2 4 7 2 0 2 1 1 35	1 0 3 1 1 3 0 1 1 1 1 1 1 1 1 1 1 1 1 1	5 3 4 0 2 1 0 0	5 5 28 19 8 7 0 3 0 82	14 1 1 1 1 0 1 0 0 0 0	0 1 0 2 1 0 1 1 1 9 echi	2 0 0 0 0 0 0 0 0 0	1 1 0 4 0 0 0 0 0 0 0 0 0 2 1 Fou	0 0 1 1 1 1 0 0 1 1 0 0 1 1 0 0 0 1 1 0	18 17 21 22 5 4 -5 0	FT% 2nd FG% 3PT% FT% GM FG% 3PT% FT% Dead	2-3 16-30 5-8 10-15 29-58 12-22 12-18	50,0% 68,7% 53,3% 62,5% 60,7% 50,0% 54,5% 66,7%
5 23 35 21 13 0 33 3 Tear Tota	Josiah-Jordan Jordan Bowde Ywas Pons Olivier Nsamh Jalen Johnson Dawonte Gaine Zach Kent Drew Pember n Issamber Sest lead & Scoring Run d Changes	or G James G n G oua ss  MURR 12 (1 <sup>st</sup> 1:41) 8 (1 <sup>st</sup> 7:38)	39:22 32:17 25:33 38:20 18:18 18:24 02:00 05:41 02:24 TEN 19 (2 <sup>nd</sup>	2-12 1-4 8-15 8-10 3-5 3-6 0-0 1-2 0-0 29-58	0-3 1-1 6-8 3-4 0-0 1-2 0-0 12-22 Point Turn Paint Seco	1-2 2-2 4-5 0-0 2-4 0-0 0-0 0-0 12-18 s from	2 0 0 1 3 0 0 0 1 1 0 0 0 0 0 1 9	3 2 2 3 4 2 0 2 0 1 26	5 2 2 4 7 2 0 2 1 1 35	1 0 3 1 3 0 1 1 1 1 1 1 1 1 1 1 1 1 1 1	5 3 4 0 2 1 0 0	5 5 26 19 8 7 0 3 0 82	14 1 1 1 1 0 1 0 0 0	0 1 0 2 1 0 1 1 1 9 echi	2 0 0 0 0 0 0 0 0 0	1 1 0 4 0 0 0 0 0 0 0 0 0 0 0 0 0 0 0 0	0 0 1 1 1 0 0 1 0 4	18 17 21 22 5 4 -5 0	FT% 2nd FG% 3PT% FT% GM FG% 3PT% FT% Dead	2-3 16-30 5-8 10-15 29-58 12-22 12-18	50,0% 68,7% 53,3% 62,5% 60,7% 50,0% 54,5% 66,7%
5 23 35 21 13 0 33 3 Tear Tota	Josiah-Jordan Jordan Bowde Yves Pons Olivier Namih Jalen Johnson Davonte Gaint Zach Kent Drew Pember n. Jals Jest lead t Scoring Run	MURR 12 (1 <sup>st</sup> 1;41) 8 (1 <sup>st</sup> 7;38)	39:22 32:17 25:33 38:20 18:18 18:24 02:00 05:41 02:24 TEN 19 (2 <sup>nd</sup>	2-12 1-4 8-15 8-10 3-5 3-6 0-0 1-2 0-0 29-58	0-3 1-1 6-8 3-4 0-0 1-2 0-0 12-22 Point Turn Paint Seco	1-2 2-2 4-5 0-0 2-4 0-0 0-0 0-0 12-18	2 0 0 1 3 0 0 0 1 1 0 0 0 0 0 1 9	3 2 2 3 4 2 0 2 0 1 26	5 2 2 4 7 2 0 2 1 1 35	1 0 3 1 1 3 0 1 1 1 1 1 1 1 1 1 1 1 1 1	5 3 4 0 2 1 0 0	5 5 26 19 8 7 0 3 0 82 Pe	14 1 1 1 1 0 0 0 0 0	0 1 0 2 1 0 1 1 1 0 1 1 9 echi	2 0 0 0 0 0 0 0 0 0 0 0 0	1 1 0 4 0 0 0 0 0 0 0 1 Fou	0 0 1 1 1 1 0 0 1 0 4 wiles: N	18 17 21 22 5 4 -5 0	FT% 2nd FG% 3PT% FT% GM FG% 3PT% FT% Dead	2-3 16-30 5-8 10-15 29-58 12-22 12-18	50,0% 68,7% 53,3% 62,5% 60,7% 50,0% 54,5% 66,7%
5 23 35 21 13 0 33 3 Tear Tot:	Josiah-Jordan Jordan Bowde Ywas Pons Olivier Nsamh Jalen Johnson Dawonte Gaine Zach Kent Drew Pember n Issamber Sest lead & Scoring Run d Changes	or G James G n G oua ss  MURR 12 (1 <sup>st</sup> 1:41) 8 (1 <sup>st</sup> 7:38)	39:22 32:17 25:33 38:20 18:18 18:24 02:00 05:41 02:24 TEN 19 (2 <sup>nd</sup>	2-12 1-4 8-15 8-10 3-6 3-6 0-0 1-2 0-0 29-58 IN 0:34) 0:34)	0-3 1-1 6-8 3-4 0-0 1-2 0-0 12-22 Point Turn Paint Seco	1-2 2-2 4-5 0-0 0-0 0-0 0-0 12-18 s from overs	2 0 0 1 3 0 0 0 1 1 0 0 0 0 0 1 9	3 2 2 3 4 2 0 2 0 1 26	5 2 2 4 7 2 0 2 1 1 35	1 0 3 1 3 0 1 1 1 1 1 1 1 1 1 1 1 1 1 1	5 3 4 0 2 1 0 0	5 5 26 19 8 7 0 3 0 82 Pe	14 1 1 1 1 0 1 0 0 0 0	0 1 0 2 1 0 1 1 1 0 1 1 9 echi	2 0 0 0 0 0 0 0 0 0 0 0 0 0 0 0 0 0 0 0	1 1 0 4 0 0 0 0 0 0 0 0 0 2 1 Fou	0 0 1 1 1 1 0 0 1 1 0 0 1 1 0 0 0 1 1 0	18 17 21 22 5 4 -5 0	FT% 2nd FG% 3PT% FT% GM FG% 3PT% FT% Dead	2-3 16-30 5-8 10-15 29-58 12-22 12-18	50,0% 68,7% 53,3% 62,5% 68,7% 50,0% 54,5% 66,7%

- Behind a career-high 26 points from Jordan Bowden. Tennessee extended its nation leading home win streak to 28 games with an 82-63 win over Murray State on Nov. 12.
- Jobbs with order with state of the Country of the C second half (Murray State's entire team totaled 19 second-half points).
- For the second consecutive game, Vols junior Yves Pons set a career-high in points
- Senior guard Lamonté Turner dished out a career-high 14 assists and committed zero turnovers. Turner's 14 assists were the most by a Vol in a single game since Jan. 19, 1994 (LaMarcus Golden)
- Junior forward **John Fulkerson**, for the second straight game, narrowly missed out on a double-double with nine points and nine rebounds
- Tennessee (2-0) trailed by as many as 12 points in the first half and faced a nine-point deficit heading into halftime. After the Vols and Racers battled evenly to start the second half, the Tennessee offense came alive with a 14-4 run, capped by a three-point play from Fulkerson that put the Vols in front, 64-58.
- Fulkerson's three-point play was preceded by a 3-pointer from Bowden, which gave Tennessee its first lead since the 18:53 mark of the first half.

  Following the run that put the Vols in front for good, Tennessee went on to close the
- game on a 16-0 run holding Murray State (1-1) scoreless over the final 7:21.

  In the opening frame, Murray State led for more than 18 minutes and took a 44-35 lead into the break. It marked only the fourth time since the start of the 2017-18 season that Tennessee had trailed at the break at home.
- Pons led all scorers in the first half with 13 points

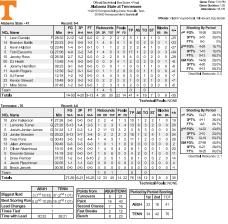


- A balanced effort on both sides of the floor, along with double-digit scoring outputs from four different players, pushed Tennessee to a 75-62 victory over 20th-ranked Washington on Nov. 16, 2019, in the James Naismith Classic at Scotiabank Arena in Toronto.

  • The game marked the first time any University of Tennessee athletic team had competed
- The Vols improved to 3-0 for the third consecutive season, while Washington fell to 2-1.
- UT was led by senior **Jordan Bowden**, who poured in a game-high-tying 18 points, with 15 coming in the game's first half. His point total left him just five shy of becoming the 51st member of Tennessee's 1.000-Point Club.
- Junior John Fulkerson was a force in the paint, scoring 14 points and grabbing six rebounds. Fulkerson was also integral in putting Washington forward Isaiah Stewart into foul trouble early in the first half.
- Fellow Vols iunior Yves Pons put together another solid performance, tallying 15 points or reach that total for the third consecutive game.

  Freshman Josiah-Jordan James had a perfect shooting night, making all four of his
- shots from the field. His performance was good enough for season-highs in both points (9) and assists (5).
- An 11-2 scoring run early in the first half, gave UT a 16-7 lead, and it maintained its lead
- for the duration of the game.

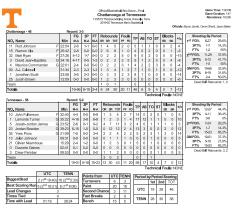
  The Vols were lights-out from the field in the first half, shooting 55 percent overall and 62.5 percent from behind the 3-point arc, knocking down five of their eight attempts from long range.
- The Vols assisted on all 15 of their made field goals in the first half
- In the second half, the Orange & White fended off shooting struggles, holding the Huskies to a 37-percent shooting mark in the half, never allowing the lead to slip to fewer than seven points.
- Tennessee closed the contest netting its final 12 points from the free-throw line, with senior Lamonte Turner going 9-for-10 from the line down the stretch. Turner finished the night with 16 points, a game-high eight assists and a season-high seven rebounds. He was named the game's Most Valuable Player.
- The Huskies were led by Nahziah Carter who tallied a double-double with 18 points



- Lamonté Turner and Jordan Bowden both passed career milestones in the Vols' 76-41 victory over Alabama State Nov. 20, 2019, in Thompson-Boling Arena.
- For the second consecutive season, Tennessee had two players join the 1000-Point Club in the same game. Last season, Grant Williams and Admiral Schofield reached the milestone against Louisville (Nov. 21, 2018). This season, it was Turner and Bowden, becoming the 51st and 52nd Vols to score 1,000 career points.
- Bowden finished with a game-high 16 points, while Turner added 13 points to go along with a game-high six assists. Turner has had six or more assists in every game this season and came into the contest ranked second in the country with 9.3 assists per game.
- Josiah-Jordan James snagged a game-high 13 rebounds, the first time a Tennessee player has had 10 or more boards this season. The Vols finished with a +15 rebounding margin in the game.
- James became the first Tennessee freshman guard to grab 10 or more rebounds since
- Armani Moore had 11 on Jan. 19, 2013, in a win over Mississippi State.

  When Oliver Nkamhoua subbed in for junior John Fulkerson with 3:50 remaining in the game, it marked the first time this season UT's entire four-man freshman class was on the floor simultaneously. In the 3:14 that they were on the floor together, Tennessee went on
- a 12-1 run, including nine points from freshmen.

   Tennessee's defensive effort helped it build the lead out to as much as 37 points as the Big Orange closed the game with a 24-6 run.
- With the victory. Tennessee extended its home winning streak to 29 games, the longest active streak in Division I.



- Led by double-double performances from Lamonté Turner and Jordan Bowden, No. 17 Tennessee claimed to a 58-46 victory over Chattanooga on Nov. 25, 2019, in Thompson-
- Boling Arena.

   With the win over the Mocs, the Vols extended their nation-leading home win streak to 30 games.
- The double-double was the first for Turner in his collegiate career. He finished the night with a game-high 12 assists to go along with a game-high 17 points. It was the first double-double for any Tennessee player this season, and he accomplished the feat at the 17:13 mark of the second half.
- Less than 10 minutes later. Bowden recorded his first collegiate double-double with his 10th rebound at the 8:07 mark in the second half. He finished the game with 13 points and 12 rebounds.
- It was the second time in the Rick Barnes era that two Vols recorded a double-double
- The second united in the NACE ballings and the Vols recorded a double-double in the same game.
   For the second consecutive game, freshman guard Josiah-Jordan James pulled down double-digit rebounds. He totaled 11 rebounds in the triumph, including a game-high four on the offensive glass.
- Despite the stellar performances from the Vols' backcourt trio, Chattanooga kept the game within three buckets until midway through the second half.
   Tennessee held the Mocs without a point for a stretch of 4:28 to extend its lead to 16
- points with 5:33 remaining in the game. It was UT's largest lead of the night. From then
- points with 13.5 elementing in the game. It was 01's largest lead of the hight. From their on, UT led by double digits.

   David Jean-Baptiste and Matt Ryan led the Mocs with nine points each as Chattanooga failed to have a player score in double figures



Florida State 60 (6-1 ## Player 
00 Rayquan Evar 
01 Raiquan Gray 
02 Anthony Polite 
03 Trent Forrest 
04 Patrick William 
05 Balsa Koprivic 
10 Malik Osborne 
15 Dominik Olejn 
23 M.J. Walker 
24 Devin Vassell 
31 Wyatt Wikes 
31 Wyatt Wikes 1-3 1-5 3-11 4-6 2-2 1-1 1-3 3-10 2-9 0-0 0-3 0-0 0-0 1-1 0-0 1-3 1-4 0-0 0-0 3-5 0-1 4-4 1-4 0-0 3-5 8-10 0-0 9 8 8 4 2 10 13 0 Balsa Koprivica Malik Osborne Dominik Olejni M.J. Walker Devin Vassell Wyatt V TEAM FG % 1st: 12-25 48.0% 3FG % 1st: 1-5 20.0% FT % 1st: 4-7 57.1% 2nd: 7-29 24.1% 2nd: 2-6 33.3% 2nd: 15-22 68.2% 4-14 0-1 2-6 1-2 0-0 0-0 3-10 4-8 20 0 9 2 0 0 11 1-4 0-1 0-3 0-0 0-0 0-0 2-7 2-6 11-14 0-0 5-5 0-0 0-0 0-0 3-3 3-4 36 6 29 29 2 8 37 38 FG % 1st: 7-22 31.8% 3FG % 1st: 2-10 20.0% FT % 1st: 8-10 80.0% 2nd: 7-20 35.0% 2nd: 3-12 25.0% 2nd: 16-19.84.2%

Last FG - FSU 2nd-08:38, TENN 2nd-00:02.

- A poor shooting night and an early 12-point deficit brought the Tennessee basketball team its first loss of the season in a 60-57 result against Florida State at the Emerald
- team its uses on Nov. 29, 2019.

   Tennessee junior **Yves Pons** put in a solid performance in his sixth straight start, tallying 13 points and a career-high 10 rebounds for his first career double-double. Pons also recorded three blocks, marking his fifth multi-block game of the season and keeping his six-game block streak alive.

  Senior Lamonté Turner was big from the charity stripe, knocking down 11 of his 14
- free throw attempts. Turner finished the night with a game- and season-high 20 points. Freshman Josiah-Jordan James added a season-high-tying nine points while also
- pulling down seven rebounds.

   The Seminoles jumped out to an early lead, using a 10-0 run in the first half to put the Vols in a 12-point hole. The run was ceased by a dunk from Pons, who cut down the middle of the lane on a dish from James.

  Over the next seven minutes of play, the Vols fought their way back, outscoring FSU 15-8
- to cut the deficit to 22-17 with 7:06 remaining in the opening half.
- Following an evenly matched end to the half, UT fended off the Seminoles' offense in the final minute to hold the score at 29-24 in favor of Florida State as both teams headed to the locker rooms.
- Florida State came out of the halftime break in the same fashion they opened the first stanza. The Seminoles came out quick, outscoring UT 11-5 in the first five minutes of the second frame, extending their lead to 40-29.

  • The final 15 minutes of action provided a lot of back-and-forth basketball, with the Vols
- cutting the Seminole lead to as few as three points. However, several key buckets and stops from FSU in the game's latter stages cemented the final outcome



| In Off 2nd Fast | Points | Paint T/O Chance Break Bench TENN 30 4 9 0 13 | VCU 28 12 8 0 14 | Last FG - TENN 2nd-00:01,VCU 2nd-00:05. Largest lead - TENN by 13 2nd-19:52, VCU by 2 1st-15:12 FENN led for 31:45. VCU led for 03:13. Game was tied for 05:00

- With 1.7 seconds remaining and the score tied at 69-69, Tennessee senior Lamonté Turner buried a 3-pointer from the corner to lift the Volunteers to a 72-69 victory over VCU on Nov. 30, 2019, at the Emerald Coast Classic.
- Turner's buzzer-beater capped his 12-point, seven-assist performance, which also featured with three steals. He was named to the six-man Emerald Coast Classic All-Tournament Team.
- Vols junior John Fulkerson scored a career-high 17 points and racked up seven rebounds
- Senior **Jordan Bowden** was incredibly efficient from the field, knocking down four of his six shots from the field while draining all six of his attempts from the foul line to finish with 14 points
- Off the bench, junior **Jalen Johnson** was critical to the Vols' early first-half run, knocking
- down two big buckets to help give Tennessee its 11-point halftime advantage.

  With less than a minute remaining and UT holding a 67-66 edge, Fulkerson blocked
- With resident a fundamental minimum entraining and or footing a 50-96 edge, runerson blocked Deviante Jenkins' layup attempt and grabbed the ensuing rebound.
   After getting fouled, Fulkerson knocked down both free throws before Jenkins came right back down the floor to hit a three to tie things up at 69 apiece.
- With the game tied, Turner knocked down his second three of the night and sealed
- the win.

   Forward Marcus Santos-Silva led the Rams with 22 points, 11 rebounds and a pair of steals



- defensive battle to No. 13 Memphis at a sold-out Thompson-Boling Arena, 51-47, on Dec
- Tennessee's 25 percent (15-for-60) shooting mark from the field was the lowest of the Rick Barnes era.
- Despite the Vols' scoring struggles as a team, freshman Josiah-Jordan James posted a career-high 14 points that led all scorers in the loss.
- The Vols (7-2) and Tigers battled evenly to begin the second half after Memphis (9-1) took a one-point lead into halftime. Memphis gained a bit of separation at the 12:03 mark after **Tyler Harris** and **D.J. Jeffries** made back-to-back threes to put the Tigers in front,

After a 3-pointer from **Jordan Bowden** and a conversion on a contested layup from John Fulkerson, Tennessee took its first lead in more than eight minutes of game time at 43-42 on a **Yves Pons'** turnaround jumper in the lane with 5:56 remaining.

Over the course of the game's next four minutes, the lead changed hands four times

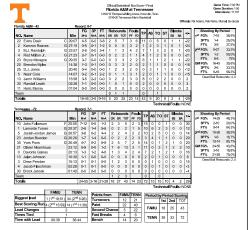
- before Memphis' **Damion Baugsh** hit a corner 3-pointer at the 1:43 mark.

   With Tennessee trailing 49-47 with 20 seconds remaining, Pons missed the front end of a one-and-one, and the Tigers grabbed the rebound. **Alex Lomax** then made two free throws to seal the game.
- Despite a sluggish start from the field, Tennessee built a 17-5 lead over the game's first 12 minutes. During that stretch, the Vols held Memphis to a 1-for-13 shooting mark, as the Tigers went more than 11 minutes between field goals.
- James paced the Vols early on, scoring Tennessee's first eight points and 11 of its first
- 15. In the first six minutes of action, he also grabbed three rebounds and had two steals.
  After the Vols' initial spurt, Memphis fought back for the remainder of the first half, eventually taking a 25-24 lead into the break on a Harris layup as the clock expired.
- Three Tennessee true freshmen James, Drew Pember and Davonte Gaines combined to score 17 of the Vols' 24 first-half points

	Ç					Jac	ksc	al Bas invilli horpsd 3-20 Te	e St	ate	at T	enn	ess No. To			on	cials: I	CRL BL	ndelt, Jr., Clarric	Atte	Durati
lade	orrville State -	53	R	ecord: 4																	
				FG	3P	FT		pou		Fo		TP	20	TO	ST		icks	+/-		ting By F	
NO.	Name		Min	M-A	M-A	M-A		DR	TOT		FD		2	9	31	88	BA	F	151 FG%	11-26	42.
11	Kayne Henry	F	26:15	3-9	0-1	0-1	3	7	10	2	2	6	4	0	1	2	2	-11	3PT%		27.
24	Martin Roub	F	23:34	2-6	1-5	0-0	0	4	4	3	1	5	1	0	0	2	0	-17	FT%	1-4	- 2
00	Derrick Cook	0		1-2	0-0	0-0	0	1	1	1	0	2	1	4	0	0	1	-15	2nd FG%	9-28	32.
4	Ty Hudson	G		4-6	3-3	0-2	0	2	2	2	2	11	3	3	1	0	0	-24	3PT%		33.
13	Elias Harden	0	18:48	2-4	1-2	0-1	0	0	0	1	2	5	1	3	1	0	0	-21	FT%	6-11	54,
2	Jacara Cross		21:42	3-8	0-0	3-4	2	3	5	1	3	9	0	2	0	0	2	-12	GM FG%	20-54	37.
3	Maros Zelizna	ík.	01:42	0-1	0-0	0-0	0	0	0	0	0	0	0	0	0	0	0	0	ET%	7-15	30. 46
15	Derek St. Hila	ire	21:47	1-4	0-2	1-2	1	2	3	1	1	3	1	1	0	0	0	-6			
33	De'Torrion Wa	are	21:31	2-9	1-5	3-5	1	3	4	0	2	8	0	1	2	1	0	-1	Dese	1 Bull Ruit	ounts:
1	Cam Jones		11:43	2-4	0-1	0-0	0	1	1	0	1	4	0	2	0	0	1	1			
31	Marek Welsch	1	06:00	0-1	0-1	0-0	0	1	1	0	0	0	0	0	1	0	0	-4			
10	Juwan Perduc	,	01:47	0-0	0-0	0-0	0	0	0	0	0	0	0	0	0	0	0	0			
Teac	n		-		_	_	2	0	2			0		0	$\overline{}$	_					
Tota				20-54	6-20	7.15	9	24	33	11	14	53	11	18	8	5	-6	-22			
	essee - 75		R	ecord: 8									_	ech	nica		As: N				
Term			Min	FG M-A	3 3P M-A	FT MA	Re	bour		Fo	is FD	ΤP	AS	TO	ST		ds: Nocks BA		161 FG%	ting By F 12-32	37.
Term	essee - 75	on F	Min	FG	3P			bour	nds			<b>TP</b>	_			Blo	ocks	ONE	161 FG% 3PT%	12-32	37. 23.
Term NO.	essee - 75 Name		Min	FG M-A	3P M-A	M-A	OR	bour DR	nds ror	PF	FD 4		AS	то	ST	B86	ocks BA	*/= 30 21	1 <sup>61</sup> FG% 3PT% FT%	12.32 3.13 3.3	37. 23. 10
NO.	Name John Fulkersc	ner C	Min 25:21 31:28	FG M-A 8-11	3P M-A 0-0	M-A 0-0	OR 1	bour DR 2	nds ror	PF 2	FD 4 1 2	16	AS 1 11 6	то	ST 2 1 0	B8 0	BA 1	*/= 30	1 <sup>61</sup> FG% 3PT% FT% 2 <sup>64</sup> FG%	12.32 3.13 3.3 19.32	37. 23. 10 59.
NO.	Name John Fulkerso Lamonte Turr	ner C	Min 25:21 31:28 30:08	FG M-A 8-11 4-8	3P M-A 0-0 0-0	M-A 0-0 0-0	0R 1 1	bour DR 2 2	nds ror 3	2 3	FD 4	16	AS 1	TO 3 5	ST 2	BBs O O	BA 1 0	*/= 30 21	1 <sup>61</sup> FG% 3PT% FT% 2 <sup>rd</sup> FG% 3PT%	12-32 3-13 3-3 19-32 4-13	37, 23, 10 59, 30,
NO. 10 1 5	Name John Fulkerso Lamonte Turr Josiah-Jordan	ner C	Min 25 21 31 26 3 30 08 3 34 28	FG M-A 8-11 4-8 4-10	3P M-A 0-0 0-0 1-6	0-0 0-0 1-1	1 1 1	bour DR 2 2 5	nds ror 3 3 6	2 3 1	FD 4 1 2	16 8 10	AS 1 11 6	TO 3 5 1	ST 2 1 0	88 0 0 0	BA 1 0 0	*/- 30 21 24	1 <sup>61</sup> FG% 3PT% FT% 2 <sup>60</sup> FG% 3PT% FT%	12-32 3-13 3-3 19-32 4-13 3-3	37, 23, 10 59, 30, 10
10 1 5 23	Name John Fulkerso Lamonte Turr Josiah-Jordan Jordan Bowde	ner C	Min 25 21 31 26 3 30 08 3 34 28	FG M-A 8-11 4-8 4-10 7-15	3P M-A 0-0 0-0 1-6 4-10	0.0 0.0 1.1 1.1	1 1 1 0	bour pr 2 2 2 5	nds ror 3 3 6 3	2 3 1	4 1 2 2	16 8 10 19	1 11 6 2	TO 3 5 1 1	ST 2 1 0 3	88 0 0 0	BA 1 0 0	30 21 24 14	1 <sup>61</sup> FG% 3PT% FT% 2 <sup>nd</sup> FG% 3PT% FT% GM FG%	12-32 3-13 3-3 19-32 4-13 3-3 31-64	37. 23. 10 59. 30. 10 48.
NO. 10 1 5 23 35	Name John Fulkerso Lamonte Turr Josiah-Jordan Jordan Bowde Yves Pons	ner G n James G on G	Min 25.21 31.26 30.08 34.28 32.49	FG M-A 8-11 4-8 4-10 7-15 5-9	3P M-A 0-0 0-0 1-6 4-10 1-2	MA 0-0 0-0 1-1 1-1 0-0	0R 1 1 1 0 0	2 2 2 5 3	3 3 6 3	2 3 1 1 2	4 1 2 2 0	16 8 10 19 11	1 11 6 2 1	TO 3 5 1 1 0	ST 2 1 0 3 1	88 0 0 0 6	0 0 1	30 21 24 14 20	161 FG% 3PT% FT% 2nd FG% 3PT% FT% GM FG% 3PT%	12-32 3-13 3-3 19-32 4-13 3-3 31-64 7-26	37. 23. 10 56. 30. 10 46. 26.
NO. 10 1 5 23 35 13	Name John Fulkersc Lamonte Turr Josiah-Jordan Jordan Bowde Yvas Pons Jalen Johnson	n James G an G an G n	Min 25 21 31 26 30 08 34 28 32 49 09 31	FG M-A 8-11 4-8 4-10 7-15 5-9 0-3	3P MA 0-0 0-0 1-6 4-10 1-2 0-3	0.0 0.0 1.1 1.1 0.0 0.0	0R 1 1 1 0 0	bour pr 2 2 5 3 9	nds ror 3 3 6 3 9	2 3 1 1 2 1	4 1 2 2 0 0	16 8 10 19 11 0	1 11 6 2 1 0	TO 3 5 1 1 0 0	ST 2 1 0 3 1 0	88 0 0 0 0 0 6 0	0 0 1 1 0 0 1	30 21 24 14 20 0	1 <sup>61</sup> FG% 3PT% FT% 2 <sup>61</sup> FG% 3PT% FT% GM FG% 3PT% FT%	12-32 3-13 3-3 19-32 4-13 3-3 31-64 7-26 6-6	37. 23. 10 59. 30. 10 48. 26. 100.
NO. 10 1 5 23 35 13 21	Name John Fulkersc Lamonte Turr Josiah-Jordan Bowde Yvas Pons Jelen Johnson Ölivier Nkamh	ner C n James C an C n n nous	Min 25.21 31.28 30.08 34.28 32.49 09.31 15.48	FG M-A 8-11 4-8 4-10 7-15 5-9 0-3 2-4	3P M-A 0-0 0-0 1-6 4-10 1-2 0-3 0-0	0.0 0.0 1.1 1.1 0.0 0.0 0.0	0R 1 1 1 0 0 0	bour DR 2 2 5 3 9 1	3 3 6 3 9 1	2 3 1 1 2 1	4 1 2 2 0 0	16 8 10 19 11 0 4	1 11 6 2 1 0 0	TO 3 5 1 1 0 0	ST 2 1 0 3 1 0 0	88 0 0 0 0 0 0	1 0 0 1 1 0 1	30 21 24 14 20 0	1 <sup>61</sup> FG% 3PT% FT% 2 <sup>61</sup> FG% 3PT% FT% GM FG% 3PT% FT%	12-32 3-13 3-3 19-32 4-13 3-3 31-64 7-26	37. 23. 10 59. 30. 10 48. 26. 100.
NO. 10 1 5 23 35 13 21 0	Name John Fulkersc Lamonte Turr Josish-Jordan Jordan Bowde Yvas Pons Jelen Johnson Olivier Nikami Davonte Gain	ner C n James C en C n nous	Min 25 21 31 28 30 08 34 28 32 49 09 31 15 48 12 40	FG M-A 8-11 4-8 4-10 7-15 5-9 0-3 2-4 1-3	3P MA 0-0 0-0 1-6 4-10 1-2 0-3 0-0 1-3	84 00 00 11 11 00 00 44	0R 1 1 0 0 0 1	bour DR 2 2 5 3 9 1 2	3 3 6 3 9 1 3 0	2 3 1 1 2 1 1 2	4 1 2 2 0 0 0 2	18 8 10 19 11 0 4 7	1 11 6 2 1 0 0 3	TO 3 5 1 1 0 0 0	ST 2 1 0 3 1 0 0 0 0	88 0 0 0 0 0 0 0	0 0 1 1 0 1 1 0	30 21 24 14 20 0 7	1 <sup>61</sup> FG% 3PT% FT% 2 <sup>61</sup> FG% 3PT% FT% GM FG% 3PT% FT%	12-32 3-13 3-3 19-32 4-13 3-3 31-64 7-26 6-6	37. 23. 10 59. 30. 10 48. 26. 100.
NO. 10 1 5 23 35 13 21 0 3	Name  John Fulkersc Lamonte Tur Josish-Jordan Bowde Yves Pons Jelen Johnson Olivier Nkamt Davonte Gain Drew Pember	ner G n James G an G n nous es r	Min 25:21 31:28 30:08 34:28 32:49 09:31 15:48 12:40 04:17	FG M-A 8-11 4-8 4-10 7-15 5-9 0-3 2-4 1-3 0-2	3P M-A 0-0 0-0 1-6 4-10 1-2 0-3 0-0 1-3 0-1	MA 0-0 0-0 1-1 1-1 0-0 0-0 4-4 0-0	0R 1 1 0 0 0 1 0	5 3 9 1 2 0 0	3 3 6 3 9 1 3 0 0	2 3 1 1 2 1 1 2 1	FD 4 1 2 2 0 0 0 2 0	16 8 10 19 11 0 4 7	1 11 6 2 1 0 0 3	TO 3 5 1 1 0 0 0 0 0 0 0	ST 2 1 0 3 1 0 0 0 0 0	88 0 0 0 0 0 0 0 0	0 0 1 1 0 1 1 0 1	90 21 24 14 20 0 0 7	161 FG% 3PT% FT% 246 FG% 3PT% FT% GM FG% 3PT% FT%	12-32 3-13 3-3 19-32 4-13 3-3 31-64 7-26 6-6	37. 23. 10 59. 30. 10 48. 26. 100.
NO. 10 1 5 23 35 13 21 0 3 4	Name John Fulkersc Lamonte Turr Josish-Jordan Bowds Yves Pons Jelen Johnson Olivier Nikami Davonte Gain Draw Pembel Jacob Flesch Brock Jancek	ner G n James G an G n nous es r	Min 25.21 31.28 30.08 34.28 32.49 09.31 15.48 12.40 04:17 01:47	FG M-A 8-11 4-8 4-10 7-15 5-9 0-3 2-4 1-3 0-2 0-1	3P M-A 0-0 0-0 1-6 4-10 1-2 0-3 0-0 1-3 0-1	0.0 0.0 1.1 1.1 0.0 0.0 4.4 0.0 0.0	0R 1 1 0 0 0 1 0 0	5 3 9 1 2 0 0 0	3 3 6 3 9 1 3 0 0 0	2 3 1 1 2 1 1 2 1 0	FD 4 1 2 2 0 0 0 2 0 0	18 8 10 19 11 0 4 7 0	AS 1 11 6 2 1 0 0 3 0 1	TO 3 5 1 1 0 0 0 0 0 0 0 0	ST 2 1 0 3 1 0 0 0 0 0 0	0 0 0 0 0 0 0 0	0 0 1 1 0 1 0 1 0 0 1 0 0 1 0 0 0 0 0 0	30 21 24 14 20 0 0 7 6	161 FG% 3PT% FT% 246 FG% 3PT% FT% GM FG% 3PT% FT%	12-32 3-13 3-3 19-32 4-13 3-3 31-64 7-26 6-6	37. 23. 10 59. 30. 10 48. 26. 100.
NO. 10 1 5 23 35 13 21 0 3 4 30 Tear	Name John Fulkersc Lamonte Turr Josish-Jordan Jordan Bowde Yves Pons Jelen Johnson Olivier Nkami Drown Pember Jacob Flesch Brock Jancek	ner G n James G an G n nous es r	Min 25.21 31.28 30.08 34.28 32.49 09.31 15.48 12.40 04:17 01:47	FG M-A 8-11 4-8 4-10 7-15 5-9 0-3 2-4 1-3 0-2 0-1 0-0	3P M-A 0-0 0-0 1-6 4-10 1-2 0-3 0-0 1-3 0-1 0-1 0-0	MA 00 00 11 11 00 00 44 00 00 00 00 00 00 00 00 00 00	0R 1 1 0 0 0 1 0 0 0 0 4	bour DR 2 2 5 3 9 1 2 0 0 0 0	3 3 6 3 9 1 3 0 0 0 0	2 3 1 1 2 1 1 2 1 0 0	FD 4 1 2 2 0 0 0 2 0 0 0	16 8 10 19 11 0 4 7 0 0 0	AS 1 11 6 2 1 0 0 3 0 1 0	TO 3 5 1 1 0 0 0 0 0 0 0 0 0 0	ST 2 1 0 3 1 0 0 0 0 0 0	88 0 0 0 0 0 0 0 0 0	0 0 1 1 0 0 1 0 0 0 0 0 0 0 0 0 0 0 0 0	+f- 30 21 24 14 20 0 7 -6 0 0	161 FG% 3PT% FT% 246 FG% 3PT% FT% GM FG% 3PT% FT%	12-32 3-13 3-3 19-32 4-13 3-3 31-64 7-26 6-6	37. 23. 10 59. 30. 10 48. 26. 100.
NO. 10 1 5 23 35 13 21 0 3 4 30	Name John Fulkersc Lamonte Turr Josish-Jordan Jordan Bowde Yves Pons Jelen Johnson Olivier Nkami Drown Pember Jacob Flesch Brock Jancek	ner G n James G an G n nous es r	Min 25.21 31.28 30.08 34.28 32.49 09.31 15.48 12.40 04:17 01:47	FG M-A 8-11 4-8 4-10 7-15 5-9 0-3 2-4 1-3 0-2 0-1 0-0	3P M-A 0-0 0-0 1-6 4-10 1-2 0-3 0-0 1-3 0-1 0-1 0-0	0.0 0.0 1.1 1.1 0.0 0.0 4.4 0.0 0.0	0R 1 1 0 0 0 1 0 0 0	bour DR 2 2 5 3 9 1 2 0 0 0 0	nds ror 3 3 6 3 9 1 3 0 0 0 0	2 3 1 1 2 1 1 2 1 0	FD 4 1 2 2 0 0 0 2 0 0 0	16 8 10 19 11 0 4 7 0 0	AS 1 11 6 2 1 0 0 3 0 1 0 25	TO 3 5 1 1 0 0 0 0 0 0 0 0 0 0 10	ST 2 1 0 3 1 0 0 0 0 0 0 0 0 0 7	88 0 0 0 0 0 0 0 0 0 0 0	0 0 1 1 0 0 1 0 0 0 0 5	30 21 24 14 20 0 7 6 0	161 FG% 3PT% FT% 246 FG% 3PT% FT% GM FG% 3PT% FT%	12-32 3-13 3-3 19-32 4-13 3-3 31-64 7-26 6-6	37. 23. 10 59. 30. 10 48. 26. 100.
NO. 10 1 5 23 35 13 21 0 3 4 30 Tear	Name John Fulkersc Lamonte Turr Josish-Jordan Jordan Bowde Yves Pons Jelen Johnson Olivier Nkami Drown Pember Jacob Flesch Brock Jancek	ner G n James G an G n nous es r	Min 25.21 31.28 30.08 34.28 32.49 09.31 15.48 12.40 04:17 01:47	FG M-A 8-11 4-6 4-10 7-15 5-9 0-3 2-4 1-3 0-2 0-1 0-0	3P M-A 0-0 0-0 1-6 4-10 1-2 0-3 0-0 1-3 0-1 0-1 0-1 0-0	M-A 0-0 0-0 1-1 1-1 0-0 0-0 4-4 0-0 0-0 0-0 0-0 0-0 0-0 0-0	0R 1 1 1 0 0 0 0 0 0 4 8	bour 08 2 2 5 3 9 1 2 0 0 0 0 3 27	3 3 6 3 9 1 3 0 0 0 7 35	2 3 1 1 2 1 1 2 1 0 0	FD 4 1 2 2 0 0 0 0 0 0 11	16 8 10 19 11 0 4 7 0 0 0	AS 1 11 6 2 1 0 0 3 0 1 0 25	TO 3 5 1 1 0 0 0 0 0 0 0 0 0 0 0 0 0 0 0 0 0	ST 2 1 0 3 1 0 0 0 0 0 0 0 7 nice	6 0 0 0 0 0 0 0 0 0 0 0 0 0 0 0 0 0 0 0	0 0 1 1 0 0 1 0 0 0 0 0 0 0 0 0 0 0 0 0	30 21 24 14 20 0 7 5 0 0	161 FG% 3PT% FT% 246 FG% 3PT% FT% GM FG% 3PT% FT%	12-32 3-13 3-3 19-32 4-13 3-3 31-64 7-26 6-6	37. 23. 10 59. 30. 10 48. 26. 100.
NO. 10 1 5 23 35 13 21 0 3 4 30 Tear	Name John Fulkersc Lamonte Turr Josish-Jordan Jordan Bowde Yves Pons Jelen Johnson Olivier Nkami Drown Pember Jacob Flesch Brock Jancek	n JSU	Min 25 21 3 31 26 3 30 08 3 34 28 3 32 49 09 31 15 46 12 40 04:17 01:47	FG M-A 8-11 4-6 4-10 7-15 5-9 0-3 2-4 1-3 0-2 0-1 0-0	3P M-A 0-0 0-0 1-6 4-10 1-2 0-3 0-0 1-3 0-1 0-1 0-0 7-26	M.A 0.0 0.0 0.0 1.1 1.1 0.0 0.0 0.0 4.4 0.0 0.0 0.0 0.0 0.0 0.0	0R 1 1 1 0 0 0 0 0 4 8	bour DR 2 2 5 3 9 1 2 0 0 0 0 3 27	3 3 6 3 9 1 3 0 0 0 7 35	2 3 1 1 2 1 1 2 1 0 0	FD 4 1 2 2 0 0 0 0 0 0 11	16 8 10 19 11 0 4 7 0 0 0	AS 1 11 6 2 1 0 0 3 0 1 0 25	TO 3 5 1 1 0 0 0 0 0 0 0 0 0 0 0 0 0 0 0 0 0	ST 2 1 0 3 1 0 0 0 0 0 0 0 0 0 0 0 0 0 0 0 0	88 0 0 0 0 0 0 0 0 0 0 0 0 0 0	0 0 1 1 0 0 1 0 0 0 0 0 0 0 0 0 0 0 0 0	30 21 24 14 20 0 7 5 0 0	161 FG% 3PT% FT% 246 FG% 3PT% FT% GM FG% 3PT% FT%	12-32 3-13 3-3 19-32 4-13 3-3 31-64 7-26 6-6	37. 23. 10 59. 30. 10 48. 26. 100.
NO. 10 1 5 23 35 13 21 0 3 4 30 Tear Tota	Name Name John Fulbers Lamonte Turr Josshi-Jordan Josshi-Jordan Josshi-Jordan Josshi-Jordan Josshi-Jordan Josshi-Jordan Josshi-Jordan Dawonte Sain Dawonte Sain Dawonte Sain Dawonte Sain Dawonte Sain Dawonte Sain Brock Jancek Brock Jancek Is	n JSU 3 (1 <sup>st</sup> 6:48)	Min 25 21 31 28 3 30 48 3 34 28 3 32 49 09 31 15 48 12 40 04 17 01 47 01 47 TEN	FG M-A 8-11 4-8 4-10 7-15 5-9 0-3 0-2 0-1 0-0 31-54	3P M-A 0-0 0-0 1-6 4-10 1-2 0-3 0-1 1-3 0-1 0-1 0-1 7-26	M.A 0.0 0.0 0.0 1.1 1.1 0.0 0.0 0.0 4.4 0.0 0.0 0.0 0.0 0.0 0.0	0R 1 1 1 0 0 0 0 0 4 8	bour DR 2 2 5 3 9 1 2 0 0 0 0 3 27	3 3 6 3 9 1 3 0 0 0 7 35 SU 1 0	2 3 1 1 2 1 1 2 1 0 0	FD 4 1 2 2 0 0 0 0 0 0 11	16 8 10 19 11 0 4 7 0 0 0	AS 1 11 6 2 1 0 0 3 0 1 0 25	TO 3 5 1 1 0 0 0 0 0 0 0 0 0 0 0 0 0 0 0 0 0	ST 2 1 0 3 1 0 0 0 0 0 0 0 0 0 0 0 0 0 0 0 0	88 0 0 0 0 0 0 0 0 0 0 0 0 0 0	0 0 1 1 0 0 1 0 0 0 0 0 0 0 0 0 0 0 0 0	30 21 24 14 20 0 7 5 0 0	161 FG% 3PT% FT% 246 FG% 3PT% FT% GM FG% 3PT% FT%	12-32 3-13 3-3 19-32 4-13 3-3 31-64 7-26 6-6	37, 23, 10, 59, 30, 10, 48, 26, 100,
NO. 10 1 5 23 35 13 21 0 3 4 30 Team Total	Name John Fulkersc Lamorte Tur Joshih - Iordan Jordan Bowde Yves Pons Jefen Johnson Jefen Johnson Dew Pember Bosch Janoek Brock Janoek s s sest lead	n dames Con	Min 25 21 31 28 3 30 08 3 34 28 3 32 49 09 31 15 48 12 40 04 17 01 47 01 47 TEN 25 (2 <sup>rd</sup> 10 (2 <sup></sup>	FG M-A 8-11 4-8 4-10 7-15 5-9 0-3 0-2 0-1 0-0 31-54	3P M-A 0-0 0-0 1-6 4-10 1-2 0-3 0-0 1-3 0-1 0-1 0-1 0-0 7-26	M.A 0.0 0.0 0.0 1-1 1.1 0.0 0.0 4-4 0.0 0.0 0.0 0.0 0.0 0.0 0.0 0.0 0.0 0.	0R 1 1 1 0 0 0 1 0 0 4 8	bour bR 2 2 5 3 9 1 1 2 0 0 0 3 3 27	3 3 6 3 9 1 3 0 0 0 7 35 SU 1	2 3 1 1 2 1 1 2 1 0 0 0 14	FD 4 1 2 2 0 0 0 0 0 0 11	16 8 10 19 11 0 4 7 0 0 0 0 75	AS 1 11 6 2 1 0 0 3 0 1 0 25	TO 3 5 1 1 0 0 0 0 0 0 0 0 0 0 0 0 0 0 0 0 0	ST 2 1 0 3 1 0 0 0 0 0 0 0 0 0 0 0 0 0 0 0 0	88 0 0 0 0 0 0 0 0 0 0 0 0 0 0 0 0 0 0	0 0 1 1 0 0 1 0 0 0 0 0 0 0 0 0 0 0 0 0	30 21 24 14 20 0 7 5 0 0	161 FG% 3PT% FT% 246 FG% 3PT% FT% GM FG% 3PT% FT%	12-32 3-13 3-3 19-32 4-13 3-3 31-64 7-26 6-6	37, 23, 10, 59, 30, 10, 48, 26, 100,
NO. 10 1 5 23 35 13 21 0 3 4 30 Tear Tota Begg Bess	Name Name John Fylliansc Lamorte Turi Josshi Jordan Bould	JSU 3 (1516.48) 10 (1576.48)	Min 25 21 31 28 3 30 08 3 34 28 3 32 49 09 31 15 48 12 40 04 17 01 47 01 47 TEN 25 (2 <sup>rd</sup> 10 (2 <sup></sup>	FG M-A 8-11 4-8 4-10 7-15 5-9 0-3 2-4 1-3 0-2 0-1 0-0 31-64 N 1:19) 8:36)	3P M-A 0-0 0-0 1-6 4-10 1-2 0-3 0-0 1-3 0-1 0-1 0-1 0-0 7-26 Point Turns Paint Seco	MA 0-0 0-0 1-1 1-1 1-1 0-0 0-0 0-0 0-0 0-0	0R 1 1 1 0 0 0 0 1 0 0 0 4 8	bour bR 2 2 5 3 9 1 2 0 0 0 0 3 27	3 3 6 3 9 1 3 0 0 0 7 35 8U 7	2 3 1 1 2 1 1 2 1 0 0 0 14	FD 4 1 2 2 0 0 0 0 0 0 11	16 8 10 19 11 0 4 7 0 0 0 0 75	AS 1 11 6 2 1 0 0 3 0 1 0 0 25 1 0 0 0 0 0 0 0 0 0 0 0 0 0 0 0 0 0 0	TO 3 5 1 1 0 0 0 0 0 0 0 0 0 0 0 0 0 0 0 0 0	ST 2 1 0 3 1 0 0 0 0 0 0 0 0 0 0 0 0 0 0 0 0	88 0 0 0 0 0 0 0 0 0 0 0 0 0 0 0 0 0 0	0 0 1 1 0 0 1 1 0 0 0 0 0 0 0 0 0 0 0 0	30 21 24 14 20 0 7 5 0 0	161 FG% 3PT% FT% 246 FG% 3PT% FT% GM FG% 3PT% FT%	12-32 3-13 3-3 19-32 4-13 3-3 31-64 7-26 6-6	37. 23. 10 59. 30. 10 48. 26. 100.
NO. 10 1 5 23 35 13 21 0 3 4 30 Tear Tota Bess Lead	Name John Fulkersc Lamorte Tur Joshih - Iordan Jordan Bowde Yves Pons Jefen Johnson Jefen Johnson Dew Pember Bosch Janoek Brock Janoek s s sest lead	n dames Con	Min 25 21 31 28 3 30 08 3 34 28 3 32 49 09 31 15 48 12 40 04 17 01 47 01 47 TEN 25 (2 <sup>rd</sup> 10 (2 <sup></sup>	FG MA 8-11 4-8 4-10 7-15 5-9 0-3 2-4 1-3 0-2 0-1 0-0 31-64 N	3P M-A 0-0 0-0 1-6 4-10 1-2 0-3 0-0 1-3 0-1 0-1 0-1 0-0 7-26	MA 0-0 0-0 0-0 1-1 1-1 1-1 0-0 0-0 0-0 0-0	0R 1 1 1 0 0 0 0 1 0 0 0 4 8	bour DR 2 2 5 3 9 1 2 0 0 0 3 27 27 28 1 2	3 3 6 3 9 1 3 0 0 0 7 35 SU 1	2 3 1 1 2 1 1 2 1 0 0 0 14	FD 4 1 2 2 0 0 0 0 0 0 11	16 8 10 19 11 0 4 7 0 0 0 75 Per	AS 1 11 6 2 1 0 0 3 0 1 0 0 25 1 0 0 0 0 0 0 0 0 0 0 0 0 0 0 0 0 0 0	TO 3 5 1 1 0 0 0 0 0 0 0 0 0 0 0 0 0 0 0 0 0	ST 2 1 0 3 1 0 0 0 0 0 0 0 0 0 0 0 0 0 0 0 0	6 For	0 0 1 1 0 0 1 1 0 0 0 0 0 0 0 0 0 0 0 0	30 21 24 14 20 0 7 5 0 0	161 FG% 3PT% FT% 246 FG% 3PT% FT% GM FG% 3PT% FT%	12-32 3-13 3-3 19-32 4-13 3-3 31-64 7-26 6-6	37.1 23. 100 59.4 30.1 100 48.4 26.1

- A second-half offensive outburst propelled No. 21 Tennessee to a 75-53 win over Jacksonville State on Dec. 21, 2019, at Thompson-Boling Arena.
- The win stands as the 700th in Tennessee head coach Rick Barnes' stellar 33-year
- Jordan Bowden led the Vols in scoring with 19 points, as John Fulkerson (16), Yves Pons (11) and Josiah-Jordan James (10) also scored in double figures
- (1) and Josani-Josen and Josense (1) and Josense (1) and Josense (1) and Josense (2) and Lamonte Turner dished out 11 assists, marking his third game this season with double-digit assists. He became just the third player in program history to dish 11 assists or more in three games in the same season, joining Rodney Woods (1974-75) and Johnny Darden (1976-77 & 1977-78).
- After the game, Turner—who had been battling lingering shoulder problems— announced his decision to step away from the court for medical reasons. A redshirt senior from Florence, Alabama, Turner graduated in May. In 106 career games, Turner scored 1,086 points and averaged 10.2 points and 3.3 assists per game.

  • As a team, Tennessee totaled 25 assists—its most in a single game this season. James
- also contributed a season-high six assists.
- On the defensive end. Pons tied a program-record with six blocked shots, becoming just
- A brief second-half run by the Gamecocks cut their deficit to eight, but Tennessee responded with a 10-0 spurt to push the lead to 19 points and take full control. Tennessee scored 45 points in the second half—the second-most points it had scored in any half this season to that point.
- Following an evenly contested first half, the Vols led the Gamecocks 30-26 at halftime



- Behind a staunch defensive effort. No. 21 Tennessee moved past Florida A&M. 72-43. on. Dec. 4, 2019, in Thompson-Boling Arena

  • It was the third time this season the Vols (7-1) held an opponent to fewer than 50 points.
- The Vols limited the Rattlers to just 35.6 percent shooting from the field, as only two Florida A&M players shot better than 50 percent on the night. Tennessee's 29-point margin of victory was its second-highest margin thus far in the season.

  • Freshman **Olivier Nkamhoua** had a breakout performance, recording his first career
- double-double and the fourth for any Tennessee player this season.
- The Helsinki, Finland, native nearly doubled his season-high with 13 rebounds--with seven coming on the offensive glass. He also posted a season-high 11 points on 5-of-9 shooting while adding a team-high two blocks.
- Fellow Vols freshman Josiah-Jordan James finished with a season-high in points with 10, while freshman **Davonte Gaines** added seven. The first-year trio accounted for nearly 40 percent of the Vols' scoring.
- Their efforts helped push the nation's longest active home winning streak to 31 games,
- the third-longest in program history.

  In total, Tennessee had five players finish with double-digit points. John Fulkerson tallied a game-high 15 points on 7-of-12 shooting. It was just two points off his career high and was the sixth time in eight games this season he has scored in double-figures.
- Yves Pons posted 14 points to go along with seven rebounds, two steals and a block.
   The 6-6 junior extended his streak of consecutive games with a block to eight. Lamonté
   Turner was the final Vol with double-digit points, all 10 of which came in the first half.
- The win was the 699th of Rick Barnes' head coaching career.

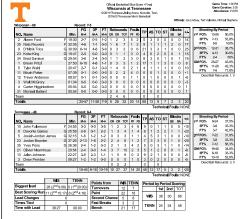
(	<u> </u>					- 7	Ten	nes	hird Ar	et Ci	nci	imsti, I	ti Onio			OH	iciats:	:Doug	Simo	ns, Ted Va		dance: 12,0 win Anders
enn	essee - 66		R	ecord: 7															_			
				FG	3P	FT		bou		Fot		TP	ΔS	тο	ST	Blo		+/-	ш		ng By P	
	. Name		Min	M-A	M-A	M-A		DR			P			•		23	BA		12	t FG%	13-25	52.0%
10	John Fulkerson	F	32:29	6-8	0-0	2-2	1	1	2	3	4	14	1	3	4	1	0	-10	Ш	3PT%	1-3	33.3%
1	Lamonte Turner	G	28:34	3-8	0-1	6-6	0	1	1	2	4	12	3	4	1	0	0	-22	ш	FT%	7-7	100%
5	Josiah-Jordan James	G	33:38	3-8	1-5	1-1	0	4	4	5	2	8	2	1	1	0	0	-11	21	rd FG%	10-26	38.5%
		G	36:45	4-12	1-5	4-4	0	2	2	2	2	13	6	1	0	1	1	-6	Ш	3PT%	2-12	16.7%
35	Yves Pons	G	34:16	5-9	1-3	0.0	1	3	4	4	2	11	0	1	0	1	1	-14	ш	FT%	10-10	100%
0	Davonte Gaines		16:47	0-2	0-1	4-4	1	2	3	1	2	4	1	0	3	1	0	1	G	M FG%	23-51	45.1%
21	Olivier Nkamhoua		10:01	1-1	0-0	0.0	1	1	2	1	0	2	0	1	1	0	0	3	Ш	3P1% FT%	3-15	100.0%
13	Jalen Johnson		03:43	0-1	0-0	0-0	0	0	0	0	0	0	0	0	0	0	0	2	ᆫ			wands: 0. 0
3	Drew Pember		03:47	1-2	0-0	0-0	1	0	1	0	0	2	0	1	0	0	0	-3		Dead	Ball Hab	ounds: 0, c
ear	m						1	1	2		П	0		2								
	nle.			23,51	3-15	17,17	6	15	21	18	16	66	13	14	10	4	2	-12				
otz																						
	innati - 78		R	ecord: 7	14						Te	echn	ical	Fou	is: T	urne	r 2 <sup>nd</sup>	2:12				
inci	innati - 78			FG	3P	FT		ebou		Fou	ıls	_	_		_		cks	2:12	ı		ng By P	
inci			Rin Min			FT M-A		bou	TOT	Fou	ıls	TP	_	TO	is: T				ı	t FG%	16-25	64.0%
inci	innati - 78  Name Tre Scott	F	Min 38:24	FG M-A 7-11	3P M-A 1-2		OR 3	DR 4	TOT 7	PF 1	ds PD	TP 15	AS 1	<b>TO</b>	ST	Blc BS	cks BA	2:12 +j-	ı	FG% 3PT%	16-25 4-8	64.0% 50.0%
inci	innati - 78 . Name	F	Min	FG M-A	3P M-A	M-A	OR	DR	TOT	PF 1 4	is FD 1	ΤP	AS 1 2	то	ST	Blo	cks BA	2:12	12	FT%	16-25 4-8 2-2	64.0% 50.0% 100%
inci	. Name Tre Scott Chris Vogt Keith Williams	C	Min 38:24 20:47 32:06	FG M-A 7-11 5-8 4-9	3P M-A 1-2 0-0 0-1	M-A 0-0 1-1 3-6	3 1 2	4 3 3	7 4 5	p# 1 4 2	is FD 1 2	TP 15 11	AS 1 2 3	TO 1 1 4	ST 0 0 0	Blc 88 0 1	BA 0 1	+/- 14 9 18	12	FT% HFG%	16-25 4-8 2-2 15-30	64.0% 50.0% 100% 50.0%
inci NO. 13 33	innati - 78  Name  Tre Scott Chris Vogt	C	Min 38:24 20:47	FG M-A 7-11 5-8	3P M-A 1-2 0-0	M-A 0-0 1-1	3	DR 4 3	7 4	PF 1 4	is FD 1	TP 15 11	AS 1 2	TO	ST 0 0	Blo BS 0	EA 0	+/- 14 9	12	1 FG% 3PT% FT% 14 FG% 3PT%	16-25 4-8 2-2 15-30 1-7	64.0% 50.0% 100% 50.0% 14.3%
13 33 2 3	innati - 78  Name  Tre Scott  Chris Vogt  Keith Williams  Mixa Adams-Woods	C	Min 38:24 20:47 32:06	FG M-A 7-11 5-8 4-9	3P M-A 1-2 0-0 0-1	M-A 0-0 1-1 3-6	3 1 2	4 3 3	7 4 5	1 4 2 1 5	is FD 1 2	TP 15 11 11 11	AS 1 2 3 4 4	TO 1 1 4	ST 0 0 0	Blc 88 0 1	BA 0 1	+/- 14 9 18	1 <sup>1</sup>	3PT% FT% HFG% 3PT% FF%	16-25 4-8 2-2 15-30 1-7 9-14	64.0% 50.0% 100% 50.0% 14.3% 64.3%
13 33 2 3	innati - 78  Name  Tre Scott  Chris Vogt  Keith Williams  Mixa Adams-Woods	CGG	Min 38:24 20:47 32:06 31:23	FG M-A 7-11 5-8 4-9 3-6	3P M-A 1-2 0-0 0-1 1-3	M-A 0-0 1-1 3-6 4-4	3 1 2 0	4 3 3 3	7 4 5 3	PF 1 4 2 1	1 2 3 5	TP 15 11 11	AS 1 2 3 4	TO 1 1 4 0	ST 0 0 0 0 0	Blc 88 0 1 1	0 1 1 0	2:12 +/- 14 9 18 13	1 <sup>1</sup>	2 FG% 3PT% FT% 2 FG% 3PT% FT% M FG%	16-25 4-8 2-2 15-30 1-7 9-14 31-55	64.0% 50.0% 100% 50.0% 14.3% 64.3%
13 33 2 3 34 0	innati - 78  Name Tre Scott Chris Vogt Keith Williams Mixa Adams-Woods Jarron Cumberland Chris McNeal	CGG	Min 38:24 20:47 32:06 31:23 21:23	FG M-A 7-11 5-8 4-9 3-6 4-9	3P M-A 1-2 0-0 0-1 1-3 1-5	M-A 0-0 1-1 3-6 4-4 1-1	3 1 2 0	4 3 3 3 2	7 4 5 3 2	1 4 2 1 5	1 2 3 5 3	TP 15 11 11 11	AS 1 2 3 4 4	1 1 4 0 6	ST 0 0 0 0 0 2	Blc 88 0 1 1 0 0	0 1 1 0 1	2:12 +/- 14 9 18 13 7	1 <sup>1</sup>	3PT% FT% FT% 3PT% 3PT% FT% M FG% 3PT%	16-25 4-8 2-2 15-30 1-7 9-14 31-55 5-15	64.0% 50.0% 100% 50.0% 14.3% 64.3% 56.4% 33.3%
13 33 2 3 34 0 21	innati - 78  Name Tre Scott Chris Vogt Keith Williams Mixa Adams-Woods Jarron Cumberland Chris McNeal	CGG	Min 38:24 20:47 32:06 31:23 21:23 12:11	FG M-A 7-11 5-8 4-9 3-6 4-9 0-1	3P M-A 1-2 0-0 0-1 1-3 1-5 0-1	M-A 0-0 1-1 3-6 4-4 1-1 0-0	3 1 2 0 0	# 4 3 3 3 3 2 1	7 4 5 3 2	1 4 2 1 5 2	1 2 3 5 3 0	TP 15 11 11 11 10 0	AS 1 2 3 4 4 0	1 1 4 0 6	ST 0 0 0 0 0 2 0	Blc 88 0 1 1 0 0	0 1 1 0 1 0	2:12 +/- 14 9 18 13 7 -4	1 <sup>1</sup>	FG% 3PT% FT% 4FG% 3PT% FG% 3PT% FT%	16-25 4-8 2-2 15-30 1-7 9-14 31-55 5-15 11-16	64.0% 50.0% 100% 50.0% 14.3% 64.3% 56.4% 33.3% 68.8%
13 33 2 3 34 0 21 35	Innati - 78  Name  Tre Scott Chris Vogt Keith Willams Misa Adams-Woods Jarron Cumberland Chris McNeal Jasvin Cumberland Jasume Sorolla	CGG	Min 38:24 20:47 32:06 31:23 21:23 12:11 24:33	FG M-A 7-11 5-8 4-9 3-6 4-9 0-1 4-7	3P M-A 1-2 0-0 0-1 1-3 1-5 0-1 2-3	M-A 0-0 1-1 3-6 4-4 1-1 0-0 1-2	3 1 2 0 0 0	DR 4 3 3 3 2 1 2	TOT 7 4 5 3 2 1 2	1 4 2 1 5 2 0	1 2 3 5 3 0 2	TP 15 11 11 11 10 0	AS 1 2 3 4 4 0 2	1 1 4 0 6 1	ST 0 0 0 0 2 0 0	Blc 88 0 1 1 0 0 0	0 1 1 0 1 0 1	2:12 +/- 14 9 18 13 7 -4 0	1 <sup>1</sup>	FG% 3PT% FT% 4FG% 3PT% FG% 3PT% FT%	16-25 4-8 2-2 15-30 1-7 9-14 31-55 5-15 11-16	64.0% 50.0% 100% 50.0% 14.3% 64.3% 56.4% 33.3%
13 33 2 3 34 0 21	Innati - 78  Name Tre Scott Chris Vogt Kelth Williams Misa Adams-Woods Jarron Cumberland Chris McNeal Javin Cumberland Javin Sorolla  m	CGG	Min 38:24 20:47 32:06 31:23 21:23 12:11 24:33	FG M-A 7-11 5-8 4-9 3-6 4-9 0-1 4-7	3P M-A 1-2 0-0 0-1 1-3 1-5 0-1 2-3 0-0	M-A 0-0 1-1 3-6 4-4 1-1 0-0 1-2	3 1 2 0 0 0 0 2	DR 4 3 3 3 2 1 2 2 1 1	7 4 5 3 2 1 2 4	1 4 2 1 5 2 0	1 2 3 5 3 0 2 2	TP 15 11 11 11 10 0 11	AS 1 2 3 4 4 0 2	1 1 4 0 6 1 1	ST 0 0 0 0 2 0 0	Blc 88 0 1 1 0 0 0	0 1 1 0 1 0 1	2:12 +/- 14 9 18 13 7 -4 0	1 <sup>1</sup>	FG% 3PT% FT% 4FG% 3PT% FG% 3PT% FT%	16-25 4-8 2-2 15-30 1-7 9-14 31-55 5-15 11-16	64.0% 50.0% 100% 50.0% 14.3% 64.3% 56.4% 33.3% 68.8%
13 33 2 3 34 0 21 35	innati - 78  Name  Tre Scott Chris Vogt Keth Williams Misa Adams-Woods Jarron Cumberland Chris McNeal Jaevin Cumberland Jaevin Cumberland Jaume Sorolla m	CGG	Min 38:24 20:47 32:06 31:23 21:23 12:11 24:33 19:13	FG M-A 7-11 5-8 4-9 3-6 4-9 0-1 4-7 4-4 31-55	3P M-A 1-2 0-0 0-1 1-3 1-5 0-1 2-3 0-0	M-A 0-0 1-1 3-6 4-4 1-1 0-0 1-2 1-2	3 1 2 0 0 0 2 3	DR 4 3 3 3 2 1 2 2 1 1	TOT 7 4 5 3 2 1 2 4 4 4	1 4 2 1 5 2 0	1 2 3 5 3 0 2 2	TP 15 11 11 10 0 11 9	AS 1 2 3 4 4 0 2 1	TO 1 1 4 0 6 1 1 1 1 1 1 1 0	ST 0 0 0 0 0 0 0 0 0 0 0 0 0 0 0 0	Blc 88 0 1 1 0 0 0 0 0	0 1 1 0 1 0 4	2-12 +/- 14 9 18 13 7 -4 0 3	1 <sup>1</sup>	FG% 3PT% FT% 4FG% 3PT% FG% 3PT% FT%	16-25 4-8 2-2 15-30 1-7 9-14 31-55 5-15 11-16	64.0% 50.0% 100% 50.0% 14.3% 64.3% 56.4% 33.3% 68.8%
13 33 2 3 34 0 21 35 Cear	innati - 78  Name Tre Scott Chris Vogt Keth Williams Misa Adams-Woods Jarron Cumberland Chris McNeal Jasvin Cumberland Jasume Sorolla  TEN	G	Min 38:24 20:47 32:06 31:23 21:23 12:11 24:33 19:13	FG M-A 7-11 5-8 4-9 3-6 4-9 0-1 4-7 4-4 31-55	3P M-A 1-2 0-0 0-1 1-3 1-5 0-1 2-3 0-0 5-15	M-A 0-0 1-1 3-6 4-4 1-1 0-0 1-2 1-2	0R 3 1 2 0 0 0 0 2 3 11	DR 4 3 3 3 2 1 2 2 1 1	7 4 5 3 2 1 2 4 4 32	1 4 2 1 5 2 0	1 2 3 5 3 0 2 2 18	TP 15 11 11 11 10 0 11 9 0 78	AS 1 2 3 4 4 0 2 1 1 17 To	1 1 4 0 6 1 1 1 0 15 pechr	0 0 0 0 2 0 0	Blo 88 0 1 1 0 0 0 0 0 0	0 1 1 0 1 0 1 0 1 1 1 0 1	2-12 +/- 14 9 18 13 7 -4 0 3	1 <sup>1</sup>	FG% 3PT% FT% 4FG% 3PT% FG% 3PT% FT%	16-25 4-8 2-2 15-30 1-7 9-14 31-55 5-15 11-16	64.0% 50.0% 100% 50.0% 14.3% 64.3% 56.4% 33.3% 68.8%
13 33 2 3 34 0 21 35 Coar	inna6 - 78  Name Tre Scott Chris Vogt. Keith Williams Mika Adams-Woods Jarron Cumberland Jasevin Cumberland Jasevin Cumberland Jasevin Cumberland In TEN Ten Scott Ten	G	Min 38:24 20:47 32:06 31:23 21:23 12:11 24:33 19:13	FG M-A 7-11 5-8 4-9 3-6 4-9 0-1 4-7 4-4 31-55	3P M-A 1-2 0-0 0-1 1-3 1-5 0-1 2-3 0-0 5-15	M-A 0-0 1-1 3-6 4-4 1-1 0-0 1-2 1-2	0R 3 1 2 0 0 0 0 2 3 11	9 4 3 3 3 2 1 2 2 1 21 21	7 4 5 3 2 1 2 4 4 32 N C	1 4 2 1 5 2 0 1 16	1 2 3 5 3 0 2 2 18	TP 15 11 11 10 0 11 9	AS 1 2 3 4 4 0 2 1 17 To	1 1 4 0 6 1 1 1 1 0 15 echr	ST 0 0 0 0 0 0 0 0 0 0 0 0 0 0 0 0 0 0 0	Blc 88 0 1 1 0 0 0 0 0 0	0 1 1 0 1 0 4 ls: N	2-12 +/- 14 9 18 13 7 -4 0 3	1 <sup>1</sup>	FG% 3PT% FT% 4FG% 3PT% FG% 3PT% FT%	16-25 4-8 2-2 15-30 1-7 9-14 31-55 5-15 11-16	64.0% 50.0% 100% 50.0% 14.3% 64.3% 56.4% 33.3% 68.8%
13 33 34 0 21 35 Tear Totz	invali - 78  Name Tre Scott Chris Vogi Keth Williams Mika Adams-Woods Jaron Cumberland Chris McNeal Javen Comberland Jaume Scrotla  TEN gest lead  \$\frac{1}{2}	G G G G G G G G G G G G G G G G G G G	Min 38:24 20:47 32:06 31:23 21:23 12:11 24:33 19:13	FG M-A 7-11 5-8 4-9 3-6 4-9 0-1 4-7 4-4 31-55	3P M-A 1-2 0-0 0-1 1-3 1-5 0-1 2-3 0-0 5-15 Point Paint	M-A 0-0 1-1 3-6 4-4 1-1 0-0 1-2 1-2 11-16	0R 3 1 2 0 0 0 0 2 3 11	0R 4 3 3 3 2 1 2 2 1 21	7 4 5 3 2 1 2 4 4 32 EN C B 1 0 4	1 4 2 1 5 2 0 1 16 IN 15 46	1 2 3 5 3 0 2 2 18	15 11 11 11 10 0 11 9 0 78	AS 1 2 3 4 4 0 2 1 17 To d by	1 1 4 0 6 1 1 1 0 15 echr	0 0 0 0 2 0 0 0 2 2 0 0	Bic 85 0 1 1 0 0 0 0 0 0 0 0 7	0 1 1 0 1 0 1 1 0 1 1 0 1 1 0 1 1 0 1 1 0 1 1 0 1 1 0 1 1 0 1 1 1 0 1	2-12 +/- 14 9 18 13 7 -4 0 3	1 <sup>1</sup>	FG% 3PT% FT% 4FG% 3PT% FG% 3PT% FT%	16-25 4-8 2-2 15-30 1-7 9-14 31-55 5-15 11-16	64.0% 50.0% 100% 50.0% 14.3% 64.3% 56.4% 33.3% 68.8%
NO. 13 33 2 3 34 0 21 35 Cear Fotz	Invasion 78  Name The Scott Chris Woldsmin Milka Adams Vloods Jaron Cumberland Jaron Cumberland Jaron Cumberland Jaron Cumberland Jaron Gumberland Jaron Gumberland Jaron Gumberland Jaron Gumberland Jaron Gumberland Special Comberland Special Comberland Special Comberland Griff 24, 48  48 Scoring Run (q <sup>44</sup> 15:4	G G G G G G G G G G G G G G G G G G G	Min 38:24 20:47 32:06 31:23 21:23 12:11 24:33 19:13	FG M-A 7-11 5-8 4-9 3-6 4-9 0-1 4-7 4-4 31-55	3P MA 1-2 0-0 0-1 1-3 1-5 0-1 2-3 0-0 5-15 Point Turn Paint Seco	M-A 0-0 1-1 3-6 4-4 1-1 0-0 1-2 1-2 11-16 ts from	0 0 0 0 0 2 3 111	DR 4 3 3 3 2 1 2 2 1 21 TE 11 3 3 0 8	7 4 5 3 2 1 2 4 4 32 EN C	1 4 2 1 5 2 0 1 16 16 15 16 5 5	1 2 3 5 3 0 2 2 18	TP 15 11 11 11 10 0 11 9 0 78	AS 1 2 3 4 4 0 2 1 17 To	1 1 4 0 6 1 1 1 0 15 echr	ST 0 0 0 0 0 0 0 0 0 0 0 0 0 0 0 0 0 0 0	Blc 88 0 1 1 0 0 0 0 0 0	0 1 1 0 1 0 1 1 0 1 1 0 1 1 0 1 1 0 1 1 0 1 1 0 1 1 0 1 1 0 1 1 1 0 1	2-12 +/- 14 9 18 13 7 -4 0 3	1 <sup>1</sup>	FG% 3PT% FT% 4FG% 3PT% FG% 3PT% FT%	16-25 4-8 2-2 15-30 1-7 9-14 31-55 5-15 11-16	64.0% 50.0% 100% 50.0% 14.3% 64.3% 56.4% 33.3% 68.8%
NO. 13 33 2 3 34 0 21 35 Coar Totz	invali - 78  Name Tre Scott Chris Vogi Keth Williams Mika Adams-Woods Jaron Cumberland Chris McNeal Javen Comberland Jaume Scrotla  TEN gest lead  \$\frac{1}{2}	G G G G G G G G G G G G G G G G G G G	Min 38:24 20:47 32:06 31:23 21:23 12:11 24:33 19:13	FG M-A 7-11 5-8 4-9 3-6 4-9 0-1 4-7 4-4 31-55	3P MA 1-2 0-0 0-1 1-3 1-5 0-1 2-3 0-0 5-15 Point Turn Paint Seco	M-A 0-0 1-1 3-6 4-4 1-1 0-0 1-2 1-2 11-16 ts from lovers	0 0 0 0 0 2 3 111	0R 4 3 3 3 2 1 2 2 1 21	7 4 5 3 2 1 2 4 4 32 EN C	1 4 2 1 5 2 0 1 16 IN 15 46	1 2 3 5 3 0 2 2 2 18	15 11 11 11 10 0 11 9 0 78	AS 1 2 3 4 4 0 2 1 17 To d by	1 1 4 0 6 1 1 1 0 15 echr	0 0 0 0 2 0 0 0 2 2 0 0	Bic 85 0 1 1 0 0 0 0 0 0 0 0 7	0 1 1 0 1 0 1 1 0 0 1 0 0 0 1 0 0 0 1 0 0 0 1 0 0 0 1 0 0 0 1 0 0 0 0 1 0	2-12 +/- 14 9 18 13 7 -4 0 3	1 <sup>1</sup>	FG% 3PT% FT% 4FG% 3PT% FG% 3PT% FT%	16-25 4-8 2-2 15-30 1-7 9-14 31-55 5-15 11-16	64.0% 50.0% 100% 50.0% 14.3% 64.3% 56.4% 33.3% 68.8%

- Despite four Vols scoring in double digits and a perfect shooting night from the free be begine four visits scoring in obsolic digits and a perfect shooting right from the ree-throw line, a late Circinnati run pushed the Bearcats past Tennessee, 78-66, on Dec. 18, 2019, at Fifth Third Arena.
- · Vols senior Lamonté Turner fought through early foul trouble to pour in 12 points, six of which came from the foul line
- Senior **Jordan Bowden** had a solid night, scoring 13 points and dishing off a seasonhigh six assists.
- Junior Yves Pons dropped 11 points, breaking into double digits for the seventh time this season. Coming into the year, he had scored double-digit points just once. Pons also recorded a block for the 10th consecutive contest, marking the longest streak since **Grant** Williams logged at least one block in 10 straight games last season
- Thinlains logged at least one lock at its 3 stanging gaines also season.

  John Fulkerson was efficient from the field once again, tallying a team-high 14 points nd knocking down six of his eight attempts from the field.

  The Bearcats jumped out to an early 8-0 advantage, but a 12-2 run by the Vols, during
- which five different players scored, gave UT it's first lead with just over 14 minutes remaining in the first half.

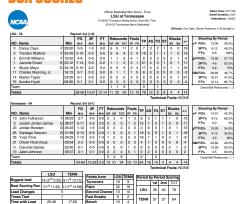
  The sides closed the final 14 minutes of the opening half trading baskets, with the
- largest lead for either team being six points. Heading into the locker room Cincinnati held a slim 38-34 lead.
- Down 46-42 near the mid-point of the second half, a 3-pointer at the top of the arc from Pons, followed by a turnaround jumper from Bowden, gave Tennessee its first lead since the 3:49 mark of the first half.
- From there, the squads continued to trade baskets and the lead. Then, with 6:20 remaining, and Cincinnati holding a 58-57 lead, the Bearcats went on a 9-0 run to increase their advantage to 67-57 with just over three minutes to play.



- Offensive struggles troubled Tennessee, as Wisconsin's hot shooting led the Badgers to a 68-48 win on Dec. 28, 2019, at Thompson-Boling Arena.
- Juniors John Fulkerson and Jalen Johnson led the Vols with nine points apiece. Johnson's nine points set a career-high, while his six rebounds tied his career-best. Making his first start, freshman wing **Davonte Gaines** scored six points and grabbed four rebounds.
- Wisconsin, fueled by a combined 38 points from **D'Mitrik Trice** (21) and **Brevin Pritzl** (17), made 11 3-pointers Saturday, including seven in the first half.

  • After taking a 14-point lead into halftime, Wisconsin began the second half on a 9-0
- run to extend its lead to 23. The Badgers held Tennessee scoreless for the first 6:24 of the second period.
- The Badgers led by as many as 28 points, while the Vols did not get closer than 17 for the remainder of the game.
- Wisconsin took a 14-point halftime lead at 38-24, its largest lead of the game at that point. The Badgers got off to a hot start offensively, building a 15-4 lead after making six of their first eight field goals. After Wisconsin's initial surge, Tennessee cut the lead to six points on two occasions but never drew any closer.
- During the first half. Wisconsin made seven of 12 three-pointers. Pritzl led UW with 12
- points, powered by three made threes.

   Fulkerson had six first-half points, while **Yves Pons** and **Jordan Bowden** each had five in the opening frame for Tennessee.
- Tennessee had no players score in double figures for the first time since a Nov. 30



- Despite 18 points from Yves Pons and an impressive debut from freshman point guard Santiago Vescovi, Tennessee fell to LSU, 78-64, in its conference opener on Jan. 4, 2020
- at Thompson-Boling Arena.

   After arriving in the United States and joining the team just seven days ago, Vescovi started and scored 18 points on six 3-pointers, grabbed six rebounds and dished out four assists. Pons also had 18 points, one shy of his career-high.

  Josiah-Jordan James had a career-high 15 points.

  As a team, Tennessee made a season-high 13 3-pointers.

- LSU took a one-point lead into halftime and controlled the game out the gates in the second half. The Tigers scored 21 points in the first eight minutes of the half to Tennessee's 12, extending their lead to 59-49.
- . Tennessee cut that lead to seven points, but never drew any closer the rest of the way. A trio of scorers – Javonte Smart (21), Skylar Mays (17) and Trendon Watford (15) – paced LSU in its win.

  • After trailing for the majority of the opening 20 minutes, LSU regained the lead just
- before halftime and took a 38-37 advantage into the break.

   To start the game, the Tigers claimed a quick 7-2 lead, but Tennessee responded with a 18-4 run that put the Vols in front by nine. After making the start at point guard, Vescovi drained his first two shots both from beyond the arc. John Fulkerson, making his first career SEC start, had two fast-break alley-oop dunks, while James had eight points during
- the run.

  In the first half as a whole, Tennessee shot 9-for-13 from 3-point range its most makes in any half this season.
- · James and Pons both reached double-figure scoring in the first half for the Vols with 11 and 10 points, respectively. Vescovi chipped in nine points behind three made 3-pointers.

  Jordan Bowden dished out six assists, all in the first 12 minutes of action.
- Pons blocked three shots, extending his streak to 13 games of recording at least one

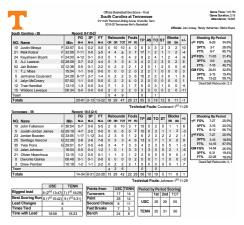
## Official Basketball Box Score -- O Tennessee vs Mizzou 01/07/20 6 PM at Mizzou Arena Tennessee 69 • 9-5 (1-1) 35 29 40 19 35 4 2 29 7 0-0 2-7 2-3 1-3 0-0 0-0 3-5 0-0 5-6 1-2 4-4 3-6 5-12 3-4 5-9 0-0 0-0 3-5 0-0 11 13 12 11 0 0 0-1 0-0 0-0 2-2 0-0 23-43 11-24 12-16 FG % 1st Half: 11-23 47.8% 2nd half: 12-20 60.0% Game: 23-43 53.5% 3FG % 1st Half: 4-11 36.4% 2nd half: 7-13 53.8% Game: 11-24 45.8% FT % 1st Half: 6-6 10.00 2nd half: 6-10 60.0% Game: 12-16 75.0% ou 59 • 8-6 (0-2) Player SMITH, Mitchell SMITH, Dru SMITH, Mark NIKKO, Reed BROWN, Kobe WATSON, Torre PINSON, Xavier JACKSON, Tray PICKETT, Javon MCKINNEY, JR., BRAUN, Parker Team Min 30 21 30 20 17 18 23 9 26 2 19-54 9-25 12-18 11 18 29 19 FG % 1st Half: 10-28 35.7% 2nd half: 9-26 34.6% Game: 19-54 35.2% 3FG % 1st Half: 5-15 33.3% 2nd half: 4-10 40.0% Game: 9-25 36.0% FT% 1st Half: 3-4 75.0% 2nd half: 9-14 64.3% Game: 12-18 66.7% Officials: Chuck Jones, Michael Roberts, Bart Lenox Technical fouls: Tennessee-None. Mizzou-SMITH, Mit Attendance: 8663 Score by periods

- Six double-digit scorers, a career-high 11 points from junior Jalen Johnson and a gritty defensive effort led Tennessee past Missouri, 69-59, on Jan. 7, 2020, at Mizzou Arena.

  Johnson enjoyed his best performance of the season, scoring 11 points and knocking down a career-high three attempts from 3-point range.
- · Senior Jordan Bowden added a game-high 13 points and had four rebounds to cap several critical defensive stops.

  Junior John Fulkerson and freshman Josiah-Jordan James each turned in quality nights
- with both players scoring 11 points. James added a game-high-tying seven rebounds, while Fulkerson hauled in six hoards of his own
- Freshman Santiago Vescovi, in his second appearance for the Vols, scored double-digit points for the second straight game, totaling 12 points, all in the second half, to help the Vols close out their first road victory of the season.
- Out of the break, 3-pointers from freshman James and junior Yves Pons increased the Tennessee lead to 38-28 less than two minutes into the second half.
   The Tigers responded with a 12-2 scoring run to knot the score at 40 apiece. During that
- five-minute stretch, Missouri forced two shot-clock violations to help hold UT scoreless
- for more than three minutes.

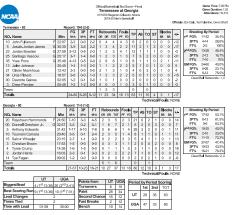
   Following the Tigers' run, James knocked down two buckets in three possessions to match Missouri to keep the score even at 45-45 with 11:32 remaining in the game.
- The back-and-orth action continued, with the teams trading baskets over the next five minutes. With the score tied at 53-53, Vescovi knocked down two clutch 3-pointers and made a layup on three straight possessions to give the Vols a 61-53 lead with just over four minutes remaining.
- In the game's final moments, Tennessee used solid shooting from the foul line and some timely baskets to secure the victory.



- A strong defensive effort and a drawn charge by John Fulkerson in the closing seconds propelled Tennessee to a 56-55 win over South Carolina on Jan. 11, 2020, at Thompson-Boling Arena.
- With Tennessee leading by one with six seconds remaining. South Carolina guard A.J. Lawson grabbed the rebound off a UT missed 3-pointer and raced the length of the court to attempt a go-ahead shot. As Lawson drove down the lane, Fulkerson stepped in front and drew a charge with 1.4 seconds remaining, giving the Vols possession and securing
- Fulkerson led the Vols in scoring with 15 points and also grabbed 10 rebounds. nieving the second double-double of his career and first of the season. Freshmer Santiago Vescovi and Josiah-Jordan James also scored in double figures with 13 and 10. respectively.
- Defensively, Tennessee held its opponent to less than 60 points for the seventh time this season and recorded a season-high 11 blocked shots.

   Maik Kotsar had 17 points and Jermaine Couisnard had 15 to pace South Carolina.
- After coming out of halftime with a one-point lead, South Carolina opened the second half on a 13-6 run, as Tennessee converted on just two of its first nine attempts from
- With the Gamecocks holding their largest lead of the game at 39-31, the Vols came alive on the offencious and with a 20-5 run, capped by back-to-back threes from the freshman duo of **Drew Pember** and James. The run put Tennessee in front, 51-44, a lead it would not relinquish for the remainder of the game despite South Carolina threatening on multiple occasions.
- Over the course of the run. Tennessee held South Carolina without a field goal for more than six minutes, as the Gamecocks missed 10 consecutive shots.

  South Carolina took a 26-25 lead into halftime in a first half marred by scoring droughts
- and shooting struggles. The Vols shot just 7-for-27 (.259) from the field during the game's



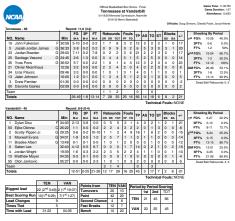
- Two first-half runs and a hot-shooting touch from 3-point range in the opening half from Georgia were the difference on Jan. 15, 2020, as the Tennessee men's basket team fell, 80-63, in Athens
- Senior **Jordan Bowden** paced the Vols in scoring, tallying 12 points on 5-of-12 shooting from the field.
- Freshman Josiah-Jordan James finished with 11 points, marking his fourth consecutive double-digit scoring output.

  Junior **Yves Pons** was effective on the glass, pulling in a game-high eight rebounds while
- also adding eight points to the scoresheet.
- also aduring eight points to the scoresies.

  The bright spot of the night for Tennessee was the debut of redshirt freshman transfer

  Uros Plavsic, who had sat out the previous 15 games after the NCAA repeatedly denied
  his waiver for immediate eligibility. The Serbian 7-footer finished with five points and three rebounds off the bench
- Georgia came out of the gates quickly, taking an early 8-3 lead. The Vols responded with a 9-0 run, during which four different players scored to give UT a 12-8 advantage with just under 14 minutes remaining in the half.
- Georgia took the punch and came back with a 12-3 run of its own, spearheaded by freshman Anthony Edwards and graduate transfer Donnell Gresham Jr., who tallied six points apiece.
- Holding a 20-15 lead, the Bulldogs extended their advantage with two 3-point buckets from Rayshaun Hammonds and layups from freshman Sahvir Wheeler and Edwards to take a 32-19 lead with under eight minutes to play in the half.

  Georgia closed the half on a 13-5 run to take a 47-28 lead into the locker room.
- Out of the break, Georgia held steady. Despite multiple comeback efforts from the Vols, the Bulldogs never let their lead dip below 17 points for the remainder of the night.



- A dominant defensive effort and a 21-5 run to begin the second half allowed the Tennessee basketball team to push past Vanderbilt, 66-45, on Jan. 18, 2020, inside
- Memorial Gym.

  The Vols held Vanderbilt to an 0-25 night from 3-point range. It was the first time since the 3-point shot was introduced in the 1986-87 season (spanning 1,080 games) that the
- Commodores failed to knock down at least one 3-point attempt.

   Senior **Jordan Bowden** led the Tennessee offense, finishing with 21 points while shooting 7-of-11 from the field and 7-of-8 from the foul line.
- Juniors John Fulkerson and Yves Pons each added 12 points for the Vols
- Fulkerson also pulled down eight rebounds, while Pons rejected four shot attempts, marking his fifth consecutive multi-block game.
- Freshman Josiah-Jordan James also was tough on the boards for the Big Orange, grabbing a game-high nine rebounds. James also dished off a game-high five assists.

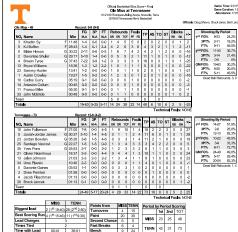
  • Both offenses started slow, with the squads shooting a combined 37 percent (7-of-19) from the field in the contest's opening eight minutes, good for a 9-9 score line.
- Shortly after the under-12 media timeout, Vanderbilt took a 13-11 lead. But over the next four minutes, the Vols locked down the Commodores defensively and used a 10-0 run to take a 21-13 lead with just more than six minutes remaining in the first half.

  • Vanderbilt responded to the Vols' run with a 7-0 spurt of its own to close the opening
- half. However, UT held onto a slim 21-20 lead heading into the locker room.
- nam. Notweet, O'l neith of which a similar year lead neading into the locker footh.

  Out of the break, Tennessee broke things open with a 10-0 run, during which eight points came inside the paint, to increase its lead to 31-20.

  As the half wore on, the Vols continued to stretch their lead and their run to begin the
- second half, taking a 42-25 lead with 1224 remaining in the contest.

   During the game's final 10 minutes, Tennessee continued to stifle the Vanderbilt offense while maintaining its efficient shooting mark on the other side of the floor, increasing its lead to as many as 22 points.
- Tennessee's win gave Bowden—UT's lone active senior—a perfect 4-0 career record in Vanderbilt's Memorial Gym.
- With



- A dominant offensive performance, highlighted by John Fulkerson's double-double resulted in a Tennessee 73-48 victory over Ole Miss on Jan. 21, 2020, at Thompson-Boling Arena. The win marked **Rick Barnes**' 100th victory as Tennessee's head coach.

  • Fulkerson had a hot hand from the start Tuesday, scoring 16 points alone in the first
- half--giving him the highest-scoring half of his career. The Kingsport native finished with a career-high 18 points, and 10 rebounds gave him his third career double-double.

   Freshman Josiah-Jordan James surpassed his season scoring average and concluded
- the evening with 11 points and a game-high six assists.
- Tennessee was dominant during the first half. Ole Miss head coach **Kermit Davis** called two timeouts to try and squelch UT's momentum, but the Vols-aided by 11 points off turnovers-maintained a double-digit lead for the final 10 minutes of the half.
- The first half closed with Ole Miss scoreless for the final three minutes. After shooting
- just 23 percent, the Rebels trailed, 42-23, at the break.

  Recently granted eligibility by the NCAA, redshirt freshman big man **Uros Plavsic** received a warm welcome from a crowd of 17,031 in Thompson-Boling Arena. Plavsic netted four points in nearly 11 minutes off the bench in his home debut.



Despite a career-high 24 points from junior Yves Pons and a third double-double in five games from junior John Fulkerson, solid late free-throw shooting led third-ranked Kansas

1st 2nd TOT TEN 30 38 68

- games in in Junior Juni He finished the afternoon 8-of-14 from the field and 6-of-7 from the free-throw line
- Fulkerson's 12 rebounds were both a career-high and the most-ever by a Tennessee player against Kansas. He added 15 points to his ledger to finish with a double-double.
- Vols senior Jordan Bowden also had an effective evening for the Vols, scoring 19 points—all after halftime—to lead UT's second-half charge.
- Freshman **Santiago Vescovi** added nine points, five rebounds, three assists and no turnovers.
- A slow start for both squads through the opening 10 minutes saw the Javhawks build an early 11-9 advantage despite the teams combining for a 36-percent shooting mark from the field (9-of-25).
- Over the next two minutes, the Vols broke open a 12-2 run, knocking down four consecutive field goals—spearheaded by two 3-point baskets from Pons—to take a 20-13
- lead with 8:02 remaining in the opening half.

  The Jayhawks responded, outscoring UT 13-6 over the next four minutes to knot the score at 26-26.
- In the closing minutes of the opening frame. Kansas established its largest lead of the afternoon, holding a 37-30 advantage as the teams headed into the locker room.

  Out of the break, an evenly matched start to the second half saw Kansas hold on to its
- seven-point advantage as both squads went bucket-for-bucket to increase the score line
- 49-42, in favor of the Jayhawks at the under-16 media timeout.
   As the second half wore on, the Vols held steady against the Kansas attack, knocking their deficit to just six points as the Jayhawks led 62-56 with less than eight minutes.
- In the game's final minutes, the Vols fought incredibly hard, knocking KU's lead to as few as three points. However, solid free-throw shooting from Kansas cemented the outcome.

_							0 Tho	ompeor 20 Ten	n-Octor	ig Are se Ma	ne, i ris B	Orcevil resketo	le, Te oli	W.				Offici	ials: Miss Nance,		dance: 17 vit, Flob F
exa	* ASM - 63		R	FG:	3P	3) FT		bou	- de			_				-	cks			na By P	otot
MO	Name		Min	M-A	M-A	M-A		DOUI			RD.	TΡ	AS	то	ST	BB	BA	+/-	est EGNs	929	31.05
5	Francel Mile	, E		2-6	0-1	3-7	4	8	12	0	5	7	G	3	2	0	3	1	397%	3-13	23.19
	Josh Naho	F		1.1	0-0	2.2	2	3	5	4	1	4		2	0	1	0	6	FT%	4-7	57.19
1	Savion Flagg	G		2-11	0-4	3-5	2	4	6	4	4	7	3	2	0	ó	1	6	and post.	8-27	29 63
11	Wendel Mich			5-20	4-14	9.9	1	n	1	3	5	23	1	2	2	0	2	11	3PT%	4-13	30.83
20	Andre Gordon	G		4-7	1-2	0-0	0	2	2	0	0	9	i	3	0	0	1	-5	FT%	18-22	81,81
3	Quenton Jack		22:02	3.9	2.4	3.4	0	1	1	5	5	11	1	1	4	ň	2	4	GM FG%	17-56	30.43
35	Yayuz Gulteki		03:51	0-0	0-0	0-0	0	0	0	0	0	0	0	ò	0	ň	0	0	3PT%	7-26	26,99
15	Jonathan Aku		17:19	0-1	0-0	2-2	7	0	7	1	2	2	0	1	0	1	0	-1	FT%	22-29	75.99
31	Luke McGhee		01:27	0-0	0.0	0.0	0	0	ò	0	ô	0	0	ó	0	ó	0	0	Dead	Bell Reta	unds:5,
	Zach Walker		02:03	0-1	0-1	0-0	0	0	0	0	0	0	0	0	0	0	1	3	l		
Tear			102.00		0.1	00	7	5	12		_	0	-	0	-			10	i		
Tota				17.66	7.20	22-29	23	23		17	22	63	7	14	8	2	10	5			
-				17.50	1.420	22.23	40	20	40	17		.00		erbr							
	essee - 58			ecord: 1										ean	II Ca	rou	E9. IV	ONE			
em	essare - 55		_ ^	FG.	3P	FT	Re	bou	neto	Fo	ndo.					Blo	rire		Shooti	na By P	riod
NO.	Name		Min	M-A	M-A	M-A			TOT		RD.	TP	AS	то	ST	RS	BA	+/-	est FG%	10-20	50.09
10	John Fulkerso	n F	35:36	7.0	0-0	1-2	3	4	7	4	6	15	1	1	0	1	0	0	3PT%	3-11	27.39
5	Josiah Jordan			3-5	1-3	0-0	0	3	3	5	0	7	2	4	2	1	0	4	FT%	1-4	259
23	Jordan Bowde	in G	35:47	4-12	1.7	4.7	0	3	3	3	5	13	2	3	1	0	0	-8	2nd FG%	11-25	44,09
	Santiago Veso			2-9	1.6	5-6								2	2	0	2		3PT%	3.11	27.39
25							0	0	0	3	4	10	6					-3			
25		XOW G				040	0							1	0				FT%	9-11	81,89
	Yves Pons Jalen Johnson	G		4-8	2-4			3	3	0	2	10	3			2	0	-13 -6	FT% GM FG%	21-45	46.79
25 35	Yves Pons	G	35:54	4-8	2-4	0-0	0	3	3	0	2	10	3	1	0	2	0	-13	FT% GM FG% 3PT%	21-45 6-22	46.79 27.39
25 35 13 21	Yves Pons Jalen Johnson	G	35:54 22:10	4-8 1-2	2-4 1-2	0-0	0	3	3	0	0	10 3 0	3	1	0	2	0	-13 -6	FT% GM FG% 3PT% FT%	21-45 6-22 10-15	46.79 27.39 66.79
25 35 13 21 34	Yves Pons Jalen Johnson Olivier Nikamh Uros Plavsic	G	35:54 22:10 08:52	4-8 1-2 0-0	2-4 1-2 0-0	0-0 0-0 0-0	0 0	1 2	1 2	0	0 0	10	3 1 0	1 1 0	0 0 0	3	0	-13 -6 1	FT% GM FG% 3PT% FT%	21-45 6-22	46.79 27.39 66.79
25 35 13 21 34 Tear	Yves Pons Jalen Johnson Olivier Nicamh Uros Plavsic	G	35:54 22:10 08:52	4-8 1-2 0-0 0-0	2-4 1-2 0-0 0-0	0-0 0-0 0-0	0 0 0 0	3 1 2 0	3 1 2 0	0	0 0 0	10 3 0 0	3 1 0 0	1 0 0	0 0 0	3	0	-13 -6 1	FT% GM FG% 3PT% FT%	21-45 6-22 10-15	46.79 27.39 66.79
25 35 13 21 34 Tear	Yves Pons Jalen Johnson Olivier Nicamh Uros Plavsic	G	35:54 22:10 08:52	4-8 1-2 0-0 0-0	2-4 1-2 0-0 0-0	0-0 0-0 0-0 0-0	0 0 0 0	3 1 2 0	3 1 2 0	0 4 2 1	0 0 0	10 3 0 0	3 1 0 0	1 0 0	0 0 0	2 3 3 0	0 0 0	13 6 1 0	FT% GM FG% 3PT% FT% Dead	21-45 6-22 10-15	46.79 27.39 66.79
25 35 13 21 34 Tear	Yves Pons Jalen Johnson Olivier Nicamh Uros Plavsic	G oua	35:54 22:10 08:52 01:52	4-8 1-2 0-0 0-0 21-45	2.4 1.2 0.0 0.0	0-0 0-0 0-0 0-0 10-15	0 0 0 0	3 1 2 0 1	3 1 2 0 2	0 4 2 1	0 0	10 3 0 0 0 58	3 1 0 0	1 0 0 1 13	0 0 0 0	2 3 3 0	0 0 0 0	13 6 1 0	FT% GM FG% 3PT% FT% Dead	21-45 6-22 10-15	46.79 27.39 66.79
25 35 13 21 34 Tear	Yves Pons Jalen Johnson Olivier Nkamh Uros Plavsic n	oua TAMU	35:54 22:10 08:52 01:52	4-8 1-2 0-0 0-0 21-45	2-4 1-2 0-0 0-0 6-22	0-0 0-0 0-0 0-0 10-15	0 0 0 0	3 1 2 0 1 17	3 1 2 0 2 21	0 4 2 1	0 0	10 3 0 0 0 58	3 1 0 0	1 0 0 1 13 echr	0 0 0 0	2 3 3 0 10 Fou	0 0 0 0	13 6 1 0	FT% GM FG% 3PT% FT% Dead	21-45 6-22 10-15	46.79 27.39 66.79
25 35 13 21 34 Tear Tota	Yves Pons Jalen Johnson Olivier Nkamh Uros Plavsic n #s	TAMU 8 (2 <sup>nd</sup> 0:12) E	35:54 22:10 06:52 01:52 TEN	4-8 1-2 0-0 0-0 21-45 N	2-4 1-2 0-0 0-0 6-22 Point Turns	0-0 0-0 0-0 0-0 10-15 s from	0 0 0 0	3 1 2 0 1 17	3 1 2 0 2 21	0 4 2 1 22 1 18	0 0	10 3 0 0 0 58	3 1 0 0	1 0 0 1 13 echr	0 0 0 0	2 3 3 0 10 Fou	0 0 0 0	13 6 1 0	FT% GM FG% 3PT% FT% Dead	21-45 6-22 10-15	46.79 27.39 66.79
25 35 13 21 34 Tear Tota	Yves Pons Jalen Johnson Olivier Nkamh Uros Plavsic n #s  jest lead t Scoring Run	TAMU 8 (2 <sup>rd</sup> 0:12) 8 8 (1 <sup>st</sup> 9:16) 8	35:54 22:10 08:52 01:52 TEN 3 (1 <sup>st</sup> 11	4-8 1-2 0-0 0-0 21-45 N	2-4 1-2 0-0 0-0 6-22 Point Turns	0-0 0-0 0-0 0-0 10-15 s from	0 0 0 1 4	3 1 2 0 1 17 17	3 1 2 0 2 21	0 4 2 1 22 1 22 18 30	0 0	10 3 0 0 0 58	3 1 0 0 15	1 0 0 1 13 echr	0 0 0 0 srical	2 3 3 0 10 Fou	0 0 0 0 2 Is: N	13 6 1 0	FT% GM FG% 3PT% FT% Dead	21-45 6-22 10-15	46.79 27.39 66.79
25 35 13 21 34 Tear Tota Bigg	Yves Pons Jalen Johnson Olivier Nikamh Uros Plavsic n dis gest lead t Scoring Run d Changes	TAMU 8 (2 <sup>rd</sup> 0:12) 8 8 (1 <sup>st</sup> 9:16) 8	35:54 22:10 06:52 01:52 TEN 3 (1 <sup>st</sup> 11 5 (2 <sup>rd</sup> 18	4-8 1-2 0-0 0-0 21-45 N	2-4 1-2 0-0 0-0 6-22 Point Turns Paint Seco	0-0 0-0 0-0 0-0 10-15 s from	0 0 0 1 4	3 1 2 0 1 17 17	3 1 2 0 2 21	0 4 2 1 1 22 1 18 30 3	0 0	10 3 0 0 0 58	3 1 0 0	1 0 0 1 13 echr	0 0 0 0	2 3 3 0 10 Fou	0 0 0 0	13 6 1 0	FT% GM FG% 3PT% FT% Dead	21-45 6-22 10-15	81,89 46,79 27,39 66,79 unds: 1,
25 35 13 21 34 Tear Tota Bigg Bes	Yves Pons Jalen Johnson Olivier Nkamh Uros Plavsic n #s  jest lead t Scoring Run	TAMU 8 (2 <sup>rd</sup> 0:12) 8 8 (1 <sup>st</sup> 9:16) 8	35:54 22:10 06:52 01:52 TEN 3 (1 <sup>st</sup> 11 5 (2 <sup>rd</sup> 18	4-8 1-2 0-0 0-0 21-45 N :13)	2-4 1-2 0-0 0-0 6-22 Point Turns Paint Seco	0-0 0-0 0-0 0-0 10-15 s from overs	0 0 0 1 4	3 1 2 0 1 17 17	3 1 2 0 2 21	0 4 2 1 22 1 22 18 30	0 0	10 3 0 0 0 58	3 1 0 0 15	1 0 0 1 13 echr	0 0 0 0 srical	2 3 3 0 10 Fou	0 0 0 0 2 Is: N	13 6 1 0	FT% GM FG% 3PT% FT% Dead	21-45 6-22 10-15	46.73 27,33 66.73

- Despite four Vols scoring in double figures, Tennessee fell to Texas A&M, 63-58, on Jan. 28, 2020, in Thompson-Boling Arena. The contest featured seven lead changes and 10 blocks by UT.
- Junior **John Fulkerson** led the Vols with 15 points and a team-high six rebounds. It marked the sixth time in seven games that Fulkerson has scored in double digits. Senior Jordan Bowden was right behind him with 13, followed by Yves Pons and Santiago
- Vescovi, who each scored 10.

  The Aggies were paced by freshman Wendell Mitchell, who recorded 23 points on the night. The Big Orange held Texas A&M to a 30.4 percent shooting percentage and forced 14 turnovers, but the Aggies' 46-21 advantage in rebounding and 16 second-chance points were enough for them to overcome any offensive shortcomings.

  But the Aggies' 46-21 advantage in rebounding and 16 second-chance points were enough for them to overcome any offensive shortcomings.

  But the Aggies' 46-21 advantage in rebounding and 16 second-chance points were enough for them to overcome any offensive shortcomings.
- lead of the opening half at 14-6. The Aggies then went on an 8-0 run to tie the game at 14-14, but the Vols responded with back-to-back dunks from Pons and James to put the
- Big Orange up by four, 18-14.

  But A&M closed the first half strong and managed to take a 25-24 lead into the break The Big Orange scored the first eight points of the second half with three free throws from Vescovi, a 3-pointer from Pons and a lay-in from Fulkerson to put Tennessee on top again, 32-25.
- Fulkerson scored the next seven points for UT, but the Aggies kept things close
- Texas A&M went on their second 8-0 run of the night later in the second half, taking the lead, 40-39, with slightly more than 10 minutes left to play. Bowden ended a UT scoring drought with a momentum-shifting dunk, giving Tennessee the lead back yet again.
- With less than a minute left in regulation, Bowden delivered a clutch 3-pointer, tying the game at 53-53.
- But the Aggies responded with a triple of their own when Mitchell hit from beyond the arc--a shot that proved to be the game-winner.



- Despite a season-high 16 points from freshman Uros Plavsic and a career-high 13 points from junior Jalen Johnson, Tennessee fell, 86-73, at Mississippi State on Feb. 1, 2020, in Starkville.
- For the first time in program history, Tennessee started a lineup featuring four different nationalities (American, French, Serbian and Uruguayan).

  The Bulldogs were paced by **Reggie Perry** and **D.J. Stewart Jr.** who finished with 24
- and 20 points respectively.
- The Vols were led by career-best scoring outputs from Plavsic and Johnson, along with freshman Santiago Vescovi, who scored 16 of his own.
  Tennessee senior Jordan Bowden scored all 12 of his points in the second half.

- A balanced opening 12 minutes that saw five different Vols (and five different nationalities) pen their names on the score sheet, and a 12-4 run spanning a period of five minutes gave UT a 21-17 lead at the under-eight media timeout.
- Mississippi State responded with six straight points before the Orange & White used a
- 13-5 run to close the half and head into the locker room with a 34-28 advantage.

  Out of the break, the Bulldogs came out firing, taking a 45-40 lead less than six minutes into the half. Their charge was spearheaded by a 10-0 run over two minutes.
- Over the next six minutes, MSU continued to control the game, stretching its lead to 63-52 with 7:50 remaining.

  • MSU stifled each of UT's late comeback bids, increasing its lead to as many as 17 points
- to cement the final score and close the afternoon

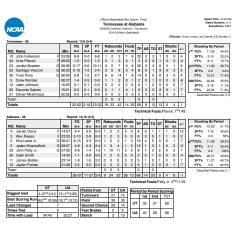
								d Basket												ime: 7:01 PM
								essee												uration: 2:02 dance: 0.113
ΝC	дд					02/0	11/20	Humphre 2019-20				lle, MS								
																Off	cials:	Pat Adams, Ola	dis Poole,	R.B. Clybum
enne	ssee - 73		Re	cord: 1																
				FG	3P	FT		bound		ouls	TP	AS	то	ет	Blo		+/-		ng By P	
	Name		Min	M-A	M-A	M-A		DR TO		F FD			!		85	DA		1 <sup>st</sup> FG%	14-27	51.9%
	John Fulkerso			2.9	0-0	2-2	2	3 !			6	1	0	1	0	1	-5	3PT%	5-9	55.6%
	Uros Plavsic	F		6-12	0.0	4-6	2	1 3			16	2	0	0	0	0	3	FT%	1-2	50%
	Jordan Bowde		33:54	5-8	1-3	1-2	0	2 :			12	2	2	0	0	1	-20	2 <sup>nd</sup> FG%	13-31	41.9%
	Santiago Vesc		30:53		4-9	0-1	1	3 4			16	5	3	1	0	1	-10	3PT%	5-13	38.5%
	Yves Pons	G		2-6	2-4	0.0	1	2 3			6	1	1	0	1	0	-17	FT%	8-11	72.7%
	Olivier Nkamh		03:48	1-1	0-0	0.0	0	0 0			2	0	0	0	0	0	-8	GM FG%	27-58	46.6%
	Jalen Johnson	1	28:58	4-7	3-6	2-2	1	2 3			13	5	0	4	0	0	-9	3PT%	10-22	45.5%
	Drew Pember		08:43	1-1	0-0	0.0	1	0			2	1	0	0	0	0	-4	FT%	9-13	69.2%
	Davorte Gain	rs .	07:07	0.0	0-0	0.0	0	2 2		1 0	0	0	0	0	0	0	5	Dead	Ball Rebi	ounds: 0, 0
Tean							0	1 '			0		0							
Tota	ls			27-58	10-22	9-13	8	16 2	4 2	2 14	73	17	6	6	1	3	-13			
lissi	ısippi St 86		Re	FG	4-7 (5-3) 3P	FT	B	eboune	is F	ouls			то		Blo	icks	١.	Shoot	ng By P	eriod
	Name		Min	M-A	M-A	M-A	on	DR T	DT P	F FD	TP	AS	10	51	05	DA	+/-	1st FG%	10-23	43.5%
1	Reggie Perry	F	32:29	6-12	0-1	12:15	2	10 1	2 3	3 10	24	2	1	0	1	0	22	3PT%	1-7	14.3%
	Abdul Ado	F	21:05	2-3	0.0	2.2	4	2	6 4	4 1	6	2	1	0	0	0	16	FT%	7-10	70%
	Nick Weathers			4-5	1-2	2-2	1	7		4 3	11	9	2	1	1	0	13	2nd FG%	18-26	69.2%
	D.J. Stewart J			6-9	4-5	4-4	2			2 4	20	1	2	0	0	0	16	3PT%	4.5	80.0%
	Robert Wooda	rd II G	34:19	7-10	0-1	0-1	0			0 1	14	0	2	1	1	0	17	FT%	18-20	90%
	Tyson Carter		24:45	2-8	0-3	4-4	0	3			8	2	0	0	0	1	1	GM FG%	28-49	57.1%
	Prince Oduro		05:12		0.0	0-0	0			0 0	0	0	0	0	0	0	-9	3PT%	5-12	41.7%
	Iverson Molina		05:35	1-1	0.0	0.0	0	0		0 0	2	0	0	0	0	0	-4	FT%	25-30	83.3%
	KeyShawn Fe	azel	03:04	0.0	0.0	1-2	0			0 1	1	0	0	0	0	0	-5	Dead	Ball Rebi	ounds: 1, 0
	Quinten Post		00:38	0.0	0.0	0-0	0		0 0	0 0		0	0	0	0	0	-2	1		
Tean							0	1			0	1_	0	_				1		
Tota	ls			28-49	5-12	25-30	9	27 3	16	4 22	86	16	8	2	3	1	13	1		
												Te	echr	iical	Foul	s::N	ONE			
		TEN	M3	ST	Point	ts from		TEN	MS	TI C					Scori	_				
Bigg	est lead	7 (2 <sup>nd</sup> 19:39)	17 (2 <sup>rs</sup>	3:24)	Turn		_	11	8		refic	a by		ioa : 2nd	TC					
3est	Scoring Run	7(1 <sup>st</sup> 7:38)	10(2 <sup>nd</sup>	14:24)	Paint	1		20	32		TEN	_	_	39		_				
	Changes					ind Ch			14		IEN	3	4	39	7.	5				
	s Tied					Break		14	16											

1						02/08/2			ky a												dance: 2
Л						GOOG.	2019-	20 To	nnesse	oo Mo	16 E	beied.	ed re								
																Offic	into:	Michae	Stephans, Michi	ad Poberti	4, Owen 5
Genti	icky - 77		R	ecord:			_			_		_		_	_	_		_			
				FG	3P	FT			ınds			TP	AS	то	ST	Blo		+/-		ng By Pi	
	Name		Min	M-A	M-A	M-A			TOT		RD		_	_		88	BA		1 <sup>51</sup> FG%	14-25	56.05
4	Nick Richards	F		5-5	0-0	5-6	1	6	7	3	6	15	0	0	0	0	0	23	SPT%	3-7	42,95
	EJ Montgome			1-2	0-0	0-0	0	3	3	2	0	2	2	1	2	3	0	-4	FT%	6-7	85.7
0	Ashton Hagan			2-8	0-1	6-6	0	4	4	1	3	10	3	5	1	0	1	9	2nd FG%	11-21	52,41
3	Tyrese Maxey			6-13	0-3	3-4	0	5	5	3	4	15	4	2	2	0	2	11	SPT%	2-3	86.75
5	Immanuel Qui	ckley G	29:17	5-9	2-3	8-7	0	0	0	2	5	18	0	1	0	0	2	12	FT%	16-18	88,95
1	Nate Sestina		07:08	0-0	0-0	0-0	0	1	1	4	0	0	0	1	0	0	0	3	GM FG%	25-46	54.35
12	Keion Brooks	Jr.	25:59	2-5	0-0	0-0	3	6	9	4	0	4	0	1	0	0	1	4	3PT%	5-10 22-25	50.05
10	Johnny Juzan	0	23:29	44	3-3	2-2	1	0	1	2	2	13	1	1	1	0	0	7	FT%		88,05
Tear	n	-					2	1	3	1		0		2				-	Dead	Ball Rebo	ounds: 0,
Tota	dia.			25-48	5-10	22-25	7	26	33	21	20	77	10	14	6	3	6	13	1		
							_			1	-	10.00		echi		Foul			1		
enn	essee - 64		9.	ecord:	13-10 /	5.63															
0.11.			T	FG	3P	FT	Re	hou	inds	Fo	int					Blos	źĸ		Shootis	ng By Pr	eriod
NO.	Name		Min	M-A	MA	M-A	OR	DR	TOT	PF	RD	TΡ	AS	то	ST	B8	BA	+/-	15t FG%	8-25	32.05
10	John Fulkerso	n F	32-24	3-10	0-0	10-12	4	3	7	4	12	16	2	0	1	0	1	-17	3PT%	2-11	18-25
34	Uros Plavaio	F	10:49	1-3	0-0	0-0	1	0	1	3	0	2	0	1	0	0	1	-4	FT%	12-16	757
23	Jordan Bowde			5-12	1-4	5-6	2	7	9	2	5	16	2	2	0	1	1	-15	and FG%	11-30	36,75
	Santiago Vesc			5-13	4-11	4-4	1	2	3	2	3	18	2	3	1	0	o	-11	3PT%	5-15	33.35
35	Yves Pons			4-11	1-5	0-0	1	0	1	4	0	9	3	1	2	4	0	-12	FT%	7-8	87.55
	Jalen Johnson		28:20	1-5	1-5	0.0	0	1	1	4	0	3	3	0	0	1	0	-4	GM FG%	19-55	34.55
0	Dayonte Gaio		04:45	0-0	0-0	0-2	0	1	1	1	1	0	0	1	1	0	0	-2	3PT%	7-26	26,95
3	Drew Pember	70	02:48		0-0	0-2	0	n	0	0	0	0	0	0	ò	0	0	-3	FT%	19-24	79,25
21	Olivier Nkamh		04:40	0-0	0-0	0-0	0	2	2	0	0	0	0	0	0	0	0	3	Dead	Ball Rebo	ounds: 3,
Tear		-	104.40	100	100	100	3	1	Ā	ľ	Ť	0	ř	0		_	_		i		
Tota				10 55	7.26	19-24		17	29	20	21	64	12		5	6	2	-13	1		
100				10-00	7,420	10-0-4	14		_	120	-	10-				Foul			,		
		KEN	TEN	18.1														-DINE			
Dies	jest lead					ts from	_		EN T		4	Peri	iod t	зу Ре	riod	Sco	ring	ì			
		13 (2 <sup>nd</sup> 0:44)				overs		1		6	1			1st	2n	d T	OT	1			
	t Scoring Run		6 (2 <sup>nd</sup> :	9:16)	Pain			3		18	1	K		37	40		77	1			
	d Changes	- 2		_		ond Ch				19	1	- N	:IN	3r	46	'_	"	1			
	es Tied	1		_		Break	3		9	0	1	TE	NN	30	34	. 1	84				
	with Lead	37:59	00:2		Ben				7	3											

Game Time: 103 Pl

- Tennessee had no answer for 15th-ranked Kentucky on Feb. 8, 2020, falling to the Wildcats, 77-64, at Thompson-Boling Arena.
- In his first-ever taste of the heated border rivalry, freshman **Santiago Vescovi** led the Vols offensively, tying his career-high for points with 18.

  Senior **Jordan Bowden** and junior **John Fulkerson** both added 16 points for the Big
- Orange, as Bowden finished with a team-high nine rebounds.
- Tennessee junior Yves Pons finished the game with four blocks, extending his streak of consecutive games with at least one block to 23.
- Immanuel Quickley led Kentucky with 18 points.
- In the first half LIK went on an 8-0 run to build an 11-point lead. The Vols responded with
- In the first fail, VK well of all 8-0 full to build all 1-point lead. The vois responded with their own 5-0 scoring streak to make it a six-point game, 26-20.
   The Wildcats hung tough and built on their lead, but Fulkerson closed out the first half with a pair of free throws to cut Kentucky's halftime lead to seven, 37-30.
- At the break, Fulkerson led the Vols with 12 points, eight of which came at the foul line.
   The junior also recorded four rebounds in the first 20 minutes.
- Coming out of the break, Fulkerson scored Tennessee's first three points of the second half, and Vescovi followed with one of his four 3-pointers of the afternoon
- With just more than nine minutes left in the contest, Vescovi hit his third triple of the half to bring the Vols within four points, but Kentucky had an answer for every charge Tennessee attempted to mount down the stretch.



- 20-point outputs from senior Jordan Bowden and junior John Fulkerson, along with junior Yves Pons' second career double-double, propelled the Tennessee basketball team past Alabama, 69-68, on Feb. 4, 2020, in Tuscaloosa.

  • The win ended Tennessee's three-game losing skid and was the first time the Vols
- overcame a 15-point deficit to win a game since knocking off Alabama in March of 2017 Coming into the game, Alabama was the SEC's highest-scoring offense. The Vols held the Crimson Tide under 70 points for just the second time during league play this year.
- The Vols were led by Fulkerson's career-high 22 points, with 14 coming in the first half.
- Fulkerson also added a season-high-tying three blocks.

  Bowden's 20 points were the third time he's reached 20 this season, with 16 coming in the second half. Bowden was also huge on the defensive end, nabbing a career-high six steals.
- Pons added 12 points and pulled in a career-high 14 rebounds. Eight of his 14 rebounds came on the offensive glass, helping to keep alive multiple key possessions in the second
- The contest was the first time the Vols had multiple 20-point scorers since last season's
- weet Sixteen showdown against Purdue.

  To get things going, the Crimson Tide knocked down six of their first 12 attempts from the field to take a 16-10 advantage at the 11:25 mark of the first half.
- As the half progressed, Alabama stretched its lead to as many as 15 points. However, a ate run--spearheaded by six consecutive points from Fulkerson--meant the Crimson Tide took a 40-32 lead into the locker room.
- Out of the break, both squads went bucket-for-bucket, allowing Alabama to hold a
- 50-43 lead as the second frame neared its midpoint.

  Over the next three minutes, the Vols used an 11-3 run to take their first lead since the 18:44 mark of the first half, holding a slim 54-53 advantage with 8:22 remaining. The next four minutes saw the teams trade the lead four times, with the largest lead
- during that stretch being three points in favor of the Crimson Tide.

  In the final minutes, two timely buckets, steady free-throw shooting and a clutch rejection from Pons as time was expiring put a lid on the road triumph.

						02115	Ark	ans	ketoel 88 af n-Boli mass	Te g/m	nne	roni	e No, To	ms.				Officia	els: Joe Lindsov.	Atten	Duration dance: 1
erkar	nsas - 61		R	cord: 1	6-8 (4-	-71															
				FG	3P	FT	Re	bou	nds	Fo	uis	TP	45	то	ет	Bk	ocks	+/-		ng By P	eriod
NO.	Name		Min	M-A	M-A	M-A	OR	DR	TOT	PF	RD.	11	~	10	01	BS	BA	77-	1 <sup>84</sup> FG%	7-25	28.0
2	Adrio Bailey	F		2-4	2-3	0-0	0	3	3	5	0	6	0	1	2	0	0	ç	3PT%	3-10	30.0
35	Reggie Chane			4-4	0-0	2-3	4	2	6	4	4	10	2	2	1	0	0	1	FT%	6-7	85.
3	Desi Sills	G		2-14	2-8	5-8	2	2	4	4	4	11	0	3	0	0	1	-16	2nd FG%	8-24	33.
5	Jalen Harris	G	18:40	0-1	0-0	0-0	0	2	2	1	3	0	0	3	2	0	0	-20	3PT%	2-6	33.3
33	Jimmy Whitt J	k. G	39:35	4-13	0-0	11-16	0	2	2	1	10	19	1	1	3	0	2	-21	FT%	20-29	8
15	Mason Jones		24:10	1-10	1-5	6-6	0	2	2	3	4	9	2	3	0	0	2	-17	GM FG%	15-49	30,6
0	Jeantal Cylla		18:20	1-1	0-0	2-3	1	0	1	3	1	4	1	0	0	0	0	-5	SPT%	5-16 26-36	31.3
24	Ethan Hender	son	16:37	1-2	0-0	0-0	1	3	4	3	0	2	0	0	1	0	1	-19			72.
14	Jamario Bell		05:21	0-0	0-0	0-0	0	1	1	2	0	0	0	0	0	2	0	-4	Dead	Ball Rabo	ounds:
13	Emeka Obuky	welu	01:50	0-0	0-0	0-0	1	1	2	0	0	0	0	0	0	0	0	-2			
12	Ty Stevens		00:35	0-0	0-0	0-0	0	0	0	0	0	0	0	0	0	0	0	1			
Tear	n						2	0	2	Ė		0	Ė	1			_	_	1		
Tota				15-40	5-16	26-36	11	18	29	28	26	61	6	14	9	2	6	-21			
Fenn	essee - 82		Re	cord: 1									Т	echi	nica			ONE			
				FG	3P	FT		bou		Fo		тр				В	ocks			ng By Pi	
NO.	Name		Min	FG M-A	3P M-A	FT M-A	OR	DR	TOT	PF	FD	ΤP	AS	то	ST	Ba	ocks BA	+/-	1 <sup>51</sup> FG%	11-23	47.2
NO.	Name John Fulkerso		Min 27:43	FG MA 4-6	3P M-A 0-1	FT M-A 6-8	OR 2	DR 6	TOT 8	4	FD 6	14	AS 0	то	ST 1	Ba 88	ocks BA	*/-	1 <sup>68</sup> FG% 3PT%	11-23 4-9	47,
NO. 10 13	Name John Fulkerso Jalan Johnson	n G	Min 27:43 20:09	FG MA 4-8 1-3	3P M-A 0-1 0-2	FT M-A 6-8 2-2	2 0	6 3	8 3	4 5	6 0	14	AS 0 1	TO 1 3	ST 1 2	Ba 688	ocks BA 0 0	+/- 22 12	1 <sup>61</sup> FG% 3PT% FT%	11-23 4-9 14-18	47. 44. 77.
NO. 10 13 23	Name John Fulkerso Jalan Johnson Jordan Bowde	n G en G	Min 27:43 20:09 38:12	FG MA 4-8 1-3 7-18	3P M.A 0-1 0-2 2-7	6-8 2-2 0-0	2 0 0	6 3 6	8 3 6	# 4 5	6 0 1	14 4 18	0 1 3	10 1 3 2	ST 1 2 0	88 1 2 0	BA 0 0 0	*/- 22 12 20	1 <sup>st</sup> FG% 3PT% FT% 2 <sup>nd</sup> FG%	11-23 4-9 14-18 15-30	47. 44. 77. 50.
NO. 10 13	Name John Fulkerso Jalan Johnson	n G en G covi G	Min 27:43 20:09 38:12 30:36	FG MA 4-8 1-3	3P M-A 0-1 0-2	FT M-A 6-8 2-2	2 0	6 3 6 1	8 3	# 4 5 1 5 5	6 0 1 5	14 4 18 20	AS 0 1	TO 1 3	1 2 0 1	Ba 688	BA 0 0 0	+/- 22 12	1 <sup>81</sup> FG% 3PT% FT% 2 <sup>nd</sup> FG% 3PT%	11-23 4-9 14-18 15-30 2-7	47, 44, 77, 50, 28,
NO. 10 13 23 25 35	Name John Fulkerso Jalan Johnson Jordan Bowde Santiago Veso Yves Pons	n G en G covi G	Min 27:43 20:09 38:12 30:36 31:18	FG MA 4-8 1-3 7-18 6-10 5-8	3P MA 0-1 0-2 2-7 3-4 1-1	68 2-2 0-0 5-6 1-1	0R 0 0 0	6 3 6 1 3	8 3 6 1 4	9F 4 5 1 5 3	6 0 1 5 2	14 4 18 20 12	0 1 3 8 1	1 3 2 3	1 2 0 1 0	88 1 2 0 0	0 0 0 0 0 0 0	+/- 22 12 20 15	1 <sup>61</sup> FG% 3PT% FT% 2 <sup>nd</sup> FG% 3PT% FT%	11-23 4-9 14-18 15-30 2-7 10-12	47.5 44.5 77.5 50.0 28.0 83.0
NO. 10 13 23 25	Name John Fulkerso Jalan Johnson Jordan Bowde Santiago Veso Yves Pons Olivier Nkamh	n G en G covi G G	Min 27:43 20:09 38:12 30:36 31:18 18:36	FG MA 4-8 1-3 7-18 6-10	3P MA 0-1 0-2 2-7 3-4	FT M-A 6-8 2-2 0-0 5-6	0R 0 0 0 1 3	6 3 6 1 3 3	8 3 6 1 4 6	9F 4 5 1 5 3 4	6 0 1 5 2	14 4 18 20 12 10	0 1 3 8	1 3 2 3 1 1	1 2 0 1 0 0 0	88 1 2 0	0 0 0 0 0 0 0 0 0	22 12 20 15 11	1 <sup>61</sup> FG% 3PT% FT% 2 <sup>nd</sup> FG% 3PT% FT% GM FG%	11-23 4-9 14-18 15-30 2-7 10-12 26-63	47.5 44.7 77.5 50.0 28.0 83.0 49.0
NO. 10 13 23 25 35 21 0	Name John Fulkerso Jalan Johnson Jordan Bowde Santiago Veso Yves Pons Olivier Nikamh Davonte Gaine	n G en G covi G G	Min 27:43 20:09 38:12 30:36 31:18 18:36 25:42	FG MA 4-8 1-3 7-18 6-10 5-8 2-2 1-5	3P M-A 0-1 0-2 2-7 3-4 1-1 0-0 0-1	FT M-A 6-8 2-2 0-0 5-6 1-1 6-8 4-5	0R 0 0 1 3 2	BR 8 3 6 1 3 5	8 3 6 1 4 6 7	9F 4 5 1 5 3 4 3	6 0 1 5 2 5 7	14 4 18 20 12 10 6	0 1 3 8 1 2	1 3 2 3 1 1	1 2 0 1 0 0 3	88 1 2 0 0 1 1 1	0 D D D D D	+/- 22 12 20 15 11 10	1 <sup>61</sup> FG% 3PT% FT% 2 <sup>nd</sup> FG% 3PT% FT% GM FG% 3PT%	11-23 4-9 14-18 15-30 2-7 10-12 26-63 6-16	47.7 44.7 77.7 50.0 28.4 83.3 49.3 37.1
NO. 10 13 23 25 35 21 0	Name John Fulkerso Jajan Johnsor Jordan Bowde Santiago Vess Yves Pons Ojivier Nixamh Davorite Gain Uros Pjavsic	n G en G covi G G ooua es	Min 27:43 20:09 38:12 30:36 31:18 18:36 25:42 03:58	FG M-A 4-8 1-3 7-18 6-10 5-8 2-2 1-5 0-2	3P MA 0-1 0-2 2-7 3-4 1-1 0-0 0-1 0-0	FT M-A 6-8 2-2 0-0 5-6 1-1 6-8 4-5 0-0	0R 0 0 0 1 3 2	BR 8 3 6 1 3 3 5 1	8 3 6 1 4 6 7	5 1 5 3 4 3 0	FD 6 0 1 5 2 5 7 0	14 4 18 20 12 10 8 0	AS 0 1 3 8 1 2 1 0	1 3 2 3 1 1 0 0	1 2 0 1 0 0 3 0	88 1 2 0 0 1 1 1	0 0 0 0 0 0 0 0 0 0 0 0 0 0 0 0 0 0 0	+/- 22 12 20 15 11 10 12 2	1 <sup>th</sup> FG% 3PT% FT% 2 <sup>nd</sup> FG% 3PT% FT% GM FG% 3PT% FT%	11-23 4-9 14-18 15-30 2-7 10-12 26-63 6-16 24-30	477 44, 777 507 287 83, 49, 37, 807
NO. 10 13 23 25 35 21 0 34 3	Name John Fulkerso Jajan Johnsor Jordan Bowde Santiago Vesc Yves Pons Olivier Nkamh Davorite Gain Uros Pjavsic Drew Pember	n G en G covi G G ioua es	Min 27:43 20:09 38:12 30:36 31:18 18:36 25:42 03:58 01:50	FG M-A 4-6 1-3 7-16 6-10 5-8 2-2 1-5 0-2 0-0	3P MA 0-1 0-2 2-7 3-4 1-1 0-0 0-1 0-0 0-0	FT M-A 6-8 2-2 0-0 5-6 1-1 6-8 4-5 0-0 0-0	0 0 0 1 3 2 0 0	8 3 6 1 3 5 1 0	8 3 6 1 4 6 7 1	5 1 5 3 4 3 0	6 0 1 5 2 5 7 0	14 4 18 20 12 10 6 0	0 1 3 8 1 2 1 0 0	1 3 2 3 1 1 0 0 0	ST 1 2 0 1 0 0 3 0 0	88 1 2 0 0 1 1 1 0 0	0 0 0 0 0 0 0 0 0 0 0 0 0 0 0 0 0 0 0	22 12 20 15 11 10 12 2	1 <sup>th</sup> FG% 3PT% FT% 2 <sup>nd</sup> FG% 3PT% FT% GM FG% 3PT% FT%	11-23 4-9 14-18 15-30 2-7 10-12 26-63 6-16	477 44, 777 507 287 83, 49, 37, 807
NO. 10 13 23 25 35 21 0 34 3 4	Name John Fukerso John Fukerso Johnson Johnson Jordan Bowde Santiago Vesc Yves Pons Olivier Nikamh Davorrite Gain Uros Plavsio Drew Pember Jacob Fleschi	n G en G covi G G ioua es	Min 27:43 20:09 38:12 30:36 31:18 18:36 25:42 03:58 01:50 01:21	FG M-A 4-8 1-3 7-18 6-10 5-8 2-2 1-5 0-2	3P M-A 0-1 0-2 2-7 3-4 1-1 0-0 0-1 0-0 0-0 0-0	FT M-A 6-8 2-2 0-0 5-6 1-1 6-8 4-5 0-0	0R 0 0 0 1 3 2	6 3 6 1 3 3 5 1 0	8 3 6 1 4 6 7	9F 4 5 1 5 3 4 3 0 0	80 0 1 5 2 5 7 0 0	14 4 18 20 12 10 6 0 0	AS 0 1 3 8 1 2 1 0 0 1 1	1 3 2 3 1 1 0 0 0 0 0	ST 1 2 0 1 0 0 3 0 0 0 0	BB 88 1 2 0 0 1 1 1 1 0 0 0 0	0 0 0 0 0 0 0 0 0 0 0 0 0 0 0 0 0 0 0	+/- 22 12 20 15 11 10 12 2	1 <sup>th</sup> FG% 3PT% FT% 2 <sup>nd</sup> FG% 3PT% FT% GM FG% 3PT% FT%	11-23 4-9 14-18 15-30 2-7 10-12 26-63 6-16 24-30	477 44, 777 507 287 83, 49, 37, 807
NO. 10 13 23 25 35 21 0 34 3 4	Name John Fulkerso Jajan Johnsor Jordan Bowde Santiago Vesc Yves Pons Olivier Nkamh Davorite Gain Uros Pjavsic Drew Pember	n G en G covi G G ioua es	Min 27:43 20:09 38:12 30:36 31:18 18:36 25:42 03:58 01:50	FG M-A 4-6 1-3 7-16 6-10 5-8 2-2 1-5 0-2 0-0	3P MA 0-1 0-2 2-7 3-4 1-1 0-0 0-1 0-0 0-0	FT M-A 6-8 2-2 0-0 5-6 1-1 6-8 4-5 0-0 0-0	0 0 0 1 3 2 0 0	6 3 6 1 3 5 1 0 0	8 3 6 1 4 6 7 1 0 1 1 1	5 1 5 3 4 3 0	6 0 1 5 2 5 7 0	14 4 18 20 12 10 6 0 0	0 1 3 8 1 2 1 0 0	TO  1 3 2 3 1 1 0 0 0 0 0 0 0	ST 1 2 0 1 0 0 3 0 0	88 1 2 0 0 1 1 1 0 0	0 0 0 0 0 0 0 0 0 0 0 0 0 0 0 0 0 0 0	22 12 20 15 11 10 12 2	1 <sup>th</sup> FG% 3PT% FT% 2 <sup>nd</sup> FG% 3PT% FT% GM FG% 3PT% FT%	11-23 4-9 14-18 15-30 2-7 10-12 26-63 6-16 24-30	47.8 44.4 77.8 50.0 28.6 83.3 49.1 37.5 80.6
NO. 10 13 23 25 35 21 0 34 3 4	Name John Fulkerso Jajan Johnsor Jordan Bowde Santiago Vese Yves Pons Ojiver Nikamh Darvorte Gain Uros Pjavsic Drew Pember Jacob Fleschi Brock Jancek	n G en G covi G G ioua es	Min 27:43 20:09 38:12 30:36 31:18 18:36 25:42 03:58 01:50 01:21	FG M-A 4-8 1-3 7-18 6-10 5-8 2-2 1-5 0-2 0-0 0-0	3P M-A 0-1 0-2 2-7 3-4 1-1 0-0 0-1 0-0 0-0 0-0	FT M-A 6-8 2-2 0-0 5-6 1-1 6-8 4-5 0-0 0-0 0-0	0R 2 0 0 1 3 2 0 0 1 3	6 3 6 1 3 3 5 1 0	8 3 6 1 4 6 7 1 0	9F 4 5 1 5 3 4 3 0 0	80 0 1 5 2 5 7 0 0	14 4 18 20 12 10 6 0 0	AS 0 1 3 8 1 2 1 0 0 1 1	1 3 2 3 1 1 0 0 0 0 0	ST 1 2 0 1 0 0 3 0 0 0 0	BB 88 1 2 0 0 1 1 1 1 0 0 0 0	0 0 0 0 0 0 0 0 0 0 0 0 0 0 0 0 0 0 0	12 12 20 15 11 10 12 2 0	1 <sup>st</sup> FG% 3PT% FT% 2 <sup>nd</sup> FG% 3PT% FT% GM FG% 3PT% FT%	11-23 4-9 14-18 15-30 2-7 10-12 26-63 6-16 24-30	477 44, 777 507 287 83, 49, 37, 807
NO. 10 13 23 25 35 21 0 34 3 4 30	Name John Fulkerso Jajan Johnsor Jordan Bowde Santiago Vese Yves Pons Olivier Nkamh Davorte Gain Uros Pjavsic Drew Pember Jacob Fleschi Brock Jancek	n G en G covi G G ioua es	Min 27:43 20:09 38:12 30:36 31:18 18:36 25:42 03:58 01:50 01:21	FG M-A 4-6 1-3 7-16 6-10 5-8 2-2 1-5 0-2 0-0 0-0 0-1	3P M-A 0-1 0-2 2-7 3-4 1-1 0-0 0-1 0-0 0-0 0-0	FT M-A 6-8 2-2 0-0 5-6 1-1 6-8 4-5 0-0 0-0 0-0	0R 2 0 0 1 3 2 0 0 1 1 1	6 3 6 1 3 5 1 0 0	8 3 6 1 4 6 7 1 0 1 1 1	94 5 1 5 3 4 3 0 0 1 0	80 0 1 5 2 5 7 0 0	14 4 18 20 12 10 6 0 0	AS 0 1 3 8 1 2 1 0 0 1 1	TO  1 3 2 3 1 1 0 0 0 0 0 0 0	ST 1 2 0 1 0 0 3 0 0 0 0	BB 88 1 2 0 0 1 1 1 1 0 0 0 0	0 0 0 0 0 0 0 0 0 0 0 0 0 0 0 0 0 0 0	12 12 20 15 11 10 12 2 0	1 <sup>st</sup> FG% 3PT% FT% 2 <sup>nd</sup> FG% 3PT% FT% GM FG% 3PT% FT%	11-23 4-9 14-18 15-30 2-7 10-12 26-63 6-16 24-30	477 44, 777 507 287 83, 49, 37, 807
NO. 10 13 23 25 35 21 0 34 3 4 30 Tear	Name John Fulkerso Jajan Johnsor Jordan Bowde Santiago Vese Yves Pons Olivier Nkamh Davorte Gain Uros Pjavsic Drew Pember Jacob Fleschi Brock Jancek	n G en G covi G G ioua ee	Min 27:43 20:09 38:12 30:36 31:18 18:36 25:42 03:58 01:50 01:21 00:35	FG M-A 4-8 1-3 7-18 6-10 5-8 2-2 1-5 0-0 0-1 26-53	3P M-A 0-1 0-2 2-7 3-4 1-1 0-0 0-1 0-0 0-0 0-0	FT M-A 6-8 2-2 0-0 5-6 1-1 6-8 4-5 0-0 0-0 0-0	0R 2 0 0 0 1 3 2 0 0 1 1 1 1	6 3 6 1 3 3 5 1 0 0	8 3 6 1 4 6 7 1 0 1 1 2	94 5 1 5 3 4 3 0 0 1 0	6 0 1 5 2 5 7 0 0 0 0	14 4 18 20 12 10 6 0 0 0	AS 0 1 3 8 1 2 1 0 0 1 1 0 17	TO  1 3 2 3 1 1 0 0 0 0 0 0 0 0 0 11	ST 1 2 0 1 0 0 3 0 0 0 0 0 7	B 8 1 2 0 0 0 1 1 1 1 0 0 0 0 0	0 0 0 0 0 0 0 0 0 0 0 0 0 0 0 0 0 0 0	+/- 22 12 20 15 11 10 12 2 0 -1	1 <sup>81</sup> FG% 3PT% FT% 2 <sup>rd</sup> FG% 3PT% FT% GM FG% 3PT% FT% Deed	11-23 4-9 14-18 15-30 2-7 10-12 26-63 6-16 24-30	477 44, 777 507 287 83, 49, 37, 807
NO. 10 13 23 25 35 21 0 34 3 4 30 Tear Tota	Name John Fulkerso Jalan Johnsor Jordan Bowde Santiago Vese Santiago Vese Vives Pons Olivier Nikamh Davorte Gain Uros Plavsic Drew Pember Jacob Fleschi Brock Jancek n	n G en G covi G cousa es man	Min 27:43 20:09 38:12 30:36 31:18 18:36 25:42 03:58 01:50 01:21 00:35	FG M-A 4-8 1-3 7-16 6-10 5-8 2-2 1-5 0-2 0-0 0-1 26-53	3P M-A 0-1 0-2 2-7 3-4 1-1 0-0 0-1 0-0 0-0 0-0	FT M-A 6-8 2-2 0-0 5-6 1-1 6-8 4-5 0-0 0-0 0-0	0R 2 0 0 0 1 3 2 0 0 1 1 1 1	6 3 6 1 3 3 5 1 0 0 0 1 29	8 3 6 1 4 6 7 1 0 1 1 2	96 4 5 1 5 3 4 3 0 0 1 0	80 6 0 1 5 2 5 7 0 0 0 0	14 4 18 20 12 10 6 0 0 0 0 8 2	AS 0 1 3 8 1 2 1 0 0 1 1 0 T	TO  1 3 2 3 1 1 0 0 0 0 0 0 0 11 echi	1 2 0 1 0 0 0 0 0 0 0 0 0 0 0 0 0 0 0 0	88 1 2 0 0 1 1 1 1 0 0 0 0 0 0 0 For	0 0 0 0 0 0 0 0 0 0 0 0 0 0 0 0 0 0 0	22 12 20 15 11 10 12 2 2 0 1 1	1 <sup>81</sup> FG% 3PT% FT% 2 <sup>rd</sup> FG% 3PT% FT% GM FG% 3PT% FT% Deed	11-23 4-9 14-18 15-30 2-7 10-12 26-63 6-16 24-30	477 44, 777 507 287 83, 49, 37, 807
NO. 10 13 23 25 35 21 0 34 30 Tear Tota	Name John Fulkerso Jelan Johnson Jelan Johnson Jordan Bowde Santiago Vasc Yves Pons Olikier Niamh Davonte Gain Uros Pjavaic Drew Pembor Jacob Fleschi Brock Jancek n Jest Lead	on Gran Grand Gran	Min 27:43 20:09 38:12 30:36 31:18 18:36 25:42 03:58 01:50 01:21 00:35	FG M-A 4-6 1-3 7-16 6-10 5-8 2-2 1-5 0-2 0-0 0-1 26-53	3P M-A 0-1 0-2 2-7 3-4 1-1 0-0 0-0 0-0 0-0 0-0 0-0	FT M-A 6-8 2-2 0-0 5-6 1-1 6-8 4-5 0-0 0-0 0-0 0-0 0-0 0-0 0-0 0-0 0-0 0	0R 2 0 0 0 1 3 2 0 0 1 1 1 1	6 3 6 1 3 3 5 1 0 0 0 1 29	707 8 3 6 1 4 6 7 1 0 1 1 1 2 40	96 4 5 1 5 3 4 3 0 0 1 0	80 6 0 1 5 2 5 7 0 0 0 0	14 4 18 20 12 10 6 0 0 0 0 8 2	AS 0 1 3 8 1 2 1 0 0 1 1 0 T	TO  1 3 2 3 1 1 0 0 0 0 0 0 0 11 echi	ST 1 2 0 1 0 0 0 0 0 0 0 0 0 0 0 0 0 0 0 0	88 1 2 0 0 1 1 1 1 0 0 0 0 0 0 Fot	0 0 0 0 0 0 0 0 0 0 0 0 0 0 0 0 0 0 0	22 12 20 15 11 10 12 2 2 0 1 1	1 <sup>81</sup> FG% 3PT% FT% 2 <sup>rd</sup> FG% 3PT% FT% GM FG% 3PT% FT% Deed	11-23 4-9 14-18 15-30 2-7 10-12 26-63 6-16 24-30	477 44, 777 507 287 83, 49, 37, 807
NO. 10 13 23 25 35 21 0 34 3 4 30 Tear Tota	Name John Fukerso Jaljan Johnson Jordan Bowde Santiago Vess Oliver Namh Dosorte Gain Ucos Plavaic Drew Pember Jacob Fleschi Brock Jancek n de s de	on G on G covi G cousa ees	Min 27:43 20:09 38:12 30:36 31:18 18:36 25:42 03:58 01:50 01:21 00:35	FG M-A 4-6 1-3 7-16 6-10 5-8 2-2 1-5 0-2 0-0 0-1 26-53	3P M-A 0-1 0-2 2-7 3-4 1-1 0-0 0-0 0-0 0-0 0-0 0-0 0-0 0-0	FT M-A 6-8 2-2 0-0 5-6 1-1 6-8 4-5 0-0 0-0 0-0 0-0 0-0 0-0 0-0 0-0 0-0 0	0R 2 0 0 1 3 2 0 0 1 1 1 1 1	6 3 6 1 3 3 5 1 0 0 0 1 1 29 AF	TOF 8 3 6 1 4 6 7 1 0 1 1 2 40	9F 4 5 1 5 3 4 3 0 0 1 0	80 6 0 1 5 2 5 7 0 0 0 0	14 4 18 20 12 10 6 0 0 0 0 82	AS 0 1 3 8 1 2 1 0 0 1 7 Tod I	1 3 2 3 1 1 0 0 0 0 0 0 11 echi	1 2 0 1 0 0 0 0 0 0 0 0 0 0 0 0 0 0 0 0	88 1 2 0 0 1 1 1 1 0 0 0 0 0 0 0 0 1 Found 1 Scored	0 0 0 0 0 0 0 0 0 0 0 0 0 0 0 0 0 0 0	22 12 20 15 11 10 12 2 2 0 1 1	1 <sup>81</sup> FG% 3PT% FT% 2 <sup>rd</sup> FG% 3PT% FT% GM FG% 3PT% FT% Deed	11-23 4-9 14-18 15-30 2-7 10-12 26-63 6-16 24-30	477 44, 777 507 287 83, 49, 37, 807
NO. 10 13 23 25 35 21 0 34 3 4 30 Tear Tota	Name John Fulkerso Jelan Johnson Jelan Johnson Jordan Bowde Santiago Vasc Yves Pons Olikier Niamh Davonte Gain Uros Pjavaic Drew Pembor Jacob Fleschi Brock Jancek n Jest Lead	on Gran Grand Gran	Min 27:43 20:09 38:12 30:36 31:18 18:36 25:42 03:58 01:50 01:21 00:35	FG M-A 4-6 1-3 7-16 6-10 5-8 2-2 1-5 0-2 0-0 0-1 26-53	3P M-A 0-1 0-2 2-7 3-4 1-1 0-0 0-0 0-0 0-0 0-0 0-0 0-0 0-0	FT M-A 6-8 2-2 0-0 5-6 1-1 6-8 4-5 0-0 0-0 0-0 0-0 0-0 0-0 0-0 0-0 0-0 0	0R 2 0 0 1 3 2 0 0 1 1 1 1 1	6 3 6 1 3 3 5 1 0 0 0 1 1 29 AF	TOT 8 3 6 1 4 6 7 1 0 1 1 2 40 RK T 0 6	9F 4 5 1 5 3 4 3 0 0 1 0 26 ENI 8	80 6 0 1 5 2 5 7 0 0 0 0	14 4 18 20 12 10 6 0 0 0 0 8 2	AS 0 1 3 8 1 2 1 0 0 1 7 Tod I	TO  1 3 2 3 1 1 0 0 0 0 0 0 0 0 0 0 0 0 0 0 0 0 0	ST 1 2 0 1 0 0 0 0 0 0 0 0 0 0 0 0 0 0 0 0	88 1 2 0 0 1 1 1 1 0 0 0 0 0 0 0 0 1 Found 1 Scored	0 0 0 0 0 0 0 0 0 0 0 0 0 0 0 0 0 0 0	22 12 20 15 11 10 12 2 2 0 1 1	1 <sup>81</sup> FG% 3PT% FT% 2 <sup>rd</sup> FG% 3PT% FT% GM FG% 3PT% FT% Deed	11-23 4-9 14-18 15-30 2-7 10-12 26-63 6-16 24-30	477 44, 777 507 287 83, 49, 37, 807
NO. 10 13 23 25 35 21 0 34 3 4 30 Tear Tota	Name John Fukerso Jaljan Johnson Jordan Bowde Santiago Vess Oliver Namh Dosorte Gain Ucos Plavaic Drew Pember Jacob Fleschi Brock Jancek n de s de	an G	Min 27:43 20:09 38:12 30:36 31:18 18:36 25:42 03:58 01:50 01:21 00:35	FG M-A 4-6 1-3 7-16 6-10 5-8 2-2 1-5 0-2 0-0 0-1 26-53	3P M-A 0-1 0-2 2-7 3-4 1-1 0-0 0-0 0-0 0-0 0-0 0-0 0-0 0-0 0-0	FT M-A 6-8 2-2 0-0 5-6 1-1 6-8 4-5 0-0 0-0 0-0 0-0 0-0 0-0 0-0 0-0 0-0 0	0R 2 0 0 0 1 3 2 0 0 1 1 1 1 1	6 3 6 1 3 3 5 1 0 0 0 1 1 29 AF	**TOP**  8	#F 4 5 1 5 3 4 3 0 0 1 1 0 26 ENI 8 4 40	80 6 0 1 5 2 5 7 0 0 0 0	14 4 18 20 12 10 6 0 0 0 0 82	AS 0 1 3 8 1 2 1 0 0 1 1 7 T I od I	1 3 2 3 1 1 0 0 0 0 0 0 11 echi	1 2 0 1 0 0 0 0 0 0 0 0 0 0 0 0 0 0 0 0	88 1 2 0 0 1 1 1 1 0 0 0 0 0 0 1 Fot	0 0 0 0 0 0 0 0 0 0 0 0 0 0 0 0 0 0 0	22 12 20 15 11 10 12 2 2 0 1 1	1 <sup>81</sup> FG% 3PT% FT% 2 <sup>rd</sup> FG% 3PT% FT% GM FG% 3PT% FT% Deed	11-23 4-9 14-18 15-30 2-7 10-12 26-63 6-16 24-30	47.8 44.4 77.8 50.0 28.6 83.3 49.1 37.5 80.6

Tennessee freshman Santiago Vescovi logged season-highs with 20 points and eight assists Tuesday as the Vols limited Arkansas to its fewest points in SEC play this season and posted a convincing 82-61 victory on Feb. 11, 2020, in Thompson-Boling Arena.

• The bounce-back win for Tennessee saw five Vols score in double digits, with Jordan

Bowden tallying 16 points, six rebounds and three assists.

Jimmy Whitt Jr. led the Razorbacks with 19 points on the night

Entering the clash, Arkansas averaged a conference-low 10 turnovers per game in SEC play. The Vols logged 14 takeaways in the victory.

Prior to the game, Arkansas' seven losses on the season were by a combined 32 points The 21-point drubbing marked the Razorbacks' first double-digit loss of the year. They were one of nine teams in the nation to have not suffered a 10+ point loss coming into Tuesday night.

- The Big Orange lit up the nation's top 3-point defense, connecting on 37.5 percent of their 3-point attempts. It served as the the best shooting percentage from the perimeter against the Hogs this season. The Razorbacks entered the game limiting opponents to just 24.6 percent from 3-point range.
- During an early 8-0 run by the Vols, highlighted by a nifty finger roll by Vescovi, the Razorbacks went nearly six first-half minutes without a point, turning the ball over six times in that span.
- Tennessee's suffocating defense surrendered a mere 23 first-half points to the
- Razorbacks, Arkansas' fewest points in a first half this season.

  Tennessee redshirt junior **Jalen Johnson** recorded his first career start in the win, his 63rd appearance in a Vol uniform. His steal and dunk early in the second half set the tone for the remainder of the contest.



Official Basketball Box Score -- Game Totals -- Filian

Tennessee vs South Carolina

ssee 61 • 14-11, 6-6 SEC

	Player		FG-FGA	FG-FGA	FT-FTA	Off	Def	Tot	PF	TP	A	TO	Blk	Stl	Min
10	John Fulkerson	-	8-12	0-0	9-14	4	5	9	4	25	1	6	1	1	35
35	Yves Pons	٠	6-10	0-1	1-2	3	4	7	3	13	0	2	3	0	29
13	Jalen Johnson	ı	0-1	0-1	0-0	0	1	1	2	0	1	0	0	0	13
23	Jordan Bowden	ı	1-7	0-3	3-3	1	2	3	4	5	2	2	0	2	31
25	Santiago Vescovi		2-8	2-5	1-3	0	4	4	4	7	5	4	0	3	31
00	Davonte Gaines	1	0-0	0-0	2-4	0	1	1	4	2	1	2	0	1	15
03	Drew Pember	П	0-0	0-0	0-0	0	0	0	1	0	0	0	0	0	5
05	Josiah-Jordan James	1	3-8	2-3	1-2	1	2	3	3	9	5	1	2	1	30
21	Olivier Nkamhoua	П	0-1	0-1	0-0	0	2	2	1	0	0	0	0	0	9
34	Uros Plavsic	ı	0-0	0-0	0-0	0	0	0	2	0	0	3	0	0	2
	Team	П				1	0	1							
	Totals	T	20-47	4-14	17-28	10	21	31	28	61	15	20	6	8	200

FG % 1st Half: 9-22 40.9% 2nd half: 11-25 44.0% Game: 20-47 42.6% 3FG % 1st Half: 2-9 22.2% 2nd half: 2-5 40.0% Game: 4-14 28.6% FT % 1st Half: 9-15 60.0% 2nd half: 8-13 61.5% Game: 17-28 60.7%

Deadball Rebounds 9,1

South	Carolina	63	16-9.	8-4	SEC

			lotai	3-Ptr		Rei	ooun	as							
	Player		FG-FGA	FG-FGA	FT-FTA	Off	Def	Tot	PF	TP	Α	TO	Blk	Stl	Min
20	FRINK, Alanzo	f	0-1	0-0	0-2	1	1	2	4	0	0	1	0	0	- 5
21	KOTSAR, Maik	f	3-9	0-0	7-8	2	6	8	4	13	2	1	1	1	38
24	BRYANT, Keyshawn	f	1-4	0-0	0-0	0	4	4	3	2	0	2	3	2	19
00	LAWSON, AJ	g	3-8	1-4	2-4	1	1	2	0	9	0	2	0	0	33
05	COUISNARD, Jermaine	g	2-6	1-3	7-11	1	3	4	4	12	1	3	0	0	31
01	MOSS, TJ		0-1	0-1	0-0	0	0	0	1	0	0	1	0	0	5
04	MCCREARY, Jalyn		4-5	0-0	0-2	3	1	4	1	8	0	2	1	0	15
12	HANNIBAL, Trae		3-6	0-0	2-2	0	1	1	2	8	2	2	0	1	16
14	NELSON, Nathan		0-0	0-0	0-0	0	0	0	0	0	0	0	0	0	9
15	LEVEQUE, Wildens		1-2	0-0	1-3	2	0	2	4	3	0	0	0	1	8
52	BOLDEN, Jair		3-8	2-5	0-0	0	3	3	1	8	1	0	0	0	21
	Team					1	2	3							
	Totals		20-50	4-13	19-32	11	22	33	24	63	6	14	5	5	200

FG % 1st Half: 11-29 37.9% 2nd half: 9-21 42.9% Game: 20-50 40.0% 3FG % 1st Half: 0-6 0.0% 2nd half: 4-7 57.1% Game: 4-13 30.8% FT % 1st Half: 8-16 50.0% 2nd half: 11-16 68.8% Game: 19-32 59.4%

Officials: Pat Adams, Bart Lenox, Jerry Heater Technical fouls: Tennessee-None. South Carolina-None

Score by periods	1st	2nd	Total
Tennessee	29	32	61
South Carolina	30	33	63

In Off 2nd Fast
Paint T/O Chance Break Bench
28 16 3 4 11
22 22 12 4 27

Last FG - UT 2nd-01:15, SC 2nd-01:38. Largest lead - UT by 7 2nd-07:42, SC by 7 2nd-18:53. UT led for 23:47. SC led for 05:24. Game was tied for 10:47.

- A career-high 25 points from junior John Fulkerson wasn't enough to lead the Tennessee basketball team past South Carolina, as the Vols fell, 63-61, inside Colonial Life Arena on Feb. 15, 2020.
- Tennessee's 20 turnovers proved costly. The loss was the first for UT against South Carolina since the 2016-17 season.
- Fulkerson's 25 points came on a career-high eight made field goals. He also added a game-high nine rebounds.
   SEC Defensive Player of the Year Candidate Yves Pons added 13 points, seven boards.
- and three blocks
- South Carolina held a slim 30-29 advantage at halftime.
   Out of the break, two quick 3-pointers from the Gamecocks increased their lead to 36-29 less than two minutes in to the second half. The Vols followed up those two possessions with an 11-0 run over a 3.15 stretch, with five of those points coming from Fulkerson, to take back the lead to the tune of a 40-36 score line.

  • South Carolina responded with a few timely baskets to knot the score at 44-44, before
- the Vols reeled off a 10-3 run to take their largest lead of the contest to that point, holding a 54-47 advantage.

  In the game's final eight minutes, the Gamecocks battled back and used multiple timely
- baskets and defensive stops to close out the victory.

Shooting By Period

1st PG% 10-28 35.7%

3PT% 4-11 35.4%

FT% 4-1 100%

FT% 14-1 100%

SPT% 4-1 100%

FT% 7-9 77.8%

SPT% 4-1 25.0%

FT% 7-9 77.8%

SPT% 6-27 29.6%

FT% 11-13 84.8%

Doad Ball Rebounds: 1,0

				_	cord: 1									Ŧ	echr	ica	Fou	ls: N	ONE			
NO. I	ssee - 65 Name			Min	FG M-A	3P M-A	FT MA	Re	bou	nds	Fo	uls FD	ΤP	AS	то	ST	Blo	cks BA	+/-	Shooti	ng By Pi 9-27	eriod 33,31
5 .	John Fulkerso Josiah Jordan	James	G		4-8 0-2	0-0 0-2	9-11 0-0	3	4	7	2	8	17 0	1	2	1	3 2	0	18 -5	3PT% FT%	2-10 8-10	20.09 909
25 8	Jordan Bowde Sentiago Vesc			38:05	4-10 5-11	2-5 2-6	7-7	0	4	4	2	3	17	5	6	2	0	0	5	2nd FG% 3PT% FT%	12-23 2-8 11-12	52.29 33.39 91.79
0 0	Yves Pons Davonte Gaini Olivier Nkamh		G	37:40 13:33 06:22	4-8 2-3 0-1	0-2	0.0	1 0	1 2	2 2	2	3	4	0	0	2	0	0	5 7	GM FG% 3PT%	21-50	42,09
13 .	Javer Nikamh Jalen Johnson Jihos Plavsic			18:22 04:21	2-5	0.0	0.0	0 0	4	4	1	0	4	3	1 0	1	0	1 0	11	FT% Deed	19-22 Ball Rebo	86,45
	Drew Pember			00:20	0.0	0.0	0-0	0	0	0	0	0	0	0	0	0	0	0	0			
Total					21-50	4-16	19-22		28		15	21			15	9	7	2	4			
		VAN	_	TEN	N														ONE			
Bigge	est lead	5 (1 <sup>51</sup> 4:3	7)				ts from overs	_		N T	ENI 13	4	Peri	od b			d 1					

	VAN	TENN	Points from		TENN		_		
Biggest lead		13 (2 <sup>nd</sup> 2:30)		VAR.		Period I	зу Ре	riod S	corin
				17	13		1st	2nd	TOT
Best Scoring Run	10 (1914:37)	12 (2 <sup>nd</sup> 2:30)	Paint	26	32				
Lead Changes		6	Second Chance	12	8	VAN	28	33	61
Times Tied		9	Fast Breaks	10	3	TENN		37	65
Time with Lead	08:54	25:43	Bench	26	9	IENN	28	37	66

- Tennessee defeated in-state rival Vanderbilt for the sixth consecutive time on Feb. 18, 2020, 65-61,
- The Vols fended off a furious late push by the Commodores to secure the home victory.
   Senior Jordan Bowden and junior John Fulkerson led the Big Orange with 17 points each.
- Fulkerson, who recorded 16 of those points in the second half, also accounted for seven rebounds and three blocks, marking the third time this season that he has recorded three rejections, his season-high.
- Jordan Wright came off the bench to lead Vanderbilt in scoring, posting 23 points.
- Tennessee shot 42 percent from the field on the night.
  While both teams struggled early from the field, the Vols held a 9-2 advantage after six minutes of action. Along with strong defensive play, Josiah-Jordan James corralled four
- The game was tied, 28-28, after 20 minutes, with Bowden leading the Vols with 12 points at the break, SEC Defensive Player of the Year candidate **Yves Pons** was 3-5 from the field at the half.
- In a back-and-forth start to the second stanza, a Commodore basket six minutes into the half tied the game for the fifth time.
- · Just prior to the under-12 media timeout, a Santiago Vescovi jumper snapped a 9-0 run by Vanderbilt.
- Midway through the second half, Bowden and Fulkerson converted three-point plays on consecutive possessions. Then, quick, scoring cuts to the basket by Jalen Johnson and Fulkerson allowed the Vols to maintain momentum.
- Fulkerson allowed the Vots to maintain momentum.

  Thompson-Boling Arena came alive after Tennessee blocks on two straight possessions and a nifty layup by Fulkerson off a feed from Vescovi. That series was followed by a 3-point make by Vescovi, giving Tennessee an eight-point lead.
- · Vescovi darted to the rim and finished with a finger roll with just over four minutes
- remaining. He finished the game with 14 points on 5-11 shooting in the victory.

   Tennessee clinched the victory on a pair of made free throws from Bowden in the closing seconds.

## 2019-20 Tennessee Basketball Tennessee Combined Team Statistics (as of Feb 18, 2020) All games



RECORD:	OVERALL	HOME	AWAY	NEUTRAL
ALL GAMES	15-11	10-5	3-5	2-1
CONFERENCE	7-6	4-3	3-3	0-0
NON-CONFERENCE	8-5	6-2	0-2	2-1

					Total		3-Poir	nt	F-Thro	w		Rebou	ınds									
##	Player	gp-gs	min	avg	fg-fga	fg%	3fg-fga	3fg%	ft-fta	ft%	off	def	tot	avg	pf	dq	a	to	blk	stl	pts	avg
23	Bowden, Jordan	26-26	881	33.9	112-305	.367	38-144	.264	77-94	.819	12	94	106	4.1	55	0	66	42	9	29	339	13.0
10	Fulkerson, John	26-26	772	29.7	124-197	.629	0-1	.000	89-118	.754	55	106	161	6.2	78	1	35	48	24	32	337	13.0
01	Turner,Lamonte	11-11	369	33.5	40-129	.310	11-47	.234	44-59	.746	7	32	39	3.5	21	0	78	42	2	20	135	12.3
25	Santiago Vescovi	14-14	421	30.1	49-130	.377	31-81	.383	31-39	.795	9	44	53	3.8	43	2	59	52	1	19	160	11.4
35	Pons, Yves	26-26	863	33.2	112-227	.493	25-76	.329	40-60	.667	43	89	132	5.1	65	0	27	40	66	11	289	11.1
05	James, Josiah-Jordan	22-21	657	29.9	56-153	.366	24-65	.369	29-36	.806	22	100	122	5.5	57	3	63	54	18	17	165	7.5
21	Nkamhoua, Olivier	26-0	325	12.5	39-70	.557	1-5	.200	17-29	.586	32	54	86	3.3	46	0	9	29	15	3	96	3.7
13	Johnson, Jalen	26-2	416	16.0	27-74	.365	17-54	.315	15-17	.882	11	45	56	2.2	40	2	29	15	12	9	86	3.3
34	Plavsic, Uros	11-3	100	9.1	14-36	.389	0-0	.000	6-11	.545	7	6	13	1.2	20	0	2	7	0	2	34	3.1
00	Gaines, Davonte	24-1	250	10.4	15-46	.326	3-17	.176	28-37	.757	10	33	43	1.8	28	0	12	9	5	20	61	2.5
33	Kent,Zach	2-0	10	5.0	1-2	.500	1-2	.500	0-0	.000	0	2	2	1.0	1	0	0	1	0	0	3	1.5
03	Pember, Drew	21-0	121	5.8	8-24	.333	3-15	.200	10-14	.714	10	12	22	1.0	14	0	5	5	2	1	29	1.4
04	Fleschman, Jacob	5-0	8	1.6	1-3	.333	1-3	.333	0-0	.000	1	0	1	0.2	1	0	2	1	0	0	3	0.6
30	Jancek, Brock	5-0	7	1.4	0-2	.000	0-0	.000	0-0	.000	1	0	1	0.2	0	0	0	0	0	0	0	0.0
	Team										40	43	83					7				
	Total	26	5200		598-1398	.428	155-510	.304	386-514	.751	260	660	920	35.4	469	8	387	352	154	163	1737	66.8
	Opponents	26	5200		560-1434	.391	153-486	.315	342-491	.697	272	609	881	33.9	503	-	253	346	80	192	1615	62.1

UT	OPP		Date	Opponent		Score	Att.
1737	1615	_	11/05/19	UNC ASHEVILLE	W	78-63	19273
66.8	62.1		11/12/19	MURRAY STATE	W	82-63	16913
+4.7	-	1	11/16/19	vs Washington	W	75-62	6802
598-1398	560-1434		11/20/19	ALABAMA STATE	W	76-41	18176
.428	.391		11/25/19	CHATTANOOGA	W	58-46	18556
155-510	153-486	2	11/29/19	vs Florida State	L	57-60	2500
.304		2	11/30/19	vs VCU	W	72-69	2500
6.0	5.9		12/04/19	FLORIDA A&M	W	72-43	17187
386-514	342-491		12/14/19	MEMPHIS	L	47-51	21868
.751	.697		12/18/19	at Cincinnati	L	66-78	12012
14.8			12/21/19	JACKSONVILLE STATE	W	75-53	18247
920			12/28/19	WISCONSIN	L	48-68	21678
	33.9	*	01/04/20	LSU	L	64-78	18653
	-	*	01/07/20	at Missouri	W	69-59	8663
		*	01/11/20	SOUTH CAROLINA	W	56-55	19603
	9.7	*	01/15/20	at Georgia	L	63-80	10313
	346	*	01/18/20	at Vanderbilt	W	66-45	12693
	13.3	*	01/21/20	OLE MISS	W	73-48	17031
	-	3	01/25/20	at Kansas	L	68-74	16300
		*	01/28/20	TEXAS A&M	L	58-63	17722
	192	*	02/01/20	at Mississippi St.	L	73-86	8113
	7.4	*	02/04/20	at Alabama	W	69-68	9651
		*	02/08/20	KENTUCKY	L	64-77	21232
5.9	3.1	*	02/11/20	ARKANSAS	W	82-61	17222
281923	104632	*	2/15/20	at South Carolina	L	61-63	15085
15-18795	8-11604	*	02/18/20	VANDERBILT	W	65-61	18562
-	3-3934						
	1737 66.8 +4.7 598-1398 .428 155-510 .304 6.0 386-514 .751 14.8 920 35.4 +1.5 387 14.9 352 13.5 -0.2 1.1 163 6.3 154 5.9 281923	1737 1615 66.8 62.1 +4.7 - 598-1398 560-1434 .428 .391 155-510 153-486 .304 .315 6.0 5.9 386-514 342-491 .751 .697 14.8 13.2 920 881 35.4 33.9 +1.5 - 387 253 14.9 9.7 352 346 13.5 13.3 -0.2 - 1.1 0.7 163 192 6.3 7.4 154 80 5.9 3.1 281923 104632 15-18795 8-11604	1737       1615         66.8       62.1         +4.7       -         598-1398       560-1434         .428       .391         155-510       153-486         .304       .315         6.0       5.9         386-514       342-491         .751       .697         14.8       13.2         920       881         35.4       33.9         +1.5       -         387       253         14.9       9.7         352       346         13.5       13.3         -0.2       -         3.1       0.7         163       192         6.3       7.4         154       80         5.9       3.1         281923       104632         15-18795       8-11604	1737         1615         11/05/19           66.8         62.1         11/12/19           +4.7         -         1 11/16/19           598-1398         560-1434         11/20/19           .428         .391         11/25/19           155-510         153-486         2 11/29/19           .304         .315         2 11/30/19           6.0         5.9         12/04/19           386-514         342-491         12/18/19           .751         .697         12/18/19           14.8         13.2         12/21/19           920         881         12/28/19           35.4         33.9         01/04/20           +1.5         -         01/07/20           387         253         01/11/20           14.9         9.7         01/15/20           352         346         01/18/20           13.5         13.3         01/21/20           163         192         02/01/20           6.3         7.4         02/04/20           5.9         3.1         02/04/20           5.9         3.1         02/11/20           5.9         3.1         02/11/20 </td <td>1737 1615 66.8 62.1 11/105/19 UNC ASHEVILLE 66.8 62.1 11/11/2/19 MURRAY STATE 11/11/6/19 vs Washington 598-1398 560-1434 11/20/19 ALABAMA STATE 12/20/19 Vs Florida State 155-510 153-486 1304 315 2 11/30/19 vs VCU 6.0 5.9 12/04/19 FLORIDA A&amp;M 386-514 342-491 12/14/19 MEMPHIS 1751 697 12/18/19 at Cincinnati 14.8 13.2 12/21/19 JACKSONVILLE STATE 14.8 13.2 12/21/19 JACKSONVILLE STATE 14.8 13.2 12/21/19 JACKSONVILLE STATE 14.8 13.2 12/28/19 WISCONSIN 155-4 33.9 01/04/20 LSU 11.5 - 01/07/20 at Missouri 14.9 9.7 01/15/20 at Georgia 14.9 9.7 01/15/20 at Georgia 152 346 01/18/20 at Vanderbilt 13.5 13.3 01/21/20 OLE MISS 1.1 0.7 01/25/20 at Kansas 1.1 0.7 01/25/20 at Kansas 1.1 0.7 01/25/20 at Missispipi St. 163 192 02/01/20 at Alabama 154 80 02/08/20 KENTUCKY 15.9 3.1 02/11/20 ARKANSAS 281923 104632 2/15/20 at South Carolina 15-18795 8-11604</td> <td>1737         1615         11/05/19         UNC ASHEVILLE         W           66.8         62.1         11/12/19         MURRAY STATE         W           +4.7         -         1 11/16/19         vs Washington         W           598-1398         560-1434         11/20/19         ALABAMA STATE         W           .428         .391         11/25/19         CHATTANOOGA         W           .155-510         153-486         2 11/29/19         vs Florida State         L           .304         .315         2 11/30/19         vs VCU         W           6.0         5.9         12/04/19         FLORIDA A&amp;M         W           386-514         342-491         12/14/19         MEMPHIS         L           .751         .697         12/18/19         at Cincinnati         L           14.8         13.2         12/21/19         JACKSONVILLE STATE         W           920         881         12/28/19         WISCONSIN         L           4+1.5         -         01/04/20         LSU         L           4+1.5         -         01/07/20         at Missouri         W           387         253         01/111/20         SOUTH CAROLINA<td>1737         1615         11/05/19         UNC ASHEVILLE         W         78-63           66.8         62.1         11/12/19         MURRAY STATE         W         82-63           +4.7         -         1 11/16/19         vs Washington         W         75-62           598-1398         560-1434         11/20/19         ALABAMA STATE         W         76-41           .428         .391         11/25/19         CHATTANOOGA         W         58-46           155-510         153-486         2 11/29/19         vs Florida State         L         57-60           .304         .315         2 11/30/19         vs VCU         W         72-69           6.0         5.9         12/04/19         FLORIDA A&amp;M         W         72-43           386-514         342-491         12/14/19         MEMPHIS         L         47-51           .751         .697         12/18/19         at Cincinnati         L         66-78           14.8         13.2         12/21/19         JACKSONVILLE STATE         W         75-53           920         881         12/28/19         WISCONSIN         L         48-68           35.4         33.9         01/04/20         LSU&lt;</td></td>	1737 1615 66.8 62.1 11/105/19 UNC ASHEVILLE 66.8 62.1 11/11/2/19 MURRAY STATE 11/11/6/19 vs Washington 598-1398 560-1434 11/20/19 ALABAMA STATE 12/20/19 Vs Florida State 155-510 153-486 1304 315 2 11/30/19 vs VCU 6.0 5.9 12/04/19 FLORIDA A&M 386-514 342-491 12/14/19 MEMPHIS 1751 697 12/18/19 at Cincinnati 14.8 13.2 12/21/19 JACKSONVILLE STATE 14.8 13.2 12/21/19 JACKSONVILLE STATE 14.8 13.2 12/21/19 JACKSONVILLE STATE 14.8 13.2 12/28/19 WISCONSIN 155-4 33.9 01/04/20 LSU 11.5 - 01/07/20 at Missouri 14.9 9.7 01/15/20 at Georgia 14.9 9.7 01/15/20 at Georgia 152 346 01/18/20 at Vanderbilt 13.5 13.3 01/21/20 OLE MISS 1.1 0.7 01/25/20 at Kansas 1.1 0.7 01/25/20 at Kansas 1.1 0.7 01/25/20 at Missispipi St. 163 192 02/01/20 at Alabama 154 80 02/08/20 KENTUCKY 15.9 3.1 02/11/20 ARKANSAS 281923 104632 2/15/20 at South Carolina 15-18795 8-11604	1737         1615         11/05/19         UNC ASHEVILLE         W           66.8         62.1         11/12/19         MURRAY STATE         W           +4.7         -         1 11/16/19         vs Washington         W           598-1398         560-1434         11/20/19         ALABAMA STATE         W           .428         .391         11/25/19         CHATTANOOGA         W           .155-510         153-486         2 11/29/19         vs Florida State         L           .304         .315         2 11/30/19         vs VCU         W           6.0         5.9         12/04/19         FLORIDA A&M         W           386-514         342-491         12/14/19         MEMPHIS         L           .751         .697         12/18/19         at Cincinnati         L           14.8         13.2         12/21/19         JACKSONVILLE STATE         W           920         881         12/28/19         WISCONSIN         L           4+1.5         -         01/04/20         LSU         L           4+1.5         -         01/07/20         at Missouri         W           387         253         01/111/20         SOUTH CAROLINA <td>1737         1615         11/05/19         UNC ASHEVILLE         W         78-63           66.8         62.1         11/12/19         MURRAY STATE         W         82-63           +4.7         -         1 11/16/19         vs Washington         W         75-62           598-1398         560-1434         11/20/19         ALABAMA STATE         W         76-41           .428         .391         11/25/19         CHATTANOOGA         W         58-46           155-510         153-486         2 11/29/19         vs Florida State         L         57-60           .304         .315         2 11/30/19         vs VCU         W         72-69           6.0         5.9         12/04/19         FLORIDA A&amp;M         W         72-43           386-514         342-491         12/14/19         MEMPHIS         L         47-51           .751         .697         12/18/19         at Cincinnati         L         66-78           14.8         13.2         12/21/19         JACKSONVILLE STATE         W         75-53           920         881         12/28/19         WISCONSIN         L         48-68           35.4         33.9         01/04/20         LSU&lt;</td>	1737         1615         11/05/19         UNC ASHEVILLE         W         78-63           66.8         62.1         11/12/19         MURRAY STATE         W         82-63           +4.7         -         1 11/16/19         vs Washington         W         75-62           598-1398         560-1434         11/20/19         ALABAMA STATE         W         76-41           .428         .391         11/25/19         CHATTANOOGA         W         58-46           155-510         153-486         2 11/29/19         vs Florida State         L         57-60           .304         .315         2 11/30/19         vs VCU         W         72-69           6.0         5.9         12/04/19         FLORIDA A&M         W         72-43           386-514         342-491         12/14/19         MEMPHIS         L         47-51           .751         .697         12/18/19         at Cincinnati         L         66-78           14.8         13.2         12/21/19         JACKSONVILLE STATE         W         75-53           920         881         12/28/19         WISCONSIN         L         48-68           35.4         33.9         01/04/20         LSU<

Score by Periods 1st 2nd Totals Tennessee 817 920 1737 Opponents 771 844 1615

<sup>1 =</sup> James Naismith Classic (Toronto, Ont.) 2 = Emerald Coast Classic (Niceville, Fla.) 3 = Big 12/SEC Challenge \* = Southeastern Conference game

## 2019-20 Tennessee Basketball Tennessee Combined Team Statistics (as of Feb 18, 2020) Conference games only



RECORD:	OVERALL	HOME	AWAY	NEUTRAL
ALL GAMES	7-6	4-3	3-3	0-0
CONFERENCE	7-6	4-3	3-3	0-0
NON-CONFERENCE	0-0	0-0	0-0	0-0

					Total		3-Poi	nt	F-Thro	W		Rebou	nds									
##	Player	gp-gs	min	avg	fg-fga	fg%	3fg-fga	3fg%	ft-fta	ft%	off	def	tot	avg	pf	dq	a	to	blk	stl	pts	avg
10	Fulkerson, John	13-13	406	31.2	61-103	.592	0-1	.000	61-77	.792	28	60	88	6.8	38	0	16	24	12	14	183	14.1
23	Bowden, Jordan	13-13	455	35.0	53-154	.344	12-72	.167	47-59	.797	8	46	54	4.2	29	0	34	22	4	17	165	12.7
25	Santiago Vescovi	13-13	389	29.9	45-121	.372	30-76	.395	31-38	.816	9	39	48	3.7	38	1	56	52	1	18	151	11.6
35	Pons, Yves	13-13	440	33.8	53-114	.465	11-37	.297	14-24	.583	24	38	62	4.8	33	0	18	25	35	5	131	10.1
05	James, Josiah-Jordan	9-8	268	29.8	27-67	.403	15-33	.455	11-14	.786	6	37	43	4.8	26	2	27	18	11	9	80	8.9
13	Johnson, Jalen	13-2	261	20.1	16-44	.364	11-34	.324	11-12	.917	7	26	33	2.5	33	2	23	9	9	9	54	4.2
34	Plavsic, Uros	10-3	96	9.6	14-36	.389	0-0	.000	6-11	.545	7	6	13	1.3	19	0	2	7	0	2	34	3.4
21	Nkamhoua, Olivier	13-0	128	9.8	13-18	.722	0-1	.000	11-15	.733	8	19	27	2.1	19	0	5	12	8	0	37	2.8
00	Gaines, Davonte	12-0	104	8.7	5-16	.313	0-5	.000	6-11	.545	4	16	20	1.7	17	0	2	4	1	10	16	1.3
03	Pember, Drew	11-0	49	4.5	4-10	.400	2-7	.286	2-2	1.000	2	3	5	0.5	8	0	2	2	0	0	12	1.1
30	Jancek, Brock	2-0	2	1.0	0-2	.000	0-0	.000	0-0	.000	1	0	1	0.5	0	0	0	0	0	0	0	0.0
04	Fleschman, Jacob	2-0	2	1.0	0-0	.000	0-0	.000	0-0	.000	1	0	1	0.5	1	0	1	0	0	0	0	0.0
	Team										21	19	40					1				
	Total	13	2600		291-685	.425	81-266	.305	200-263	.760	126	309	435	33.5	261	5	186	176	81	84	863	66.4
	Opponents	13	2600		277-711	.390	81-263	.308	209-285	.733	156	298	454	34.9	261	-	123	173	40	98	844	64.9

TEAM STATISTICS	UT	OPP
SCORING	863	844
Points per game	66.4	64.9
Scoring margin	+1.5	-
FIELD ĞOALŠ-ATT	291-685	277-711
Field goal pct	.425	.390
3 POINT FG-ATT	81-266	81-263
3-point FG pct	.305	.308
3-pt FG made per game	6.2	6.2
FREE THROWS-ATT	200-263	209-285
Free throw pct	.760	.733
F-Throws made per game	15.4	16.1
REBOUNDS	435	454
Rebounds per game	33.5	34.9
Rebounding margin	-1.5	-
ASSISTS	186	123
Assists per game	14.3	9.5
TURNOVERS	176	173
Turnovers per game	13.5	13.3
Turnover margin	-0.2	-
Assist/turnover ratio	1.1	0.7
STEALS	84	98
Steals per game	6.5	7.5
BLOCKS	81	40
Blocks per game	6.2	3.1
ATTENDANCE	130025	64518
Home games-Avg/Game	7-18575	6-10753
Neutral site-Avg/Game	-	0-0

Score by Periods	1st	2nd	Totals
Tennessee	402	461	863
Opponents	393	451	844

	Date	Opponent		Score	Att.
*	01/04/20	LSU	L	64-78	18653
*	01/07/20	at Missouri	W	69-59	8663
*	01/11/20	SOUTH CAROLINA	W	56-55	19603
*	01/15/20	at Georgia	L	63-80	10313
*	01/18/20	at Vanderbilt	W	66-45	12693
*	01/21/20	OLE MISS	W	73-48	17031
*	01/28/20	TEXAS A&M	L	58-63	17722
*	02/01/20	at Mississippi St.	L	73-86	8113
*	02/04/20	at Alabama	W	69-68	9651
*	02/08/20	KENTUCKY	L	64-77	21232
*	02/11/20	ARKANSAS	W	82-61	17222
*	2/15/20	at South Carolina	L	61-63	15085
*	02/18/20	VANDERBILT	W	65-61	18562

<sup>1 =</sup> James Naismith Classic (Toronto, Ont.) 2 = Emerald Coast Classic (Niceville, Fla.) 3 = Big 12/SEC Challenge \* = Southeastern Conference game





#### DAVONTE GAINES duh-VON-tav Fr. • G • 6-7 • 178 • Buffalo, N.Y./Hargrave Military Academy (Va.) GP/GS PPG APG RPG FG% 3FG% FT%

Career Highs Pts: 9 Reb: 7 Ast: 3 Stl: 3 Min: 26

- True freshman has appeared in all but two games thus far, averaging 10.5 minutes per game
- The coaching staff loves his effort and intensity level, particularly on the defensive end of the floor
- · Pulled in a season-high seven boards and nabbed a season-high-tying three steals vs. Arkansas (2/11/20) in a season-high-tying 26 minutes off the bench
- Earned his first career start and played 26 minutes against Wisconsin (12/28/19)
- Provided a huge spark off the bench at Alabama (2/4/20), recording two steals and a rebound.







	GP/GS	PPG	RPG	APG	FG%	3FG%	FT%
19-20	11/11	12.3	3.5	7.1	.310	.234	.746
Caree	106/36	10.2	2.9	3.3	.382	.341	.801
Caree	r Highs	Pts: 25	Reb: 9	Ast	: 14	Stl: 4	Min: 41

- Announced following UT's win on Dec. 21 that he was ending his UT career due to thoracic outlet syndrome
- At that time, his 7.1 apg ranked second in the SEC and 11th nationally
- Preseason All-SEC pick and Cousy Award candidate finished 12th in program history with 347 career assists
- His 171 career 3-pointers are tied for 11th-most in program history • He is one of only five Vols ever to total 1,000 points, 300 rebounds and 300 assists in their career
- The 2018 SEC Co-Sixth Man of the Year graduated in May of 2019 with a degree in Communication Studies





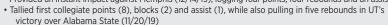
## DREW PEMBER Fr. • F • 6-9 • 207 • Knoxville, Tenn./Bearden High School GP/GS PPG RPG APG FG% 3FG% FT%

Career Highs Pts: 8 Reb: 5 Ast: 1 Stl: 1 Min: 15

two rebounds

• Played an effective 10 minutes off the bench against South Carolina (1/11/20), tallying five points and • Provided an instant impact against Memphis (12/14/19), logging four points, four rebounds and an assist

• True freshman from Knoxville has seen action in 21 games, averaging 5.8 minutes off the bench







### JACOB FLESCHMAN

Jr. • G • 6-3 • 176 • Austin, Texas/Westlake High School

	GP/GS	PPG	RPG	APG	FG%	3FG%	FT%
19-20	5/0	0.6	0.2	0.4	.333	.333	-
Career	12/0	0.5	0.2	0.3	.286	.333	-
Caree	r Highs	<b>Pts:</b> 3	Reb: 1	Ass	t:1 9	Stl: -	<b>Min:</b> 3

- Rick Barnes surprised him following the Vols' victory at Vanderbilt (1/18/20) by announcing to the team that he was being placed on scholarship
- Extremely accurate shooter is on track to complete his degree in Business Finance in May
- Scored three points in two minutes of action in UT's victory over Alabama State (11/20/19)
- After redshirting his first year in the program (2016-17), he has appeared in 11 career games
  - Known to his teammates by his nickname, "Blackjack" (given to him as an 8-year-old by Kevin Durant)





## JOSIAH-JORDAN JAMES

Fr. • G • 6-6 • 208 • Charleston, S.C./Porter-Gaud School

	GP/GS	PPG	RPG	APG	FG%	3FG%	FT%
9-20	22/21	7.5	5.5	2.9	.366	.369	.806

Career Highs Pts: 15 Reb: 13 Ast: 6 Stl: 3 Min: 39

- Recently returned from a four-game injury absence (groin)
- Ranks second on the team in 3-point percentage (.369), rebounding (5.5 rpg) and assists (2.9 apg)
- Ranks second on the team with 3.0 assists per game during SEC play
- At South Carolina (2/15/20), he tallied nine points and five assists in 30 minutes of action
- Logged career-highs for points (15) and minutes (39) in his SEC debut vs. LSU (1/4/20)
- Has totaled 10+ rebounds twice this season, with a high of 13 vs. Alabama State (11/20/19)







#### JOHN FULKERSON

Jr. • F • 6-9 • 212 • Kingsport, Tenn./The Christ School (N.C.)

	GP/GS	PPG	RPG	APG	SPG	FG%	FT%
19-20	26/26	13.0	6.2	1.3	1.2	.629	.754
Career	102/33	5.4	3.4	0.8	0.8	.589	.717

Career Highs Pts: 25 Reb: 12 Asst: 5 Stl: 4 Min: 37

- On track to complete his degree in Recreation and Sport Management in May
- Averaging 18.8 ppg over the team's last five games, scoring 20+ twice and 15+ four times
- · Attempted 45 free throws over the last four games (43 percent of the team's attempts during that span)
- Ranks 17th in the SEC in scoring (14.1 ppg) and 13th in rebounding (6.8 rpg) during league games.
- Leads the Vols in rebounding and ranks 17th in the SEC with 6.2 rpg
- Poured in a career-high 25 points at South Carolina (2/15/20) and added a game-high nine rebounds





#### JALEN JOHNSON

Jr. • G • 6-6 • 196 • Durham, N.C./Wesleyan Christian Academy GP/GS PPG RPG APG FG% 3FG% FT% 2.2 1.3 2.2 0.6 .412

Career Highs Pts: 13 Reb: 6 Asst: 5 Blk: 3 Min: 29

- · Completed his degree in Communication Studies in December; now wears the "SEC Graduate" patch
- Owns a team-leading 2.56 assist/turnover ratio during SEC play (23 assists to 9 turnovers)
- Earned his first career start in UT's home win over Arkansas (2/11/20)
- At Mississippi State (2/1/20), he recorded career-highs in points (13), assists (5) and steals (4)
- Is enrolled in UT's VOLeaders Academy, an intensive, year-long leadership curriculum
- Serves on UT's Student-Athlete Advisory Committee (SAAC), along with fellow team rep John Fulkerson





#### OLIVIER NKAMHOUA OH-liv-ee-AY KAHM-wuh Fr. • F • 6-8 • 224 • Helsinki, Finland/ishop Walsh School (Md.)

	C C LL: Holoman, Financia, conoci (mai)						
	GP/GS	PPG	RPG	APG	FG%	3FG%	FT%
19-20	26/0	3.7	3.3	0.3	.557	.200	.586

Min: 23 Career Highs Pts: 11 Reb: 13 Blk: 3 StI: 1

- True freshman has been the first Vol off the bench in 13 games this season, averaging 12.5 mpg
- In limited action in a reserve role, he is shooting .722 (13-of-18) during SEC play
- Against Arkansas (2/11/20) he scored 10 points off the bench
- Scored 10 points, pulled in four rebounds and rejected two shot attempts against Ole Miss (1/21/20)
- Had 10 rebounds against Wisconsin (12/28/19), marking his second 10+ rebound effort of the season
- Recorded his first career double-double (11 pts, 13 rebs) in UT's win over Florida A&M (12/4/19)







JORDAN BOWDEN RAI I-din Sr. • G • 6-5 • 193 • Knoxville, Tenn./22 Feet Academy (S.C.)

			-, -			. ,	
	GP/GS	PPG	RPG	APG	FG%	3FG%	FT%
19-20	26/26	13.0	4.1	2.5	.367	.264	.819
Career	127/94	10.1	3.5	1.9	.399	.337	.799

Career Highs Pts: 26 Reb: 12 Asst: 7 Stl: 6 Min: 40

## On track to complete his degree in Africana Studies in May

- Ranks third among active SEC players in points (1,280) and fourth in steals (126) and 3-point makes (175)
- Ranks ninth in program history in 3-point makes (175)
- Leads the Vols and ranks eighth in the SEC in minutes played, averaging 33.9 per game
- Scored a career-high 26 points while draining a career best six 3-pointers against Murray State (11/12/19)
- Knoxville's Carter High School retired his No. 3 jersey on Dec. 19





SANTIAGO VESCOVI sahn-tee-AH-go vess-CO-vee Fr. • G • 6-3 • 188 • Montevideo, Uruguay/NBA Global Academy GP/GS PPG RPG APG FG% 3FG% FT%

Career Highs Pts: 20 Reb: 8 Ast: 8 Stl: 3 Min: 39

- A mid-year addition to the roster, the 18-year-old guard arrived in Knoxville on Dec. 28
- Leads the Vols and ranks fifth in the SEC in assists with 4.3 assists per game during league play • Has dished out 5+ assists in six of the team's last seven games, averaging 5.4 per game during that stretch
- · Ranks sixth in the SEC in 3-point makes during league play, with 30 (2.3 3FG per game)
- In the Arkansas win (2/11/20), he recorded season-highs in points (20) and assists (8)
- His six 3-pointers vs. LSU were the most makes ever by a Vol in his debut game





UROŠ PLAVŠIĆ Ü-rōsh PLÄV-chich RS-Fr. • F • 7-0 • 240 • Fuveau, France/INSEP Academy

GP/GS PPG RPG BPG FG% 3FG%

- Arizona State transfer was inactive for UT's first 15 games, as his NCAA waiver for immediate eligibility was denied; was finally ruled eligible by the NCAA's Committee for Legislative Relief on Jan. 14
- Earned his first career start at Mississippi State (2/1/20), scoring 16 points on 6-of-12 shooting from the field in a season-high 26 minutes
- Tallied five points and three rebounds in 17 minutes of action in his collegiate debut at UGA (1/15/20)
- **Stl:** 1 Min: 26 Just the sixth 7-footer in program history and the first since Steve Hamer (1992-96)





YVES PONS EEV PAHNS Jr. • G/F • 6-6 • 209 • Fuveau, France/INSEP Academy

Career Highs Pts: 16 Reb: 3 Blk: -

	GP/GS	PPG	RPG	BPG	FG%	3FG%	FT%
19-20	26/26	11.1	5.1	2.5	.493	.329	.667
Career	85/39	4.5	2.5	1.0	.498	.327	.610

- Career Highs Pts: 24 Reb: 14 Blk: 6 Stl: 2 Min: 40
- Leads the SEC and ranks 20th nationally with 2.5 blocks per game
- Needs just eight blocks to break UT's single-season blocks record
- Averaging 2.7 blocks per game in SEC play (35 total), which leads the league • Has had 3+ blocks in 15 games this season and has recorded at least one block in every game
- Recorded a double-double at Alabama (2/4/20), tallying 14 points and a career-high 14 rebounds • Scored a career-high 24 points, pulled in seven boards and blocked three shots at #3 Kansas (1/25/20)