

2020-21 AUBURN MEN'S BASKETBALL

SCHEDULE/RESULTS

Overall: 1-2 • Home: 0-0 • Away: 0-1 • Neutral: 1-1 SEC: 0-0 • Home: 0-0 • Away: 0-0

DATE	OPPONENT	TIME/RESULT
Nov. 26	! vs. Saint Joseph's (FS1)	W, 96-91 (OT)
Nov. 27	! vs. #1 Gonzaga (FOX)	L, 90-67
Nov. 30	at UCF (ESPN+)	L, 63-55
Dec. 4	South Alabama (SECN)	8:00 pm
Dec. 12	% vs. Memphis	8:00 pm
Dec. 15	Texas Southern	TBA
Dec. 19	Troy (SECN)	1:00 pm
Dec. 22	Appalachian State	TBA
Dec. 30	* Arkansas	TBA
Jan. 2	* at Texas A&M	TBA
Jan. 6	* at Ole Miss	TBA
Jan. 9	* Alabama	TBA
Jan. 13	* at Georgia	TBA
Jan. 16	* Kentucky	TBA
Jan. 20	* at Arkansas	TBA
Jan. 23	* at South Carolina	TBA
Jan. 26	* Missouri	TBA
Jan. 30	^ at Baylor (ESPN/2/U)	TBA
Feb. 2	* Georgia	TBA
Feb. 6	* Ole Miss	TBA
Feb. 9	* at Vanderbilt	TBA
Feb. 13	* at Kentucky	TBA
Feb. 16	* Mississippi State	TBA
Feb. 20	* at LSU	TBA
Feb. 23	* Florida	TBA
Feb. 27	* Tennessee	TBA
Mar. 2	* at Alabama	TBA

All times Central // Schedule subject to change

- * Southeastern Conference Game
- ! Fort Myers Tip-Off (Fort Myers, Fla.)
- % Holiday Hoopsgiving (Atlanta, Ga.)
- \$ Big 12/SEC Challenge (Waco, Texas)

MATCHUP



Auburn Tigers (1-2, 0-0 SEC)

Head Coach: Bruce Pearl, 26th season (588-225), 7th season at AU (126-80)





South Alabama Jaguars (3-1, 0-0 Sun Belt)

Head Coach: Richie Riley, 5th season (75-57), 3rd season at USA (40-29)

Date / Time_ Site / Venue _	Dec. 4, 2020 / 8:00 pm CT Auburn, Ala. / Auburn Arena (9,121)	Series History
TV	SEC Network	Overall AU leads 7-4
PxP	Paul Sunderland	In Auburn AU leads 4-2
Analyst	Jon Sundvold	In Mobile AU leads 2-1
Radio	AU Sports Network / 93.9 Tiger FM / TuneIn	Neutral Site Tied 1-1
PxP	Andy Burcham	Last Meeting AU, 70-69 (11/12/19)
Analyst	Sonny Smith	Streak Auburn W4

- » Auburn is set to host South Alabama in the first home game of the season for the Tigers on Friday, Dec. 4. This marks the latest first home game for Auburn since Dec. 5, 1987 when the Tigers defeated VCU, 93-80, under head coach Sonny Smith.
- » Auburn is 40-3 (.930) in regular season non-conference home games under head coach Bruce Pearl. That mark is currently second among all SEC programs since 2014, only trailing Arkansas (54-3, .946).
- » The Tigers have won 29 straight regular season non-conference home games and hold perfect records over the last four seasons. Auburn is the only team in the SEC without a blemish at home against non-league foes since 2016-17.
- » The Tigers' streak of 29 straight regular season non-conference home wins is tops in the SEC by a wide margin, leading Arkansas (15) and Georgia (13). The last time Auburn lost at home to a non-conference foe was Jan. 30, 2016 vs. Oklahoma State in the Big 12/SEC Challenge, 74-63.
- » The Tigers have without a doubt one of the youngest rosters in college basketball with 15 underclassmen six freshman and nine sophomores. Auburn and UC Irvine have the fewest upperclassmen on their respective rosters with two each.
- » Auburn lost 84.1 percent of its scoring from a season ago the fifth-most in the country and graduated the winningest class in program history as the 2020 seniors had 99 wins through four years, besting the 2001 class (87).

	wins through four years, besting the 2001 class (8/).												
					PRO	DBABLE AUBURN STARTERS							
Pos.	No.	Name	Ht.	Wt.	CI.	Hometown (Last School)	PPG	RPG	APG	Blk	Stl	FG%	FT%
G	0	Tyrell Jones	6-1	195	So.	Chicago, III. (West Oaks Academy (Fla.))	5.7	1.7	1.3	1	4	.235	.600
F	10	JT Thor	6-10	205	Fr.	Achorage, Alaska (Norcross HS (Ga.))	7.0	1.7	1.0	0	1	.313	.769
G	22	Allen Flanigan	6-6	215	So.	Little Rock, Ark. (Parkview Magnet HS)	11.7	5.7	2.0	0	2	.440	.727
F	23	Jaylin Williams	6-8	230	So.	Nahunta, Ga. (Brantley County HS)	8.7	7.0	1.7	5	4	.524	.429
G	35	Devan Cambridge	6-6	215	So.	Nashville, Tenn. (Hillcrest Prep (Ariz.))	7.7	5.0	1.3	0	3	.276	.400
G	1	Jamal Johnson	6-4	195	Jr.	Birmingham, Ala. (Memphis)	11.0	2.3	1.3	0	0	.344	.600
F	4	Javon Franklin	6-7	220	Jr.	Little Rock, Ark. (Holmes CC)	1.0	1.0	0.0	1	1	1.000	.000
F	5	Chris Moore	6-6	240	Fr.	West Memphis, Ark. (West Memphis HS)	2.7	2.0	0.7	0	1	.400	.800
С	13	Babatunde Akingbola	6-10	245	So.	Ogun, Nigeria (McEachern HS (Ga.))	5.0	5.7	0.7	5	2	.500	.444
G	24	Justin Powell	6-6	205	Fr.	Prospect, Ky. (North Oldham HS)	10.7	6.7	2.0	0	3	.345	.700
С	44	Dylan Cardwell	6-11	250	Fr.	Augusta, Ga. (McEachern HS)	2.0	3.0	1.3	5	1	.750	.000
				PRO	BAE	BLE SOUTH ALABAMA STARTE	ERS						
Pos.	No.	Name	Ht.	Wt.	CI.	Hometown (Last School)	PPG	RPG	APG	Blk	Stl	FG%	FT%
G	3	Tyreke Locure	6-0	165	So.	New Orleans, La. (Des Moines North HS (Iowa))	11.5	7.8	2.5	1	10	.357	.588
F	4	Kayo Goncalves	6-8	212	Gr.	Rio de Janeiro, Brazil (Southeastern Okla. State)	12.3	6.3	0.5	0	6	.567	1.000
G	12	Michael Flowers	6-1	189	Sr.	Southfield, Mich. (Western Michigan)	20.3	3.8	4.0	0	8	.532	.783
F	25	Jamal West	6-5	224	Fr.	Baltimore, Md. (St. Frances Academy)	7.0	6.8	1.3	1	3	.333	.519
G	50	John Pettway	6-3	189	Sr.	Safford, Ala. (Keith HS)	13.5	3.0	1.3	0	6	.694	.667
F	0	KK Curry	6-6	195	So.	Cleveland, Tenn. (Cleveland HS)	3.3	2.5	0.5	2	3	.385	.750
G	2	David Walker	6-3	205	Jr.	Toronto, Ontario, Canada (Casper CC)	8.3	2.5	0.5	0	2	.406	.286
F	22	Sam Iorio	6-7	221	Jr.	Allentown, Pa. (American)	9.0	2.5	1.5	1	1	.714	1.000

MEDIA SPOT CHART

(probable starters in orange)

0	TYRELLJONES 6P-GS PPG RPG APG FG% FT% 2020-21 3-3 5.7 1.7 1.3 235 .600 Career 14-3 1.9 1.1 0.8 .241 .533	SO » G » 6-1 » 195 » Chicago, III. » West Oaks Academy • Goes by nickname "Turbo" • Bulked up 25 lbs since arriving at Auburn • Played in 10 games last season	Career-Highs Pts
1	JAMAL JOHNSON 6P-GS PPG RPG APG FG% FT% 2020-20 3-0 11.0 2.3 1.3 .351 .676 Career 68-27 5.5 2.3 0.7 .350 .689	JR » G » 6-4 » 195 » Birmingham, Ala. » Memphis • Was team's best 3-point shooter last season at 39% (27-of-70) • Team is 7-1 when he hits multiple 3s • Son of 7-year NBA veteran Alfonso "Buck" Johnson	Career-Highs Pts18 (4x) Reb8 (2x) Ast3 (3x) Stl2 (8x) Min40
2	SHARIFE COOPER gp-gs ppg RPg BPg FG% FT% 2020-21 - - - - - - Career - - - - - - -	FR » G » 6-1 » 180 » Powder Springs, Ga. » McEachern HS • 3rd McDonald's All-American at AU (F. Ford, 1983; K. Barber, 2005) • 2018-19 USA Today National Player of the Year as a junior • Consensus 5-star and 2nd-highest signee ever (Jabari Smith, 2020)	Career-Highs Pts
4	JAVON FRANKLIN 6P-GS PPG RPG BPG FG% FT% 2020-21 2-0 1.0 1.0 0.5 1.000 .000 Career 7-0 0.3 0.4 0.1 1.000 .000	JR » F » 6-7 » 220 » Little Rock, Ark. » Holmes CC • Appeared in 5 games off the bench last season • Recovering from serious leg injury suffered in final year of JUCO • 10.8 pts, 8.2 reb as a freshman at Holmes CC	Career-Highs Pts 2 Reb 1(3x) Ast 1 Blk 1 Min 9
5	CHRIS MOORE 6P-GS PPG RPG APG FG% FT% 2020-21 3-0 2.7 2.0 0.7 4.00 8.00 Career 3-0 2.7 2.0 0.7 4.00 8.00	FR » F » 6-6 » 240 » West Memphis, Ark. » West Memphis HS • Arkansas Player of the Year as a senior • 18.7 pts, 16.3 reb and led team to state title last season • Took dance class when he was younger	Career-Highs Pts
10	JTTHOR 6P-GS PPG RPG APG FG% FT% 2020-21 3-3 7.0 1.7 1.0 .313 .769 Career 3-3 7.0 1.7 1.0 .313 .769	FR » F » 6-10 » 205 » Anchorage, Alaska » Norcross HS • Was 5-star in 2021 class, reclassified to join this season • Born in Neb., grew up in Alaska, played 2 years in W. Va. and 1 in Ga. • Big fan of Marvel's Thor because they can "both drop the hammer"	Career-Highs Pts
13	"STRETCH" AKINGBOLA GP-GS PPG RPG BPG FG% FT% 2020-21 3-0 5.0 5.7 1.7 5.00 4.44 Career 16-0 1.1 1.3 0.6 4.29 4.44	SO » C » 6-10 » 245 » Ogun, Nigeria » McEachern HS • Saw action in 13 games as a freshman • Elite defender and best communicator on the team • Has 4 siblings, all sisters	Career-Highs Pts
22	ALLEN FLANIGAN GP-GS PPG RPG APG FG% FT% 2020-21 3-3 11.7 5.7 2.0 440 .727 Career 34-6 4.0 2.9 0.5 4.03 .521	SO » G » 6-6 » 215 » Little Rock, Ark. » Parkview Magnet HS • Added 15 lbs of muscle in the offseason • Started 3 games in absence of Isaac Okoro (1st start at Missouri 2/15) • Son of assistant coach and former AU All-SEC guard Wes Flanigan	Career-Highs Pts 20 Reb 6 (3x) Ast 3 StI 2 Min 35
23	JAYLIN WILLIAMS 6P-GS PPG RPG APG FG% FT% 2020-21 3-3 8.7 7.0 1.7 524 429 Career 17-3 3.5 2.7 0.6 531 600	SO » F » 6-8 » 230 » Nahunta, Ga. » Brantley County HS • 4.2 pts, 3.0 reb, 53% FG in final 5 games last season • Career-high 8 pts and had 3 stl vs. Tennessee (2/22) • Played football in HS and was a WR	Career-Highs Pts
24	JUSTIN POWELL 6P-GS PPG RPG APG FG% FT% 2020-21 3-0 10.7 6.7 2.0 345 .700 Career 3-0 10.7 6.7 2.0 .345 .700	FR » G » 6-6 » 205 » Prospect, Ky. » North Oldham HS • Labeled as the top player from the state of Kentucky • In 1st basketball game ever, hit half-court shot to win (he was 4) • Naturally left-handed, parents taught him everything right-handed	Career-Highs Pts
35	DEVAN CAMBRIDGE 6P-GS PPG RPG BPG FG% FT% 2020-21 3-3 7.7 5.0 0.0 276 400 Career 34-3 4.5 2.5 0.3 396 321	SO » G » 6-6 » 215 » Nashville, Tenn. » Hillcrest Prep • Played in all 31 games off the bench as a freshman • 26 pts vs. SC, most by AU bench player since 2008 (F. Tolbert 32 at VU) • Has 6 siblings; brother, Desmond, plays at Nevada	Career-Highs Pts
44	DYLAN CARDWELL GP-GS PPG RPG BPG FG% FT% 2020-21 3-0 2.0 3.0 1.7 .750 .000 Career 3-0 2.0 3.0 1.7 .750 .000	FR » C » 6-11 » 250 » Augusta, Ga. » McEachern HS • Played 2 seasons at Oak Hill Academy, transferred to McEachern • Nephew of Auburn football associate head coach Rodney Garner • Plays hip-hop songs on the piano	Career-Highs Pts6 Reb4 (2x) Ast3 Blk2 Min15

2020-21 NUMERICAL ROSTER

No.	Name	Pos.	Ht.	Wt.	CI.	Hometown (Last School)
0	Tyrell Jones	G	6-1	195	So.	Chicago, III. (West Oaks Academy HS)
1	Jamal Johnson	G	6-4	195	Jr.	Birmingham, Ala. (Memphis)
2	Sharife Cooper	G	6-1	180	Fr.	Powder Springs, Ga. (McEachern HS)
4	Javon Franklin	F	6-7	220	Jr.	Little Rock, Ark. (Holmes CC)
5	Chris Moore	F	6-6	240	Fr.	West Memphis, Ark. (West Memphis HS)
10	JT Thor	F	6-10	205	Fr.	Anchorage, Alaska (Norcross HS (Ga.))
12	Lior Berman	G	6-4	215	So.	Birmingham, Ala. (Mountain Brook HS)
13	Babatunde Akingbo	la C	6-10	245	So.	Ogun, Nigeria (McEachern HS (Ga.))
14	Preston Cook	G	6-4	205	Jr.	Auburn, Ala. (Auburn HS)
20	Carter Sobera	G	6-5	187	Fr.	Birmingham, Ala. (Mountain Brook HS)
21	Ty Cressman	F	6-7	244	So.	Greensboro, N.C. (Bishop McGuinness HS)
22	Allen Flanigan	G	6-6	215	So.	Little Rock, Ark. (Parkview Magnet HS)
23	Jaylin Williams	F	6-8	230	So.	Nahunta, Ga. (Brantley County HS)
24	Justin Powell	G	6-6	205	Fr.	Prospect, Ky. (North Oldham HS)
25	Chandler Leopard	G	6-3	195	So.	Athens, Ala. (Athens HS)
33	Chase Maasdorp	G	6-0	175	R-So.	Lakewood Ranch, Fla. (The Out-of-Door Academy)
35	Devan Cambridge	G	6-6	215	So.	Nashville, Tenn. (Hillcrest Prep (Ariz.))
44	Dylan Cardwell	С	6-11	250	Fr.	Augusta, Ga. (McEachern HS)

Head Coach: Bruce Pearl (7th season)
Assistant Coach: Ira Bowman (3rd season)
Assistant Coach: Wes Flanigan (3rd season)
Assistant Coach: Steven Pearl (7th season)

Director of Operations: Chad Prewett (7th season)

Assistant Director of Operations: Mike Burgomaster (5th season)

Athletic Trainer: Clark Pearson (12th season)

Strength & Conditioning Coach: Damon Davis (12th season)
Director of Player Development: Marquis Daniels (3rd season)

Video Coordinator: Ian Borders (3rd season)

2020-21 ALPHABETICAL ROSTER

No.	Name	Pos.	Ht.	Wt.	CI.	Hometown (Last School)
13	Babatunde Akingbo	la C	6-10	245	So.	Ogun, Nigeria (McEachern HS (Ga.))
12	Lior Berman	G	6-4	215	So.	Birmingham, Ala. (Mountain Brook HS)
35	Devan Cambridge	G	6-6	215	So.	Nashville, Tenn. (Hillcrest Prep (Ariz.))
44	Dylan Cardwell	С	6-11	250	Fr.	Augusta, Ga. (McEachern HS)
14	Preston Cook	G	6-4	205	Jr.	Auburn, Ala. (Auburn HS)
2	Sharife Cooper	G	6-1	180	Fr.	Powder Springs, Ga. (McEachern HS)
21	Ty Cressman	F	6-7	244	So.	Greensboro, N.C. (Bishop McGuinness HS)
22	Allen Flanigan	G	6-6	215	So.	Little Rock, Ark. (Parkview Magnet HS)
4	Javon Franklin	F	6-7	220	Jr.	Little Rock, Ark. (Holmes CC)
1	Jamal Johnson	G	6-4	195	Jr.	Birmingham, Ala. (Memphis)
0	Tyrell Jones	G	6-1	195	So.	Chicago, III. (West Oaks Academy HS)
25	Chandler Leopard	G	6-3	195	So.	Athens, Ala. (Athens HS)
33	Chase Maasdorp	G	6-0	175	R-So.	Lakewood Ranch, Fla. (The Out-of-Door Academy)
5	Chris Moore	F	6-6	240	Fr.	West Memphis, Ark. (West Memphis HS)
24	Justin Powell	G	6-6	205	Fr.	Prospect, Ky. (North Oldham HS)
20	Carter Sobera	G	6-5	187	Fr.	Birmingham, Ala. (Mountain Brook HS)
10	JT Thor	F	6-10	205	Fr.	Anchorage, Alaska (Norcross HS (Ga.))
23	Jaylin Williams	F	6-8	230	So.	Nahunta, Ga. (Brantley County HS)

ROSTER BY CLASS

Freshmen (6) - Dylan Cardwell, Sharife Cooper, Chris Moore, Justin Powell, Carter Sobera, JT Thor

Sophomores (9) - Babatunde Akingbola, Lior Berman, Devan Cambridge, Ty Cressman, Allen Flanigan, Tyrell Jones, Chandler Leopard, Chase Maasdorp, Jaylin Williams

Juniors (3) - Preston Cook, Javon Franklin, Jamal Johnson

Seniors (0)

PRONUNCIATION GUIDE

BABATUNDE AKINGBOLA

bah-bah-TOON-d	ay AH-king-boh-luh
LIOR Berman	LEE-oar
DEVAN Cambridge	DEV-in
SHARIFE Cooper	SHUH-reef
JAVON Franklin	JAY-vahn

QUICK FACTS

UNIVERSITY INFORMATION				
Location	Auburn, A			
Founded	18			

Founded _______1856
Enrollment _______30,700
Nickname ______Tigers
Colors ______Burnt Orange and Navy Blue
Conference Southeastern (SEC)

ADMINISTRATION

President _____ Dr. Jay Gogue Director of Athletics _____ Allen Greene Athletics Phone _____ 855-282-2010

BASKETBALL STAFF INFORMATION

Head Coach	Bruce Pearl
Alma Mater	_Boston College '82
Career Record	588-225 (.723)
Seasons	25
Record at Auburn	126-80 (.612)
Seasons	6
Assistant Coach	Ira Bowman
Alma Mater	Penn '96
Assistant Coach	
Alma Mater	Auburn '97
Assistant Coach	Steven Pearl
Alma Mater	Tennessee '10
Director of Operations	
Alma Mater	Troy State '94
Assistant Director of Ops	
Alma Mater	
Athletic Trainer	Clark Pearson
Alma Mater	
Strength & Conditioning Co	
Alma Mater	_Western Illinois '03
Director of Player Developme	
Alma Mater	
Video Coordinator	
Alma Mater	Louisville '07

PROGRAM INFORMATION

First Year of Basketball	1905-06
All-Time Record	_ 1378-1198-1 (.535)
All-Time SEC Record	611-741 (.452)
SEC Championships3	3 (1960, 1999, 2018)
SEC Tournament Titles	2 (1985, 2019)
NCAA Tournament Appearan	ices 10
NCAA Tournament Record	17-10
All-Americans	13
All-SEC Selections	93

TEAM INFORMATION

2019-20 Record	26-5
SEC Record / Finish	12-6 / 2nd
Home / Away / Neutral	16-1 / 5-5 / 4-0
Associated Press Final Ranking	_10-1/ 3-3 / 4-0 20
USA Today Final Ranking	20 20
, , , , , , , , , , , , , , , , , , , ,	
Letterwinners Returning / Lost _	10 / 8
Starters Returning / Lost	0/5
Newcomers	8

ATHLETICS COMMUNICATIONS

Associate AD	Kirk Sampsor
Associate Director	(MBB Contact)Cody Voga
Cell	334-750-9023
Email	voga@auburn.edu

SOCIAL MEDIA

@AuburnMBB_____#WarEagle

BRUCE PEARL

Head Coach 7th year at Auburn • 126-80 26th year overall • 588-225



- 7 National Coach of the Year Awards, 2006 Basketball Times, CBSsportsline, Sporting News National Coach of the Year
- $\, \cdot \, 2006 \, \& \, 2008$ AP SEC Coach of the Year, 2008 SEC Co-Coach of the Year
- 2008 Rupp Cup Co-winner
- Has advanced to postseason play in 20 of 25 years as a head coach. Following a second-place finish in the SEC with a 25-6 record, including 12-6 in league play, that would be 21 of 25 had the postseason not been canceled due to COVID
- Set single-season wins records at four different schools (29 at Southern Indiana in 1995; 26 at Wisconsin-Milwaukee in 2005; 31 at Tennessee in 2008; 30 at Auburn in 2019)
- Pearl has achieved a top-5 national ranking at Southern Indiana, Tennessee and Auburn. He has been in the top five in 10 seasons (1994-2001 at Southern Indiana, 2007-08 at Tennessee, 2019-20 at Auburn)
- Bruce Pearl's teams have led their conference in scoring 17 of the 25 years that he has been a head coach. His squads were the SEC's scoring champion in four of his six seasons at Tennessee, averaging 77.4 ppg while allowing 70.5 ppg
- One of 12 coaches to lead three different DI programs to the Sweet 16, joining Rick Barnes, Gene Bartow, John Calipari, Lon Kruger, Frank McGuire, Ralph Miller, Rick Pitino, Bill Self, Tubby Smith, Eddie Sutton and Bruce Weber. Including his stint at DII Southern Indiana, Pearl is one of only three coaches to take four programs (with three at the DI level) to the Sweet 16, joining Lon Kruger and Eddie Sutton
- With the win over Kentucky that sent Auburn to its first Final Four in program history, Pearl notched his 100th win as head coach of the Tigers. He is the first coach in Auburn history to have 100 wins in his first five seasons
- Bruce Pearl is the 11th coach in SEC history to win four conference crowns (overall or division) in a 10-year span. He is on the same list as Adolph Rupp (UK), Babe McCarthy (MSU), Billy Donovan (UF), Dale Brown (LSU), Joe Hall (UK), John Calipari (UK), Nolan Richardson (ARK), Rick Pitino (UK), Rick Stansbury (MSU) and Tubby Smith (UK)
- Auburn sold out of season tickets for the sixth straight time in 2019-20, all under Pearl, to continue the school record streak. Prior to Pearl, the only other time the Tigers sold out of season tickets came was 1999-2000
- \bullet In 25 full years as a head coach, Bruce Pearl's teams have finished either first or second in conference play 17 times
- At the Division I level, Pearl's teams have topped the 100-point mark 20 times, including a high of 124 in 2009 as well as 121 in the 2007 NCAA Tournament. In his second year as a coach at Southern Indiana the team averaged 101.7 ppg
- In the past four seasons, Auburn has the best non-conference record in the SEC during the regular season at 47-5 (.904), while scheduling regular NCAA Tournament teams in Arizona, Davidson, Dayton, Duke, Iowa State, Middle Tennessee, Murray State, Oklahoma, Texas Tech, UConn and Xavier

	HEAD COA	CHING REC	ORD
Year	School	Record	Postseason
1992-93	Southern Indiana	22-7	NCAA Region 3rd Place
1993-94	Southern Indiana	28-4	NCAA Runner-Up
1994-95	Southern Indiana	29-4	NCAA Champions
1995-96	Southern Indiana	25-4	NCAA Sweet 16
1996-97	Southern Indiana	23-5	NCAA First Round
1997-98	Southern Indiana	27-6	NCAA Sweet 16
1998-99	Southern Indiana	26-6	NCAA Sweet 16
1999-00	Southern Indiana	25-6	NCAA Sweet 16
2000-01	Southern Indiana	26-4	NCAA First Round
	Total	231-46	
2001-02	Milwaukee	16-13	
2002-03	Milwaukee	24-8	NCAA First Round
2003-04	Milwaukee	20-11	NIT First Round
2004-05	Milwaukee	26-6	NCAA Sweet 16
	Total	86-38	
2005-06	Tennessee	22-8	NCAA Second Round
2006-07	Tennessee	24-11	NCAA Sweet 16
2007-08	Tennessee	31-5	NCAA Sweet 16
2008-09	Tennessee	21-13	NCAA First Round
2009-10	Tennessee	28-9	NCAA Elite Eight
2010-11	Tennessee	19-15	-
	Total	145-61	
2014-15	Auburn	15-20	-
2015-16	Auburn	11-20	-
2016-17	Auburn	18-14	-
2017-18	Auburn	26-8	NCAA Second Round
2018-19	Auburn	30-10	NCAA Final Four
2019-20	Auburn	25-6	(Canceled)
2020-21	Auburn	1-2	
	Total	126-80	
	Career	588-225	

- His teams have been just as successful off the court as Auburn has had 29 graduates in six years the most in the SEC. In 2018, Auburn received an Academic Progress Rate Public Recognition Award marking the first time the Tigers have been honored since the award began tracking data in 2004. The NCAA annually honors teams earning multiyear Academic Progress Rates in the top 10 percent of all squads in each sport
- Auburn recently secured its fourth perfect APR score of 1,000 in mid-May, something that has never been accomplished in program history
- In the past five years, Auburn men's basketball has averaged an APR of 995 (out of 1,000). In the previous four seasons before Pearl and his staff arrived, Auburn's APR average score was 940
- Pearl started AUTLIVE at Auburn in 2015-16 to benefit cancer patients in the fight to beat cancer. AUTLIVE raises the awareness of cancer prevention and detection while t-shirt sales and donations raise money to benefit cancer patients. He initiated the OUTLIVE program in 2009 at Tennessee in recognition of former Vol Chris Lofton, who beat testicular cancer through early diagnosis and treatment and went on to play the entire 2007-08 season while recovering from his battle with the disease
- On Dec. 19, 2019, Children's Harbor in Birmingham, Ala. dedicated their on-site basketball court in honor of the charitible work done by Coach Pearl and the Pearl family over the last six years.
- Bruce Pearl has raised over \$1.2 million in only six golf tournaments at Auburn. Pearl and his wife, Brandy, have remarkably raised \$770,000 in the last three years benefitting Children's Harbor in Birmingham through the Bruce Pearl Fore the Children Golf Classic. The mission of Children's Harbor is to help children with serious illness and their families
- The Bruce Pearl Family Foundation in conjunction with L5 Foundation, an organization dedicated to addressing the essential and basic needs of cancer patients, donated \$20,000 to five charities in a ceremony in Knoxville in August 2015
- The Pearl family announced on Feb. 27, 2007, a \$100,000 donation to endow a scholarship in the name of former Tennessee player Dane Bradshaw. The Dane Bradshaw Athletic Scholarship Endowment is awarded to the male or female student-athlete at UT who best epitomizes the characteristics of the 2006-07 senior captain

TOP PERFORMANCES UNDER PEARL AT AUBURN

MOST POINTS TEAM

- 119, vs. Northwestern State (Nov. 27, 2015)
 - 119, vs. Winthrop (Nov. 24, 2017)
- 117, vs. Coastal Carolina (Dec. 15, 2016) 3.
- 116, vs. CSUN (Nov. 15, 2019)
- 105, vs. Louisiana (Nov. 21, 2014)

MOST POINTS INDIVIDUAL

- 34, Bryce Brown vs. Dayton (Dec. 8, 2018)
 - 33, Samir Doughty vs. CSUN (Nov. 15, 2019)
- 32, Samir Doughty at Tennessee (Mar. 7, 2020) 3.
- 31, Bryce Brown vs. Norfolk State (Nov. 10, 2017)
 - 31, Mustapha Heron vs. Winthrop (Nov. 24, 2017)
 - 31, Jared Harper at UAB (Dec. 15, 2018)

MOST REBOUNDS TEAM

- 66, vs. Mississippi College (Nov. 14, 2018)
- 60, vs. Alabama (Feb. 12, 2020)
- 56, vs. Saint Joseph's (Nov. 26, 2020) 3.
- 52, vs. Gardner-Webb (Dec. 6, 2017)
 - 52, vs. CSUN (Nov. 15, 2019)

MOST REBOUNDS INDIVIDUAL

- 19, Cinmeon Bowers at Middle Tennessee (Dec. 12, 2015)
- 18, Cinmeon Bowers vs. Alabama (Jan. 19, 2016)
 - 18, Cinmeon Bowers vs. Ole Miss (Feb. 20, 2016)
- 17, Cinmeon Bowers vs. Milwaukee (Nov. 14, 2014)
 - 17, Cinmeon Bowers vs. Winthrop (Dec. 17, 2014)
 - 17, Cinmeon Bowers vs. Mississippi State (Jan. 21, 2015)
 - 17, Horace Spencer vs. Mississippi College (Nov. 14, 2018)
 - 17, Austin Wiley vs. Alabama (Feb. 12, 2020)

MOST 3-POINTERS TEAM

- 21, vs. Coastal Carolina (Dec. 15, 2016)
- 18, vs. South Alabama (Nov. 6, 2018)
 - 18, vs. LSU (Feb. 8, 2020)
- 17, vs. Northwestern State (Nov. 27, 2015) 3.
 - 17, vs. Vanderbilt (Feb. 3, 2018)
 - 17, vs. Arkansas (Feb. 20, 2019)
 - 17, vs. North Carolina (Mar. 29, 2019)
 - 17, vs. CSUN (Nov. 15, 2019)

MOST 3-POINTERS INDIVIDUAL

- 9, Bryce Brown at Arkansas (Feb. 17, 2016)
- 8, Kareem Canty at Middle Tennessee (Dec. 12, 2015)
 - 8, Bryce Brown vs. South Carolina (Mar. 3, 2018)
 - 8, Samir Doughty at Tennessee (Mar. 7, 2020)
- 7, KT Harrell vs. Coastal Carolina (Dec. 5, 2014)
 - 7, Bryce Brown at Ole Miss (Jan. 9, 2019)

 - 7, Bryce Brown vs. Kansas (Mar. 23, 2019)

MOST FT MADE TEAM

- 33, vs. Kentucky (Feb. 1, 2020)
- 31, vs. Arkansas (Feb. 10, 2015)
- 31, at Arkansas Feb. 27, 2018)
- 30, at South Carolina (Feb. 17, 2018)
- 30, at Missouri (Feb. 15, 2020)

MOST FT MADE INDIVIDUAL

- 15, KT Harrell vs. Georgia (Mar. 3, 2015)
 - 15, Jared Harper at UAB (Dec. 15, 2018)
- 14, Jared Harper vs. Ole Miss (Jan. 7, 2017)
- 14, Samir Doughty vs. Kentucky (Feb. 1, 2020)
- 12, Desean Murray vs. Ole Miss (Jan. 9, 2018) 12, Jared Harper vs. South Carolina (Mar. 15, 2019)

MOST FT ATTEMPTED TEAM

- 46, at Missouri (Feb. 15, 2020)
- 44, vs. Kentucky (Feb. 1, 2020)
- 3. 43, vs. Saint Joseph's (Nov. 26, 2020)
- 42, vs. Eastern Kentucky (Nov. 17, 2016)
 - 42, vs. Alabama (Jan. 21, 2017)

MOST FT ATTEMPTED INDIVIDUAL

- 18, Cinmeon Bowers vs. Missouri (Jan. 10, 2015)
 - 18, KT Harrell vs. LSU (Mar. 13, 2015)
 - 18, Austin Wiley vs. Alabama (Jan. 21, 2017)
- 17, Jared Harper vs. Ole Miss (Jan. 7, 2017) 4.
- 16, Cinmeon Bowers vs. LSU (Feb. 2, 2016)
 - 16, Jared Harper at UAB (Dec. 15, 2018)

MOST ASSISTS TEAM

- 27, vs. CSUN (Nov. 15, 2019)
- 25, vs. Saint Peter's (Nov. 28, 2018)
- 24, vs. South Alabama (Nov. 6, 2018)
- 23, vs. Northwestern State (Nov. 27, 2015)
 - 23, vs. USC Upstate (Nov. 29, 2016) 23, at TCU (Jan. 28, 2017)

 - 23, vs. North Florida (Dec. 29, 2018)

MOST ASSISTS INDIVIDUAL

- 16, J'Von McCormick vs. CSUN (Nov. 15, 2019)
- 14, Jared Harper vs. Vanderbilt (Feb. 3, 2018)
- 3.
- 13, Jared Harper vs. South Alabama (Nov. 6, 2018) 13, Jared Harper vs. North Carolina (Mar. 29, 2019) 4.
 - 10, Kareem Canty vs. Northwestern State (Nov. 27, 2015)
 - 10, Jared Harper vs. Gardner-Webb (Dec. 6, 2017) 10, Jared Harper vs. Murray State (Dec. 22, 2018)
 - 10, Jared Harper vs. North Florida (Dec. 29, 2018)
 - 10, J'Von McCormick vs. Texas A&M (Mar. 4, 2020)

MOST STEALS TEAM

- 20, vs. North Florida (Dec. 29, 2018)
- 18, vs. Tennessee (Feb. 22, 2020)
- 16, vs. Saint Peter's (Nov. 28, 2018) 3.
- 14, vs. Georgia (Jan. 20, 2018)
 - 14, vs. Alabama (Feb. 21, 2018)
 - 14, vs. Mississippi College (Nov. 14, 2018)
 - 14, vs. Florida (Mar. 16, 2019)
 - 14, vs. Tennessee (Mar. 17, 2019)
 - 14, vs. New Mexico (Nov. 25, 2019)

MOST STEALS INDIVIDUAL

- 5, K.C. Ross-Miller vs. Oregon State (Nov. 26, 2014)
 - 5, K.C. Ross-Miller vs. Middle Tennessee (Dec. 29, 2014)
 - 5, Antoine Mason at LSU (Feb. 5, 2015)
 - 5, Malik Dunbar vs. UNC Asheville (Dec. 4, 2018)
 - 5, Chuma Okeke vs. Murray State (Dec. 22, 2018)
 - 5, Chuma Okeke vs. North Florida (Dec. 29, 2018)
 - 5, J'Von McCormick vs. Tennessee (Feb. 22, 2020)

MOST BLOCKS TEAM

- 12, at Missouri (Jan. 10, 2017)
 - 12, vs. UNC Asheville (Dec. 4, 2018)
- 3. 11, vs. Boston College (Dec. 12, 2016) 11, vs. CSUN (Nov. 15, 2019)
- 5. 10, vs. Gardner-Webb (Dec. 6, 2017)
 - 10, at Murray St. (Dec. 19, 2017)
 - 10, vs. Cornell (Dec. 30, 2017)

MOST BLOCKS INDIVIDUAL

- 7, Horace Spencer at Arkansas (Feb. 17, 2016)
- 6, Horace Spencer vs. Oklahoma State (Jan. 30, 2016)
 - 6, Horace Spencer vs. Boston College (Dec. 12, 2016)
 - 6, Anfernee McLemore vs. Gardner-Webb (Dec. 6, 2017)
 - 6, Anfernee McLemore at Missouri (Jan. 24, 2018) 6, Anfernee McLemore vs. Lehigh (Dec. 21, 2019)

AUBURN VS. SOUTH ALABAMA SERIES

- » Friday's matchup is set to be the 12th in series history between Auburn and South Alabama. The Tigers boast a slight 7-4 advantage in the series and have won the last four duels.
- » Auburn took last season's battle in Mobile when Isaac Okoro hit a game-winning shot with just under five seconds to send the Tigers to a 70-69 victory. Jamal Johnson had 14 points off the bench, highlighted by 4-of-5 from behind the arc.
- » Auburn is 71-17 all-time against Division I non-conference foes from the state of Alabama and has won its last eight dating back to 2010.
- » Bruce Pearl is 3-0 against South Alabama in his career, winning with Tennessee in 2006 and Auburn in 2018 and 2019.

HOME COOKIN'

» Auburn Arena has become one of the toughest environments to play in the country. The Tigers have been especially good at home against non-conference competition on The Plains under Coach Pearl as they boast a 40-3 mark, good for a winning percentage of .930. Below are the records for all 14 SEC teams and how they've fared since 2014-15.

Team	Record
Arkansas	54-3 (.947)
Auburn	40-3 (.930)
Kentucky	51-4 (.927)
LSU	45-4 (.918)
Georgia	44-4 (.917)
Tennessee	40-4 (.909)
Alabama	36-4 (.900)
Texas A&M	42-5 (.894)
Miss. State	43-6 (.878)
Vanderbilt	43-10 (.811)
Missouri	36-9 (.800)
S. Carolina	36-10 (.783)
Florida	27-8 (.771)
Ole Miss	34-11 (.756)
(as of games comp	leted on Dec. 2)

- » Auburn has won 29 straight regular season non-conference home games and holds perfect records over the last four seasons. Auburn is the only team in the SEC without a blemish at home against non-league foes since 2016-17.
- » The Tigers' streak of 29 straight regular season non-conference home wins is tops in the SEC by a wide margin, leading Arkansas (15) and Georgia (13). The last time Auburn lost at home to a non-conference foe was Jan. 30, 2016 vs. Oklahoma State in the Big 12/SEC Challenge, 74-63.

WELCOME TO THE JUNGLE


- » Known as one of the best homecourt environments in all of college basketball, Auburn has fed off of its consistently-packed crowds inside Auburn Arena, or as ESPN's Tom Hart has called it, "The Cathedral of Chaos."
- » The Tigers finished the 2019-20 season at 16-1 at home, marking the most wins in Auburn Arena history and the second-most home wins ever in program history, trailing only the 18 by the 2008-09 team at Beard-Eaves-Memorial Coliseum.
- » Auburn's 19-game home winning streak was snapped in the final home game of the season to Texas A&M, ending what was the eighth-longest active streak in the country.
- » Listed below are the biggest home winning streaks in program history:

Began	Ended
Jan. 26, 1957	Jan. 7, 1961
Mar. 11, 1998	Mar. 1, 2000
Feb. 20, 2019	Mar. 4, 2020
3rd game of 1926	15th game of 1927
Feb. 27, 1974	Jan. 10, 1976
Mar. 4, 2017	Feb. 7, 2018
Feb. 14, 2018	Jan. 19, 2019
Jan. 7, 1963	Feb. 3, 1964
Mar. 2, 2011	Jan. 11, 2012
	Jan. 26, 1957 Mar. 11, 1998 Feb. 20, 2019 3rd game of 1926 Feb. 27, 1974 Mar. 4, 2017 Feb. 14, 2018 Jan. 7, 1963

» The Tigers own a 46-4 record at home since the beginning of the 2017-18 season.

PLAYER TO WATCH: JUSTIN POWELL

The first commit in the freshman class, Justin Powell has proved to be key cog in Auburn's play thus far into the season. Powell has averaged 10.7 points and 6.7 rebounds per game off the bench. His scoring output ranks third on the team, while his effort on the glass has him second on the Tigers. He is tied for the third-most rebounds by a freshman guard in the country with 20 through three games.



TALE OF THE TAPE





Scoring Offense	72.7	80.5
Scoring Defense		66.3
Scoring Margin	8.6	+14.2
FG Pct		.491
FG Pct. Defense	447	.386
3-pt. FG Pct	267	.469
3-pt. FG Pct. Defense		.358
FT Pct.	613	.645
Rebounds Per Game	45.3	37.8
Opp. Rebounds Per Game	41.0	35.3
Rebound Margin	+4.3	+2.5
Assists Per Game	13.3	11.8
Turnovers Per Game		10.8
Opp. Turnovers Per Game	15.3	16.3
Turnover Margin	3.7	+5.5
Assist/Turnover Ratio	0.7	1.1
Steals Per Game	7.3	9.3
Blocks Per Game	5.7	2.8

SERIES HISTORY

Date	H/A/N	Result		
Dec. 1, 1972	H	L, 68-64		
Dec. 9, 1983	A	L, 95-73		
Nov. 27, 1987	N^	W, 120-67		
Dec. 21, 1991	N!	L, 107-87		
Dec. 12, 1995	A	W, 59-50		
Dec. 18, 1996	H	W, 60-51		
Dec. 1, 2000	H	L, 68-66		
Dec. 18, 2001	H	W, 73-58		
Dec. 6, 2006	H	W, 82-71		
Nov. 6, 2018	H	W, 101-58		
Nov. 12, 2019	A	W, 70-69		
^ (Birmingham, Ala.)				
! Blue Angels Classic (Pensacola, Fla.)				

LATE HOME OPENER

» Auburn's game against South Alabama on Friday, Dec. 4 marks the latest home opener in a season since 1987 when the Tigers defeated VCU, 93-80, on Dec. 5 under former head coach and current radio analyst Sonny Smith.

ACTIVE ROSTER

» Eleven players saw extended action in the opening three games of the season. The Tigers have 10 players that average double-digit minutes, including eight above 15 minutes per game.

POWELL CRASHES THE BOARDS

» In his first three games in an Auburn jersey, freshman Justin Powell has attacked the glass as well as anyone in his position. Powell is tied for third in the country in total rebounds among freshman guards.

Player	Team	Rebounds
Kobe Williamson	Seattle	28
BJ Boston	Kentucky	23
Justin Powell	Auburn	20
Cade Cunningham	Oklahoma State	e 20
Damari Monsanto	ETSU	20
Dwon Odom	Xavier	19

» Powell is the only Tiger to pull down at least at least six rebounds in each game this season.

BLOCK PARTY

» Auburn is tied for third in the SEC and is 32nd in the country with 5.7 blocks per game. Babatunde Akingbola, Dylan Cardwell and Jaylin Williams are tied for third in the league at 1.7 swats per contest.

GETTING TO THE LINE

- » Auburn leads the league and is 34th in the NCAA in free throw attempts with 80 through three games. The Tigers are third in the SEC in free throws made at 49.
- » JT Thor is 11th in the league in attempts (13) and 12th in makes (10) at the charity stripe.

THE REPLACEMENTS

» Auburn is having to replace over 84 percent of its scoring from last season. That mark stands as the fifth-highest in the country.

Team	Pct. of Pts Lost
Kentucky	94.0%
Rider	87.6%
Radford	85.7%
South Alabama	84.9%
Auburn	84.1%
Arkansas	83.5%
Tulane	82.3%
Utah Valley	79.8%
Central Michiga	n 79.4%
Georgia Souther	n 79.1%

- » Auburn and Kentucky are the only two SEC programs to not return a player that averaged five or more points per game from a season ago.
- » The Tigers have to replace the winningest class in program history as the 2020 seniors amassed 99 wins, besting the previous mark of 88 set by the 2001 seniors.
- » The 2020 class also hold the most wins in a 3-year span with 81, most in a 2-year span with 56 and most in a single year with 30, which was accomplished during Auburn's run to the Final Four in 2019.

AUBURN IN SEASON OPENERS

» With a 96-91 overtime win against Saint Joseph's Thursday night, Auburn improved to 84-31 (.730) in season openers, including 61-9 at home, 13-16 on the road, 5-3 in neutral-site games and 5-3 in games played in unknown locations. The 2020 season was the first time since 2007 that the Tigers have not opened the season at home. Auburn has won 40 of its last 47 season openers.

BP IN SEASON OPENERS

» Bruce Pearl improved to 25-1 (.962) in season openers, including 7-0 at Auburn. The Tigers defeated Georgia Southern 83-74 last season, South Alabama 101-58 in 2018, Norfolk State 102-74 in 2017, North Florida 83-66 in 2016, UAB 75-74 in 2015 and Milwaukee 83-73 in 2014 in Pearl's debut as Auburn's head coach. Overall, Pearl has won 15 consecutive season openers.

TIGERS IN OVERTIME

» With a 96-91 win in overtime Thursday, Auburn is 58-53 in overtime games all-time, including a 9-0 mark since the start of the 2018-19 season and 2-0 against Saint Joseph's. » The Tigers are 12-2 in overtime under head coach Bruce Pearl, including a perfect 5-0 last season.

ONE OF THE NATION'S BEST

» Auburn has won at the 12th-best rate in all of college basketball over the last three seasons.

47 40 40 40 40

Team	′17-18	′18-19	′19-20	Total	Pct.
Gonzaga	32-5	33-4	31-2	96-11	.897
Virginia	31-3	35-3	23-7	89-13	.873
NMSU	28-6	30-5	25-6	83-17	.830
Duke	29-8	32-6	25-6	86-20	.811
Houston	27-8	33-4	23-8	83-20	.806
Villanova	36-4	26-10	24-7	86-21	.804
Kansas	31-8	26-10	28-3	85-21	.802
Michigan St	. 30-5	32-7	22-9	84-21	.800
Murray State	e 26-6	28-5	23-9	77-20	.794
Vermont	27-8	27-7	26-7	80-22	.784
Cincinnati	31-5	28-7	20-10	79-22	.782
Auburn	26-8	30-10	25-6	81-24	.771
Kentucky	26-11	30-7	25-6	81-24	.771
UNCG	27-8	29-7	23-9	79-24	.767
Buffalo	27-9	32-4	20-12	79-25	.760

CLASS OF THE SEC

» In the last three seasons, no team in the SEC has won more than Auburn as the Tigers are one of just three programs to amass 70 wins. Listed below are the records of all 14 SEC teams from the 2017-18 season until now.

Team	′17-18	18-19	19-20	Total
Auburn	26-8	30-10	25-6	81-24
Kentucky	26-11	30-7	25-6	81-24
Tennessee	26-9	31-6	17-14	74-29
Miss. State	25-12	23-11	20-11	68-34
LSU	18-15	28-7	21-10	67-32
Arkansas	23-12	18-16	20-12	61-40
Florida	21-13	20-16	19-12	60-41
Alabama	20-16	18-16	16-15	54-47
Texas A&M	22-13	14-18	16-14	52-45
S. Carolina	17-16	16-16	18-13	51-45
Missouri	20-13	15-17	15-16	50-46
Ole Miss	12-20	20-13	15-17	47-50
Georgia	18-15	11-21	16-16	45-52
Vanderbilt	12-20	9-23	11-21	32-64

KENPOM.COM

Adjus	ted Efficiency M	1argin			
Value	SEC	NCAA			
+10.63	11th	75th			
Adjusto	ed Offensive Eff	iciency			
Points s	cored per 100 poss	sessions			
Value	SEC	NCAA			
104.2	11th	81st			
Adiuste	Adjusted Defensive Efficiency				
•	llowed per 100 pos	•			
Value	SEC	NCAA			
93.5	10th	71st			

TOP OF THE PACK

» The Tigers have clinched the best marks in the SEC in both wins and winning percentage in non-league regular-season games over the last four seasons. Auburn is the only SEC team that has won at least 10 regular-season non-conference games in each of the last four seasons. The Tigers' 47 non-conference regular-season wins over the last four seasons are a school record in a 4-year span.

Team	'16-17	17-18	'18-19'	19-20	Total
Auburn	11-2	12-1	11-2	13-0	47-5
Arkansas	11-2	11-2	9-4	12-1	43-9
Miss. State	9-3	12-1	12-1	9-4	42-9
Kentucky	10-3	11-2	11-2	10-3	42-10
Tennessee	8-5	10-2	12-1	8-5	38-13
Georgia	9-4	9-3	9-4	10-3	37-14
LSU	8-4	9-3	10-3	9-4	36-14
Alabama	7-5	9-4	9-4	8-5	34-17
Florida	10-3	9-4	8-5	8-5	35-17
Ole Miss	9-4	7-6	10-3	9-4	35-17
Texas A&M	8-4	11-2	7-5	6-6	32-17
Missouri	5-7	10-3	9-3	8-5	32-18
S. Carolina	10-3	9-4	5-8	8-5	32-20
Vanderbilt	7-6	6-7	9-4	8-5	30-22

» The Tigers have earned wins vs. notable opponents in Arizona, Dayton (twice), Davidson, Iowa State, Middle Tennessee, Murray State (twice), NC State, Oklahoma, TCU, Texas Tech, UConn (twice), Washington and Xavier (twice).

CLASS OF THE SEC: MOST GRADUATES SINCE 2014

When it comes to graduating players, nobody in the SEC has done it better than head coach Bruce Pearl and Auburn. Since 2014, the Tigers have had 29 student-athletes walk across the graduation stage and earn their degrees, which is the highest number in the SEC. Pictured below is recent graduate Anfernee McLemore, who earned two degrees in his four seasons with the Tigers.



ANOTHER 20-WIN SEASON

- » The Tigers have recorded three straight 20-win seasons for the second time all-time after first accomplishing the feat from 1983-84 to 1985-86. After a win against LSU last year, Auburn secured its third consecutive 21-win season, a first in program history for the Tigers.
- » Bruce Pearl joins Cliff Ellis and Sonny Smith as the only head coaches to lead Auburn to three 20-win seasons.
- » In the 25 seasons that Bruce Pearl has been a head coach, including the 2019-20 campaign, his teams have amassed 20 20-win seasons. In simple math, Coach Pearl has won at least 20 games in a season in 80 percent of his seasons as the head coach

PEARL COACHES IN 200TH GAME AT AU

» Against Ole Miss on Feb. 25 last season, head coach Bruce Pearl coached his 200th game at Auburn. Below are the best records through 200 games in Auburn history:

Head Coach	Years	Record
Cliff Ellis	1994-2000	128-72
Bruce Pearl	2014-P	124-76
Joel Eaves	1949-1958	122-78
Bill Lynn	1963-1971	113-87
Sonny Smith	1978-1985	101-99

PEARL RISING IN SEC RECORD BOOK

» Through his tenures as head coach at two SEC schools - Auburn and Tennessee - Bruce Pearl has won a ton of games. Below is where he stands in the SEC coaching ranks all-time:

By Victories (SEC Schools Only)

12.	Ray Mears	UT	278
	Roy Skinner	VU	278
14.	Bruce Pearl	AU/UT _	272
15.	Wimp Sanderson	UA	265
	John Mauer	UK/UT/UF	265
17.	Hank Crisp	UA	264
18.	Nolan Richardson_	AR	249

GAMEDAY EXPERIENCE: AUBURN ARENA

NEW BLOODS VS. BLUE BLOODS

	'17-18	'18-19	19-20	'20-21	Overall	Conf. Trophies	Tourn. Titles	Titles	vs. AU
Auburn	26-8	30-10	25-6	1-2	82-26	4	1	1	
Kentucky	26-11	30-7	25-6	1-2	82-26	4	1	1	3-3
Kansas	31-8	26-10	28-3	2-1	87-22	6	2	1	0-1
North Carolina	26-11	29-7	14-18	3-0	70-36	1	1	0	0-1
Duke	29-8	32-6	25-6	1-1	87-21	3	0	1	1-0
Michigan State	30-5	32-7	22-9	3-0	87-21	7	3	1	0-0
						Trophies	, titles and	vs. AU sind	ce 2017-18

	SEC Regular Sea	son Games	
15.	Joel Eaves	AU	124
16.	Rick Stansbury	MS	122
17.	Bruce Pearl	AU/UT	117
18.	Hank Crisp	UA	112
19.	Don DeVoe	UT/UF	110
20.	Nolan Richardson	AR	109

RPI IMPROVEMENT

» In the four seasons before 2014-15, the Tigers held an average final RPI of 202. Since that point, Auburn has averaged a final RPI of 71.8, including 19 over the last three seasons. Here are the final RPI/NET rankings in the last nine seasons.

2010-11	253	
2011-12	145	
2012-13	250	
2013-14	160	
2014-15	132	(Under Coach Pearl)
2015-16	160	(Under Coach Pearl)
2016-17	82	(Under Coach Pearl)
2017-18	16	(Under Coach Pearl)
2018-19	14	(Under Coach Pearl)
2019-20	27	(Under Coach Pearl)

AUBURN VS. TOP-25 OPPONENTS

» Auburn is 70-214 against teams from the AP Top 25 all-time. In 2018-19, the Tigers set a program record by defeating six top-25 teams, including five in a row from the SEC Tournament title to a trip to the Final Four.

- » The Tigers have won two of their matchups against top-25 competition last season, taking down No. 13 Kentucky (75-66) and No. 18 LSU (91-90 in OT) in a span of seven days. Auburn lost its most recent top-25 battle at No. 8 Kentucky, 73-66.
- » Auburn has won seven of its last eight games against the AP Top 25, which is the best stretch in program history by far. The next-closest similar streak was when the Tigers defeated six of nine ranked foes between the 1984-85 and 1985-86 seasons.
- » Auburn is 14-23 as a ranked team vs. a ranked opponent all-time, but has won seven of the last nine occurrences.

DROUGHT BUSTERS

» Under head coach Bruce Pearl, Auburn has snapped a significant streak held by nearly every team in the SEC.

Team	Streak	Ended
UA	L, 7 at Alabama	W, 82-77 (2/4/17)
ARK	L, 8 overall	W, 90-86 (2/17/16)
UF	L, 11, 21 of 22 overall	W, 76-62 (2/5/19)
UGA	L, 6 of 7 at Georgia	W, 69-68 (2/14/15)
UK	L, 18, 32 of 33 overall	W, 75-70 (1/16/16)
MSU	L, 6 at Miss. St.	W, 76-68 (1/13/18)
MIS	L, 3 at Missouri	W, 77-72 (1/10/17)
OM	L, 8 at Ole Miss	W, 79-70 (1/30/18)
UT	L, 10 at Tennessee	W, 94-84 (1/2/18)
VU	L, 13 overall	W, 93-81 (2/3/18)

LET IT FLY

» As Coach Pearl has said, "As long as the 3 is worth more than the 2, we'll continue to take them." Below are all the games Auburn has hit at least 15 3-pointers as a team.

Built at a cost of \$86 million, Auburn Arena seats 9,121 fans for basketball games. Auburn Arena replaced the old Beard-Eaves Memorial Coliseum as the home of Tiger basketball for the 2010-11 season. The furthest seat in Auburn Arena is just 43 feet away from the court. Two-thirds of the seats

TISES	AUBURN ARENA LEUP AUBURN ARENA LEUP LE
	The state of the s

are less than 27 feet in elevation from courtside offering a home environment that is unrivaled.

All-Time Games with 15+ 3-pointers

3s	Opponent	Date
21	Coastal Carolina	Dec. 15, 2016
18	LSU	Feb. 8, 2020
18	South Alabama	Nov. 6, 2018
18	Temple	Nov. 19, 2004
17	CSUN	Nov. 15, 2019
17	North Carolina	March 29, 2019
17	Arkansas	Feb. 20, 2019
17	Vanderbilt	Feb. 3, 2018
17	Northwestern State	Nov. 27, 2015
16	LSU	Feb. 9, 2019
16	Missouri	Jan. 30, 2019
15	Tennessee	March 17, 2019
15	Saint Peter's	Nov. 28, 2018
15	Alabama	Feb. 4, 2017
15	Arkansas	Feb. 17, 2016
15	Nicholls State	Nov. 24, 2004
15	Arkansas	Jan. 6, 1996
15	West Florida	Dec. 12, 1994

SEC STANDINGS (AS OF DEC. 1)

	SEC	Pct.	Н	Α	Overall	Pct.	н	Α	N	Strk
Arkansas	0-0	.000	0-0	0-0	2-0	1.000	2-0	0-0	0-0	W2
Missouri	0-0	.000	0-0	0-0	1-0	1.000	1-0	0-0	0-0	W1
Georgia	0-0	.000	0-0	0-0	1-0	1.000	1-0	0-0	0-0	W1
Texas A&M	0-0	.000	0-0	0-0	1-0	1.000	1-0	0-0	0-0	W1
Vanderbilt	0-0	.000	0-0	0-0	1-0	1.000	1-0	0-0	0-0	W1
Alabama	0-0	.000	0-0	0-0	2-1	.667	1-0	0-0	1-1	W1
LSU	0-0	.000	0-0	0-0	2-1	.667	1-0	0-1	1-0	W1
South Carolina	0-0	.000	0-0	0-0	1-1	.500	0-0	0-0	1-1	W1
Auburn	0-0	.000	0-0	0-0	1-2	.333	0-0	0-1	1-1	L2
Kentucky	0-0	.000	0-0	0-0	1-2	.333	1-1	0-0	0-1	L2
Mississippi State	0-0	.000	0-0	0-0	1-2	.333	1-0	0-0	0-2	W1
Florida	0-0	.000	0-0	0-0	0-0	.000	0-0	0-0	0-0	-
Ole Miss	0-0	.000	0-0	0-0	0-0	.000	0-0	0-0	0-0	-
Tennessee	0-0	.000	0-0	0-0	0-0	.000	0-0	0-0	0-0	-

MAKE ROOM IN THE TROPHY CASE

- » Since the 2017-18 season, Auburn has won four trophies: 2018 SEC title, 2019 SEC Tournament crown, 2019 NCAA Midwest Regional championship and the 2019 Legends Classic.
- » The Tigers lead the SEC in trophies in the last two-plus seasons. As a whole, the league has amassed 11 trophies through league championships, conference tournament championships, NCAA regional championships and in-season tournament championships. Auburn has four and Kentucky has three, while Florida, LSU, Tennessee and Texas A&M have all won one.

BURCHAM ON THE CALL

- » Andy Burcham assumed his new role as Voice of the Auburn Tigers last season, taking the lead as the play-by-play radio broadcaster for the Auburn men's basketball, football and baseball programs. Burcham took over as Auburn's lead announcer this fall following the death in May of his best friend and baseball broadcast partner, Rod Bramblett.
- » After calling Auburn women's basketball games for 31 seasons, Burcham made his debut as the primary men's basketball announcer in the season-opening win vs. Georgia Southern on Nov. 5 what would have been Bramblett's 54th birthday.
- » Over the years, Burcham handled playby-play for a few men's basketball games when Bramblett was unavailable, most recently the season opener in 2013.
- » Burcham is joined on the call with former Auburn head coach Sonny Smith. Smith was the head coach for 11 seasons from 1978-89 and led the Tigers to a 173-154 record in that span that included five straight NCAA Tournament appearances from 1984-88.

AUBURN MEN'S BASKETBALL TEAM DAY

» Following the Tigers' run to the Final Four, April 24, 2019 was declared "Auburn University Men's Basketball Team Day" in a proclamation by Alabama Governor Kay Ivey. » Governor Ivey: "This team said, 'Why not us?' And for the first time in the history of Auburn men's basketball, this team went to the Final Four. And on the court and off the court, these team members brought dignity and determination to everything they did. They did it with class."

AUBURN TO FORGO 2021 POSTSEASON

- » The Auburn men's basketball program will forgo postseason competition for the upcoming 2020-2021 season. The NCAA and the SEC have been notified.
- » The athletics department and university administration, in conjunction with Coach Bruce Pearl, made the decision after careful deliberation and in light of the ongoing matter that surfaced in fall 2017 regarding former assistant coach Chuck Person. Auburn has cooperated with the NCAA and will continue to do so.
- » We regret the impact this decision has on our student-athletes, yet it was made in the best long-term interest of the program. Because of the ongoing matter, we will not comment further but hope for swift consideration and resolution of the matter.

Bruce Pearl Statement

"This was a difficult decision but the right decision. I hate it for our current players. They lost the opportunity for the postseason last year because of COVID, and now they will miss the postseason again. It's a two-year postseason penalty for them. However, we need to take this penalty now to put it behind us."

OKORO MAKES HISTORY

Dreams became reality for former Auburn star Isaac Okoro Wednesday night when he was chosen with the No. 5 overall selection in the 2020 NBA Draft by the Cleveland Cavaliers.

Okoro's selection is tied for the third-highest selection in program history behind only Chris Morris (No. 4, 1988) and Chuck Person (No. 4, 1986). Charles Barkley was also chosen No. 5 in the 1984 NBA Draft.

The Powder Springs, Ga. native became the first one-and-done player in program history.

Okoro was just the sixth player in Southeastern Conference history to be named All-SEC, All-Defensive and All-Freshman in the same

Following Okoro's No. 5 selection and Chuma Okeke's No. 16 pick in the 2019 NBA Draft, Auburn has produced back-to-back first round draft picks for the first time in program history.

Okoro averaged 12.9 points, 4.4 rebounds, two assists, 0.9 steals and 0.9 blocks in 31.5 minutes per game while starting 28 games as a first-year player in senior-laden lineup. The Tigers posted a 25-6 record during the 2019-20 campaign.

Okoro scored in double figures 20 times and was named the SEC Freshman of the Week twice, becoming just the fourth freshman in program history to earn the conference distinction two times in a season.

Okoro is the second Tiger to be drafted by the Cavaliers, joining Mike Mitchell, who was taken with the 15th selection of the 1978 NBA Draft. Along with Mitchell (1978-82), former lettermen Eddie Johnson (1985-86) and Wesley Person (1997-2002) all played for the Cavs.

Auburn NBA Draft Facts

» Auburn and Florida State are the only two programs in the country to have consecutive first round picks that have improved their ranking by at least 30

> Isaac Okoro 40 to 5 = 35 Chuma Okeke 50 to 16 = 34

Mfiondu Kabengele 243 to 27 = 243 Devin Vassell 200 to 11 = 189

- » Auburn is one of seven programs to have back-to-back first round picks in the last two drafts (Auburn, Florida State, Kentucky, North Carolina, USC, Vanderbilt, Washington)
- » Auburn is one of four SEC programs to have top-16 picks in back-to-back drafts (Auburn (2019-20), Florida (2007-08), Kentucky (1996-97 & 2010-19) and Vanderbilt (2019-20))

STAT RANKINGS

Walk Winning Pct. .33 Scoring Offense .72 Scoring Defense .81 Scoring Margin 8 Field Goal Pct. .3 Field Goal Pct. Def. .4 3-pt. FG Per Game .9 3-pt. FG Pct. .2 3-pt. FG Pct. Def. .26 Free Throw Pct. .6 Free Throw Made .4 Rebounds .45 Rebound Margin .4 Off. Rebounds .16 Def. Rebounds .29 Assists .13 Assist/Turnover .0.7 Turnover Margin 3 Turnovers Forced .15	333	9th	149th 223rd 200th 230th 178th _63rd _215th _101st _214th _35th _17th
Scoring Offense 72 Scoring Defense 81 Scoring Margin -8 Field Goal Pct. 3. Field Goal Pct. Def. 44 3-pt. FG Per Game 9 3-pt. FG Pct. 22 3-pt. FG Pct. Def. 26 Free Throw Made 45 Free Throw Made 45 Rebounds 45 Rebounds 16 Def. Rebounds 29 Assists 13 Assist/Turnover 0.7 Turnover Margin -3	2.7	8th	149th 223rd 200th 230th 178th _63rd _215th _101st _214th _35th _17th
Scoring Defense81 Scoring Margin8 Scoring Margin8 Field Goal Pct3 Field Goal Pct. Def4 3-pt. FG Per Game9 3-pt. FG Pct	1.3 3.7 76 47 .0 67 94 1121 121 3.3 3.3	11th	223rd 200th 230th 178th 63rd 215th 101st 214th 35th
Scoring Margin -8 Field Goal Pct. .3 Field Goal Pct. Def. .4 3-pt. FG Per Game .9 3-pt. FG Pct. .2 3-pt. FG Pct. Def. .26 Free Throw Pct. .6 Free Throw Adde .4 Rebounds .45 Rebound Margin .4 Off. Rebounds .16 Def. Rebounds .29 Assists .13 Assist/Turnover .0.7 Turnover Margin -3	3.7	11th2 11th2 11th2 9th 6th 6th 2nd 1st 9th	200th 230th 178th 63rd 215th 101st 214th 35th 17th
Field Goal Pct. .3 Field Goal Pct. Def. .4 3-pt. FG Per Game .9 3-pt. FG Pct. .2 3-pt. FG Pct. Def. .26 Free Throw Pct. .6 Free Throw Adde .4 Free Throws Att. .8 Rebounds .45 Rebound Margin .4 Off. Rebounds .16 Def. Rebounds .29 Assists .13 Assist/Turnover .0. Turnover Margin .3	76 47 .0 67 94 121 149 30	11th2 9th 6th 9th 6th 0th 2nd 1st 9th 9th	230th _178th _63rd _215th _101st _214th _35th _17th
Field Goal Pct. Def. .4 3-pt. FG Per Game .9 3-pt. FG Pct. .2 3-pt. FG Pct. Def. .2 Free Throw Pct. .6 Free Throw Adde .4 Free Throws Att. .8 Rebounds .45 Rebounds .16 Def. Rebounds .29 Assists .13 Assist/Turnover .0. Turnover Margin .3	47 .0 67 94 12 149 6.3	9th 6th 9th 6th 0th 2nd 1st 9th	_178th _63rd _215th _101st _214th _35th _17th
3-pt. FG Per Game 9 3-pt. FG Pct2 3-pt. FG Pct. Def2 Free Throw Pct6 Free Throw Made 4 Free Throws Att & Rebounds 45 Rebound Margin +4 Off. Rebounds 29 Assists 13 Assist/Turnover 0.7 Turnover Margin3	.0 .67 .94 .12 1 .149 .3	6th 9th 6th 0th 2nd 1st 2nd 9th	_63rd _215th _101st _214th _35th 17th
3-pt. FG Pct	67 94 121 1492 302 3.32 3.32 3.33	9th 6th Oth 2nd 1st 2nd 9th	215th _101st _214th _35th 17th
3-pt. FG Pct. Def26 Free Throw Pct6 Free Throw Made4 Free Throws Att8 Rebounds45 Rebound Margin4 Off. Rebounds16 Def. Rebounds29 Assists13 Assist/Turnover7 Turnover Margin3	94 121 1492 302 3.32 3.33 .03	6th Oth 2nd 1st 2nd 9th	_101st _214th _35th 17th
Free Throw Pct. .6 Free Throw Made .4 Free Throws Att. .8 Rebounds .45 Rebound Margin .4 Off. Rebounds .16 Def. Rebounds .29 Assists .13 Assist/Turnover .0.7 Turnover Margin .3	12 1 49 2 30 33 2 3.3 0 3.3	Oth 2nd _1st 2nd 9th	.214th _35th _17th
Free Throw Made 4 Free Throws Att. 8 Rebounds 45 Rebound Margin +4 Off. Rebounds 16 Def. Rebounds 29 Assists 13 Assist/Turnover 0.7 Turnover Margin -3	49 2 30 5.3 2 1.3 5.3 6.3	2nd _1st 2nd 9th	_35th 17th
Free Throws Att. 8 Rebounds 45 Rebound Margin +4 Off. Rebounds 16 Def. Rebounds 29 Assists 13 Assist/Turnover 0.7 Turnover Margin -3	30 2 5.3 2 5.3 5.3 5.3	_1st 2nd 9th	17th
Rebounds 45 Rebound Margin +4 Off. Rebounds 16 Def. Rebounds 29 Assists 13 Assist/Turnover 0.7 Turnover Margin -3	6.32 6.3 6.3 6.3	2nd 9th	17th _32nd
Rebound Margin +4 Off. Rebounds 16 Def. Rebounds 29 Assists 13 Assist/Turnover 0.7 Turnover Margin -3	i.3 i.3 i.0 i.3	9th	.32nd
Off. Rebounds 16 Def. Rebounds 29 Assists 13 Assist/Turnover 0.7 Turnover Margin -3	.3 .0 .3	9th 1st	
Def. Rebounds 29 Assists 13 Assist/Turnover 0.7 Turnover Margin -3	.0 3.3	1ct	_94th
Assists 13 Assist/Turnover 0.7 Turnover Margin3	3.3	_ 131	_ 15th
Assist/Turnover0.7 Turnover Margin3	3.3	6th 8th	_80th
Turnover Margin3	70	8th	_137th
Turnover Margin3		9th2	209th
Turnovers Forced 15	3./	9th2	204th
- dlovelor oreca	.3	6th	_116th
Blocks5 Steals5)./	3rd	31st
Steals7	′.3	8th	114th
INDIVIDUAL 3-Point FG Attempts Jamal Johnson	27	_1st	_ 14th
3-Point FG Per Game			
Jamal Johnson2	2.7	9th	128th
Blocks Per Game Babatunde Akingbola Dylan Cardwell Jaylin Williams	1.7	4th	_95th
Defensive Rebounds Pe Justin Powell6			_123rd
Double-Doubles			
Devan Cambridge	1	1c+	18+h
Allen Flanigan	-¦	_1st	_ 10th
Alleri langan	_'	_ 131	_ 10111
Free Throw Attempts			
JT Thor	13	7th	144th
Allen Flanigan	11 1	Oth 2	222nd
/ merri laringari		O (11	LLLIIG
Free Throws Made			
	10	6th	131st
JT Thor Allen Flanigan	8	11th	_ 226th
Offensive Rebounds Pe Babatunde Akingbola _3	er Game		
Total 3-Point FG Made			
Jamal Johnson	8	3rd	54th
Allen Flanigan	5	8th	196th
Allen Flanigan Justin Powell	5	8th	196th
	. ~	J (11	, 5011
Total Blocks			
	5	3rd	42nd
Dylan Cardwell	5	3rd	42nd
	5	3rd	42nd
Jaylin Williams		J. U	
Babatunde Akingbola _ Dylan Cardwell Jaylin Williams			
Total Rebounds	21	6th	115th
	21	6th 7th	.115th 135th

WINS/LOSSES

Category	Wins	Losses
Scoring Offense	96.0	61.0
Scoring Defense	91.0	76.5
Scoring Margin	+5.0	-15.5
Field Goal Pct.	.426	.347
Field Goal Pct. Def.	.432	.456
3-pt. FG Per Game	12.0	9.0
3-pt. FG Pct.	.281	.261
3-pt. FG Pct. Def.	.300	.289
Free Throw Pct.	.674	.541
Free Throws Made	29.0	10.0
Opp. Free Throws Made	15.0	13.0
Rebounds	56.0	40.0
Rebound Margin	+17.0	-2.0
Off. Rebounds	21.0	14.0
Def. Rebounds	35.0	26.0
Assists	16.0	12.0
Assist/Turnover	0.9	0.6
Turnover Margin	-5.0	-3.0
Turnovers Forced	13.0	16.5
Steals	5.0	8.5
Blocks	5.0	6.0

CURRENT STREAKS

Overall	Lost 2
vs. Unranked	Lost 1
vs. Ranked	
Home	
vs. SEC	
vs. Non-SEC	Won 29
vs. Ranked	Won 3
vs. Unranked	Lost 1
Road	Lost 1
vs. SEC	Won 1
vs. Non-SEC	Lost 1
vs. Ranked	
vs. Unranked	
Neutral	Lost 1
vs. Ranked	Lost 2
vs. Unranked	Won 12
	_

CONSECUTIVE GAMES WITH A 3-POINTER

Justin Poweii	s
Allen Flanigan	2
Jamal Johnson	2

CONSECUTIVE GAMES WITH 10+ POINTS

Jamal	Jo	hnson	i

AUBURN IN THE RANKINGS

Date	AP	Coaches	NET
Preseason	RV	-	-
Dec. 1	-	-	-

AP POLL

Rank 1	School	Record 2-0	Points 1,569
•	* Gonzaga (57)		,
2	* Baylor (6)	2-0	1,513
3	lowa	2-0	1,410
4	Wisconsin	2-0	1,287
5	Illinois	3-0	1,281
6	Duke	1-0	1,185
7	Kansas	1-1	1,169
8	Michigan State	2-0	1,028
9	Creighton	1-0	981
10	Houston	3-0	949
11	West Virginia	3-0	943
12	Villanova	2-1	939
13	* Tennessee	0-0	878
14	North Carolina	1-0	591
15	Virginia	1-1	581
16	Virginia Tech	3-0	570
17	Texas	1-0	478
17	Texas Tech	2-1	478
19	Richmond	2-0	382
20	* Kentucky	1-1	363
21	Oregon	0-0	338
22	Florida State	0-0	304
23	Ohio State	2-0	282
24	Rutgers	3-0	252
25	Arizona State	2-1	233

Others receiving votes: Michigan 90, San Diego State 86, Saint Louis 69, Louisville 55, *Alabama 52, *Florida 45, Indiana 38, UCLA 14, Maryland 9, Providence 7, Stanford 7, Connecticut 6, Clemson 4, *LSU 3, *Arkansas 2, Loyola Chicago 1, TCU 1, Colorado 1, BYU 1

USA TODAY COACHES POLL

Rank	School	Record	Points
1	* Baylor	0-0	764
2	* Gonzaga	0-0	762
3	Villanova	0-0	755
4	Virginia	0-0	666
5	Kansas	0-0	612
6	lowa	0-0	587
7	Wisconsin	0-0	579
8	Duke	0-0	555
9	* Kentucky	0-0	541
10	Illinois	0-0	523
11	Creighton	0-0	458
12	Michigan State	0-0	437
13	Texas Tech	0-0	420
14	* Tennessee	0-0	383
15	West Virginia	0-0	347
16	North Carolina	0-0	266
17	Arizona State	0-0	240
18	Houston	0-0	203
18	Florida State	0-0	203
20	Oregon	0-0	193
21	UCLA	0-0	145
22	Texas	0-0	137
23	Rutgers	0-0	104
24	Ohio State	0-0	102
25	* Alabama	0-0	62

Others receiving votes: Louisville 55, *Florida 52, Michigan 38, LSU 27, San Diego State 23, Dayton 23, Richmond 21, Maryland 15, Indiana 14, Seton Hall 12, *Memphis 12, Connecticut 11, Stanford 10, Oklahoma State 9, Northern Iowa 8, BYU 8, Syracuse 4, Providence 4, Purdue 3, *Arkansas 2, Western Kentucky 1, Stephen F. Austin 1, Saint Mary's 1, Loyola-Chicago 1, Georgia Tech 1

^{* -} Auburn opponent

AUBURN'S RECORD

	1.0
Overall	1-2
Home	_0-0
Away	_0-1
Neutral	1-1 O-0
Conference	0-0
Home	0-0
Away	1-2
Non-Conference	0-0
Home	0-1
Away	1-1
NeutralOvertime	1-0
Ranked opponents	0-1
Unranked opponents	1-1
Wearing white uniforms	0-0
Wearing navy uniforms	0-1
Wearing orange uniforms	1-1
Leading at half	1-0
	0-2
Tied at half	0-0
	1-0
Trailing with 5:00 remaining in second half	
	0-0
Has more rebounds than opponent	1-1
Has fewer rebounds than opponent	0-1
Same rebounds as opponent	0-0
Commits more turnovers than opponent	1-2
Causes more turnovers than opponent	0-0
Same turnovers as opponent	0-0
Has more FT attempts than opponent	_ 1-1
Has fewer FT attempts than opponent	0-1
Same FT attempts as opponent	0-0
Shoots 40% or better from field	1-0
Shoots less than 40% from field	0-2
Opponent shoots 40% or better from field	1-1
Opponent shoots less than 40% from field	_0-0
Shoots better than opponent	_0-0
Opponent shoots better	1-2
Same FG percentage	_0-0
Auburn bench outscores opponent's bench	1-2
Opponent's bench outscores Auburn bench	_0-0
Same points off the bench	_0-0
Auburn scores 100 or more	_0-0
Auburn scores between 90-99	1-0
Auburn scores between 80-89	_0-0
Auburn scores between 70-79	_0-0
Auburn scores between 60-69	0-1
Auburn scores less than 60	0-1
Opponent scores 100 or more	
Opponent scores between 90-99	1-1
Opponent scores between 80-89	_0-0
Opponent scores between 70-79	
Opponent scores between 60-69	_0-1
Opponent scores less than 60	
On Sunday	_0-0
, 	_0-1
On Tuesday	
,	_0-0
On Thursday	
On Friday	0-1 0-0
On Saturday	
	0-0
In December	_
In January	0-0
In February	0-0
In MarchIn April	
	1-0
Four players score in double-figures	
Three players score in double figures	0-0
Two players score in double figures	0-1
One player scores in double figures	0-1

MISCELLANEOUS STATISTICS

Largest margin of victory	5, vs. Saint Joseph's (11/26/20)
Smallest margin of victory	5, vs. Saint Joseph's (11/26/20)
Largest margin of defeat	23, vs. #1 Gonzaga (11/27/20)
Smallest margin of defeat	8, at UCF (11/30/20)
Biggest rebound margin	+17, vs. Saint Joseph's (11/26/20)
Biggest rebound deficit	12, vs. #1 Gonzaga (11/27/20)
Average margin of victory/defeat	+5.0/-16.5
Largest halftime lead	8, vs. Saint Joseph's (11/26/20)
Largest halftime lead blown	
Largest halftime deficit	14, vs. #1 Gonzaga (11/27/20)
Largest halftime deficit overcome to	win
Largest overall lead	11, vs. Saint Joseph's (1H) (11/26/20)
Largest overall lead blown	1, vs. #1 Gonzaga (1H) (11/27/20)
Largest overall deficit	30, vs. #1 Gonzaga (2H) (11/27/20)
Largest deficit overcome to win	3, vs. Saint Joseph's (1H) (11/26/20)

TEAM EXTREMES

Most points scored	96, vs. Saint Joseph's (11/26/20)
Fewest points scored	
Most rebounds	56, vs. Saint Joseph's (11/26/20)
Fewest rebounds	
Most assists	16, vs. Saint Joseph's (11/26/20)
Fewest assists	12 (2x), last at UCF (11/30/20)
Most turnovers	22, at UCF (11/30/20)
Fewest turnovers	17, vs. #1 Gonzaga (11/27/20)
Most steals	
Fewest steals	5, vs. Saint Joseph's (11/26/20)
Most blocks	7, vs. #1 Gonzaga (11/27/20)
Fewest blocks	
	426 (29-68), vs. Saint Joseph's (11/26/20)
Worst shooting percentage	323 (20-62), at UCF (11/30/20)
Best 3-pt. percentage	314 (11-35), vs. #1 Gonzaga (11/27/20)
Worst 3-pt. percentage	206 (7-34), at UCF (11/30/20)
	800 (12-15), vs. #1 Gonzaga (11/27/20)
Worst FT percentage	364 (8-22), at UCF (11/30/20)
Most points (1st half)	44, vs. Saint Joseph's (11/26/20)
	21, at UCF (11/30/20)
Most points (2nd half)	40, vs. Saint Joseph's (11/26/20)
Fewest points (2nd half)	32, vs. #1 Gonzaga (11/27/20)
	12, vs. Saint Joseph's (11/26/20)
	12, vs. Saint Joseph's (11/26/20)

STARTING LINEUPS

Record when starting lineup is: Cambridge, Flanigan, Jones, Thor, Williams 1-2 Record when starts (Career): 1-2 (1-2) Devan Cambridge 1-2 (2-4) Allen Flanigan 1-2 (1-2) Tyrell Jones 1-2 (1-2) JT Thor 1-2 (1-2) Jaylin Williams 1-2 (1-2)

AUBURN INDIVIDUAL GAME HIGHS

Points	20, Allen Flanigan vs. #1 Gonzaga (11/27/20)
	18, Jaylin Williams vs. Saint Joseph's (11/26/20)
	18, Jamal Johnson at UCF (11/30/20)
Field Goals Made	8, Jaylin Williams vs. Saint Joseph's (11/26/20)
	7, Allen Flanigan vs. #1 Gonzaga (11/27/20)
Field Goal Att	14, Jamal Johnson at UCF (11/30/20)
	13, Jaylin Williams vs. Saint Joseph's (11/26/20)
FG Pct	1.000 (2-2), Chris Moore vs. Saint Joseph's (11/26/20)
	5, Jamal Johnson at UCF (11/30/20)
	4, Allen Flanigan vs. #1 Gonzaga (11/27/20)
3-Point FG Att.	12, Jamal Johnson at UCF (11/30/20)
	11, Jamal Johnson vs. #1 Gonzaga (11/27/20)
3-Pt FG Pct	600 (3-5), Justin Powell vs. Saint Joseph's (11/26/20)
	7, JT Thor vs. #1 Gonzaga (11/27/20)
	6, Allen Flanigan vs. Saint Joseph's (11/26/20)
	6, Justin Powell vs. Saint Joseph's (11/26/20)
Free Throw Att	8, Devan Cambridge vs. Saint Joseph's (11/26/20)
	7, JT Thor vs. #1 Gonzaga (11/27/20)
FT Pct	1.000 (7-7), JT Thor vs. #1 Gonzaga (11/27/20)
	_ 1.000 (6-6), Justin Powell vs. Saint Joseph's (11/26/20)
Rebounds	11, Jaylin Williams vs. Saint Joseph's (11/26/20)
Assists	3 (5x), last Justin Powell at UCF (11/30/20)
Steals	3, Devan Cambridge vs. #1 Gonzaga (11/27/20)
	2 (4x), last Tyrell Jones at UCF (11/30/20)
	3, Babatunde Akingbola vs. Saint Joseph's (11/26/20)
Turnovers	5, Jaylin Williams vs. Saint Joseph's (11/26/20)
	5, JT Thor vs. Saint Joseph's (11/26/20)
Minutes	37, Jaylin Williams vs. Saint Joseph's (11/26/20)

OPPONENT INDIVIDUAL GAME HIGHS

Points	28, Drew Timme vs. #1 Gonzaga (11/27/20)
	28, Taylor Funk vs. Saint Joseph's (11/26/20)
Field Goals Made_	11, Drew Timme vs. #1 Gonzaga (11/27/20)
	11, Taylor Funk vs. Saint Joseph's (11/26/20)
Field Goal Att	20, Ryan Daly vs. Saint Joseph's (11/26/20)
FG Pct	688 (11-16) Drew Timme vs. #1 Gonzaga (11/27/20)
	688 (11-16), Taylor Funk vs. Saint Joseph's (11/26/20)
3-Point FG Made_	4 (3x), last Corey Kispert vs. #1 Gonzaga (11/27/20)
3-Point FG Att	9 (2x), last Ryan Daly vs. Saint Joseph's (11/26/20)
3-Pt FG Pct	571 (4-7), vs. Saint Joseph's (11/26/20)
Free Throws Made_	6, Dre Fuller Jr. at UCF (11/30/20)
Free Throw Att	10, Ryan Daly vs. Saint Joseph's (11/26/20)
	1.000 (4-4), Brandon Mahan at UCF (11/30/20)
Rebounds	10, Drew Timme, vs. #1 Gonzaga (11/27/20)
Assists	7 (2x), last Dahmir Bishop vs. Saint Joseph's (11/26/20)
Steals	3 (2x), last Dre Fuller Jr. at UCF (11/30/20)
Blocked Shots	
Turnovers	
Fouls	5 (4x), last Jordan Hall vs. Saint Joseph's (11/26/20)
Minutes	42, Ryan Daly vs. Saint Joseph's (11/26/20)

THE LAST TIME - TEAM

Defeated a ranked team at nome	vs. #18 LSU (2/8/20)
Defeated a ranked team on the road $_$	at #23 Tennessee (1/2/18)
Defeated a ranked team at a neutral s	itevs. #7 Kentucky (3/31/19)
Defeated a top-10 team at home	vs. #5 Tennessee (3/9/19)
Defeated a top-10 team on the road_	at #8 Arkansas (1/23/93)
Defeated a top-10 team at a neutral si	tevs. #7 Kentucky (3/31/19)
	Saint Joseph's, 96-91 (OT) (11/26/20)
	Missouri (SECT), 86-83 (OT) (3/8/17)
Won in double overtime	at Ole Miss, 83-82 (2OT) (1/28/20)
	at Arkansas, 88-80 (20T) (1/16/13)
Played back-to-back overtime games	at Arkansas, W 79-76 (OT) (2/5/20)
	vs. LSU, W 91-90 (OT) (2/8/20)
	vs. Alabama, W 95-91 (OT) (2/12/20)
Played in three straight overtime games	_at Arkansas, W 79-76 (OT) (2/5/20)
	vs. LSU, W 91-90 (OT) (2/8/20)
	vs. Alabama, W 95-91 (OT) (2/12/20)
	vs. Georgia (SECT) (4OT) (3/1/79)
	27) vs. Arkansas-Pine Bluff (12/30/13)
	72.7% (16-22) at Ole Miss (2/22/03)
	61.8% (42-68) vs. Winthrop (11/24/17)
Shot 60% for a game (SEC)	61.1% (33-54) at Arkansas (2/17/16)
Shot less than 30% for game	25.8% (17-66) vs. Clemson (3/18/18)
· -	6 (6-6) vs. Long Beach State (12/23/11)
Shot 60% from 3-point line	65.4% (17-26) vs. Vanderbilt (2/3/18)
Shot less than 30% in half	_25.0% (8-32) at UCF (1st) (11/30/20)
	3.2% (6-33) vs. Clemson (1st) (3/18/18)
	8.3% (2-24) vs. LSU (1st) (1/8/11)
Attempted 50 free throws	52 vs. Vanderbilt (2/6/54)
Attempted 40 free throws	43 vs. Saint Joseph's (11/26/20)
Attempted 40 free throws in half	
Made 30 free throws	33 vs. Kentucky (2/1/20)
Made 30 free throws (SEC)	33 vs. Kentucky (2/1/20)
Made at least 10 3-point field goals	
Failed to make 3-point field goal	vs. Kentucky (0-15) (1/19/13)
Had at least 50 rebounds	vs. Remucky (0-15) (1/14/15) 56 vs. Saint Joseph's (11/26/20)
Had less than 20 rebounds Had 25 assists	17 vs. Florida (3/16/19)
	27 vs. CSUN (11/15/19) 18 vs. Tennessee (2/22/20)
Had at least 10 blocks	
Had at least 10 blocks Had at least 15 blocks	11 vs. CSUN (11/15/19)
Had at least 15 blocks Had at least 25 lead changes	17 vs. Nicholls State (11/25/11) 27 at Arkansas (1/16/13)
0	. , , ,
Scored 50 points in a half	51 at Mississippi State (1st) (1/4/20)
Scored 50 points in a half (SEC)	51 at Mississippi State (1st) (1/4/20)
Scored 60 points in a half	66 vs. CSUN (1st) (11/15/19)
Scored 60 points in a half (SEC)	64 at Tennessee (2nd) (2/15/06)
	s. Northwestern State (2nd) (11/27/15)
Scored 100 points	116 vs. CSUN (11/15/19)
Scored 100 points (SEC)	102 vs. Alabama (2/13/99)
Scored under 20 points in 1st half	19 vs. Clemson (3/18/18)
Scored under 20 points in 2nd half	14 vs. Tulsa (11/24/14)
Scored under 10 points in a half	6 vs. LSU (1st) (1/8/11)
Scored 35 or under points in a game _	
Scored under 50 points in game	45 at Tennessee (2/9/16)
Scored under 50 points in game (SEC	2) 45 at Tennessee (2/9/16)

THE LAST TIME - INDIVIDUAL

Scored at least 30 points	Samir Doughty (32) at Tennessee (3/7/20)
Scored at least 35 points	
Scored at least 40 points	Wesley Person (44) vs. UAB (12/16/93)
Had two players with at least 20 points	
Had three players with at least 20 points	Austin Wiley (22), J'Von McCormick (21) at Missouri (2/15/20) Samir Doughty (26), J'Von McCormick (23), Devan Cambridge (21) vs. LSU (2/8/20)
	Bryce Brown (26), Jared Harper (25) vs. Xavier (OT) (11/19/18)
Had two players with 25 points (SEC)	
Scored 20 points in a half	J'Von McCormick (20, 2nd) at Mississippi State (1/4/20)
	Bryce Brown (20) at Texas A&M (1/16/19)
Scored 20 points in 2nd half	
Scored 25 points in a half	Bryce Brown (25, 2nd) vs. Kentucky (1/19/19)
A player had back-to-back 20-point games	
A player had back-to-back 25-point SEC games _	
A player had three straight 25-point SEC games _	
	(26) vs. Kentucky (2/12/14); (30) vs. Mississippi State (2/15/14)
A player had four straight 25-point SEC games	
	(26) vs. Kentucky (2/12/14); (30) vs. Mississippi State (2/15/14)
A player had five straight 25-point SEC games	
	(33) at Florida (2/15/89); (32) at Ole Miss (2/18/89); (29) vs. Kentucky (2/20/89)
Zero players scored in double figures	at Vanderbilt (1/7/12)
	Jamal Johnson (18) at UCF (11/30/20)
Five players scored in double figures	
	Devan Cambridge (13), Allen Flanigan (12), Tyrell Jones (11) vs. Saint Joseph's (11/26/20)
Five players scored in double figures (SEC)	solon same lago (19), man mangar (12), ry solon same (11) to same solon (17), Samir Doughty (18)
	Austin Wiley (18), Anfernee McLemore (13), Devan Cambridge (10) vs. Alabama (2/12/20)
All five starters scored in double figures	
	Austin Wiley (13), Isaac Okoro (11), Danjel Purifoy (11) vs. Colgate (11/18/19)
Six players scored in double figures	
six players seered in double rigares	Devan Cambridge (10), Anfernee McLemore (10) and Austin Wiley (10) vs. CSUN (11/15/19)
Six players scored in double figures (SEC)	Desean Murray (16), Mustapha Heron (15), Bryce Brown (13)
======================================	Anfernee McLemore (13), Jared Harper (12), Horace Spencer (12) vs. Ole Miss (1/9/18)
Had at least 15 rebounds	
Had at least 15 rebounds (SEC)	
	Kelvin Ardister (20) vs. Tennessee (1/4/89)
Had at least 25 rebounds	
Had at least 20 pts & 20 reb	Kelvin Ardister (22 pts, 20 reb) vs. Tennessee (1/4/89)
Had two players with at least 10 rebounds	Jaylin Williams (11) and Devan Cambridge (10) vs. Saint Joseph's (11/26/20)
Had at least three players with 10 rebounds	
	Devan Cambridge (13 pts, 10 reb) and Jaylin Williams (18 pts, 11 reb) vs. Saint Joseph's (11/26/20)
	Sevan Summings (15 pts, 11 reb) vs. Ole Miss (2/25/20); (10 pts, 12 reb) at Kentucky (2/29/20)
Had three straight double-doubles	
That three straight adupte aduptes	
Had four straight double-doubles	(15 pts, 17 reb) vs. Middle Tennessee (12/12/15); (13 pts, 12 reb) vs. Mercer (12/15/15).
	(12 pts, 11 reb) at Xavier (12/19/15); (12 pts, 12 reb) vs. New Mexico (12/22/15)
Had five straight double-doubles	Jeff Moore (26 pts, 11 reb) vs. Ole Miss (3/2/88); (20 pts, 11 reb) at LSU (3/5/88)
	.11 reb) vs. Georgia (3/11/88); (13 pts, 13 reb) vs. Bradley (3/17/88); (22 pts, 11 reb) vs. Oklahoma (3/19/88)
	Devan Cambridge (13 pts, 10 reb) and Jaylin Williams (18 pts, 11 reb) vs. Saint Joseph's (11/26/20)
Had a double-double with points and assists	
Had a triple-double	
Had 10 assists	
Had 15 assists	Rob Chubb (5), Willy Kouassi (5) vs. Nicholls State (11/25/11)
Had 10 blocks	
Had five steals (SEC)	
Hit huzzer-heater shot to win a game	Danjel Purifoy (27) (11/23/16-12/18/16) T.J. Dunans vs. Mercer (3-pt FG, 76-74) (12/18/16)
Played more than 40 minutes	

				TEAN	M GAI	1E-BY-	GAM	E					
Opponent	PTS	FG-A	Pct.	3FG-A	Pct.	FT-A	Pct.	O-D-TOT	PF	Α	то	BLK	STL
Auburn	96	29-68	.426	9-32	.281	29-43	.674	21-35-56	25	16	18	5	5
vs. Saint Joseph's	91	32-74	.432	12-40	.300	15-23	.652	13-26-39	32	20	13	2	3
Auburn	67	22-59	.373	11-35	.314	12-15	.800	9-23-32	17	12	17	7	9
vs. #1 Gonzaga	90	36-68	.529	6-21	.286	12-17	.706	13-31-44	17	19	14	7	7
Auburn	55	20-62	.323	7-34	.206	8-22	.364	19-29-48	20	12	22	5	8
at UCF	63	21-57	.368	7-24	.292	14-19	.737	9-31-40	20	11	19	2	12
Auburn													
vs. South Alabama													
Auburn													
vs. Memphis													
Auburn													
vs. Texas Southern													
Auburn													
vs. Troy													
Auburn													
vs. Appalachian State													
Auburn													
vs. Arkansas													
Auburn													
at Texas A&M													
Auburn													
at Ole Miss													
Auburn													
vs. Alabama													
Auburn													
at Georgia													
Auburn													
vs. Kentucky													
Auburn													
at Arkansas													
Auburn													
at South Carolina													
Auburn													
vs. Missouri													
Auburn													
at Baylor													
Auburn													
vs. Georgia													
Auburn													
vs. Ole Miss													
Auburn													
at Vanderbilt													
Auburn													
at Kentucky													
Auburn													
vs. Mississippi State													
Auburn													
at LSU													
Auburn													
vs. Florida													
Auburn													
vs. Tennessee													
Auburn													
at Alabama													

TEAM GAME-BY-GAME (SPECIALTY STATS)

					(0.				
Opponent	BENCH	PAINT	P.O.T.	2ND CH PTS	FTBRK	DUNKS	TIME LEADING	TIME TRAILING	TIME TIED
Auburn	35	40	19	30	19	6	34:16	6:15	4:29
rs. Saint Joseph's	19	34	21	16	12	2	6:15	34:16	4:29
Auburn	25	16	15	2	18	3	0:25	39:04	0:31
/s. #1 Gonzaga	14	52	22	19	23	3	39:04	0:25	0:31
Auburn	36	22	14	8	14	6	0:00	38:49	1:11
at UCF	26	20	14	8	17	1	38:49	0:00	1:11
Auburn									
vs. South Alabama									
Auburn									
vs. Memphis									
Auburn									
vs. Texas Southern									
Auburn									
rs. Troy									
Auburn									
vs. Appalachian State									
Auburn									
rs. Arkansas									
Auburn									
at Texas A&M									
Auburn									
at Ole Miss									
Auburn									
rs. Alabama									
Auburn									
at Georgia									
Auburn									
vs. Kentucky									
Auburn									
at Arkansas									
Auburn									
at South Carolina									
Auburn									
vs. Missouri									
Auburn									
at Baylor									
Auburn									
vs. Georgia									
Auburn									
vs. Ole Miss									
Auburn									
at Vanderbilt									
Auburn									
at Kentucky									
Auburn									
vs. Mississippi State									
Auburn									
at LSU									
Auburn									
/s. Florida									
Auburn									
rs. Tennessee									
Auburn									
at Alabama									



6-1 • 195 So. • G Chicago, III. (West Oaks Academy)



2019-20 (Freshman): Averaged 0.8 points, 0.9 rebounds, 0.6 assists and 0.4 steals in 3.4 minutes per game ... appeared in 11 games off the bench ... touted 1.75 assist-to-turnover ratio ... saw first action of his career against Georgia Southern (Nov. 5) in the season opener ... pulled down a career-best six rebounds and totaled career-high three steals in extended action against CSUN (Nov. 15) ... made first career 3-pointer in road win at Tennessee (March 7) ... played in three SEC contests vs. Georgia (Jan. 11), at Alabama (Jan. 15) and at Tennessee (March 7) ... named to AD Honor Roll after maintaining a 3.5 or higher combined GPA for the previous spring and fall semesters.

HIGH SCHOOL AND PERSONAL: Labeled as a four-star prospect by Rivals, 247Sports and ESPN ... selected as a top-100 player by 247Sports (No. 88) and ESPN (No. 92) ... also named to the Rivals 150 ... chosen as the No. 8 player in Florida by ESPN ... played at West Oaks Academy (Fla.) ... was a First Team All-State choice ... averaged 19.8 points and five assists per game as a senior ... averaged 17.2 points, 3.0 assists, 3.0 rebounds and 2.2 steals per game as a junior ... hit a school record 12 3-pointers to highlight a 40-point performance during the 2017-18 season ... played for Showtime Ballers in the adidas Uprising circuit ... son of Tashika Bryant and James Harris ... has three siblings: Andre Thomas, Michael Bryant and Devon Edwards ... goes by the nickname "Turbo" ... enrolled in the Harbert College of Business.

	REER HIGHS
Points	11 vs. Saint Joseph's (11/26/20)
Rebounds	6 vs. CSUN (11/15/19)
Field Goals	3 vs. Saint Joseph's (11/26/20)
Field Goals Att.	8 vs. Saint Joseph's (11/26/20)
3-Pt. Field Goals	2 vs. Saint Joseph's (11/26/20)
3-Pt. Field Goals Att.	5 vs. Gonzaga (11/27/20)
Free Throws	3 vs. Saint Joseph's (11/26/20)
Free Throws Att.	5 vs. Saint Joseph's (11/26/20)
Assists	3 vs. CSUN (11/15/19)
Blocks	1 vs. Gonzaga (11/27/20)
Steals	3 vs. CSUN (11/15/19)
Minutes	19 vs. Gonzaga (11/27/20)

2020-21 JONES GAME-BY-GAME

Opp. S	Start	Min.	FG-A	3FG-A	FT-A	O-D-T	PF	Α	TO	BLK	STL F	PTS
Saint Joe	's *	18	3-8	2-4	3-5	0-3-3	2	2	2	0	1	11
Gonzaga	*	19	1-7	1-5	2-2	0-0-0	3	2	2	1	1	5
UCF	*	17	0-2	0-1	1-3	0-2-2	0	0	2	0	2	1
S. Alabam	na											
Memphis												
Texas So.												
Troy												
App. State	е											
Arkansas												
Texas A&I	М											
Ole Miss												
Alabama												
Georgia												
Kentucky	,											
Arkansas												
S. Carolin	а											
Missouri												
Baylor												
Georgia												
Ole Miss												
Vanderbil	lt											
Kentucky	,											
Miss. Stat	е											
LSU												
Florida												
Tennesse	е											
Alabama												

JONES' MISCELLA	NEOUS STA	TS	
	2019-20	2020-21	Career
Games with 10+ Pts	0	1	1
Games with 20+ Pts	0	0	0
Games 5+3s	0	0	0
Games with 5+ Reb	1	0	1
Games with 10+ Reb	0	0	0
Games with 5+ Ast	0	0	0
Games with 10+ Ast	0	0	0
Games with 5+ Blk	0	0	0
Games with 5+ Stl	0	0	0
Double-Doubles	0	0	0

JONES' CAREER STATISTICS

Year	GP-GS	Min-Avg	FG-FGA	Pct	3FG-A	Pct	FT-FTA	Pct	Off-Def-TotAvg	PF-FO	Ast	TO	Blk	Stl	Pts	Avg
2019-20	0 11-0	38-3.5	3-12	.250	1-6	.167	2-5	.400	4-6-100.9	6-0	7	4	0	4	9	0.8
2020-2	1 3-3	52-17.3	4-17	.235	3-10	.300	6-10	.600	0-5-51.7	5-0	4	6	1	4	17	5.7
TOTAL	14-3	90-6.4	7-29	.241	4-16	.250	8-15	.533	4-11-151.1	11-0	11	10	1	8	26	1.9

JAMAL JOHNSON 6-4 • 195 Jr. • G Birmingham, Ala. (Memphis)



2019-20 (Sophomore): Averaged 3.5 points, 1.3 rebounds, 0.4 assists and 0.3 steals in 11.1 minutes per game ... appeared in all 31 games off the bench ... team's best 3-point shooter at 38.6 percent (27-of-70) ... knocked down a 3 in 14 games ... made multiple 3s eight times, including three SEC games ... team was 7-1 in those games ... reached double figures three times ... played double-digit minutes in 17 games ... pulled down a season-high five rebounds in the 2019-20 opener vs. Georgia Southern (Nov. 5) ... scored season-best 14 points at South Alabama (Nov. 12) and home against Lipscomb (Dec. 29) ... finished with 10 points on 3 of 5 shooting at Alabama (Jan. 15) in the same arena where his father, Buck, played.

2018-19: Took a redshirt and has three seasons of eligibility remaining after transferring from Memphis.

BEFORE AUBURN: Averaged 6.9 points and 3.3 rebounds in 34 games for the Memphis Tigers as a freshman during the 2017-18 season ... started 27 contests ... buried 47 3-pointers, good for second on the team ... drained 70 percent of his attempts from the charity stripe ... racked up 22 steals and 16 blocks ... reached double figures 11 times, including his first career game against Alabama ... team was 9-2 when he scored 10-plus points ... tabbed American Athletic Conference Freshman of the Week (Dec. 11) earned American Athletic Conference All-Academic Team honors ... made first career start vs. Bryant (Dec. 9) where he scored 18 points on six makes from downtown to go along with four rebounds and three assists in 33 minutes ... matched his season-high of 18 points in road tilts at USF (Jan. 31) and UConn (Feb. 25) during American Athletic Conference play ... nailed the game-winning 3-point play to take down Samford (Dec. 5) as time expired.

HIGH SCHOOL AND PERSONAL: Tabbed as the No. 8 combo guard in the country by 247Sports ... ranked No. 111 by Rivals and No. 151 by 247Sports ... named First Team All-State by the Alabama Sports Writers Association ... averaged 24.8 points, 7.1 rebounds, and 2.7 assists per game during senior season ... as a junior, averaged 18.1 points. 7.1 rebounds and 4.3 assists per contest ... tabbed Second Team All-State following junior season and was named an Alabama Boys Basketball North All-Star with All-Academic Team ... was also selected to the All-Area and All-Metro Team ... played with the Atlanta Xpress in the Under Armour Association before teaming with Team Carroll in the Adidas Gauntlet Circuit ... son of Alfonso "Buck" and Felicia Johnson ... has two siblings: Alfonso III and Trey Johnson ... father, Buck, was the 20th overall pick in the 1986 NBA Draft and played seven seasons in the professional ranks with the Houston Rockets and Washington Bullets ... enrolled in the College of Liberal Arts.

	CAREER HIGHS
Points	18 (4x) last at UCF (11/30/20)
Rebounds	8 (2x) last at UConn (2/25/18)
Field Goals	6 (2x) last at UCF (11/30/20)
Field Goals Att.	14 at UCF (11/30/20)
3-Pt. Field Goals	6 vs. Bryant (12/9/17)
3-Pt. Field Goals Att	12 at UCF (11/30/20)
Free Throws	6 (2x) last at UConn (2/25/18)
Free Throws Att	8 (2x) last at UConn (2/25/18)
Assists	3 (3x) last vs. Houston (2/22/18)
Blocks	3 vs. Tulsa (1/6/18)
Steals	2 (8x) last at Mississippi State (1/4/20)
Minutes	40 vs. Cincinnati (3/10/18)

		2020	-21 J	OHNS	ON (GAME-	-BY-	·G/	ME			
Орр.	Start	Min.	FG-A	3FG-A	FT-A	O-D-T	PF	Α	TO	BLK	STL F	PTS
Saint Jo	e's	15	1-6	0-4	2-2	0-0-0	2	1	0	0	0	4
Gonzag	а	22	4-12	3-11	0-0	0-2-2	1	1	1	0	0	11
UCF		29	6-14	5-12	1-3	2-3-5	4	2	0	0	0	18
S. Alaba	ma											
Memph	is											
Texas Sc).											
Troy												
App. Sta												
Arkansa	-											
Texas A8												
Ole Miss	-											
Alabama												
Georgia												
Kentuck												
Arkansa	-											
S. Caroli												
Missour	i											
Baylor												
Georgia												
Ole Miss												
Vanderb												
Kentuck	,											
Miss. Sta	ate											
LSU												
Florida												
Tenness	ee											

JOHNSON'S M	ISCELLA	NEOUS S	TATS	
	2017-18	2019-20	2020-21	Career
Games with 10+ Pts	11	3	2	16
Games with 20+ Pts	0	0	0	0
Games 5+3s	1	0	1	2
Games with 5+ Reb	7	1	1	9
Games with 10+ Reb	0	0	0	0
Games with 5+ Ast	0	0	0	0
Games with 10+ Ast	0	0	0	0
Games with 5+ Blk	0	0	0	0
Games with 5+ Stl	0	0	0	0
Double-Doubles	0	0	0	0

JOHNSON'S CAREER STATISTICS

Alabama

Year	GP-GS	Min-Avg	FG-FGA	Pct	3FG-A	Pct	FT-FTA	Pct	Off-Def-TotAvg	PF-FO	Ast	TO	Blk	Stl	Pts	Avg
2017-18	* 34-27	901-26.5	70-200	.350	47-141	.333	46-66	.697	25-86-1113.3	65-0	35	32	16	22	233	6.9
2019-20	31-0	347-11.2	29-82	.354	27-70	.386	22-32	.688	15-24-391.3	35-0	11	13	2	9	107	3.5
2020-2	1 3-0	65-21.7	11-32	.344	8-27	.296	3-5	.600	2-5-72.3	7-0	4	1	0	0	33	11.0
TOTAL	68-27	1313-19.3	110-314	.350	82-238	.345	71-103	.689	42-115-1572.3	107-0	50	46	18	31	373	5.5

SHARIFE COOPER

6-1 • 180 Fr. • G Powder Springs, Ga. (McEachern HS)



HIGH SCHOOL AND PERSONAL: Consensus 5-star and top-20 prospect ... highest rated signee in program history, according to 247Sports ... ranked as the 19th player in the country by 247Sports and ESPN and 20th by Rivals ... tabbed as the No. 2 player in the state of Georgia by 247Sports and ESPN ... labeled as the No. 3 point guard nationally by 247Sports and the No. 5 floor general in the country by Rivals and ESPN ... became the third McDonald's All-American signee in program history, joining Frank Ford (1983) and Korvotney Barber (2005) ... tabbed a Sports Illustrated First Team All-American following his senior season ... also was a Third Team Naismith All-American ... played at McEachern High School ... averaged 30.6 points, 7.8 assists and 3.6 steals per game as a senior ... became McEachern High School's all-time leader scorer, eclipsing 2,000 career points on senior night ... guided team to second straight state Final Four ... voted First Team All-Metro ... as a junior, averaged 28.6 points, 8.7 assists, 6.0 rebounds and 4.1 steals per game ... named the 2018-19 USA Today National Player of the Year after leading McEachern to a 32-0 record and a state title his junior year ... was also named MaxPreps Basketball Player of the Year and Georgia Gatorade Player of the Year ... took part in the 2019 USA Basketball Men's Junior National Team July minicamp ... on the AAU circuit, played for Athletes of Tomorrow ... named the Offensive Player of the Year in the Nike EYBL ... averaged 25.3 points, 8.6 assists and 4.9 rebounds per game in Nike EYBL.

CAREER HIGHS	
Points	_
Rebounds	_
Field Goals	_
Field Goals Att	_
3-Pt. Field Goals	_
3-Pt. Field Goals Att.	_
Free Throws	_
Free Throws Att	_
Assists	_
Blocks_	_
Steals	_
Minutes	_

		202	0-21	COO	PER G	AME-	BY-0	GA	ME		
Орр.	Start	Min.	FG-A	3FG-A	\FT-A	O-D-T	PF	Α	TO	BLK ST	L PTS
Saint Joe	's -	-dnp-									
Gonzaga	-	-dnp-									
UCF		-dnp-									
S. Alabam	na										
Memphis	;										
Texas So.											
Troy											
App. State	е										
Arkansas											
Texas A&I	М										
Ole Miss											
Alabama											
Georgia											
Kentucky											
Arkansas											
S. Carolin	ia										
Missouri											
Baylor											
Georgia											
Ole Miss											
Vanderbi											
Kentucky											
Miss. Stat	:e										
LSU											
Florida											
Tennesse	е										
Alabama											


COOPER'S MISCELLANEOUS S	TATS	
	2020-21	Career
Games with 10+ Pts	0	0
Games with 20+ Pts	0	0
Games 5+3s	0	0
Games with 5+ Reb	0	0
Games with 10+ Reb	0	0
Games with 5+ Ast	0	0
Games with 10+ Ast	0	0
Games with 5+ Blk	0	0
Games with 5+ Stl	0	0
Double-Doubles	0	0

COOPER'S CAREER STATISTICS

Year	GP-GS	Min-Avg	FG-FGA	Pct	3FG-A	Pct	FI-FIA	Pct Off-	-Def-TotAvg	PF-FO	Ast	10	BIK	Sti	Pts	Avg
2020-2	1 -	-	-	-	-	-	-	-	-	-	-	-	-	-	-	-
TOTAL	-	-	-	-	-	-	-	-	-	-	-	-	-	-	-	_

JAVON FRANKLIN 6-7 • 220 Jr. • F Little Rock, Ark.

(Holmes CC)



2019-20 (Sophomore): Averaged 0.2 rebounds and 0.2 assists in 1.2 minutes per game ... appeared in five games off the bench ... first action in an Auburn uniform came against CSUN (Nov. 15) ... pulled down a rebound vs. Georgia (Jan. 11).

BEFORE AUBURN: Played one season at Holmes CC (Miss.) ... averaged 10.8 points and 8.2 rebounds as a freshman ... suffered season-ending leg injury one game into his sophomore season ... finished 19th in the country with a 63.2 field goal percentage in 2017-18 ... was 15th in the NJCAA with 72 blocks ... reached double figures in scoring 16 times and nine times in rebounds, while totaling seven double-doubles.

HIGH SCHOOL AND PERSONAL DATA: Labeled as a three-star by both Rivals and 247Sports ... chosen as the No. 23 JUCO player in the country by 247Sports ... also the No. 1 JUCO player from Arkansas ... attended Parkview Magnet High School where he averaged 16.0 points, 8.7 rebounds, 2.1 blocks, 1.9 assists and 1.8 steals as a senior in 2016-17 ... led team to 28-6 record and was named the 2017 Full Court Award Player of the Year ... tabbed the 6A McDonald's Arkansas Player of the Year and the state championship MVP ... son of Gavonna Washington ... enrolled in the College of Liberal Arts.

	CAREER HIGHS
Points	2 vs. Gonzaga (11/27/20)
Rebounds	1 (3x) last at UCF (11/30/20)
Field Goals	1 vs. Gonzaga (11/27/20)
Field Goals Att	1 vs. Gonzaga (11/27/20)
3-Pt. Field Goals	
3-Pt. Field Goals Att	<u> </u>
Free Throws	<u> </u>
Free Throws Att.	<u> </u>
Assists	1 vs. Georgia (1/11/20)
Blocks	1 vs. Gonzaga (11/27/20)
Steals	1 at UCF (11/30/20)
Minutes	9 vs. Gonzaga (11/27/20)

2020-21 FRANKLIN GAME-BY-GAME

		202	- •	- 2 1 1	IVAINI	ZEILZ :	OAITE	ъ.	U,	41.11			
Орр.	Star	t Mi	n. I	-G-A	3FG-A	FT-A	O-D-T	PF	Α	TO	BLK	STL F	PTS
Saint Jo	oe's	-dnp)-										
Gonzag	ga		9	1-1	0-0	0-0	0-1-1	0	0	1	1	0	2
UCF			5	0-0	0-0	0-0	0-1-1	0	0	0	0	1	0
S. Alaba	ama												
Memph													
Texas S	0.												
Troy													
App. St	ate												
Arkans													
Texas A													
Ole Mis													
Alabam													
Georgia													
Kentuc	•												
Arkans													
S. Caro													
Missou	ri												
Baylor													
Georgia													
Ole Mis													
Vander													
Kentuc	-												
Miss. St	ate												
LSU													
Florida													
Tennes:													
Alabam	na												

FRANKLIN'S MISCELL	ANEOUS S	TATS	
	2019-20	2020-21	Career
Games with 10+ Pts	0	0	0
Games with 20+ Pts	0	0	0
Games 5+3s	0	0	0
Games with 5+ Reb	0	0	0
Games with 10+ Reb	0	0	0
Games with 5+ Ast	0	0	0
Games with 10+ Ast	0	0	0
Games with 5+ Blk	0	0	0
Games with 5+ Stl	0	0	0
Double-Doubles	0	0	0

FRANKLIN'S CAREER STATISTICS

Year	GP-GS	Min-Avg	FG-FGA	Pct	3FG-A	Pct	FT-FTA	Pct	Off-Def-TotAvg	PF-FO	Ast	TO	Blk	Stl	Pts	Avg
2019-	20 5-0	5-1.0	0-0	.000	0-0	.000	0-0	.000	0-1-10.2	0-0	1	1	0	0	0	0.0
2020-	-21 2-0	13-6.5	1-1	1.000	0-0	.000	0-0	.000	0-2-21.0	0-0	0	1	1	1	2	1.0
TOTAI	_ 7-0	18-2.6	1-1	1.000	0-0	.000	0-0	.000	0-3-30.4	0-0	1	2	1	1	2	0.3

CHRIS MOORE 6-6 • 240 Fr. • F West Memphis, Ark. (West Memphis HS)



HIGH SCHOOL AND PERSONAL: Labeled as a four-star prospect by Rivals and a three-star prospect by 247Sports and ESPN ... ranked as the 103rd player in the country by Rivals and 122nd by 247Sports ... tabbed as the No. 3 player out of the state of Arkansas by 247Sports and No. 5 by ESPN \dots named the Arkansas Player of the Year following senior season ... played at West $Memphis\, High\, School\, ...\, voted\, all\text{--state}\, four\, times, including\, a\, first\, team\, nod\,$ in his final campaign ... became the school's all-time leader in points and rebounds ... is the only player in school history to play four seasons on the varsity squad ... guided West Memphis to the Arkansas state championship game, averaging 18.7 points and 16.3 rebounds per game during the playoffs ... guided team to the No. 1 overall rank in Arkansas ... is a four-time all-conference player ... named the 5A East Player of the Year following junior season in which he averaged 17.2 points, 13 rebounds, 4.9 assists and 1.5 blocks per game while shooting 63 percent ... played for Woodz Elite in the Nike EYBL ... averaged 17.7 points, 6.1 rebounds, 1.3 assists and 1.1 blocks per game on the AAU circuit ... led team to No. 1 national ranking as a sophomore.

	CAREER HIGHS
Points	7 vs. Saint Joseph's (11/26/20)
Rebounds	4 vs. Gonzaga (11/27/20)
Field Goals	2 vs. Saint Joseph's (11/26/20)
Field Goals Att.	2 (2x) last vs. Gonzaga (11/27/20)
3-Pt. Field Goals	
3-Pt. Field Goals Att.	1 at UCF (11/30/20)
Free Throws	3 vs. Saint Joseph's (11/26/20)
Free Throws Att.	3 vs. Saint Joseph's (11/26/20)
Assists	2 vs. Saint Joseph's (11/26/20)
Blocks	
Steals	1 at UCF (11/30/20)
Minutes	14 vs. Gonzaga (11/27/20)

2020-21 MOORE GAME-BY-GAME


			<u> </u>	100	<u>, </u>	Aller	, ı	24.1				
Орр.	Start	Min. F	FG-A3	FG-A	FT-A	O-D-T	PF	Α	TO	BLK S	STL F	PTS
Saint J	oe's	13	2-2	0-0	3-3	2-0-2	1	2	1	0	0	7
Gonza	ga	14	0-2	0-0	1-2	2-2-4	2	0	2	0	0	1
UCF		4	0-1	0-1	0-0	0-0-0	0	0	0	0	1	0
S. Alab	ama											
Memp	his											
Texas S	õo.											
Troy												
App. S	tate											
Arkans	as											
Texas A												
Ole Mi	SS											
Alabar												
Georg												
Kentud	cky											
Arkans												
S. Card												
Missou	ıri											
Baylor												
Georg												
Ole Mi												
Vande												
Kentud												
Miss. S	tate											
LSU												
Florida	ì											
Tennes												
Alabar	na											

MOORE'S MISCELLANEOUS	STATS	
	2020-21	Career
Games with 10+ Pts	0	0
Games with 20+ Pts	0	0
Games 5+3s	0	0
Games with 5+ Reb	0	0
Games with 10+ Reb	0	0
Games with 5+ Ast	0	0
Games with 10+ Ast	0	0
Games with 5+ Blk	0	0
Games with 5+ Stl	0	0
Double-Doubles	0	0

MOORE'S CAREER STATISTICS

Year	GP-GS	Min-Avg	FG-FGA	Pct	3FG-A	Pct	FT-FTA	Pct	Off-Def-TotAvg	PF-FO	Ast	TO	Blk	Stl	Pts	Avg
2020-2	1 3-0	29-9.7	2-5	.400	0-1	.000	4-5	.800	4-2-62.0	3-0	2	3	0	1	8	2.7
TOTAL	3-0	29-9.7	2-5	.400	0-1	.000	4-5	.800	4-2-62.0	3-0	2	3	0	1	8	2.7

JT THOR 6-10 • 205 Fr. • F Anchorage, Alaska (Norcross HS)



HIGH SCHOOL AND PERSONAL: Consensus four-star prospect ... ranked as the No. 45 player in the country by ESPN, No. 51 overall by 247Sports and No. 56 nationally by Rivals ... tabbed as the third-best player in the state of Georgia by ESPN and No. 4 by 247Sports ... labeled as the No. 8 power forward by 247Sports and ESPN and the No. 10 power forward by Rivals ... earned all-state honors from the Georgia Athletic Coaches Association and all-county honors from the Daily Post and the Gwinnett Tipoff Club ... played for Norcross High School and averaged a team-best 14.9 points per game to go along with 6.6 rebounds per contest ... was born in Nebraska, grew up in Alaska and played two seasons at Huntington Prep (W.Va.) before transferring to Norcross for final high school season ... averaged 8.6 points, 6.4 rebounds and 1.7 blocks between the Nike and adidas circuits ... didn't start playing basketball until the seventh grade.

	CAREER HIGHS
Points	11 vs. Gonzaga (11/27/20)
Rebounds	3 vs. Gonzaga (11/27/20)
Field Goals	2 (2x) last at UCF (11/30/20)
Field Goals Att.	6 (2x) last at UCF (11/30/20)
3-Pt. Field Goals	1 vs. Saint Joseph's (11/26/20)
3-Pt. Field Goals Att.	4 (2x) last at UCF (11/30/20)
Free Throws	7 vs. Gonzaga (11/27/20)
Free Throws Att	7 vs. Gonzaga (11/27/20)
Assists	2 vs. Gonzaga (11/27/20)
Blocks	
Steals	1 vs. Gonzaga (11/27/20)
Minutes	17 at UCF (11/30/20)

		204	20-21	THO	K GA	WF-RI	7-G/	AΜ	E			
Opp. Sta	art	Min. F	-G-A3	FG-A	FT-A	O-D-T	PF	Α	TO	BLK :	STL F	PTS
Saint Joe's	*	16	2-6	1-4	2-4	1-0-1	5	0	3	0	0	7
Gonzaga	*	16	2-4	0-2	7-7	1-2-3	3	2	3	0	1	11
UCF	*	17	1-6	0-4	1-2	1-0-1	3	1	4	0	0	3
S. Alabama												
Memphis												
Texas So.												
Troy												
App. State												
Arkansas												
Texas A&M												
Ole Miss												
Alabama												
Georgia												
Kentucky												
Arkansas												
S. Carolina												
Missouri												
Baylor												
Georgia												
Ole Miss												
Vanderbilt												
Kentucky												
Miss. State												
LSU												
Florida												
Tennessee												
Alabama												

THOR'S MISCELLANEOUS ST.	ATS	
	2020-21	Career
Games with 10+ Pts	1	11
Games with 20+ Pts	0	0
Games 5+3s	0	0
Games with 5+ Reb	0	0
Games with 10+ Reb	0	0
Games with 5+ Ast	0	0
Games with 10+ Ast	0	0
Games with 5+ Blk	0	0
Games with 5+ Stl	0	0
Double-Doubles	0	0

THOR'S CAREER STATISTICS

Year	GP-GS	Min-Avg	FG-FGA	Pct	3FG-A	Pct	FT-FTA	Pct	Off-Def-TotAvg	PF-FO	Ast	TO	Blk	Stl	Pts	Avg
2020-2	21 3-3	48-16.0	5-16	.313	1-10	.100	10-13	.769	3-2-51.7	11-1	3	10	0	1	21	7.0
TOTAL	3-3	48-16.0	5-16	.313	1-10	.100	10-13	.769	3-2-51.7	11-1	3	10	0	1	21	7.0

BABATUNDE AKINGBOLA

6-10 • 245 So. • C Ogun, Nigeria (McEachern HS)



2019-20 (Freshman): Averaged 0.2 points, 0.3 rebounds and 0.4 blocks in 2.3 minutes per game ... appeared in 13 games off the bench, including five in SEC play ... blocked a pair of shots in the first minute his career minute at South Alabama (Nov. 12) ... pulled down a pair of rebounds in five minutes of action vs. New Mexico (Nov. 25) ... scored his first career points with a dunk against Lipscomb (Dec. 29) ... saw a career-high six minutes in regular-season finale at Tennessee (March 7) and blocked a shot.

HIGH SCHOOL AND PERSONAL DATA: Labeled as a four-star prospect by Rivals and a three-star by 247Sports and ESPN ... tabbed as the No. 15 player in Georgia by 247Sports and ESPN ... played at McEachern High School ... was a two-time all-state selection ... team made the Final Four ... averaged 6.0 points, 6.1 rebounds, 3.0 blocks and 1.1 assists per game ... competed with Athletes of Tomorrow on the Nike EYBL circuit ... had 70 rebounds to go along with 27 blocks and shot 56 percent from the floor in 10 games for AOT during Nike 17U circuit ... led team to third-place finish at the 45th annual City of Palms Classic ... son of Akintayo and Temitayo Akingbola ... has four sisters: Yinka, Laide, Kemi and Lola ... goes by the nickname "Stretch" ... enrolled in the Harbert College of Business.

	CAREER HIGHS
Points	7 vs. Saint Joseph's (11/26/20)
Rebounds	8 vs. Saint Joseph's (11/26/20)
Field Goals	2 (2x) last vs. Saint Joseph's (11/26/20)
Field Goals Att	4 at ÚCF (11/30/20)
3-Pt. Field Goals	1 vs. Saint Joseph's (11/26/20)
3-Pt. Field Goals Att	1 (2x) last vs. Gonzaga (11/27/20)
Free Throws	2 (2x) last at UCF (11/30/20)
Free Throws Att	5 vs. Saint Joseph's (11/26/20
Assists	1 vs. Saint Joseph's (11/26/20)
Blocks	3 vs. Saint Joseph's (11/26/20)
Steals	2 vs. Saint Joseph's (11/26/20
Minutes	26 vs. Saint Joseph's (11/26/20)

2020-21 AKINGROLA GAME-RY-GAME

		020-	ZIAN	INGD	OLA	GAME	-D	-6	AM	-		
Орр.	Start	Min. F	FG-A 3	FG-A	FT-A	O-D-T	PF	Α	TO	BLK S	STL F	PTS
Saint Jo	e's	26	2-3	1-1	2-5	5-3-8	4	1	1	3	2	7
Gonzag	а	19	2-3	0-1	0-1	2-2-4	2	0	2	1	0	4
UCF		21	1-4	0-0	2-3	4-1-5	2	0	2	1	0	4
S. Alaba	ma											
Memph	is											
Texas So	o.											
Troy												
App. Sta	ate											
Arkansa	ıs											
Texas A	&M											
Ole Miss	S											
Alabam	а											
Georgia	ı											
Kentuck	с у											
Arkansa	ıs											
S. Caroli	ina											
Missour	i											
Baylor												
Georgia	1											
Ole Miss	S											
Vanderk	oilt											
Kentuck	с у											
Miss. Sta	ate											
LSU												
Florida												
Tenness	ee											
Alabam	а											

AKINGBOLA'S MISCELLANEOUS STATS											
	2019-20	2020-21	Career								
Games with 10+ Pts	0	0	0								
Games with 20+ Pts	0	0	0								
Games 5+3s	0	0	0								
Games with 5+ Reb	0	1	1								
Games with 10+ Reb	0	0	0								
Games with 5+ Ast	0	0	0								
Games with 10+ Ast	0	0	0								
Games with 5+ Blk	0	0	0								
Games with 5+ Stl	0	0	0								
Double-Doubles	0	0	0								

AKINGBOLA'S CAREER STATISTICS

Year	GP-GS	Min-Avg	FG-FGA	Pct	3FG-A	Pct	FT-FTA	Pct	Off-Def-TotAvg	PF-FO	Ast	TO	Blk	Stl	Pts	Avg
2019-20	0 13-0	30-2.3	1-4	.250	0-1	.000	0-0	.000	1-3-40.3	7-0	2	3	5	0	2	0.2
2020-2	1 3-0	64-21.3	5-10	.500	1-2	.500	4-9	.444	11-6-175.7	7-0	2	3	5	2	15	5.0
TOTAL	16-0	94-5.9	6-14	.429	1-3	.333	4-9	.444	12-9-211.3	14-0	4	6	10	2	17	1.1

ALLEN FLANIGAN

6-6 • 215 So. • G Little Rock, Ark. (Parkview Magnet HS)



2019-20 (Freshman): Averaged 3.2 points, 2.7 rebounds, 0.4 assists and 0.3 steals in 13.7 minutes per game ... appeared in all 31 games ... earned first career start at Missouri (Feb. 15) ... third-best rebounding guard on the team at 2.7 boards per contest ... pulled down at least four rebounds 10 times, including seven times in SEC play ... was a perfect 4-for-4 and scored eight points in 12 minutes vs. Furman (Dec. 5) ... recorded career-highs in points (12) and rebounds (6) against Georgia (Jan. 11) ... matched career high with six boards in home win vs. Alabama (Feb. 12) ... followed up with six rebounds and hit season-best five free throws at Missouri (Feb. 15) ... posted nine points and five rebounds in 22 minutes at Tennessee (March 7).

HIGH SCHOOL AND PERSONAL DATA: Labeled as a four-star by ESPN and a three-star by Rivals and 247Sports ... selected as the No. 1 player in Arkansas by ESPN and No. 3 by 247Sports ... attended Parkview Magnet High School where he played for his grandfather and local legend Alfred Flanigan ... won two state championships ... named the 5A Gatorade Arkansas Player of the Year ... also chosen as the district's top athlete ... played for the Joe Johnson Hawks in the adidas Gauntlet circuit, averaging 8.4 points, 3.6 rebounds and 1.2 assists per game ... led Hawks to 21-5 record and age division title in the Real Deal in the Rock ... son of Wes and Katrina Flanigan ... has two siblings: Collin and Mike ... father, Wes, was a four-year starter at point guard at Auburn from 1993-97 and is in the top 25 in program history with 1,228 career points ... father, Wes, was also an All-SEC selection in 1996 and is currently an assistant coach at Auburn ... enrolled in the College of Education.

	CAREER HIGHS
Points	20 vs. Gonzaga (11/27/20)
Rebounds	7 at UCF (11/30/20)
Field Goals	7 vs. Gonzaga (11/27/20)
Field Goals Att	11 vs. Gonzaga (11/27/20)
3-Pt. Field Goals	4 vs. Gonzaga (11/27/20)
3-Pt. Field Goals Att	7 vs. Gonzaga (11/27/20)
Free Throws	6 vs. Saint Joseph's (11/26/20)
Free Throws Att	7 vs. Saint Joseph's (11/26/30)
Assists	3 at UCF (11/30/20)
Blocks	1 (4x) last vs. Texas A&M (3/4/20)
Steals	2 vs. Georgia (1/11/20)
Minutes	35 vs. Saint Joseph's (11/26/20)

	2	2020	-21 F	LANIG	AN (GAME-	BY-	-G/	AME			
Opp. St	art	Min.	FG-A	3FG-A	FT-A	O-D-T	ΡF	Α	TO	BLK	STL	PTS
Saint Joe's	*	35	3-8	0-2	6-7	3-2-5	4	2	1	0	0	12
Gonzaga	*	30	7-11	4-7	2-3	1-4-5	0	1	1	0	1	20
UCF	*	31	1-6	1-5	0-1	1-6-7	2	3	3	0	1	3
S. Alabama	3											
Memphis												
Texas So.												
Troy												
App. State												
Arkansas												
Texas A&M	1											
Ole Miss												
Alabama												
Georgia												
Kentucky												
Arkansas												
S. Carolina												
Missouri												
Baylor												
Georgia												
Ole Miss												
Vanderbilt												
Kentucky												
Miss. State												
LSU												
Florida												
Tennessee												
Alabama												

FLANIGAN'S MISCELLA	ANEOUS S	TATS	
	2019-20	2020-21	Career
Games with 10+ Pts	1	1	2
Games with 20+ Pts	0	1	1
Games 5+3s	0	0	0
Games with 5+ Reb	6	3	9
Games with 10+ Reb	0	0	0
Games with 5+ Ast	0	0	0
Games with 10+ Ast	0	0	0
Games with 5+ Blk	0	0	0
Games with 5+ Stl	0	0	0
Double-Doubles	0	0	0

FLANIGAN'S CAREER STATISTICS

Year	GP-GS	Min-Avg	FG-FGA	Pct	3FG-A	Pct	FT-FTA	Pct	Off-Def-TotAvg	PF-FO	Ast	TO	Blk	Stl	Pts	Avg
2019-2	0 31-3	429-13.8	39-99	.394	5-35	.143	17-37	.459	24-59-832.7	52-0	11	25	4	8	100	3.2
2020-2	21 3-3	94-31.3	11-25	.440	5-14	.357	8-11	.727	5-12-175.7	6-0	6	5	0	2	35	11.7
TOTAL	34-6	523-15.4	50-124	.403	10-49	.204	25-48	.521	29-71-1002.9	58-0	17	30	4	10	135	4.0

JAYLIN WILLIAMS 6-8 • 230 So. • F Nahunta, Ga.

(Brantley County HS)



2019-20 (Freshman): Averaged 2.4 points, 1.8 rebounds, 0.4 assists, 0.4 blocks and 0.4 assists in 7.1 minutes per game ... appeared in 14 games off the bench, including eight in SEC play ... was top contributor off the bench in the final five games of the season, averaging 4.2 points and three rebounds per game while shooting at 53 percent clip in 13 minutes per contest ... recorded first career block in first career game vs. Colgate (Nov. 18) ... made career-long outing with 16 minutes and pulled down six rebounds to go along with two steals and an assist at Georgia (Feb. 19) ... scored career-high eight points and added three steals vs. Tennessee (Feb. 22) ... knocked down first career 3-pointer at Kentucky (Feb. 29).

HIGH SCHOOL AND PERSONAL DATA: Labeled as a four-star by both Rivals and 247Sports ... tabbed as the No. 109 prospect nationally by Rivals and No. 120 by 247Sports ... selected as the No. 4 player in the state of Georgia by 247Sports ... played for Brantley County High School where he was a First Team All-State selection as a junior and a senior ... averaged 25 points and 14 rebounds per game ... also played football as a wide receiver ... played for Game Elite on the adidas circuit, averaging 11.9 points, 4.9 rebounds and 1.9 assists while shooting 63 percent from the floor ... produced stat lines of 31 points, 14 assists and 11 rebounds, as well as 27 points, 13 rebounds and four blocks for Game Elite ... son of Shantel Williams ... is an only child ... enrolled in the College of Education.

	CAREER HIGHS
Points	18 vs. Saint Joseph's (11/26/20)
Rebounds	11 vs. Saint Joseph's (11/26/20)
Field Goals	8 vs. Saint Joseph's (11/26/20)
Field Goals Att	13 vs. Saint Joseph's (11/26/20)
3-Pt. Field Goals	1 (2x) last vs. Saint Joseph's (11/26/20)
3-Pt. Field Goals Att	3 (2x) last vs. Saint Joseph's (11/26/20)
Free Throws	3 vs. Colgate (11/18/19)
Free Throws Att	3 vs. Colgate (11/18/19)
Assists	3 vs. Saint Joseph's (11/26/20)
Blocks	2 (3x) last at UCF (11/30/20)
Steals	3 vs. Tennessee (2/22/20)
Minutes	37 vs. Saint Joseph's (11/26/20)

2020-21 WILLIAMS GAME-BY-GAME

Орр.	Start	Min.	FG-A	3FG-A	FT-A	O-D-T	PF	Α	TO	BLK :	STL F	PTS
Saint Joe	's *	37	8-13	1-3	1-3	3-8-11	1	3	5	1	2	18
Gonzaga	*	21	0-3	0-1	0-0	1-1-2	4	0	1	2	1	0
UCF	*	24	3-5	0-1	2-4	2-6-8	2	2	1	2	1	8
S. Alabam	na											
Memphis												
Texas So.												
Troy												
App. State	е											
Arkansas												
Texas A&I	М											
Ole Miss												
Alabama												
Georgia												
Kentucky	1											
Arkansas												
S. Carolin	a											
Missouri												
Baylor												
Georgia												
Ole Miss												
Vanderbi	lt											
Kentucky	1											
Miss. Stat	e											
LSU												
Florida												
Tennesse	е											
Alabama												

WILLIAMS' MISCELI	ANEOUS ST	ATS	
	2019-20	2020-21	Career
Games with 10+ Pts	0	1	1
Games with 20+ Pts	0	0	0
Games 5+3s	0	0	0
Games with 5+ Reb	2	2	4
Games with 10+ Reb	0	1	1
Games with 5+ Ast	0	0	0
Games with 10+ Ast	0	0	0
Games with 5+ Blk	0	0	0
Games with 5+ Stl	0	0	0
Double-Doubles	0	1	1

WILLIAMS' CAREER STATISTICS

Year	GP-GS	Min-Avg	FG-FGA	Pct	3FG-A	Pct	FT-FTA	Pct	Off-Def-TotAvg	PF-FO	Ast	TO	Blk	Stl	Pts	Avg
2019-20	14-0	100-7.1	15-28	.536	1-9	.111	3-3	1.000	8-17-251.8	12-0	6	6	5	6	34	2.4
2020-2	1 3-3	80-26.7	11-21	.524	1-5	.200	3-7	.429	6-15-217.0	7-0	5	7	5	4	26	8.7
TOTAL	17-3	180-10.6	26-49	.531	2-14	.143	6-10	.600	14-32-462.7	19-0	11	13	10	10	60	3.5

JUSTIN POWELL 6-6 • 205 Fr. • G Prospect, Ky. (North Oldham HS)



HIGH SCHOOL AND PERSONAL: Labeled as a four-star prospect by ESPN and a three-star prospect by 247Sports and Rivals ... tabbed as the No. 76 player in the country by ESPN and No. 151 by 247Sports ... selected as the top player from the state of Kentucky by ESPN and the second ranked by 247Sports ... tabbed all-state and all-league as a senior after averaging 24.7 points and 8.7 rebounds per game ... also shot 59 percent from the floor ... was named MVP of King of Bluegrass Holiday Classic ... played two years at Trinity High School in Louisville before transferring to Montverde Academy in Florida ... played with Indy Heat in the Nike EYBL circuit ... averaged 13.2 points and shot 50 percent from the floor including 55 percent from 3 ... also averaged 2.8 rebounds and 2.6 assists.

CAR	EER HIGHS
Points	17 vs. Saint Joseph's (11/26/20)
Rebounds	7 (2x) last at UCF (11/30/20)
Field Goals	4 vs. Saint Joseph's (11/26/20)
Field Goals Att	11 at UCF (11/30/20)
3-Pt. Field Goals	3 vs. Saint Joseph's (11/26/20)
3-Pt. Field Goals Att	7 at UCF (11/30/20)
Free Throws	6 vs. Saint Joseph's (11/26/20)
Free Throws Att	6 vs. Saint Joseph's (11/26/20)
Assists	3 (2x) last at UCF (11/30/20)
Blocks	
Steals	2 at UCF (11/30/20)
Minutes	28 vs. Saint Joseph's (11/26/20)

						AME-I		GΑ	ME			
Орр.	Start	Min.	FG-A	3FG-A	FT-A	O-D-T	PF	Α	TO	BLK	STL F	PTS_
Saint Jo	oe's	28	4-10	3-5	6-6	1-6-7	1	0	0	0	0	17
Gonzag	ga	22	3-8	1-3	0-0	1-5-6	0	3	2	0	1	7
UCF		24	3-11	1-7	1-4	0-7-7	4	3	3	0	2	8
S. Alaba	ama											
Mempl	nis											
Texas S	0.											
Troy												
App. St	ate											
Arkans	as											
Texas A	.&M											
Ole Mis	SS											
Alaban	na											
Georgi	а											
Kentuc	:ky											
Arkans												
S. Caro	lina											
Missou	ri											
Baylor												
Georgi												
Ole Mis												
Vander												
Kentuc												
Miss. St	tate											
LSU												
Florida												
Tennes												
Alaban	na											

POWELL'S MISCELLANEOUS S	TATS	
	2020-21	Career
Games with 10+ Pts	1	1
Games with 20+ Pts	0	0
Games 5+3s	0	0
Games with 5+ Reb	3	3
Games with 10+ Reb	0	0
Games with 5+ Ast	0	0
Games with 10+ Ast	0	0
Games with 5+ Blk	0	0
Games with 5+ Stl	0	0
Double-Doubles	0	0

POWELL'S CAREER STATISTICS

Year	GP-GS	Min-Avg	FG-FGA	Pct	3FG-A	Pct	FT-FTA	Pct	Off-Def-TotAvg	PF-FO	Ast	TO	Blk	Stl	Pts	Avg
2020-2	1 3-0	73-24.3	10-29	.345	5-15	.333	7-10	.700	2-18-206.7	5-0	6	5	0	3	32	10.7
TOTAL	3-0	73-24.3	10-29	.345	5-15	.333	7-10	.700	2-18-206.7	5-0	6	5	0	3	32	10.7

DEVAN CAMBRIDGE

6-6 • 215 So. • G Nashville, Tenn. (Hillcrest Prep)



2019-20 (Freshman): Averaged 4.2 points, 2.3 rebounds, 0.4 blocks and 0.4 steals in 13.2 minutes per game ... played in all 31 games off the bench ... led team in blocks and steals three times and scoring once ... played 10-plus minutes 17 times ... was team's second-best three-point shooter at 37 percent (27-of-73) ... scored career-high 26 points on 10-of-14 shooting vs. South Carolina (Jan. 22) ... 26 points were the most points scored by an Auburn freshman since Danjel Purifoy scored 27 points in back-to-back games in 2016 ... knocked down career-high seven 3-pointers en route to 21 points against LSU (Feb. 8) ... scored four or more points in 12 games and had at least eight points in four of his last eight games ... pulled down four or more rebounds in seven games with five heading into SEC play ... racked up a block or a steal 15 times ... named to AD Honor Roll after maintaining a 3.5 or higher combined GPA for the previous spring and fall semesters.

HIGH SCHOOL AND PERSONAL DATA: Labeled as a three-star by both Rivals and 247Sports ... tabbed as the No. 8 player in the state of Arizona by 247Sports ... averaged 13 points, 6.5 rebounds, 2.3 blocks and 1.7 steals in 22 games during senior season for Hillcrest Prep in Phoenix, Ariz ... Shot 49 percent from the field, including 38 percent from three ... played on the Nike EYBL circuit with Athletes of Tomorrow, averaging 15.1 points, 5.1 rebounds, 1.3 assists and 1.3 blocks per game in 13 games ... son of Desmond Cambridge and Teon Cotton ... has six siblings: Desmond Jr., Jalon, Jaloni, Jasiah, Jordyn and Kennedy ... father, Desmond Sr., was an all-conference player at Alabama A&M where he set the NCAA record for steals in a season with 160 – a record that still stands after the 2018–19 season – while also averaging 20.7 points per game ... brother, Desmond Jr., is a junior on the basketball team at Nevada ... enrolled in the College of Education.

	CAREER HIGHS
Points	26 vs. South Carolina (1/22/20)
Rebounds	10 vs. Saint Joseph's (11/26/20)
Field Goals	10 vs. South Carolina (1/22/20)
Field Goals Att.	14 vs. South Carolina (1/22/20)
3-Pt. Field Goals	7 vs. LSU (2/8/20)
3-Pt. Field Goals Att.	10 vs. LSU (2/8/20)
Free Throws	4 vs. Saint Joseph's (11/26/20)
Free Throws Att.	8 vs. Saint Joseph's (11/26/20)
Assists	2 vs. Saint Joseph's (11/26/20)
Blocks	2 vs. Alabama (2/12/20)
Steals	3 vs. Gonzaga (11/27/20)
Minutes	30 (2x) last vs. Saint Joseph's (11/26/20)

	2	020-	21 CA	MBR	IDGE	GAME	E-B\	/-G	AM	E		
Орр.	Start	Min.	FG-A	3FG-A	FT-A	O-D-T	PF		TO	BLK	STL	PTS
Saint Jo	e's *	30	4-12	1-9	4-8	2-8-10	2	2	2	0	0	13
Gonzag	a *	21	2-8	2-5	0-0	0-1-1	1	1	3	0	3	6
UCF	*	18	2-9	0-3	0-2	2-2-4	0	1	2	0	0	4
S. Alaba	ma											
Memph												
Texas Sc).											
Troy												
App. Sta												
Arkansa												
Texas A												
Ole Miss	-											
Alabam												
Georgia												
Kentuck												
Arkansa	-											
S. Caroli												
Missour	i											
Baylor												
Georgia												
Ole Miss												
Vanderk												
Kentuck												
Miss. Sta	ate											
LSU												
Florida												
Tenness	ee											

CAMBRIDGE'S MISCELI	ANEOUS	STATS	
	2019-20	2020-21	Career
Games with 10+ Pts	4	1	5
Games with 20+ Pts	2	0	2
Games 5+3s	1	0	1
Games with 5+ Reb	3	1	4
Games with 10+ Reb	0	1	1
Games with 5+ Ast	0	0	0
Games with 10+ Ast	0	0	0
Games with 5+ Blk	0	0	0
Games with 5+ Stl	0	0	0
Double-Doubles	0	1	1


CAMBRIDGE'S CAREER STATISTICS

Alabama

Year	GP-GS	Min-Avg	FG-FGA	Pct	3FG-A	Pct	FT-FTA	Pct	Off-Def-TotAvg	PF-FO	Ast	TO	Blk	Stl	Pts	Avg
2019-20	31-0	408-13.2	49-115	.426	27-79	.342	5-18	.278	20-51-712.3	34-0	4	22	11	12	130	4.2
2020-21	3-3	67-22.3	8-29	.276	3-17	.176	4-10	.400	4-11-155.0	3-0	4	7	0	3	23	7.7
TOTAL	34-3	475-14.0	57-144	.396	30-96	.313	9-28	.321	24-62-862.5	37-0	8	29	11	15	153	4.5

DYLAN CARDWELL 6-11 • 250

Fr. • C Augusta, Ga. (McEachern HS)



HIGH SCHOOL AND PERSONAL: Tabbed as a 4-star prospect by Rivals and a 3-star prospect by 247Sports and ESPN ... ranked 125th overall in the 2020 class by Rivals and 151st by 247Sports ... chosen as a top-15 player in the state of Georgia by 247Sports (13) and ESPN (14) ... listed as the No. 15 center by Rivals and the No. 25 center by 247Sports ... tabbed as the 56th-best player in his region by ESPN ... played two seasons at Oak Hill Academy (Va.) before transferring back to McEachern High School (Ga.) for senior season ... averaged 3.8 points and 3.8 rebounds, while shooting 68 percent from the floor as a junior ... on the AAU circuit, played for Athletes of Tomorrow ... averaged 6.7 points, 8.7 rebounds and 2.2 blocks per game on the Nike EYBL circuit ... at the 2019 Peach Jam, averaged 5.2 points, seven rebounds and 2.5 blocks per contest ... is the nephew of Auburn football's associate head coach and defensive line coach Rodney Garner.

	CAREER HIGHS
Points	6 at UCF (11/30/20)
Rebounds	4 (2x) last vs. Gonzaga (11/27/20)
Field Goals	3 at UCF (11/30/20)
Field Goals Att.	4 at UCF (11/30/20)
3-Pt. Field Goals	
3-Pt. Field Goals Att.	-
Free Throws	-
Free Throws Att	-
Assists	3 vs. Saint Joseph's (11/26/20)
Blocks	2 (2x) last at UCF (11/30/20)
Steals	
Minutes	15 at UCF (11/30/20)

2020-21 CARDWELL GAME-RY-GAME

		020-	'21 CA	RDW	ELL	GAME	-bi	-G	AIME			
Орр.	Start	Min. I	-G-A3	FG-A	FT-A	O-D-T	PF	Α	TO E	3LK S	STL P	PTS
Saint Jo	oe's	11	0-0	0-0	0-0	3-1-4	3	3	3	1	0	0
Gonzag	ga	14	0-0	0-0	0-0	1-3-4	2	1	1	2	1	0
UCF		15	3-4	0-0	0-0	1-0-1	3	0	4	2	0	6
S. Alaba	ama											
Mempl	nis											
Texas S	0.											
Troy												
App. St	ate											
Arkans	as											
Texas A	.&M											
Ole Mis	SS											
Alaban	na											
Georgi	а											
Kentuc	ky											
Arkans												
S. Caro												
Missou	ri											
Baylor												
Georgi												
Ole Mis												
Vander												
Kentuc	,											
Miss. St	ate											
LSU												
Florida												
Tennes												
Alaban	na											

CARDWELL'S MISCELLANEOUS	S STATS	
	2020-21	Career
Games with 10+ Pts	0	0
Games with 20+ Pts	0	0
Games 5+3s	0	0
Games with 5+ Reb	0	0
Games with 10+ Reb	0	0
Games with 5+ Ast	0	0
Games with 10+ Ast	0	0
Games with 5+ Blk	0	0
Games with 5+ Stl	0	0
Double-Doubles	0	0

CARDWELL'S CAREER STATISTICS

Year	GP-GS	Min-Avg	FG-FGA	Pct	3FG-A	Pct	FT-FTA	Pct	Off-Def-TotAvg	PF-FO	Ast	TO	Blk	Stl	Pts	Avg
2020-2	1 3-0	40-13.3	3-4	.750	0-0	.000	0-0	.000	5-4-93.0	8-0	4	8	5	1	6	2.0
TOTAL	3-0	40-13.3	3-4	.750	0-0	.000	0-0	.000	5-4-93.0	8-0	4	8	5	1	6	2.0

SEASON STATS



2020-21 Auburn Men's Basketball Combined Team Statistics All games

Page 1/1 as of Dec 01, 2020

Game Records

Record	Overall	Home	Away	Neutral
ALL GAMES	1-2	0-0	0-1	1-1
CONFERENCE	0-0	0-0	0-0	0-0
NON-CONFERENCE	1-2	0-0	0-1	1-1

core	by	Periods	
Faam			

Team	1st	2nd	ОТ	тот
Auburn	100	106	12	218
Opponents	115	122	7	244

Team Box Score

ıca	realli box Score																					
Na	Player				Tota	al	3-Poi	int	F-Thi	ow		Reb	ound	S								
NO.	riayei	GP-GS	MIN	AVG	FG-FGA	FG%	3FG-FGA	3FG%	FT-FTA	FT%	OFF	DEF	TOT	AVG	PF	DQ	Α	то	BLK	STL	PTS	AVG
22	FLANIGAN, Allen	3-3	94:14	31.4	11-25	.440	5-14	.357	8-11	.727	5	12	17	5.7	6	0	6	5	0	2	35	11.7
1	JOHNSON, Jamal	3-0	64:24	21.5	11-32	.344	8-27	.296	3-5	.600	2	5	7	2.3	7	0	4	1	0	0	33	11.0
24	POWELL, Justin	3-0	72:34	24.2	10-29	.345	5-15	.333	7-10	.700	2	18	20	6.7	5	0	6	5	0	3	32	10.7
23	WILLIAMS, Jaylin	3-3	80:27	26.8	11-21	.524	1-5	.200	3-7	.429	6	15	21	7.0	7	0	5	7	5	4	26	8.7
35	CAMBRIDGE, Devan	3-3	67:48	22.6	8-29	.276	3-17	.176	4-10	.400	4	11	15	5.0	3	0	4	7	0	3	23	7.7
10	THOR, JT	3-3	47:41	15.9	5-16	.313	1-10	.100	10-13	.769	3	2	5	1.7	11	1	3	10	0	1	21	7.0
0	JONES, Tyrell	3-3	52:26	17.5	4-17	.235	3-10	.300	6-10	.600	0	5	5	1.7	5	0	4	6	1	4	17	5.7
13	AKINGBOLA, Babatunde	3-0	64:09	21.4	5-10	.500	1-2	.500	4-9	.444	11	6	17	5.7	7	0	2	3	5	2	15	5.0
5	MOORE, Chris	3-0	29:19	9.8	2-5	.400	0-1	.000	4-5	.800	4	2	6	2.0	3	0	2	3	0	1	8	2.7
44	CARDWELL, Dylan	3-0	38:45	12.9	3-4	.750	0-0	.000	0-0	.000	5	4	9	3.0	8	0	4	8	5	1	6	2.0
4	FRANKLIN, Javon	2-0	13:14	6.6	1-1	1.000	0-0	.000	0-0	.000	0	2	2	1.0	0	0	0	1	1	1	2	1.0
Tea	am										7	5	12					1				
Tot	tal	3	625		71-189	.376	27-101	.267	49-80	.613	49	87	136	45.3	62	1	40	57	17	22	218	72.7
Op	ponents	3	625		89-199	.447	25-85	.294	41-59	.695	35	88	123	41.0	69	4	50	46	8	22	244	81.3

Team Statistics

	AUB	OPI
Scoring	218	244
Points per game	72.7	81.3
Scoring margin	-8.7	
Field goals-att	71-189	89-199
Field goal pct	.376	.447
3 point fg-att	27-101	25-85
3-point FG pct	.267	.294
3-pt FG made per game	9.0	8.3
Free throws-att	49-80	41-59
Free throw pct	.613	.695
F-Throws made per game	16.3	13.7
Rebounds	136	123
Rebounds per game	45.3	41.0
Rebounding margin	+4.3	-
Assists	40	50
Assists per game	13.3	16.7
Turnovers	57	46
Turnovers per game	19.0	15.3
Turnover margin	-3.7	-
Assist/turnover ratio	0.7	1.1
Steals	22	22
Steals per game	7.3	7.3
Blocks	17	8
Blocks per game	5.7	2.7
Winning streak	0	
Home win streak	0	-
Attendance	0	1944
Home games-Avg/Game	0-0	1-1944
Neutral site-Avg/Game	-	2-243

Team Results

Date	Opponent	Score	Att.	
11/26/2020	vs Saint Joseph's	Wot	96-91	198
11/27/2020	vs Gonzaga	L	67-90	288
11/30/2020	at UCF	L	55-63	1944