



# 2018-19 AUBURN MEN'S BASKETBALL

## SCHEDULE/RESULTS

DATE	OPPONENT	TIME/RESULT
Nov. 6	South Alabama (SECN)	W, 101-58
Nov. 9	#25 Washington (SECN)	W, 88-66
Nov. 14	Mississippi College (SEC+)	W, 103-52
Nov. 19	! vs. Xavier (ESPN2)	W, 88-79 (OT)
Nov. 20	! vs. #1 Duke (ESPN)	L, 78-72
Nov. 21	! vs. Arizona (ESPN2)	W, 73-57
Nov. 28	Saint Peter's (SEC+)	W, 99-49
Dec. 4	UNC Asheville (SECN)	W, 67-41
Dec. 8	Dayton (SECN)	W, 82-72
Dec. 15	@ at UAB (CBSSN)	W, 75-71 (OT)
Dec. 19	at NC State (ESPN2)	L, 78-71
Dec. 22	Murray State (SECN)	W, 93-88
Dec. 29	North Florida (SEC+)	W, 95-49
Jan. 9	* at Ole Miss (ESPN2)	L, 82-67
Jan. 12	* Georgia (ESPN2)	W, 93-78
Jan. 16	* at Texas A&M (ESPNU)	W, 85-66
Jan. 19	* #12 Kentucky (ESPN)	L, 82-80
Jan. 22	* at South Carolina (SECN)	L, 80-77
Jan. 26	* at #22 Mississippi State (SECN)	L, 92-84
Jan. 30	* Missouri (SECN)	W, 92-58
Feb. 2	* Alabama (ESPN2)	W, 84-63
Feb. 5	* Florida (ESPNU)	W, 76-62
Feb. 9	* at #21 LSU (ESPN2)	L, 83-78
Feb. 13	* Ole Miss (SECN)	L, 60-55
Feb. 16	* at Vanderbilt (ESPNU)	W, 64-53
Feb. 20	* Arkansas (SECN)	W, 79-56
Feb. 23	* at #4 Kentucky (CBS)	L, 80-53
Feb. 27	* at Georgia (ESPNU)	W, 78-75
Mar. 2	* Mississippi State (ESPNU)	W, 80-75
Mar. 5	* at Alabama (ESPNU)	W, 66-60
Mar. 9	* #5 Tennessee (ESPN)	W, 84-80
Mar. 14	^ vs. Georgia/Missouri (SECN)	2:00 pm
Mar. 15	^ vs. South Carolina (ESPN)	2:00 pm
Mar. 16	* vs. TBD (ESPN)	12:00 pm
Mar. 17	* vs. TBD (ESPN)	12:00 pm

All times Central

\* - SEC contest

! - Maui Invitational (Maui, Hawaii)

@ - Mike Slive Invitational (Birmingham, Ala./Legacy Arena)

^ - SEC Tournament (Nashville, Tenn./Bridgestone Arena)



## SEC TOURNAMENT



### #22 Auburn Tigers (22-9, 11-7 SEC)

Head Coach: Bruce Pearl, 24th season (554-216), 5th season at AU (92-71)

- » Auburn, the five seed in this week's SEC Tournament, will play the winner of the matchup between 12th-seeded Missouri and No. 13 seed Georgia Thursday afternoon in the second round in Bridgestone Arena in Nashville, Tenn. The Tigers went 3-0 against their potential second round opponents this season, beating Georgia 93-78 on Jan. 12 in Auburn and 78-75 on Feb. 27 in Athens and winning its only meeting against Missouri 92-58 in Auburn on Jan. 30.
- » Auburn is 26-38 (.406) in the SEC Tournament since its renewal in 1979. Overall, the Tigers have a 30-55 (.353) mark in the tournament. Auburn has won one SEC Tournament title in program history as the eighth-seeded Tigers became the first team to win four games in four days to take home the championship in 1985. Additionally, Auburn finished as the runner-up twice (1984, 2000).
- » Guards Bryce Brown and Jared Harper were named to the All-SEC second team by the league's coaches. Harper was also honored with All-SEC second team recognition by the media.
- » Brown and Harper are the first backcourt in Auburn history to garner all-conference honors in back-to-back seasons. They are the fifth and sixth Tigers to be named All-SEC under head coach Bruce Pearl.
- » Chuma Okeke has scored in double figures in 15 of the last 16 games, during which he is averaging 13.8 points, 7.4 rebounds and 1.6 steals per game. Okeke has made a 3-pointer in 14 of the last 15 games, including 12 straight from Jan. 19-Feb. 27. In those 15 games, he is 25-of-58 (43.1 percent) from long range.
- » After picking up a win over Mississippi State, the Tigers have back-to-back 20-win seasons for just the fourth time in program history and the first time since 1998-99 and 1999-2000.
- » The lucky number for Auburn this year has been 80. When the Tigers put up 80 or more on the scoreboard, they are 14-2. Conversely, Auburn is 2-6 when allowing 80 or more points in a game this season.
- » Auburn is third overall in the SEC and tied for fourth in conference games averaging 14.7 assists per game games and 13.1 assists per game, respectively. The Tigers are 15-1 this season when they record at least 15 assists and 17-2 when they have more assists than turnovers.
- » Auburn committed only five turnovers in its victory over No. 5 Tennessee to end the regular season. It is the Tigers' sixth game of the season with under 10 turnovers, including four in the last seven games. The five turnovers against the Volunteers are the Tigers' fewest since they tied a program record with just three turnovers against Mississippi State on Feb. 4, 2012. For the season, Auburn is third in the SEC averaging 12.6 turnovers per game.
- » Auburn shot 237-of-321 (73.8 percent) from the charity stripe over the last 17 games of the regular season after going 188-of-282 (66.7 percent) in the first 14 games of the season. The Tigers have shot at least 75 percent from the line in 11 of their last 17 contests after doing so just three times in the first 14 games of the season. Auburn is 11-2 when it shoots more free throws than an opponent and 12-2 when it outscores an opponent from the line. The Tigers are 13-2 when an opponent attempts fewer than 20 free throws.
- » Auburn's senior class of Cole Blackstock, Bryce Brown, Malik Dunbar and Horace Spencer has combined for 76 wins, the sixth-most by any class in program history.
- » After being one of the youngest teams in the NCAA last year with one senior, Auburn boasts 13 upperclassmen and has 4,182 career points returning for the 2018-19 season - eighth-highest in the country.

## PROBABLE AUBURN STARTERS

Pos.	No.	Name	Ht.	Wt.	Cl.	Hometown (Last School)	PPG	RPG	APG	Blk	Stl	FG%	FT%
G	1	Jared Harper	5-11	175	Jr.	Mableton, Ga. (Pebblebrook HS)	15.2	2.6	5.9	0	35	.397	.820
G	2	Bryce Brown	6-3	198	Sr.	Stone Mountain, Ga. (Tucker HS)	15.7	2.0	1.8	2	32	.428	.813
F	5	Chuma Okeke	6-8	230	So.	Atlanta, Ga. (Westlake HS)	11.9	6.8	2.0	38	51	.502	.714
G	10	Samir Doughty	6-4	195	Jr.	Philadelphia, Pa. (VCU)	7.3	3.5	1.8	3	45	.467	.854
F	24	Anfernee McLemore	6-7	220	Jr.	Warwick, Ga. (Worth County)	7.3	4.2	0.3	39	22	.459	.619
F	0	Horace Spencer	6-8	225	Sr.	Philadelphia, Pa. (Findlay Prep)	4.4	4.3	0.5	20	21	.453	.571
F	3	Danjel Purifoy	6-7	230	Jr.	Centreville, Ala. (Hargrave Military Academy)	2.8	1.6	0.5	0	11	.352	.667
G/F	4	Malik Dunbar	6-6	230	Sr.	North Augusta, S.C. (Col. of Central Florida)	7.2	3.5	0.7	13	32	.448	.605
G	12	J'Von McCormick	6-0	175	Jr.	New Orleans, La. (Lee College)	3.4	0.9	1.4	2	25	.542	.552
C	50	Austin Wiley	6-11	260	Jr.	Hoover, Ala. (Calusa Prep)	8.2	4.9	0.1	30	5	.561	.584

MEDIA SPOT CHART

(probable starters in orange)

	<b>0</b>	<b>HORACE SPENCER</b>	<table border="1"> <thead> <tr> <th></th> <th>GP-GS</th> <th>PPG</th> <th>RPG</th> <th>BPG</th> <th>FG%</th> <th>FT%</th> </tr> </thead> <tbody> <tr> <td>2018-19</td> <td>31-31</td> <td>15.2</td> <td>4.3</td> <td>0.6</td> <td>.453</td> <td>.571</td> </tr> <tr> <td>Career</td> <td>115-44</td> <td>4.8</td> <td>4.5</td> <td>1.4</td> <td>.475</td> <td>.575</td> </tr> </tbody> </table>		GP-GS	PPG	RPG	BPG	FG%	FT%	2018-19	31-31	15.2	4.3	0.6	.453	.571	Career	115-44	4.8	4.5	1.4	.475	.575	<p>SR » F » 6-8 » 225 » Philadelphia, Pa. » Findlay Prep</p> <ul style="list-style-type: none"> <li>• 10 offensive reb vs. Miss. College (1 shy of Auburn record)</li> <li>• 3rd on career blk list at 156; passed Korvotney Barber (05-09; 155)</li> <li>• <b>LAST GAME:</b> 2 pts, 5 reb, 2 blk in 19 min vs. Tennessee</li> </ul>	<table border="1"> <thead> <tr> <th colspan="2">Career-Highs</th> </tr> </thead> <tbody> <tr> <td>Pts</td> <td>14</td> </tr> <tr> <td>Reb</td> <td>17</td> </tr> <tr> <td>Ast</td> <td>3</td> </tr> <tr> <td>Blk</td> <td>7</td> </tr> <tr> <td>Min</td> <td>29</td> </tr> </tbody> </table>	Career-Highs		Pts	14	Reb	17	Ast	3	Blk	7	Min	29
	GP-GS	PPG	RPG	BPG	FG%	FT%																																
2018-19	31-31	15.2	4.3	0.6	.453	.571																																
Career	115-44	4.8	4.5	1.4	.475	.575																																
Career-Highs																																						
Pts	14																																					
Reb	17																																					
Ast	3																																					
Blk	7																																					
Min	29																																					
	<b>1</b>	<b>JARED HARPER</b>	<table border="1"> <thead> <tr> <th></th> <th>GP-GS</th> <th>PPG</th> <th>RPG</th> <th>APG</th> <th>FG%</th> <th>FT%</th> </tr> </thead> <tbody> <tr> <td>2018-19</td> <td>31-31</td> <td>15.2</td> <td>2.6</td> <td>5.9</td> <td>.397</td> <td>.820</td> </tr> <tr> <td>Career</td> <td>97-95</td> <td>13.2</td> <td>2.3</td> <td>4.8</td> <td>.381</td> <td>.786</td> </tr> </tbody> </table>		GP-GS	PPG	RPG	APG	FG%	FT%	2018-19	31-31	15.2	2.6	5.9	.397	.820	Career	97-95	13.2	2.3	4.8	.381	.786	<p>JR » G » 5-11 » 175 » Mableton, Ga. » Pebblebrook HS</p> <ul style="list-style-type: none"> <li>• 1 of 9 SEC players all-time with 1,200 pts, 450 ast and 175 3s</li> <li>• Accounts for 38% of offense through points and assists</li> <li>• <b>LAST GAME:</b> 16 pts, 8 ast, 3 reb, 4-4 FT in 31 min vs. Tennessee</li> </ul>	<table border="1"> <thead> <tr> <th colspan="2">Career-Highs</th> </tr> </thead> <tbody> <tr> <td>Pts</td> <td>31</td> </tr> <tr> <td>Reb</td> <td>6 (4x)</td> </tr> <tr> <td>Ast</td> <td>14</td> </tr> <tr> <td>Stl</td> <td>4 (3x)</td> </tr> <tr> <td>Min</td> <td>43</td> </tr> </tbody> </table>	Career-Highs		Pts	31	Reb	6 (4x)	Ast	14	Stl	4 (3x)	Min	43
	GP-GS	PPG	RPG	APG	FG%	FT%																																
2018-19	31-31	15.2	2.6	5.9	.397	.820																																
Career	97-95	13.2	2.3	4.8	.381	.786																																
Career-Highs																																						
Pts	31																																					
Reb	6 (4x)																																					
Ast	14																																					
Stl	4 (3x)																																					
Min	43																																					
	<b>2</b>	<b>BRYCE BROWN</b>	<table border="1"> <thead> <tr> <th></th> <th>GP-GS</th> <th>PPG</th> <th>RPG</th> <th>APG</th> <th>FG%</th> <th>FT%</th> </tr> </thead> <tbody> <tr> <td>2018-19</td> <td>31-31</td> <td>15.7</td> <td>2.0</td> <td>1.8</td> <td>.428</td> <td>.813</td> </tr> <tr> <td>Career</td> <td>122-88</td> <td>12.5</td> <td>2.0</td> <td>1.4</td> <td>.389</td> <td>.786</td> </tr> </tbody> </table>		GP-GS	PPG	RPG	APG	FG%	FT%	2018-19	31-31	15.7	2.0	1.8	.428	.813	Career	122-88	12.5	2.0	1.4	.389	.786	<p>SR » G » 6-3 » 198 » Stone Mountain, Ga. » Tucker HS</p> <ul style="list-style-type: none"> <li>• 5th in SEC history w/ 345 3s; 4th is Allan Houston (UT) w/ 346</li> <li>• 16.2 ppg, 45% FG, 41% 3-pt in games won this year</li> <li>• <b>LAST GAME:</b> 16 pts, 3 reb, 2 ast, 2 stl in 33 min vs. Tennessee</li> </ul>	<table border="1"> <thead> <tr> <th colspan="2">Career-Highs</th> </tr> </thead> <tbody> <tr> <td>Pts</td> <td>34</td> </tr> <tr> <td>Reb</td> <td>6</td> </tr> <tr> <td>Ast</td> <td>5 (5x)</td> </tr> <tr> <td>Stl</td> <td>3 (7x)</td> </tr> <tr> <td>Min</td> <td>43</td> </tr> </tbody> </table>	Career-Highs		Pts	34	Reb	6	Ast	5 (5x)	Stl	3 (7x)	Min	43
	GP-GS	PPG	RPG	APG	FG%	FT%																																
2018-19	31-31	15.7	2.0	1.8	.428	.813																																
Career	122-88	12.5	2.0	1.4	.389	.786																																
Career-Highs																																						
Pts	34																																					
Reb	6																																					
Ast	5 (5x)																																					
Stl	3 (7x)																																					
Min	43																																					
	<b>3</b>	<b>DANJEL PURIFOY</b>	<table border="1"> <thead> <tr> <th></th> <th>GP-GS</th> <th>PPG</th> <th>RPG</th> <th>APG</th> <th>FG%</th> <th>FT%</th> </tr> </thead> <tbody> <tr> <td>2018-19</td> <td>19-0</td> <td>2.8</td> <td>1.6</td> <td>0.5</td> <td>.352</td> <td>.667</td> </tr> <tr> <td>Career</td> <td>48-25</td> <td>8.0</td> <td>3.5</td> <td>1.3</td> <td>.389</td> <td>.860</td> </tr> </tbody> </table>		GP-GS	PPG	RPG	APG	FG%	FT%	2018-19	19-0	2.8	1.6	0.5	.352	.667	Career	48-25	8.0	3.5	1.3	.389	.860	<p>JR » F » 6-7 » 230 » Centreville, Ala. » Hargrave Military Academy</p> <ul style="list-style-type: none"> <li>• 38% FG 80% FT in games won this season</li> <li>• Hit a 3-pointer in 8 of last 15 games</li> <li>• <b>LAST GAME:</b> 1 reb in 4 min vs. Tennessee</li> </ul>	<table border="1"> <thead> <tr> <th colspan="2">Career-Highs</th> </tr> </thead> <tbody> <tr> <td>Pts</td> <td>27 (2x)</td> </tr> <tr> <td>Reb</td> <td>15</td> </tr> <tr> <td>Ast</td> <td>9</td> </tr> <tr> <td>Stl</td> <td>3 (6x)</td> </tr> <tr> <td>Min</td> <td>39</td> </tr> </tbody> </table>	Career-Highs		Pts	27 (2x)	Reb	15	Ast	9	Stl	3 (6x)	Min	39
	GP-GS	PPG	RPG	APG	FG%	FT%																																
2018-19	19-0	2.8	1.6	0.5	.352	.667																																
Career	48-25	8.0	3.5	1.3	.389	.860																																
Career-Highs																																						
Pts	27 (2x)																																					
Reb	15																																					
Ast	9																																					
Stl	3 (6x)																																					
Min	39																																					
	<b>4</b>	<b>MALIK DUNBAR</b>	<table border="1"> <thead> <tr> <th></th> <th>GP-GS</th> <th>PPG</th> <th>RPG</th> <th>APG</th> <th>FG%</th> <th>FT%</th> </tr> </thead> <tbody> <tr> <td>2018-19</td> <td>30-4</td> <td>7.2</td> <td>3.5</td> <td>0.7</td> <td>.448</td> <td>.605</td> </tr> <tr> <td>Career</td> <td>64-7</td> <td>6.3</td> <td>2.9</td> <td>0.4</td> <td>.434</td> <td>.595</td> </tr> </tbody> </table>		GP-GS	PPG	RPG	APG	FG%	FT%	2018-19	30-4	7.2	3.5	0.7	.448	.605	Career	64-7	6.3	2.9	0.4	.434	.595	<p>SR » G/F » 6-6 » 230 » North Augusta, S.C. » Col. of Central Florida</p> <ul style="list-style-type: none"> <li>• 7.9 ppg, 3.6 rpg, 45% FG, 38% 3-pt in games won this season</li> <li>• Team is 10-3 when he scores in double figures in his career</li> <li>• <b>LAST GAME:</b> 5 pts, 3 reb, 2 ast, 2 stl in 20 min vs. Tennessee</li> </ul>	<table border="1"> <thead> <tr> <th colspan="2">Career-Highs</th> </tr> </thead> <tbody> <tr> <td>Pts</td> <td>16</td> </tr> <tr> <td>Reb</td> <td>8</td> </tr> <tr> <td>Ast</td> <td>3</td> </tr> <tr> <td>Stl</td> <td>5</td> </tr> <tr> <td>Min</td> <td>30</td> </tr> </tbody> </table>	Career-Highs		Pts	16	Reb	8	Ast	3	Stl	5	Min	30
	GP-GS	PPG	RPG	APG	FG%	FT%																																
2018-19	30-4	7.2	3.5	0.7	.448	.605																																
Career	64-7	6.3	2.9	0.4	.434	.595																																
Career-Highs																																						
Pts	16																																					
Reb	8																																					
Ast	3																																					
Stl	5																																					
Min	30																																					
	<b>5</b>	<b>CHUMA OKEKE</b>	<table border="1"> <thead> <tr> <th></th> <th>GP-GS</th> <th>PPG</th> <th>RPG</th> <th>APG</th> <th>FG%</th> <th>FT%</th> </tr> </thead> <tbody> <tr> <td>2018-19</td> <td>31-31</td> <td>11.9</td> <td>6.8</td> <td>2.0</td> <td>.502</td> <td>.714</td> </tr> <tr> <td>Career</td> <td>65-31</td> <td>9.6</td> <td>6.3</td> <td>1.5</td> <td>.483</td> <td>.696</td> </tr> </tbody> </table>		GP-GS	PPG	RPG	APG	FG%	FT%	2018-19	31-31	11.9	6.8	2.0	.502	.714	Career	65-31	9.6	6.3	1.5	.483	.696	<p>SO » F » 6-8 » 230 » Atlanta, Ga. » Westlake HS</p> <ul style="list-style-type: none"> <li>• Double figures in 15 of last 16 games (13.8 ppg, 7.4 rpg, 1.6 spg)</li> <li>• 12.2 ppg, 7.2 rpg, 48% FG, 38% 3-pt, 72% FT in SEC games this year</li> <li>• <b>LAST GAME:</b> 22 pts, 5 reb, 4 stl, 9-14 FG in 36 min vs. Tennessee</li> </ul>	<table border="1"> <thead> <tr> <th colspan="2">Career-Highs</th> </tr> </thead> <tbody> <tr> <td>Pts</td> <td>23</td> </tr> <tr> <td>Reb</td> <td>14 (2x)</td> </tr> <tr> <td>Ast</td> <td>5 (2x)</td> </tr> <tr> <td>Blk</td> <td>3 (2x)</td> </tr> <tr> <td>Min</td> <td>36 (2x)</td> </tr> </tbody> </table>	Career-Highs		Pts	23	Reb	14 (2x)	Ast	5 (2x)	Blk	3 (2x)	Min	36 (2x)
	GP-GS	PPG	RPG	APG	FG%	FT%																																
2018-19	31-31	11.9	6.8	2.0	.502	.714																																
Career	65-31	9.6	6.3	1.5	.483	.696																																
Career-Highs																																						
Pts	23																																					
Reb	14 (2x)																																					
Ast	5 (2x)																																					
Blk	3 (2x)																																					
Min	36 (2x)																																					
	<b>10</b>	<b>SAMIR DOUGHTY</b>	<table border="1"> <thead> <tr> <th></th> <th>GP-GS</th> <th>PPG</th> <th>RPG</th> <th>APG</th> <th>FG%</th> <th>FT%</th> </tr> </thead> <tbody> <tr> <td>2018-19</td> <td>31-27</td> <td>7.3</td> <td>3.5</td> <td>1.8</td> <td>.467</td> <td>.854</td> </tr> <tr> <td>Career</td> <td>66-42</td> <td>8.2</td> <td>3.5</td> <td>2.0</td> <td>.432</td> <td>.789</td> </tr> </tbody> </table>		GP-GS	PPG	RPG	APG	FG%	FT%	2018-19	31-27	7.3	3.5	1.8	.467	.854	Career	66-42	8.2	3.5	2.0	.432	.789	<p>JR » G » 6-4 » 195 » Philadelphia, Pa. » VCU</p> <ul style="list-style-type: none"> <li>• 46% FG, 42% 3-pt in last 5 games</li> <li>• 85% FT; AU season record is 88% by Eddie Johnson (1974-75)</li> <li>• <b>LAST GAME:</b> 9 pts, 4 reb, 2 ast, 2-5 3-pt in 20 min vs. Tennessee</li> </ul>	<table border="1"> <thead> <tr> <th colspan="2">Career-Highs</th> </tr> </thead> <tbody> <tr> <td>Pts</td> <td>23</td> </tr> <tr> <td>Reb</td> <td>10</td> </tr> <tr> <td>Ast</td> <td>10</td> </tr> <tr> <td>Stl</td> <td>4 (2x)</td> </tr> <tr> <td>Min</td> <td>35</td> </tr> </tbody> </table>	Career-Highs		Pts	23	Reb	10	Ast	10	Stl	4 (2x)	Min	35
	GP-GS	PPG	RPG	APG	FG%	FT%																																
2018-19	31-27	7.3	3.5	1.8	.467	.854																																
Career	66-42	8.2	3.5	2.0	.432	.789																																
Career-Highs																																						
Pts	23																																					
Reb	10																																					
Ast	10																																					
Stl	4 (2x)																																					
Min	35																																					
	<b>12</b>	<b>J'VON MCCORMICK</b>	<table border="1"> <thead> <tr> <th></th> <th>GP-GS</th> <th>PPG</th> <th>RPG</th> <th>APG</th> <th>FG%</th> <th>FT%</th> </tr> </thead> <tbody> <tr> <td>2018-19</td> <td>30-0</td> <td>3.4</td> <td>0.9</td> <td>1.4</td> <td>.542</td> <td>.552</td> </tr> <tr> <td>Career</td> <td>30-0</td> <td>3.4</td> <td>0.9</td> <td>1.4</td> <td>.542</td> <td>.552</td> </tr> </tbody> </table>		GP-GS	PPG	RPG	APG	FG%	FT%	2018-19	30-0	3.4	0.9	1.4	.542	.552	Career	30-0	3.4	0.9	1.4	.542	.552	<p>JR » G » 6-0 » 175 » New Orleans, La. » Lee College</p> <ul style="list-style-type: none"> <li>• 64% FG, 50% 3-pt in last 5 games</li> <li>• Team is 17-2 when he plays 10+ min.</li> <li>• <b>LAST GAME:</b> 7 pts, 1 ast, 1 stl, 3-4 FG in 15 min vs. Tennessee</li> </ul>	<table border="1"> <thead> <tr> <th colspan="2">Career-Highs</th> </tr> </thead> <tbody> <tr> <td>Pts</td> <td>14</td> </tr> <tr> <td>Reb</td> <td>4 (2x)</td> </tr> <tr> <td>Ast</td> <td>4 (3x)</td> </tr> <tr> <td>Stl</td> <td>3 (4x)</td> </tr> <tr> <td>Min</td> <td>22</td> </tr> </tbody> </table>	Career-Highs		Pts	14	Reb	4 (2x)	Ast	4 (3x)	Stl	3 (4x)	Min	22
	GP-GS	PPG	RPG	APG	FG%	FT%																																
2018-19	30-0	3.4	0.9	1.4	.542	.552																																
Career	30-0	3.4	0.9	1.4	.542	.552																																
Career-Highs																																						
Pts	14																																					
Reb	4 (2x)																																					
Ast	4 (3x)																																					
Stl	3 (4x)																																					
Min	22																																					
	<b>20</b>	<b>MYLES PARKER</b>	<table border="1"> <thead> <tr> <th></th> <th>GP-GS</th> <th>PPG</th> <th>RPG</th> <th>APG</th> <th>FG%</th> <th>FT%</th> </tr> </thead> <tbody> <tr> <td>2018-19</td> <td>12-0</td> <td>0.7</td> <td>0.1</td> <td>0.0</td> <td>.231</td> <td>.500</td> </tr> <tr> <td>Career</td> <td>12-0</td> <td>0.7</td> <td>0.1</td> <td>0.0</td> <td>.231</td> <td>.500</td> </tr> </tbody> </table>		GP-GS	PPG	RPG	APG	FG%	FT%	2018-19	12-0	0.7	0.1	0.0	.231	.500	Career	12-0	0.7	0.1	0.0	.231	.500	<p>FR » F » 6-8 » 200 » Madison, Ala. » Madison Academy</p> <ul style="list-style-type: none"> <li>• Made first appearance in Auburn uniform vs. South Alabama</li> <li>• Lengthy forward with potential to contribute early in career</li> <li>• <b>LAST GAME:</b> DNP vs. Tennessee</li> </ul>	<table border="1"> <thead> <tr> <th colspan="2">Career-Highs</th> </tr> </thead> <tbody> <tr> <td>Pts</td> <td>3</td> </tr> <tr> <td>Reb</td> <td>0</td> </tr> <tr> <td>Ast</td> <td>0</td> </tr> <tr> <td>Stl</td> <td>1</td> </tr> <tr> <td>Min</td> <td>6</td> </tr> </tbody> </table>	Career-Highs		Pts	3	Reb	0	Ast	0	Stl	1	Min	6
	GP-GS	PPG	RPG	APG	FG%	FT%																																
2018-19	12-0	0.7	0.1	0.0	.231	.500																																
Career	12-0	0.7	0.1	0.0	.231	.500																																
Career-Highs																																						
Pts	3																																					
Reb	0																																					
Ast	0																																					
Stl	1																																					
Min	6																																					
	<b>22</b>	<b>WILL MACOY</b>	<table border="1"> <thead> <tr> <th></th> <th>GP-GS</th> <th>PPG</th> <th>RPG</th> <th>APG</th> <th>FG%</th> <th>FT%</th> </tr> </thead> <tbody> <tr> <td>2018-19</td> <td>11-0</td> <td>0.5</td> <td>0.1</td> <td>0.1</td> <td>.200</td> <td>.600</td> </tr> <tr> <td>Career</td> <td>25-0</td> <td>0.6</td> <td>0.2</td> <td>0.1</td> <td>.250</td> <td>.556</td> </tr> </tbody> </table>		GP-GS	PPG	RPG	APG	FG%	FT%	2018-19	11-0	0.5	0.1	0.1	.200	.600	Career	25-0	0.6	0.2	0.1	.250	.556	<p>JR » G » 6-4 » 200 » Birmingham, Ala. » Vestavia Hills HS</p> <ul style="list-style-type: none"> <li>• Earned scholarship in locker room following win vs. Georgia (1/12)</li> <li>• Played in 25 career games</li> <li>• <b>LAST GAME:</b> DNP vs. Tennessee</li> </ul>	<table border="1"> <thead> <tr> <th colspan="2">Career-Highs</th> </tr> </thead> <tbody> <tr> <td>Pts</td> <td>8</td> </tr> <tr> <td>Reb</td> <td>1 (4x)</td> </tr> <tr> <td>Ast</td> <td>1</td> </tr> <tr> <td>Stl</td> <td>1 (3x)</td> </tr> <tr> <td>Min</td> <td>5</td> </tr> </tbody> </table>	Career-Highs		Pts	8	Reb	1 (4x)	Ast	1	Stl	1 (3x)	Min	5
	GP-GS	PPG	RPG	APG	FG%	FT%																																
2018-19	11-0	0.5	0.1	0.1	.200	.600																																
Career	25-0	0.6	0.2	0.1	.250	.556																																
Career-Highs																																						
Pts	8																																					
Reb	1 (4x)																																					
Ast	1																																					
Stl	1 (3x)																																					
Min	5																																					
	<b>24</b>	<b>ANFERNEE MCLEMORE</b>	<table border="1"> <thead> <tr> <th></th> <th>GP-GS</th> <th>PPG</th> <th>RPG</th> <th>BPG</th> <th>FG%</th> <th>FT%</th> </tr> </thead> <tbody> <tr> <td>2018-19</td> <td>31-25</td> <td>7.3</td> <td>4.2</td> <td>1.3</td> <td>.459</td> <td>.619</td> </tr> <tr> <td>Career</td> <td>90-47</td> <td>6.7</td> <td>4.6</td> <td>1.7</td> <td>.536</td> <td>.649</td> </tr> </tbody> </table>		GP-GS	PPG	RPG	BPG	FG%	FT%	2018-19	31-25	7.3	4.2	1.3	.459	.619	Career	90-47	6.7	4.6	1.7	.536	.649	<p>JR » F » 6-7 » 220 » Warwick, Ga. » Worth County HS</p> <ul style="list-style-type: none"> <li>• 8.6 ppg, 46% FG, 45% 3-pt, 100% FT in last 5 games</li> <li>• 5th career blocks list (149); 7 behind teammate Horace Spencer</li> <li>• <b>LAST GAME:</b> 7 pts, 2 reb, 2-4 FG in 22 min vs. Tennessee</li> </ul>	<table border="1"> <thead> <tr> <th colspan="2">Career-Highs</th> </tr> </thead> <tbody> <tr> <td>Pts</td> <td>19 (3x)</td> </tr> <tr> <td>Reb</td> <td>13</td> </tr> <tr> <td>Ast</td> <td>2 (3x)</td> </tr> <tr> <td>Blk</td> <td>6</td> </tr> <tr> <td>Min</td> <td>30</td> </tr> </tbody> </table>	Career-Highs		Pts	19 (3x)	Reb	13	Ast	2 (3x)	Blk	6	Min	30
	GP-GS	PPG	RPG	BPG	FG%	FT%																																
2018-19	31-25	7.3	4.2	1.3	.459	.619																																
Career	90-47	6.7	4.6	1.7	.536	.649																																
Career-Highs																																						
Pts	19 (3x)																																					
Reb	13																																					
Ast	2 (3x)																																					
Blk	6																																					
Min	30																																					
	<b>41</b>	<b>COLE BLACKSTOCK</b>	<table border="1"> <thead> <tr> <th></th> <th>GP-GS</th> <th>PPG</th> <th>RPG</th> <th>BPG</th> <th>FG%</th> <th>FT%</th> </tr> </thead> <tbody> <tr> <td>2018-19</td> <td>10-0</td> <td>0.4</td> <td>0.5</td> <td>0.2</td> <td>.000</td> <td>.667</td> </tr> <tr> <td>Career</td> <td>31-0</td> <td>0.4</td> <td>0.4</td> <td>0.1</td> <td>.333</td> <td>.846</td> </tr> </tbody> </table>		GP-GS	PPG	RPG	BPG	FG%	FT%	2018-19	10-0	0.4	0.5	0.2	.000	.667	Career	31-0	0.4	0.4	0.1	.333	.846	<p>SR » F » 6-9 » 260 » Killen, Ala. » Brooks HS</p> <ul style="list-style-type: none"> <li>• Earned scholarship in locker room following win vs. Georgia (1/12)</li> <li>• Appeared in 31 career games</li> <li>• <b>LAST GAME:</b> DNP vs. Tennessee</li> </ul>	<table border="1"> <thead> <tr> <th colspan="2">Career-Highs</th> </tr> </thead> <tbody> <tr> <td>Pts</td> <td>3</td> </tr> <tr> <td>Reb</td> <td>2 (3x)</td> </tr> <tr> <td>Ast</td> <td>1</td> </tr> <tr> <td>Blk</td> <td>1 (3x)</td> </tr> <tr> <td>Min</td> <td>5</td> </tr> </tbody> </table>	Career-Highs		Pts	3	Reb	2 (3x)	Ast	1	Blk	1 (3x)	Min	5
	GP-GS	PPG	RPG	BPG	FG%	FT%																																
2018-19	10-0	0.4	0.5	0.2	.000	.667																																
Career	31-0	0.4	0.4	0.1	.333	.846																																
Career-Highs																																						
Pts	3																																					
Reb	2 (3x)																																					
Ast	1																																					
Blk	1 (3x)																																					
Min	5																																					
	<b>50</b>	<b>AUSTIN WILEY</b>	<table border="1"> <thead> <tr> <th></th> <th>GP-GS</th> <th>PPG</th> <th>RPG</th> <th>BPG</th> <th>FG%</th> <th>FT%</th> </tr> </thead> <tbody> <tr> <td>2018-19</td> <td>21-5</td> <td>8.2</td> <td>4.9</td> <td>1.4</td> <td>.561</td> <td>.584</td> </tr> <tr> <td>Career</td> <td>44-27</td> <td>8.5</td> <td>4.8</td> <td>1.4</td> <td>.573</td> <td>.529</td> </tr> </tbody> </table>		GP-GS	PPG	RPG	BPG	FG%	FT%	2018-19	21-5	8.2	4.9	1.4	.561	.584	Career	44-27	8.5	4.8	1.4	.573	.529	<p>JR » C » 6-11 » 260 » Hoover, Ala. » Calusa Prep</p> <ul style="list-style-type: none"> <li>• Missed last 4 games (lower leg injury)</li> <li>• Double-double (17 pts, 10 reb) in first start of 18-19 vs. Murray State</li> <li>• <b>LAST GAME:</b> DNP vs. Tennessee</li> </ul>	<table border="1"> <thead> <tr> <th colspan="2">Career-Highs</th> </tr> </thead> <tbody> <tr> <td>Pts</td> <td>25</td> </tr> <tr> <td>Reb</td> <td>12</td> </tr> <tr> <td>Ast</td> <td>1 (6x)</td> </tr> <tr> <td>Blk</td> <td>5 (2x)</td> </tr> <tr> <td>Min</td> <td>26 (2x)</td> </tr> </tbody> </table>	Career-Highs		Pts	25	Reb	12	Ast	1 (6x)	Blk	5 (2x)	Min	26 (2x)
	GP-GS	PPG	RPG	BPG	FG%	FT%																																
2018-19	21-5	8.2	4.9	1.4	.561	.584																																
Career	44-27	8.5	4.8	1.4	.573	.529																																
Career-Highs																																						
Pts	25																																					
Reb	12																																					
Ast	1 (6x)																																					
Blk	5 (2x)																																					
Min	26 (2x)																																					

## 2018-19 NUMERICAL ROSTER

No.	Name	Pos.	Ht.	Wt.	Cl.	Hometown (Last School)
0	Horace Spencer	F	6-8	225	Sr.	Philadelphia, Pa. (Findlay Prep)
1	Jared Harper	G	6-0	175	Jr.	Mableton, Ga. (Pebblebrook)
2	Bryce Brown	G	6-3	198	Sr.	Stone Mountain, Ga. (Tucker)
3	Danjel Purifoy	F	6-7	230	Jr.	Centreville, Ala. (Hargrave Military Academy)
4	Malik Dunbar	G/F	6-6	230	Sr.	North Augusta, S.C. (College of Central Florida)
5	Chuma Okeke	F	6-8	230	So.	Atlanta, Ga. (Westlake)
10	Samir Doughty	G	6-4	195	Jr.	Philadelphia, Pa. (VCU)
12	J'Von McCormick	G	6-0	175	Jr.	New Orleans, La. (Lee College)
14	Preston Cook	G	6-4	190	Fr.	Auburn, Ala. (Auburn)
20	Myles Parker	F	6-8	200	Fr.	Madison, Ala. (Madison Academy)
21	Devontae Williams	G	6-5	215	Jr.	Opp, Ala. (Opp)
22	Will Macoy	G	6-4	200	Jr.	Birmingham, Ala. (Vestavia Hills)
23	Jamal Johnson*	G	6-4	185	So.	Birmingham, Ala. (Memphis)
24	Anfernee McLemore	F	6-7	220	Jr.	Warwick, Ga. (Worth County)
33	Chase Maasdorp	G	6-0	170	Fr.	Lakewood Ranch, Fla. (The Out-of-Door Academy)
41	Cole Blackstock	F	6-9	260	Sr.	Killen, Ala. (Brooks)
50	Austin Wiley	C	6-11	260	Jr.	Hoover, Ala. (Calusa Prep)
54	Thomas Collier	F	6-9	215	Jr.	Birmingham, Ala. (Briarwood Christian)

\* will redshirt 2018-19 season after transferring and have three years of eligibility remaining

- Head Coach:** Bruce Pearl (5th season)
- Assistant Coach:** Ira Bowman (1st season)
- Assistant Coach:** Wes Flanigan (1st season)
- Assistant Coach:** Steven Pearl (5th season)
- Director of Operations:** Chad Prewett (5th season)
- Assistant Director of Operations:** Mike Burgomaster (3rd season)
- Athletic Trainer:** Clark Pearson (10th season)
- Strength & Conditioning Coach:** Damon Davis (10th season)
- Video Coordinator:** Ian Borders (1st season)

## 2018-19 ALPHABETICAL ROSTER

No.	Name	Pos.	Ht.	Wt.	Cl.	Hometown (Last School)
41	Cole Blackstock	F	6-9	260	Sr.	Killen, Ala. (Brooks)
2	Bryce Brown	G	6-3	198	Sr.	Stone Mountain, Ga. (Tucker)
54	Thomas Collier	F	6-9	215	Jr.	Birmingham, Ala. (Briarwood Christian)
14	Preston Cook	G	6-4	190	Fr.	Auburn, Ala. (Auburn)
10	Samir Doughty	G	6-4	195	Jr.	Philadelphia, Pa. (VCU)
4	Malik Dunbar	G/F	6-6	230	Sr.	North Augusta, S.C. (College of Central Florida)
1	Jared Harper	G	6-0	175	Jr.	Mableton, Ga. (Pebblebrook)
23	Jamal Johnson*	G	6-4	185	So.	Birmingham, Ala. (Memphis)
22	Will Macoy	G	6-4	200	Jr.	Birmingham, Ala. (Vestavia Hills)
33	Chase Maasdorp	G	6-0	170	Fr.	Lakewood Ranch, Fla. (The Out-of-Door Academy)
12	J'Von McCormick	G	6-0	175	Jr.	New Orleans, La. (Lee College)
24	Anfernee McLemore	F	6-7	220	Jr.	Warwick, Ga. (Worth County)
0	Horace Spencer	F	6-8	225	Sr.	Philadelphia, Pa. (Findlay Prep)
5	Chuma Okeke	F	6-8	230	So.	Atlanta, Ga. (Westlake)
20	Myles Parker	F	6-8	200	Fr.	Madison, Ala. (Madison Academy)
3	Danjel Purifoy	F	6-7	230	Jr.	Centreville, Ala. (Hargrave Military Academy)
50	Austin Wiley	C	6-11	260	Jr.	Hoover, Ala. (Calusa Prep)
21	Devontae Williams	G	6-5	215	Jr.	Opp, Ala. (Opp)

## ROSTER BY CLASS

- Freshmen (3)**  
Preston Cook, Chase Maasdorp, Myles Parker
- Sophomores (2)**  
Jamal Johnson, Chuma Okeke
- Juniors (9)**  
Thomas Collier, Samir Doughty, Jared Harper, Will Macoy, J'Von McCormick, Anfernee McLemore, Danjel Purifoy, Austin Wiley, Devontae Williams
- Seniors (4)**  
Cole Blackstock, Bryce Brown, Malik Dunbar, Horace Spencer

## PRONUNCIATION GUIDE

- SAMIR DOUGHTY** SAH-meer DOW-tee
- MALIK** Dunbar Muh-LEEK
- J'VON** McCormick JAY-vahn
- ANFERNEE** McLemore ANN-fur-knee
- CHUMA OKEKE** CHOO-muh oh-KEE-KEE
- DANJEL PURIFOY** DAN-jel PURE-a-foy
- HORACE** Spencer HOR-us
- MAASDORP** Chase MAAHS-doorp

## QUICK FACTS

### UNIVERSITY INFORMATION

Location \_\_\_\_\_ Auburn, Ala.  
 Founded \_\_\_\_\_ 1856  
 Enrollment \_\_\_\_\_ 25,469  
 Nickname \_\_\_\_\_ Tigers  
 Colors \_\_\_\_\_ Burnt Orange and Navy Blue  
 Conference \_\_\_\_\_ Southeastern (SEC)

### ADMINISTRATION

President \_\_\_\_\_ Dr. Steven Leath  
 Director of Athletics \_\_\_\_\_ Allen Greene  
 Athletics Phone \_\_\_\_\_ 855-282-2010

### BASKETBALL STAFF INFORMATION

Head Coach \_\_\_\_\_ Bruce Pearl  
 Alma Mater \_\_\_\_\_ Boston College '82  
 Career Record \_\_\_\_\_ 554-216 (.719)  
 Seasons \_\_\_\_\_ 24th  
 Record at Auburn \_\_\_\_\_ 92-71 (.564)  
 Seasons \_\_\_\_\_ 5th  
 Assistant Coach \_\_\_\_\_ Ira Bowman  
 Alma Mater \_\_\_\_\_ Penn '96  
 Assistant Coach \_\_\_\_\_ Wes Flanigan  
 Alma Mater \_\_\_\_\_ Auburn '97  
 Assistant Coach \_\_\_\_\_ Steven Pearl  
 Alma Mater \_\_\_\_\_ Tennessee '10  
 Director of Operations \_\_\_\_\_ Chad Prewett  
 Alma Mater \_\_\_\_\_ Troy State '94  
 Assistant Director of Ops \_\_\_\_\_ Mike Burgomaster  
 Alma Mater \_\_\_\_\_ Miami '16  
 Athletic Trainer \_\_\_\_\_ Clark Pearson  
 Alma Mater \_\_\_\_\_ Kentucky '96  
 Strength & Conditioning Coach \_\_\_\_\_ Damon Davis  
 Alma Mater \_\_\_\_\_ Western Illinois '03  
 Video Coordinator \_\_\_\_\_ Ian Borders  
 Alma Mater \_\_\_\_\_ Louisville '07

### PROGRAM INFORMATION

First Year of Basketball \_\_\_\_\_ 1905-06  
 All-Time Record \_\_\_\_\_ 1341-1188-1 (.530)  
 All-Time SEC Record \_\_\_\_\_ 610-742 (.451)  
 SEC Championships \_\_\_\_\_ 3 (1960, 1999, 2018)  
 SEC Tournament Titles \_\_\_\_\_ 1 (1985)  
 NCAA Tournament Appearances \_\_\_\_\_ 9  
 NCAA Tournament Record \_\_\_\_\_ 13-9  
 All-Americans \_\_\_\_\_ 13  
 All-SEC Selections \_\_\_\_\_ 91

### TEAM INFORMATION

2017-18 Record \_\_\_\_\_ 26-8  
 SEC Record / Finish \_\_\_\_\_ 13-5 / 1st  
 Home / Away / Neutral \_\_\_\_\_ 15-1 / 7-4 / 4-3  
 Associated Press Final Ranking \_\_\_\_\_ 19  
 USA Today Final Ranking \_\_\_\_\_ 23  
 Letterwinners Returning / Lost \_\_\_\_\_ 11 / 4  
 Starters Returning / Lost \_\_\_\_\_ 3 / 2  
 Newcomers \_\_\_\_\_ 2

### ATHLETICS COMMUNICATIONS

Associate AD \_\_\_\_\_ Kirk Sampson  
 Assistant Director (MBB Contact) \_\_\_\_\_ Cody Voga  
 Cell \_\_\_\_\_ 334-750-9023  
 Email \_\_\_\_\_ voga@auburn.edu

### SOCIAL MEDIA

Instagram \_\_\_\_\_ @AuburnMBB / @AuburnTigers  
 Twitter \_\_\_\_\_ @AuburnMBB / @AuburnTigers  
 Facebook \_\_\_\_\_ @AuburnMBB / @AuburnTigers  
 Hashtags \_\_\_\_\_ #WarEagle / #UnfinishedBusiness

**BRUCE PEARL**

Head Coach  
5th year at Auburn • 92-71  
24th year overall • 554-216



- 7 National Coach of the Year Awards
- 2006 Basketball Times, CBSsportsline, Sporting News National Coach of the Year
- 2008 SEC Co-Coach of the Year
- 2008 Rupp Cup Co-winner
- 2006 & 2008 AP SEC Coach of the Year
- Has advanced to postseason play in 19 of 23 years as a head coach
- Set single-season wins records at three different schools (29 at Southern Indiana in 1995; 26 at Wisconsin-Milwaukee in 2005; 31 at Tennessee in 2008)
- Bruce Pearl's teams have led their conference in scoring 17 of the 23 years that he has been a head coach. His squads were the SEC's scoring champion in four of his six seasons at Tennessee, averaging 77.4 ppg while allowing 70.5 ppg
- One of just seven active head coaches who has led his teams to at least 10 NCAA Sweet 16 appearances (10 total)
- Bruce Pearl is ranked second in the SEC among current head coaches in career winning percentage (.718), fifth in winning percentage as a SEC head coach (.622), fifth in average wins per year as a SEC head coach (21.0) and fifth in SEC games only win pct. (.540, 81-70)
- Bruce Pearl is the 11th coach in SEC history to win four conference crowns (overall or division) in a 10-year span. He is on the same list as Adolph Rupp (UK), Babe McCarthy (MSU), Billy Donovan (UF), Dale Brown (LSU), Joe Hall (UK), John Calipari (UK), Nolan Richardson (ARK), Rick Pitino (UK), Rick Stansbury (MSU) and Tubby Smith (UK)
- Auburn sold out of season tickets for the fourth straight time in 2017-18, all under Pearl, to continue the school record streak. Prior to Pearl, the only other time the Tigers sold out of season tickets came in the 1999-2000 season
- Auburn averaged 8,221 in its 15 home games during the 2017-18 season, which included seven sellouts in the nine SEC games. The 8,221 average is the highest in Auburn Arena history
- In 23 years as a head coach, Bruce Pearl's teams have finished either first or second in conference play 16 times
- At the Division I level, Pearl's teams have topped the 100-point mark 18 times, including a high of 124 in 2009 as well as 121 in the 2007 NCAA Tournament. In his second year as a coach at Southern Indiana the team averaged 101.7 ppg
- In the past two seasons, Auburn has the best non-conference record in the SEC during the regular season at 23-3 (.885), while scheduling perennial NCAA Tournament teams in Dayton, Middle Tennessee, Murray State, Oklahoma, Texas Tech and UConn.

**HEAD COACHING RECORD**

Year	School	Record	Postseason
1992-93	Southern Indiana	22-7	NCAA Region 3rd Place
1993-94	Southern Indiana	28-4	NCAA Runner-Up
1994-95	Southern Indiana	29-4	NCAA Champions
1995-96	Southern Indiana	25-4	NCAA Sweet 16
1996-97	Southern Indiana	23-5	NCAA First Round
1997-98	Southern Indiana	27-6	NCAA Sweet 16
1998-99	Southern Indiana	26-6	NCAA Sweet 16
1999-00	Southern Indiana	25-6	NCAA Sweet 16
2000-01	Southern Indiana	26-4	NCAA First Round
<b>Total</b>		<b>231-46</b>	
2001-02	Milwaukee	16-13	-
2002-03	Milwaukee	24-8	NCAA First Round
2003-04	Milwaukee	20-11	NIT First Round
2004-05	Milwaukee	26-6	NCAA Sweet 16
<b>Total</b>		<b>86-38</b>	
2005-06	Tennessee	22-8	NCAA Second Round
2006-07	Tennessee	24-11	NCAA Sweet 16
2007-08	Tennessee	31-5	NCAA Sweet 16
2008-09	Tennessee	21-13	NCAA First Round
2009-10	Tennessee	28-9	NCAA Elite Eight
2010-11	Tennessee	19-15	NCAA First Round
<b>Total</b>		<b>145-61</b>	
2014-15	Auburn	15-20	-
2015-16	Auburn	11-20	-
2016-17	Auburn	18-14	-
2017-18	Auburn	26-8	NCAA Second Round
2018-19	Auburn	22-9	-
<b>Total</b>		<b>92-71</b>	
<b>Career</b>		<b>554-216</b>	

- His teams have been just as successful off the court as Auburn has had 18 graduates in four years – the most in the SEC. In 2018, Auburn received an Academic Progress Rate Public Recognition Award marking the first time the Tigers have been honored since the award began tracking data in 2004. The NCAA annually honors teams earning multiyear Academic Progress Rates in the top 10 percent of all squads in each sport.
- Auburn recently secured its third perfect APR score of 1,000 in mid-May, something that has never been accomplished in program history.
- In the past four years, Auburn men's basketball has averaged an APR of 995 (out of 1,000). In the previous four seasons before Pearl and his staff arrived, Auburn's APR average score was 940.
- Bruce Pearl has raised \$1 million in only four golf tournaments at Auburn. Pearl and his wife, Brandy, have remarkably raised \$770,000 in the last three years benefitting Children's Harbor in Birmingham through the Bruce Pearl Fore the Children Golf Classic. The mission of Children's Harbor is to help children with serious illness and their families. Over \$200,000 was raised in the Bruce, Barkley & Basketball Golf Classic Oct. 23-24, 2016, benefitting the Auburn Basketball program.
- Pearl started AURLIVE at Auburn in 2015-16 to benefit cancer patients in the fight to beat cancer. AURLIVE raises the awareness of cancer prevention and detection while t-shirt sales and donations raise money to benefit cancer patients. He initiated the AURLIVE program in 2009 at Tennessee in recognition of former Vol Chris Lofton, who beat testicular cancer through early diagnosis and treatment and went on to play the entire 2007-08 season while recovering from his battle with the disease.
- The Bruce Pearl Family Foundation in conjunction with L5 Foundation, an organization dedicated to addressing the essential and basic needs of cancer patients, donated \$20,000 to five charities in a ceremony in Knoxville in August 2015.
- The Pearl family announced on Feb. 27, 2007, a \$100,000 donation to endow a scholarship in the name of former Tennessee player Dane Bradshaw. The Dane Bradshaw Athletic Scholarship Endowment is awarded to the male or female student-athlete at UT who best epitomizes the characteristics of the 2006-07 senior captain.

## TOP PERFORMANCES UNDER PEARL AT AUBURN

## MOST POINTS TEAM

- 119, vs. Northwestern State (Nov. 27, 2015)  
119, vs. Winthrop (Nov. 24, 2017)
- 117, vs. Coastal Carolina (Dec. 15, 2016)
- 105, vs. Louisiana (Nov. 21, 2014)
- 103, vs. Mississippi College (Nov. 14, 2018)**

## MOST POINTS INDIVIDUAL

- 34, Bryce Brown vs. Dayton (Dec. 8, 2018)**
- 31, Bryce Brown vs. Norfolk State (Nov. 10, 2017)  
31, Mustapha Heron vs. Winthrop (Nov. 24, 2017)  
**31, Jared Harper at UAB (Dec. 15, 2018)**
- 29, Antoine Mason at Kentucky (Feb. 21, 2015)  
29, KT Harrell vs. LSU (Mar. 13, 2015)  
29, Bryce Brown vs. South Carolina (Mar. 3, 2018)

## MOST REBOUNDS TEAM

- 66, vs. Mississippi College (Nov. 14, 2018)**
- 52, vs. Gardner-Webb (Dec. 6, 2017)
- 51, vs. Eastern Kentucky (Nov. 17, 2016)  
51, at UConn (Dec. 23, 2016)
- 50, at Texas A&M (Jan. 16, 2019)**

## MOST REBOUNDS INDIVIDUAL

- 19, Cinmeon Bowers at Middle Tennessee (Dec. 12, 2015)
- 18, Cinmeon Bowers vs. Alabama (Jan. 19, 2016)  
18, Cinmeon Bowers vs. Ole Miss (Feb. 20, 2016)
- 17, Cinmeon Bowers vs. Milwaukee (Nov. 14, 2014)  
17, Cinmeon Bowers vs. Winthrop (Dec. 17, 2014)  
17, Cinmeon Bowers vs. Mississippi State (Jan. 21, 2015)  
**17, Horace Spencer vs. Mississippi College (Nov. 14, 2018)**

## MOST 3-POINTERS TEAM

- 21, vs. Coastal Carolina (Dec. 15, 2016)
- 18, vs. South Alabama (Nov. 6, 2018)**
- 17, vs. Arkansas (Feb. 20, 2019)**  
17, vs. Northwestern State (Nov. 27, 2015)  
17, vs. Vanderbilt (Feb. 3, 2018)

## MOST 3-POINTERS INDIVIDUAL

- 9, Bryce Brown at Arkansas (Feb. 17, 2016)
- 8, Kareem Canty at Middle Tennessee (Dec. 12, 2015)  
8, Bryce Brown vs. South Carolina (Mar. 3, 2018)
- 7, KT Harrell vs. Coastal Carolina (Dec. 5, 2014)  
7, Bryce Brown at Ole Miss (Jan. 9, 2019)

## MOST FT MADE TEAM

- 31, vs. Arkansas (Feb. 10, 2015)  
31, at Arkansas - Feb. 27, 2018)
- 30, at South Carolina (Feb. 17, 2018)
- 29, vs. Georgia (Feb. 24, 2016)  
29, vs. Ole Miss (Jan. 9, 2017)

## MOST FT MADE INDIVIDUAL

- 15, KT Harrell vs. Georgia (Mar. 3, 2015)  
**15, Jared Harper at UAB (Dec. 15, 2018)**
- 14, Jared Harper vs. Ole Miss (Jan. 7, 2017)
- 12, Desean Murray vs. Ole Miss (Jan. 9, 2018)
- 11, Cinmeon Bowers vs. Missouri (Jan. 10, 2015)  
11, KT Harrell vs. Texas A&M (Mar. 12, 2015)  
11, KT Harrell vs. Kentucky (Mar. 14, 2015)  
11, Jared Harper at Arkansas (Feb. 27, 2018)  
11, Austin Wiley vs. Alabama (Jan. 21, 2017)  
11, Jared Harper vs. Oklahoma (Dec. 21, 2016)

## MOST FT ATTEMPTED TEAM

- 42, vs. Eastern Kentucky (Nov. 17, 2016)  
42, vs. Alabama (Jan. 21, 2017)
- 40, vs. Arkansas (Feb. 10, 2015)  
40, vs. Alabama (Jan. 19, 2016)
- 39, vs. Milwaukee (Nov. 14, 2014)  
39, vs. Georgia (Feb. 24, 2016)  
39, vs. Georgia State (Nov. 14, 2016)  
39, at South Carolina (Jan. 24, 2017)  
39, vs. Florida (Feb. 14, 2017)

## MOST FT ATTEMPTED INDIVIDUAL

- 18, Cinmeon Bowers vs. Missouri (Jan. 10, 2015)  
18, KT Harrell vs. LSU (Mar. 13, 2015)  
18, Austin Wiley vs. Alabama (Jan. 21, 2017)
- 17, Jared Harper vs. Ole Miss (Jan. 7, 2017)
- 16, Cinmeon Bowers vs. LSU (Feb. 2, 2016)  
**16, Jared Harper at UAB (Dec. 15, 2018)**

## MOST ASSISTS TEAM

- 25, vs. Saint Peter's (Nov. 28, 2018)**
- 24, vs. South Alabama (Nov. 6, 2018)**
- 23, vs. Northwestern State (Nov. 27, 2015)  
23, vs. USC Upstate (Nov. 29, 2016)  
23, at TCU (Jan. 28, 2017)  
**23, vs. North Florida (Dec. 29, 2018)**

## MOST ASSISTS INDIVIDUAL

- 14, Jared Harper vs. Vanderbilt (Feb. 3, 2018)
- 13, Jared Harper vs. South Alabama (Nov. 6, 2018)**
- 10, Kareem Canty vs. Northwestern State (Nov. 27, 2015)  
10, Jared Harper vs. Gardner-Webb (Dec. 6, 2017)  
**10, Jared Harper vs. Murray State (Dec. 22, 2018)**  
**10, Jared Harper vs. North Florida (Dec. 29, 2018)**

## MOST STEALS TEAM

- 20, vs. North Florida (Dec. 29, 2018)**
- 16, vs. Saint Peter's (Nov. 28, 2018)**
- 14, vs. Georgia (Jan. 20, 2018)  
14, vs. Alabama (Feb. 21, 2018)  
**14, vs. Mississippi College (Nov. 14, 2018)**

## MOST STEALS INDIVIDUAL

- 5, K.C. Ross-Miller vs. Oregon State (Nov. 26, 2014)  
5, K.C. Ross-Miller vs. Middle Tennessee (Dec. 29, 2014)  
5, Antoine Mason at LSU (Feb. 5, 2015)  
**5, Malik Dunbar vs. UNC Asheville (Dec. 4, 2018)**  
**5, Chuma Okeke vs. Murray State (Dec. 22, 2018)**  
**5, Chuma Okeke vs. North Florida (Dec. 29, 2018)**

## MOST BLOCKS TEAM

- 12, at Missouri (Jan. 10, 2017)  
**12, vs. UNC Asheville (Dec. 4, 2018)**
- 11, vs. Boston College (Dec. 12, 2016)  
10, vs. Gardner-Webb (Dec. 6, 2017)  
10, at Murray St. (Dec. 19, 2017)  
10, vs. Cornell (Dec. 30, 2017)

## MOST BLOCKS INDIVIDUAL

- 7, Horace Spencer at Arkansas (Feb. 17, 2016)
- 6, Horace Spencer vs. Oklahoma State (Jan. 30, 2016)  
6, Horace Spencer vs. Boston College (Dec. 12, 2016)  
6, Anfernee McLemore vs. Gardner-Webb (Dec. 6, 2017)  
6, Anfernee McLemore at Missouri (Jan. 24, 2018)

SEC TOURNAMENT BRACKET



March 13-17 • Bridgestone Arena • Nashville, TN

**First Round** Wednesday, March 13    
 **Second Round** Thursday, March 14    
 **Quarterfinals** Friday, March 15    
 **Semifinals** Saturday, March 16    
 **Championship** Sunday, March 17



## AUBURN AT THE SEC TOURNAMENT ALL-TIME

**1933 • ATLANTA, GA.**

Feb. 24 LSU L, 57-33

**1934 • ATLANTA, GA.**

Feb. 23 Tennessee L, 43-26

**1936 • KNOXVILLE, TENN.**

Feb. 28 Georgia W, 43-26

Feb. 29 Tennessee L, 43-25

**1938 • BATON ROUGE, LA.**

March 3 LSU L, 60-34

**1939 • KNOXVILLE, TENN.**

March 1 Tulane W, 43-30

March 2 Tennessee L, 49-35

**1940 • KNOXVILLE, TENN.**

Feb. 28 Georgia L, 48-41

**1941 • LOUISVILLE, KY.**

Feb. 28 Alabama L, 38-16

**1942 • LOUISVILLE, KY.**

Feb. 26 Vanderbilt W, 36-34

Feb. 27 Tulane W, 45-36

Feb. 28 Kentucky L, 40-31

**1943 • LOUISVILLE, KY.**

Feb. 25 LSU L, 67-38

**1945 • LOUISVILLE, KY.**

Feb. 29 Tennessee L, 56-24

**1946 • LOUISVILLE, KY.**

Feb. 28 Kentucky L, 69-24

**1947 • LOUISVILLE, KY.**

Feb. 28 Kentucky L, 84-18

**1948 • LOUISVILLE, KY.**

March 4 Tulane L, 47-40

**1949 • LOUISVILLE, KY.**

March 4 Kentucky L, 70-39

**1950 • LOUISVILLE, KY.**

March 3 LSU L, 73-45

**1951 • LOUISVILLE, KY.**

March 2 Kentucky L, 84-54

**1952 • LOUISVILLE, KY.**

Feb. 28 Alabama L, 63-49

**1979 • BIRMINGHAM, ALA. • 9 SEED**

Feb. 28 Vanderbilt W, 59-53

March 1 Georgia W, 95-91 (4OT)

March 2 Tennessee L, 74-65

**1980 • BIRMINGHAM, ALA. • 9 SEED**

Feb. 28 Vanderbilt W, 59-53

**1981 • BIRMINGHAM, ALA. • 9 SEED**

March 4 Florida L, 50-48 (OT)

**1982 • LEXINGTON, KY. • 8 SEED**

March 3 Mississippi State W, 38-36 (OT)

March 4 Kentucky L, 89-66

**1983 • BIRMINGHAM, ALA. • 8 SEED**

March 10 Alabama L, 62-61

**1984 • NASHVILLE, TENN. • 2 SEED**

March 8 Vanderbilt W, 59-58

March 9 Tennessee W, 60-58

March 10 Kentucky L, 51-49

**1985\* • BIRMINGHAM, ALA. • 8 SEED**

March 6 Ole Miss W, 68-60

March 7 LSU W, 58-55

March 8 Florida W, 43-42

March 9 Alabama W, 53-49 (OT)

**\* CHAMPIONS****1986 • LEXINGTON, KY. • 2 SEED**

March 6 Mississippi State L, 65-63

**1987 • ATLANTA, GA. • 5 SEED**

March 6 Kentucky W, 79-72

March 7 Alabama L, 87-68

**1988 • BATON ROUGE, LA. • 2 SEED**

March 11 Georgia L, 65-60

**1989 • KNOXVILLE, TENN. • 10 SEED**

March 9 Ole Miss L, 80-68

**1990 • ORLANDO, FLA. • 6 SEED**

March 9 LSU W, 78-76

March 10 Alabama L, 87-71

**1991 • NASHVILLE, TENN. • 7 SEED**

March 8 LSU W, 92-77

March 9 Alabama L, 77-59

**1993 • LEXINGTON, KY. • 3 SEED (WEST)**

March 11 Tennessee L, 78-76

**1994 • MEMPHIS, TENN. • 6 SEED (WEST)**

March 10 Vanderbilt W, 81-56

March 11 Alabama L, 83-55

**1995 • ATLANTA, GA. • 4 SEED (WEST)**

March 9 South Carolina W, 81-66

March 10 Kentucky L, 93-81

**1996 • NEW ORLEANS, LA. • 5 SEED (WEST)**

March 7 Vanderbilt W, 68-65

March 8 Mississippi State L, 69-58

**1997 • MEMPHIS, TENN. • 3 SEED (WEST)**

March 6 Tennessee W, 67-54

March 7 Kentucky L, 92-50

**1998 • ATLANTA, GA. • 3 SEED (WEST)**

March 5 Florida L, 68-64

**1999 • ATLANTA, GA. • 1 SEED (WEST)**

March 5 Alabama W, 93-61

March 6 Kentucky L, 69-57

**2000 • ATLANTA, GA. • 2 SEED (WEST)**

March 10 Florida W, 78-70

March 11 South Carolina W, 77-72 (OT)

March 12 Arkansas L, 75-67

**2001 • NASHVILLE, TENN. • 5 SEED (WEST)**

March 8 Tennessee L, 73-66

**2002 • ATLANTA, GA. • 6 SEED (WEST)**

March 7 Florida L, 81-63

**2003 • NEW ORLEANS, LA. • 2 SEED (WEST)**

March 13 Tennessee W, 66-53

March 14 Kentucky L, 78-58

**2004 • ATLANTA, GA. • 4 SEED (WEST)**

March 11 Georgia L, 73-59

**2005 • ATLANTA, GA. • 6 SEED (WEST)**

March 10 Vanderbilt W, 77-73

March 11 LSU L, 89-58

**2006 • NASHVILLE, TENN. • 5 SEED (WEST)**

March 9 Vanderbilt L, 76-71

**2007 • ATLANTA, GA. • 4 SEED (WEST)**

March 8 Georgia L, 80-65

**2008 • ATLANTA, GA. • 6 SEED (WEST)**

March 13 Vanderbilt L, 93-82

**2009 • TAMPA, FLA. • 2 SEED (WEST)**

March 13 Florida W, 61-58

March 14 Tennessee L, 94-85

**2010 • NASHVILLE, TENN. • 5 SEED (WEST)**

March 11 Florida L, 78-69

**2011 • ATLANTA, GA. • 5 SEED (WEST)**

March 10 Georgia L, 69-51

**2012 • NEW ORLEANS, LA. • 10 SEED**

March 8 Ole Miss L, 68-54

**2013 • NASHVILLE, TENN. • 14 SEED**

March 13 Texas A&amp;M L, 71-62

**2014 • ATLANTA, GA. • 12 SEED**

March 12 South Carolina L, 74-56

**2015 • NASHVILLE, TENN. • 13 SEED**

March 11 Mississippi State W, 74-68

March 12 Texas A&amp;M W, 66-59

March 13 LSU W, 73-70 (OT)

March 14 Kentucky L, 91-67

**2016 • NASHVILLE, TENN. • 13 SEED**

March 9 Tennessee L, 97-59

**2017 • NASHVILLE, TENN. • 11 SEED**

March 11 Missouri L, 86-83 (OT)

**2018 • ST. LOUIS, MO. • 1 SEED**

March 9 Alabama L, 81-63

**AUBURN IN THE SEC TOURNAMENT**

» Auburn is 26-38 (.406) in the SEC Tournament since its renewal in 1979. Overall, the Tigers have a 30-55 (.353) mark in the tournament. Auburn has won one SEC Tournament title in program history as the eighth-seeded Tigers became the first team to win four games in four days to take home the championship in 1985. Additionally, Auburn finished as the runner-up twice (1984, 2000).

» The Tigers won three games in a single SEC Tournament for the first time since their title in 1985 in Bruce Pearl's first season on the Plains in 2015 as No. 13 seed Auburn defeated 12th-seeded Mississippi State 74-68, No. 5 seed Texas A&M 66-59 and No. 4 seed LSU 73-70 in overtime before falling to top-ranked and undefeated Kentucky 91-67 in the semifinals in Nashville's Bridgestone Arena.

» Prior to 2015, Auburn had only won three SEC Tournament games in the previous 14 years combined. In three appearances since 2015, the Tigers are 0-3, losing 97-59 to Tennessee in Nashville in 2016, 86-83 to Missouri in overtime in Nashville in 2017 and 81-63 to Alabama in St. Louis, Mo., last year. Since making it to the championship game in 2000, the Tigers are 6-18 in the tournament, with three of the wins coming in 2015.

**AUBURN IN THE MUSIC CITY**

» Auburn is 24-63 all-time in the city of Nashville, Tenn., including a 64-53 at Vanderbilt on Feb. 16 in its only previous game in the Music City this season. The Tigers are 6-9 in SEC Tournament games, 17-52 at Vanderbilt, 1-0 vs. St. Louis, 0-1 vs. Middle Tennessee and 0-1 vs. Western Kentucky. The Tigers' three wins in the 2015 SEC Tournament broke an 11-game losing streak in Nashville that dated back to No. 11 Auburn winning 86-80 at 24th-ranked Vanderbilt on Feb. 16, 2000.

**TIGERS IN SEC TOURNAMENT IN TENN.**

» Auburn is 10-15 in 15 previous SEC Tournament appearances when the event has been held in the state of Tennessee.

**SEC TOURNAMENT UNDER PEARL**

» Auburn is 3-4 in four previous SEC Tournament appearances under head coach Bruce Pearl. The Tigers have lost four straight tournament games after winning three games a single SEC Tournament for the first time in 30 years to advance to the semifinals in Pearl's first season on The Plains in 2015.

» Pearl is just the third coach to win three games in a single conference tournament in program history. Hall of Fame coach and current color analyst for radio broadcasts on the Auburn Sports Network Sonny Smith led Auburn to the 1985 SEC Tournament title as the Tigers became the first team to win four games in four days to take home the crown after beating Alabama 53-49 in overtime in the title game. Coach Mike Papke, with Fob James Sr. as his captain, won three games in the 1928 Southern Conference Tournament following capturing the conference regular-season title that season before losing to Ole Miss 32-31 in the championship game.

**BRUCE PEARL IN BRIDGESTONE ARENA**

» Bruce Pearl is 12-6 coaching at Bridgestone Arena, including a 5-5 mark in the SEC Tournament. Pearl is 3-4 at the venue as Auburn's head coach, including 3-3 in SEC Tournament action.

**BP at Bridgestone**

Nov. 30, 2005	Murray State	W, 64-53
Mar. 10, 2006	^ South Carolina	L, 79-71
Nov. 13, 2006	Fordham	W, 78-71
Nov. 14, 2006	UNC-Wilmington	W, 87-75
Dec. 18, 2006	#15 Oklahoma State	W, 79-77
Dec. 15, 2007	Western Kentucky	W, 88-82
Dec. 16, 2008	#24 Marquette	W, 80-68
Dec. 11, 2009	Middle Tennessee	W, 75-54
Mar. 11, 2010	^ LSU	W, 59-49
Mar. 12, 2010	^ Ole Miss	W, 76-65
Mar. 13, 2010	^ #2 Kentucky	L, 74-45
Mar. 11, 2015	^ Mississippi State	W, 74-68
Mar. 12, 2015	^ Texas A&M	W, 66-59
Mar. 13, 2015	^ LSU	W, 73-70 (OT)
Mar. 14, 2015	^ #1 Kentucky	L, 91-67
Dec. 12, 2015	Middle Tennessee	L, 88-81 (OT)
Mar. 9, 2016	^ Tennessee	L, 97-59
Mar. 8, 2017	^ Missouri	L, 83-80 (OT)

^ - SEC Tournament

**AU OVERALL / SEC PLAY**



Scoring Offense	80.1	76.4
Scoring Defense	68.5	71.4
Scoring Margin	+11.6	+5.0
FG Pct.	.449	.438
FG Pct. Defense	.428	.440
3-pt. FG Pct.	.375	.394
3-pt. FG Pct. Defense	.341	.335
FT Pct.	.705	.728
Rebounds Per Game	35.4	32.6
Opp. Rebounds Per Game	35.3	36.4
Rebound Margin	+0.1	-3.8
Assists Per Game	14.7	13.1
Turnovers Per Game	12.6	11.9
Opp. Turnovers Per Game	17.7	15.4
Turnover Margin	+5.1	+3.4
Assist/Turnover Ratio	1.2	1.1
Steals Per Game	9.2	8.3
Blocks Per Game	4.9	3.9

**TOTAL +/-**

	Last Game	Season	Avg.
#0 Spencer	+1	+164	+5.3
#1 Harper	+0	+320	+10.3
#2 Brown	+6	+274	+8.8
#3 Purifoy	-8	+16	+0.8
#4 Dunbar	-1	+143	+4.8
#5 Okeke	+12	+322	+10.4
#10 Doughty	+5	+222	+7.2
#12 McCormick	+2	+92	+3.1
#14 Cook	DNP	-2	+0.3
#20 Parker	DNP	+1	+0.1
#21 Williams	DNP	-14	-2.0
#22 Macoy	DNP	-12	-1.1
#24 McLemore	+3	+199	+6.4
#33 Maasdorp	DNP	-28	-2.8
#41 Blackstock	DNP	-13	-1.3
#50 Wiley	DNP	+88	+4.2
#54 Collier	DNP	-10	-1.3

**PRE-GAME QUOTES**

**Head Coach Bruce Pearl**

On Chuma Okeke's game vs. Tennessee...  
 "He took over the game at times against player of the year type guys like Admiral Schofield and Grant Williams. And none of us were surprised. Coach Barnes wasn't surprised. He knows how great a player Chuma is."

On if Auburn is playing it's best basketball...  
 "I would say we are. Part of it is playing against quality opponents and be in position to do those things. Going to our strengths and staying away from our weaknesses is the biggest thing."

**Bryce Brown, G, Sr.**

On how far he thinks this team can go...  
 "I feel like we can go as far as we want. We don't have anything that's holding us back. I feel like we're close to playing our best basketball."

**PLAYER TO WATCH: CHUMA OKEKE**

Chuma Okeke has elevated his game another level since SEC play began. The Atlanta, Ga. native has scored in double figures in 15 of the last 16 games, during which he is averaging 13.8 points, 7.4 rebounds and 1.6 steals per game. Okeke has made a 3-pointer in 14 of the last 15 games, including 12 straight from Jan. 19-Feb. 27. In those 15 games, he is 25-of-58 (43.1 percent) from long range.



## 2018-19 GAME LEADERS

### Led Team in Scoring

Bryce Brown	14
Jared Harper	9
Chuma Okeke	6
Samir Doughty	1
J'Von McCormick	1
Anfernee McLemore	1
Austin Wiley	1

### Led Team in Rebounding

Chuma Okeke	17
Austin Wiley	7
Horace Spencer	5
Anfernee McLemore	4
Samir Doughty	2
Malik Dunbar	1

### Led Team in Assists

Jared Harper	28
Chuma Okeke	3
Bryce Brown	1
Samir Doughty	1
J'Von McCormick	1
Horace Spencer	1

### Led Team in Steals

Chuma Okeke	12
Samir Doughty	12
Jared Harper	10
Malik Dunbar	8
J'Von McCormick	6
Bryce Brown	4
Danjel Purifoy	4
Horace Spencer	3
Anfernee McLemore	2

### Led Team in Blocks

Chuma Okeke	9
Austin Wiley	9
Anfernee McLemore	8
Horace Spencer	7
Malik Dunbar	4
Samir Doughty	2

## DOUBLE-DOUBLE LIST

### Chuma Okeke (5)

- 19 pts, 10 reb vs. Washington (Nov. 9)
- 14 pts, 12 reb vs. Missouri (Jan. 30)
- 12 pts, 14 reb at LSU (Feb. 9)
- 23 pts, 11 reb vs. Ole Miss (Feb. 13)
- 17 pts, 14 reb at Alabama (March 5)

### Jared Harper (2)

- 20 pts, 13 ast vs. South Alabama (Nov. 6)
- 12 pts, 10 ast vs. Murray State (Dec. 22)

### Horace Spencer (1)

- 14 pts, 17 reb vs. Miss. College (Nov. 14)

### Austin Wiley (1)

- 17 pts, 10 reb vs. Murray State (Dec. 22)

## AUBURN IN THE SEC TOURNAMENT BY OPPONENT

Auburn has played 14 different opponents in SEC Tournament action all-time. Kentucky is the Tigers' most played opponent in the SEC Tournament as Auburn has posted a 1-13 record in 14 tournament games against the Wildcats. Auburn's six wins over Vanderbilt in eight SEC Tournament matchups are its most over any opponent in the history of the tournament.

Below is an opponent-by-opponent breakdown of Auburn's all-time SEC Tournament record.

Opponent	Record	Current Streak	Last Game	Last Win
Alabama	2-8	L,1	2018	1999
Arkansas	0-1	L,1	2000	-
Florida	3-4	L,1	2010	2009
Georgia	3-5	L,4	2011	1980
Kentucky	1-13	L,5	2015	1987
LSU	4-5	W,1	2015	2015
Mississippi State	2-2	W,1	2015	2015
Missouri	0-1	L,1	2017	--
Ole Miss	1-2	L,2	2012	1985
South Carolina	2-1	L,1	2014	2000
Tennessee	3-9	L,2	2016	2003
Texas A&M	1-1	W,1	2015	2015
^Tulane	2-1	L,1	1948	1942
Vanderbilt	6-2	L,2	2008	2005

### AS GOOD AS IT HAS EVER BEEN

» Auburn has compiled a 48-17 (.738) record over the last two seasons, including a 24-12 (.667) mark in the SEC. The Tigers went 26-8 and claimed the third regular-season SEC championship (1960, 1999 and 2018) in program history with a 13-5 conference record last season before advancing to the second round of the NCAA Tournament. Auburn enters the SEC Tournament with a 22-9 mark after finishing 11-7 in the SEC. It is the third time the Tigers have won 11+ SEC games in at least two straight seasons in program history. Auburn and Tennessee are the only two teams that have won at least 11 SEC games in each of the last two seasons and the Tigers' 24 SEC wins over that span are tied with LSU for third in the conference, only trailing Tennessee (28) and Kentucky (25).

2018: 13 SEC wins

2019: 11 SEC wins

1975: 12 SEC wins

1976: 11 SEC wins

1958: 11 SEC wins

1959: 12 SEC wins

1960: 12 SEC wins

» This is the third time in program history that the Tigers have won 20-plus games in at least two straight seasons. They strung together three-straight 20-win seasons from 1983-84 to 1985-86, winning 20 games in 1983-84 and 22 games in 1984-85 and 1985-86. Auburn won a program record 29 games in 1998-99 and won 24 games in 1999-2000. The Tigers are two wins away from winning 50 games in a two-year stretch for just the second time all-time, joining the 1998-99 and 1999-2000 squads that combined to win 53 games. Auburn, Kentucky, Mississippi State and Tennessee are the only four SEC teams that have won at least 22 games in each of the last two seasons. Auburn won 18 games two years ago and currently has won 66 games in the last three seasons, which is the third-most wins over a three-year stretch in school history.

2017-18: 26 overall wins

2018-19: 22 overall wins

1998-99: 29 overall wins

1999-2000: 24 overall wins

1983-84: 20 overall wins

1984-85: 22 overall wins

1985-86: 22 overall wins

### Most wins in a three-year period

Seasons	Wins
1998-99 to 2000-01	71
1997-98 to 1999-00	69
<b>2016-17 to 2018-19</b>	<b>66</b>
1983-84 to 1985-86	64
1984-85 to 1986-87	62
1996-97 to 1998-99	61

### Most wins in a two-year period

Seasons	Wins
1998-99 & 1999-2000	53
<b>2017-18 &amp; 2018-19</b>	<b>48</b>

» After recording the second-most wins in program history with a 26-8 record last season and currently sitting at 22-9, which is tied for the fifth-most wins in program history, the Tigers have recorded back-to-back 20-win seasons for just the third time and only their 11th 20-win season in program history.

### Most Wins in Program History

Year	Record	Year	Record
1998-99	29-4	2002-03	22-12
2017-18	26-8	1985-86	22-11
2008-09	24-12	1984-85	22-12
1999-2000	24-10	<b>2018-19</b>	<b>22-9</b>

» Auburn has won at least 22 regular-season games in a season for just the third time in program history and has posted consecutive seasons with at least 22 regular-season wins for the first time ever after recording a 25-6 mark in the regular season last year.

**Most regular-season wins in program history**

Seasons	Record
1998-99	26-2
2017-18	25-6
2018-19	22-9
2008-09	21-10
1999-2000	21-8

**CLOSING TIME**

» Auburn ended the regular season by winning its last four games, all by six points or less. The Tigers won 78-75 at Georgia on Feb. 27, defeated Mississippi State 80-75 on March 2, won 66-60 at Alabama on March 5 and picked up its first win over an AP top-5 team since 1995 by defeating No. 5 Tennessee 84-80 at Auburn Arena last Saturday. It is the first time the Tigers have won four straight games, all by six points or less, since the 1985-86 season when they won five straight such games, winning 69-64 against Mississippi State on Feb. 12, 71-69 vs. #18 Alabama on Feb. 15, winning 87-86 in overtime at Georgia on Feb. 19, defeating Ole Miss 75-73 on Feb. 22 and winning 92-86 at LSU on Feb. 26.

» Auburn was 2-5 in games decided by six points or less on the season until its current four-game winning streak.

**DOUBLE-DIGIT COMEBACKS**

» Auburn defeated No. 5 Tennessee 84-80 in the regular-season finale after trailing the Volunteers 35-24 with 5:56 remaining in the first half. From that point on, the Tigers outscored Tennessee 60-45 the rest of the way for the victory. In their previous game, the Tigers won at Alabama 66-60 after falling behind by 13 points at 29-16 with 5:23 left in the first half. It is the first time Auburn has won consecutive games after trailing by double digits since the Tigers defeated Ole Miss 85-70 after trailing by 10 in the first half and won 76-68 at Mississippi State after trailing by 13 in the second half last year.

» Prior to the Tigers' previous two games, their largest come-from-behind victory of the season was a seven-point comeback against UAB on Dec. 15 when they won 75-71 in overtime after trailing 45-38 with 11:56 left in the game.

» The last two games are also the Tigers' first two wins of the season in nine games when trailing at halftime.

**100 SEC WINS ... AND COUNTING**

» With a win at Vanderbilt on Feb. 16, Auburn head coach Bruce Pearl picked up his 100th SEC win. Pearl became the 23rd coach in conference history to amass 100 victories and just the fifth to accomplish the feat while coaching two schools.

» The other coaches to have 100 SEC wins while leading two programs include C.M. Newton (195, Alabama and Vanderbilt), Tubby Smith (139, Georgia and Kentucky), Don DeVoe (110, Tennessee and Florida) and John Mauer (103, Tennessee and Florida).

» Coach Pearl is one of just two active coaches to tally 100 conference wins in the league, joining Kentucky head coach John Calipari.

**LET IT FLY**

» Auburn, which leads the SEC and is sixth nationally with 11.1 made 3s per game and is second in the league with a 37.5 3-point field-goal percentage, which is on pace to be sixth in program history, has made 343 3-pointers this season, setting a new program record for 3-pointers in a season at Alabama on March 5, breaking the old mark of 324 triples from last season. The Tigers' 343 triples are fourth on the SEC's single-season 3-point list. Auburn is the only school that has multiple seasons ranked in the top 8 in SEC history in terms of 3-point field goals made. The Tigers led the league with 11.5 3-pointers (207-of-525) and was second with a 39.4 percent 3-point field-goal percentage in SEC play.

» To put in perspective how many more 3-pointers the Tigers have made than any other team in the SEC, if Auburn did not make a 3-point field goal in the next nine games, the Tigers would be averaging 8.58 3s per game, which is still more than Mississippi State, which currently ranks second in the SEC with 8.52 treys per game. Auburn is on pace to break the current SEC record of 10.04 3-pointers made per game by Kentucky in 1990 by over 1.0 3-pointers per game.

» The Tigers have made double-digit 3-pointers in 19 of 31 games this season, including 12 of 18 SEC games. Prior to topping 300 3-pointers in each of the last two years, Auburn had not previously done so in program history. The Tigers have made double-digit 3s in 64 of 163 games (39.3 percent) under head coach Bruce Pearl. Prior to Pearl's arrival, the Tigers had just 124 games with at least 10 3s in 855 games since the creation of the 3-point shot in college basketball for the 1986-87 season (14.5 percent).

» Auburn has five games this season with at least 15 3-pointers, including 17 3s against Arkansas on Feb. 20, which matches the Tigers' record for the most 3-point field goals in an SEC game, set last season against Vanderbilt. Of Auburn's seven SEC games with at least 15 3-pointers all-time, three came in the final 12 games of the regular season. The Tigers only had nine games with 15 3-pointers all-time prior to this season. Of those nine, five came in Bruce Pearl's first four

**KENPOM.COM CORNER**

Adjusted Efficiency Margin		
Value	SEC	NCAA
+21.9	3rd	14th

Adjusted Offensive Efficiency		
Points scored per 100 possessions		
Value	SEC	NCAA
117.9	3rd	12th

Adjusted Defensive Efficiency		
Points allowed per 100 possessions		
Value	SEC	NCAA
96.1	4th	39th

seasons, giving Auburn 10 of its 14 games with 15 or more 3-pointers all-time in Pearl's five seasons.

**Most 3-Pointers Made in Auburn History**

Rank	Year	3FGM	3PG
1.	2018-19	343	11.1
2.	2017-18	324	9.5
3.	2016-17	289	9.0
4.	1995-96	287	9.0
5.	2008-09	278	7.7

**Most 3-Pointers Made in SEC History**

Rank	Team (Year)	3FGM
1.	Arkansas (1995)	361
2.	Florida (2012)	357
3.	Vanderbilt (2017)	346
4.	<b>Auburn (2019)</b>	<b>343</b>
5.	Kentucky (1993)	340
6.	Mississippi State (2010)	329
7.	Tennessee (2007)	327
8.	Auburn (2018)	324

» At 11.1 3-pointers per game, Auburn is on pace to finish with the 26th-best mark in NCAA history for 3s made per game in a season. The Tigers are currently on pace to be the only SEC team to total 11.1 3-pointers per game in a season.

» Auburn leads the SEC, outscoring its opponents by 8.806 points per game from beyond the arc. This is 3.1 points per game better than any other SEC team.

**OFF THE COURT: ANFERNEE MCLEMORE**

Anfernee McLemore is the perfect embodiment of what it means to be a student-athlete at Auburn University. The two-time Academic Top Tiger honoree recently served on the prestigious Southeastern Conference Men's Basketball Leadership Council. He also has logged hours at the "Breakfast Club" where he serves as a role model for young kids in the Auburn community.



**DYNAMIC BACKCOURT**

» Auburn has been led so far this season by its dynamic backcourt of Bryce Brown and Jared Harper. The duo is averaging 30.9 points and 5.9 3-point field goals per game. The pair has been even better in conference play, averaging 31.3 points and 5.9 3-pointers on 40.0 percent shooting from deep. Brown (3.4; 2nd, 40.2; 2nd) and Harper (2.5; 3rd, 38.0; 3rd) both rank in the top three in the SEC in 3-point field goals per game and 3-point field-goal percentage. They are the only pair of teammates to rank in the top 3 in the SEC in either statistical category, much less both. They have made 182 3s, which is more than 24 DI teams.

**Highest-Scoring Duos in the SEC**

Players	Team	Total Pts	PPG
Williams/Schofield	Tennessee	1,104	35.6
Tyree/Davis	Ole Miss	1,055	34.0
Gafford/Joe	Arkansas	962	31.0
Brown/Harper	Auburn	957	30.9

» The duo has combined for 15 20-point games this season, including Auburn's win over Xavier in the first round of the Maui Invitational when Brown scored 26 and Harper added 25, season highs for each at the time. The pair has each had a 30-plus-point game this season. Against Dayton on Dec. 8, Brown scored a career-high 34 points, including 22 first-half points, on 10-of-18 field goals, 6-of-13 from 3-point range and 8-of-9 from the free-throw line, while Harper added 20 points on 4-of-7 shooting from long range and 6-of-6 from the free-throw line. In Auburn's win over UAB on Dec. 15, Harper scored a career-high 31 points, including 23 of the Tigers' last 30 points over the final 9:23 of regulation and overtime.

» Bryce Brown's 34 points vs. Dayton are the most by a Tiger since Toney Douglas scored 38 points against Nicholls State on Nov. 24, 2004, and are tied with Isaiah Joe of Arkansas for the third-most points scored in the SEC this season. He is sixth in the SEC averaging 15.7 ppg, while Harper is ninth at 15.2 points per game.

» Brown led the SEC with a 43.4 3-point field-goal percentage and with 3.5 3-point FGM in SEC play, while Harper was tied for fourth making 2.4 3s per game on 35.8 percent shooting from deep.

**DOWNTOWN BRYCE BROWN**

» Bryce Brown became Auburn's all-time career 3-point king in the Tigers' final game of the Maui Invitational against Arizona passing the old mark of 262 3-pointers by Wesley Person. The record breaker came with 5:00 remaining in the game and gave Auburn a 66-51 lead. Brown has now made 345 career 3-pointers, passing Ole Miss' Chris Warren (334 career 3s; 2008-11) for fifth in SEC history. He has the fifth-most career 3-pointers among all active DI players.

» Brown scored seven points at Alabama to become the 11th player in Auburn history to reach 1,500 career points. After adding 16 points in the regular-season finale against Tennessee, his 1,522 career points put him just eight points behind current Auburn graduate assistant and 10-year NBA veteran Marquis Daniels (1,530 career points; 1999-2003) to move into Auburn's top 10 for career scoring.

**All-Time Scoring List (Auburn)**

9.	Jeff Moore	1984-88	1,549
10.	Marquis Daniels	1999-2003	1,532
11.	<b>Bryce Brown</b>	<b>2015-P</b>	<b>1,522</b>
12.	Scott Pohlman	1997-2001	1,442

» Brown, who has made at least four 3-pointers in 15 of 31 games this season, is the SEC's eighth-leading scorer in conference play at 15.9 points per game and leads the league in SEC play with a 43.4 3-point field-goal percentage and 3.5 made 3s per game. He averaged 20.3 points and hit 13 3s in three games in the Maui Invitational. Brown extended his own Auburn career record with his 24th game with at least five made 3s, including nine this season, against Mississippi State on March 2. He is second in the SEC averaging 3.4 made 3s per game this season. He averaged 18.1 points on 50.3 3-point shooting in SEC home games over his last two seasons.

**AWARD CASE**

**Bryce Brown**

Second Team All-SEC (Coaches)  
SEC Player of the Week (Nov. 26)  
Jerry West Award Watch List  
Preseason All-SEC Second Team

**Samir Doughty**

Top Impact Transfer (Jon Rothstein)

**Jared Harper**

Second Team All-SEC (Coaches)  
Second Team All-SEC (Media)  
Lute Olson Player of the Year Mid-Season List  
Bob Cousy Award Watch List  
Preseason All-SEC Second Team  
Maui Invitational All-Tournament Team

**Chuma Okeke**

Top-20 Breakout Player (Jon Rothstein)  
SEC Player of the Week (Nov. 12)

**Austin Wiley**

Kareem Abdul-Jabbar Award Watch List

» Brown is 345-of-890 (.388) from 3-point range in his career. He has 104 3-pointers on the season, which is third on Auburn's single-season 3-point field goals list, only trailing his 107 triples from last season and Lance Weems' school record 108 3-point field goals in 1995-96. Brown's three triples at LSU on Feb. 9 gave him 81 on the season, which surpassed his total from his freshman season and Lance Weems in 1994-95 for eighth-most in a season in Auburn history. He is the only player in school history to have three of Auburn's top 10 seasons for 3FGM and has accounted for two of the four seasons with at least 100 3-pointers in program history as he currently has seasons that rank second, third and tied for ninth. Last season, he made 107 triples, coming within one 3-pointer of Lance Weems' school record, and he set an Auburn freshman record with 78 3-pointers in 2015-16. His 890 3-pointers attempted are fifth-most in SEC history.

**All-Time 3-Pointers Made (SEC)**

1.	Chris Lofton (UT)	2005-08	431
2.	Shan Foster (VU)	2005-08	367
3.	Pat Bradley (AR)	1996-99	366
4.	Allan Houston (UT)	1990-93	346
5.	<b>Bryce Brown (AU)</b>	<b>2015-P</b>	<b>345</b>
6.	Chris Warren (OM)	2008-11	334
7.	Kenny Boynton (UF)	2009-13	333
8.	John Jenkins (VU)	2010-12	306
9.	Ronnie McMahon (VU)	1992-95	296
10.	Scott Draud (VU)	1987-91	288
	Lee Humphrey (UF)	2004-07	288

**All-Time 3-Pointers Made (Auburn)**

1.	<b>Bryce Brown</b>	<b>2015-P</b>	<b>345</b>
2.	Wesley Person	1990-94	262
3.	Lance Weems	1992-96	240
4.	Ronnie Battle	1989-93	236
5.	Frankie Sullivan	2008-13	228
6.	Scott Pohlman	1997-2001	206
7.	<b>Jared Harper</b>	<b>2016-P</b>	<b>193</b>
8.	Tay Waller	2008-10	187
9.	Daymeon Fishback	1996-2000	185
10.	DeWayne Reed	2006-10	184

**GAMEDAY EXPERIENCE: AUBURN ARENA**

Built at a cost of \$86 million, Auburn Arena seats 9,121 fans for basketball games. Auburn Arena replaced the old Beard-Eaves Memorial Coliseum as the home of Tiger basketball for the 2010-11 season. The furthest seat in Auburn Arena is just 43 feet away from the court. Two-thirds of the seats are less than 27 feet in elevation from courtside offering a home environment that is unrivaled.



**Single-Season 3-Pointers Made (Auburn)**

1.	Lance Weems	1995-96	108
2.	<b>Bryce Brown</b>	<b>2017-18</b>	<b>107</b>
3.	<b>Bryce Brown</b>	<b>2018-19</b>	<b>104</b>
4.	Tay Waller	2008-09	100
5.	KT Harrell	2014-15	98
6.	Wesley Person	1993-94	93
7.	Tay Waller	2009-10	87
8.	Keenan Carpenter	1988-89	84
9.	Lance Weems	1994-95	78
	<b>Bryce Brown</b>	<b>2015-16</b>	<b>78</b>
	<b>Jared Harper</b>	<b>2018-19</b>	<b>78</b>

**CHEF HARPER WITH THE POP, BOY**

» Jared Harper, who was named to the Lute Olson Award Mid-Season Watch List earlier this season, led Auburn with 22 points and five assists in the Tigers win at Georgia on Feb. 27. It is Harper's 18th career 20-point game, including eight this season. Harper scored 16 points in the Tigers' win at Alabama on March 5, passing Stan Pietkiewicz (1,265 career points; 1974-78) for 20th on Auburn's career scoring list. After scoring 16 points and dishing out eight assists in the regular-season finale against No. 5 Tennessee, he has scored in double figures in nine straight games and 16 of the last 17, including leading the Tigers with 16 points and eight assists at Vanderbilt on Feb. 16. The only game he did not score in double figures during that span was in the Tigers' game against Florida on Feb. 5 when he scored eight points in 27 minutes after missing some time in the first half with an ankle injury. He has played at least 30 minutes in Auburn's other 17 SEC games. The junior scored 12 points at Kentucky on Feb. 23. Harper is averaging 15.8 points and 5.2 assists over the last 17 games.

» The Tigers' point guard is ninth in the SEC with 15.2 points per game and second in the SEC and 23rd nationally with 5.9 assists per game, while playing 33.5 minutes per game, which is fifth in the SEC. He is also fifth in the league with an 82.0 free-throw percentage and is third with a 38.0 3-point percentage and an average of 2.5 made 3s per game.

» Auburn has scored 468 points off of Harper's assists this season. Harper has made or assisted on 325 of Auburn's 857 made field goals this season (37.9 percent). Harper's 463 career assists lead all active SEC players and are sixth among all DI juniors.

» Harper has five career games with double-digit assists, including three this season, and he is third in the SEC with a 2.5 assist-to-turnover ratio. His 183 assists this season are sixth on Auburn's single-season assists list and just two behind his career-high 185 assists from a season ago. Harper and Gerald White, who is Auburn's career assists leader, are the only two players in program history with two seasons with at least 175 assists.

**All-Time Assists (Auburn)**

1.	Gerald White	1983-87	624
2.	Wes Flanigan	1993-97	573
3.	Doc Robinson	1996-2000	568
4.	Quantez Robertson	2005-09	529
5.	Eddie Johnson	1973-77	499
6.	DeWayne Reed	2006-10	477
7.	Reggie Gallon	1989-93	466
8.	<b>Jared Harper</b>	<b>2016-P</b>	<b>463</b>

**Single-Season Assists (Auburn)**

1.	Gerald White	1985-86	221
2.	Wes Flanigan	1995-96	214
3.	Jamison Brewer	2000-01	187
4.	<b>Jared Harper</b>	<b>2017-18</b>	<b>185</b>
	Gerald White	1984-85	185
6.	<b>Jared Harper</b>	<b>2018-19</b>	<b>183</b>
7.	Doc Robinson	1999-2000	175
8.	Doc Robinson	1998-99	166

» Harper has made 378 free throws in his career, moving past Chris Denson for third on Auburn's career free throws made list. He is fifth in the SEC with an 82.0 free-throw percentage.

**All-Time Free Throws Made (Auburn)**

1.	John Mengelt	1968-71	496
2.	Eddie Johnson	1973-77	410
3.	<b>Jared Harper</b>	<b>2016-P</b>	<b>378</b>

» Harper became the 38th member of Auburn's 1,000-point club in Auburn's last nonconference game against North Florida. Since then, Harper has risen to 20th on the all-time list.

**All-Time Scoring List (Auburn)**

18.	Gary Redding	1972-76	1,334
19.	Doc Robinson	1996-2000	1,332
20.	<b>Jared Harper</b>	<b>2016-P</b>	<b>1,285</b>
21.	Stan Pietkiewicz	1974-78	1,265

**1,000 Points and 400 Assists (Auburn)**

Player	Years	Points	Assists
Eddie Johnson	1973-77	1,988	499
Dewayne Reed	2006-10	1,426	468
Doc Robinson	1996-00	1,322	568
<b>Jared Harper</b>	<b>2016-P</b>	<b>1,285</b>	<b>463</b>
Wes Flanigan	1993-97	1,208	573

**OKEKE, DO YOU LOVE ME?**

» Chuma Okeke recorded his eighth career double-double and his fourth in the last 11 games with 17 points and a career-high-tying 14 rebounds at Alabama on March 5. Okeke followed that up by posting team highs with 22 points and four steals to go with a team-high-tying five rebounds, one block and one assist in the Tigers' 84-80 victory over No. 5 Tennessee to wrap up the regular season last Saturday.

» Okeke has scored in double figures in 15 of the last 16 games, during which he is averaging 13.8 points, 7.4 rebounds and 1.6 steals per game. He tallied 13 points and added six rebounds and made the game-winning 3-pointer with 26 seconds remaining in Auburn's 78-75 win at Georgia. He recorded his fourth double-double of the season, including three in a 5-game stretch, with a career-high 23 points and 11 rebounds vs. Ole Miss. Okeke scored 12 points and pulled down a career-high 14 boards at No. 21 LSU. This is the second time in his career he has recorded consecutive double-doubles and the first time this season for the sophomore. Okeke recorded his fifth career double-double and his second of the season with 14 points and a then-career-high 12 rebounds vs. Missouri. Okeke's first double-double of the season came in the second game of the year when he had 19 points and 10 rebounds against No. 25 Washington. He has made a 3-pointer in 14 of the last 15 games, including 12 straight from Jan. 19-Feb. 27. In those 15 games, he is 25-of-58 (43.1 percent) from long range.

**LOCKDOWN DEFENSE**

Auburn has ramped up its efforts on the defensive end during the 2018-19 season. Below is a list of the opponents' points per game entering the matchup and what Auburn allowed.

The Tigers are not only one of the top offensive teams in the country, but Auburn has held nine opponents to under 60 points this season, including three under 50, after allowing under 60 points just twice all of last season (34 games), and the Tigers are fifth in the SEC allowing 68.5 points per game, an improvement of 4.7 points per game from last season and Auburn's best mark since holding opponents to 64.0 points per game in the 2011-12 season. Auburn, who is third in the SEC averaging 80.1 points per game, joins Kentucky and Tennessee as the only teams ranked in the top 5 of the league in scoring offense and scoring defense.

Twenty-one times this season Auburn has held an opponent to under its scoring average entering the game, including 10 of its last 12 opponents. Thirteen times the Tigers have held an opponent to more than 10 points under its season average.

Game	PPG	Pts	Diff
South Alabama	69.6*	58	N/A
Washington	73.0	66	-7.0
Mississippi College	90.5	52	-38.5
vs. Xavier	80.3	79 ^	-1.3
vs. Duke	96.5	78	-18.5
vs. Arizona	79.2	57	-22.2
Saint Peter's	70.8	49	-21.8
UNC Asheville	56.7	41	-15.7
Dayton	72.9	72	-0.9
at UAB	69.4	71 #	+1.6
at NC State	88.9	78	-10.9
Murray State	77.2	88	+10.8
North Florida	75.6	49	-26.6
at Ole Miss	79.5	82	+2.5
Georgia	77.3	78	+0.7
at Texas A&M	75.4	66	-9.4
Kentucky	80.1	82	+1.9
at South Carolina	74.9	80	+5.1
at Mississippi State	77.7	92	+14.3
Missouri	68.5	58	-10.5
Alabama	75.9	63	-12.9
Florida	69.0	62	-7.0
at LSU	83.4	83	-0.4
Ole Miss	77.9	60	-17.9
at Vanderbilt	72.9	53	-19.9
Arkansas	76.9	56	-20.9
at Kentucky	78.2	80	+1.8
at Georgia	73.8	75	+1.2
Mississippi State	77.7	75	-2.7
at Alabama	73.2	60	-13.2
Tennessee	82.4	80	-2.4

\* 2017-18 final average  
^ allowed 77 in regulation  
# allowed 63 in regulation

## AUBURN VS. TOP SCORERS

In 19 of 31 games this season (excludes season opener), the Tigers have held an opponent's leading scorer under his season average entering the game (15-4 record). Auburn has held these players 1.9 points per game under their average entering the game on 43.6 percent shooting.

In regular-season SEC play, the Tigers held 10 of their 18 opponents' leading scorers under their season averages. Auburn held these players to 14.6 points per game, 0.8 points below their average entering the game, on 45.8 percent shooting.

Leading Scorer	PPG	Pts	FG	Diff.
Dickerson (UW)	18.0	12	6-10	-6.0
Boston (MC)	20.0	9	4-14	-11.0
Marshall (XU)	14.3	10	3-9	-4.3
Barrett (DU)	24.0	18	7-20	-6.0
Randolph (AZ)	17.2	18	6-10	+0.8
Turner (SP)	19.4	12	3-14	-7.4
Baker (AVL)	15.6	4	2-10	-11.6
Cunningham (UD)	14.9	14	6-8	-0.9
Bryant (UAB)	12.9	13	5-15	+0.1
Dorn (NCS)	16.0	6	2-6	-10.0
Morant (MS)	22.8	25	7-14	+2.2
Horchler (NF)	15.7	10	4-5	-5.7
Tyree (OM)	18.4	5	1-10	-13.4
Hammonds (UGA)	14.2	9	2-6	-5.2
Starks (AM)	14.4	6	3-14	-8.4
Johnson (UK)	14.6	20	7-11	+5.4
Lawson (SC)	13.6	7	2-9	-6.6
Weatherspoon (MS)	16.8	27	6-9	+10.2
Geist (MIZ)	13.9	11	4-12	-2.9
Lewis Jr. (UA)	13.7	13	4-6	-0.7
Allen (UF)	13.0	10	4-11	-3.0
Waters (LSU)	15.6	19	5-16	+3.4
Tyree (OM)	18.5	20	6-12	+1.5
Lee (VU)	13.5	4	1-3	-9.5
Gafford (ARK)	16.6	10	4-5	-6.6
Washington (UK)	14.9	24	9-13	+9.1
Claxton (UGA)	12.4	14	5-7	+1.6
Weatherspoon (MS)	18.6	25	7-14	+6.4
Lewis Jr. (UA)	14.0	13	4-9	-1.0
Williams (UT)	19.1	25	8-12	+5.9
	15.7	413	137-314	-1.9
	(13.8	43.6%)		

### HOME STREAK

» Auburn had its 12-game home winning streak snapped with an 82-80 loss to Kentucky on Jan. 19. The streak started with a 76-66 victory over Kentucky on Feb. 14, 2018. Auburn is 30-3 at home since the beginning of the 2017-18 season, including a 13-game winning streak at Auburn Arena starting with a 89-78 victory over Missouri in the last home game of the 2016-17 season and ending with the Tigers' only home loss last season, an 81-80 loss to Texas A&M on Feb. 7, 2018.

Streak Began	Ended
36 Ga Tech (1/26/57)	Miss St (1/7/61)
30 So Miss (3/11/98)	#12 LSU (3/1/00)
17 Miss St (1/1/27)	Ole Miss (2/10/28)
15 Ga Tech (2/27/74)	Alabama (1/10/76)
13 Missouri (3/4/17)	Texas A&M (2/7/18)
12 Kentucky (2/14/18)	Kentucky (1/19/19)

» The Tigers' only three home losses in their last 34 games at Auburn Arena since their last home game in 2016-17 have been by a combined eight points. Bruce Pearl is the first coach in Auburn history to lead the Tigers on multiple home winning streaks of at least 12 games. Auburn is one of 10 Power-5 conference teams that has won at least 90 percent of its home games since the start of the 2017-18 season.

### Best Power-5 Home Records in Last 2 Seasons

Team	Record	Pct.
Purdue	31-1	.969
Texas Tech	34-2	.944
Michigan	32-2	.941
Michigan State	31-2	.939
Tennessee	31-2	.939
Virginia	31-2	.939
Kentucky	33-3	.917
<b>Auburn</b>	<b>30-3</b>	<b>.909</b>
Duke	30-3	.909
Florida State	28-3	.903

### TOP OF THE PACK

» Auburn has fared well in the past two-plus seasons in the non-conference slate. The Tigers lead the SEC in both wins and winning percentage in non-league regular-season games over the last two-plus seasons. Auburn is the only SEC team that has won at least 11 regular-season non-conference games in each of the last three seasons. The streak is the longest in school history. The Tigers' 34 non-conference regular-season wins over that span tie a school record for the most nonconference wins over a 3-year span, which was previously set from 1998-2000.

Team	'16-17	'17-18	'18-19	Total	Pct.
Auburn	11-2	12-1	11-2	34-5	.872
Miss. State	9-3	12-1	12-1	33-5	.868
Kentucky	10-3	11-2	11-2	32-7	.821
Arkansas	11-2	11-2	9-4	31-8	.795
Tennessee	8-5	10-2	12-1	30-8	.789
LSU	8-4	9-3	10-3	27-10	.730
Georgia	9-4	9-3	9-4	27-11	.711
Texas A&M	8-4	11-2	7-5	26-11	.703
Florida	10-3	9-4	8-5	27-12	.692
Ole Miss	9-4	7-6	10-3	26-13	.667
Alabama	7-5	9-4	9-4	25-13	.658
Missouri	5-7	10-3	9-3	24-13	.649
S. Carolina	10-3	9-4	5-8	24-15	.615
Vanderbilt	7-6	6-7	9-4	22-17	.564

(as of games through 18-19 regular season)

» The Tigers have earned wins vs. notable opponents in Arizona, Dayton (twice), Middle Tennessee, Murray State (twice), Oklahoma, TCU, Texas Tech, UConn (twice), Washington and Xavier (twice).

### AUBURN ARENA SELLOUTS

» Auburn welcomed a sellout crowd of 9,121 to Auburn Arena as the Tigers defeated No. 5 Tennessee 84-80 on the final day of the regular season. It is the sixth sellout this season and the 28th in the nine years of the facility. Of the 28 sellouts in Auburn Arena history, 23 have come in the five seasons under head coach Bruce Pearl. Twelve of the last 17 SEC games at Auburn Arena have been sold out. The average attendance of 8,156 this season marks the third time in the last 17 years, all in the last four years, the Tigers have had an average attendance of over 8,000.

### GLASS EATERS

» Auburn is averaging 12.4 offensive rebounds per game, which is tied for 31st nationally, leading to an average of 11.8 second-chance points per game (367 in 31 games). Four times this season Auburn has outrebounded an opponent by 15, including 50-33 against Texas A&M, and has won the rebounding battle in 16 of 31 games. The Tigers are 15-1 in those games. Auburn has pulled down at least 15 offensive rebounds in 10 of 31 games this season.

» Chuma Okeke (2.7; t-3rd SEC), Horace Spencer (2.1), Austin Wiley (1.9), Anfernee McLemore (1.2) and Samir Doughty (1.2) lead Auburn in offensive rebounding.

### BALANCED SCORING

» Auburn is third in the SEC and 32nd nationally averaging 80.1 points per game because of a balanced attack that has seven Tigers averaging at least 7.0 points per game including Bryce Brown (15.7), Jared Harper (15.2), Chuma Okeke (11.9), Austin Wiley (8.2), Anfernee McLemore (7.3), Samir Doughty (7.3) and Malik Dunbar (7.2). Auburn's 2,482 points this season are fifth-most in program history and put the Tigers just 18 points away from cracking the 2,500-point mark for just the fifth time ever.

» Six times this season Auburn has had at least five players score in double figures. Nine different Tigers have scored in double figures at least once this season. Auburn has topped the 80-point plateau in 16 of 31 games, plus AU has surpassed the 90-point mark seven times and has scored 100-plus twice. The Tigers are 14-2 when scoring at least 80 points. Auburn is on pace to be the 11th-highest scoring team in program history.

### Most points in program history

- 2783 (2017-18)
- 2680 (1998-99)
- 2620 (2008-09)
- 2573 (2016-17)
- 2482 (2018-19)**

**STRONG BENCH PRODUCTION**

» The Tigers have scored at least 20 bench points 14 times, 30 bench points seven times and 40 bench points three times this season. Malik Dunbar, who scored 13 points at Vanderbilt on Feb. 16, leads the Tigers with 10 games in double figures off the bench after having just three double-digit scoring games all of last season. Dunbar scored in double figures four times in SEC play, all off the bench, after scoring in double figures just once in SEC play last season.

» Twenty-two times Auburn has had a player score in double figures coming off the bench. Horace Spencer recorded his first career double-double with 14 points and 17 rebounds against Mississippi College coming off the bench. Spencer scored 10 points and pulled down five rebounds at Georgia on Feb. 27. It's his second game in double figures this season and his first SEC game in double figures since scoring 11 points against South Carolina in the regular-season finale last season. J'Von McCormick scored a career-high 14 points on 6-of-7 shooting to go with three assists, three steals and two rebounds at N.C. State. On average, Auburn outscores its opponents' bench, 22.9-17.3 (710-535).

**TURNING OVER THE OPPONENT**

» Auburn is sixth nationally, and first among power conference teams, forcing 17.7 turnovers per game. The Tigers have forced at least 20 turnovers nine times this season. Auburn forced an average of 19.3 turnovers per game at home this season (328 in 17 home games). Auburn is averaging 12.6 turnovers and is third in the country with a plus-5.1 turnover margin.

» The Tigers are outscoring their opponents 22.7-12.0 on points off turnovers (704-373). Auburn has scored at least 20 points off turnovers 18 times this season (17-1 record), including four of the last six games, 30 points off turnovers eight times (8-0 record) and topped the 40-point plateau for the first time in their last nonconference game with 41 points off 33 North Florida turnovers in its win over the Ospreys on Dec. 29, while setting a school record for turnovers forced. The Tigers are 20-4 this season when winning the turnover battle.

» On Feb 16, Auburn forced Vanderbilt into 19 turnovers while the Tigers had a then-season-low seven turnovers themselves. The Tigers outscored the Commodores 17-0 on points off turnovers. It is the sixth time Auburn has had a plus-10 turnover margin in a game this season. On Feb. 27, Auburn tied a then-season-low with seven turnovers at Georgia.

» The Tigers set a new season-low with just five turnovers in their regular-season finale against No. 5 Tennessee. It is the fewest turnovers for Auburn since it tied a program record by committing just three turnovers against Mississippi State on Feb. 4, 2012. It was the fourth time in the previous seven games and the sixth time this season the Tigers had fewer than 10 turnovers.

**Games Forcing 20-plus Turnovers**

12/29	North Florida	33
11/28	Saint Peter's	26
12/4	UNC Asheville	25
12/8	Dayton	23
11/6	South Alabama	22
11/19	vs. Xavier	22
12/19	at NC State	22
2/2	Alabama	21
1/30	Missouri	20

**RETURN TO SENDER**

» Auburn is tied for 17th nationally averaging 4.9 blocked shots per game. This is on the heels of the Tigers setting a new program record with 180 blocks last season. Auburn has 151 blocked shots this season, passing the 2011-12 Tigers in the regular-season finale to move up to seventh in program history. The Tigers have had four of its program's top-11 single-season block totals during Bruce Pearl's five seasons on the Plains. [1. 180, 2017-18; 3. 162, 2016-17; 7. 151, 2018-19; 11. 126, 2015-16]. Auburn and Tennessee are the only DI teams with two players who are ranked in the top 50 in career blocks among all active DI players as the Tigers currently have two of the program's top five all-time shot blockers on their roster.

» Horace Spencer blocked two shots against No. 5 Tennessee in last Saturday's regular-season finale to give him 156 for his career and passed Korvotney Barber (155 career blocks; 2005-09) for third all-time at Auburn. Spencer's 156 career blocks are tied for 31st among all active D1 players. Anfernee McLemore blocked one shot at Georgia on Feb. 27 to pass Charles Barkley (1981-84) for fifth on Auburn's career blocked shots chart, and his 149 career blocked shots put him one away from becoming the fifth player in program history to record 150 career blocks and are ninth among all active D1 juniors. With his next block, McLemore will join Kyle Davis and Mamadou N'diaye as the only players in program history to record at least 150 blocks before the end of their junior season.

**All-Time Blocks Leaders**

1.	Kyle Davis	2000-04	360
2.	Mamadou N'diaye	1996-2000	241
3.	<b>Horace Spencer</b>	<b>2015-P</b>	<b>156</b>
4.	Korvotney Barber	2005-09	155
5.	<b>Anfernee McLemore</b>	<b>2016-P</b>	<b>149</b>
6.	Charles Barkley	1981-84	145
7.	Chris Morris	1984-88	141
8.	Pat Burke	1993-97	133
9.	Asaahn Dixon-Tatum	2012-14	108
10.	Kenny Gabriel	2009-12	105

**Highest Block Totals in Auburn History**

Rank	Year	Blocks	BPG
1.	2017-18	180	5.3
2.	2002-03	178	5.2
3.	2016-17	162	5.1
4.	2000-01	155	4.8
5.	2001-02	152	5.4
	1997-98	152	5.1
7.	<b>2018-19</b>	<b>151</b>	<b>4.9</b>
8.	2011-12	149	4.8
9.	2013-14	134	4.5
	2003-04	134	4.8

**TOP-10 CLASS**

On the heels of a 26-win season that included a Southeastern Conference championship and a berth in the NCAA Tournament, head coach Bruce Pearl and the Auburn basketball team have signed a top-10 recruiting class that includes five four-star prospects.

"What jumps out to me about this class is the character, toughness, hunger, not entitled and wanting to continue to make history at Auburn. I think all five of these guys have a chance to be great Auburn men."  
- Coach Pearl

**2019 CLASS**

Player	Pos.	Ht.	Hometown
Babatunde Akingbola	C	6-8	Powder Springs, Ga.
Allen Flanigan	G/F	6-5	Little Rock, Ark.
Tyrell Jones	G	6-1	Chicago, Ill.
Isaac Okoro	F	6-6	Powder Springs, Ga.
Jaylin Williams	F	6-7	Nahunta, Ga.

**Babatunde "Stretch" Akingbola  
6-8, 220, C**

ESPN - 3 star, #15 in Georgia, #52 PF  
Rivals - 4 star  
247 Sports - 3 star, #15 in Georgia, #47 C

- Had 70 reb and 27 blk in Nike EYBL circuit
- 6.0 pts, 6.1 reb, 3.0 blk, 1.1 apg as junior at McEachern HS
- Led team to third-place finish at the 45th annual City of Palms Classic

**Allen Flanigan  
6-5, 200, G/F**

ESPN - 4 star, #1 in Arkansas, #33 SF  
Rivals - 3 star  
247 Sports - 3 star, #3 in Arkansas, #63 SF

- Son of Auburn legend and current assistant coach Wes Flanigan
- 13.0 ppg, 6.5 rpg, 2.9 spg as a junior at Parkview Magnet HS
- As a junior, averaged 13.0 points, 6.5 rebounds and 2.9 assists per game while playing for his grandfather, Alfred Flanigan

**Tyrell Jones  
6-1, 170, G**

ESPN - 4 star, #92 overall, #8 in Florida, #13 PG  
Rivals - 4 star, #105 overall, #16 PG  
247 Sports - 4 star, #88 overall, #13 in Florida

- 17.2 ppg, 3.0 apg, 3.0 rpg, 2.2 spg as a junior at West Oaks Academy in Orlando, Fla.
- Secured 11 games in double figures as a junior
- Hit a school record 12 3s in one game

**Isaac Okoro  
6-6, 215, F**

ESPN - 4 star, #44 overall, #2 in Georgia, #7 SF  
Rivals - 4 star, #32 overall, #5 SF  
247 Sports - 4 star, #38 overall, #2 in Georgia, #7 SF

- Gold Medalist for USA U17 World Cup Team
- 20.3 ppg, 6.4 rpg as a junior for McEachern HS
- In three seasons, led the team to an 81-8 record that includes three state tournament appearances.

**Jaylin Williams  
6-7, 215, F**

ESPN - 4 star, #6 in Georgia, #35 SF  
Rivals - 4 star, #95 overall, #22 PF  
247 Sports - 4 star, #6 in Georgia, #21 PF

- First Team All-State selection as a junior
- Had consecutive games where he scored 44 points, followed by a 51-point, 10-rebound, 6-block outing
- Averaged 11.9 points, 4.9 rebounds and 1.9 assists while shooting 63 percent from the floor last summer

**STEALING THE SHOW**

» Auburn is averaging 9.2 steals per game, which is second in the SEC and seventh nationally. The Tigers have recorded at least 10 steals in a game 14 times this season (13-1 record), including two straight and four of the last seven. This includes 20 steals in their last nonconference game against North Florida on Dec. 29, which is one off the school record of 21 steals against Louisiana-Monroe on Dec. 6, 2008. In its first SEC Tournament game, the Tigers will be looking to record double-digit steals in three straight games for the third time this season as they did so from Nov. 28-Dec. 8 (16 vs. St. Peter's, 13 vs. UNC Asheville and 10 vs. Dayton) and Dec. 19-Dec. 29 (11 at NC State, 10 vs. Murray State and 20 vs. North Florida). It would be the first time the Tigers recorded double-digit steals in three straight games against SEC opponents since doing so in the first three SEC games of the 2008-09 season. Those three games were the final three games of a string of seven straight games with double-digit steals. Auburn, Arkansas, Duke and Washington are the only four teams in the country that are in the top 20 in blocked shots and steals per game.

» Auburn is led by Chuma Okeke, who is tied for eighth in the SEC with 1.6 steals per game, and Samir Doughty, who is averaging 1.5 steals per game. Okeke has 10 games with at least three steals this season (8-2 record), including three in the last 10 games. He also has five games (4-1 record) with at least four steals, including the regular-season finale against No. 5 Tennessee (4).

**Most Steals in Auburn History**

Rank	Year	Steals	SPG
1.	1998-99	327	9.9
	2008-09	327	9.1
<b>3.</b>	<b>2018-19</b>	<b>284</b>	<b>9.2</b>
4.	2006-07	270	8.4
5.	2002-03	269	7.9

**HALF A HUNDRED**

» Auburn scored 50 points on 50 percent shooting, including 8-of-20 from 3-point range, at Georgia on Feb. 27. It is the ninth time this season the Tigers have scored 50-plus points in a half, but the first time on the road and the third time in SEC play. Auburn's 58-point effort in the second half against Missouri on Jan. 30 is a season high for points in a half for the Tigers. It is the most points for the Tigers in a half of an SEC game since Auburn scored 64 points in the second half at Tennessee on Feb. 15, 2006. Auburn has had a 50-point half in eight of its 17 home games and are 8-1 when scoring 50 points in a half. Auburn has scored 50 points in a half 21 times since the start of the 2017-18 season.

**50-Point Halves**

1/30	vs. Missouri (2nd)	58
12/22	vs. Murray State (2nd)	55
11/14	vs. Miss. College (2nd)	55
1/19	vs. Kentucky (2nd)	53
11/6	vs. South Alabama (1st)	52
11/28	vs. Saint Peter's (1st)	51
12/8	vs. Dayton (1st)	51
1/27	at Georgia (1st)	50
12/29	vs. North Florida (2nd)	50

**KEEP IT 100**

» Auburn scored 103 points vs. Mississippi College, the most points for the Tigers since a 119-85 victory over Winthrop last year. It is the second time the Tigers have reached the century mark this season after defeating South Alabama 101-58 and the seventh time in 163 games under head coach Bruce Pearl. Prior to Pearl's arrival, Auburn hadn't scored 100 points in the previous 337 games since a 105-66 victory over Grambling State Nov. 29, 2003.

**TIGERS IN OVERTIME**

» Auburn is 2-0 this season in overtime games. The Tigers defeated Xavier 88-79 on Nov. 19 in the first round of the Maui Invitational and defeated UAB 75-71 in Birmingham's Mike Slive Invitational in their last game. Prior to this season, Auburn's last overtime game was against Missouri in the 2017 SEC Tournament and its last OT win was at UConn on Dec. 23, 2016. Jared Harper has scored 15 of the Tigers' 23 points in overtime this season. Harper scored five of Auburn's 11 points in the extra period against Xavier and then notched 10 of the Tigers' 12 points in the extra session against UAB.

» Auburn is 5-2 in overtime under head coach Bruce Pearl, picking up wins against Xavier and LSU (2014-15), UConn (2016-17) and Xavier and UAB (2018-19).

**CLOSE LOSSES**

» Seven of Auburn's nine losses this season have been by eight points or fewer. In four of the Tigers' last six losses, the Tigers have been within six points at the 5:00 mark of the second half.

**NBA SETTING UP CAMP IN AUBURN**

» Head coach Bruce Pearl brought the first-ever Pro Day to Auburn last year. The Tigers completed their second consecutive session in front of NBA scouts and executives in October.

» Between the two one-day events, 59 scouts came to watch Auburn's players go through drills and scrimmage live to showcase their talents.

**OLD, SAVVY VETERANS**

» Despite being a young team during Auburn's run to a conference title in 2017-18, the Tigers have turned into one of the most experienced teams in the country. Auburn is one of just seven programs without a scholarship freshman on its roster, joining Alcorn State, Bethune-Cookman, Louisville, South Alabama, Tulsa and UT Martin.

**GETTING IT DONE IN THE CLASSROOM**

» When head coach Bruce Pearl took the job at Auburn, he made a commitment to make sure his kids focused on their school work.

» In May, Auburn received an Academic Progress Rate Public Recognition Award marking the first time the Tigers have been honored since the award began tracking data in 2004.

» The NCAA annually honors teams earning multiyear Academic Progress Rates in the top 10 percent of all squads in each sport.

» Auburn has three consecutive perfect APR scores of 1,000.

» The Tigers boast 995 multi-year score from 2013-17, the best in program history.

» Auburn has graduated 18 student-athletes in the last four years - the most by any program in the SEC.

**WATCH LIST SZN**

» Auburn has three players on national award watch lists heading into the 2018-19 season.

» Jared Harper was tabbed to the Bob Cousy Award Watch List, given annually to the nation's top point guard.

» Bryce Brown was selected to the Jerry West Award Watch List, given to the country's best shooting guard.

» Austin Wiley earned a nod on the Kareem Abdul-Jabbar Award Watch List, handed out to the best center in the nation.

» Auburn, Gonzaga and Kansas are the only three programs to have representatives on the three national watch lists.

**OPENING THE SEASON AT NO. 11**

» In the first Associated Press poll of the season, Auburn was tabbed as the 11th-best team in the country. It is the highest the Tigers have been ranked to open a season since 1999.

» Auburn is ranked in the preseason AP Poll for the fifth time in program history. The Tigers opened the 1999-2000 season at No. 4. Before that, Auburn began the 1985-86 and 1986-87 seasons at No. 10 and No. 12, respectively. The Tigers were first ranked in the annual preseason poll prior to the 1975-76 campaign when they were No. 20.

**2018-19 PRESEASON SEC MEDIA POLL**

» Auburn, coming off the program's third-ever regular-season SEC championship, was picked third in the 2018-19 SEC Preseason Media Poll, which is the Tigers' highest predicted finish since being picked to win the conference prior to the 1999-2000 season.

1. Kentucky
2. Tennessee
3. Auburn
4. Mississippi State
5. Florida
6. LSU
7. Alabama
8. Vanderbilt
9. Missouri
10. Arkansas
11. South Carolina
12. Texas A&M
13. Georgia
14. Ole Miss

### STAT RANKINGS (AS OF 3/11)

	Value	SEC	NCAA
Winning Pct.	.710	4th	53rd
Scoring Offense	80.1	3rd	32nd
Scoring Defense	68.5	5th	96th
Scoring Margin	+11.6	2nd	21st
Field Goal Pct.	.449	6th	155th
Field Goal Pct. Def.	.428	8th	112th
3-pt. FG Per Game	11.1	1st	6th
3-pt. FG Pct.	.375	2nd	41st
3-pt. FG Pct. Def.	.341	9th	174th
Free Throw Pct.	.705	8th	178th
Free Throw Made	425	11th	160th
Free Throws Att.	603	9th	167th
Rebounds	35.35	11th	183rd
Rebound Margin	+0.1	11th	193rd
Off. Rebounds	12.35	2nd	31st
Def. Rebounds	23.00	13th	320th
Assists	14.7	3rd	77th
Assist/Turnover	1.17	3rd	88th
Turnover Margin	+5.1	1st	3rd
Turnovers Forced	17.68	1st	6th
Blocks	4.9	6th	17th
Steals	9.2	2nd	7th

#### INDIVIDUAL

##### Assist-to-Turnover Ratio

Jared Harper 2.54 3rd 39th

##### Assists Per Game

Jared Harper 5.9 2nd 23rd

##### Blocks Per Game

Anfernee McLemore 1.26 14th 146th

##### Free Throw Percentage

Jared Harper .820 5th 110th

##### Minutes Per Game

Jared Harper 33:29 5th 223rd

##### Offensive Rebounds Per Game

Chuma Okeke 2.74 3rd 74th

##### Points Per Game

Bryce Brown 15.7 6th 225th

##### Steals Per Game

Chuma Okeke 1.65 8th 105th

Samir Doughty 1.45 11th 186th

##### Three-Pointers Per Game

Bryce Brown 3.35 2nd 20th

Jared Harper 2.52 3rd 118th

##### Three-Point Field-Goal Percentage

Bryce Brown .402 2nd 52nd

Jared Harper .380 3rd 82nd

##### Total Three-Point FG Made

Bryce Brown 104 2nd 13th

Jared Harper 78 3rd 108th

##### Total Assists

Jared Harper 183 2nd 23rd

##### Total Blocks

Anfernee McLemore 39 14th 130th

Chuma Okeke 38 15th 137th

##### Total Steals

Chuma Okeke 51 7th 96th

Samir Doughty 45 11th 166th

### WINS/LOSSES

Category	Wins	Losses
Scoring Offense	83.9	70.8
Scoring Defense	64.0	79.4
Scoring Margin	+19.9	-8.7
Field Goal Pct.	.464	.409
Field Goal Pct. Def.	.410	.468
3-pt. FG Per Game	11.5	10.0
3-pt. FG Pct.	.384	.350
3-pt. FG Pct. Def.	.324	.383
Free Throw Pct.	.704	.708
Free Throws Made	14.4	12.1
Opp. Free Throws Made	12.5	17.7
Rebounds	36.3	33.0
Rebound Margin	+2.4	-5.7
Off. Rebounds	12.9	11.1
Def. Rebounds	23.5	21.9
Assists	16.0	11.6
Assist/Turnover	1.4	0.8
Turnover Margin	+7.6	-1.0
Turnovers Forced	19.2	13.9
Steals	10.0	7.0
Blocks	5.5	3.4

### CURRENT STREAKS

Overall	Won 4
vs. Unranked	Won 5
vs. Ranked	Won 1
Home	Won 3
vs. SEC	Won 3
vs. Non-SEC	Won 21
vs. Ranked	Won 1
vs. Unranked	Won 2
Road	Won 2
vs. SEC	Won 2
vs. Non-SEC	Lost 1
vs. Ranked	Lost 3
vs. Unranked	Won 2
Neutral	Won 1
vs. Ranked	Lost 9
vs. Unranked	Won 3

#### CONSECUTIVE GAMES WITH A 3-POINTER

Bryce Brown	20
Anfernee McLemore	5
Samir Doughty	3
Malik Dunbar	3
Jared Harper	2
Chuma Okeke	2

#### CONSECUTIVE GAMES WITH 10+ POINTS

Chuma Okeke	10
Jared Harper	9

### AUBURN IN THE POLLS

Date	AP Poll	Coaches Poll
Preseason	11	12
Nov. 12	9	12
Nov. 19	8	9
Nov. 26	8	10
Dec. 3	8	9
Dec. 10	8	8
Dec. 17	7	7
Dec. 24	12	11
Dec. 31	12	13
Jan. 7	11	10
Jan. 14	14	12
Jan. 21	16	15
Jan. 28	RV	RV
Feb. 4	RV	RV
Feb. 11	RV	RV
Feb. 18	RV	RV
Feb. 25	RV	RV
March 4	RV	RV
March 11	22	24

### AP POLL

Rank	School	Record	Points
1	Gonzaga (41)	29-2	1,572
2	Virginia (23)	28-2	1,559
3	North Carolina	26-5	1,474
4	* Kentucky	26-5	1,373
5	* Duke	26-5	1,298
6	Michigan State	25-6	1,226
7	Texas Tech	26-5	1,211
8	* Tennessee	27-4	1,200
9	* LSU	26-5	1,089
10	Michigan	26-5	1,041
11	Houston	29-2	963
12	Florida State	25-6	856
13	Purdue	23-8	831
14	Nevada	28-3	684
15	Kansas State	24-7	680
16	Virginia Tech	23-7	625
17	Kansas	23-8	602
18	Buffalo	28-3	539
19	Wisconsin	22-9	466
20	Wofford	28-4	387
21	Maryland	22-9	319
<b>22</b>	<b>Auburn</b>	<b>22-9</b>	<b>268</b>
23	Marquette	23-8	109
24	Cincinnati	25-6	108
25	Villanova	22-9	80

Others receiving votes: UCF 62, VCU 53, \*Mississippi State 37, Utah State 34, New Mexico State 16, Louisville 11, \*Murray State 11, Iowa State 8, Temple 4, Clemson 3, Liberty 1.

\* - Auburn opponent

### USA TODAY COACHES POLL

Rank	School	Record	Points
1	Gonzaga (28)	29-2	796
2	Virginia (4)	28-2	772
3	North Carolina	26-5	735
4	* Kentucky	26-5	684
5	* Duke	26-5	632
6	Texas Tech	26-5	610
7	Michigan State	25-6	590
8	* Tennessee	27-4	557
9	* LSU	26-5	515
10	Houston	29-2	496
11	Michigan	26-5	494
12	Purdue	23-8	471
13	Florida State	25-6	426
14	Kansas State	24-7	406
15	Virginia Tech	23-7	304
16	Buffalo	28-3	289
17	Nevada	28-3	277
18	Kansas	23-8	267
19	Wisconsin	22-9	246
20	Wofford	28-4	191
21	Maryland	22-9	136
22	Marquette	23-8	105
23	Cincinnati	25-6	104
<b>24</b>	<b>Auburn</b>	<b>22-9</b>	<b>76</b>
25	Villanova	22-9	65

Others receiving votes: UCF 27, \*Mississippi State 26, VCU 21, Utah State 19, Hofstra 13, \*Washington 11, Arizona State 11, \*Murray State 10, Iowa State 8, Louisville 3, Seton Hall 3, Liberty 2, Baylor 1, UC Irvine 1.

\* - Auburn opponent

## AUBURN'S RECORD

Overall	22-9
Home	15-2
Away	5-6
Neutral	2-1
Conference	11-7
Home	7-2
Away	4-5
Non-Conference	11-2
Home	8-0
Away	1-1
Neutral	2-1
Overtime	2-0
Wearing white Auburn uniforms	6-1
Wearing white Tigers uniforms	7-1
Wearing navy uniforms	6-3
Wearing orange uniforms	3-4
Leading at half	20-2
Trailing at half	2-7
Tied at half	0-0
Leading with 5:00 remaining in second half	21-0
Trailing with 5:00 remaining in second half	0-9
Tied with 5:00 remaining in second half	1-0
Has more rebounds than opponent	15-1
Has fewer rebounds than opponent	7-6
Same rebounds as opponent	0-2
Commits more turnovers than opponent	1-5
Causes more turnovers than opponent	21-4
Same turnovers as opponent	0-0
Has more FT attempts than opponent	11-2
Has fewer FT attempts than opponent	10-7
Same FT attempts as opponent	1-0
Shoots 40% or better from field	20-5
Shoots less than 40% from field	2-4
Opponent shoots 40% or better from field	12-7
Opponent shoots less than 40% from field	10-2
Shoots better than opponent	16-2
Opponent shoots better	6-7
Same FG percentage	0-0
Bench outscores opponent's bench	13-4
Opponent's bench outscores Auburn bench	8-3
Same points off the bench	1-2
Auburn scores 100 or more	2-0
Auburn scores between 90-99	5-0
Auburn scores between 80-89	7-2
Auburn scores between 70-79	5-4
Auburn scores between 60-69	3-1
Auburn scores less than 60	0-2
Opponent scores 100 or more	0-0
Opponent scores between 90-99	0-1
Opponent scores between 80-89	2-5
Opponent scores between 70-79	6-2
Opponent scores between 60-69	5-1
Opponent scores less than 60	8-0
On Sunday	0-0
On Monday	1-0
On Tuesday	4-2
On Wednesday	7-3
On Thursday	0-0
On Friday	1-0
On Saturday	9-4
In November	6-1
In December	5-1
In January	3-4
In February	5-3
In March	3-0
Five-plus players score in double-figures	6-0
Four players score in double figures	6-4
Three players score in double figures	6-3
Two players score in double figures	4-2
One player scores in double figures	0-0

## MISCELLANEOUS STATISTICS

Largest margin of victory	51, vs. Mississippi College (11/14/18)
Smallest margin of victory	3, at Georgia (2/27/19)
Largest margin of defeat	27, at Kentucky (2/23/19)
Smallest margin of defeat	2, vs. Kentucky (1/19/19)
Biggest rebound margin	+31, vs. Mississippi College (11/14/18)
Biggest rebound deficit	-20, vs. Mississippi State (3/2/19)
Average margin of victory/defeat	+19.8/-8.7
Largest halftime lead	28, vs. Saint Peter's (11/28/18)
Largest halftime lead blown	3, at LSU (2/9/19)
Largest halftime deficit	14, at Kentucky (2/23/19)
Largest halftime deficit overcome to win	11, at Alabama (3/5/19)
Largest overall lead	55, vs. Saint Peter's (2H) (11/28/18)
Largest overall lead blown	16, at LSU (1H) (2/9/19)
Largest overall deficit	33, at Kentucky (2H) (2/23/19)
Largest deficit overcome to win	13, at Alabama (2H) (3/5/19)

## TEAM EXTREMES

Most points scored	103, vs. Mississippi College (11/14/18)
Fewest points scored	53, at Kentucky (2/23/19)
Most rebounds	66, vs. Mississippi College (11/14/18)
Fewest rebounds	21, vs. Mississippi State (3/2/19)
Most assists	25, vs. Saint Peter's (11/28/18)
Fewest assists	7, vs. Ole Miss (2/13/19)
Most turnovers	25, at NC State (12/19/18)
Fewest turnovers	5 vs. Tennessee (3/9/19)
Most steals	20, vs. North Florida (12/29/18)
Fewest steals	2, at UAB (OT) (12/15/18)
Most blocks	12, vs. UNC Asheville (12/4/18)
Fewest blocks	1, at Kentucky (2/23/19)
Best shooting percentage	.540 (27-50), vs. Arizona (11/21/18)
Worst shooting percentage	.327 (16-49), vs. Ole Miss (2/13/19)
Best 3-pt. percentage	.591 (13-22), vs. Alabama (2/2/19)
Worst 3-pt. percentage	.182 (4-22), at UAB (OT) (12/15/18)
Best FT percentage	.913 (21-23), at Mississippi State (1/26/19)
Worst FT percentage	.500 (10-20), vs. Arkansas (2/20/19)
Most points (1st half)	52, vs. South Alabama (11/6/18)
Fewest points (1st half)	23, at Alabama (3/5/19)
Most points (2nd half)	58, vs. Missouri (1/30/19)
Fewest points (2nd half)	22, at Kentucky (2/23/19)
Most points (OT)	12, at UAB (OT) (12/15/18)
Fewest points (OT)	11, vs. Xavier (OT) (11/19/18)

## STARTING LINEUPS

### Record when starting lineup is:

Brown, Doughty, Harper, McLemore, Okeke	15-7
Brown, Doughty, Harper, Okeke, Wiley	4-1
Brown, Dunbar, Harper, McLemore, Okeke	2-1
Brown, Dunbar, Harper, Okeke, Spencer	1-0

### Record when starts:

Bryce Brown	22-9
Samir Doughty	19-8
Malik Dunbar	3-1
Jared Harper	22-9
Anfernee McLemore	17-8
Chuma Okeke	22-9
Horace Spencer	1-0
Austin Wiley	4-1

### AUBURN INDIVIDUAL GAME HIGHS

Points \_\_\_\_\_ 34, Bryce Brown vs. Dayton (12/8/18)  
 \_\_\_\_\_ 31, Jared Harper at UAB (OT) (12/15/18)  
 \_\_\_\_\_ 28, Bryce Brown vs. Kentucky (1/19/19)  
 Field Goals Made \_\_\_\_\_ 10, Bryce Brown vs. Dayton (12/8/18)  
 \_\_\_\_\_ 9, Bryce Brown vs. Xavier (OT) (11/19/18)  
 \_\_\_\_\_ 9, Chuma Okeke vs. Tennessee (3/9/19)  
 Field Goal Att. \_\_\_\_\_ 24, Bryce Brown at Ole Miss (1/9/19)  
 \_\_\_\_\_ 19, Jared Harper vs. Duke (11/20/18)  
 \_\_\_\_\_ 19, Jared Harper at UAB (OT) (12/15/18)  
 FG Pct. \_\_\_\_\_ 1.000 (4-4), Malik Dunbar at Ole Miss (1/9/19)  
 \_\_\_\_\_ 1.000 (3-3), Horace Spencer at South Carolina (1/22/19)  
 3-Point FG Made \_\_\_\_\_ 7, Bryce Brown at Ole Miss (1/9/19)  
 \_\_\_\_\_ 6, Jared Harper vs. South Alabama (11/6/18)  
 \_\_\_\_\_ 6, Jared Harper vs. Duke (11/20/18)  
 \_\_\_\_\_ 6, Bryce Brown vs. Dayton (12/8/18)  
 \_\_\_\_\_ 6, Bryce Brown vs. Kentucky (1/19/19)  
 3-Point FG Att. \_\_\_\_\_ 19, Bryce Brown at Ole Miss (1/9/19)  
 \_\_\_\_\_ 13, Bryce Brown vs. Xavier (OT) (11/19/18)  
 \_\_\_\_\_ 13, Jared Harper vs. Duke (11/20/18)  
 \_\_\_\_\_ 13, Bryce Brown vs. Dayton (12/8/18)  
 3-Pt FG Pct. \_\_\_\_\_ 1.000 (3-3), Chuma Okeke vs. Washington (11/9/18)  
 \_\_\_\_\_ .857 (6-7), Bryce Brown vs. Kentucky (1/19/19)  
 Free Throws Made \_\_\_\_\_ 15, Jared Harper at UAB (OT) (12/15/18)  
 Free Throw Att. \_\_\_\_\_ 16, Jared Harper at UAB (OT) (12/15/18)  
 FT Pct. \_\_\_\_\_ 1.000 (7-7), Jared Harper vs. Ole Miss (2/13/19)  
 Rebounds \_\_\_\_\_ 17, Horace Spencer vs. Mississippi College (11/14/18)  
 Assists \_\_\_\_\_ 13, Jared Harper vs. South Alabama (11/6/18)  
 Steals \_\_\_\_\_ 5, Malik Dunbar vs. UNC Asheville (12/4/18)  
 \_\_\_\_\_ 5, Chuma Okeke vs. Murray State (12/22/18)  
 \_\_\_\_\_ 5, Chuma Okeke vs. North Florida (12/29/18)  
 Blocked Shots \_\_\_\_\_ 5, Austin Wiley vs. UNC Asheville (12/4/18)  
 \_\_\_\_\_ 5, Austin Wiley vs. Dayton (12/8/18)  
 Turnovers \_\_\_\_\_ 6, Jared Harper at Mississippi State (1/26/19)  
 \_\_\_\_\_ 6, Jared Harper vs. Ole Miss (2/13/19)  
 Fouls \_\_\_\_\_ 5 (10x), last Horace Spencer vs. Alabama (2/2/19)  
 Minutes \_\_\_\_\_ 43, Bryce Brown vs. Xavier (OT) (11/19/18)  
 \_\_\_\_\_ 43, Jared Harper vs. Xavier (OT) (11/19/18)  
 \_\_\_\_\_ 41, Jared Harper at UAB (OT) (12/15/18)

### OPPONENT INDIVIDUAL GAME HIGHS

Points \_\_\_\_\_ 32, Chris Silva at South Carolina (1/22/19)  
 \_\_\_\_\_ 27, Terence Davis at Ole Miss (1/9/19)  
 \_\_\_\_\_ 27, Quinndary Weatherspoon at Mississippi State (1/26/19)  
 Field Goals Made \_\_\_\_\_ 11, Chris Silva at South Carolina (1/22/19)  
 Field Goal Att. \_\_\_\_\_ 21, Aaron Nesmith at Vanderbilt (2/16/19)  
 FG Pct. \_\_\_\_\_ .917 (11-12), Chris Silva at South Carolina (1/22/19)  
 3-Point FG Made \_\_\_\_\_ 6, Tyson Carter vs. Mississippi State (3/2/19)  
 3-Point FG Att. \_\_\_\_\_ 14 (2x), last Tyson Carter vs. Mississippi State (3/2/19)  
 3-Pt FG Pct. \_\_\_\_\_ 1.000 (2-2), Jaylen Nowell vs. Washington (11/9/18)  
 \_\_\_\_\_ 1.000 (2-2), Ezekiel Balogun vs. North Florida (12/29/18)  
 Free Throws Made \_\_\_\_\_ 11, Quinndary Weatherspoon at Mississippi State (1/26/19)  
 Free Throw Att. \_\_\_\_\_ 12, Dominik Olejniczak at Ole Miss (1/9/19)  
 FT Pct. \_\_\_\_\_ 1.000 (11-11), Quinndary Weatherspoon at Mississippi State (1/26/19)  
 Rebounds \_\_\_\_\_ 17, Keldon Johnson at Kentucky (2/23/19)  
 Assists \_\_\_\_\_ 10 (2x), last Tremont Waters at LSU (2/9/19)  
 Steals \_\_\_\_\_ 5, Tremont Waters at LSU (2/9/19)  
 Blocked Shots \_\_\_\_\_ 7, Marques Bolden vs. Duke (11/20/18)  
 Turnovers \_\_\_\_\_ 9, DeVon Baker vs. UNC Asheville (12/4/18)  
 \_\_\_\_\_ 8, Dyllan Taylor vs. Mississippi College (11/14/18)  
 \_\_\_\_\_ 8, Brian Coffey II vs. North Florida (12/29/18)  
 Fouls \_\_\_\_\_ 5 (9x), last Admiral Schofield vs. Tennessee (3/9/19)  
 Minutes \_\_\_\_\_ 43, Quentin Goodin vs. Xavier (OT) (11/19/18)  
 \_\_\_\_\_ 42, Jalen Perry at UAB (OT) (12/15/18)

### THE LAST TIME - TEAM

Defeated a ranked team at home \_\_\_\_\_ vs. #5 Tennessee (3/9/19)  
 Defeated a ranked team on the road \_\_\_\_\_ at #23 Tennessee (1/2/18)  
 Defeated a top-10 team at home \_\_\_\_\_ vs. #5 Tennessee (3/9/19)  
 Defeated a top-10 team on the road \_\_\_\_\_ at #8 Arkansas (1/23/93)  
 Won in overtime \_\_\_\_\_ at UAB, 75-71 (OT) (12/15/18)  
 Lost in overtime \_\_\_\_\_ vs. Missouri (SECT), 86-83 (OT) (3/8/17)  
 Won in double overtime \_\_\_\_\_ vs. Xavier, 89-88 (2OT) (12/20/14)  
 Lost in double overtime \_\_\_\_\_ at Arkansas, 88-80 (2OT) (1/16/13)  
 Played back-to-back overtime games \_\_\_\_\_ vs. Ole Miss, W 69-68 (2OT) (1/14/12)  
 \_\_\_\_\_ at LSU, L 65-58 (OT) (1/17/12)  
 Played at least three overtimes \_\_\_\_\_ vs. Georgia (SECT) (4OT) (3/1/79)  
 Shot 70% for a half \_\_\_\_\_ 74.1% (20-27) vs. Arkansas-Pine Bluff (12/30/13)  
 Shot 70% for a half (SEC) \_\_\_\_\_ 72.7% (16-22) at Ole Miss (2/22/03)  
 Shot 60% for a game \_\_\_\_\_ 61.8% (42-68) vs. Winthrop (11/24/17)  
 Shot 60% for a game (SEC) \_\_\_\_\_ 61.1% (33-54) at Arkansas (2/17/16)  
 Shot less than 30% for game \_\_\_\_\_ 25.8% (17-66) vs. Clemson (3/18/18)  
 Shot 100% from the FT line \_\_\_\_\_ 100% (6-6) vs. Long Beach State (12/23/11)  
 Shot 60% from 3-point line \_\_\_\_\_ 65.4% (17-26) vs. Vanderbilt (2/3/18)  
 Shot less than 30% in half \_\_\_\_\_ 26.9% (7-26) at Kentucky (2nd) (2/23/19)  
 Shot less than 20% in half \_\_\_\_\_ 18.2% (6-33) vs. Clemson (1st) (3/18/18)  
 Shot less than 10% in a half \_\_\_\_\_ 8.3% (2-24) vs. LSU (1st) (1/8/11)  
 Attempted 50 free throws \_\_\_\_\_ 52 vs. Vanderbilt (2/6/54)  
 Attempted 40 free throws \_\_\_\_\_ 42 vs. Alabama (1/21/17)  
 Attempted 30 free throws in half \_\_\_\_\_ 30 vs. Georgia (2nd) (2/24/16)  
 Made 30 free throws \_\_\_\_\_ 31 at Arkansas (2/27/18)  
 Made 30 free throws (SEC) \_\_\_\_\_ 31 at Arkansas (2/27/18)  
 Made at least 10 3-point field goals \_\_\_\_\_ 13 vs. Tennessee (3/9/19)  
 Failed to make 3-point field goal \_\_\_\_\_ vs. Kentucky (0-15) (1/19/13)  
 Had at least 50 rebounds \_\_\_\_\_ 50 at Texas A&M (1/16/19)  
 Had less than 20 rebounds \_\_\_\_\_ 19 vs. Presbyterian (12/18/10)  
 Had 25 assists \_\_\_\_\_ 25 vs. Saint Peter's (11/28/18)  
 Had at least 15 steals \_\_\_\_\_ 20 vs. North Florida (12/29/18)  
 Had at least 10 blocks \_\_\_\_\_ 12 vs. UNC Asheville (12/4/18)  
 Had at least 15 blocks \_\_\_\_\_ 17 vs. Nicholls State (11/25/11)  
 Had at least 25 lead changes \_\_\_\_\_ 27 at Arkansas (1/16/13)  
 Scored 50 points in a half \_\_\_\_\_ 50 at Georgia (1st) (2/27/19)  
 Scored 50 points in a half (SEC) \_\_\_\_\_ 50 at Georgia (1st) (2/27/19)  
 Scored 60 points in a half \_\_\_\_\_ 61 vs. Winthrop (2nd) (11/24/17)  
 Scored 60 points in a half (SEC) \_\_\_\_\_ 64 at Tennessee (2/15/06)  
 Scored 70 points in a half \_\_\_\_\_ 72 vs. Northwestern State (2nd) (11/27/15)  
 Scored 100 points \_\_\_\_\_ 103 vs. Mississippi College (11/14/18)  
 Scored 100 points (SEC) \_\_\_\_\_ 102 vs. Alabama (2/13/99)  
 Scored under 20 points in 1st half \_\_\_\_\_ 19 vs. Clemson (3/18/18)  
 Scored under 20 points in 2nd half \_\_\_\_\_ 14 vs. Tulsa (11/24/14)  
 Scored under 10 points in a half \_\_\_\_\_ 6 vs. LSU (1st) (1/8/11)  
 Scored 35 or under points in a game \_\_\_\_\_ 35 vs. Tulsa (11/24/14)  
 Scored under 50 points in game \_\_\_\_\_ 45 at Tennessee (2/9/16)  
 Scored under 50 points in game (SEC) \_\_\_\_\_ 45 at Tennessee (2/9/16)

## THE LAST TIME - INDIVIDUAL

Scored at least 30 points	Jared Harper (31) at UAB (OT) (12/15/18)
Scored at least 35 points	Toney Douglas (38) vs. Nicholls State (11/24/04)
Scored at least 40 points	Wesley Person (44) vs. UAB (12/16/93)
Had two players with at least 20 points	Bryce Brown (34) and Jared Harper (20) vs. Dayton (12/8/18)
Had three players with at least 20 points	KT Harrell (24), Tahj Shamsid-Deen (21) & Cinmeon Bowers (20) vs. Louisiana (11/21/14)
Scored 20 points in a half	Bryce Brown (25, 2nd) vs. Kentucky (1/19/19)
Scored 20 points in 1st half	Bryce Brown (20) at Texas A&M (1/16/19)
Scored 20 points in 2nd half	Bryce Brown (25) vs. Kentucky (1/19/19)
Scored 25 points in a half	Bryce Brown (25, 2nd) vs. Kentucky (1/19/19)
Had two players with 25 points	Bryce Brown (26) and Jared Harper (25) vs. Xavier (OT) (11/19/18)
Had two players with 25 points (SEC)	Chris Denson (30) & KT Harrell (26) vs. Mississippi State (2/14/14)
A player had back-to-back 25-point SEC games	Kareem Canty (26) vs. Kentucky (1/16/16); (25) vs. Alabama (1/19/16)
A player had three straight 25-point SEC games	Chris Denson (29) at LSU (2/8/14); (26) vs. Kentucky (2/12/14); (30) vs. Mississippi State (2/15/14)
A player had four straight 25-point SEC games	Chris Denson (25) at South Carolina (2/5/14); (29) at LSU (2/8/14); (26) vs. Kentucky (2/12/14); (30) vs. Mississippi State (2/15/14)
A player had five straight 25-point SEC games	Keenan Carpenter (44) vs. LSU (1/8/89); (28) vs. Mississippi State (2/11/89); (33) at Florida (2/15/89); (32) at Ole Miss (2/18/89); (29) vs. Kentucky (2/20/89)
Zero players scored in double figures	at Vanderbilt (1/7/12)
Only one player scored in double figures	Bryce Brown (18) at Tennessee (2/9/16)
Five players scored in double figures	Jared Harper (22), Bryce Brown (15), Anfernee McLemore (15), Samir Doughty (11), Malik Dunbar (11) vs. Georgia (1/12/19)
Five players scored in double figures (SEC)	Jared Harper (22), Bryce Brown (15), Anfernee McLemore (15), Samir Doughty (11), Malik Dunbar (11) vs. Georgia (1/12/19)
All five starters scored in double figures	Samir Doughty (20), Chuma Okeke (17), Austin Wiley (17), Jared Harper (12), Bryce Brown (11) vs. Murray State (12/22/18)
Six players scored in double figures	Austin Wiley (18), Bryce Brown (16), Horace Spencer (14), Samir Doughty (13), Jared Harper (10) vs. Mississippi College (11/14/18)
Six players scored in double figures (SEC)	Desean Murray (16), Mustapha Heron (15), Bryce Brown (13), Anfernee McLemore (13), Jared Harper (12), Horace Spencer (12) vs. Ole Miss (1/9/18)
Had at least 15 rebounds	Horace Spencer (17) vs. Mississippi College (11/14/18)
Had at least 15 rebounds (SEC)	Cinmeon Bowers (17) vs. Ole Miss (2/20/16)
Had at least 20 rebounds	Kelvin Ardister (20) vs. Tennessee (1/4/89)
Had at least 25 rebounds	Rex Frederick (25) at Ole Miss (1/6/58)
Had at least 20 pts & 20 reb	Kelvin Ardister (22 pts, 20 reb) vs. Tennessee (1/4/89)
Had two players with at least 10 rebounds	Anfernee McLemore (11) and Desean Murray (11) vs. Kentucky (2/14/18)
Had at least three players with 10 rebounds	Korvotney Barber (13), Quantez Robertson (10) and Lucas Hargrove (10) at Virginia (12/20/08)
Had a double-double	Chuma Okeke (17 pts, 14 reb) at Alabama (3/5/19)
Had two straight double-doubles	Chuma Okeke (12 pts, 14 reb) at LSU (2/9/19); (23 pts, 11 reb) vs. Ole Miss (2/13/19)
Had three straight double-doubles	Cinmeon Bowers (12 pts, 15 reb) vs. Vanderbilt (2/13/16); (14 pts, 10 reb) at Arkansas (2/17/16); (11 pts, 18 reb) vs. Ole Miss (2/20/16)
Had four straight double-doubles	Cinmeon Bowers (19 pts, 19 reb) vs. Middle Tennessee (12/12/15); (13 pts, 12 reb) vs. Mercer (12/15/15); (12 pts, 11 reb) at Xavier (12/19/15); (12 pts, 12 reb) vs. New Mexico (12/22/15)
Had five straight double-doubles	Jeff Moore (26 pts, 11 reb) vs. Ole Miss (3/2/88); (20 pts, 11 reb) at LSU (3/5/88); (22 pts, 11 reb) vs. Georgia (3/11/88); (13 pts, 13 reb) vs. Bradley (3/17/88); (22 pts, 11 reb) vs. Oklahoma (3/19/88)
Had two players with a double-double	Jared Harper (12 pts, 10 ast) and Austin Wiley (17 pts, 10 reb) vs. Murray State (12/22/18)
Had a double-double with points and assists	Jared Harper (12 pts, 10 ast) vs. Murry State (12/22/18)
Had a triple-double	Kenny Gabriel (24 pts, 13 reb, 10 blk) vs. Bethune-Cookman (1/2/12)
Had 10 assists	Jared Harper (10) vs. North Florida (12/29/18)
Had two players with at least five blocks	Rob Chubb (5) and Willy Kouassi (5) vs. Nicholls State (11/25/11)
Had 10 blocks	Kenny Gabriel (10) vs. Bethune-Cookman (1/2/12)
Had five steals	Chuma Okeke (5) vs. North Florida (12/29/18)
Had five steals (SEC)	Antoine Mason (5) at LSU (2/6/15)
Made 25 straight free throws	Danjel Purifoy (27) (11/23/16-12/18/16)
Hit buzzer-beater shot to win a game	T.J. Dunans vs. Mercer (3-pt FG, 76-74) (12/18/16)
Played more than 40 minutes	Jared Harper (41) at UAB (OT) (12/15/18)

## TEAM GAME-BY-GAME

Opponent	PTS	FG-A	Pct.	3FG-A	Pct.	FT-A	Pct.	O-D-TOT	PF	A	TO	BLK	STL
#11 Auburn	101	38-74	.514	18-38	.474	7-14	.500	19-23-42	21	24	13	8	9
vs. South Alabama	58	17-46	.370	7-22	.318	17-22	.773	8-19-27	17	9	22	5	4
#11 Auburn	88	29-70	.414	12-31	.387	18-23	.783	19-22-41	20	16	11	4	8
vs. #25 Washington	66	25-45	.556	6-14	.429	10-17	.588	3-21-24	18	10	18	5	8
#9 Auburn	103	37-80	.463	8-33	.242	21-32	.656	23-43-66	14	14	11	7	14
vs. Mississippi College	52	18-66	.273	8-30	.267	8-16	.500	9-26-35	23	10	18	0	2
#8 Auburn	88	30-66	.455	11-35	.314	17-24	.708	12-23-35	23	16	12	7	10
vs. Xavier	79	24-61	.393	10-27	.370	21-24	.875	16-26-42	20	13	22	3	7
#8 Auburn	72	28-77	.364	11-32	.344	5-9	.556	18-23-41	24	14	9	2	8
vs. #1 Duke	78	24-54	.444	7-25	.280	23-34	.676	14-32-46	13	12	13	11	6
#8 Auburn	73	27-50	.540	9-26	.346	10-15	.667	9-21-30	19	10	15	2	4
vs. Arizona	57	20-47	.426	10-25	.400	7-9	.778	7-18-25	22	9	19	0	3
#8 Auburn	99	36-75	.480	15-31	.484	12-20	.600	19-28-47	17	25	13	8	16
vs. Saint Peter's	49	14-52	.269	6-22	.273	15-21	.714	14-24-38	19	8	26	6	9
#8 Auburn	67	23-48	.479	9-25	.360	12-18	.667	8-24-32	16	19	19	12	13
vs. UNC Asheville	41	14-45	.311	7-19	.368	6-8	.750	8-19-27	15	8	25	0	5
#8 Auburn	82	28-61	.459	12-33	.364	14-17	.824	11-26-27	10	17	10	9	10
vs. Dayton	72	27-56	.482	11-23	.478	7-10	.700	14-23-37	14	16	23	2	3
#8 Auburn	75	22-57	.386	4-22	.182	27-34	.794	14-26-40	17	10	10	7	2
vs. UAB	71	28-63	.444	9-29	.310	6-11	.545	12-27-39	26	11	13	3	8
#7 Auburn	71	30-62	.484	5-25	.200	6-12	.500	15-22-37	20	13	25	3	11
at NC State	78	28-53	.528	10-22	.455	12-23	.522	8-22-30	15	13	22	1	7
#7 Auburn	93	34-64	.531	13-33	.394	12-20	.600	14-18-32	19	19	14	5	10
vs. Murray State	88	29-58	.500	11-25	.440	19-24	.792	14-21-35	28	18	17	2	9
#12 Auburn	95	34-72	.472	9-26	.346	18-27	.667	19-20-39	16	23	13	7	20
vs. North Florida	49	18-50	.360	6-26	.231	7-9	.778	12-21-33	20	10	33	5	3
#11 Auburn	67	22-67	.328	14-39	.359	9-17	.529	16-21-37	24	11	16	6	6
at Ole Miss	82	24-53	.453	7-19	.368	27-37	.730	13-32-45	15	13	17	2	11
#11 Auburn	93	34-68	.500	12-25	.480	13-17	.765	17-22-39	20	16	12	4	9
vs. Georgia	78	26-58	.448	11-29	.379	15-20	.750	12-21-33	18	17	16	8	8
#14 Auburn	85	32-76	.421	13-34	.382	8-10	.800	20-30-50	21	16	10	7	10
at Texas A&M	66	19-50	.380	7-24	.292	21-30	.700	7-26-33	16	7	15	5	5
#14 Auburn	80	26-56	.464	13-30	.433	15-20	.750	7-19-26	25	17	11	4	5
vs. #12 Kentucky	82	26-48	.542	6-15	.400	24-33	.727	9-24-33	20	14	13	2	7
#16 Auburn	77	25-61	.410	7-25	.280	20-26	.769	11-23-34	22	9	12	4	7
at South Carolina	80	30-64	.469	6-18	.333	14-22	.636	14-26-40	21	16	11	8	4
#16 Auburn	84	26-49	.531	11-21	.524	21-23	.913	6-23-29	20	12	19	3	7
at #22 Mississippi State	92	28-55	.509	13-30	.433	23-34	.676	10-19-29	21	20	13	5	11
Auburn	92	33-69	.478	16-41	.390	10-16	.625	11-28-39	20	20	9	5	5
vs. Missouri	58	21-56	.375	7-24	.292	9-15	.600	10-28-38	20	7	20	3	5
Auburn	84	30-58	.517	13-22	.591	11-14	.786	8-23-31	18	15	13	3	13
vs. Alabama	63	21-47	.447	8-19	.421	13-18	.722	8-21-29	16	12	21	3	4
Auburn	76	25-52	.481	9-25	.360	17-27	.630	10-19-29	16	14	10	2	8
vs. Florida	62	23-50	.460	4-20	.200	12-12	1.000	6-22-28	22	9	17	2	3
Auburn	78	27-56	.482	16-38	.421	8-13	.615	7-28-35	23	13	19	4	7
at #21 LSU	83	28-73	.384	9-28	.321	18-26	.692	23-25-48	13	15	12	1	12
Auburn	55	16-49	.327	5-20	.250	18-23	.783	12-22-34	16	7	14	4	6
vs. Ole Miss	60	19-51	.373	13-33	.394	9-13	.692	9-25-34	20	12	13	2	8
Auburn	64	17-49	.347	9-25	.360	21-29	.724	8-19-27	18	9	7	4	10
at Vanderbilt	53	16-48	.333	5-23	.217	16-21	.762	14-29-43	20	8	19	4	1
Auburn	79	26-54	.481	17-33	.515	10-20	.500	9-33-42	24	16	20	6	11
vs. Arkansas	56	19-58	.328	4-26	.154	14-24	.583	12-23-35	13	9	15	3	10
Auburn	53	19-58	.328	8-27	.296	7-11	.636	8-16-24	12	8	9	1	6
at #4 Kentucky	80	30-55	.545	11-24	.458	9-12	.750	9-34-43	10	15	11	7	5
Auburn	78	29-64	.453	11-31	.355	9-11	.818	13-15-28	16	13	7	3	8
at Georgia	75	27-51	.529	9-21	.429	12-16	.750	10-21-31	10	14	14	5	6
Auburn	80	24-51	.471	13-30	.433	19-23	.826	1-20-21	16	16	10	4	9
vs. Mississippi State	75	24-55	.436	10-30	.333	17-25	.680	14-27-41	19	13	18	1	5
Auburn	66	24-60	.400	7-25	.280	11-14	.786	12-23-35	13	8	12	3	11
at Alabama	60	22-49	.449	5-19	.263	11-16	.688	8-26-34	16	10	19	5	7
Auburn	84	26-56	.464	13-34	.382	19-24	.792	7-20-27	16	16	5	3	11
vs. #5 Tennessee	80	29-61	.475	9-28	.321	13-16	.813	15-24-39	18	14	13	3	3

## TEAM GAME-BY-GAME (SPECIALTY STATS)

Opponent	BENCH	PAINT	P.O.T.	2ND CH PTS	FTBRK	DUNKS	TIME LEADING	TIME TRAILING	TIME TIED
#11 Auburn	24	40	33	26	15	6	39:36	0:00	0:14
vs. South Alabama	15	18	5	13	2	1	0:00	39:36	0:14
#11 Auburn	19	32	30	22	11	4	38:18	0:26	1:12
vs. #25 Washington	21	30	6	2	11	5	0:26	38:18	1:12
#9 Auburn	52	56	32	23	17	6	39:46	0:00	0:14
vs. Mississippi College	17	10	5	7	0	0	0:00	39:46	0:14
#8 Auburn	16	36	31	9	17	7	37:04	3:35	4:06
vs. Xavier	31	26	10	17	15	3	3:35	37:04	4:06
#8 Auburn	24	32	16	18	18	8	0:00	39:22	0:39
vs. #1 Duke	8	26	11	7	31	6	39:22	0:00	0:39
#8 Auburn	33	32	25	9	14	5	37:09	1:00	1:51
vs. Arizona	4	16	8	6	9	1	1:00	37:09	1:51
#8 Auburn	41	36	38	11	17	7	38:41	0:00	1:19
vs. Saint Peter's	7	16	8	7	8	2	0:00	38:41	1:19
#8 Auburn	26	28	20	9	14	5	37:31	0:00	2:18
vs. UNC Asheville	16	8	13	5	0	0	0:00	37:31	2:18
#8 Auburn	12	30	32	11	18	7	38:22	0:00	1:38
vs. Dayton	15	30	12	18	6	4	0:00	38:22	1:38
#8 Auburn	19	28	15	12	6	2	20:08	15:00	9:46
vs. UAB	21	24	11	15	2	2	15:00	20:08	9:46
#7 Auburn	43	48	27	14	16	1	0:44	37:47	1:26
at NC State	25	26	17	3	19	1	37:47	0:44	1:26
#7 Auburn	16	42	23	15	25	2	29:50	8:00	2:04
vs. Murray State	23	30	23	14	21	4	8:00	29:50	2:04
#12 Auburn	39	50	41	14	28	11	38:10	1:41	0:09
vs. North Florida	20	18	4	8	4	0	1:41	38:10	0:09
#11 Auburn	15	12	18	14	10	1	0:00	38:51	0:57
at Ole Miss	18	30	19	11	9	3	38:51	0:00	0:57
#11 Auburn	32	40	21	20	9	5	36:37	2:12	1:11
vs. Georgia	22	24	15	13	6	2	2:12	36:37	1:11
#14 Auburn	27	32	18	20	9	4	36:50	3:10	0:00
at Texas A&M	5	22	10	8	9	1	3:10	36:50	0:00
#14 Auburn	17	24	15	2	15	3	4:17	32:25	3:15
vs. #12 Kentucky	6	38	19	9	11	5	32:25	4:17	3:15
#16 Auburn	16	32	15	9	14	4	6:14	27:26	6:20
at South Carolina	23	40	17	13	10	2	27:26	6:14	6:20
#16 Auburn	19	26	18	7	4	5	4:36	31:47	3:37
at #22 Mississippi State	22	26	16	7	12	8	31:47	4:36	3:37
Auburn	33	26	28	15	11	3	35:36	3:35	0:49
vs. Missouri	17	28	8	9	9	3	3:35	35:36	0:49
Auburn	16	30	30	2	18	3	34:27	4:16	1:17
vs. Alabama	34	22	14	7	6	3	4:16	34:27	1:17
Auburn	26	30	19	15	7	6	36:13	1:04	2:43
vs. Florida	23	24	13	7	0	1	1:04	36:13	2:43
Auburn	15	18	12	1	2	2	21:05	17:36	1:19
at #21 LSU	15	38	31	29	4	4	17:36	21:05	1:19
Auburn	11	22	10	13	2	2	0:21	35:06	4:28
vs. Ole Miss	15	12	12	5	4	1	35:06	0:21	4:28
Auburn	17	12	17	5	4	2	32:34	2:57	4:29
at Vanderbilt	13	20	0	11	5	0	2:57	32:34	4:29
Auburn	19	18	24	11	8	2	39:50	0:00	0:10
vs. Arkansas	22	26	18	11	10	2	0:00	39:50	0:10
Auburn	11	22	7	6	2	1	2:26	37:16	0:16
at #4 Kentucky	11	30	13	14	10	3	37:16	2:26	0:16
Auburn	20	36	20	19	11	3	32:18	3:51	3:24
at Georgia	15	34	13	4	7	2	3:51	32:18	3:24
Auburn	15	20	20	0	7	1	38:58	0:00	1:02
vs. Mississippi State	15	24	9	13	5	3	0:00	38:58	1:02
Auburn	14	34	28	8	6	2	9:00	27:16	3:44
at Alabama	20	32	8	9	8	4	27:16	9:00	3:44
Auburn	23	22	19	7	16	2	8:46	28:28	2:46
vs. #5 Tennessee	16	28	5	16	2	2	28:28	8:46	2:46

O

**HORACE SPENCER**

6-8 • 225

Sr. • F

Philadelphia, Pa.

(Findlay Prep)



**2017-18 (Junior):** Averaged 4.7 points, 4.9 rebounds, 1.3 blocks, 1.1 steals and 0.8 assists per game in 17.3 minutes per game ... played in all 34 games, starting 13 ... was team's most improved free throw shooter at 72.1 percent ... improved over 22 percent from a season ago ... moved into sixth on the program's all-time blocks list ... led team in blocks in 12 games and rebounds in 5 games ... team was 7-2 when he knocked down at least 3 free throws ... averaged 6.4 points, 5.7 rebounds and 1.9 blocks per game as a starter in the last 7 games of the season ... was 14th in the SEC in total blocks with 21 ... averaged 4.8 points and 5.6 rebounds in non-conference play ... tied for 2nd on the team with 38 steals ... swatted a season-high 4 shots in season-opener vs. Norfolk State ... produced Sportscenter Top 10 alley-oop in win at Tennessee ... had three-game stretch against UConn, Cornell and Tennessee (all wins) where he shot 59 percent (13-of-22) and averaged 10.3 points and 9.3 rebounds ... set season-high in points vs. Cornell with 12 ... matched it 2 games later against Ole Miss ... was a perfect 3-for-3 from the floor with 6 points, 6 rebounds, 3 steals and 2 blocks at Alabama ... hit 2 clutch free throws with 10 seconds remaining to tie the game against Texas A&M ... re-joined the starting lineup vs. Alabama and stayed as the starting center for the final 7 games ... touted 11 points, 6 rebounds, 2 steals and a block in SEC title-clinching win against South Carolina.

**HIGH SCHOOL AND PERSONAL DATA:** Four-star recruit who was ranked 48th nationally by 247Sports, 61st by ESPN, 71st by Rivals.com and 78th by Scout.com ... averaged 10.4 points, 9.4 rebounds, 2.2 blocks and 1.2 steals in only 19.5 minutes per game for loaded Findlay Prep in Henderson, Nev., to a 29-3 record and a No. 4 national ranking as a senior in 2014-15 under coach Andy Johnson ... helped lead the Pilots to the Final Four of the Dick's Sporting Goods High School National Tournament in 2015 ... averaged 6 points, 5 rebounds and a school record 2.8 blocks per game while shooting 62 percent from the field helping lead Findlay Prep to a 31-5 record as a junior in 2013-14 under coach Jerome Williams ... went to William Tennent High in Warminster, Pa., as a freshman and sophomore where he played under coach Robert Mulville ... averaged 20 points and 7 rebounds as a sophomore in 2012-13 and 10 points and 8 rebounds as a freshman ... full name is Horace Gilbert Spencer III ... son of Horace Spencer Jr. and Cindy Watts ... studying in College of Liberal Arts ... signed national letter of intent on April 15, 2015.

SPENCER'S MISCELLANEOUS STATS					
	2015-16	2016-17	2017-18	2018-19	Career
Games with 10+ Pts	2	3	6	2	13
Games with 20+ Pts	0	0	0	0	0
Games 5+ 3s	0	0	0	0	0
Games with 5+ Reb	17	5	17	15	54
Games with 10+ Reb	1	0	1	1	3
Games with 5+ Ast	0	0	0	0	0
Games with 10+ Ast	0	0	0	0	0
Games with 5+ Blk	5	1	0	0	6
Games with 5+ Stl	0	0	0	0	0
Double-Doubles	0	0	0	1	1

SPENCER'S CAREER STATISTICS																
Year	GP-GS	Min-Avg	FG-FGA	Pct	3FG-A	Pct	FT-FTA	Pct	Off-Def-Tot--Avg	PF-FO	Ast	TO	Blk	Stl	Pts	Avg
2015-16	31-18	562-18.1	63-150	.420	0-1	.000	33-68	.485	65-88-153--4.9	115-8	15	43	65	14	159	5.1
2016-17	19-12	310-16.3	37-66	.561	0-1	.000	18-36	.500	23-42-65--3.4	58-2	10	18	28	14	92	4.8
2017-18	34-13	587-17.3	58-111	.523	0-1	.000	44-61	.721	49-118-167--4.9	99-3	28	37	43	38	160	4.7
2018-19	31-1	468-15.1	53-117	.453	2-15	.133	28-49	.571	66-68-134--4.3	79-4	14	28	20	21	136	4.4
TOTAL	115-44	1927-16.8	211-444	.475	2-18	.111	123-214	.575	203-316-519--4.5	351-17	67	126	156	87	547	4.8

MEASURABLES AND BAM TESTING RESULTS

Wingspan	7'0.5"
Reach	9'0"
Hand	10"
Vertical Jump	32"
Approach Vertical	36"
3/4 Court Sprint	3.376
Reaction Shuttle	3.117
Lane Agility Drill	10.948
185 lb Bench	14

CAREER HIGHS

Points	14 vs. Mississippi College (11/14/18)
Rebounds	17 vs. Mississippi College (11/14/18)
Field Goals	6 (2x) last vs. Mississippi College (11/14/18)
Field Goals Att.	10 (2x) last vs. Mississippi College (11/14/18)
3-Pt. Field Goals	1 (2x) last vs. Missouri (1/30/19)
3-Pt. Field Goals Att.	2 (3x) last vs. Missouri (1/30/19)
Free Throws	4 (3x) last vs. Clemson (3/18/18)
Free Throws Att.	8 at South Carolina (1/24/17)
Assists	3 vs. Alabama (2/21/18)
Blocks	7 at Arkansas (2/17/16)
Steals	4 vs. Boston College (12/12/16)
Minutes	29 vs. Georgia (2/24/16)

2018-19 SPENCER GAME-BY-GAME

Opp.	Start	Min.	FG-A	3FG-A	FT-A	O-D-T	PF	A	TO	BLK	STL	Pts
S. Alabama		18	1-3	0-1	0-3	1-4-5	1	1	0	0	1	2
Washington		11	1-4	0-1	0-0	4-2-6	3	0	0	0	0	2
Miss. Col.		19	6-10	0-1	2-4	10-7-17	2	2	1	1	1	14
Xavier		20	0-2	0-1	2-2	0-5-5	0	0	0	2	1	2
Duke		15	1-3	0-1	0-0	2-1-3	3	0	0	0	1	2
Arizona		21	3-6	0-1	1-1	3-1-4	4	0	1	0	0	7
St. Peter's		14	0-6	0-0	2-3	2-2-4	4	1	2	1	2	2
UNCA		11	2-2	0-0	0-0	0-1-1	3	2	2	1	1	4
Dayton		12	1-3	0-2	0-0	1-0-1	2	0	1	0	0	2
UAB		13	2-3	0-1	2-4	5-0-5	1	0	1	0	0	6
NC State		7	2-3	0-0	0-1	3-2-5	0	0	1	0	0	4
Murray St.		8	1-1	0-0	0-1	2-1-3	2	0	0	1	0	2
North Fla.		14	2-4	1-2	1-2	1-1-2	1	0	2	0	1	6
Ole Miss		11	2-4	0-0	0-0	4-3-7	5	0	2	0	0	4
Georgia		18	2-4	0-0	0-0	2-4-6	2	0	0	1	2	4
Texas A&M		15	2-9	0-1	2-2	5-2-7	2	1	0	0	0	6
Kentucky		23	2-3	0-0	0-1	2-6-8	5	2	4	2	1	4
S. Carolina		15	3-3	0-0	3-6	1-2-3	5	0	0	1	1	9
Miss. St.		14	1-3	0-0	2-2	0-2-2	0	0	0	0	1	3
Missouri		17	2-5	1-2	1-3	2-1-3	2	1	2	2	0	6
Alabama		15	2-4	0-0	0-0	1-4-5	5	1	0	1	3	4
Florida		21	2-5	0-1	2-4	2-5-7	4	1	3	1	1	6
LSU		16	2-2	0-0	0-0	1-4-5	3	0	3	2	1	4
Ole Miss		17	2-3	0-0	1-2	1-0-1	1	2	0	0	1	5
Vanderbilt		14	1-4	0-0	0-0	1-2-3	1	0	0	0	1	2
Arkansas		10	1-2	0-0	1-2	1-2-3	2	0	1	0	1	3
Kentucky		11	1-2	0-0	0-0	0-0-0	2	0	0	0	1	2
Georgia		17	4-6	0-0	2-2	4-1-5	4	0	0	0	0	10
Miss. St.		16	1-3	0-0	2-2	1-1-2	3	0	0	0	0	4
Alabama		16	1-4	0-0	0-0	1-0-1	0	0	0	0	0	2
Tennessee *		19	0-1	0-0	2-2	3-2-5	3	0	0	2	0	2

1

**JARED HARPER**

6-0 • 175

Jr. • G

Mableton, Ga.  
(Pebblebrook HS)



**2017-18 (Sophomore):** Named Second Team All-SEC by the Associated Press and the conference coaches ... selected to the United State Basketball Writers Association All-District IV team ... tabbed to the SEC Community Service Team ... averaged 13.2 points, 5.4 assists, 2.4 rebounds and 1.2 steals per game in 30.5 minutes per game ... started all 34 games as the floor general ... ranked third on the team with 27 games in double figures ... made team-best 74 of 86 free throws with under 4 minutes to go ... knocked down 166 free throws, the 4th-most in single-season program history ... became 1 of only 2 players (KT Harrell) to be in Auburn's top 10 for single-season free throws and also made at least 50 3s in the same season ... was fifth in the SEC by shooting 82% from the charity stripe ... ranked in the top 5 in the SEC and top 50 nationally in assists per game (5.4) and assist-to-turnover ratio (2.57) ... produced the most games of 7+ assists by any player in the SEC with 15 such instances ... the Tigers scored a total of 481 points off assists from Harper (333 from downtown, 148 inside the arc) ... tied with Gerald White (1984-85) for 4th in the Auburn record books with 185 assists ... racked up 14 assists against Vanderbilt, which was 1 off the school record held by Eddie Johnson (1976) ... finished with 14 points and 14 assists to become the first player to record a double-double in points and assists since Kareem Canty (2015) ... scored in double figures in 17 of 18 SEC games (team-best) ... reached the 20-point plateau 5 times, including a career-best 24 at Georgia ... 4 of 5 20-point games came in league play ... led team with 40 steals ... guided the team in assists in 27 games, steals in 13 contests and scoring in 6 tilts ... averaged 15.2 points, 5.9 assists, 2.2 rebounds and 1.4 steals in SEC play ... played over 20 minutes in all but 1 contest ... knocked down a career-high 5 buckets from behind the arc to highlight a 21-point outing, including 18 in the second half, at Missouri ... declared for the NBA Draft without the intention of hiring an agent on April 6.

**HIGH SCHOOL AND PERSONAL DATA:** Consensus four-star signee ... ranked No. 54 overall by Rivals ... two-time first-team All-State ... averaged 27 points, 10.1 assists, 5.7 rebounds and 3.7 steals in leading Pebblebrook to a 23-10 record as a senior in 2015-16 under coach George Washington ... he shot 49 percent from the floor and 48.9 percent (85-of-174) from 3-point range ... in back-to-back seasons, led Pebblebrook to the Class 6A state championship game ... selected to the American Family Insurance High School Slam Dunk and 3-Point Championships in Pearland, Texas ... rated as a consensus four-star by ESPN, 247Sports, Rivals and Scout ... he had 24 points at halftime and scored 12 in the third quarter of the game named the MVP of the prestigious Peach Jam in 2015, leading his Georgia Stars AAU team to the championship with a game-high 34 points, eight assists and four rebounds in a 104-77 win over the St. Louis Eagles ... averaged 21 points and seven assists as a junior leading Pebblebrook to a school record wins with a 27-6 record in 2014-15 ... led the Georgia Stars to an 8-0 record in a Las Vegas tournament in July 2015 and as the Stars finished ranked No. 1 in the country ... an honors student, finished high school with a 3.7 GPA ... full name is Jared Lamar Harper ... son of Patrick and Erica Harper ... studying in Harbert College of Business ... signed national letter of intent on Nov. 12, 2015.

**HARPER'S MISCELLANEOUS STATS**

	2016-17	2017-18	2018-19	Career
Games with 10+ Pts	18	27	25	70
Games with 20+ Pts	5	5	8	18
Games 5+ 3s	3	1	4	8
Games with 5+ Reb	2	4	6	12
Games with 10+ Reb	0	0	0	0
Games with 5+ Ast	5	20	23	48
Games with 10+ Ast	0	2	3	5
Games with 5+ Blk	0	0	0	0
Games with 5+ Stl	0	0	0	0
Double-Doubles	0	2	2	4

**MEASURABLES AND BAM TESTING RESULTS**

Wingspan	64.5"
Reach	7'10.5"
Hand	8.5"
Vertical Jump	34"
Approach Vertical	42.5"
3/4 Court Sprint	3.151
Reaction Shuttle	3.018
Lane Agility Drill	10.600
185 lb Bench	7

**CAREER HIGHS**

Points	31 at UAB (12/15/18)
Rebounds	6 (4x) last at LSU (2/9/19)
Field Goals	9 vs. Xavier (11/19/18)
Field Goals Att.	19 (2x) last at UAB (12/15/18)
3-Pt. Field Goals	6 (2x) last vs. Duke (11/20/18)
3-Pt. Field Goals Att.	10 (3x) last at Georgia (2/27/19)
Free Throws	15 at UAB (12/15/18)
Free Throws Att.	17 vs. Ole Miss (1/7/17)
Assists	14 vs. Vanderbilt (2/3/18)
Blocks	1 (4x) last vs. Ole Miss (1/9/18)
Steals	4 (3x) last vs. Alabama (2/21/18)
Minutes	43 vs. Xavier (11/19/18)

**2018-19 HARPER GAME-BY-GAME**

Opp.	Start	Min.	FG-A	3FG-A	FT-A	O-D-T	PF	A	TO	BLK	STL	PTS
S. Alabama	*	30	7-13	6-10	0-0	0-5-5	2	13	1	0	2	20
Washington	*	32	3-12	3-6	4-4	1-4-5	1	5	2	0	0	13
Miss. Col.	*	21	5-8	2-5	0-0	0-2-2	0	4	0	0	1	14
Xavier	*	43	9-17	3-9	4-6	1-5-6	3	8	5	0	3	25
Duke	*	38	7-19	6-10	2-2	0-0-0	0	6	2	0	0	22
Arizona	*	36	1-7	0-5	2-2	0-5-5	1	5	2	0	0	4
St. Peter's	*	27	2-8	2-6	0-0	0-1-1	1	8	3	0	3	6
UNCA	*	30	2-6	2-5	3-3	0-1-1	1	5	4	0	0	9
Dayton	*	35	5-11	4-7	6-6	0-3-3	1	7	1	0	2	20
UAB	*	41	7-19	2-6	15-16	0-4-4	2	3	1	0	0	31
NC State	*	37	5-16	1-5	0-0	1-3-4	3	5	4	0	0	11
Murray St.	*	34	4-11	2-6	2-4	0-2-2	1	10	2	0	0	12
North Fla.	*	27	3-7	2-5	1-2	2-2-4	1	10	2	0	1	9
Ole Miss	*	38	3-14	2-9	1-2	0-2-2	1	5	2	0	0	9
Georgia	*	35	6-15	4-9	6-6	1-1-2	2	7	1	0	2	22
Texas A&M	*	33	6-11	4-9	1-3	1-2-3	2	6	3	0	3	17
Kentucky	*	34	5-13	2-6	5-7	0-0-0	2	6	3	0	1	17
S. Carolina	*	37	7-15	1-6	2-3	0-4-4	2	5	2	0	0	17
Miss. St.	*	34	4-7	3-5	4-5	0-1-1	2	7	6	0	0	15
Missouri	*	30	6-13	1-6	3-4	1-1-2	3	5	2	0	0	16
Alabama	*	32	5-11	3-6	6-7	1-1-2	0	5	1	0	2	19
Florida	*	27	2-5	1-4	3-4	0-0-0	2	3	1	0	0	8
LSU	*	34	7-11	5-8	6-6	0-6-6	2	8	5	0	2	25
Ole Miss	*	34	1-8	1-5	7-7	1-4-5	2	2	6	0	1	10
Vanderbilt	*	36	4-10	3-8	5-8	0-3-3	2	8	1	0	3	16
Arkansas	*	30	3-9	3-7	1-1	0-2-2	0	4	2	0	0	10
Kentucky	*	32	3-11	2-5	4-6	0-1-1	1	0	3	0	1	12
Georgia	*	38	7-15	5-10	3-4	0-0-0	1	5	1	0	2	22
Miss. St.	*	36	2-10	0-6	6-6	0-2-2	3	9	0	0	2	10
Alabama	*	36	6-13	1-4	3-5	0-2-2	3	1	2	0	3	16
Tennessee	*	31	5-13	2-7	4-4	1-2-3	3	8	2	0	1	16

**HARPER'S CAREER STATISTICS**

Year	GP-GS	Min-Avg	FG-FGA	Pct	3FG-A	Pct	FT-FTA	Pct	Off-Def-Tot--Avg	PF-FO	Ast	TO	Blk	Stl	Pts	Avg
2016-17	32-30	774-24.2	104-270	.385	54-157	.344	103-146	.705	10-52-62--1.9	57-1	95	49	2	37	365	11.4
2017-18	34-34	1038-30.5	111-308	.360	61-172	.355	166-202	.822	14-68-82--2.4	63-2	185	72	1	40	449	13.2
2018-19	31-31	1038-33.5	142-358	.397	78-205	.380	109-133	.820	11-71-82--2.6	50-0	183	72	0	35	471	15.2
TOTAL	97-95	2850-29.4	357-936	.381	193-534	.361	378-481	.786	35-191-226--2.3	170-3	463	193	3	112	1285	13.2

2



**BRYCE BROWN**

6-3 • 198

Sr. • G

Stone Mountain, Ga.  
(Tucker HS)

**2017-18 (Junior):** Named First Team All-SEC by the Associated Press and Second Team All-SEC by the league coaches ... tabbed to the Naismith Trophy Top 30 ... selected to the United States Basketball Writers Association All-District IV team ... averaged 15.9 points, 2.0 rebounds, 1.7 assists and 1.0 steals per game in 31.2 minutes per game ... played and started in 33 games, only missing the Georgia game due to an injury ... became the 36th player in program history to reach 1,000 career points after dropping 29 in the regular season finale against South Carolina ... became the 18th player in program history to tally 1,000 career points prior to the end of their third season ... moved into second in the program's all-time 3-pointers made list with 241 career 3s ... was 1 away from matching the single-season 3-point record held by Lance Weems (108, 1995-96) as he racked up 107 buckets behind the arc ... has made the most 3-pointers by any player in Auburn history through their first 3 seasons with 241 ... that mark is 54 ahead of the next-best total by Tay Waller ... guided the SEC with 3.2 3-pointers per game and 107 total 3s ... both marks were in the top 20 nationally ... led the team in scoring 13 times, steals 6 times and assists 2 times ... held defensive matchup to shoot just 37% on the season and forced 100 turnovers ... paced the team with 8 halves with 15 or more points ... averaged 16.8 points, 1.8 rebounds, 1.2 assists and 1.0 steals per game in league play ... scoring total ranked 7th in the SEC during conference action ... averaged 18.4 points per game and shot 47% from the field, including 46% behind the arc, in home games ... scored in double figures in 28 of 33 games, ranking second on the team ... tied for the team lead with 8 20-point games and 1 30-point contest ... scored career-high 31 points on 12-of-16 from the floor, including 4-of-8 behind the arc, in the season opener vs. Norfolk State ... buried 5 or more 3s in 8 games, including 6 in SEC play ... scored 29 points vs. South Carolina to clinch SEC title ... Academic Top Tiger ... declared for the NBA Draft without the intention of hiring an agent on April 11.

**HIGH SCHOOL AND PERSONAL DATA:** Averaged 25 points, 6 rebounds and 4 assists as a senior at Tucker High School under coach James Hartry ... averaged 18 points and five assists as a junior ... teammates with former Auburn player Tahj Shamsid-Deen at Columbia High School in Decatur, Ga., as a sophomore in 2012-13 ... went to Columbia High School as a sophomore and junior and went to back-to-back state championships ... impressed the Auburn coaching staff at Coach Bruce Pearl's Elite Camp in 2014 ... full name is Bryce Wade Brown ... son of Cedric and Donna Brown ... father, Cedric, and brother, Blake, played football at Clark Atlanta ... studying in College of Liberal Arts ... signed national letter of intent on Nov. 14, 2014.

BROWN'S MISCELLANEOUS STATS					
	2015-16	2016-17	2017-18	2018-19	Career
Games with 10+ Pts	14	7	28	24	73
Games with 20+ Pts	3	0	8	7	18
Games 5+ 3s	4	3	8	9	24
Games with 5+ Reb	3	4	1	0	8
Games with 10+ Reb	0	0	0	0	0
Games with 5+ Ast	0	1	2	2	5
Games with 10+ Ast	0	0	0	0	0
Games with 5+ Blk	0	0	0	0	0
Games with 5+ Stl	0	0	0	0	0
Double-Doubles	0	0	0	0	0

BROWN'S CAREER STATISTICS																
Year	GP-GS	Min-Avg	FG-FGA	Pct	3FG-A	Pct	FT-FTA	Pct	Off-Def-Tot--Avg	PF-FO	Ast	TO	Blk	Stl	Pts	Avg
2015-16	30-11	742-24.7	93-274	.339	78-211	.370	38-46	.826	15-40-55--1.8	73-2	20	31	0	11	302	10.1
2016-17	28-13	592-21.1	68-189	.360	56-140	.400	18-27	.667	12-43-55--2.0	49-0	35	26	6	28	210	7.5
2017-18	33-33	1031-31.2	169-421	.401	107-280	.382	79-102	.775	19-46-65--2.0	55-0	55	43	7	32	524	15.9
2018-19	31-31	978-31.5	154-360	.428	104-259	.402	74-91	.813	14-49-63--2.0	48-0	57	58	2	32	486	15.7
TOTAL	122-88	3343-27.4	484-1244	.389	345-890	.388	209-266	.786	60-178-238--2.0	225-2	167	158	15	103	1522	12.5

MEASURABLES AND BAM TESTING RESULTS

Wingspan	64.5"
Reach	8'1"
Hand	9.5"
Vertical Jump	35"
Approach Vertical	42.5"
3/4 Court Sprint	3.152
Reaction Shuttle	2.787
Lane Agility Drill	10.617
185 lb Bench	14

CAREER HIGHS

Points	34 vs. Dayton (12/8/18)
Rebounds	6 (3x) last vs. LSU (1/18/17)
Field Goals	12 vs. Norfolk State (11/10/17)
Field Goals Att.	24 at Ole Miss (1/9/19)
3-Pt. Field Goals	9 at Arkansas (2/17/16)
3-Pt. Field Goals Att.	14 (2x) last vs. Alabama (2/21/18)
Free Throws	8 vs. Dayton (12/8/18)
Free Throws Att	9 vs. Dayton (12/8/18)
Assists	5 (5x) last vs. Saint Peter's (11/28/18)
Blocks	2 (2x) last vs. Boston College (12/12/16)
Steals	3 (7x) last at Mississippi State (1/26/19)
Minutes	43 vs. Xavier (11/19/18)

2018-19 BROWN GAME-BY-GAME

Opp.	Start	Min.	FG-A	3FG-A	FT-A	O-D-T	PF	A	TO	BLK	STL	PTS
S. Alabama	*	27	4-12	4-9	0-1	1-2-3	3	1	1	1	0	12
Washington	*	29	3-10	2-8	5-7	0-2-2	3	1	1	1	2	13
Miss. Col.	*	27	6-13	4-10	0-1	1-2-3	0	1	0	0	2	16
Xavier	*	43	8-18	5-13	5-6	0-4-4	2	5	2	0	2	26
Duke	*	38	6-17	4-13	0-0	2-1-3	2	2	2	0	1	16
Arizona	*	29	6-10	4-8	3-3	0-2-2	2	2	2	0	0	19
St. Peter's	*	25	7-11	3-6	2-4	0-4-4	0	5	1	0	1	19
UNCA	*	29	3-9	1-6	0-0	0-2-2	2	4	1	0	2	7
Dayton	*	34	10-18	6-13	8-9	0-1-1	1	1	1	0	0	34
UAB	*	39	1-7	0-6	3-4	1-0-1	3	2	1	0	0	5
NC State	*	26	1-6	0-4	1-1	1-2-3	1	1	6	0	2	3
Murray St.	*	33	4-10	3-8	0-0	0-1-1	2	2	3	0	0	11
North Fla.	*	24	5-12	5-10	3-3	1-1-2	2	4	3	0	2	18
Ole Miss	*	36	8-24	7-19	0-0	0-0-0	1	1	3	0	0	23
Georgia	*	27	6-11	3-4	0-0	1-1-2	1	2	3	0	1	15
Texas A&M	*	30	7-16	5-11	3-3	0-3-3	2	3	1	0	2	22
Kentucky	*	32	8-9	6-7	6-6	0-0-0	1	3	3	0	1	28
S. Carolina	*	33	4-11	3-8	6-7	1-1-2	1	1	3	0	1	17
Miss. St.	*	34	5-10	2-4	6-6	2-2-4	2	1	1	0	3	18
Missouri	*	32	4-10	4-10	2-2	0-4-4	1	1	1	0	1	14
Alabama	*	33	8-12	5-7	2-3	0-3-3	1	1	5	0	0	23
Florida	*	32	6-12	2-6	0-0	0-0-0	2	1	1	0	0	14
LSU	*	30	4-10	3-7	0-1	0-0-0	1	1	2	0	0	11
Ole Miss	*	35	2-12	1-7	3-3	0-1-1	2	0	2	0	2	8
Vanderbilt	*	33	4-11	3-6	3-3	2-0-2	2	0	1	0	1	14
Arkansas	*	24	6-10	5-8	1-2	1-2-3	3	1	2	0	1	18
Kentucky	*	33	2-7	2-5	0-0	0-1-1	0	2	1	0	0	6
Georgia	*	32	3-12	1-9	2-2	0-2-2	1	2	1	0	0	9
Miss. St.	*	36	7-10	5-8	5-7	0-1-1	1	3	1	0	2	24
Alabama	*	30	2-10	2-10	1-2	0-1-1	2	1	2	0	1	7
Tennessee	*	33	4-10	4-9	4-5	0-3-3	1	2	1	0	2	16

3

**DANJEL PURIFOY**

6-7 • 230

Jr. • F

Centreville, Ala.

(Hargrave Military Academy)



**2016-17 (Redshirt Freshman):** Averaged 11.5 points, 4.7 rebounds, 1.8 assists and 1.4 steals in 28.7 minutes per game ... played in 29 games, starting 25 ... shot 39.8 percent from the field, 36.9 percent from 3-point range and 87.9 percent from the foul line ... in the SEC rankings, ranked sixth in free throw pct., sixth in 3-point field goals made (2.0), eighth in 3-point field goal pct. and ninth in steals ... made 27 straight free throws to tie the Auburn record with Frankie Sullivan in 2009-10 ... he and Mustapha Heron were the first Auburn freshmen to score in double figures in their first five college games since Wesley Person in 1990-91 ... scored a career-high 27 points (4-of-7 3s) vs. Boston College in the UnderArmour Reunion in New York's Madison Square Garden to go along with 5 rebounds, 2 assists and 2 steals ... 27 points (career-high 5-of-10 3s), 7 rebounds and 3 steals vs. Coastal Carolina ... named to the Cancun Challenge all-tournament team, averaging 16.5 points on 6-of-14 3s ... in Cancun, totaled 22 points (4-of-9 3s), 3 rebounds and 2 steals vs. #17 Purdue ... career-high 15 rebounds in the win at UConn and hit the game-tying 3-pointer with 1:04 left in overtime ... 19 points (17 in the second half) after playing only three first-half minutes vs. Georgia State ... 16 points (4-of-9 3s, including 3-of-4 3s in second half) and four rebounds at UAB ... 16 points (3-of-6 3s), 8 rebounds, 3 assists and 3 steals vs. Eastern Kentucky ... 15 points (3-of-6 3s), 7 rebounds and 2 steals at LSU ... 14 points (4-of-7 3s), 4 rebounds, 2 assists and 2 steals at Alabama after only 14 points combined in the previous four games ... left ankle sprain with 7:12 left in the first half vs. Ole Miss Jan. 7 and missed the next 3 games ... averaged 11.4 points in the final 10 games after averaging 3.5 points in the four games prior after a sprained ankle ... 12 points, 4 rebounds and 3 assists at Georgia ... 13 points vs. Missouri ... at the team's postseason awards banquet, received the Sonny Smith Most Outstanding Teammate Award and the John Mengelt Free Throw Award (.879).

**HIGH SCHOOL AND PERSONAL DATA:** Four-star small forward by ESPN, Rivals, Scout and 247Sports ... ranked ninth among all small forwards and 48th overall by 247Sports ... ranked as the nation's No. 12 small forward and the top player in Alabama by 247 Sports ... averaged 25 points, 11 rebounds, five blocks and 20 deflections a game at Hargrave Military Academy under coach A.W. Hamilton in 2014-15 ... averaged 17.7 points and 6.1 rebounds per game at Bibb County as a junior ... full name is Danjel Kevon Purifoy ... son of Waukesha Evans ... studying in College of Liberal Arts ... signed national letter of intent on Nov. 12, 2014.

**PURIFOY'S MISCELLANEOUS STATS**

	2016-17	2017-18	2018-19	Career
Games with 10+ Pts	17	0	0	17
Games with 20+ Pts	3	0	0	3
Games 5+ 3s	1	0	0	1
Games with 5+ Reb	12	0	0	12
Games with 10+ Reb	1	0	0	1
Games with 5+ Ast	2	0	0	2
Games with 10+ Ast	0	0	0	0
Games with 5+ Blk	0	0	0	0
Games with 5+ Stl	0	0	0	0
Double-Doubles	0	0	0	0

**MEASURABLES AND BAM TESTING RESULTS**

Wingspan	6'10.5"
Reach	8'8"
Hand	10"
Vertical Jump	28.5"
Approach Vertical	38.5"
3/4 Court Sprint	3.324
Reaction Shuttle	3.226
Lane Agility Drill	11.544
185 lb Bench	11

**CAREER HIGHS**

Points	27 (2x) last vs. Boston College (12/12/16)
Rebounds	15 at UConn (12/23/16)
Field Goals	9 vs. Coastal Carolina (12/15/16)
Field Goals Att.	14 (2x) last vs. Coastal Carolina (12/15/16)
3-Pt. Field Goals	5 vs. Coastal Carolina (12/15/16)
3-Pt. Field Goals Att.	10 vs. Coastal Carolina (12/15/16)
Free Throws	8 vs. Georgia State (11/14/16)
Free Throws Att.	10 vs. Georgia State (11/14/16)
Assists	9 vs. USC Upstate (11/29/16)
Blocks	1 (5x) last vs. Missouri (3/8/17)
Steals	3 (6x) last at Texas A&M (2/18/17)
Minutes	39 vs. Missouri (3/8/17)

**2018-19 PURIFOY GAME-BY-GAME**

Opp.	Start	Min.	FG-A	3FG-A	FT-A	O-D-T	PF	A	TO	BLK	STL	PTS
S. Alabama	-dnp-											
Washington	-dnp-											
Miss. Col.	-dnp-											
Xavier	-dnp-											
Duke	-dnp-											
Arizona	-dnp-											
St. Peter's	-dnp-											
UNCA	-dnp-											
Dayton	-dnp-											
UAB		7	1-2	0-1	0-1	1-0-1	0	0	0	0	1	2
NC State		8	0-1	0-1	0-0	1-1-2	1	0	2	0	0	0
Murray St.		4	0-1	0-1	0-0	0-0-0	0	0	0	0	1	0
North Fla.		8	1-3	0-0	0-0	0-1-1	0	1	0	0	0	2
Ole Miss	-dnp-											
Georgia	-dnp-											
Texas A&M	-dnp-											
Kentucky		8	1-4	1-3	0-0	0-0-0	2	0	0	0	0	3
S. Carolina		19	1-6	0-1	1-2	2-1-3	3	2	2	0	2	3
Miss. St.		5	1-1	1-1	0-0	0-2-2	0	0	0	0	0	3
Missouri		11	3-5	2-3	0-0	0-1-1	1	2	0	0	2	8
Alabama		15	2-3	1-2	2-2	2-2-4	3	1	0	0	0	7
Florida		13	1-2	1-1	2-2	1-1-2	0	2	1	0	0	5
LSU		10	3-5	1-3	1-1	0-1-1	0	1	1	0	1	8
Ole Miss		7	1-4	0-1	0-1	0-2-2	0	0	0	0	0	2
Vanderbilt		9	1-4	0-2	0-0	0-0-0	1	0	0	0	1	2
Arkansas		17	0-2	0-2	0-0	0-3-3	0	0	0	0	1	0
Kentucky		16	1-4	0-1	0-0	0-2-2	4	1	1	0	1	2
Georgia		19	1-3	1-3	0-0	1-2-3	2	0	0	0	0	3
Miss. St.		9	1-2	1-2	0-0	0-0-0	1	0	1	0	1	3
Alabama		8	0-0	0-0	0-0	0-2-2	0	0	0	0	0	0
Tennessee		4	0-2	0-2	0-0	0-1-1	0	0	0	0	0	0

**PURIFOY'S CAREER STATISTICS**

Year	GP-GS	Min-Avg	FG-FGA	Pct	3FG-A	Pct	FT-FTA	Pct	Off-Def-Tot--Avg	PF-FO	Ast	TO	Blk	Stl	Pts	Avg
2016-17	29-25	831-28.7	97-244	.398	59-160	.369	80-91	.879	28-108-136--4.7	65-0	51	45	5	41	333	11.5
2018-19	19-0	197-10.4	19-54	.352	9-30	.300	6-9	.667	8-22-30--1.6	18-0	10	8	0	11	53	2.8
TOTAL	48-25	1028-21.4	116-298	.389	68-190	.358	86-100	.860	36-130-166--3.5	83-0	61	53	5	52	386	8.0

4

**MALIK DUNBAR**

6-6 • 230

Sr. • G/F

North Augusta, S.C.

(College of Central Florida)



**MEASURABLES AND BAM TESTING RESULTS**

Wingspan	6'9.25"
Reach	8'6"
Hand	9"
Vertical Jump	31.5"
Approach Vertical	38.5"
3/4 Court Sprint	3.221
Reaction Shuttle	3.009
Lane Agility Drill	12.282
185 lb Bench	13

**CAREER HIGHS**

Points	16 vs. South Alabama (11/6/18)
Rebounds	8 vs. Mississippi College (11/14/18)
Field Goals	7 vs. South Alabama (11/6/18)
Field Goals Att.	13 vs. UConn (12/23/17)
3-Pt. Field Goals	4 vs. Saint Peter's (11/28/18)
3-Pt. Field Goals Att.	7 vs. UConn (12/23/17)
Free Throws	3 (2x) last at Vanderbilt (2/16/19)
Free Throws Att.	4 (4x) last at Vanderbilt (2/16/19)
Assists	3 vs. Arkansas (2/20/19)
Blocks	3 (2x) last at Texas A&M (1/16/19)
Steals	5 vs. UNC Asheville (12/4/18)
Minutes	30 at Vanderbilt (2/16/19)

**2017-18 (Junior):** Averaged 5.4 points, 2.4 rebounds and 0.4 steals per game in 14.1 minutes per game ... played in all 34 games and started 3 ... shot 42% from the floor and 35% from 3-point land ... shot 36% from downtown during SEC action ... averaged 6.9 points and shot 45% from the field during home games ... scored in double figures 3 times ... led the Tigers in steals in 3 games and blocks in 1 contest ... went 23 for 62 from behind the arc in the last 19 games, despite starting the season 4 of 15 ... averaged 10 points and 6.3 rebounds to go along with 48% from the field, including 36% from downtown, as a starter ... buried multiple 3-points 7 times, including 5 during SEC play ... first game as a Tiger was season opener vs. Norfolk State where he scored 7 points in 16 minutes ... racked up 13 points on 6 of 8 shooting against Winthrop ... made first career start and played 25 minutes vs. UAB ... scored 9 points and had 6 rebounds in that game ... went 3 for 3 behind the arc at Murray State ... scored 12 points and had 3 boards vs. UConn ... started at Georgia and scored 7 points to go along with 6 rebounds ... scored a season-high 14 points on 6 of 10 from the floor, including 2 of 5 from downtown, and had 7 rebounds to go along with 2 steals in a start vs. Alabama ... went 4 for 7 from the floor for 11 points in NCAA Tournament action ... named a top-10 JUCO transfer by Jon Rothstein ... Academic Top Tiger.

**HIGH SCHOOL AND PERSONAL DATA:** Was a South Carolina Class 4A first-team all-state selection as a senior at Spring Valley High School in Columbia in 2014-15 ... son of Trika Mobley ... one of five siblings.

**2018-19 DUNBAR GAME-BY-GAME**

Opp.	Start	Min.	FG-A	3FG-A	FT-A	O-D-T	PF	A	TO	BLK	STL	PTS
S. Alabama	23	7-11	2-5	0-0	3-2-5	2	0	1	1	0	16	
Washington	18	3-5	1-3	1-1	0-4-4	0	0	0	0	0	8	
Miss. Col.	21	4-12	0-4	2-2	3-5-8	1	2	2	0	2	10	
Xavier	15	1-3	1-2	0-0	1-2-3	2	1	1	0	0	3	
Duke	20	2-5	1-3	0-0	0-2-2	5	1	1	1	0	5	
Arizona	17	6-7	2-3	1-2	1-3-4	1	0	1	0	1	15	
St. Peter's	18	4-9	4-6	2-2	0-3-3	1	1	1	0	2	14	
UNCA	25	3-4	2-3	0-2	1-6-7	1	1	2	0	5	8	
Dayton	6	0-3	0-3	0-0	0-0-0	0	0	0	0	0	0	
UAB	14	2-8	1-4	0-0	0-3-3	2	1	1	1	1	5	
NC State	20	5-8	2-5	0-1	1-3-4	4	0	1	0	1	12	
Murray St.	16	1-5	1-4	1-2	0-3-3	1	1	1	1	0	4	
North Fla.	23	4-10	1-5	2-2	1-2-3	1	2	0	0	2	11	
Ole Miss	13	4-4	1-1	2-4	2-2-4	1	0	1	1	3	11	
Georgia	14	4-7	2-4	1-2	0-1-1	3	0	0	0	2	11	
Texas A&M	18	0-2	0-1	2-2	1-3-4	3	1	1	3	2	2	
Kentucky	22	4-7	2-4	0-0	2-5-7	4	0	0	0	1	10	
S. Carolina	12	0-3	0-1	2-2	0-2-2	3	0	0	0	0	2	
Miss. St.	14	2-3	1-2	0-0	0-2-2	4	0	0	0	1	5	
Missouri	16	2-4	2-4	0-0	0-2-2	2	1	3	0	0	6	
Alabama	21	1-3	0-0	1-2	0-4-4	1	0	2	0	1	3	
Florida	16	3-5	1-3	2-3	1-0-1	2	1	1	0	0	9	
LSU	22	1-4	1-3	0-1	1-1-2	3	1	1	0	0	3	
Ole Miss	16	1-3	0-1	0-0	1-2-3	2	0	2	2	0	2	
Vanderbilt	30	4-7	2-4	3-4	2-3-5	3	0	1	2	0	13	
Arkansas	* 22	3-8	2-5	0-0	0-5-5	2	3	2	0	2	8	
Kentucky	* 20	0-6	0-5	0-2	1-3-4	1	0	1	0	1	0	
Georgia	-dnp-											
Miss. St.	* 17	2-6	1-3	1-2	0-3-3	0	0	1	1	1	6	
Alabama	18	3-7	1-4	1-1	1-3-4	1	1	1	0	2	8	
Tennessee	* 20	1-3	1-2	2-4	0-3-3	0	2	0	0	2	5	

**DUNBAR'S MISCELLANEOUS STATS**

	2017-18	2018-19	Career
Games with 10+ Pts	3	10	13
Games with 20+ Pts	0	0	0
Games 5+ 3s	0	0	0
Games with 5+ Reb	5	6	11
Games with 10+ Reb	0	0	0
Games with 5+ Ast	0	0	0
Games with 10+ Ast	0	0	0
Games with 5+ Blk	0	0	0
Games with 5+ Stl	0	1	1
Double-Doubles	0	0	0

**DUNBAR'S CAREER STATISTICS**

Year	GP-GS	Min-Avg	FG-FGA	Pct	3FG-A	Pct	FT-FTA	Pct	Off-Def-Tot--Avg	PF-FO	Ast	TO	Blk	Stl	Pts	Avg
2017-18	34-3	481-14.1	70-167	.419	27-78	.346	18-31	.581	18-65-83--2.4	65-1	8	27	8	13	185	5.4
2018-19	30-4	547-18.2	77-172	.448	35-97	.361	26-43	.605	23-82-105--3.5	56-1	20	29	13	32	215	7.2
TOTAL	64-7	1028-16.1	147-339	.434	62-175	.354	44-74	.595	41-147-188--2.9	121-2	28	56	21	45	400	6.3

5

**CHUMA OKEKE**

6-8 • 230

So. • F

Atlanta, Ga.  
(Westlake HS)



**2017-18 (Freshman):** Averaged 7.5 points, 5.8 rebounds, 1.1 assists and 0.7 blocks per game in 21.6 minutes per game ... played in all 34 games off the bench ... led the team in bench minutes ... finished 4th among SEC freshmen in rebounding with 197 total boards ... averaged 7.6 points, 5.4 rebounds, 1.1 assists and 0.7 blocks in SEC play ... 197 rebounds was the most by an Auburn freshman since Jeff Moore in 1984-85 ... pulled down 4 double-digit rebounding games, including 3 in league action ... racked up 15 games in double figures, ranking fifth on the team ... tied for the team lead by shooting 39% from behind the arc (34-of-87) ... shot over 49% from the field at home ... knocked down multiple 3s in 12 contests, including 8 in SEC play ... selected as 1 of 20 Under-the-Radar Freshmen by Jon Rothstein ... named a top 15 Impact Freshman by Jon Rothstein ... buried 5 or more field goals in games against Dayton, Middle Tennessee, LSU, Vanderbilt, Alabama and Florida ... named the SEC Freshman of the Week (Dec. 4) after averaging 11 points and 8 rebounds per game in Auburn's victories at Dayton and against George Mason ... recorded double-doubles against Alabama (16 pts, 10 reb) and Florida (12 pts, 10 reb) to become the first Auburn player to tally back-to-back double-doubles in consecutive SEC games since Cinmeon Bowers in 2016 ... Academic Top Tiger.

**2017 USA U19 WORLD CUP TEAM:** Invited to the USA Basketball U19 World Cup Training Camp in the Olympic Training Center in Colorado Springs, Colo., along with sophomore Austin Wiley in June 2017 ... made the first cut at the tryouts from 27 to 18.

**HIGH SCHOOL AND PERSONAL DATA:** Consensus four-star prospect ... MaxPreps All-American selection as a senior in 2016-17 ... ranked 44th nationally by Scout, 48th by ESPN, 55th by Rivals, 56th by 247Sports and 61st by ESPN ... as a junior, led Westlake to the 2016 Georgia Class 6A state championship for the first time since 2002 with a 68-58 overtime win over Pebblebrook ... MaxPreps Junior All-America honorable mention selection in 2015-16 ... averaged 24.4 points, 15.0 rebounds, 3.1 assists, 2.4 steals and 1.0 block in only 11.7 minutes per game as a senior in helping Westlake to an 18-11 record overall, 9-1 in the region, under coach Darron Rogers in 2016-17 ... shot 71 percent (137-of-192) from the field, 70.0 percent (14-of-20) from 3-point range and 69.5 percent (132-of-190) from the foul line ... averaged 9.6 offensive rebounds per game ... 35 points and 17 rebounds at the Cancer Research Classic on Jan. 11, 2017 ... 35 points and 24 rebounds in an 89-83 triple overtime loss to Newton in the state playoffs on Feb. 24 ... 36 points, 28 rebounds and 5 assists in 85-76 win over Pebblebrook on Jan. 31 ... 40 points, 20 rebounds and 6 assists in 80-78 overtime win at Pebblebrook on Jan. 13 ... 35 points and 17 rebounds in a 76-73 loss to Gonzaga of Washington, D.C., on Jan. 7 ... 32 points and 18 rebounds in 72-63 victory over Southwest Atlanta Christian on Dec. 3 ... averaged 22.7 points and 7.5 rebounds as a sophomore in 2014-15.

**OKEKE'S MISCELLANEOUS STATS**

	2017-18	2018-19	Career
Games with 10+ Pts	15	23	38
Games with 20+ Pts	0	3	3
Games 5+ 3s	0	0	0
Games with 5+ Reb	22	25	47
Games with 10+ Reb	4	5	9
Games with 5+ Ast	0	3	3
Games with 10+ Ast	0	0	0
Games with 5+ Blk	0	0	0
Games with 5+ Stl	0	2	2
Double-Doubles	3	5	8

**MEASURABLES AND BAM TESTING RESULTS**

Wingspan	7'0"
Reach	8'11.5"
Hand	10"
Vertical Jump	34.5"
Approach Vertical	27"
3/4 Court Sprint	3.354
Reaction Shuttle	3.146
Lane Agility Drill	12.466
185 lb Bench	1

**CAREER HIGHS**

Points	23 vs. Ole Miss (2/13/19)
Rebounds	14 (2x) last at Alabama (3/5/19)
Field Goals	9 vs. Tennessee (3/9/19)
Field Goals Att.	14 (2x) last vs. Tennessee (3/9/19)
3-Pt. Field Goals	3 (8x) last vs. Tennessee (3/9/19)
3-Pt. Field Goals Att.	8 vs. Murray State (12/22/18)
Free Throws	8 at Vanderbilt (2/16/19)
Free Throws Att.	10 at Vanderbilt (2/16/19)
Assists	5 (3x) last vs. Arkansas (2/20/19)
Blocks	3 (3x) last vs. Arkansas (2/20/19)
Steals	5 (2x) last vs. North Florida (12/29/18)
Minutes	36 (2x) last vs. Tennessee (3/9/19)

**2018-19 OKEKE GAME-BY-GAME**

Opp.	Start	Min.	FG-A	3FG-A	FT-A	O-D-T	PF	A	TO	BLK	STL	PTS
S. Alabama	*	30	7-11	3-5	3-3	6-3-9	1	5	5	3	3	20
Washington	*	28	7-11	3-3	2-2	6-4-10	3	2	2	2	1	19
Miss. Col.	*	18	1-3	1-3	0-0	0-7-7	0	2	0	1	0	3
Xavier	*	29	5-9	1-5	2-3	4-3-7	4	0	0	0	1	13
Duke	*	33	3-10	0-3	0-0	1-5-6	4	3	2	0	4	6
Arizona	*	31	4-7	0-3	2-4	2-4-6	1	2	2	0	0	10
St. Peter's	*	22	5-5	2-2	0-0	4-2-6	0	3	1	2	1	12
UNCA	*	25	2-5	2-3	1-2	3-4-7	1	5	2	2	0	7
Dayton	*	30	1-6	0-2	0-0	2-1-3	1	2	1	2	3	2
UAB	*	34	4-6	0-1	3-4	3-3-6	4	1	3	2	0	11
NC State	*	32	3-8	1-6	0-0	2-4-6	5	2	1	1	3	7
Murray St.	*	31	7-14	3-8	0-2	2-3-5	3	2	4	2	5	17
North Fla.	*	27	5-8	0-2	2-2	2-3-5	3	2	1	1	5	12
Ole Miss	*	34	2-6	1-3	0-3	2-2-4	3	3	4	1	0	5
Georgia	*	22	1-5	0-2	2-2	2-2-4	4	2	1	1	0	4
Texas A&M	*	32	5-11	0-3	0-0	4-3-7	1	1	2	0	2	10
Kentucky	*	32	5-11	1-5	0-0	2-4-6	3	2	0	1	1	11
S. Carolina	*	28	4-12	1-4	4-4	4-3-7	1	0	2	1	2	13
Miss. St.	*	36	6-10	3-5	1-1	2-2-4	1	1	2	0	0	16
Missouri	*	28	5-8	2-4	2-3	3-9-12	0	4	0	2	0	14
Alabama	*	29	4-7	1-1	0-0	3-2-5	1	2	1	1	4	9
Florida	*	27	3-9	1-4	4-7	3-5-8	0	2	0	1	3	11
LSU	*	26	5-10	2-6	0-2	4-10-14	1	0	2	1	0	12
Ole Miss	*	33	8-11	2-3	5-6	4-7-11	2	0	3	1	2	23
Vanderbilt	*	31	2-6	1-3	8-10	1-5-6	1	1	2	1	3	13
Arkansas	*	29	4-8	3-5	0-0	0-4-4	1	5	2	3	1	11
Kentucky	*	30	6-13	2-5	0-0	2-1-3	3	1	1	0	0	14
Georgia	*	27	5-11	2-4	1-1	4-2-6	3	0	2	2	1	13
Miss. St.	*	31	4-9	0-3	3-4	0-7-7	0	2	2	2	1	11
Alabama	*	32	6-11	1-1	4-4	7-7-14	1	3	2	1	1	17
Tennessee	*	36	9-14	3-5	1-1	1-4-5	2	1	2	1	4	22

**OKEKE'S CAREER STATISTICS**

Year	GP-GS	Min-Avg	FG-FGA	Pct	3FG-A	Pct	FT-FTA	Pct	Off-Def-Tot--Avg	PF-FO	Ast	TO	Blk	Stl	Pts	Avg
2017-18	34-0	734-21.6	92-201	.458	34-87	.391	37-55	.673	69-128-197--5.8	66-1	38	27	25	23	255	7.5
2018-19	31-31	913-29.5	138-275	.502	42-112	.375	50-70	.714	85-125-210--6.8	58-1	61	54	38	51	368	11.9
TOTAL	65-31	1647-25.3	230-476	.483	76-199	.382	87-125	.696	154-253-407--6.3	124-2	99	81	63	74	623	9.6

10

**SAMIR DOUGHTY**

6-4 • 195

Jr. • G

Philadelphia, Pa.  
(VCU)



**2017-18 (Sophomore):** Sat out the season after transferring from VCU on June 27, 2017 ... will have two years of eligibility remaining beginning in the 2018-19 season ... brings experience, versatility and the ability to make his teammates better as a playmaker and slasher ... can play several positions on the floor.

**2016-17 (Redshirt Freshman at VCU):** Averaged 9.0 points, 3.6 rebounds, 2.1 assists and 0.9 steals in 23.1 minutes per game ... played in 35 games, starting 15 as VCU reached the NCAA Tournament, losing to Saint Mary's in the first round ... was the Rams' fourth-leading scorer ... averaged the most points by a VCU freshman since Shawn Hampton in 1998-99 ... shot 40.9 percent from the floor, 28.4 percent from 3-point range and 76.6 percent from the foul line ... shot 34.5 percent (19-of-55) from 3-point range for the final 21 games of the season since Jan. 4 after opening the year 4-of-26 from behind the arc ... career-high 23 points with nine assists and seven rebounds at Duquesne ... just missed a triple-double with 10 points, 10 assists and eight rebounds vs. Saint Joseph's ... 17 points in the Atlantic 10 Conference Tournament vs. Richmond ... 9 points vs. Saint Mary's in the NCAA Tournament ... went 4-0 as VCU toured Spain from Aug. 12-22 in Madrid, Toledo, Valencia and Barcelona.

**2017-18 (Freshman at VCU):** Redshirted at VCU ... originally signed with St. John's.

**HIGH SCHOOL AND PERSONAL DATA:** Averaged 24.9 points, 9.7 rebounds, 4.1 assists and 2.7 steals per game while shooting 59 percent from 2-point range as a senior at Mathematics, Civics & Science Charter in Philadelphia, Pa. ... ranked as the 35th-best point guard nationally by 247 Sports, including sixth-best in Pennsylvania, as a senior ... three-star recruit.

DOUGHTY'S MISCELLANEOUS STATS				
	2016-17	2017-18	2018-19	Career
Games with 10+ Pts	15	0	7	22
Games with 20+ Pts	1	0	1	2
Games 5+ 3s	0	0	0	0
Games with 5+ Reb	9	0	9	18
Games with 10+ Reb	0	0	1	1
Games with 5+ Ast	4	0	2	6
Games with 10+ Ast	1	0	0	1
Games with 5+ Blk	0	0	0	0
Games with 5+ Stl	0	0	0	0
Double-Doubles	1	0	0	1

**MEASURABLES AND BAM TESTING RESULTS**

Wingspan	6'4.5"
Reach	8'3.5"
Hand	8.25"
Vertical Jump	28.5"
Approach Vertical	34"
3/4 Court Sprint	3.305
Reaction Shuttle	3.430
Lane Agility Drill	11.607
185 lb Bench	3

**CAREER HIGHS**

Points	23 at Duquesne (1/4/17)
Rebounds	10 vs. Dayton (12/8/18)
Field Goals	9 at Duquesne (1/4/17)
Field Goals Att.	15 at Duquesne (1/4/17)
3-Pt. Field Goals	3 (2x) last vs. Georgia (1/12/19)
3-Pt. Field Goals Att.	6 (2x) last at Ole Miss (1/9/19)
Free Throws	7 vs. St. Joseph's (2/14/17)
Free Throws Att.	8 (2x) last vs. St. Joseph's (2/14/17)
Assists	10 vs. St. Joseph's (2/14/17)
Blocks	1 (4x) last at Kentucky (2/23/19)
Steals	4 (2x) last vs. Dayton (12/8/18)
Minutes	35 at Georgia (2/27/19)

**2018-19 DOUGHTY GAME-BY-GAME**

Opp.	Start	Min.	FG-A	3FG-A	FT-A	O-D-T	PF	A	TO	BLK	STL	PTS
S. Alabama	*	19	5-7	2-3	2-2	1-0-1	3	1	2	0	0	14
Washington	*	25	6-9	2-4	4-4	2-2-4	2	4	3	0	4	18
Miss. Col.	*	19	5-11	1-5	2-2	1-4-5	3	2	3	0	3	13
Xavier	*	31	1-6	0-1	0-0	3-0-3	2	2	2	0	2	2
Duke	*	13	0-3	0-0	0-0	2-1-3	5	0	1	0	1	0
Arizona	*	23	3-6	1-2	0-0	1-2-3	3	0	1	0	1	7
St. Peter's	*	26	1-2	0-1	0-0	2-4-6	2	5	1	0	1	2
UNCA	*	25	4-7	2-5	3-4	1-5-6	2	2	2	0	2	13
Dayton	*	34	3-6	2-3	0-0	4-6-10	1	6	1	0	4	8
UAB	*	27	1-4	0-1	2-2	2-4-6	2	2	2	0	0	4
NC State	*	20	3-6	1-3	0-0	1-0-1	1	2	3	0	1	7
Murray St.	*	24	6-7	2-3	6-6	2-2-4	3	2	0	0	0	20
North Fla.	*	14	2-4	0-0	0-0	2-0-2	1	0	1	0	0	4
Ole Miss	*	27	3-6	3-6	0-0	0-2-2	3	2	1	0	2	9
Georgia	*	31	4-9	3-4	0-0	0-3-3	1	3	2	0	2	11
Texas A&M	*	23	2-7	1-4	0-0	0-1-1	3	0	1	0	1	5
Kentucky	*	24	1-4	1-3	2-2	0-1-1	1	3	0	0	0	5
S. Carolina	*	28	3-5	2-4	0-0	0-3-3	2	0	1	0	0	8
Miss. St.	*	26	1-3	0-1	4-4	1-4-5	4	3	2	0	3	6
Missouri	*	21	3-8	1-4	0-0	1-4-5	4	1	1	1	1	7
Alabama	*	22	3-6	1-2	0-0	1-2-3	4	0	1	1	2	7
Florida	*	32	4-8	2-4	2-2	3-2-5	2	2	1	0	3	12
LSU	*	33	1-5	1-4	1-2	1-1-2	4	0	2	0	3	4
Ole Miss	*	28	1-3	1-1	0-0	0-3-3	3	2	1	0	0	3
Vanderbilt	*	16	0-0	0-0	0-2	0-1-1	2	0	1	0	0	0
Arkansas		21	2-3	1-2	1-1	0-4-4	4	2	5	0	2	6
Kentucky		20	0-2	0-1	0-0	0-0-0	0	1	1	1	1	0
Georgia	*	35	3-7	0-2	1-2	2-3-5	1	4	3	0	2	7
Miss. St.		23	3-3	2-2	0-0	0-1-1	4	1	2	0	0	8
Alabama	*	22	2-5	1-2	2-2	2-3-5	3	1	3	0	3	7
Tennessee		20	2-5	2-5	3-4	1-3-4	2	2	0	0	1	9

**DOUGHTY'S CAREER STATISTICS**

Year	GP-GS	Min-Avg	FG-FGA	Pct	3FG-A	Pct	FT-FTA	Pct	Off-Def-Tot--Avg	PF-FO	Ast	TO	Blk	Stl	Pts	Avg
2016-17*	35-15	809-23.1	103-252	.409	23-81	.284	85-111	.766	29-98-127--3.6	76-3	75	66	2	33	314	9.0
2018-19	31-27	752-24.3	78-167	.467	35-82	.427	35-41	.854	36-71-107--3.5	77-1	55	50	3	45	226	7.3
TOTAL	66-42	1561-23.7	181-419	.432	58-163	.356	120-152	.789	65-169-234--3.5	153-4	130	116	5	78	540	8.2

12

**J'VON McCORMICK**

6-0 • 175

Jr. • G

New Orleans, La.

(Lee College)



**2017-18 (Sophomore at Lee):** Averaged 18.5 points, 6.4 assists and 5.3 rebounds in 28 games for the Runnin' Rebels ... started all 28 games ... was the third-highest scorer in the Region XIV Athletic Conference ... had 180 assists - the third-most in the region ... also added 44 steals ... knocked down 127 free throws.

**2016-17 (Freshman at Lee):** Averaged 4.9 points, 2.1 assists and 2.0 rebounds in 31 games for the Runnin' Rebels ... started seven games ... totaled 62 rebounds, including 23 offensive ... racked up 64 assists and contributed 39 steals.

**HIGH SCHOOL AND PERSONAL DATA:** Known for quickness and ability to create off the bounce ... fast guard to push the tempo and guard opposing team's primary ball-handlers ... scored over 2,000 points for Mayde Creek High School (Texas) ... earned the 2016 19-6A Offensive MVP ... was a member of the all-conference team ... earned the newcomer of the year award as a freshman ... played for coach Darius Barnes Jr. and C.O.G Elite ... also played for coach Tim Schumacher and Houston Hoops ... son of Carol McCormick ... has two brothers, Brad and Troy ... enrolled in the Harbert College of Business.

MCCORMICK'S MISCELLANEOUS STATS		
	2018-19	Career
Games with 10+ Pts	1	1
Games with 20+ Pts	0	0
Games 5+ 3s	0	0
Games with 5+ Reb	0	0
Games with 10+ Reb	0	0
Games with 5+ Ast	0	0
Games with 10+ Ast	0	0
Games with 5+ Blk	0	0
Games with 5+ Stl	0	0
Double-Doubles	0	0

**MEASURABLES AND BAM TESTING RESULTS**

Vertical Jump	34"
Approach Vertical	41.5"
3/4 Court Spring	3.091
Reaction Shuttle	3.033
Lane Agility Drill	11.252
185 lb Bench	6

**CAREER HIGHS**

Points	14 at NC State (12/19/18)
Rebounds	4 (2x) last at Texas A&M (1/16/19)
Field Goals	6 at NC State (12/19/18)
Field Goals Att.	7 at NC State (12/19/18)
3-Pt. Field Goals	2 vs. Arizona (11/21/18)
3-Pt. Field Goals Att.	2 (2x) last vs. Arizona (11/21/18)
Free Throws	3 vs. Arkansas (2/20/19)
Free Throws Att.	6 vs. Arkansas (2/20/19)
Assists	4 (3x) last vs. Alabama (2/2/19)
Blocks	1 at Vanderbilt (2/16/19)
Steals	3 (4x) vs. North Florida (12/29/18)
Minutes	22 vs. Mississippi College (11/14/18)

**2018-19 MCCORMICK GAME-BY-GAME**

Opp.	Start	Min.	FG-A	3FG-A	FT-A	O-D-T	PF	A	TO	BLK	STL	PTS
S. Alabama	17	2-5	1-2	0-0	2-0-2	3	2	2	0	2	5	
Washington	8	1-4	0-1	0-0	0-1-1	2	2	0	0	0	2	
Miss. Col.	22	3-5	0-1	1-4	1-3-4	0	1	1	0	3	7	
Xavier	4	0-0	0-0	0-0	0-0-0	0	0	1	0	0	0	
Duke	3	0-0	0-0	0-0	1-0-1	1	2	0	0	0	0	
Arizona	15	2-2	2-2	0-0	0-0-0	2	1	3	0	1	6	
St. Peter's	10	0-0	0-0	0-0	0-0-0	1	1	0	0	0	0	
UNCA	-dnp-											
Dayton	11	1-1	0-0	0-0	0-0-0	0	1	0	0	0	2	
UAB	10	0-0	0-0	0-0	0-0-0	2	1	0	0	0	0	
NC State	17	6-7	0-0	2-4	2-0-2	2	3	1	0	3	14	
Murray St.	13	2-4	1-1	0-0	0-0-0	1	2	3	0	3	5	
North Fla.	16	1-3	0-0	1-2	0-1-1	0	4	1	0	3	3	
Ole Miss	6	0-1	0-0	0-0	0-1-1	0	0	1	0	0	0	
Georgia	13	1-1	0-0	0-0	0-0-0	1	1	0	0	0	2	
Texas A&M	14	3-6	0-1	0-0	2-2-4	0	4	0	1	0	6	
Kentucky	8	0-2	0-0	0-0	1-0-1	2	1	1	0	0	0	
S. Carolina	9	0-2	0-0	2-2	0-0-0	0	1	0	0	0	2	
Miss. St.	11	2-4	1-1	2-3	1-2-3	0	0	4	0	0	7	
Missouri	13	3-4	0-0	0-0	1-1-2	1	2	0	0	1	6	
Alabama	11	1-3	0-0	0-0	0-0-0	1	4	0	0	1	2	
Florida	13	1-1	0-0	2-3	0-0-0	0	2	1	0	1	4	
LSU	5	0-1	0-0	0-0	0-1-1	2	2	1	0	0	0	
Ole Miss	7	0-0	0-0	1-2	0-0-0	0	0	0	0	0	1	
Vanderbilt	7	0-0	0-0	0-0	0-1-1	0	0	0	1	0	0	
Arkansas	12	1-2	1-1	3-6	1-1-2	3	0	2	0	2	6	
Kentucky	9	1-2	0-0	1-1	0-0-0	0	2	0	0	1	3	
Georgia	11	3-4	1-1	0-0	0-0-0	0	2	0	0	2	7	
Miss. St.	8	0-1	0-0	0-0	0-0-0	2	1	1	0	1	0	
Alabama	14	2-3	0-0	0-0	0-0-0	1	0	0	0	0	4	
Tennessee	15	3-4	0-1	1-2	0-0-0	2	1	0	0	1	7	

**MCCORMICK'S CAREER STATISTICS**

Year	GP-GS	Min-Avg	FG-FGA	Pct	3FG-A	Pct	FT-FTA	Pct	Off-Def-Tot--Avg	PF-FO	Ast	TO	Blk	Stl	Pts	Avg
2018-19	30-0	332-11.1	39-72	.542	7-12	.583	16-29	.552	12-14-26--0.9	29-0	43	23	2	25	101	3.4
TOTAL	30-0	332-11.1	39-72	.542	7-12	.583	16-29	.552	12-14-26--0.9	29-0	43	23	2	25	101	3.4

20



**MYLES PARKER**

6-8 • 200

Fr. • F

Madison, Ala.

(Madison Academy)

**HIGH SCHOOL AND PERSONAL DATA:** Played high school ball at Madison Academy and Hargrave Military Academy ... was a three-time all-state player and was named the region's player of the year ... helped lead the Mustangs to the Class 4A semifinals after back-to-back 3A titles ... averaged 16.9 points, 6.8 rebounds, 2.5 assists and 1.1 steals during 2016-17 season ... selected for the Alabama-Mississippi All-Star Game ... played for Team Thadd and Team Carroll during AAU circuit ... chose Auburn over UNC Asheville, North Alabama, Presbyterian and Campbell ... son of Marlowe and Jennifer Parker ... has two siblings: Markayla and Makiyah Parker ... enrolled in the College of Liberal Arts.

**CAREER HIGHS**

Points	3 vs. Missouri (1/30/19)
Rebounds	1 at Texas A&M (1/16/19)
Field Goals	1 (3x) last vs. Missouri (1/30/19)
Field Goals Att.	2 (4x) last vs. Missouri (1/30/19)
3-Pt. Field Goals	-
3-Pt. Field Goals Att.	1 (4x) last vs. UNC Asheville (12/4/18)
Free Throws	1 (2x) last vs. Missouri (1/30/19)
Free Throws Att.	2 vs. South Alabama (11/6/18)
Assists	-
Blocks	-
Steals	1 vs. Saint Peter's (11/28/18)
Minutes	6 vs. UNC Asheville (12/4/18)

**2018-19 PARKER GAME-BY-GAME**

Opp.	Start	Min.	FG-A	3FG-A	FT-A	O-D-T	PF	A	TO	BLK	STL	PTS
S. Alabama		4	0-2	0-1	1-2	0-0-0	0	0	0	0	0	1
Washington		2	0-1	0-1	0-1	0-0-0	0	0	1	0	0	0
Miss. Col.		3	1-2	0-0	0-0	0-0-0	1	0	1	0	0	2
Xavier		-dnp-										
Duke		-dnp-										
Arizona		-dnp-										
St. Peter's		3	0-2	0-1	0-0	0-0-0	0	0	0	0	1	0
UNCA		6	0-1	0-1	0-0	0-0-0	2	0	1	0	0	0
Dayton		-dnp-										
UAB		-dnp-										
NC State		-dnp-										
Murray St.		-dnp-										
North Fla.		2	1-1	0-0	0-0	0-0-0	1	0	0	0	0	2
Ole Miss		-dnp-										
Georgia		-dnp-										
Texas A&M		1	0-0	0-0	0-0	0-1-1	0	0	0	0	0	0
Kentucky		-dnp-										
S. Carolina		1	0-0	0-0	0-0	0-0-0	0	0	0	0	0	0
Miss. St.		-dnp-										
Missouri		2	1-2	0-0	1-1	0-0-0	0	0	0	0	0	3
Alabama		1	0-0	0-0	0-0	0-0-0	0	0	0	0	0	0
Florida		1	0-0	0-0	0-0	0-0-0	0	0	0	0	0	0
LSU		-dnp-										
Ole Miss		-dnp-										
Vanderbilt		-dnp-										
Arkansas		1	0-1	0-0	0-0	0-0-0	0	0	0	0	0	0
Kentucky		-dnp-										
Georgia		-dnp-										
Miss. St.		-dnp-										
Alabama		-dnp-										
Tennessee		-dnp-										


**PARKER'S MISCELLANEOUS STATS**

	2018-19	Career
Games with 10+ Pts	0	0
Games with 20+ Pts	0	0
Games 5+ 3s	0	0
Games with 5+ Reb	0	0
Games with 10+ Reb	0	0
Games with 5+ Ast	0	0
Games with 10+ Ast	0	0
Games with 5+ Blk	0	0
Games with 5+ Stl	0	0
Double-Doubles	0	0

**PARKER'S CAREER STATISTICS**

Year	GP-GS	Min-Avg	FG-FGA	Pct	3FG-A	Pct	FT-FTA	Pct	Off-Def-Tot--Avg	PF-FO	Ast	TO	Blk	Stl	Pts	Avg
2018-19	12-0	25-2.1	3-13	.231	0-4	.000	2-4	.500	0-1-1--0.1	5-0	0	3	0	1	8	0.7
TOTAL	12-0	25-2.1	3-13	.231	0-4	.000	2-4	.500	0-1-1--0.1	5-0	0	3	0	1	8	0.7

22



**WILL MACOY**

6-4 • 200

Jr. • G

Birmingham, Ala.  
(Vestavia Hills HS)

**2017-18 (Sophomore):** Averaged 0.2 points and 0.3 rebounds per game in 1.7 minutes per game off the bench ... appeared in 10 games ... grabbed first rebound of the season vs. Indiana State ... scored first point of the campaign on a free throw against UConn ... played a season-high 4 minutes vs. Cornell ... made 4 appearances on the court during SEC play, including a span of 3 straight games vs. Georgia, Missouri and LSU ... buried a free throw and pulled down a rebound in 2 minutes against LSU ... made 2 postseason appearances, including 2 minutes in the NCAA Tournament vs. Clemson ... Academic Top Tiger.

**HIGH SCHOOL AND PERSONAL DATA:** Three-year letterman in basketball at Vestavia Hills High School under coach George Hatchett ... two-time All-Over the Mountain team ... team captain as a senior in 2015-16 ... 2015 Birmingham Fall League MVP, scoring a league record 50 points in the championship game en route to winning the title ... Birmingham Tip-Off Club player of the week in March 2016 ... two-time state champion in the javelin ... Wendy's Heisman School winner and state finalist in 2015 ... in the National Honor Society, Student Government Association and the Relay for Life committee ... full name is Will Macoy ... son of Coy and Adrienne Macoy ... his father ran cross country and track at Georgia Tech while his mother ran cross country and track at UAB ... older brother, Mac, is a junior at Florida in 2016-17 who runs cross country and track ... younger brother, Hollis, a sophomore on the Vestavia Hills basketball team ... studying in Ginn College of Engineering.

**CAREER HIGHS**

Points	8	vs. Coastal Carolina (12/15/16)
Rebounds	1 (4x)	last vs. Missouri (1/30/19)
Field Goals	3	vs. Coastal Carolina (12/15/16)
Field Goals Att.	5	vs. Coastal Carolina (12/15/16)
3-Pt. Field Goals	2	vs. Coastal Carolina (12/15/16)
3-Pt. Field Goals Att.	4	vs. Coastal Carolina (12/15/16)
Free Throws	2	vs. Saint Peter's (11/28/18)
Free Throws Att.	3	vs. Saint Peter's (11/28/18)
Assists	1	vs. Missouri (1/30/19)
Blocks	1 (2x)	last vs. North Florida (12/29/18)
Steals	1 (3x)	last vs. North Florida (12/29/18)
Minutes	5	vs. Coastal Carolina (12/15/16)

**2018-19 MACOY GAME-BY-GAME**

Opp.	Start	Min.	FG-A	3FG-A	FT-A	O-D-T	PF	A	TO	BLK	STL	PTS
S. Alabama		2	0-0	0-0	0-0	0-0-0	0	0	0	0	1	0
Washington		2	0-0	0-0	0-0	0-0-0	0	0	0	0	1	0
Miss. Col.		3	0-1	0-1	1-2	0-0-0	0	0	0	0	0	1
Xavier			-dnp-									
Duke			-dnp-									
Arizona			-dnp-									
St. Peter's		4	0-2	0-1	2-3	0-0-0	0	0	0	0	0	2
UNCA		3	0-1	0-1	0-0	0-0-0	0	0	0	1	0	0
Dayton			-dnp-									
UAB			-dnp-									
NC State			-dnp-									
Murray St.			-dnp-									
North Fla.		2	1-1	0-0	0-0	0-0-0	1	0	0	1	1	2
Ole Miss			-dnp-									
Georgia			-dnp-									
Texas A&M		1	0-0	0-0	0-0	0-0-0	0	0	0	0	0	0
Kentucky			-dnp-									
S. Carolina			-dnp-									
Miss. St.			-dnp-									
Missouri		4	0-0	0-0	0-0	0-1-1	0	1	0	0	0	0
Alabama		1	0-0	0-0	0-0	0-0-0	0	0	0	0	0	0
Florida		1	0-0	0-0	0-0	0-0-0	0	0	0	0	0	0
LSU			-dnp-									
Ole Miss			-dnp-									
Vanderbilt			-dnp-									
Arkansas		1	0-0	0-0	0-0	0-0-0	0	0	0	0	0	0
Kentucky			-dnp-									
Georgia			-dnp-									
Miss. St.			-dnp-									
Alabama			-dnp-									
Tennessee			-dnp-									

**MACOY'S MISCELLANEOUS STATS**

	2016-17	2017-18	2018-19	Career
Games with 10+ Pts	0	0	0	0
Games with 20+ Pts	0	0	0	0
Games 5+ 3s	0	0	0	0
Games with 5+ Reb	0	0	0	0
Games with 10+ Reb	0	0	0	0
Games with 5+ Ast	0	0	0	0
Games with 10+ Ast	0	0	0	0
Games with 5+ Blk	0	0	0	0
Games with 5+ Stl	0	0	0	0
Double-Doubles	0	0	0	0

**MACOY'S CAREER STATISTICS**

Year	GP-GS	Min-Avg	FG-FGA	Pct	3FG-A	Pct	FT-FTA	Pct	Off-Def-Tot--Avg	PF-FO	Ast	TO	Blk	Stl	Pts	Avg
2016-17	4-0	7-1.8	3-6	.500	2-5	.400	0-0	.000	0-1-1--0.3	0-0	0	0	0	1	8	2.0
2017-18	10-0	17-1.7	0-5	.000	0-3	.000	2-4	.500	1-2-3--0.3	2-0	0	0	0	0	2	0.2
2018-19	11-0	22-2.0	1-5	.200	0-3	.000	3-5	.600	0-1-1--0.1	0-0	1	1	2	2	5	0.5
TOTAL	25-0	46-1.8	4-16	.250	2-11	.182	5-9	.556	1-4-5--0.2	2-0	1	1	2	3	15	0.6

24

**ANFERNEE McLEMORE**

6-7 • 220

Jr. • F

Warwick, Ga.

(Worth County HS)



**2017-18 (Sophomore):** Named to the SEC All-Defensive Team ... averaged 7.4 points, 5.3 rebounds, 2.7 blocks, 0.7 steals and 0.5 assists per game in 19.4 minutes per game ... led the SEC and ranked 12th in the country with 2.7 blocks per tilt ... totaled 73 blocks, which tied for 5th in single-season program history and was the most by a player since 2002-03 ... moved into top 10 in career swats in the Auburn record books ... produced the most blocks by any player in the country to play in less than 30 games ... despite not playing for the final month of the season, he finished third in the SEC in total rejections, just 5 behind the leader ... paced the Tigers to set a program record with 180 blocks, the most in a season all-time ... tied for team lead with 3 double-doubles ... had 9 games in double figures and 4 games of 10+ rebounds ... hit a 3-pointer in 12 games after making only 1 in his career prior to the season ... knocked in multiple 3s in 4 games ... shot over 44% from behind the arc in league contests ... team was 7-2 when he scored in double figures and 4-0 when he pulled down double-digit rebounds ... had 14 blocks in the first 4 games of the season and averaged 10 points and 5 rebounds in that span ... matched a career-best with 19 points to go along with 7 rebounds and 5 blocks while going 7-of-11 from the floor vs. Temple ... racked up a pair of double-doubles over a span of 3 games ... first double-double was 12 points and 13 rebounds at Dayton, while the second came against Gardner-Webb where he poured in 17 points and 11 rebounds ... also shot a career-best 4-for-4 from 3-point land vs. Gardner-Webb ... was inserted into starting lineup against George Mason and started the rest of his games played ... was a perfect 5-of-5 for 13 points and 9 rebounds vs. Ole Miss ... set top career mark with 6 blocks against Gardner-Webb and at Missouri ... tallied a double-double with 13 points and 11 rebounds vs. Kentucky ... suffered season-ending injury at South Carolina and missed the final 7 games ... Academic Top Tiger ... member of the prestigious Southeastern Conference Men's Basketball Leadership Council.

**HIGH SCHOOL AND PERSONAL DATA:** Rated as a four-star prospect by ESPN ... rated as a 3-star by 247Sports, Rivals and Scout ... averaged 15.6 points, 11.2 rebounds and 6.9 blocks per game for Worth County as a senior in 2015-16 under coach Connie Mays ... three-time selection to the Albany Herald's Super Six as a sophomore, junior and senior ... the Rams finished in a three-way tie for first in the Georgia High School Region 14A standings ... averaged 19 points, 11.8 rebounds and 6.4 blocks per game for Worth County as a junior in 2014-15, recording several triple-doubles ... two-time All-Area selection by the Albany Herald ... started for the Rams each of his four years in high school ... Georgia Class 4A Sophomore of the Year by Hoopseen ... had a 4.0 GPA in advanced classes and was accepted by the Massachusetts Institute of Technology ... scored a 1670 on his SAT ... had considered Yale, Brown, Oregon State, Stanford and Georgia Tech ... son of Cinderella Lewis and Feron McLemore ... studying in Harbert College of Business ... signed national letter of intent on Nov. 11, 2015.

**McLEMORE'S MISCELLANEOUS STATS**

	2016-17	2017-18	2018-19	Career
Games with 10+ Pts	4	9	10	23
Games with 20+ Pts	0	0	0	0
Games 5+ 3s	0	0	0	0
Games with 5+ Reb	16	14	14	44
Games with 10+ Reb	1	4	1	7
Games with 5+ Ast	0	0	0	0
Games with 10+ Ast	0	0	0	0
Games with 5+ Blk	0	6	0	6
Games with 5+ Stl	0	0	0	0
Double-Doubles	0	3	0	3

**MEASURABLES AND BAM TESTING RESULTS**

Wingspan	7'0"
Reach	8'8.5"
Hand	10"
Vertical Jump	34.5"
Approach Vertical	42"
3/4 Court Sprint	3.230
Reaction Shuttle	2.933
Lane Agility Drill	10.786
185 lb Bench	17

**CAREER HIGHS**

Points	19 (3x) last vs. Saint Peter's (11/28/18)
Rebounds	13 at Dayton (11/29/17)
Field Goals	8 (2x) last vs. Saint Peter's (11/28/18)
Field Goals Att.	13 vs. Saint Peter's (11/28/18)
3-Pt. Field Goals	4 (2x) last vs. Mississippi State (3/2/19)
3-Pt. Field Goals Att.	7 (2x) last at LSU (2/9/19)
Free Throws	7 at LSU (2/21/17)
Free Throws Att.	8 (2x) last vs. North Florida (12/29/18)
Assists	2 (3x) last vs. Gardner-Webb (12/6/17)
Blocks	6 (2x) last at Missouri (1/24/18)
Steals	4 vs. North Florida (12/29/18)
Minutes	30 vs. Kentucky (2/14/18)

**2018-19 McLEMORE GAME-BY-GAME**

Opp.	Start	Min.	FG-A	3FG-A	FT-A	O-D-T	PF	A	TO	BLK	STL	PTS
S. Alabama	*	21	5-7	0-2	1-3	3-5-8	4	1	1	3	0	11
Washington	*	24	2-6	1-3	1-2	2-2-4	1	1	0	1	1	6
Miss. Col.	*	19	1-6	0-2	5-7	1-6-7	2	0	0	3	1	7
Xavier	*	21	2-5	1-4	1-1	3-1-4	5	0	0	2	1	6
Duke	*	21	2-9	0-2	0-0	5-7-12	1	0	0	1	0	4
Arizona	*	14	0-3	0-2	0-1	1-1-2	2	0	1	1	1	0
St. Peter's	*	18	8-13	3-5	0-0	2-3-5	3	0	1	2	3	19
UNCA	*	19	2-5	0-1	1-2	1-1-2	3	0	3	3	3	5
Dayton	*	18	3-6	0-3	0-0	0-1-1	2	0	1	2	1	6
UAB	*	24	2-3	1-2	0-0	1-4-5	0	0	1	1	0	5
NC State	*	13	0-1	0-1	0-1	0-0-0	1	0	1	0	0	0
Murray St.		11	2-2	1-1	0-0	1-0-1	3	0	1	1	1	5
North Fla.		22	3-7	0-2	5-8	4-4-8	3	0	2	2	4	11
Ole Miss		13	0-3	0-0	0-0	0-5-5	5	0	0	2	1	0
Georgia		26	7-10	0-2	1-2	2-7-9	3	1	2	2	0	15
Texas A&M		19	5-8	3-4	0-0	3-3-6	4	0	1	2	0	13
Kentucky	*	17	0-3	0-2	2-4	0-1-1	5	0	0	1	0	2
S. Carolina	*	18	3-4	0-1	0-0	1-5-6	5	0	2	2	1	6
Miss. St.	*	26	4-8	0-2	2-2	0-2-2	2	0	2	1	0	10
Missouri	*	21	3-8	2-7	0-1	1-4-5	4	1	0	0	0	8
Alabama	*	22	4-9	2-4	0-0	0-2-2	2	1	2	0	0	10
Florida	*	14	2-4	1-2	0-0	0-3-3	4	0	0	0	0	5
LSU	*	21	4-8	3-7	0-0	0-2-2	4	0	1	0	0	11
Ole Miss	*	15	0-4	0-2	0-0	2-3-5	4	1	0	1	0	0
Vanderbilt	*	13	1-3	0-2	2-2	0-2-2	4	0	0	0	1	4
Arkansas	*	17	5-7	2-3	1-2	2-4-6	4	1	2	2	0	13
Kentucky	*	23	4-9	2-5	0-0	1-7-8	1	1	1	0	0	10
Georgia	*	21	3-6	1-2	0-0	0-2-2	4	0	0	1	1	7
Miss. St.	*	24	4-7	4-6	2-2	0-3-3	2	0	1	1	1	14
Alabama	*	24	2-7	1-4	0-0	0-2-2	2	1	2	2	1	5
Tennessee	*	22	2-4	1-3	2-2	0-2-2	3	0	0	0	0	7

**McLEMORE'S CAREER STATISTICS**

Year	GP-GS	Min-Avg	FG-FGA	Pct	3FG-A	Pct	FT-FTA	Pct	Off-Def-Tot--Avg	PF-FO	Ast	TO	Blk	Stl	Pts	Avg
2016-17	32-1	483-15.1	69-101	.683	1-1	1.000	35-58	.603	54-89-143--4.5	76-0	5	28	37	13	174	5.4
2017-18	27-21	525-19.4	74-139	.532	18-46	.391	35-48	.729	49-93-142--5.3	70-1	14	24	73	20	201	7.4
2018-19	31-25	601-19.4	85-185	.459	29-88	.330	26-42	.619	36-94-130--4.2	92-4	9	28	39	22	225	7.3
<b>TOTAL</b>	<b>90-47</b>	<b>1609-17.9</b>	<b>228-425</b>	<b>.536</b>	<b>48-135</b>	<b>.356</b>	<b>96-148</b>	<b>.649</b>	<b>139-276-415--4.6</b>	<b>238-5</b>	<b>28</b>	<b>80</b>	<b>149</b>	<b>55</b>	<b>600</b>	<b>6.7</b>

41


**COLE BLACKSTOCK**

6-9 • 220

Sr. • F

Killen, Ala.

(Brooks HS)



**2017-18 (Junior):** Averaged 0.3 points, 0.3 rebounds and 0.1 blocks per game in 1.5 minutes per game off the bench ... was a perfect 4-for-4 from the charity stripe ... first action of the season came in the season opener against Norfolk State where he pulled down a rebound in 2 minutes of action ... buried a pair of free throws in 3 minutes vs. Cornell ... logged 5 appearances in SEC play, including the final 3 games of the regular season ... knocked down 2 shots from the charity stripe and grabbed a rebound vs. LSU ... made 2 appearances in postseason play, including in the NCAA Tournament against Clemson.

**HIGH SCHOOL AND PERSONAL DATA:** Four-year letterman in basketball ... averaged 17 points, and 8 rebounds per game as a senior at Brooks High School under coach Brian Wright ... played four games as a junior before season-ending injury ... averaged 8 points and 4.5 rebounds per game as a sophomore ... full name is Cole Edward Blackstock ... son of Eric Blackstock and Kristi Blackstock ... has two sisters, Jessi and Erica ... studying in Ginn College of Engineering.

**CAREER HIGHS**

Points	3 vs. Vanderbilt (2/13/16)
Rebounds	2 vs. Coastal Carolina (12/15/16)
Field Goals	1 vs. Vanderbilt (2/13/16)
Field Goals Att.	1 (3x) last vs. Saint Peter's (11/28/18)
3-Pt. Field Goals	-
3-Pt. Field Goals Att.	-
Free Throws	2 (4x) last vs. North Florida (12/29/18)
Free Throws Att.	2 (4x) last vs. North Florida (12/29/18)
Assists	1 vs. Missouri (1/30/19)
Steals	-
Blocks	1 (3x) last vs. North Florida (12/29/18)
Minutes	5 vs. Mississippi College (11/14/18)

**2018-19 BLACKSTOCK GAME-BY-GAME**

Opp.	Start	Min.	FG-A	3FG-A	FT-A	O-D-T	PF	A	TO	BLK	STL	PTS
S. Alabama		2	0-0	0-0	0-0	0-0-0	1	0	0	0	0	0
Washington		2	0-0	0-0	0-0	0-0-0	1	0	0	0	0	0
Miss. Col.		5	0-1	0-0	0-0	0-2-2	2	0	0	1	0	0
Xavier		-dnp-										
Duke		-dnp-										
Arizona		-dnp-										
St. Peter's		4	0-1	0-0	1-2	1-1-2	0	0	0	0	0	1
UNCA		2	0-0	0-0	0-0	0-0-0	0	0	0	0	0	0
Dayton		-dnp-										
UAB		-dnp-										
NC State		-dnp-										
Murray St.		-dnp-										
North Fla.		3	0-0	0-0	2-2	0-0-0	0	0	0	1	0	2
Ole Miss		-dnp-										
Georgia		-dnp-										
Texas A&M		-dnp-										
Kentucky		-dnp-										
S. Carolina		-dnp-										
Miss. St.		-dnp-										
Missouri		1	0-0	0-0	1-2	1-0-1	1	1	0	0	0	1
Alabama		1	0-0	0-0	0-0	0-0-0	0	0	0	0	0	0
Florida		1	0-0	0-0	0-0	0-0-0	0	0	0	0	0	0
LSU		-dnp-										
Ole Miss		-dnp-										
Vanderbilt		-dnp-										
Arkansas		1	0-0	0-0	0-0	0-0-0	1	0	0	0	0	0
Kentucky		-dnp-										
Georgia		-dnp-										
Miss. St.		-dnp-										
Alabama		-dnp-										
Tennessee		-dnp-										

**BLACKSTOCK'S MISCELLANEOUS STATS**

	2015-16	2016-17	2017-18	2018-19	Career
Games with 10+ Pts	0	0	0	0	0
Games with 20+ Pts	0	0	0	0	0
Games 5+ 3s	0	0	0	0	0
Games with 5+ Reb	0	0	0	0	0
Games with 10+ Reb	0	0	0	0	0
Games with 5+ Ast	0	0	0	0	0
Games with 10+ Ast	0	0	0	0	0
Games with 5+ Blk	0	0	0	0	0
Games with 5+ Stl	0	0	0	0	0
Double-Doubles	0	0	0	0	0


**BLACKSTOCK'S CAREER STATISTICS**

Year	GP-GS	Min-Avg	FG-FGA	Pct	3FG-A	Pct	FT-FTA	Pct	Off-Def-Tot--Avg	PF-FO	Ast	TO	Blk	Stl	Pts	Avg
2015-16	5-0	9-1.8	1-1	1.000	0-0	.000	3-3	1.000	0-0-0--0.0	2-0	0	0	0	0	5	1.0
2016-17	3-0	4-1.3	0-0	.000	0-0	.000	0-0	.000	0-2-2--0.7	2-0	0	0	0	0	0	0.0
2017-18	13-0	19-1.5	0-0	.000	0-0	.000	4-4	1.000	0-4-4--0.3	5-0	0	0	1	0	4	0.3
2018-19	10-0	20-2.0	0-2	.000	0-0	.000	4-6	.667	2-3-5--0.5	6-0	1	0	2	0	4	0.4
TOTAL	31-0	52-1.7	1-3	.333	0-0	.000	11-13	.846	2-9-11--0.4	15-0	1	0	3	0	13	0.4

50

**AUSTIN WILEY**

6-11 • 260  
Jr. • C  
Hoover, Ala.  
(Calusa Prep)



**2017-18 (Sophomore):** Tapped to the Kareem Abdul-Jabbar Watch List ... did not see any game action ... declared for the NBA Draft without the intention of hiring an agent on April 10.

**2017 USA U19 WORLD CUP TEAM:** Selected and named the team captain for the 12-member USA Basketball U19 World Cup Team to play in the FIBA World Cup in Cairo, Egypt, July 1-9, 2017 ... only American and one of seven players to average a double-double in the tournament with 10.3 points and 10.9 rebounds in only 19.9 minutes per game as the United States won the bronze medal, finishing 6-1 ... shot 50 percent from the field ... started all seven games ... his 40-minute per game average would be 20.5 points and 21.7 rebounds ... had three double-doubles and a rebound shy of four double-doubles in seven games ... 19 points and 10 rebounds to lead USA to an 81-59 victory over Germany in the quarterfinals ... 16 points and a game-high 16 rebounds in a 109-68 victory over Angola ... 13 points and a game-high 17 rebounds in 29:41 in a 99-87 upset loss to Canada in the semifinals ... 9 points and a game-high 14 rebounds in 21:37 vs. Italy to finish Group D play 3-0 ... 8 points and 8 rebounds and a block in 20 minutes in the 96-72 bronze medal win over Spain ... scored 15 points in the USA's 89-66 victory over Lithuania in a friendly on June 28, a day after making the 6,900-mile trip from Colorado Springs, Colo., to Washington, D.C. to Germany to Cairo.

**HIGH SCHOOL AND PERSONAL DATA:** Ranked 13th nationally by Scout, 16th by Rivals and 17th by 247Sports ... played on Team USA's gold medal winner at the FIBA Men's U17 World Championship in Zaragoza, Spain in summer of 2016 ... consensus five-star selection ... three-time all-state selection at Spain Park High School in Hoover, Ala. ... averaged 22 points and 12 rebounds as a junior in 2014-15 leading Spain Park to a 24-6 record and the Class 7A state finals under coach Donnie Quinn ... was named the Alabama Sports Writers Association Class 7A Player of the Year as a junior, averaging 27.1 points, 12.1 rebounds and 2.9 blocks ... selected to the ASWA Class 7A All-State first-team and to the AL.com Class 7A Super All-State first-team ... MVP of the Alabama North-South game in August 2016 ... averaged 19 points and 12 rebounds as a sophomore at Spain Park where he was named AL.com Birmingham Player of the Year Award ... selected to the ASWA Class 7A All-State first-team and AL.com Class 7A Super All-State first-team ... averaged 15 points and 10 rebounds as a freshman ... named an honorable mention ASWA Class 6A All-State selection as a freshman ... full name is Austin Jermaine Wiley ... son of former Auburn players, All-American & 1992 USA Olympian Vickie Orr and Aubrey Wiley, who led the SEC in rebounding in 1993-94 ... Vickie helped lead Auburn to two-straight NCAA Championship games in 1988 and 1989 and was inducted into the Alabama Sports Hall of Fame in 2013 ... studying in the College of Education ... signed national letter of intent on Nov. 9, 2016.

**WILEY'S MISCELLANEOUS STATS**

	2016-17	2017-18	2018-19	Career
Games with 10+ Pts	8	0	8	16
Games with 20+ Pts	1	0	0	1
Games 5+ 3s	0	0	0	0
Games with 5+ Reb	10	0	9	19
Games with 10+ Reb	1	0	2	3
Games with 5+ Ast	0	0	0	0
Games with 10+ Ast	0	0	0	0
Games with 5+ Blk	0	0	2	2
Games with 5+ Stl	0	0	0	0
Double-Doubles	1	0	1	2

**MEASURABLES AND BAM TESTING RESULTS**

Wingspan	7'5"
Reach	9'4"
Hand	11"
Vertical Jump	27.5"
Approach Vertical	32.5"
3/4 Court Sprint	3.337
Reaction Shuttle	3.036
Lane Agility Drill	12.663
185 lb Bench	16

**CAREER HIGHS**

Points	25 at TCU (1/28/17)
Rebounds	12 at Texas A&M (1/16/19)
Field Goals	11 at TCU (1/28/17)
Field Goals Att.	13 (2x) last vs. Saint Peter's (11/28/18)
3-Pt. Field Goals	-
3-Pt. Field Goals Att.	1 (2x) last vs. Murray State (12/22/18)
Free Throws	11 vs. Alabama (1/21/17)
Free Throws Att.	18 vs. Alabama (1/21/17)
Assists	1 (6x) last vs. Washington (11/9/18)
Steals	1 (8x) last at NC State (12/19/18)
Blocks	5 (2x) last vs. Dayton (12/8/18)
Minutes	26 (2x) last vs. Murray State (12/22/18)

**2018-19 WILEY GAME-BY-GAME**

Opp.	Start	Min.	FG-A	3FG-A	FT-A	O-D-T	PF	A	TO	BLK	STL	PTS
S. Alabama	-dnp-											
Washington		13	2-4	0-0	1-2	0-1-1	3	1	2	0	0	5
Miss. Col.		16	5-7	0-0	8-10	4-3-7	1	0	1	1	0	16
Xavier		19	4-6	0-0	3-6	0-0-0	5	0	1	3	0	11
Duke		19	7-11	0-0	3-7	4-5-9	3	0	1	0	1	17
Arizona		13	2-2	0-0	1-2	0-2-2	3	0	1	1	0	5
St. Peter's		18	7-13	0-1	2-4	4-5-9	3	0	1	3	1	16
UNCA		18	5-7	0-0	4-5	1-3-4	1	0	2	5	0	14
Dayton		20	4-7	0-0	0-2	3-4-7	2	0	4	5	0	8
UAB		16	2-5	0-0	2-3	0-7-7	0	0	0	3	0	6
NC State		20	5-6	0-0	3-4	1-5-6	2	0	4	2	1	13
Murray St.	*	26	7-9	0-1	3-5	5-5-10	3	0	0	0	0	17
North Fla.	*	13	6-11	0-0	1-2	4-3-7	3	0	1	2	1	13
Ole Miss	*	22	0-5	0-1	6-8	3-4-7	4	0	1	2	0	6
Georgia	*	14	3-6	0-0	3-5	3-1-4	3	0	3	0	0	9
Texas A&M	*	14	2-6	0-0	0-0	3-9-12	4	0	1	1	0	4
Kentucky	-dnp-											
S. Carolina	-dnp-											
Miss. St.	-dnp-											
Missouri	-dnp-											
Alabama	-dnp-											
Florida		5	1-1	0-0	0-2	0-2-2	0	0	1	0	0	2
LSU		3	0-0	0-0	0-0	0-0-0	3	0	1	1	0	0
Ole Miss		8	0-1	0-0	1-2	1-0-1	0	0	0	0	0	1
Vanderbilt		11	0-4	0-0	0-0	0-1-1	2	0	1	0	0	0
Arkansas		13	1-1	0-0	2-6	2-2-4	4	0	0	1	1	4
Kentucky		6	1-2	0-0	2-2	1-1-2	0	0	0	0	0	4
Georgia	-dnp-											
Miss. St.	-dnp-											
Alabama	-dnp-											
Tennessee	-dnp-											

**WILEY'S CAREER STATISTICS**

Year	GP-GS	Min-Avg	FG-FGA	Pct	3FG-A	Pct	FT-FTA	Pct	Off-Def-Tot--Avg	PF-FO	Ast	TO	Blk	Stl	Pts	Avg
2016-17	23-22	415-18.0	73-125	.584	0-0	.000	56-114	.491	52-56-108--4.7	59-1	5	41	31	5	202	8.8
2018-19	21-5	307-14.6	64-114	.561	0-3	.000	45-77	.584	39-63-102--4.9	49-1	1	26	30	5	173	8.2
TOTAL	44-27	722-16.4	137-239	.573	0-3	.000	101-191	.529	91-119-210--4.8	108-2	6	67	61	10	375	8.5

SEASON STATS



Auburn Basketball  
 Auburn Combined Team Statistics (as of Mar 09, 2019)  
 All games



Overall record: 22-9 Conf: 11-7 Home: 15-2 Away: 5-6 Neutral: 2-1

#	Player	gp-gs	min	avg	Total		3-Point		F-Throw		Rebounds				pf	dq	a	to	blk	stl	pts	avg
					fg-fga	fg%	3fg-fga	3fg%	ft-fa	ft%	off	def	tot	avg								
02	BROWN, Bryce	31-31	978	31.5	154-360	.428	104-259	.402	74-91	.813	14	49	63	2.0	48	0	57	58	2	32	486	15.7
01	HARPER, Jared	31-31	1038	33.5	142-358	.397	78-205	.380	109-133	.820	11	71	82	2.6	50	0	183	72	0	35	471	15.2
05	OKEKE, Chuma	31-31	913	29.5	138-275	.502	42-112	.375	50-70	.714	85	125	210	6.8	58	1	61	54	38	51	368	11.9
50	WILEY, Austin	21-5	307	14.6	64-114	.561	0-3	.000	45-77	.584	39	63	102	4.9	49	1	1	26	30	5	173	8.2
10	DOUGHTY, Samir	31-27	752	24.3	78-167	.467	35-82	.427	35-41	.854	36	71	107	3.5	77	1	55	50	3	45	226	7.3
24	MCCORMICK, J'Von	31-25	601	19.4	85-185	.459	29-88	.330	26-42	.619	36	94	130	4.2	92	4	9	28	39	22	225	7.3
04	DUNBAR, Malik	30-4	547	18.2	77-172	.448	35-97	.361	26-43	.605	23	82	105	3.5	56	1	20	29	13	32	215	7.2
00	SPENCER, Horace	31-1	468	15.1	53-117	.453	2-15	.133	28-49	.571	66	68	134	4.3	79	4	14	28	20	21	136	4.4
12	MCCORMICK, J'Von	30-0	332	11.1	39-72	.542	7-12	.583	16-29	.552	12	14	26	0.9	29	0	43	23	2	25	101	3.4
03	PURIFOY, Danjel	19-0	197	10.4	19-54	.352	9-30	.300	6-9	.667	8	22	30	1.6	18	0	10	8	0	11	53	2.8
20	PARKER, Myles	12-0	25	2.1	3-13	.231	0-4	.000	2-4	.500	0	1	1	0.1	5	0	0	3	0	1	8	0.7
14	COOK, Preston	8-0	10	1.3	2-5	.400	0-1	.000	0-0	.000	3	1	4	0.5	1	0	1	0	0	1	4	0.5
22	MACOY, Will	11-0	22	2.0	1-5	.200	0-3	.000	3-5	.600	0	1	1	0.1	0	0	1	1	2	2	5	0.5
21	WILLIAMS, Devontae	7-0	10	1.4	1-2	.500	1-2	.500	0-0	.000	0	0	0	0.0	1	0	0	1	0	0	3	0.4
41	BLACKSTOCK, Cole	10-0	20	2.0	0-2	.000	0-0	.000	4-6	.667	2	3	5	0.5	6	0	1	0	2	0	4	0.4
33	MAASDORP, Chase	10-0	18	1.8	1-6	.167	1-2	.500	1-4	.250	1	0	1	0.1	3	0	0	3	0	1	4	0.4
54	COLLIER, Thomas	8-0	11	1.4	0-2	.000	0-0	.000	0-0	.000	1	0	1	0.1	1	0	0	1	0	0	0	0.0
Team											46	48	94		3		5					
Total.....		31	6249		857-1909	.449	343-915	.375	425-603	.705	383	713	1096	35.4	576	12	456	390	151	284	2482	80.1
Opponents.....		31	6248		718-1678	.428	252-739	.341	435-618	.704	342	752	1094	35.3	548	-	372	548	112	189	2123	68.5

TEAM STATISTICS	AU	OPP	Date	Opponent	Score	Att.		
SCORING	2482	2123	11/06/18	SOUTH ALABAMA	w 101-58	7754		
Points per game	80.1	68.5	11/09/18	WASHINGTON	w 88-66	9121		
Scoring margin	+11.6	-	11/14/18	MISSISSIPPI COLLEGE	w 103-52	6959		
FIELD GOALS-ATT	857-1909	718-1678	11/19/18	vs Xavier	Wot 88-79	2400		
Field goal pct	.449	.428	11/20/18	vs Duke	L 72-78	2400		
3 POINT FG-ATT	343-915	252-739	11/21/18	vs Arizona	w 73-57	2400		
3-point FG pct	.375	.341	11/28/18	SAINT PETER'S	w 99-49	7162		
3-pt FG made per game	11.1	8.1	12/04/18	UNC ASHEVILLE	w 67-41	7121		
FREE THROWS-ATT	425-603	435-618	12/08/18	DAYTON	w 82-72	8365		
Free throw pct	.705	.704	12/15/18	at UAB	Wot 75-71	15856		
F-Throws made per game	13.7	14.0	12/19/18	at NC State	L 71-78	17793		
REBOUNDS	1096	1094	12/22/18	MURRAY STATE	w 93-88	8356		
Rebounds per game	35.4	35.3	12/29/18	NORTH FLORIDA	w 95-49	8450		
Rebounding margin	+0.1	-	* 01/09/19	at Ole Miss	L 67-82	8241		
ASSISTS	456	372	* 01/12/19	GEORGIA	w 93-78	9121		
Assists per game	14.7	12.0	* 01/16/19	at Texas A&M	w 85-66	8730		
TURNOVERS	390	548	* 01/19/19	KENTUCKY	L 80-82	9121		
Turnovers per game	12.6	17.7	* 01/22/19	at South Carolina	L 77-80	13857		
Turnover margin	+5.1	-	* 01/26/19	at Mississippi State	L 84-92	10063		
Assist/turnover ratio	1.2	0.7	* 01/30/19	MISSOURI	w 92-58	7213		
STEALS	284	189	* 02/02/19	ALABAMA	w 84-63	9121		
Steals per game	9.2	6.1	* 02/05/19	FLORIDA	w 76-62	7714		
BLOCKS	151	112	* 02/09/19	at LSU	L 78-83	12004		
Blocks per game	4.9	3.6	* 02/13/19	OLE MISS	L 55-60	7337		
ATTENDANCE	138650	148160	* 02/16/19	at Vanderbilt	w 64-53	11287		
Home games-Avg/Game	17-8156	11-12815	* 02/20/19	ARKANSAS	w 79-56	7493		
Neutral site-Avg/Game	-	3-2400	* 02/23/19	at Kentucky	L 53-80	23427		
			* 02/27/19	at Georgia	w 78-75	7837		
Score by Periods	1st	2nd	OT	Totals				
Auburn	1177	1282	23	2482				
Opponents	992	1121	10	2123				
					* 03/02/19	MISSISSIPPI STATE	w 80-75	9121
					* 03/05/19	at Alabama	w 66-60	11865
					* 03/09/19	TENNESSEE	w 84-80	9121

\* - Conference game

SEC STATS



Auburn Basketball  
 Auburn Combined Team Statistics (as of Mar 09, 2019)  
 Conference games only



Overall record: 11-7 Conf: 11-7 Home: 7-2 Away: 4-5 Neutral: 0-0

#	Player	gp-gs	min	avg	Total		3-Point		F-Throw		Rebounds				pf	dq	a	to	blk	stl	pts	avg	
					fg-fga	fg%	3fg-fga	3fg%	ft-fa	ft%	off	def	tot	avg									
02	BROWN, Bryce	18-18	575	31.9	90-207	.435	63-145	.434	44-52	.846	7	25	32	1.8	25	0	26	34	0	18	287	15.9	
01	HARPER, Jared	18-18	607	33.7	82-204	.402	43-120	.358	70-88	.795	6	34	40	2.2	33	0	94	43	0	23	277	15.4	
05	OKEKE, Chuma	18-18	543	30.2	84-172	.488	26-66	.394	35-48	.729	48	79	127	7.1	28	0	30	30	20	25	229	12.7	
24	MCLEMORE, Anfernee	18-14	356	19.8	53-112	.473	22-58	.379	12-17	.706	12	59	71	3.9	62	3	7	16	17	6	140	7.8	
10	DOUGHTY, Samir	18-14	452	25.1	38-89	.427	22-51	.431	16-21	.762	12	41	53	2.9	47	0	27	28	3	26	114	6.3	
04	DUNBAR, Malik	17-4	311	18.3	35-82	.427	17-47	.362	17-29	.586	12	44	56	3.3	35	0	10	17	9	18	104	6.1	
00	SPENCER, Horace	18-1	285	15.8	31-67	.463	1-4	.250	18-28	.643	32	41	73	4.1	53	4	8	17	14	13	81	4.5	
50	WILEY, Austin	9-3	96	10.7	8-26	.308	0-1	.000	14-25	.560	13	20	33	3.7	20	0	0	8	5	1	30	3.3	
03	PURIFOY, Danjel	15-0	170	11.3	17-47	.362	9-27	.333	6-8	.750	6	20	26	1.7	17	0	9	6	0	9	49	3.3	
12	MCCORMICK, J'Von	18-0	186	10.3	21-41	.512	3-5	.600	12-19	.632	6	9	15	0.8	15	0	23	11	2	10	57	3.2	
21	WILLIAMS, Devontae	2-0	1	0.5	1-1	1.000	1-1	1.000	0-0	.000	0	0	0	0.0	0	0	0	0	0	0	3	1.5	
20	PARKER, Myles	6-0	5	0.8	1-3	.333	0-0	.000	1-1	1.000	0	1	1	0.2	0	0	0	0	0	0	3	0.5	
41	BLACKSTOCK, Cole	4-0	2	0.5	0-0	.000	0-0	.000	1-2	.500	1	0	1	0.3	2	0	1	0	0	0	1	0.3	
33	MAASDORP, Chase	4-0	2	0.5	0-1	.000	0-0	.000	0-0	.000	0	0	0	0.0	1	0	0	1	0	0	0	0.0	
14	COOK, Preston	2-0	2	1.0	0-1	.000	0-0	.000	0-0	.000	1	0	1	0.5	0	0	0	0	0	0	0	0.0	
22	MACOY, Will	5-0	6	1.2	0-0	.000	0-0	.000	0-0	.000	0	1	1	0.2	0	0	1	1	0	0	0	0.0	
54	COLLIER, Thomas	2-0	1	0.5	0-0	.000	0-0	.000	0-0	.000	0	0	0	0.0	0	0	0	0	0	0	0	0.0	
Team											27	30	57		2		3						
Total.....		18	3600		461-1053	.438	207-525	.394	246-338	.728	183	404	587	32.6	340	7	236	215	70	149	1375	76.4	
Opponents.....		18	3600		432-982	.440	144-430	.335	277-390	.710	203	453	656	36.4	308	-	225	277	69	115	1285	71.4	

TEAM STATISTICS

	AU	OPP	Date	Opponent	Score	Att.
SCORING	1375	1285	* 01/09/19	at Ole Miss	L 67-82	8241
Points per game	76.4	71.4	* 01/12/19	GEORGIA	W 93-78	9121
Scoring margin	+5.0	-	* 01/16/19	at Texas A&M	W 85-66	8730
FIELD GOALS-ATT	461-1053	432-982	* 01/19/19	KENTUCKY	L 80-82	9121
Field goal pct	.438	.440	* 01/22/19	at South Carolina	L 77-80	13857
3 POINT FG-ATT	207-525	144-430	* 01/26/19	at Mississippi State	L 84-92	10063
3-point FG pct	.394	.335	* 01/30/19	MISSOURI	W 92-58	7213
3-pt FG made per game	11.5	8.0	* 02/02/19	ALABAMA	W 84-63	9121
FREE THROWS-ATT	246-338	277-390	* 02/05/19	FLORIDA	W 76-62	7714
Free throw pct	.728	.710	* 02/09/19	at LSU	L 78-83	12004
F-Throws made per game	13.7	15.4	* 02/13/19	OLE MISS	L 55-60	7337
REBOUNDS	587	656	* 02/16/19	at Vanderbilt	W 64-53	11287
Rebounds per game	32.6	36.4	* 02/20/19	ARKANSAS	W 79-56	7493
Rebounding margin	-3.8	-	* 02/23/19	at Kentucky	L 53-80	23427
ASSISTS	236	225	* 02/27/19	at Georgia	W 78-75	7837
Assists per game	13.1	12.5	* 03/02/19	MISSISSIPPI STATE	W 80-75	9121
TURNOVERS	215	277	* 03/05/19	at Alabama	W 66-60	11865
Turnovers per game	11.9	15.4	* 03/09/19	TENNESSEE	W 84-80	9121
Turnover margin	+3.4	-	* - Conference game			
Assist/turnover ratio	1.1	0.8				
STEALS	149	115				
Steals per game	8.3	6.4				
BLOCKS	70	69				
Blocks per game	3.9	3.8				
ATTENDANCE	75362	107311				
Home games-Avg/Game	9-8374	9-11923				
Neutral site-Avg/Game	-	0-0				

Score by Periods	1st	2nd	Totals
Auburn	662	713	1375
Opponents	616	669	1285

LAST 5 GAMES



Auburn Basketball  
 Auburn Combined Team Statistics (as of Mar 09, 2019)  
 Last 5 Games



RECORD:	OVERALL	HOME	AWAY	NEUTRAL
ALL GAMES	4-1	2-0	2-1	0-0
CONFERENCE	4-1	2-0	2-1	0-0
NON-CONFERENCE	0-0	0-0	0-0	0-0

#	Player	gp-gs	min	avg	Total		3-Point		F-Throw		Rebounds				pf	dq	a	to	blk	stl	pts	avg		
					fg-fga	fg%	3fg-fga	3fg%	ft-fta	ft%	off	def	tot	avg										
05	OKEKE, Chuma	5-5	156	31.2	30-58	.517	8-18	.444	9-10	.900	14	21	35	7.0	9	0	7	9	6	7	77	15.4		
01	HARPER, Jared	5-5	173	34.6	23-62	.371	10-32	.313	20-25	.800	1	7	8	1.6	11	0	23	8	0	9	76	15.2		
02	BROWN, Bryce	5-5	164	32.8	18-49	.367	14-41	.341	12-16	.750	0	8	8	1.6	5	0	10	6	0	5	62	12.4		
24	MCLEMORE, Anfernee	5-4	114	22.8	15-33	.455	9-20	.450	4-4	1.000	1	16	17	3.4	12	0	2	4	4	3	43	8.6		
10	DOUGHTY, Samir	5-2	120	24.0	10-22	.455	5-12	.417	6-8	.750	5	10	15	3.0	10	0	9	9	1	7	31	6.2		
04	DUNBAR, Malik	4-3	75	18.8	6-22	.273	3-14	.214	4-9	.444	2	12	14	3.5	2	0	3	3	1	6	19	4.8		
12	MCCORMICK, J'Von	5-0	57	11.4	9-14	.643	1-2	.500	2-3	.667	0	0	0	0.0	5	0	6	1	0	5	21	4.2		
50	WILEY, Austin	1-0	6	6.0	1-2	.500	0-0	.000	2-2	1.000	1	1	2	2.0	0	0	0	0	0	0	4	4.0		
00	SPENCER, Horace	5-1	79	15.8	7-16	.438	0-0	.000	6-6	1.000	9	4	13	2.6	12	0	0	0	2	1	20	4.0		
03	PURIFOY, Danjel	5-0	56	11.2	3-11	.273	2-8	.250	0-0	.000	1	7	8	1.6	7	0	1	2	0	2	8	1.6		
Team											7	8	15											
Total.....		5	1000		122-289	.422	52-147	.354	65-83	.783	41	94	135	27.0	73	0	61	43	14	45	361	72.2		
Opponents.....		5	1000		132-271	.487	44-122	.361	62-85	.729	56	132	188	37.6	73	-	66	75	21	26	370	74.0		

TEAM STATISTICS	AU	OPP	Date	Opponent	Score	Att.
SCORING	361	370	* 02/23/19	at Kentucky	L 53-80	23427
Points per game	72.2	74.0	* 02/27/19	at Georgia	W 78-75	7837
Scoring margin	-1.8	-	* 03/02/19	MISSISSIPPI STATE	W 80-75	9121
FIELD GOALS-ATT	122-289	132-271	* 03/05/19	at Alabama	W 66-60	11865
Field goal pct	.422	.487	* 03/09/19	TENNESSEE	W 84-80	9121
3 POINT FG-ATT	52-147	44-122	* - Conference game			
3-point FG pct	.354	.361				
3-pt FG made per game	10.4	8.8				
FREE THROWS-ATT	65-83	62-85				
Free throw pct	.783	.729				
F-Throws made per game	13.0	12.4				
REBOUNDS	135	188				
Rebounds per game	27.0	37.6				
Rebounding margin	-10.6	-				
ASSISTS	61	66				
Assists per game	12.2	13.2				
TURNOVERS	43	75				
Turnovers per game	8.6	15.0				
Turnover margin	+6.4	-				
Assist/turnover ratio	1.4	0.9				
STEALS	45	26				
Steals per game	9.0	5.2				
BLOCKS	14	21				
Blocks per game	2.8	4.2				
ATTENDANCE	18242	43129				
Home games-Avg/Game	2-9121	3-14376				
Neutral site-Avg/Game	-	0-0				

Score by Periods	1st	2nd	Totals
Auburn	172	189	361
Opponents	185	185	370