

# 2019-20 AUBURN MEN'S BASKETBALL

# SCHEDULE/RESULTS

DATE	OPPONENT	TIME/RESULT
Nov. 5	Georgia Southern (SECN)	8:00 pm
Nov. 8	! vs. Davidson (CBSSN)	5:00 pm
Nov. 12	at South Alabama (ESPN+)	7:00 pm
Nov. 15	% CSUN (SECN)	6:00 pm
Nov. 18	% Colgate (SECN)	7:00 pm
Nov. 25	<sup>^</sup> vs. New Mexico (ESPNEWS)	8:30 pm
Nov. 26	^ vs. Richmond/Wisconsin	4:00/6:30 pm
Dec. 5	Furman (SECN)	8:00 pm
Dec. 14	@ vs. Saint Louis (ESPN2)	3:00 pm
Dec. 19	NC State (ESPN2)	8:00 pm
Dec. 21	Lehigh (SECN)	5:00 pm
Dec. 29	Lipscomb (SECN)	3:00 pm
Jan. 4	* at Mississippi State (SECN)	3:30 pm
Jan. 8	* Vanderbilt (SECN)	8:00 pm
Jan. 11	* Georgia (ESPN/2)	5:00 pm
Jan. 15	* at Alabama (ESPN2/U)	8:00 pm
Jan. 18	* at Florida (CBS)	12:30 pm
Jan. 22	* South Carolina (ESPN2/U)	6:00 pm
Jan. 25	\$ Iowa State (ESPN/2/U)	11:00 am
Jan. 28	* at Ole Miss (ESPN/U)	8:00 pm
Feb.1	* Kentucky (ESPN)	5:00/7:00 pm
Feb. 4	* at Arkansas (SECN)	6:00 pm
Feb. 8	* LSU (ESPN/2)	11:00 am
Feb. 12	* Alabama (ESPN2)	6:00 pm
Feb.15	* at Missouri (ESPN2)	5:00 pm
Feb.19	* at Georgia (ESPN2/U)	6:00 pm
Feb. 22	* Tennessee (CBS)	11:00 am
Feb. 25	* Ole Miss (ESPN/2/SECN)	6:00 pm
Feb. 29	* at Kentucky (CBS)	2:45 pm
Mar. 4	* Texas A&M (ESPN2/U)	6:00 pm
Mar. 7	* Tennessee (ESPN/2)	11:00 am

All times Central // \* - Southeastern Conference Game ! - Veterans Classic (Annapolis, Md.)

% - Legends Classic Campus Games (Auburn, Ala.) @ - Mike Slive Invitational (Birmingham, Ala.)

\$ - Big 12/SEC Challenge (Auburn, Ala.)



# MATCHUP

#24/23 Auburn Tigers (0-0, 0-0 SEC)

Head Coach: Bruce Pearl, 25th season (562-217), 6th season at AU (100-72)



# Georgia Southern Eagles (0-0, 0-0 Sun Belt)

Head Coach: Mark Byington, 7th season (118-88), 6th season at GS (111-84)

Date / Time	Nov. 5, 2019 / 8:00 pm CT Auburn, Ala. / Auburn Arena (9,121)	Seri	es History
TV	SEC Network	Overall	Auburn leads 7-0
PxP	Tom Hart	In Auburn	Auburn leads 6-0
Analyst	Daymeon Fishback	In Statesbord	
Radio	_AU Sports Network / 93.9 Tiger FM / TuneIn	Neutral Site	Auburn leads 1-0
PxP	Andy Burcham	Last Meeting	AU, 92-62 (11/20/15)
Analyst	Sonny Smith	Streak	Auburn W7

Auburn opens the season ranked No. 24 in the preseason AP poll. It is the sixth time the Tigers have been ranked in the annual preseason poll and just the second time in backto-back seasons. Auburn opened the 2018-19 campaign at No. 11.

The game Tuesday night is set to feature the highest-scoring matchup in college basketball on opening night with the two teams combining for 162.3 points per game a season ago. Georgia Southern averaged 82.6 points per game last year, good for 15th in the country, while Auburn totaled 79.7 points per contest, good for 34th in the NCAA.

The Tigers are 82-31 all-time in season openers, including 60-9 at home. Auburn has won 38 of its last 45 season openers, including 8-1 inside Auburn Arena since it opened its doors in 2010.

Auburn is a perfect 5-0 in its season openers under head coach Bruce Pearl with an average margin of victory of 19.8 points per game.

The Tigers reached the Final Four for the first time in program history in 2018-19. Auburn is the first program from the state of Alabama to reach the Final Four. The Tigers became the only team to defeat Kansas, Kentucky and North Carolina - the three winningest programs in NCAA history - in consecutive games in NCAA Tournament history.

Auburn set a program record with 30 wins in the 2018-19 season. The Tigers have won 74 games over the last three seasons, which are the most over a three-year span in program history. That total is good for the second-most in the in the SEC (Kentucky, 88).

# **PROBABLE AUBURN STARTERS (2018-19 STATS)**

Pos.	No.	Name	Ht.	Wt.	CI.	Hometown (Last School)	PPG	RPG	APG	Blk	Stl	FG%	FT%
F	3	Danjel Purifoy	6-7	230	Sr.	Centreville, Ala. (Hargrave Military Academy)	3.7	2.1	0.6	1	17	.407	.692
G	5	J'Von McCormick	6-0	185	Sr.	New Orleans, La. (Lee College)	4.1	0.9	1.4	3	31	.525	.615
G	10	Samir Doughty	6-4	195	Sr.	Philadelphia, Pa. (VCU)	7.3	3.5	1.7	3	54	.458	.785
F	23	Isaac Okoro	6-6	225	Fr.	Powder Springs, Ga. (McEachern)	-	-	-	-	-	-	-
C	50	Austin Wiley	6-11	260	Sr.	Hoover, Ala. (Calusa Prep)	6.9	4.0	0.1	37	6	.567	.571
G	0	Tyrell Jones	6-1	170	Fr.	Chicago, III. (West Oaks Academy (Fla.))	-	-	-	-	-	-	-
G	1	Jamal Johnson	6-4	195 R	-So.	Birmingham, Ala. (Memphis)	6.9*	3.3*	1.0*	16*	22*	.350*	.697*
F	2	Jaylin Williams	6-7	230	Fr.	Nahunta, Ga. (Brantley County)	-	-	-	-	-	-	-
С	13	Babatunde Akingbola	6-10	236	Fr.	Ogun, Nigeria (McEachern (Ga.))	-	-	-	-	-	-	-
G	22	Allen Flanigan	6-5	200	Fr.	Little Rock, Ark. (Parkview Magnet)	-	-	-	-	-	-	-
F	24	Anfernee McLemore	6-7	220	Sr.	Warwick, Ga. (Worth County)	6.7	4.0	0.3	43	29	.453	.617
G	35	Devan Cambridge	6-6	190	Fr.	Nashville, Tenn. (Hillcrest Prep (Ariz.))	-	-	-	-	-	-	-

# **PROBABLE GEORGIA SOUTHERN STARTERS (2018-19 STATS)**

Pos.	No.	Name	Ht.	Wt.	CI.	Hometown (Last School)	PPG	RPG	APG	Blk	Stl	FG%	FT%
G	2	Elijah McCadden	6-4	192	So.	o. Rocky Mount, N.C. (Greenfield School)		2.5	1.2	6	23	.493	.543
G	3	Ike Smith	6-4	210	Sr.	Gainesville, Fla. (Gainesville)	14.7	5.7	0.7	5	8	.452	.606
F	5	Trey Dawkins	6-8	200	Sr.	Forest City, N.C. (Southwest Tennessee CC)	2.3	1.1	0.1	8	3	.423	.750
G	13	Quan Jackson	6-4	180	Jr.	Tallahassee, Fla. (Godby)	14.8	4.5	1.5	16	62	.441	.736
F	53	Isaiah Crawley	6-7	210	Sr.	Ripley, Tenn. (Columbia State CC)	11.6	5.5	0.7	13	31	.563	.617
F	23	Simeon Carter	6-8	215	Sr.	Charlotte, N.C. (Iowa State)	8.3	4.4	0.5	38	9	.582	.630
G	24	David-Lee Jones Jr.	6-0	175	Sr.	Tampa, Fla. (Santa Fe College)	7.8	2.0	1.8	6	33	.449	.678

# 2019-20 NUMERICAL ROSTER

No.	Name	Pos.	Ht.	Wt.	CI.	Hometown (Last School)
0	Tyrell Jones	G	6-1	170	Fr.	Chicago, III. (West Oaks Academy)
00	Chandler Leopard	G	6-3	185	Fr.	Athens, Ala. (Athens)
1	Jamal Johnson	G	6-4	195	R-So.	Birmingham, Ala. (Memphis)
2	Jaylin Williams	F	6-7	230	Fr.	Nahunta, Ga. (Brantley County)
3	Danjel Purifoy	F	6-7	230	Sr.	Centreville, Ala. (Hargrave Military Academy)
4	Javon Franklin	F	6-7	218	R-So.	Little Rock, Ark. (Holmes CC)
5	J'Von McCormick	G	6-0	185	Sr.	Katy, Texas (Lee College)
10	Samir Doughty	G	6-4	195	Sr.	Philadelphia, Pa. (VCU)
12	Lior Berman	G	6-4	205	Fr.	Birmingham, Ala. (Mountain Brook)
13	Babatunde Akingb	ola C	6-10	236	Fr.	Powder Springs, Ga. (McEachern)
14	Preston Cook	G	6-4	200	So.	Auburn, Ala. (Auburn)
20	Myles Parker	F	6-8	200	So.	Madison, Ala. (Madison Academy)
21	Will Macoy	G	6-4	200	Sr.	Birmingham, Ala. (Vestavia Hills)
22	Allen Flanigan	G/F	6-5	200	Fr.	Little Rock, Ark. (Parkview Magnet)
23	Isaac Okoro	F	6-6	225	Fr.	Powder Springs, Ga. (McEachern)
24	Anfernee McLemo	re F	6-7	220	Sr.	Warwick, Ga. (Worth County)
33	Chase Maasdorp	G	6-0	175	So.	Lakewood Ranch, Fla. (The Out-of-Door Academy)
35	Devan Cambridge	G/F	6-6	190	Fr.	Nashville, Tenn. (Hillcrest Prep)
50	Austin Wiley	С	6-11	260	Sr.	Hoover, Ala. (Calusa Prep)
54	Thomas Collier	F	6-9	215	Sr.	Birmingham, Ala. (Briarwood Christian)

Head Coach: Bruce Pearl (6th season) Assistant Coach: Ira Bowman (2nd season) Assistant Coach: Wes Flanigan (2nd season) Assistant Coach: Steven Pearl (6th season) Director of Operations: Chad Prewett (6th season) Assistant Director of Operations: Mike Burgomaster (4th season) Athletic Trainer: Clark Pearson (11th season) Strength & Conditioning Coach: Damon Davis (11th season) Director of Player Development: Marquis Daniels (2nd season) Video Coordinator: Ian Borders (2nd season)

# 2019-20 ALPHABETICAL ROSTER

No.	Name	Pos.	Ht.	Wt.	CI.
13	Babatunde Akingbol	аC	6-10	236	Fr.
12	Lior Berman	G	6-4	205	Fr.
35	Devan Cambridge	G/F	6-6	190	Fr.
54	Thomas Collier	F	6-9	215	Sr.
14	Preston Cook	G	6-4	200	So.
10	Samir Doughty	G	6-4	195	Sr.
22	Allen Flanigan	G/F	6-5	200	Fr.
4	Javon Franklin	F	6-7	218	R-So.
1	Jamal Johnson	G	6-4	195	R-So.
0	Tyrell Jones	G	6-1	170	Fr.
00	Chandler Leopard	G	6-3	185	Fr.
21	Will Macoy	G	6-4	200	Sr.
33	Chase Maasdorp	G	6-0	175	So.
5	J'Von McCormick	G	6-0	185	Sr.
24	Anfernee McLemore	• F	6-7	220	Sr.
23	Isaac Okoro	F	6-6	225	Fr.
20	Myles Parker	F	6-8	200	So.
3	Danjel Purifoy	F	6-7	230	Sr.
50	Austin Wiley	С	6-11	260	Sr.
2	Jaylin Williams	F	6-7	230	Fr.

# **ROSTER BY CLASS**

Freshmen (8) - Babatunde Akingbola, Lior Berman, Devan Cambridge, Allen Flanigan, Tyrell Jones, Chandler Leopard, Isaac Okoro, **Jaylin Williams** 

Sophomores (5) - Preston Cook, Javon Franklin, Jamal Johnson, Chase Maasdorp, Myles Parker

# Juniors (0)

Seniors (7) - Thomas Collier, Samir Doughty, Will Macoy, J'Von McCormick, Anfernee McLemore, Danjel Purifoy, Austin Wiley

# **PRONUNCIATION GUIDE**

Centreville, Ala. (Hargrave Military Academy)

Lakewood Ranch, Fla. (The Out-of-Door Academy)

LIOR Berman SAMIR DOUGHTY **JAVON** Franklin J'VON McCormick **ANFERNEE** McLemore Isaac OKORO DANJEL PURIFOY

LEE-oar SAH-meer DOW-tee JAY-vahn JAY-vahn ANN-fur-knee oh-CORE-oh DAN-jel PURE-a-foy

Hometown (Last School) Powder Springs, Ga. (McEachern) Birmingham, Ala. (Mountain Brook) Nashville, Tenn. (Hillcrest Prep) Birmingham, Ala. (Briarwood Christian)

> Auburn, Ala. (Auburn) Philadelphia, Pa. (VCU)

Athens, Ala. (Athens)

Katy, Texas (Lee College) Warwick, Ga. (Worth County)

Hoover, Ala. (Calusa Prep) Nahunta, Ga. (Brantley County)

Little Rock, Ark. (Parkview Magnet) Little Rock, Ark. (Holmes CC) Birmingham, Ala. (Memphis) Chicago, III. (West Oaks Academy)

Birmingham, Ala. (Vestavia Hills)

Powder Springs, Ga. (McEachern) Madison, Ala. (Madison Academy)

# **QUICK FACTS**

# UNIVERSITY INFORMATION

Location	Auburn, Ala.
Founded	1856
Enrollment	29,776
Nickname	Tigers
Colors	Burnt Orange and Navy Blue
Conference	Southeastern (SEC)

# ADMINISTRATION

Interim President	Dr. Jay Gogue
Director of Athletics_	Allen Greene
Athletics Phone	855-282-2010

# **BASKETBALL STAFF INFORMATION**

Head Coach	Bruce Pearl
Head Coach Alma Mater	Boston College '82
Career Record	562-217 (.721)
Seasons	24
Record at Auburn	100-72 (.581)
Seasons	5
Assistant Coach	Ira Bowman
Alma Mater	Penn '96
Assistant Coach	
Alma Mater	Auburn '97
Assistant Coach	Steven Pearl
Alma Mater	Tennessee '10
Director of Operations	Chad Prewett
Alma Mater	Troy State '94
Assistant Director of Ops	
Alma Mater	Miami '16
Athletic Trainer	Clark Pearson
Alma Mater	Kentucky '96
Strength & Conditioning Co	
Alma Mater	Western Illinois '03
Director of Player Developme	ent Marquis Daniels
Alma Mater	Auburn '03
Video Coordinator	Ian Borders
Alma Mater	Louisville '07

### PROGRAM INFORMATION

First Year of Basketball	1905-06
All-Time Record	1352-1190-1 (.532)
All-Time SEC Record	599-735 (.449)
SEC Championships	_3 (1960, 1999, 2018)
SEC Tournament Titles	2 (1985, 2019)
NCAA Tournament Appeara	ances 10
NCAA Tournament Record	17-10
All-Americans	13
All-SEC Selections	93

### **TEAM INFORMATION**

2018-19 Record	30-10
SEC Record / Finish	11-7 / 4th
Home / Away / Neutral	15-2 / 5-6 / 10-2
Associated Press Final Ranking	14
USA Today Final Ranking	5
Letterwinners Returning / Lost	10 / 6
Starters Returning / Lost	2/3
Newcomers	8

### ATHLETICS COMMUNICATIONS

Associate A	.DKirk Sampson
Associate D	virector (MBB Contact)Cody Voga
Cell _	334-750-9023
Email	voga@auburn.edu

# SOCIAL MEDIA

@AuburnMBB

#WarEagle

# **BRUCE PEARL**

Head Coach 6th year at Auburn • 100-72 25th year overall • 562-217



•7 National Coach of the Year Awards

 $\bullet$  2006 Basketball Times, CBS sportsline, Sporting News National Coach of the Year

- 2008 SEC Co-Coach of the Year
- · 2008 Rupp Cup Co-winner
- · 2006 & 2008 AP SEC Coach of the Year
- Has advanced to postseason play in 20 of 24 years as a head coach

• Set single-season wins records at four different schools (29 at Southern Indiana in 1995; 26 at Wisconsin-Milwaukee in 2005; 31 at Tennessee in 2008; 30 at Auburn in 2019)

• Bruce Pearl's teams have led their conference in scoring 17 of the 24 years that he has been a head coach. His squads were the SEC's scoring champion in four of his six seasons at Tennessee, averaging 77.4 ppg while allowing 70.5 ppg

• One of 12 coaches to lead three different DI programs to the Sweet 16, joining Rick Barnes, Gene Bartow, John Calipari, Lon Kruger, Frank McGuire, Ralph Miller, Rick Pitino, Bill Self, Tubby Smith, Eddie Sutton and Bruce Weber. Including his stint at DII Southern Indiana, Pearl is one of only three coaches to take four programs (with three at the DI level) to the Sweet 16, joining Lon Kruger and Eddie Sutton

• With the win over Kentucky that sent Auburn to its first Final Four in program history, Pearl notched his 100th win as head coach of the Tigers. He is the first coach in Auburn history to have 100 wins in his first five seasons

• Bruce Pearl is the 11th coach in SEC history to win four conference crowns (overall or division) in a 10-year span. He is on the same list as Adolph Rupp (UK), Babe McCarthy (MSU), Billy Donovan (UF), Dale Brown (LSU), Joe Hall (UK), John Calipari (UK), Nolan Richardson (ARK), Rick Pitino (UK), Rick Stansbury (MSU) and Tubby Smith (UK)

• Auburn sold out of season tickets for the fifth straight time in 2018-19, all under Pearl, to continue the school record streak. Prior to Pearl, the only other time the Tigers sold out of season tickets came was 1999-2000

• Auburn welcomed 138,650 fans inside Auburn Arena for the 2018-19 season. The total is the highest ever recorded in Auburn Arena history

• In 24 full years as a head coach, Bruce Pearl's teams have fiished either first or second in conference play 16 times

• At the Division I level, Pearl's teams have topped the 100-point mark 18 times, including a high of 124 in 2009 as well as 121 in the 2007 NCAA Tournament. In his second year as a coach at Southern Indiana the team averaged 101.7 ppg

• In the past three seasons, Auburn has the best non-conference record in the SEC during the regular season at 34-5 (.872), while scheduling regular NCAA Tournament teams in Arizona, Dayton, Duke, Middle Tennessee, Murray State, Oklahoma, Texas Tech, UConn and Xavier

HEAD COACHING RECORD					
Year	School	Record	Postseason		
1992-93	Southern Indiana	22-7	NCAA Region 3rd Place		
1993-94	Southern Indiana	28-4	NCAA Runner-Up		
1994-95	Southern Indiana	29-4	NCAA Champions		
1995-96	Southern Indiana	25-4	NCAA Sweet 16		
1996-97	Southern Indiana	23-5	NCAA First Round		
1997-98	Southern Indiana	27-6	NCAA Sweet 16		
1998-99	Southern Indiana	26-6	NCAA Sweet 16		
1999-00	Southern Indiana	25-6	NCAA Sweet 16		
2000-01	Southern Indiana	26-4	NCAA First Round		
	Total	231-46			
2001-02	Milwaukee	16-13	-		
2002-03	Milwaukee	24-8	NCAA First Round		
2003-04	Milwaukee	20-11	NIT First Round		
2004-05	Milwaukee	26-6	NCAA Sweet 16		
	Total	86-38			
2005-06	Tennessee	22-8	NCAA Second Round		
2006-07	Tennessee	24-11	NCAA Sweet 16		
2007-08	Tennessee	31-5	NCAA Sweet 16		
2008-09	Tennessee	21-13	NCAA First Round		
2009-10	Tennessee	28-9	NCAA Elite Eight		
2010-11	Tennessee	19-15	-		
	Total	145-61			
2014-15	Auburn	15-20	-		
2015-16	Auburn	11-20	-		
2016-17	Auburn	18-14	-		
2017-18	Auburn	26-8	NCAA Second Round		
2018-19	Auburn	30-10	NCAA Final Four		
2019-20	Auburn	0-0			
	Total	100-72			
	Career	549-215			

• His teams have been just as successful off the court as Auburn has had 23 graduates in five years – the most in the SEC. In 2018, Auburn received an Academic Progress Rate Public Recognition Award marking the first time the Tigers have been honored since the award began tracking data in 2004. The NCAA annually honors teams earning multiyear Academic Progress Rates in the top 10 percent of all squads in each sport

• Auburn recently secured its third perfect APR score of 1,000 in mid-May, something that has never been accomplished in program history

• In the past four years, Auburn men's basketball has averaged an APR of 995 (out of 1,000). In the previous four seasons before Pearl and his staff arrived, Auburn's APR average score was 940

• Bruce Pearl has raised over \$1 million in only five golf tournaments at Auburn. Pearl and his wife, Brandy, have remarkably raised \$770,000 in the last three years benefitting Children's Harbor in Birmingham through the Bruce Pearl Fore the Children Golf Classic. The mission of Children's Harbor is to help children with serious illness and their families. Over \$200,000 was raised in the Bruce, Barkley & Basketball Golf Classic Oct. 23-24, 2016, benefitting the Auburn Basketball program

• Pearl started AUTLIVE at Auburn in 2015-16 to benefit cancer patients in the fight to beat cancer. AUTLIVE raises the awareness of cancer prevention and detection while t-shirt sales and donations raise money to benefit cancer patients. He initiated the OUTLIVE program in 2009 at Tennessee in recognition of former Vol Chris Lofton, who beat testicular cancer through early diagnosis and treatment and went on to play the entire 2007-08 season while recovering from his battle with the disease

• The Bruce Pearl Family Foundation in conjunction with L5 Foundation, an organization dedicated to addressing the essential and basic needs of cancer patients, donated \$20,000 to five charities in a ceremony in Knoxville in August 2015

• The Pearl family announced on Feb. 27, 2007, a \$100,000 donation to endow a scholarship in the name of former Tennessee player Dane Bradshaw. The Dane Bradshaw Athletic Scholarship Endowment is awarded to the male or female student-athlete at UT who best epitomizes the characteristics of the 2006-07 senior captain

# TOP PERFORMANCES UNDER PEARL AT AUBURN

# MOST POINTS TEAM

- 1. 119, vs. Northwestern State (Nov. 27, 2015) 119, vs. Winthrop (Nov. 24, 2017)
- 3. 117, vs. Coastal Carolina (Dec. 15, 2016)
- 4. 105, vs. Louisiana (Nov. 21, 2014)
- 5. 103, vs. Mississippi College (Nov. 14, 2018)

# MOST POINTS INDIVIDUAL

- 1. 34, Bryce Brown vs. Dayton (Dec. 8, 2018)
- 31, Bryce Brown vs. Norfolk State (Nov. 10, 2017)
   31, Mustapha Heron vs. Winthrop (Nov. 24, 2017)
   31, Jared Harper at UAB (Dec. 15, 2018)
- 29, Antoine Mason at Kentucky (Feb. 21, 2015)
   29, KT Harrell vs. LSU (Mar. 13, 2015)
   29, Bryce Brown vs. South Carolina (Mar. 3, 2018)

# MOST REBOUNDS TEAM

- 1. 66, vs. Mississippi College (Nov. 14, 2018)
- 2. 52, vs. Gardner-Webb (Dec. 6, 2017)
- 3. 51, vs. Eastern Kentucky (Nov. 17, 2016)
- 51, at UConn (Dec. 23, 2016)
- 5. 50, at Texas A&M (Jan. 16, 2019)

# MOST REBOUNDS INDIVIDUAL

- 1. 19, Cinmeon Bowers at Middle Tennessee (Dec. 12, 2015)
- 2. 18, Cinmeon Bowers vs. Alabama (Jan. 19, 2016)
- Cinmeon Bowers vs. Ole Miss (Feb. 20, 2016)
   17, Cinmeon Bowers vs. Milwaukee (Nov. 14, 2014)
   17, Cinmeon Bowers vs. Winthrop (Dec. 17, 2014)
   17, Cinmeon Bowers vs. Mississippi State (Jan. 21, 2015)
  - 17, Horace Spencer vs. Mississippi College (Nov. 14, 2018)

# MOST 3-POINTERS TEAM

- 1. 21, vs. Coastal Carolina (Dec. 15, 2016)
- 2. 18, vs. South Alabama (Nov. 6, 2018)
- 3. 17, vs. North Carolina (Mar. 29, 2019)
  - 17, vs. Arkansas (Feb. 20, 2019) 17, vs. Northwestern State (Nov. 27, 2015)
  - 17, vs. Vanderbilt (Feb. 3, 2018)

# MOST 3-POINTERS INDIVIDUAL

- 1. 9, Bryce Brown at Arkansas (Feb. 17, 2016)
- 2. 8, Kareem Canty at Middle Tennessee (Dec. 12, 2015) 8, Bryce Brown vs. South Carolina (Mar. 3, 2018)
- 7, KT Harrell vs. Coastal Carolina (Dec. 5, 2014)
   7, Bryce Brown at Ole Miss (Jan. 9, 2019)
   7, Bryce Brown vs. Kansas (Mar. 23, 2019)

# MOST FT MADE TEAM

- 1. 31, vs. Arkansas (Feb. 10, 2015)
- 31, at Arkansas Feb. 27, 2018)
- 3. 30, at South Carolina (Feb. 17, 2018)
- 4. 29, vs. Georgia (Feb. 24, 2016) 29, vs. Ole Miss (Jan. 9, 2017)

# MOST FT MADE INDIVIDUAL

- 1. 15, KT Harrell vs. Georgia (Mar. 3, 2015)
- 15, Jared Harper at UAB (Dec. 15, 2018)
- 3. 14, Jared Harper vs. Ole Miss (Jan. 7, 2017)
- 12, Desean Murray vs. Ole Miss (Jan. 9, 2018)
   12, Jared Harper vs. South Carolina (Mar. 15, 2019)

# MOST FT ATTEMPTED TEAM

- 1. 42, vs. Eastern Kentucky (Nov. 17, 2016)
- 42, vs. Alabama (Jan. 21, 2017)
- 40, vs. Arkansas (Feb. 10, 2015)
   40, vs. Alabama (Jan. 19, 2016)
- 39, vs. Milwaukee (Nov. 14, 2014)
   39, vs. Georgia (Feb. 24, 2016)
   39, vs. Georgia State (Nov. 14, 2016)
   39, at South Carolina (Jan. 24, 2017)
   39, vs. Florida (Feb. 14, 2017)

# MOST FT ATTEMPTED INDIVIDUAL

- 18, Cinmeon Bowers vs. Missouri (Jan. 10, 2015)
   18, KT Harrell vs. LSU (Mar. 13, 2015)
   18, Austin Wiley vs. Alabama (Jan. 21, 2017)
- Ausuri Wiley Vs. Alabama (Jan. 21, 2017)
   17, Jared Harper vs. Ole Miss (Jan. 7, 2017)
- 5. 16, Cinmeon Bowers vs. LSU (Feb. 2, 2016)
- 16, Jared Harper at UAB (Dec. 15, 2018)

# MOST ASSISTS TEAM

- 1. 25, vs. Saint Peter's (Nov. 28, 2018)
- 2. 24, vs. South Alabama (Nov. 6, 2018)
- 23, vs. Northwestern State (Nov. 27, 2015)
   23, vs. USC Upstate (Nov. 29, 2016)
   23, at TCU (Jan. 28, 2017)
   23, vs. North Florida (Dec. 29, 2018)

# MOST ASSISTS INDIVIDUAL

- 1. 14, Jared Harper vs. Vanderbilt (Feb. 3, 2018)
- 2. 13, Jared Harper vs. South Alabama (Nov. 6, 2018)
- 3. 13, Jared Harper vs. North Carolina (Mar. 29, 2019)
- 10, Kareem Canty vs. Northwestern State (Nov. 27, 2015)
   10, Jared Harper vs. Gardner-Webb (Dec. 6, 2017)
   10, Jared Harper vs. Murray State (Dec. 22, 2018)
   10, Jared Harper vs. North Florida (Dec. 29, 2018)

# MOST STEALS TEAM

- 1. 20, vs. North Florida (Dec. 29, 2018)
- 2. 16, vs. Saint Peter's (Nov. 28, 2018)
- 14, vs. Georgia (Jan. 20, 2018)
   14, vs. Alabama (Feb. 21, 2018)
   14, vs. Mississippi College (Nov. 14, 2018)
   14, vs. Florida (Mar. 16, 2019)
   14, vs. Tennessee (Mar. 17, 2019)

# MOST STEALS INDIVIDUAL

- 5, K.C. Ross-Miller vs. Oregon State (Nov. 26, 2014)
   5, K.C. Ross-Miller vs. Middle Tennessee (Dec. 29, 2014)
   5, Antoine Mason at LSU (Feb. 5, 2015)
   5, Malik Dunbar vs. UNC Asheville (Dec. 4, 2018)
  - 5, Chuma Okeke vs. Murray State (Dec. 22, 2018)
  - 5, Chuma Okeke vs. North Florida (Dec. 29, 2018)

# MOST BLOCKS TEAM

- 1. 12, at Missouri (Jan. 10, 2017) 12, vs. UNC Asheville (Dec. 4, 2018)
- 11, vs. Boston College (Dec. 12, 2016)
   10, vs. Gardner-Webb (Dec. 6, 2017)
   10, vs. Cornell (Dec. 30, 2017)
   10, vs. Cornell (Dec. 30, 2017)

# MOST BLOCKS INDIVIDUAL

- 1. 7, Horace Spencer at Arkansas (Feb. 17, 2016)
- 6, Horace Spencer vs. Oklahoma State (Jan. 30, 2016)
   6, Horace Spencer vs. Boston College (Dec. 12, 2016)
   6, Anfernee McLemore vs. Gardner-Webb (Dec. 6, 2017)
   6, Anfernee McLemore at Missouri (Jan. 24, 2018)

# AUBURN MEN'S BASKETBALL

### AUBURN VS. GEORGIA SOUTHERN SERIES

» Tuesday's matchup is set to be the eighth in series history between Auburn and Georgia Southern. The Tigers lead the series 7-0 and have won all six meetings on The Plains.

» In the last game between the two, Auburn came out on top, 92-62, on Nov. 20, 2015. In that game, the Tigers had six players with nine-plus points, including four in double figures to lead the way.

» Bruce Pearl is 1-0 all-time vs. the Eagles with the lone matchup coming with Auburn in 2015.

# AUBURN IN SEASON OPENERS

» Auburn has an 82-31 (.726) record in season openers, including 60-9 at home, 13-16 on the road, 4-3 in neutral-site games and 5-3 in games played in unknown locations. This is the 12th straight season the Tigers have opened at home. The Tigers have won 38 of their last 45 season openers, including a 101-58 victory over South Alabama in Auburn Arena last season.

### **BRUCE PEARL IN SEASON OPENERS**

» Bruce Pearl is 23-1 (.958) in season openers, including 5-0 at Auburn. The Tigers defeated South Alabama 101-58 last season, Norfolk State 102-74 in 2017, North Florida 83-66 in 2016, UAB 75-74 in 2015 and Milwaukee 83-73 in 2014 in Pearl's debut as Auburn's head coach. All five of Auburn's season openers under Pearl have been at Auburn Arena. Overall, Pearl has won 13 consecutive season openers.

# AU SUPERLATIVES IN SEASON OPENERS

» Most Points: 120 vs. South Alabama on Nov. 27, 1987 in Birmingham, Ala.

» Largest Margin of Victory: 58 (102-44) vs. Howard on Dec. 3, 1963

» Most Points by an Auburn Player: Lee DeFore, 35 points vs. Rice on Dec. 2, 1965

# TIGERS PERFECT VS. NON-CON AT HOME

 Auburn has posted a 21-0 home record against non-conference opponents over the last three seasons, including an 8-0 mark last season, 7-0 in 2017-18 and 6-0 in 2016-17.

» During Bruce Pearl's five years as Auburn's head coach, the Tigers have posted a 32-3 (.914) mark against non-conference opponents at Auburn Arena.

# WHAT'S RETURNING?

» Auburn returns just two starters from last season's Final Four and SEC Tournament championship winning team in Samir Doughty and Anfernee McLemore.

» The Tigers return just 32 percent of their 3,188 points from a season ago. Auburn lost five of its top eight scorers, including its top three from last year's team.

# WILEY PICKED PRESEASON ALL-SEC

» Austin Wiley was chosen Preseason Second Team All-SEC by the league's coaches. He was one of 20 players chosen to the annual list.

» In 29 games last season, Wiley averaged 6.9 points and 4.0 rebounds per game to go along with 37 blocks. The senior shot a team-best 57 percent from the floor and scored in double figures eight times.

# THE GREATEST SEASON EVER

» The Tigers reached the Final Four for the first time in program history. Auburn is the first program from the state of Alabama to reach the Final Four.

» Auburn became the only team to defeat Kansas, Kentucky and North Carolina - the three winningest programs in NCAA history - in consecutive games in NCAA Tournament history.

» The Tigers won four games in four days to capture their second SEC Tournament title (1985) all-time.

### PLAYER TO WATCH: J'VON MCCORMICK

Taking over the keys to the offense this season, senior J'Von McCormick is ready to lead the Tigers into the 2019-20 season. In his career, Auburn is 9-2 when McCormick plays 15-plus minutes. The New Orleans, La. native showed out in the exhibition win against Eckerd, notching 20 points on 8-of-13 from the field to go along with five assists in 23 minutes.



# **TALE OF THE TAPE (2018-19)**

	Ð	<b>ELECTRON</b>
Scoring Offense	79.7	82.6
Scoring Defense	68.8	75.4
Scoring Margin	+11.0	+7.2
FG Pct	450	.499
FG Pct. Defense	437	.442
3-pt. FG Pct		.323
3-pt. FG Pct. Defense	345	.327
FT Pct	.711	.692
Rebounds Per Game	34.2	36.2
Opp. Rebounds Per Game	35.3	34.9
Rebound Margin	1.1	+1.3
Assists Per Game	14.3	12.2
Turnovers Per Game	11.7	13.7
Opp. Turnovers Per Game	17.1	15.7
Turnover Margin		+2.0
Assist/Turnover Ratio	1.2	0.9
Steals Per Game	9.2	7.7
Blocks Per Game	4.8	4.0

# TOTAL +/-

	Last Game	Season	Avg.
#0 Jones			
#1 Johnson		-	
#2 Williams	-		
#3 Purifoy			
#4 Franklin	-		
#5 McCormick			
#10 Doughty			
#13 Akingbola			
#22 Flanigan			
#23 Okoro	-		
#24 McLemore			
#35 Cambridge_			
#50 Wiley			

# **PRE-GAME QUOTES**

### Head Coach Bruce Pearl

On J'Von McCormick...

"He's been really good. It's almost like I don't want to jinx him. He's taking control. He's leading well. He's leading by example. I ask that position to do an awful lot. He's growing up before your eyes. It was really good to see."

### J'Von McCormick, G, Sr.

On moving into starting role this season... "This whole offseason [Bruce Pearl] told me and Samir that we need to take more of a leadership role and score the ball this year, so that's what we tried to do tonight."

### Samir Doughty, G, Sr.

On playing point guard some... "I think it's going to be a great addition to my game. At the two, I'm looking to score the ball more and be aggressive, but at the one, I'm just trying to get my teammates involved more. I'm able to find my teammates more, but it's going to be a challenge. I know it's going to be a lot of minutes logged under me, but I'm willing to accept the challenge. If that's what I have to do for us to win, then I'm more than happy to do it."

# AUBURN MEN'S BASKETBALL

» Auburn set a program record with 30 wins in the 2018-19 season.

» Auburn broke the SEC record with 454 3-pointers as a team. The record was held previously by the 1995 Arkansas team with 361. The Tigers finished only 10 3-pointers away from matching the NCAA record of 464 currently held by the 2018 Villanova squad.

» The Tigers made their 10th NCAA Tournament appearance in program history and first in back-to-back seasons since 1999-2000. Auburn is 16-10 all-time in NCAA Tournament play.

» The Tigers won four straight games over AP Top-10 teams for the first time in program history following wins against No. 5 and No. 8 Tennessee, No. 3 North Carolina and No. 7 Kentucky. Auburn won five straight over top-25 opponents for the first time ever during its historic March run, which including triumphs over No. 5 and No. 8 Tennessee, No. 17 Kansas, No. 3 North Carolina and No. 7 Kentucky.

### AS GOOD AS IT HAS EVER BEEN

» Auburn finished the 2018-19 season 30-10 after making the first Final Four appearance in program history, breaking the 1998-99 Tigers' program record of 29 victories. Auburn has compiled a 56-18 (.757) record over the last two seasons, including a 24-12 (.667) mark in the SEC. The Tigers went 26-8 and claimed the third regular-season SEC championship (1960, 1999 and 2018) in program history with a 13-5 conference record last season before advancing to the second round of the NCAA Tournament.

This is the third time in program history that the Tigers have won 20-plus games in at least two straight seasons. It is the first time Auburn has strung together back-to-back seasons with 25-plus wins and the Tigers' set a new program record with its 30th win of the season in the Elite Eight against Kentucky. They strung together three-straight 20-win seasons from 1983-84 to 1985-86, winning 20 games in 1983-84 and 22 games in 1984-85 and 1985-86. After winning a program record 29 games in 1998-99, Auburn won 24 games in 1999-2000. The Tigers' 56 wins the last two seasons are a new school record, surpassing the old mark of 53 wins in 1998-99 and 1999-2000. Auburn, Kentucky and Tennessee are the only three SEC teams that have won at least 26 games in each of the last two seasons. Auburn won 18 games two years ago and currently has won 74 games in the last three seasons, which is a program record for wins in a three-year stretch. The Tigers won 71 games from the 1998-99 season to the 2000-01 season.

# 2017-18: 26 overall wins 2018-19: 30 overall wins

1998-99: 29 overall wins 1999-2000: 24 overall wins

1983-84: 20 overall wins 1984-85: 22 overall wins 1985-86: 22 overall wins

 Wost Wins in a Two-Year Period

 Seasons
 Wins

 2017-18 & 2018-19
 56

 1998-99 & 1999-2000
 53

Most Wins in a Three-Year Period		
Wins		
74		
71		
69		
64		
62		
61		

# Most Wins in Program History

Year	Record	Year	Record
2018-19	30-10	1999-2000	24-10
1998-99	29-4	2002-03	22-12
2017-18	26-8	1985-86	22-11
2008-09	24-12	1984-85	22-12

Teams with 26+ Wins Last Two Seasons				
Team	2017-18	2018-19	Total	
Virginia	31	35	66	
Gonzaga	32	33	65	
Michigan	33	30	63	
Michigan State	30	32	62	
Villanova	36	26	62	
Duke	29	32	61	
Houston	27	33	60	
Buffalo	27	32	59	
Cincinnati	31	28	59	
Nevada	29	29	58	
New Mexico Stat	e 28	30	58	
Texas Tech	27	31	58	
Kansas	31	26	57	
Tennessee	26	31	57	
Auburn	26	30	56	
Kentucky	26	30	56	
Purdue	30	26	56	
UNC Greensbord	o 27	29	56	
Murray State	26	28	54	
North Carolina	26	29	54	
Vermont	27	27	54	
Montana	26	26	52	

### TOP OF THE PACK

» Auburn has fared well the past three seasons in the non-conference slate. The Tigers lead the SEC in both wins and winning percentage in non-league regular-season games over the last two-plus seasons. Auburn is the only SEC team that has won at least 11 regular-season non-conference games in each of the last three seasons.

# **KENPOM.COM CORNER**

Adjus	ted Efficiency N	1argin			
Value	SEC	NCAA			
	ed Offensive Eff				
Value	SEC	NCAA			
Adjusted Defensive Efficiency Points allowed per 100 possessions Value SEC NCAA					

The streak is the longest in school history. The Tigers' 34 non-conference regular-season wins over that span tie a school record for the most nonconference wins over a 3-year span, which was previously set from 1998-2000.

Team	<b>'16-17</b>	<b>'17-18</b>	<b>′18-19</b>	Total	Pct.
Auburn	11-2	12-1	11-2	34-5	.872
Miss. State	9-3	12-1	12-1	33-5	.868
Kentucky	10-3	11-2	11-2	32-7	.821
Arkansas	11-2	11-2	9-4	31-8	.795
Tennessee	8-5	10-2	12-1	30-8	.789
LSU	8-4	9-3	10-3	27-10	.730
Georgia	9-4	9-3	9-4	27-11	.711
Texas A&M	8-4	11-2	7-5	26-11	.703
Florida	10-3	9-4	8-5	27-12	.692
Ole Miss	9-4	7-6	10-3	26-13	.667
Alabama	7-5	9-4	9-4	25-13	.658
Missouri	5-7	10-3	9-3	24-13	.649
S. Carolina	10-3	9-4	5-8	24-15	.615
Vanderbilt	7-6	6-7	9-4	22-17	.564
locofac	maathr	ough 10	2 10	ularaaa	2001

(as of games through 18-19 regular season)

» The Tigers have earned wins vs. notable opponents in Arizona, Dayton (twice), Middle Tennessee, Murray State (twice), Oklahoma, TCU, Texas Tech, UConn (twice), Washington and Xavier (twice).

# CLASS OF THE SEC: MOST GRADUATES SINCE 2014

When it comes to graduating players, nobody in the SEC has done it better than head coach Bruce Pearl and Auburn. Since 2014, the Tigers have had 23 student-athletes walk across the graduation stage and earn their degrees, which is the highest number in the SEC. Current senior Anfernee McLemore already has his degree in hand as he pursues a master's during the 2019-20 season.



### **AUBURN ARENA SELLOUTS**

Auburn posted six sellouts last year to bring its total to 28 in Auburn Arena history. Of the 28 sellouts, 23 have come in the five seasons under head coach Bruce Pearl. Twelve of the last 17 SEC games at Auburn Arena have been sold out. The average attendance of 8,156 last year marked the third time in the last 17 years, all in the last four years, the Tigers have had an average attendance of over 8,000.

# **100 SEC WINS ... AND COUNTING**

With a win at Vanderbilt on Feb. 16. Auburn head coach Bruce Pearl picked up his 100th SEC win. Pearl became the 23rd coach in conference history to amass 100 victories and just the fifth to accomplish the feat while coaching two schools.

The other coaches to have 100 SEC wins while leading two programs include C.M. Newton (195, Alabama and Vanderbilt), Tubby Smith (139, Georgia and Kentucky), Don DeVoe (110, Tennessee and Florida) and John Mauer (103, Tennessee and Florida).

Coach Pearl is one of just two active coach-» es to tally 100 conference wins in the league, joining Kentucky head coach John Calipari.

### PEARL WINS HIS 100TH GAME AT AUBURN

Auburn's win over Kentucky in the Elite Eight was Bruce Pearl's 100th win in his 171st game as Auburn's head coach. Pearl is the first head coach in Auburn history to win 100 games in his first five seasons. This includes a 5-3 mark in the NCAA Tournament as Pearl matches Cliff Ellis (5-3) for the second-most NCAA Tournament wins by a head coach in Auburn history. Pearl and Ellis only trail Sonny Smith, who led the Tigers to a 7-5 record in five straight NCAA Tournament appearances from 1984-88.

### LET IT FLY

Auburn led the country with 454 made 3-pointers last season, which was 60 more 3-pointers than any other team. The total is second-most in DI history, only trailing Villanova's 464 triples in 2017-18. For the season, the Tigers scored 42.7 percent of their points from long

### **GAMEDAY EXPERIENCE: AUBURN ARENA**

Built at a cost of \$86 million, Auburn Arena seats 9,121 fans for basketball games. Auburn Arena replaced the old Beard-Eaves Memorial Coliseum as the home of Tiger basketball for the 2010-11 season. The furthest seat in Auburn Arena is just 43 feet away from the court. Two-thirds of the seats are less than 27 feet in elevation from courtside offering a home environment that is unrivaled.



range. Auburn led the SEC and was third nationally with 11.4 made 3s per game, which set a new SEC record, breaking the old mark of 10.04 triples by Kentucky in 1990, and was second in the league with a 37.7 3-point field-goal percentage, which is tied for fourth in program history. Auburn broke the program record for 3-pointers in a season at Alabama on March 5, topping the old mark of 324 triples from last season. The Tigers' set a new single-season SEC record for 3-pointers against South Carolina in the quarterfinals of the SEC Tournament. Auburn is the only school that has multiple seasons ranked in the top eight in SEC history in terms of 3-point field goals made. The Tigers led the league with 11.5 3-pointers (207-of-525) and was second with a 39.4 percent 3-point field-goal percentage in SEC play. Auburn made 53 3s in four games during its run to the SEC Tournament title and led the NCAA Tournament field with 58 3-pointers during the tournament.

The Tigers made double-digit 3-pointers in 26 of 40 games last season, including 16 of 23 games against SEC opponents. Prior to topping 300 3-pointers in each of the last two years, Auburn had not previously done so in program history. The Tigers have made double-digit 3s in 71 of 172 games (41.3 percent) under head coach Bruce Pearl. Prior to Pearl's arrival, the Tigers had just 124 games with at least 10 3s in 855 games since the creation of the 3-point shot in college basketball for the 1986-87 season (14.5 percent).

# Most 3-Pointers Made in Auburn History

Rank	Year	3FGM	3PG (
1.	2018-19	454	11.4
2.	2017-18	324	9.5
3.	2016-17	289	9.0
4.	1995-96	287	9.0
5.	2008-09	278	7.7

# Most 3-Pointers Made in SEC History

Rank	Team (Year)	3FGM
1.	Auburn (2019)	454
2.	Arkansas (1995)	361
3.	Florida (2012)	357
4.	Vanderbilt (2017)	346
5.	Kentucky (1993)	340

# AWARD CASE

### Austin Wiley

Preseason All-SEC Second Team (Coaches)

6. 7.	Mississippi State (2010) Tennessee (2007) Auburg (2018)	329 327
8.	Auburn (2018)	324

# Most 3-Pointers Made in NCAA History

Rank		3FGM
1.	Villanova (2018)	464
2.	Auburn (2019)	454
3.	VMI (2007)	442
4.	VMI (2009)	438
5.	North Florida (2016)	411
6.	Akron (2016)	409
7.	Duke (2001)	407
8.	Central Michigan (2017)	) 399

# All-Time Games with 15+ 3-pointers

3s	Opponent	Date
21	Coastal Carolina	Dec. 15, 2016
18	South Alabama	Nov. 6, 2018
18	Temple	Nov. 19, 2004
17	North Carolina	March 29, 2019
17	Arkansas	Feb. 20, 2019
17	Vanderbilt	Feb. 3, 2018
17	Northwestern State	Nov. 27, 2015
16	LSU	Feb. 9, 2019
16	Missouri	Jan. 30, 2019
15	Tennessee	March 17, 2019
15	Saint Peter's	Nov. 28, 2018
15	Alabama	Feb. 4, 2017
15	Arkansas	Feb. 17, 2016
15	Nicholls State	Nov. 24, 2004
15	Arkansas	Jan. 6, 1996
15	West Florida	Dec. 12, 1994

### **RETURN TO SENDER**

3s

Auburn finished 22nd nationally averaging 4.8 blocked shots per game in 2018-19. The Tigers blocked 190 shots last season, setting a new program record for blocked shots in a season against Kentucky in the Elite Eight, breaking the old mark of 180 blocks in 2017-18. The Tigers have had four of its program's top-11 single-season block totals during Bruce Pearl's five seasons on the Plains, including three of the top four in the last three seasons.

# AUBURN MEN'S BASKETBALL

### All-Time Blocks Leaders

	All-Time Block	s Leaders	
1.	Kyle Davis	2000-04	360
2.	Mamadou N'diaye	1996-2000	241
3.	Horace Spencer	2015-19	170
4.	Korvotney Barber	2005-09	155
5.	Anfernee McLemore	2016-P	153
6.	Charles Barkley	1981-84	145
7.	Chris Morris	1984-88	141
8.	Pat Burke	1993-97	133
9.	Asauhn Dixon-Tatum	2012-14	108
10.	Kenny Gabriel	2009-12	105

# Highest Block Totals in Auburn History

Rank	Year	Blocks	BPG
1.	2018-19	190	4.8
2.	2017-18	180	5.3
3.	2002-03	178	5.2
4.	2016-17	162	5.1
5.	2000-01	155	4.8
6.	2001-02	152	5.4
	1997-98	152	5.1
8.	2011-12	149	4.8
9.	2013-14	134	4.5
	2003-04	134	4.8

### STEALING THE SHOW

» Auburn averaged 9.2 steals per game last year, which led all power conference teams and was fourth nationally. The Tigers recorded at least 10 steals in a game 18 times last season (17-1 record), including eight of the last 17. This includes 20 steals in their last non-conference game against North Florida on Dec. 29, which is one off the school record of 21 steals against Louisiana-Monroe on Dec. 6, 2008. Auburn registered 14 steals in its last two games in the SEC Tournament and finished the season with a new program record 369 steals after averaging 7.8 steals in five NCAA Tournament games.

### Most Steals in Auburn History Rank Year Steals SPG 2018-19 369 9.2 1 2. 1998-99 327 9.9 2008-09 9.1 327 2006-07 4 270 84 5 2002-03 269 79 8.3 2000-01 265 6. 7. 2007-08 259 8.6 1989-90 8 258 8.3

### **RPI IMPROVEMENT**

» In the four seasons before 2014-15, the Tigers held an average final RPI of 202. Since that point, Auburn has averaged a final RPI of 80.8. Here are the final RPI/NET rankings in the last eight seasons.

2010-11	253	
2011-12	145	
2012-13	250	
2013-14	160	
2014-15	132	(Under Coach Pearl)
2015-16	160	(Under Coach Pearl)
2016-17	82	(Under Coach Pearl)
2017-18	16	(Under Coach Pearl)
2018-19	14	(Under Coach Pearl)

### PRESEASON 2019-20 SEC POLL

» Heading into the 2019-20 season, Auburn was picked to finish fourth in the preseason Southeastern Conference poll. The predicted fourth-place finish is the third-highest projection for the Tigers in the annual poll since 2000. Auburn was chosen to finish third in the 2003-04 and 2018-19 polls.

- 1. Kentucky
- 2. Florida
  - LSU

3.

- 4. Auburn
- 5. Tennessee
- 6. Alabama
- 7. Mississippi State
- 8. Ole Miss
- 9. Georgia
- South Carolina
   Arkansas
- 12 Texas A&M
- 13. Missouri
- 14. Vanderbilt

### AUBURN MEN'S BASKETBALL TEAM DAY

» Following the Tigers' run to the Final Four, April 24, 2019 was declared "Auburn University Men's Basketball Team Day" in a proclamation by Alabama Governor Kay Ivey.

» Governor lvey: "This team said, 'Why not us?' And for the first time in the history of Auburn men's basketball, this team went to the Final Four. And on the court and off the court, these team members brought dignity and determination to everything they did. They did it with class."

# **ROSTER NUGGETS**

» Auburn boasts a unique roster heading into the 2019-20 season. The Tigers have seven seniors, zero juniors, five sophomores and eight freshmen.

» Auburn's eight newcomers is tied with Florida for second-most in the SEC behind Georgia's 10. It is the second-most newcomers Bruce Pearl has had at Auburn, trailing only 10 in 2016-17.

» Auburn has 10 players who are 6-foot-6 or taller, which is the most Coach Pearl has had at Auburn and tied for the most he's ever had (10 in 2010-11 at Tennessee).

» Auburn is one just two programs to have two sets of father-son combinations on its roster: Head coach Bruce Pearl and assistant coach Steven Pearl, as well as assistant coach Wes Flanigan and freshman Allen Flanigan. Utah's combinations include head coach Larry Krystkowiak and freshman Luc Krystkowiak, as well as director of operations Chris Jones and freshman Rylan Jones.

# STAT RANKINGS (2018-19)

	Value	SEC	NCAA
Winning Pct.	750 _	4th	31st
Scoring Offense	79.7 _	3rd	34th
Scoring Defense	68.8 _	4th	104th
Scoring Margin	_ +11.0 _	3rd	23rd
Field Goal Pct.	450 _	6th	141st
Field Goal Pct. Def.	437 _	12th	172nd
3-pt. FG Per Game	11.4 _	1st	3rd
3-pt. FG Pct	377	2nd	36th
3-pt. FG Pct. Def	345 _	10th	196th
Free Throw Pct.	711 _	7th	162nd
Free Throw Made_	540 _	4th	40th
Free Throws Att	760 _	4th	41st
Rebounds	34.2 _	11th	234th
Rebound Margin	1.1 _	12th	231st
Off. Rebounds	11.4	3rd	67th
Def. Rebounds	22.6	14th	334th
Assists	14.3 _	4th	100th
Assist/Turnover	1.23 _	2nd	67th
Turnover Margin	+5.5 _	1st	3rd
Turnovers Forced	17.1	1st	7th
Blocks	4.8	6th	22nd
Steals		1st	

### INDIVIDUAL Assist-to-Turnover Ratio

Assist-to-Turnover R Jared Harper	<b>atio</b> 2.46 _	5th	46th
Assists Per Game Jared Harper	_5.8 _	3rd	27th
Blocks Per Game Chuma Okeke Anfernee McLemore	_ 1.2 _	16th	162nd
Anternee McLemore	1.1 _	1/th	203rd
Free Throw Percenta Jared Harper	<b>ge</b> .828 _	4th	95th
Offensive Rebounds	Por G	amo	
Chuma Okeke	2.8	3rd	71st
Points Per Game			
Bryce Brown Jared Harper	15.9	6th	_206th
Jared Harper	_15.3 _	7th	250th
Steels Der Como			
Steals Per Game Chuma Okeke	1.82	3rd	67th
	_1.02 _		0/th
Three-Pointers Per G	ame		
Bryce Brown	3.5	1st	11th
Bryce Brown Jared Harper	_2.5	4th	136th
Three-Point Field-G	oal Pe	rcentage	
Bryce Brown	408_	2nd	45th
Jared Harper	.38/_	4th	//th
Total Three-Point FG	Mad	•	
Bryce Brown	1/11	e 1st	2nd
Bryce Brown Jared Harper	- 111 - 98 -	3rd	48th
Total Assists			
Jared Harper	_ 231 _	1st	9th
Total Blocks		1011	10 ( 11
	-40-	I3th	126th
Chuma Okeke Anfernee McLemore Austin Wiley Horace Spencer	- 43 37	15th 10+b	173rd
Horace Spencer		17th	208th
		2011	
Total Steals			
Chuma Okeke	_ 69	2nd	28th
Chuma Okeke Samir Doughty	_54	8th	105th
Jared Harper	_45_	13th 14th	214th
Bryce Brown	_44_	14th	231st

# WINS/LOSSES (2018-19)

Category	Wins	Losses
Scoring Offense	83.0	69.9
Scoring Defense	65.7	77.8
Scoring Margin	+17.2	-7.9
Field Goal Pct.	.463	.407
Field Goal Pct. Def.	.425	.470
3-pt. FG Per Game	11.8	9.9
3-pt. FG Pct.	.388	.344
3-pt. FG Pct. Def.	.332	.382
Free Throw Pct.	.709	.714
Free Throws Made	14.0	12.0
Opp. Free Throws Made	12.7	16.5
Rebounds	34.6	33.0
Rebound Margin	+0.1	-4.9
Off. Rebounds	11.9	10.9
Def. Rebounds	22.7	22.1
Assists	15.3	11.3
Assist/Turnover	1.4	0.8
Turnover Margin	+7.5	-0.6
Turnovers Forced	18.4	13.3
Steals	10.1	6.6
Blocks	5.2	3.4

# **CURRENT STREAKS**

Overall	Lost 1
vs. Unranked	Won 9
vs. Ranked	
Home	Won 3
vs. SEC	Won 3
vs. Non-SEC	Won 21
vs. Ranked	
vs. Unranked	
Road	Won 2
vs. SEC	Won 2
vs. Non-SEC	Lost 1
vs. Ranked	
vs. Unranked	
Neutral	Lost 1
vs. Ranked	
vs. Unranked	Won 7

# **CONSECUTIVE GAMES WITH A 3-POINTER**

Jamal Johnson	2*
Samir Doughty	1
Anfernee McLemore	1

### **CONSECUTIVE GAMES WITH 10+ POINTS** Jamal Johnson \_\_\_\_\_ 2\*

Samir Doughty \_

\* at Memphis

# **AUBURN IN THE RANKINGS**

Date	AP	Coaches	NET
Preseason	24	23	-

# **AP POLL**

Rank	School	18-19 Record	Points
1	Michigan State (6	0) 32-7	1,619
2	* Kentucky (2)	30-7	1,497
3	Kansas (3)	26-10	1,457
4	Duke	32-6	1,399
5	Louisville	20-14	1,386
6	* Florida	20-16	1,313
7	Maryland	23-11	1,134
8	Gonzaga	33-4	1,096
9	North Čarolina	29-7	1,060
10	Villanova	26-10	1,048
11	Virginia	35-3	1,007
12	Seton Hall	20-14	863
13	Texas Tech	31-7	837
14	Memphis	22-14	773
15	Oregon	25-13	742
16	Baylor	20-14	523
17	Utah State	28-7	491
18	Ohio State	20-15	407
19	Xavier	19-16	356
20	Saint Mary's	22-12	330
21	Arizona	17-15	265
22	* LSU	28-7	234
23	Purdue	26-10	230
24	Auburn	30-10	210
25	VCU	25-8	193

Others receiving votes: Washington 164, Colorado 152, \*Tennessee 78, Marquette 68, Florida State 36, \*Davidson 34, Harvard 24, Illinois 14, \*Missouri 13, \*Mississippi State 12, Houston 11, Georgetown 11, Cincinnati 8, Notre Dame 7, Creighton 4, Syracuse 3, \*NC State 3, Vermont 2, \*Alabama 2, USC 2, Liberty 2, Michigan 2, Dayton 1, \*Colgate 1, Providence 1

\* - Auburn opponent

# USA TODAY COACHES POLL

Rank		18-19 Record	Points
1	Michigan State (3		792
2	Kentucky	30-7	734
3	Kansas (1)	26-10	687
4	Duke (1)	32-6	683
5	Louisville	20-14	670
6	Florida	20-16	619
7	Gonzaga	33-4	544
8	Maryland	23-11	536
9	Virginia	35-3	532
10	Villanova	26-10	531
11	North Carolina	29-7	503
12	Texas Tech	31-7	417
13	Seton Hall	20-14	403
14	Oregon	25-13	344
15	Memphis	22-14	331
16	Ohio State	20-15	280
17	Arizona	17-15	229
18	Baylor	20-14	228
19	Utah State	28-7	218
20	Saint Mary's	22-12	163
21	Xavier	19-16	149
22	Purdue	26-10	123
23	Auburn	30-10	105
24	LSU	28-7	86
25	Tennessee	20-7	78
25	1011103300		70

Others receiving votes: VCU 76, Marguette 62, Washington 59, Florida State 47, Michigan 28, Colorado 28, Houston 17, Creighton 13, \*Davidson 11, USC 9, Providence 8, \*Mississippi State 7, \*Wisconsin 6, UCLA 6, Texas 6, Syracuse 6, Georgetown 6, Liberty 5, Dayton 5, Harvard 4, Oklahoma 3, Illinois 2, \*NC State 1.

# AUBURN'S RECORD (2018-19)

Overall	30-10
Home	15-2
Away	5-6
Neutral Conference	10-2
Home	7-2
Away	
Non-Conference	19-3
Home	8-0
Away	1-1
Neutral Overtime	2 0
Ranked opponents	
Unranked opponents	24-4
Wearing white uniforms	16-2
Wearing navy uniforms	11-4
Wearing orange uniforms	3-4
Leading at half	25-3
Trailing at half Tied at half	4-7 1-0
Leading with 5:00 remaining in second half	
Trailing with 5:00 remaining in second half	0-10
Tied with 5:00 remaining in second half	1-0
Has more rebounds than opponent	17-2
Has fewer rebounds than opponent	0.0
Same rebounds as opponent	0-2 1-5
Commits more turnovers than opponent Causes more turnovers than opponent	1-5
Same turnovers as opponent	27=3
Has more FT attempts than opponent	15-3
Has fewer FT attempts than opponent	14-7
Same FT attempts as opponent	1-0
Shoots 40% or better from field	
Shoots less than 40% from field Opponent shoots 40% or better from field	2-5 20-8
Opponent shoots less than 40% from field	20-8 10-2
Shoots better than opponent	19-2
Opponent shoots better	10-8
Same FG percentage	1-0
Bench outscores opponent's bench	19-5
Opponent's bench outscores Auburn bench	
Same points off the bench Auburn scores 100 or more	· · · · · · · · · · · · · · · · · · ·
Auburn scores between 90-99	( )
Auburn scores between 80-89	
Auburn scores between 70-79	8-4
Auburn scores between 60-69	4-2
Auburn scores less than 60	0-2
Opponent scores 100 or more	
Opponent scores between 90-99 Opponent scores between 80-89	
Opponent scores between 70-79	
Opponent scores between 60-69	8-2
Opponent scores less than 60	8-0
On Sunday	2-0
On Monday	1-0
On Tuesday	4-2 7-3
On Wednesday On Thursday	
On Friday	2 0
On Saturday	
In November	6-1
In December	5-1
In January	3-4
In February	5-3 11-0
In March In April	0-1
Five-plus players score in double-figures	
Four players score in double figures	8-4
Three players score in double figures	9-4
Two players score in double figures	6-2
One player scores in double figures	0-0

# MISCELLANEOUS STATISTICS (2018-19)

Largest margin of victory Smallest margin of victory Largest margin of defeat	51, vs. Mississippi College (11/14/18) 1, vs. New Mexico State (3/21/19) 27, at Kentucky (2/23/19)
Smallest margin of defeat	1, vs. Virginia (4/6/19)
Biggest rebound margin	_+31, vs. Mississippi College (11/14/18)
Biggest rebound deficit	20, vs. Mississippi State (3/2/19)
Average margin of victory/defeat	+17.2/-7.9
Largest halftime lead	28, vs. Saint Peter's (11/28/18)
Largest halftime lead blown	3 (2x), last vs. Virginia (4/6/19)
Largest halftime deficit	14, at Kentucky (2/23/19)
Largest halftime deficit overcome to	win11, at Alabama (3/5/19)
Largest overall lead	55, vs. Saint Peter's (2H) (11/28/18)
Largest overall lead blown	16, at LSU (1H) (2/9/19)
Largest overall deficit	33, at Kentucky (2H) (2/23/19)
Largest deficit overcome to win	13, at Alabama (2H) (3/5/19)

# TEAM EXTREMES (2018-19)

Most points scored	103, vs. Mississippi College (11/14/18)
Fewest points scored	
Most rebounds	
	17, vs. Florida (3/16/19)
Most assists	25, vs. Saint Peter's (11/28/18)
	7, vs. Ole Miss (2/13/19)
Most turnovers	25, at NC State (12/19/18)
Fewest turnovers	4 vs. Florida (3/16/19)
Most steals	20, vs. North Florida (12/29/18)
Fewest steals	2, at UAB (OT) (12/15/18)
Most blocks	12, vs. UNC Asheville (12/4/18)
	1, at Kentucky (2/23/19)
	545 (36-66), vs. North Carolina (3/29/19)
Worst shooting percentage	.327 (16-49), vs. Ole Miss (2/13/19)
Best 3-pt. percentage	.591 (13-22), vs. Alabama (2/2/19)
	182 (4-22), at UAB (OT) (12/15/18)
Best FT percentage	913 (21-23), at Mississippi State (1/26/19)
Worst FT percentage	400 (2-5), vs. Florida (3/16/19)
	52, vs. South Alabama (11/6/18)
Fewest points (1st half)	23, at Alabama (3/5/19)
Most points (2nd half)	58, vs. Missouri (1/30/19)
	22, at Kentucky (2/23/19)
	17, vs. Kentucky (OT) (3/31/19)
Fewest points (OT)	11, vs. Xavier (OT) (11/19/18)

# STARTING LINEUPS (2018-19)

# Record when starting lineup is:

Brown, Doughty, Harper, McLemore, Okeke	15-7
Brown, Doughty, Harper, Okeke, Wiley	4-1
Brown, Dunbar, Harper, McLemore, Okeke	9-1
Brown, Dunbar, Harper, McLemore, Purifoy	0-1
Brown, Dunbar, Harper, McLemore, Spencer	1-0
Brown, Dunbar, Harper, Okeke, Spencer	1-0

# Record when starts:

Bryce Brown	30-10
Samir Doughty	19-8
Malik Dunbar	11-2
Jared Harper	30-10
Anfernee McLemore	25-9
Chuma Okeke	29-9
Danjel Purifoy	0-1
Horace Spencer	2-0
Austin Wiley	4-1

i.

# AUBURN INDIVIDUAL GAME HIGHS (2018-19)

Points	34, Bryce Brown vs. Dayton (12/8/18)
	31, Jared Harper at UAB (OT) (12/15/18)
	28, Bryce Brown vs. Kentucky (1/19/19)
Field Goals Made	
	9, Bryce Brown vs. Xavier (OT) (11/19/18)
	9, Chuma Okeke vs. Tennessee (3/9/19)
	9, Bryce Brown vs. Kansas (3/23/19)
Field Goal Att.	24, Bryce Brown at Ole Miss (1/9/19)
	19, Jared Harper vs. Duke (11/20/18)
	19, Jared Harper at UAB (OT) (12/15/18)
FG Pct.	1.000 (4-4), Malik Dunbar at Ole Miss (1/9/19)
	1.000 (3-3), Horace Spencer at South Carolina (1/22/19)
3-Point FG Made	2
	7, Bryce Brown vs. Kansas (3/23/19)
	6, Jared Harper vs. South Alabama (11/6/18)
	6, Jared Harper vs. Duke (11/20/18)
	6, Bryce Brown vs. Dayton (12/8/18)
	6, Bryce Brown vs. Kentucky (1/19/19)
3-Point FG Att.	19, Bryce Brown at Ole Miss (1/9/19)
	14, Bryce Brown vs. South Carolina (3/15/19)
3-Pt FG Pct.	1.000 (3-3), Chuma Okeke vs. Washington (11/9/18)
Free Throws Mac	le15, Jared Harper at UAB (OT) (12/15/18)
Free Throw Att	16, Jared Harper at UAB (OT) (12/15/18)
FT Pct.	1.000 (11-11), Jared Harper vs. Kentucky (3/31/19)
	1.000 (7-7), Jared Harper vs. Ole Miss (2/13/19)
Rebounds	17, Horace Spencer vs. Mississippi College (11/14/18)
	13, Jared Harper vs. South Alabama (11/6/18)
	5, Malik Dunbar vs. UNC Asheville (12/4/18)
	5, Chuma Okeke vs. Murray State (12/22/18)
	5, Chuma Okeke vs. North Florida (12/29/18)
Blocked Shots	5, Austin Wiley vs. UNC Asheville (12/4/18)
	5, Austin Wiley vs. Dayton (12/8/18)
Turnovers	6, Jared Harper at Mississippi State (1/26/19)
	6, Jared Harper vs. Ole Miss (2/13/19)
Fouls	5 (13x), last Horace Spencer vs. Kentucky (3/31/19)
	43, Bryce Brown vs. Xavier (OT) (11/19/18)
	43, Jared Harper vs. Xavier (OT) (11/19/18)
	41, Jared Harper at UAB (OT) (12/15/18)

# OPPONENT INDIVIDUAL GAME HIGHS (2018-19)

Points	32, Chris Silva at South Carolina (1/22/19) 28, PJ Washington vs. Kentucky (3/31/19)
	27, Terence Davis at Ole Miss (1/9/19)
27, Q0	uinndary Weatherspoon at Mississippi State (1/26/19)
Field Cools Mode	27, Chris Silva vs. South Carolina (3/15/19)
	11, Chris Silva at South Carolina (1/22/19)
	21, Aaron Nesmith at Vanderbilt (2/16/19)
	917 (11-12), Chris Silva at South Carolina (1/22/19)
	6, Tyson Carter vs. Mississippi State (3/2/19)
	14 (2x), last Tyson Carter vs. Mississippi State (3/2/19)
	_1.000 (2-2), Jaylen Nowell vs. Washington (11/9/18)
1.00	00 (2-2), Ezekiel Balogun vs. North Florida (12/29/18)
	1.000 (2-2), Jalen Hudson vs. Florida (3/16/19)
Free Throws Made_ 1	I, Quinndary Weatherspoon at Mississippi State (1/26/19)
	12, Dominik Olejniczak at Ole Miss (1/9/19)
FT Pct 1.000 (11-11)	), Quinndary Weatherspoon at Mississippi State (1/26/19)
Rebounds	17, Keldon Johnson at Kentucky (2/23/19)
Assists	10 (2x), last Tremont Waters at LSU (2/9/19)
	5, Tremont Waters at LSU (2/9/19)
	7, Marques Bolden vs. Duke (11/20/18)
Turnovers	9, DeVon Baker vs. UNC Asheville (12/4/18)
	8, Brian Coffey II vs. North Florida (12/29/18)
	9 Varian Dinagan ya Misagarri (2 (14 (10)
	5 (10x), last Devon Dotson vs. Kansas (3/23/19)
	44, Reid Travis vs. Kentucky (OT) (3/31/19)
	43, Quentin Goodin vs. Xavier (OT) (11/19/18)
	42, Jalen Perry at UAB (OT) (12/15/18)

# THE LAST TIME - TEAM

Defeated a ranked team at home	vs. #5 Tennessee (3/9/19)
Defeated a ranked team on the road	at #23 Tennessee (1/2/18)
Defeated a ranked team at a neutral site	
Defeated a top-10 team at home	vs. #5 Tennessee (3/9/19)
Defeated a top-10 team on the road	at #8 Arkansas (1/23/93)
Defeated a top-10 team at a neutral site	vs. #7 Kentucky (3/31/19)
Won in overtimevs. Kentucky	(NCAAT), 77-71 (OT) (3/31/19)
Lost in overtimevs. Missou	ri (SECT), 86-83 (OT) (3/8/17)
Won in double overtime vs. 2	Xavier, 89-88 (20T) (12/20/14)
Lost in double overtimeat A	rkansas, 88-80 (20T) (1/16/13)
Lost in double overtimeat A Played back-to-back overtime games_vs. Ole	Miss, W 69-68 (20T) (1/14/12)
, , , , , , , , , , , , , , , , , , , ,	at LSU, L 65-58 (OT) (1/17/12)
Played at least three overtimes vs.	Georgia (SECT) (4OT) (3/1/79)
Shot 70% for a half74.1% (20-27) vs. /	Arkansas-Pine Bluff (12/30/13)
Shot 70% for a half (SEC) 72.7%	(16-22) at Ole Miss $(2/22/03)$
Shot 60% for a game 61.8% (	42-68) vs Winthrop (11/24/17)
Shot 60% for a game61.8% ( Shot 60% for a game (SEC)61.1%	(33-54) at Arkansas (2/17/16)
Shot less than 30% for game25.8%	(17-66) vs Clemson (3/18/18)
Shot 100% from the FT line 100% (6-6)	$(1)^{-1}$ (1) (1) (1) (1) (1) (1) (1) (1) (1) (1)
Shot 60% from 3-point line 65.4%	
Shot less than 30% in half26.9% (7-2	(1) = 20, 13, 14, 14, 14, 14, 14, 14, 14, 14, 14, 14
Shot less than 20% in half 18.2% (6-	-33 vs. Clomson (1st) (2/23/17)
Shot less than 10% in a half 8	$29/(2-24)$ vs. $1 \le 1 $
Attempted 50 free throws	$_{2}$ $_{3}$ $_{2}$ $_{2}$ $_{2}$ $_{3}$
Attempted 40 free throws Attempted 30 free throws in half	$_{42}$ vs. Aldballia (1/21/1/)
Attempted 30 free throws in hair	30 vs. Georgia (2nd) (2/24/10)
Made 30 free throws	31 at Arkansas (2/27/10)
Made 30 free throws Made 30 free throws (SEC) Made at least 10 3-point field goals	31 at Arkansas (2/2//18)
Made at least IU 3-point field goals	1/ vs. North Carolina (3/29/19)
Failed to make 3-point field goal	vs. Kentucky (U-15) (1/19/13)
Had at least 50 rebounds	50 at lexas A&M (1/16/19)
Had less than 20 rebounds	1/ vs. Florida (3/16/19)
Had 25 assists	_25 vs. Saint Peter's (11/28/18)
Had at least 15 steals	20 vs. North Florida (12/29/18)
Had at least 10 blocks	_12 vs. UNC Asheville (12/4/18)
Had at least 15 blocks	_17 vs. Nicholls State (11/25/11)
Had at least 25 lead changes Scored 50 points in a half56 (2n	27 at Arkansas (1/16/13)
Scored 50 points in a half56 (2n	d) vs. North Carolina (3/29/19)
Scored 50 points in a half (SEC)	50 at Georgia (1st) (2/27/19)
Scored 60 points in a half6 Scored 60 points in a half (SEC) Scored 70 points in a half 72 vs. North	o1 vs. Winthrop (2nd) (11/24/17)
Scored 60 points in a half (SEC)	64 at Tennessee (2/15/06)
Scored 70 points in a half 72 vs. North	nwestern State (2nd) (11/27/15)
Scored 100 points 103 vs	. Mississippi College (11/14/18)
Scored 100 points 103 vs Scored 100 points (SEC)	102 vs. Alabama (2/13/99)
Scored under 20 points in 1st half	19 vs. Clemson (3/18/18)
Scored under 20 points in 2nd half	14 vs. Tulsa (11/24/14)
Scored under 10 points in a half	6 vs. LSU (1st) (1/8/11)
Scored under 10 points in a half Scored 35 or under points in a game	35 vs. Tulsa (11/24/14)
Scored under 50 points in game	45 at Tennessee (2/9/16)
Scored under 50 points in game Scored under 50 points in game (SEC)	45 at Tennessee (2/9/16)

i

# THE LAST TIME - INDIVIDUAL

Secred at least 20 points	Jared Harper (31) at UAB (OT) (12/15/18)
Scored at least 30 points	
Scored at least 40 points	Totley Douglas (30) vs. Nicholis Jake (11/24/04)
Scored at least 40 points	Wesley Person (44) vs. UAB (12/16/93) Bryce Brown (34) and Jared Harper (20) vs. Dayton (12/8/18) KT Harrell (24), Tahj Shamsid-Deen (21) & Cinmeon Bowers (20) vs. Louisiana (11/21/14)
Had two players with at least 20 points	Bryce brown (34) and Jared Harper (20) vs. Dayton (12/0/16)
Had three players with at least 20 points	Ki Harreli (24), tanj Shamsid-Deen (21) & Cinimeon Bowers (20) Vs. Louisiana (11/21/14)
Scored 20 points in a half	Bryce Brown (25, 2nd) vs. Kentucky (1/19/19)
Scored 20 points in 1st half	Bryce Brown (20) at Texas A&M (1/16/19)
Scored 20 points in 2nd half	Bryce Brown (25) vs. Kentucky (1/19/19)
Scored 25 points in a half	Bryce Brown (25, 2nd) vs. Kentucky (1/19/19) Bryce Brown (26) and Jared Harper (25) vs. Xavier (OT) (11/19/18)
Had two players with 25 points	Bryce Brown (26) and Jared Harper (25) vs. Xavier (OT) (11/19/18)
Had two players with 25 points (SEC)	Chris Denson (30) & KT Harrell (26) vs. Mississippi State (2/14/14)
	Kareem Canty (26) vs. Kentucky (1/16/16); (25) vs. Alabama (1/19/16)
A player had three straight 25-point SEC games _	Chris Denson (29) at LSU (2/8/14);
	(26) vs. Kentucky (2/12/14); (30) vs. Mississippi State (2/15/14)
A player had four straight 25-point SEC games	Chris Denson (25) at South Carolina (2/5/14); (29) at LSU (2/8/14);
	(26) vs. Kentucky (2/12/14); (30) vs. Mississippi State (2/15/14)
A player had five straight 25-point SEC games	(26) vs. Kentucky (2/12/14); (30) vs. Mississippi State (2/15/14) Keenan Carpenter (44) vs. LSU (1/8/89); (28) vs. Mississippi State (2/11/89);
	(33) at Elorida (2/15/89): (32) at Ole Miss (2/18/89): (29) vs. Kentucky (2/20/89)
Zero players scored in double figures	at Vanderbilt (1/7/12)
Only one player scored in double figures	Bryce Brown (18) at Tennessee (2/9/16)
Five players scored in double figures	Chuma Okeke (20), Malik Dunbar (13), Bryce Brown (12),
	Danjel Purifoy (12), Samir Doughty (10), J'Von McCormick (10) vs. North Carolina (3/29/19)
Five players scored in double figures (SEC)	Jared Harper (22), Bryce Brown (15),
	Anfernee McLemore (15) Samir Doughty (11) Malik Dunbar (11) vs. Georgia (1/12/19)
All five starters scored in double figures	Samir Doughty (20). Chuma Okeke (17).
	Austin Wiley (17) Jared Harper (12) Bryce Brown (11) vs Murray State (12/22/18)
Six players scored in double figures	
	Daniel Purifov (12) Samir Doughty (10) J Von McCormick (10) vs. North Carolina (3/29/19)
Six players scored in double figures (SEC)	Adstill Wiley (17), Jaled Halper (12), Bryce Brown (11) vs. Multay State (12/22/18) Chuma Okeke (20), Malik Dunbar (13), Bryce Brown (12), Danjel Purifoy (12), Samir Doughty (10), J'Von McCormick (10) vs. North Carolina (3/29/19) Desean Murray (16), Mustapha Heron (15), Bryce Brown (13),
	Anfernee McLemore (13), Jared Harper (12), Horace Spencer (12) vs. Ole Miss (1/9/18)
Had at least 15 rebounds	Horace Spencer (12) vs. Ole Hiss (177/10) Horace Spencer (17) vs. Mississippi College (11/14/18)
Had at least 15 rebounds (SEC)	Cinmeon Bowers (17) vs. Ole Miss (2/20/16)
Had at least 20 rebounds	Climited Dowers (17) vs. Ole Thiss (2/2010) Kolvin Ardistor (20) vs. Topposco (1/4/80)
	Kelvin Ardister (20) vs. Tennessee (1/4/89)
Had at least 20 rebounds	Rex Frederick (25) at Ole Miss (1/6/58) Kelvin Ardister (22 pts, 20 reb) vs. Tennessee (1/4/89) Anfernee McLemore (11) and Desean Murray (11) vs. Kentucky (2/14/18) Korvotney Barber (13), Quantez Robertson (10) and Lucas Hargrove (10) at Virginia (12/20/08)
Had at least 20 pts & 20 reb	Reivin Ardister (22 pts, 20 reb) vs. reinfessee (174/04)
Had two players with at least 10 rebounds	Anternee MicLemore (11) and Desean Murray (11) vs. Kentucky (2/14/18)
Had at least three players with 10 rebounds	Korvotney Barber (13), Quantez Robertson (10) and Lucas Hargrove (10) at Virginia (12/20/08)
Had a double-double	Chuma Okeke (20 pts, 11 reb) vs. North Carolina (3/29/19)
Had two straight double-doubles	Chuma Okeke (12 pts, 14 reb) at LSU (2/9/19); (23 pts, 11 reb) vs. Ole Miss (2/13/19)
Had three straight double-doubles	Cinmeon Bowers (12 pts, 15 reb) vs. Vanderbilt (2/13/16);
	(14 pts, 10 reb) at Arkansas (2/17/16); (11 pts, 18 reb) vs. Ole Miss (2/20/16)
	Cinmeon Bowers (19 pts, 19 reb) vs. Middle Tennessee (12/12/15); (13 pts, 12 reb) vs. Mercer (12/15/15);
	(12 pts, 11 reb) at Xavier (12/19/15); (12 pts, 12 reb) vs. New Mexico (12/22/15)
Had five straight double-doubles	Jeff Moore (26 pts, 11 reb) vs. Ole Miss (3/2/88); (20 pts, 11 reb) at LSU (3/5/88);
(22 pts	s, 11 reb) vs. Georgia (3/11/88); (13 pts, 13 reb) vs. Bradley (3/17/88); (22 pts, 11 reb) vs. Oklahoma (3/19/88)
Had two players with a double-double	Jared Harper (12 pts, 10 ast) and Austin Wiley (17 pts, 10 reb) vs. Murray State (12/22/18)
Had a double-double with points and assists	Jared Harper (12 pts, 10 ast) vs. Murry State (12/22/18)
Had a triple-double	Kenny Gabriel (24 pts, 13 reb, 10 blk) vs. Bethune-Cookman (1/2/12)
Had 10 assists	Jared Harper (11) vs. North Carolina (3/29/19)
Had two players with at least five blocks	Rob Chubb (5) and Willy Kouassi (5) vs. Nicholls State (11/25/11)
Had 10 blocks	Kenny Gabriel (10) vs. Bethune-Cookman (1/2/12)
Had five steals	Chuma Okeke (5) vs. North Florida (12/29/18)
Made 25 straight free throws	
Hit buzzer-beater shot to win a game	T.J. Dunans vs. Mercer (3-pt FG, 76-74) (12/18/16)
Played more than 40 minutes	Jared Harper (41) at UAB (OT) (12/15/18)

ľ

	TEAM GAME-BY-GAME												
<b>Opponent</b> #24 Auburn	PTS	FG-A	Pct.	3FG-A	Pct.	FT-A	Pct.	O-D-TOT	PF	A	то	BLK	STL
vs. Georgia Southern													
Auburn													
vs. Davidson													
Auburn													
at South Alabama													
Auburn													
vs. CSUN													
Auburn													
<u>vs. Colgate</u> Auburn													
vs. New Mexico													
Auburn													
vs. Richmond/Wisconsin													
Auburn													
vs. Furman													
Auburn													
vs. Saint Louis													
Auburn													
vs. NC State													
Auburn													
vs. Lehigh													
Auburn													
<u>vs. Lipscomb</u>													
Auburn													
at Mississippi State													
Auburn													
vs. Vanderbilt													
Auburn													
vs. Georgia													
Auburn													
at Alabama Auburn													
at Florida													
Auburn													
vs. South Carolina													
Auburn													
vs. Iowa State													
Auburn													
at Ole Miss													
Auburn													
vs. Kentucky													
Auburn													
at Arkansas													
Auburn													
vs. LSU													
Auburn													
vs. Alabama													
Auburn													
<u>at Missouri</u> Auburn													
Auburn at Georgia													
at Georgia Auburn													
vs. Tennessee													
Auburn													
vs. Ole Miss													
Auburn													
at Kentucky													
Auburn													
vs. Texas A&M													
Auburn													
at Tennessee													

Î

# **TEAM GAME-BY-GAME (SPECIALTY STATS)**

<b>Opponent</b> #24 Auburn	BENCH	PAINT	P.O.T.	2ND CH PTS	FTBRK	DUNKS	TIME LEADING	TIME TRAILING	TIME TIED
vs. Georgia Southern									
Auburn									
vs. Davidson									
Auburn									
at South Alabama									
Auburn									
vs. CSUN									
Auburn									
vs. Colgate									
Auburn									
vs. New Mexico									
Auburn									
vs. Richmond/Wisconsi	n								
Auburn									
vs. Furman									
Auburn									
vs. Saint Louis									
Auburn									
vs. NC State									
Auburn									
vs. Lehigh									
Auburn									
vs. Lipscomb									
Auburn									
at Mississippi State									
Auburn									
vs. Vanderbilt									
Auburn									
vs. Georgia									
Auburn									
at Alabama									
Auburn									
at Florida									
Auburn									
vs. South Carolina									
Auburn									
vs. Iowa State									
Auburn									
at Ole Miss									
Auburn									
vs. Kentucky									
Auburn									
at Arkansas									
Auburn									
vs. LSU									
Auburn									
vs. Alabama									
Auburn									
at Missouri									
Auburn									
at Georgia									
Auburn									
vs. Tennessee									
Auburn									
vs. Ole Miss									
Auburn									
at Kentucky									
Auburn									
vs. Texas A&M									
Auburn									
at Tennessee									



# TYRELL JONES 6-1 • 170 Fr. • G Chicago III

Chicago, III. (West Oaks Academy)



**HIGH SCHOOL AND PERSONAL:** Labeled as a four-star by Rivals, 247Sports and ESPN ... selected as a top-100 player by 247Sports (No. 88) and ESPN (No. 92) ... also named to the Rivals 150 ... chosen as the No. 8 player in Florida by ESPN ... played at West Oaks Academy (Fla.) ... was a First Team All-State choice ... averaged 19.8 points and five assists per game as a senior ... averaged 17.2 points, 3.0 assists, 3.0 rebounds and 2.2 steals per game as a junior ... hit a school record 12 3-pointers to highlight a 40-point performance during the 2017-18 season ... played for Showtime Ballers in the adidas Uprising circuit ... son of Tashika Bryant and James Harris ... has three siblings: Andre Thomas, Michael Bryant and Devon Edwards ... goes by the nickname "Turbo" ... enrolled in the Harbert College of Business.

	CAREER HIGHS	
Points		-
Rebounds		-
Field Goals		-
Field Goals Att.		-
3-Pt. Field Goals		-
3-Pt. Field Goals Att		-
Free Throws		-
Free Throws Att		-
Assists		-
Steals		-
Blocks		-
Minutes		-

### 2019-20 JONES GAME-BY-GAME

Opp. Start	Min. FG-A 3	FG-A FT-A	O-D-T	PF A	to bi	K STL PTS
GSU						
Davidson						
S. Alabama						
CSUN						
Colgate						
New Mexico						
Rich/Wisc						
Furman						
Saint Louis						
NC State						
Lehigh						
Lipscomb						
Miss. St.						
Vanderbilt						
Georgia						
Alabama						
Florida						
S. Carolina						
Iowa State						
Ole Miss						
Kentucky						
Arkansas						
LSU						
Alabama						
Missouri						
Georgia						
Tennessee						
Ole Miss						
Kentucky						
Texas A&M						
Tennessee						

# JONES' MISCELLANEOUS STATS2019-20CareerGames with 10+ Pts-Games with 20+ Pts-Games 5+ 3s-Games with 5+ Reb-Games with 5+ Ast-Games with 5+ Ast-Games with 5+ Blk-Games with 5+ Stl-

Double-Doubles

# JONES' CAREER STATISTICS

Year	GP-GS	Min-Avg	FG-FGA	Pct	3FG-A	Pct	FT-FTA	Pct Of	ff-Def-TotAvg	PF-FO	Ast	TO	Blk	Stl	Pts	Avg
2019-2	0 -	-	-	-	-	-	-	-	-	-	-	-	-	-	-	_
TOTAL	-	-	-	-	-	-	-	-	-	-	-	-	-	-	-	-



6-4 • 195 R-So. • G Birmingham, Ala. (Memphis)



**2018-19:** Took a redshirt and has three seasons of eligibility remaining after transferring from Memphis.

**BEFORE AUBURN:** Averaged 6.9 points and 3.3 rebounds in 34 games for the Memphis Tigers ... started 27 contests ... buried 47 3-pointers, good for second on the team ... drained 70 percent of his attempts from the charity stripe ... racked up 22 steals and 16 blocks ... reached double figures 11 times, including his first career game against Alabama ... team was 9-2 when he scored 10-plus points ... tabbed American Athletic Conference Freshman of the Week (Dec. 11) earned American Athletic Conference All-Academic Team honors ... made first career start vs. Bryant (Dec. 9) where he scored 18 points on six makes from downtown to go along with four rebounds and three assists in 33 minutes ... matched his season-high of 18 points in road tilts at USF (Jan. 31) and UConn (Feb. 25) during American Athletic Conference play ... nailed the game-winning 3-point play to take down Samford (Dec. 5) as time expired.

HIGH SCHOOL AND PERSONAL: Tabbed as the No. 8 combo guard in the country by 247Sports ... ranked No. 111 by Rivals and No. 151 by 247Sports ... named First Team All-State by the Alabama Sports Writers Association ... averaged 24.8 points, 7.1 rebounds, and 2.7 assists per game during senior season ... as a junior, averaged 18.1 points. 7.1 rebounds and 4.3 assists per contest ... tabbed Second Team All-State following junior season and was named an Alabama Boys Basketball North All-Star with All-Academic Team ... was also selected to the All-Area and All-Metro Team ... played with the Atlanta Xpress in the Under Armour Association before teaming with Team Carroll in the Adidas Gauntlet Circuit ... son of Alfonso "Buck" and Felicia Johnson ... has two siblings: Alfonso III and Trey Johnson ... father, Buck, was the 20th overall pick in the 1986 NBA Draft and played seven seasons in the professional ranks with the Houston Rockets and Washington Bullets ... enrolled in the College of Liberal Arts.

JOHNSON'S MISCELLANEOUS STATS											
	2017-18 2	019-20	Career								
Games with 10+ Pts	11		11								
Games with 20+ Pts	0		0								
Games 5+ 3s	1		1								
Games with 5+ Reb	7		7								
Games with 10+ Reb	0		0								
Games with 5+ Ast	0		0								
Games with 10+ Ast	0		0								
Games with 5+ Blk	0		0								
Games with 5+ Stl	0		0								
Double-Doubles	0		0								

**BAM TESTING RESULTS** 

	CAREER HIGHS
Points	18 (3x) last at UConn (2/25/18)
Rebounds	8 (2x) last at UConn (2/25/18)
Field Goals	6 vs. Bryant (12/9/17)
Field Goals Att	13 vs. Mercer (12/2/17)
3-Pt. Field Goals	6 vs. Bryant (12/9/17)
3-Pt. Field Goals Att	11 vs. Bryant (12/9/17)
Free Throws	6 (2x) last at UConn (2/25/18)
Free Throws Att	8 (2x) last at UConn (2/25/18)
Assists	3 (3x) last vs. Houston (2/22/18)
Steals	2 (6x) last vs. East Carolina (3/4/18)
Blocks	3 vs. Tulsa (1/6/18)
Minutes	40 vs. Ĉincinnati (3/10/18)

	2019-20 JOHNSON GAME-BY-GAME
	t Min. FG-A 3FG-A FT-A O-D-T PF A TO BLK STL PTS
GSU	
Davidson	
S. Alabama	
CSUN	
Colgate	
New Mexico	
Rich/Wisc	
Furman	
Saint Louis	
NC State	
Lehigh	
Lipscomb	
Miss. St.	
Vanderbilt	
Georgia	
Alabama	
Florida	
S. Carolina	
Iowa State	
Ole Miss	
Kentucky	
Arkansas	
LSU	
Alabama	
Missouri	
Georgia	
Tennessee	
Ole Miss	
Kentucky	
Texas A&M	
Tennessee	


# JOHNSON'S CAREER STATISTICS

	John Son Son Elen Shares																
Year	GP-GS	Min-Avg	FG-A	Pct	3FG-A	Pct	FT-A	Pct	O-D-TAvg	PF-FO	Ast	TO	Blk	Stl	Pts	Avg	
2017-18	34-27	901-26.5	70-200	.350	47-141	.333	46-66	.697	25-86-1113.3	65-0	35	32	16	22	233	6.9	
2019-20	-	-	-	-	-	-	-		-	-	-	-	-	-	-	-	-
TOTAL	34-27	901-26.5	70-200	.350	47-141	.333	46-66	.697	25-86-1113.3	65-0	35	32	16	22	233	6.9	



**JAYLIN WILLIAMS** 6-7 • 230 Fr. • F

Nahunta, Ga. (Brantley County)



HIGH SCHOOL AND PERSONAL DATA: Labeled as a four-star by both Rivals and 247Sports ... tabbed as the No. 109 prospect nationally by Rivals and No. 120 by 247Sports ... selected as the No. 4 player in the state of Georgia by 247Sports ... played for Brantley County High School where he was a First Team All-State selection as a junior and a senior ... averaged 25 points and 14 rebounds per game ... also played football as a wide receiver ... played for Game Elite on the adidas circuit, averaging 11.9 points, 4.9 rebounds and 1.9 assists while shooting 63 percent from the floor ... produced stat lines of 31 points, 14 assists and 11 rebounds, as well as 27 points, 13 rebounds and four blocks for Game Elite ... son of Shantel Williams ... is an only child ... enrolled in the College of Education.

JONES MISCELLANEOUS STATS											
	2019-20	Career									
Games with 10+ Pts		-									
Games with 20+ Pts											
Games 5+3s											
Games with 5+ Reb											
Games with 10+ Reb											
Games with 5+ Ast											
Games with 10+ Ast											
Games with 5+ Blk											
Games with 5+ Stl											

Double-Doubles

# **BAM TESTING RESULTS**

Vertical Jump	29.5″
Approach Vertical	37″
3/4 Court Sprint	3.295
Reaction Shuttle	3.502
Lane Agility Drill	12.034

CAREER HIGHS	
Points	
Rebounds	-
Field Goals	-
Field Goals Att.	-
3-Pt. Field Goals	
3-Pt. Field Goals Att	
Free Throws	-
Free Throws Att.	-
Assists	
Steals	-
Blocks	-
Minutes	-

# 2019-20 WILLIAMS GAME-BY-GAME

Орр.	Start	Min. FG-A 3F	G-A FT-A	O-D-T	ΡF	А	TO	BLK	STL PTS
GSU									
Davidso									
S. Alaba	ama								
CSUN									
Colgate									
New Me	exico								
Rich/W	/isc								
Furmar									
Saint Lo									
NC Stat	te								
Lehigh									
Lipscon									
Miss. St									
Vander									
Georgia	а								
Alabam	na								
Florida									
S. Carol									
lowa St									
Ole Mis									
Kentuc	-								
Arkansa	as								
LSU									
Alabam									
Missou									
Georgia									
Tenness									
Ole Mis									
Kentuc									
Texas A									
Tenness	see								

# WILLIAMS' CAREER STATISTICS

Year	GP-GS	Min-Avg	FG-FGA	Pct	3FG-A	Pct	FT-FTA	Pct C	Off-Def-TotAvg	PF-FO	Ast	TO	Blk	Stl	Pts	Avg
2019-2	0 -	-	-	-	-	-	-	-	-	-	-	-	-	-	-	-
TOTAL	-	-	-	-	-	-	-	-	-	-	-	-	-	-	-	-



# DANJEL PURIFOY 6-7 • 230 Sr. • F Centreville, Ala. (Hargrave Military Academy)



**2018-19 (Junior):** Averaged 3.7 points, 2.1 rebounds, 0.6 assists and 0.6 steals in 12.3 minutes per game ... played in 28 games and earned one start ... one start came in the Final Four vs. Virginia (April 6) ... shot 41 percent from the floor, including 36 percent from 3-point land ... competed in 15 SEC games while averaging 3.3 points, 1.7 rebounds, 0.6 assists and 0.6 steals per contest ... scored in double figures twice ... scored 10 points on 4 of 5 shooting, including 2 of 3 from downtown, in the SEC Tournament final vs. Tennessee (March 17) ... came off the bench and scored 12 points in 12 minutes on 4 of 6 shooting from deep in the NCAA Tournament Sweet 16 victory over top-seeded North Carolina (March 29) ... started the Final Four matchup with Virginia (April 6) and had seven points with five rebounds in 29 minutes ... averaged 5.8 points 3.2 rebounds while shooting 39 percent from the floor during Auburn's run to the Final Four ... led team in steals five times, and rebounding and blocks once ... given the Mike Mitchell Courage Award at the annual end-of-season team banquet.

**HIGH SCHOOL AND PERSONAL DATA:** Four-star small forward by ESPN, Rivals, Scout and 247Sports ... ranked ninth among all small forwards and 48th overall by 247Sports ... ranked as the nation's No. 12 small forward and the top player in Alabama by 247 Sports ... averaged 25 points, 11 rebounds, five blocks and 20 deflections a game at Hargrave Military Academy under coach A.W. Hamilton in 2014-15 ... averaged 17.7 points and 6.1 rebounds per game at Bibb County as a junior ... full name is Danjel Kevon Purifoy ... son of Waukesha Evans ... enrolled in the College of Liberal Arts ... signed national letter of intent on Nov. 12, 2014.

PURIFOY'S MISCELLANEOUS STATS							
	2016-17	2017-18	2018-19	2019-20	Career		
Games with 10+ Pts	17	0	2		19		
Games with 20+ Pts	3	0	0		3		
Games 5+3s	1	0	0		1		
Games with 5+ Reb	12	0	3		15		
Games with 10+ Reb	1	0	0		1		
Games with 5+ Ast	2	0	0		2		
Games with 10+ Ast	0	0	0		0		
Games with 5+ Blk	0	0	0		0		
Games with 5+ Stl	0	0	0		0		
Double-Doubles	0	0	0		0		

# **BAM TESTING RESULTS**

Vertical Jump	28.5″
Approach Vertical	38.5″
3/4 Court Sprint	3.324
Reaction Shuttle	3.226
Lane Agility Drill	11.544

	CAREER HIGHS
Points	27 (2x) last vs. Boston College (12/12/16)
Rebounds	15 at UConn (12/23/16)
Field Goals	9 vs. Coastal Carolina (12/15/16)
Field Goals Att	14 (2x) last vs. Coastal Carolina (12/15/16)
3-Pt. Field Goals	5 vs. Coastal Carolina (12/15/16)
3-Pt. Field Goals Att	10 vs. Coastal Carolina (12/15/16)
Free Throws	8 vs. Georgia State (11/14/16)
Free Throws Att	10 vs. Georgia State (11/14/16)
Assists	9 vs. USC Upstate (11/29/16)
Blocks	1 (5x) last vs. Missouri (3/8/17)
Steals	3 (6x) last at Texas A&M (2/18/17)
Minutes	39 vs. Missouri (3/8/17)

		201	19-2	20 F	PUR	RIF	OY C	SAM	E-	BY-	GA	ME		
Орр.													< ST	'L PTS
GSU														
Davidsc	n													
S. Alaba	ma													
CSUN														
Colgate	•													
New Me	exico													
Rich/W	isc													
Furman														
Saint Lo	ouis													
NC Stat	e													
Lehigh														
Lipscom														
Miss. St.														
Vander	oilt													
Georgia	1													
Alabam	а													
Florida														
S. Carol	ina													
Iowa Sta	ate													
Ole Mis	s													
Kentuck	<у													
Arkansa	IS													
LSU														
Alabam	а													
Missour	i													
Georgia	1													
Tenness														
Ole Mis	s													
Kentuck														
Texas A	&M													
Tenness	ee													


# PURIFOY'S CAREER STATISTICS

Year	GP-GS	Min-Avg	FG-FGA	Pct	3FG-A	Pct	FT-FTA	Pct	Off-Def-TotAvg	PF-FO	Ast	TO	Blk	Stl	Pts	Avg
2016-17	29-25	831-28.7	97-244	.398	59-160	.369	80-91	.879	28-108-1364.7	65-0	51	45	5	41	333	11.5
2018-19	28-1	344-12.3	37-91	.407	20-56	.357	9-13	.692	17-42-592.1	32-0	17	9	1	17	103	3.7
2019-20	- C	-	-	-	-	-	-	-	-	-	-	-	-	-	-	-
TOTAL	57-26	1175-20.6	134-335	.400	79-216	.366	89-104	.856	45-150-1953.4	97-0	68	54	6	58	436	7.6



# JAVON FRANKLIN 6-7 • 218

R-So. • F Little Rock, Ark. (Holmes CC)



**BEFORE AUBURN:** Played one season at Holmes CC (Miss.) ... averaged 10.8 points and 8.2 rebounds as a freshman ... suffered season-ending leg injury one game into his sophomore season ... finished 19th in the country with a 63.2 field goal percentage in 2017-18 ... 15th in the NJCAA with 72 blocks ... reached double figures in scoring 16 times and nine times in rebounds, while totaling seven double-doubles.

**HIGH SCHOOL AND PERSONAL DATA:** Labeled as a three-star by both Rivals and 247Sports ... chosen as the No. 23 JUCO player in the country by 247Sports ... also the No. 1 JUCO player from Arkansas ... attended Parkview Magnet High School where he averaged 16.0 points, 8.7 rebounds, 2.1 blocks, 1.9 assists and 1.8 steals as a senior in 2016-17 ... led team to 28-6 record and was named the 2017 Full Court Award Player of the Year ... tabbed the 6A McDonald's Arkansas Player of the Year and the state championship MVP ... son of Gavonna Washington ... enrolled in the College of Liberal Arts.

	CAREER HIGHS	
Points		-
Rebounds		-
Field Goals		-
Field Goals Att.		-
3-Pt. Field Goals		-
3-Pt. Field Goals Att		-
Free Throws		-
Free Throws Att		-
Assists		-
Steals		-
Blocks		-
Minutes		-

# 2019-20 FRANKLIN GAME-BY-GAME

Орр.	Start	Min. FG	i-A 3FG-/	A FT-A	O-D-T	ΡF	А	ΤO	BLK	STL P	TS
GSU											
Davids	on										
S. Alaba	ama										
CSUN											
Colgate											
New M											
Rich/W	/isc										
Furmar											
Saint Lo	ouis										
NC Sta	te										
Lehigh											
Lipscor											
Miss. St											
Vander											
Georgi											
Alabam	na										
Florida											
S. Caro											
lowa St											
Ole Mis											
Kentuc	-										_
Arkans	as										
LSU											_
Alabam											
Missou											
Georgia											
Tennes											
Ole Mis											
Kentuc	-										
Texas A											
Tennes	see										

# FRANKLIN'S MISCELLANEOUS STATS

	2019-20	Career
Games with 10+ Pts		-
Games with 20+ Pts		-
Games 5+3s		-
Games with 5+ Reb		-
Games with 10+ Reb		-
Games with 5+ Ast		-
Games with 10+ Ast		-
Games with 5+ Blk		-
Games with 5+ Stl		-
Double-Doubles		-

# FRANKLIN'S CAREER STATISTICS

Year	GP-GS	Min-Avg	FG-FGA	Pct	3FG-A	Pct	FT-FTA	Pct Off-	Def-TotAvg	PF-FO	Ast	TO	Blk	Stl	Pts	Avg
2019-2	0 -	-	-	-	-	-	-	-	-	-	-	-	-	-	-	-
TOTAL	-	-	-	-	-	-	-	-	-	-	-	-	-	-	-	-



J'VON McCORMICK 6-0 • 185

Sr. • G New Orleans, La. (Lee College)



2018-19 (Junior): Averaged 4.1 points, 1.4 assists, 0.9 rebounds and 0.8 steals in 12.1 minutes per game ... came off the bench in 39 games, missing only the game vs. UNC Asheville (Dec. 4) due to injury ... shot 53 percent from the floor, including 50 percent from behind the 3-point line ... scored in double figures four times, including three of the final five games ... scored 14 points in 17 minutes on 6-of-7 shooting at NC State (Dec. 19) ... racked up 16 points on 6-of-8 from the floor in the NCAA Tournament first round game against New Mexico State (March 21) ... boasted back-to-back double-figure outings in the Sweet 16 and Elite Eight matchups with North Carolina (March 29) and Kentucky (March 31) ... averaged 8.0 points1.4 rebounds and 1.2 assists while shooting 47 percent from the floor in five NCAA Tournament games during Auburn's historic run to the Final Four ... in 18 SEC games, averaged 3.2 points, 1.3 assists, 0.8 rebounds and 0.6 steals in 10.3 minutes per contest ... led team in steals seven times, scoring once and assists once ... team was 24-3 when he played at least 10 minutes in a game ... earned the Sixth Man Award at the annual end-of-season team banquet.

**BEFORE AUBURN:** Played two seasons at Lee College (Texas) ... averaged 18.5 points, 6.4 assists and 5.3 rebounds in 28 games for the Runnin' Rebels as a sophomore ... started all 28 games ... was the third-highest scorer in the Region XIV Athletic Conference ... had 180 assists - the third-most in the region ... also added 44 steals ... knocked down 127 free throws ... averaged 4.9 points, 2.1 assists and 2.0 rebounds in 31 games for the Runnin' Rebels as a freshman ... started seven games ... totaled 62 rebounds, including 23 offensive ... racked up 64 assists and contributed 39 steals.

**HIGH SCHOOL AND PERSONAL DATA:** Known for quickness and ability to create off the bounce ... fast guard to push the tempo and guard opposing team's primary ball-handlers ... scored over 2,000 points for Mayde Creek High School (Texas) ... earned the 2016 19-6A Offensive MVP ... was a member of the all-conference team ... earned the newcomer of the year award as a freshman ... played for coach Darius Barnes Jr. and C.O.G Elite ... also played for coach Tim Schumacher and Houston Hoops ... son of Carol McCormick ... has two brothers, Brad and Troy ... enrolled in the Harbert College of Business.

McCORMICK'S MISCELLANEOUS STATS								
	2018-19	2019-20	Career					
Games with 10+ Pts	4		4					
Games with 20+ Pts	0		0					
Games 5+3s	0		0					
Games with 5+ Reb	0		0					
Games with 10+ Reb	0		0					
Games with 5+ Ast	0		0					
Games with 10+ Ast	0		0					
Games with 5+ Blk	0		0					
Games with 5+ Stl	0		0					
Double-Doubles	0		0					

# **BAM TESTING RESULTS**

35″
43.5″
2.997
2.922
10.581

	CAREER HIGHS
Points	16 vs. New Mexico State (3/21/19)
Rebounds	4 (2x) last at Texas A&M (1/16/19)
Field Goals	6 (2x) last vs. New Mexico State (3/21/19)
Field Goals Att	11 vs. North Carolina (3/29/19)
3-Pt. Field Goals	2 vs. Arizona (11/21/18)
3-Pt. Field Goals Att	2 (2x) last vs. Arizona (11/21/18)
Free Throws	3 (2x) last vs. New Mexico State (3/21/19)
Free Throws Att.	6 vs. Arkansas (2/20/19)
Assists	4 (3x) last vs. Alabama (2/2/19)
Blocks	1 (2x) last vs. Kentucky (3/31/19)
Steals	3 (4x) vs. North Florida (12/29/18)
Minutes	23 vs. Tennessee (3/17/19)

### 2019-20 McCORMICK GAME-BY-GAME

Opp.	Start	Min. FG-A	A 3FG-A	FT-A	O-D-T	PF	ΑT	O BLK	STL PTS
GSU									
Davidso									
S. Alaba	ama								
CSUN									
Colgate									
New Me									
Rich/W									
Furman									
Saint Lo									
NC Stat	te								
Lehigh									
Lipscon									
Miss. St									
Vanderl									
Georgia									
Alabam	a								
Florida									
S. Carol	ina								
lowa Sta									
Ole Mis									
Kentuc									
Arkansa	as								
LSU									
Alabam									
Missour									
Georgia	a								
Tenness									
Ole Mis	S								
Kentuc	-								
Texas A	&M								
Tenness	see								

# McCORMICK'S CAREER STATISTICS

									•							
Year	GP-GS	Min-Avg	FG-FGA	Pct	3FG-A	Pct	FT-FTA	Pct	Off-Def-TotAvg	PF-FO	Ast	TO	Blk	Stl	Pts	Avg
2018-19	39-0	472-12.1	63-120	.525	10-20	.500	24-39	.615	15-22-370.9	37-0	53	29	3	31	160	4.1
2019-20	) –	-	-	-	-	-	-	-	-	-	-	-	-	-	-	-
TOTAL	39-0	472-12.1	63-120	.525	10-20	.500	24-39	.615	15-22-370.9	37-0	53	29	3	31	160	4.1

#WAREAGLE

10

SAMIR DOUGHTY

6-4 • 195 Sr. • G Philadelphia, Pa. (VCU)



**2018-19 (Junior):** Averaged 7.3 points, 3.5 rebounds, 1.7 assists and 1.4 steals in 24.2 minutes per game ... played in all 40 games, earning 27 starts ... shot 46 percent from the court, including a team-best 43 percent from behind the 3-point arc ... scored in double figures 10 times, including the first three games of the season vs. South Alabama (Nov. 6), Washington (Nov. 9) and Mississippi College (Nov. 14) ... poured in 20 points on 6-of-7 from the floor and 6-of-6 from the charity stripe against Murray State (Dec. 22) ... also scored in double figures in three of the final eight games of the campaign in postseason tilts vs. South Carolina (March 15), North Carolina (March 29) and Virginia (April 6) ... led team in steals 13 times, rebounding four times, scoring twice, assists and 1.4 steals in 18 SEC games ... started 14 league games ... made 81 percent of his free throws in the final five minutes of all games ... selected as a Top Impact Transfer by Jon Rothstein.

**2017-18 (Sophomore):** Sat out the season after transferring from VCU on June 27, 2017 ... will have two years of eligibility remaining beginning in the 2018-19 season ... brings experience, versatility and the ability to make his teammates better as a playmaker and slasher ... can play several positions on the floor.

**BEFORE AUBURN:** Averaged 9.0 points, 3.6 rebounds, 2.1 assists and 0.9 steals in 23.1 minutes per game ... played in 35 games, starting 15 as VCU reached the NCAA Tournament, losing to Saint Mary's in the first round ... was the Rams' fourth-leading scorer ... averaged the most points by a VCU freshman since Shawn Hampton in 1998-99 ... shot 40.9 percent from the floor, 28.4 percent from 3-point range and 76.6 percent from the folul line ... shot 34.5 percent (19-of-55) from 3-point range for the final 21 games of the season since Jan. 4 after opening the year 4-of-26 from behind the arc ... career-high 23 points with nine assists and seven rebounds at Duquesne ... just missed a triple-double with 10 points, 10 assists and eight rebounds vs. Saint Joseph's ... 17 points in the Atlantic 10 Conference Tournament vs. Richmond ... 9 points vs. Saint Mary's in the NCAA Tournament ... went 4-0 as VCU toured Spain from Aug. 12-22 in Madrid, Toledo, Valencia and Barcelona ... redshirted first year at VCU ... originally signed with St. John's.

HIGH SCHOOL AND PERSONAL DATA: Averaged 24.9 points, 9.7 rebounds, 4.1 assists and 2.7 steals per game while shooting 59 percent from 2-point range as a senior at Mathematics, Civics & Science Charter in Philadelphia, Pa. ... ranked as the 35th-best point guard nationally by 247 Sports, including sixth-best in Pennsylvania, as a senior ... three-star recruit ... enrolled in College of Liberal Arts.

DOUGHTY'S	MISCELLA	NEOUS S	TATS	
	2016-17	2018-19	2019-20	Career
Games with 10+ Pts	15	10		25
Games with 20+ Pts	1	1		2
Games 5+3s	0	0		0
Games with 5+ Reb	9	13		22
Games with 10+ Reb	0	1		1
Games with 5+ Ast	4	2		6
Games with 10+ Ast	1	0		1
Games with 5+ Blk	0	0		0
Games with 5+ Stl	0	0		0
Double-Doubles	1	0		1

# BAM TESTING RESULTS

Vertical Jump	30.5″
Approach Vertical	36″
3/4 Court Sprint	3.215
Reaction Shuttle	3.333
Lane Agility Drill	11.607

	CAREER HIGHS
Points	23 at Duquesne (1/4/17)
Rebounds	10 vs. Dayton (12/8/18)
Field Goals	9 at Duquesne (1/4/17)
Field Goals Att	15 at Duquesne (1/4/17)
3-Pt. Field Goals	3 (2x) last vs. Georgia (1/12/19)
3-Pt. Field Goals Att	6 (2x) last at Ole Miss (1/9/19)
Free Throws	7 vs. St. Joseph's (2/14/17)
Free Throws Att	8 (2x) last vs. St. Joseph's (2/14/17)
Assists	10 vs. St. Joseph's (2/14/17)
Blocks	1 (4x) last at Kentucky (2/23/19)
Steals	4 (2x) last vs. Dayton (12/8/18)
Minutes	35 at Georgia (2/27/19)

				JGHTY						
Opp.	Start	Min. FC	G-A 3FC	6-A FT-A	O-D-T	PF	ΑI	O BL	K STL	. PTS
GSU										
Davids										
S. Alaba	ama									
CSUN										
Colgate										
New M										
Rich/W										
Furmar										
Saint Lo										
NC Sta	te									
Lehigh										
Lipscor										
Miss. St										
Vander										
Georgi										
Alabam	na									
Florida										
S. Caro										
lowa St										
Ole Mis										
Kentuc										
Arkans	as									
LSU										
Alabam										
Missou										
Georgia										
Tennes Ole Mis										
Kentuc Texas A										
Tennes	see									

### DOUGHTY'S CAREER STATISTICS

Year	GP-GS	Min-Avg	FG-FGA	Pct	3FG-A	Pct	FT-FTA	Pct	Off-Def-TotAvg	PF-FO	Ast	TO	Blk	Stl	Pts	Avg
2016-17	7* 35-15	809-23.1	103-252	.409	23-81	.284	85-111	.766	29-98-1273.6	76-3	75	66	2	33	314	9.0
2018-19	9 40-27	969-24.2	98-214	.458	45-106	.425	51-65	.785	42-96-1383.5	87-1	67	55	3	54	292	7.3
2019-2	0 -	-	-	-	-	-	-	-	-	-	-	-	-	-	-	-
TOTAL	75-42	1778-23.7	201-466	.431	68-187	.364	136-176	.773	71-194-2653.5	163-4	142	121	5	87	606	8.1



# **BABATUNDE AKINGBOLA**

6-10 • 236 Fr. • C Ogun, Nigeria (McEachern)



**HIGH SCHOOL AND PERSONAL DATA:** Labeled as a four-star by Rivals and a three-star by 247Sports and ESPN ... tabbed as the No. 15 player in Georgia by 247Sports and ESPN ... played at McEachern High School ... was a two-time all-state selection ... team made the Final Four ... averaged 6.0 points, 6.1 rebounds, 3.0 blocks and 1.1 assists per game ... competed with Athletes of Tomorrow on the Nike EYBL circuit ... had 70 rebounds to go along with 27 blocks and shot 56 percent from the floor in 10 games for AOT during Nike 17U circuit ... led team to third-place finish at the 45th annual City of Palms Classic ... son of Akintayo and Temitayo Akingbola ... has four sisters: Yinka, Laide, Kemi and Lola ... goes by the nickname "Stretch" ... enrolled in the Harbert College of Business.

# BAM TESTING RESULTS

27.5″
31.5″
3.650
3.229
12.669

CAREER HIGHS	
Points	
Rebounds	
Field Goals	
Field Goals Att	
3-Pt. Field Goals	
3-Pt. Field Goals Att	
Free Throws	
Free Throws Att	
Assists	
Steals -	
Blocks	
Minutes	

# 2019-20 AKINGBOLA GAME-BY-GAME

Орр.	Start	Min. F	G-A 3F	G-A F	T-A	O-D-T	ΡF	А	ΤO	BLK	STL I	PTS
GSU												
Davidso	on											
S. Alaba	ama											
CSUN												
Colgate	Э											
New M	exico											
Rich/W	/isc											
Furmar	า											
Saint Lo												
NC Stat	te											
Lehigh												
Lipscon												
Miss. St												
Vander	bilt											
Georgia	а											
Alabam	na											
Florida												
S. Carol												
Iowa St												
Ole Mis	s											
Kentuc												
Arkansa	as											
LSU												
Alabam	na											
Missou												
Georgia												
Tenness												
Ole Mis												
Kentuc												
Texas A												
Tenness	see											

# AKINGBOLA'S MISCELLANEOUS STATS

	2019-20	Career
Games with 10+ Pts		-
Games with 20+ Pts		-
Games 5+ 3s		-
Games with 5+ Reb		-
Games with 10+ Reb		-
Games with 5+ Ast		-
Games with 10+ Ast		-
Games with 5+ Blk		-
Games with 5+ Stl		-
Double-Doubles		-

# AKINGBOLA'S CAREER STATISTICS

Year	GP-GS	Min-Avg	FG-FGA	Pct	3FG-A	Pct	FT-FTA	Pct Off	-Def-TotAvg	PF-FO	Ast	TO	Blk	Stl	Pts	Avg
2019-2	0 -	-	-	-	-	-	-	-	-	-	-	-	-	-	-	_
TOTAL	-	-	-	-	-	-	-	-	-	-	-	-	-	-	-	-



# ALLEN FLANIGAN 6-5 • 200

Fr. • G Little Rock, Ark. (Parkview Magnet)



**HIGH SCHOOL AND PERSONAL DATA:** Labeled as a four-star by ESPN and a three-star by Rivals and 247Sports ... selected as the No. 1 player in Arkansas by ESPN and No. 3 by 247Sports ... attended Parkview Magnet High School where he played for his grandfather and local legend Alfred Flanigan ... won two state championships ... named the 5A Gatorade Arkansas Player of the Year ... also chosen as the district's top athlete ... played for the Joe Johnson Hawks in the adidas Gauntlet circuit, averaging 8.4 points, 3.6 rebounds and 1.2 assists per game ... led Hawks to 21-5 record and age division title in the Real Deal in the Rock ... son of Wes and Katrina Flanigan ... has two siblings: Collin and Mike ... father, Wes, was a four-year starter at point 1,228 career points ... father, Wes, was also an All-SEC selection in 1996 ... enrolled in the College of Education.

# **BAM TESTING RESULTS**

30″
35.0″
3.330
3.300
10.534

CAREER HIGHS	
Points	
Rebounds	-
Field Goals	-
Field Goals Att.	-
3-Pt. Field Goals	_
3-Pt. Field Goals Att.	-
Free Throws	-
Free Throws Att.	-
Assists	-
Steals	-
Blocks	-
Minutes	-

### 2019-20 FLANIGAN GAME-BY-GAME

Орр.	Start	Min. F	G-A 3F	-G-A F	T-A	O-D-T	ΡF	А	ΤO	BLK	STL	PTS
GSU												
Davidso	n											
S. Alaba	ma											
CSUN												
Colgate	è											
New Me	exico											
Rich/W	'isc											
Furman												
Saint Lo												
NC Stat	e											
Lehigh												
Lipscon												
Miss. St												
Vanderl	bilt											
Georgia												
Alabam	а											
Florida												
S. Carol	ina											
Iowa Sta	ate											
Ole Mis												
Kentuc	ky											
Arkansa	as											
LSU												
Alabam	а											
Missour												
Georgia	à											
Tenness	see											
Ole Mis	S											
Kentuc	ky											
Texas A												
Tenness	see											

# FLANIGAN'S MISCELLANEOUS STATS

	2019-20	Career
Games with 10+ Pts		-
Games with 20+ Pts		-
Games 5+3s		-
Games with 5+ Reb		-
Games with 10+ Reb		-
Games with 5+ Ast		-
Games with 10+ Ast		-
Games with 5+ Blk		-
Games with 5+ Stl		-
Double-Doubles		-

# FLANIGAN'S CAREER STATISTICS

Year	GP-GS	Min-Avg	FG-FGA	Pct	3FG-A	Pct	FT-FTA	Pct O	)ff-Def-TotAvg	PF-FO	Ast	TO	Blk	Stl	Pts	Avg
2019-2	0 -	-	-	-	-	-	-	-	-	-	-	-	-	-	-	-
TOTAL	-	-	-	-	-	-	-	-	-	-	-	-	-	-	-	-

# AUBURN MEN'S BASKETBALL



30.5" 38.5" 3.202 3.137 11.519

**ISAAC OKORO** 6-6 • 225 Fr. • F Powder Springs, Ga. (McEachern)



INTERNATIONAL EXPERIENCE: Won gold medal with 2018 USA U17 World Cup Team, averaging 4.3 points per game to help USA to a 7-0 record from June 30-July 8 in Santa Fe, Argentina ... took part in 2017 USA Basketball Men's Junior National Team Minicamp ... participated in 2016 Junior National Team Minicamp.

HIGH SCHOOL AND PERSONAL DATA: Labeled as a five-star by Rivals and a four-star by 247Sports ... rated as the second-highest signing in program history according to the 247Sports composite ranking ... tabbed as the No. 31 and No. 36 player in the country by Rivals and 247Sports, respectively ... chosen as the No. 2 player in the state of Georgia by 247Sports ... played at McEachern High School where he had his No. 35 jersey retired ... was a four-time all-state selection ... led team to 32-0 record and the state title in 2018-19, the first in the school's history ... team was ranked No. 1 in the country according to MaxPreps, BlueStar Media and the Prep Circuit Power 50 ... averaged 19.7 points, 10.1 rebounds, 3.2 assists and 2.7 steals as a senior ... named the 2019 AJC Player of the Year ... ... graduated with honors ... competed with Athletes of Tomorrow on the Nike EYBL circuit ... averaged 17.7 points, 8.4 rebounds and 4.1 assists with 51.7 field goal percentage ... son of Godwin and Gloria Okoro ... has three siblings: Michael, Rachel and Ashley ... enrolled in the Harbert College of Business.

Vertical Jump
Approach Vertical
3/4 Court Sprint
Reaction Shuttle
Lane Agility Drill

CAREER HIGHS	
Points	
Rebounds	-
Field Goals	-
Field Goals Att	-
3-Pt. Field Goals	-
3-Pt. Field Goals Att.	-
Free Throws	-
Free Throws Att.	-
Assists	-
Steals	-
Blocks	-
Minutes	-

**BAM TESTING RESULTS** 

### 2019-20 OKORO GAME-BY-GAME

Орр.	Start	Min. FG-	A 3FG-A	FT-A	O-D-T	ΡF	А	TO	BLK	STL PTS
GSU										
Davidso	n									
S. Alaba	ma									
CSUN										
Colgate										
New Me										
Rich/W										
Furman										
Saint Lo	buis									
NC Stat	e									
Lehigh										
Lipscon										
Miss. St										
Vanderl										
Georgia										
Alabam	а									
Florida										
S. Carol										
lowa Sta										
Ole Mis	-									
Kentuc										
Arkansa	as									
LSU										
Alabam										
Missour										
Georgia										
Tenness										
Ole Mis										
Kentuc										
Texas A										
Tenness	see									

# **OKORO'S MISCELLANEOUS STATS**

	2019-20	Career
Games with 10+ Pts		-
Games with 20+ Pts		-
Games 5+3s		-
Games with 5+ Reb		-
Games with 10+ Reb		-
Games with 5+ Ast		-
Games with 10+ Ast		-
Games with 5+ Blk		-
Games with 5+ Stl		-
Double-Doubles		-

# **OKORO'S CAREER STATISTICS**

Year	GP-GS	Min-Avg	FG-FGA	Pct	3FG-A	Pct	FT-FTA	Pct Off	-Def-TotAvg	PF-FO	Ast	TO	Blk	Stl	Pts	Avg
2019-2	0 -	-	-	-	-	-	-	-	-	-	-	-	-	-	-	_
TOTAL	-	-	-	-	-	-	-	-	-	-	-	-	-	-	-	-

#WAREAGLE



**ANFERNEE MCLEMORE** 

6-7 • 220 Sr. • F Warwick, Ga. (Worth County HS)



2018-19 (Junior): Averaged 6.7 points, 4.0 rebounds, 1.1 blocks and 0.7 steals in 19.1 minutes per game ... played in all 40 games, earning 34 starts ... shot 45 percent from the floor, including 33 percent from deep ... scored in double figures 10 times ... also pulled down at least 10 rebounds twice ... led the team in blocks nine times, rebounding six times, steals three times and scoring once ... knocked down 37 3-pointers, nearly double of his previous two seasons combined (19) ... knocked down multiple 3s 10 times, including seven times in SEC play ... was team's fourth-leading scorer in SEC play at 7.8 points per contest ... also averaged 3.9 rebounds and 0.9 blocks per game in league play ... started 14 of 18 SEC contests ... scored season-high 19 points on 8-of-13 from the floor and added five rebounds vs. Saint Peter's (Nov. 28) ... produced back-to-back games in double figures against Georgia (Jan. 12) and Texas A&M (Jan. 16) when he combined for 28 points on 12-of-18 shooting ... started final 24 games of the season after that point ... had consecutive double-figure outings vs. Arkansas (Feb. 20) and Kentucky (Feb. 23) when he totaled 23 points on 9-of-16 from the field ... averaged 6.8 points and 5.6 rebounds per game while shooting 52 percent from the floor, including 42 percent from downtown.

HIGH SCHOOL AND PERSONAL DATA: Rated as a four-star prospect by ESPN ... rated as a 3-star by 247Sports, Rivals and Scout ... averaged 15.6 points, 11.2 rebounds and 6.9 blocks per game for Worth County as a senior in 2015-16 under coach Connie Mays ... three-time selection to the Albany Herald's Super Six as a sophomore, junior and senior ... the Rams finished in a three-way tie for first in the Georgia High School Region 1 4A standings ... averaged 19 points, 11.8 rebounds and 6.4 blocks per game for Worth County as a junior in 2014-15, recording several triple-doubles ... two-time All-Area selection by the Albany Herald ... started for the Rams each of his four years in high school ... Georgia Class 4A Sophomore of the Year by Hoopseen ... had a 4.0 GPA in advanced classes and was accepted by the Massachusetts Institute of Technology ... scored a 1670 on his SAT ... had considered Yale, Brown, Oregon State, Stanford and Georgia Tech ... played AAU basketball for the Atlanta Celtics under Horace Neysmith ... full name is Anfernee Keith McLemore ... son of Cinderella Lewis and Feron McLemore ... enrolled in the Harbert College of Business ... signed national letter of intent on Nov. 11, 2015.

McLEMORE'S MISCELLANEOUS STATS								
	2016-17	2017-18	2018-19	2019-20	Career			
Games with 10+ Pts	4	9	10		23			
Games with 20+ Pts	0	0	0		0			
Games 5+ 3s	0	0	0		0			
Games with 5+ Reb	16	14	17		47			
Games with 10+ Reb	1	4	2		8			
Games with 5+ Ast	0	0	0		0			
Games with 10+ Ast	0	0	0		0			
Games with 5+ Blk	0	6	0		6			
Games with 5+ Stl	0	0	0		0			
Double-Doubles	0	3	0		3			

**BAM TESTING RESULTS** 

Vertical Jump	34.5″
Approach Vertical	42″
3/4 Court Sprint	3.230
Reaction Shuttle	2.933
Lane Agility Drill	10.786

	CAREER HIGHS
Points	19 (3x) last vs. Saint Peter's (11/28/18)
Rebounds	13 at Dayton (11/29/17)
Field Goals	8 (2x) last vs. Saint Peter's (11/28/18)
Field Goals Att	13 vs. Saint Peter's (11/28/18)
3-Pt. Field Goals	4 (2x) last vs. Mississippi State (3/2/19)
3-Pt. Field Goals Att	7 (2x) last at LSU (2/9/19)
Free Throws	7 at LSU (2/21/17)
Free Throws Att	8 (2x) last vs. North Florida (12/29/18)
Assists	2 (3x) last vs. Gardner-Webb (12/6/17)
Blocks	6 (2x) last at Missouri (1/24/18)
Steals	4 vs. North Florida (12/29/18)
Minutes	30 vs. Kentucky (2/14/18)

# 2019-20 McLEMORE GAME-BY-GAME

Орр.	Start	Min. FG-A	3FG-A FT-/	A O-D-T PF	Α ΤΟ	BLK STL PTS
GSU						
Davidsc						
S. Alaba	ma					
CSUN						
Colgate						
New Me						
Rich/W						
Furman						
Saint Lo						
NC Stat	e					
Lehigh						
Lipscon						
Miss. St						
Vanderl	bilt					
Georgia						
Alabam	а					
Florida						
S. Carol						
lowa Sta						
Ole Mis						
Kentucl						
Arkansa	as					
LSU						
Alabam	а					
Missour						
Georgia						
Tenness						
Ole Mis						
Kentucl						
Texas A						
Tenness	see					


# McLEMORE'S CAREER STATISTICS

					1.1.	CELING										
Year	GP-GS	Min-Avg	FG-FGA	Pct	3FG-A	Pct	FT-FTA	Pct	Off-Def-TotAvg	PF-FO	Ast	TO	Blk	Stl	Pts	Avg
2016-17	32-1	483-15.1	69-101	.683	1-1	1.000	35-58	.603	54-89-1434.5	76-0	5	28	37	13	174	5.4
2017-18	27-21	525-19.4	74-139	.532	18-46	.391	35-48	.729	49-93-1425.3	70-1	14	24	73	20	201	7.4
2018-19	40-34	762-19.1	101-223	.453	37-112	.330	29-47	.617	39-122-1614.0	120-4	10	30	43	29	268	6.7
2019-20	) –	-	-	-	-	-	-	-	-	-	-	-	-	-	-	-
TOTAL	99-56	1770-17.9	244-463	.527	56-159	.352	99-153	.647	142-304-4464.5	266-5	29	82	153	62	643	6.5



# **DEVAN CAMBRIDGE**

6-6 • 190 Fr. • G Nashville, Tenn. (Hillcrest Prep)



**HIGH SCHOOL AND PERSONAL DATA:** Labeled as a three-star by both Rivals and 247Sports ... tabbed as the No. 8 player in the state of Arizona by 247Sports ... averaged 13 points, 6.5 rebounds, 2.3 blocks and 1.7 steals in 22 games during senior season for Hillcrest Prep in Phoenix, Ariz ... Shot 49 percent from the field, including 38 percent from three ... played on the Nike EYBL circuit with Athletes of Tomorrow, averaging 15.1 points, 5.1 rebounds, 1.3 assists and 1.3 blocks per game in 13 games ... son of Desmond Cambridge and Teon Cotton ... has six siblings: Desmond Jr., Jalon, Jaloni, Jasiah, Jordyn and Kennedy ... father, Desmond Sr., was an all-conference player at Alabama A&M where he set the NCAA record for steals in a season with 160 – a record that still stands after the 2018-19 season – while also averaging 20.7 points per game ... brother, Desmond Jr., is a junior on the basketball team at Nevada ... enrolled in the College of Education.

# **BAM TESTING RESULTS**

Vertical Jump	31.5″
Approach Vertical	40.5″
3/4 Court Sprint	3.342
Reaction Shuttle	3.440
Lane Agility Drill	11.618

CAREER HIGHS	
Points	-
Rebounds	-
Field Goals	-
Field Goals Att	-
3-Pt. Field Goals	-
3-Pt. Field Goals Att	-
Free Throws	-
Free Throws Att.	-
Assists	-
Steals	-
Blocks	-
Minutes	-

# 2019-20 CAMBRIDGE GAME-BY-GAME

Opp.	Start	Min. FG-A 3FG-A FT-A	O-D-T PF	A TO BLK STL P	TS
GSU					_
Davids					
S. Alab	ama				
CSUN					
Colgate					
New M					
Rich/W					_
Furmar					
Saint L					
NC Sta	te				
Lehigh					
Lipscor					
Miss. St	••				
Vander					
Georgi					
Alabam					
Florida					
S. Caro					
Iowa St					
Ole Mis					
Kentuc					
Arkans	as				
LSU					
Alaban					
Missou					
Georgi					
Tennes					
Ole Mi					
Kentuc	-				
Texas A					
Tennes	see				

# CAMBRIDGE'S MISCELLANEOUS STATS

	2019-20	Career
Games with 10+ Pts		-
Games with 20+ Pts		-
Games 5+3s		-
Games with 5+ Reb		-
Games with 10+ Reb		-
Games with 5+ Ast		-
Games with 10+ Ast		-
Games with 5+ Blk		-
Games with 5+ Stl		-
Double-Doubles		-

# CAMBRIDGE'S CAREER STATISTICS

Year	GP-GS	Min-Avg	FG-FGA	Pct	3FG-A	Pct	FT-FTA	Pct Of	f-Def-TotAvg	PF-FO	Ast	TO	Blk	Stl	Pts	Avg
2019-2	0 -	-	-	-	-	-	-	-	-	-	-	-	-	-	-	-
TOTAL	-	-	-	-	-	-	-	-	-	-	-	-	-	-	-	-

50

AUSTIN WILEY 6-11 • 260 Sr. • C Hoover, Ala. (Calusa Prep)



2018-19 (Junior): Chosen to the Kareem Abdul-Jabbar Award Watch List ... averaged 6.9 points, 4.0 rebounds and 1.3 blocks in 13.0 minutes per game ... played in 29 games, drawing five starts ... shot a team-high 57 percent from the floor ... scored in double figures eight times, including five of his first seven games played ... pulled down 10-plus rebounds twice ... also touted five or more blocks two times ... led the team in blocks 12 times, rebounding seven times and scoring once ... produced three straight double-figure scoring outputs vs. Mississippi College (Nov. 14), Xavier (Nov. 19) and Duke (Nov. 20) where he averaged 14.7 points and 5.3 rebounds per game while shooting at a 67 percent clip ... was one rebound short from a double-double against Saint Peter's (Nov. 28) with 16 points and nine boards ... started five straight games between Dec. 22-Jan. 16 ... secured a double-double with 17 points and 10 rebounds vs. Murray State (Dec. 22) ... played in nine SEC games while battling injury ... shot 60 percent from the floor and touted five blocks in five games in Auburn's historic run to the Final Four ... given the Mike Mitchell Courage Award at the annual end-of-season team banquet.

HIGH SCHOOL AND PERSONAL DATA: Ranked 13th nationally by Scout, 16th by Rivals and 17th by 247Sports ... played on Team USA's gold medal winner at the FIBA Men's U17 World Championship in Zaragoza, Spain in summer of 2016 ... consensus five-star selection ... three-time all-state selection at Spain Park High School in Hoover, Ala. ... averaged 22 points and 12 rebounds as a junior in 2014-15 leading Spain Park to a 24-6 record and the Class 7A state finals under coach Donnie Quinn ... was named the Alabama Sports Writers Association Class 7A Player of the Year as a junior, averaging 27.1 points, 12.1 rebounds and 2.9 blocks ... selected to the ASWA Class 7A All-State first-team and to the AL.com Class 7A Super All-State first-team ... scored his 1,500th point of his high school career during his junior season ... MVP of the Alabama North-South game in August 2016 ... averaged 19 points and 12 rebounds as a sophomore at Spain Park where he was named AL.com Birmingham Player of the Year Award ... selected to the ASWA Class 7A All-State first-team and AL.com Class 7A Super All-State first-team ... averaged 15 points and 10 rebounds as a freshman ... named an honorable mention ASWA Class 6A All-State selection as a freshman ... full name is Austin Jermaine Wiley ... son of former Auburn players, All-American & 1992 USA Olympian Vickie Orr and Aubrey Wiley, who led the SEC in rebounding in 1993-94 ... Vickie helped lead Auburn to two-straight NCAA Championship games in 1988 and 1989 and was inducted into the Alabama Sports Hall of Fame in 2013 ... enrolled in the College of Education ... signed national letter of intent on Nov. 9, 2016.

WILEY'S M	ISCELLAN	EOUS STA	<b>TS</b>	
	2016-17	2018-19	2019-20	Career
Games with 10+ Pts	8	8		16
Games with 20+ Pts	1	0		1
Games 5+ 3s	0	0		0
Games with 5+ Reb	10	9		19
Games with 10+ Reb	1	2		3
Games with 5+ Ast	0	0		0
Games with 10+ Ast	0	0		0
Games with 5+ Blk	0	2		2
Games with 5+ Stl	0	0		0
Double-Doubles	1	1		2

### **BAM TESTING RESULTS**

31″
35″
3.254
3.036
11.808

	CAREER HIGHS
Points	25 at TCU (1/28/17)
Rebounds	12 at Texas A&M (1/16/19)
Field Goals	11 at TCU (1/28/17)
Field Goals Att	13 (2x) last vs. Saint Peter's (11/28/18)
3-Pt. Field Goals	
3-Pt. Field Goals Att	1 (2x) last vs. Murray State (12/22/18)
Free Throws	11 vs. Alabama (1/21/17)
Free Throws Att	18 vs. Alabama (1/21/17)
Assists	1 (7x) last vs. Florida (3/16/19)
Steals	1 (8x) last at NC State (12/19/18)
Blocks	5 (2x) last vs. Dayton (12/8/18)
Minutes	26 (2x) last vs. Murray State (12/22/18)

# 2019-20 WILEY GAME-BY-GAME

Орр.	Start	Min. FG-A	A 3FG-A I	FI-A	0-D-1	PF	Α	IO B	LK SI	LPIS
GSU										
Davidso										
S. Alaba	ama									
CSUN										
Colgate										
New Me										
Rich/W										
Furman										
Saint Lo										
NC Stat	te									
Lehigh										
Lipscon										
Miss. St	•									
Vanderl	bilt									
Georgia										
Alabam	a									
Florida										
S. Carol										
lowa Sta										
Ole Mis										
Kentuc										
Arkansa	as									
LSU										
Alabam										
Missour										
Georgia										
Tenness										
Ole Mis										
Kentuc										
Texas A										
Tenness	see									

# WILEY'S CAREER STATISTICS

Onn

							JCARE									
Year	GP-GS	Min-Avg	FG-FGA	Pct	3FG-A	Pct	FT-FTA	Pct	Off-Def-TotAvg	PF-FO	Ast	TO	Blk	Stl	Pts	Avg
2016-17	23-22	415-18.0	73-125	.584	0-0	.000	56-114	.491	52-56-1084.7	59-1	5	41	31	5	202	8.8
2018-19	29-5	377-13.0	76-134	.567	0-3	.000	48-84	.571	45-72-1174.0	59-1	2	29	37	6	200	6.9
2019-20	- C	-	-	-	-	-	-	-	-	-	-	-	-	-	-	-
TOTAL	52-27	792-15.2	149-259	.575	0-3	.000	104-198	.525	97-128-2254.3	118-2	7	70	68	11	402	7.7

# 2018-19 SEASON STATS



Auburn Basketball Auburn Combined Team Statistics (as of Apr 11, 2019) All games



Overall record: 30-10 Conf: 11-7 Home: 15-2 Away: 5-6 Neutral: 10-2

											.,											
ШШ	Dlavor	an ac	min	0.10	Total fa fao	fa0/	3-Poin		F-Thro			Rebou		0.10	nf	da	0	to	blk	ctl	oto	0.10
## 02	Player BROWN, Bryce	<u>qp-qs</u> 40-40	min 1283	avg 32.1	fg-fga 204-467	fg%	3fg-fga 141-344	3fg% .410	ft-fta 88-109	ft% .807	off 18	def 65	tot 83	avg 2.1	pf 56	<u>dq</u>	a 77	to 66	blk 2	stl 44	pts 637	avg 15.9
02	HARPER, Jared				183-459		98-265		149-180	.828	12	87	99	2.5	70	1	231	94	2		613	15.3
05	OKEKE, Chuma				168-339		55-142	.387		.722	106	154	260	6.8	71	1	73	66			456	12.0
10	,	40-27			98-214		45-106	.425	51-65	.785	42	96	138	3.5	87	1	67	55			292	7.3
50	WILEY, Austin	29-5			76-134	.567	0-3	.000	48-84	.571	45	72	117	4.0	59	1	2	29	37		200	6.9
24	MCLEMORE, Anfernee				101-223		37-112	.330	29-47	.617	39	122	161	4.0	120	4	10	30			268	6.7
04	DUNBAR, Malik	39-13	701	18.0	92-212	.434	42-124	.339	33-54	.611	27	97	124	3.2	72	1	23	33		33	259	6.6
00	SPENCER, Horace	40-2	624	15.6	66-144	.458	3-19	.158	34-60	.567	80	81	161	4.0	107	6	16	37	34	36	169	4.2
12	MCCORMICK, J'Von	39-0	472	12.1	63-120	.525	10-20	.500	24-39	.615	15	22	37	0.9	37	0	53	29	3	31	160	4.1
03	PURIFOY, Danjel	28-1	344	12.3	37-91	.407	20-56	.357	9-13	.692	17	42	59	2.1	32	0	17	9	1	17	103	3.7
20	PARKER, Myles	14-0	27	1.9	4-14	.286	1-5	.200	2-4	.500	0	1	1	0.1	6	0	0	3	0	1	11	0.8
14	COOK, Preston	8-0	10	1.3	2-5	.400	0-1	.000	0-0	.000	3	1	4	0.5	1	0	1	0	0	1	4	0.5
21	WILLIAMS, Devontae	7-0	10	1.4	1-2	.500	1-2	.500	0-0	.000	0	0	0	0.0	1	0	0	1	0	0	3	0.4
22	MACOY, Will	12-0	23	1.9	1-5	.200	0-3	.000	3-5	.600	0	1	1	0.1	0	0	1	1	2	2	5	0.4
33	MAASDORP, Chase	10-0	18	1.8	1-6	.167	1-2	.500	1-4	.250	1	0	1	0.1	3	0	0	3	0	1	4	0.4
41	BLACKSTOCK, Cole	12-0	22	1.8	0-2	.000	0-0	.000	4-6	.667	2	3	5	0.4	8	0	1	0	2	0	4	0.3
54	COLLIER, Thomas	8-0	11	1.4	0-2	.000	0-0	.000	0-0	.000	1	0	1	0.1	1	0	0	1	0	0	0	0.0
_	Team Total	40	8074		1097-2439	450	454-1204	377	540-760	.711	57 465	59	<u>116</u> 1368	34.2	3 734	15	572	9 466	100.2	200 3	2100	79.7
	Opponents	40	8073		940-2153		323-937		547-775	.706	430		1413		691	-	491	684				68.8
	opponentermi				0.02.00		020 00.		• • • • •													
	AM STATISTICS			AU	OP				Date		pone								Score			Att.
	ORING			188	275				11/06/18		DUTH						W		01-5			754
	oints per game			9.7	68.	8			11/09/18		ASHIN						W		88-66			121
	coring margin			1.0	040.045	-		,	11/14/18 11/19/18		Xavie		COLL	EGE		W 103-5 Wot 88-79			03-5			
	ELD GOALS-ATT		1097-24		940-215			:	11/20/18		Duke					L 72-78						
	ield goal pct			450	.43			i	11/21/18		Arizo					Ŵ			73-57			400
	POINT FG-ATT -point FG pct		454-12	204 377	323-93 .34				11/28/18		NT F						w 99-49					162
	-point FG pot			1.4	.34				12/04/18				LLE			W			67-41 82-72			121
	EE THROWS-ATT		540-7		547-77				12/08/18 12/15/18		aytoi Uab	N					W Wo		oz-12 75-71			365 856
	ree throw pct			711	.70				12/19/18		NC St	ate					L		71-78		17	793
	-Throws made per game			3.5	13.				12/22/18	M	JRRA	Y ST/	٩ΤΕ				W		93-88		8	356
	BOUNDS			368	141				12/29/18		DRTH		rida				W		95-49			450
R	ebounds per game		3	4.2	35.	3			01/09/19 01/12/19		Ole M EORG						L W		67-82 93-78			241 121
	ebounding margin		-	1.1		-			01/16/19		Texas		1				W		85-66			730
AS	SISTS		Ę	572	49	1			01/19/19		ENTU						L		80-82			121
A	ssists per game			4.3	12.			*	01/22/19		South						L		77-80			857
TU	RNOVERS			466	68			*	01/26/19		Missis		State				L		84-92			063
Т	urnovers per game	vers per game 11.7 17.1 * 01/30/19 MISSOURI							W		92-58 84-63			213 121								
	urnover margin			5.5		-		*	02/02/19 02/05/19		ORID						W		04-00 76-62			714
	ssist/turnover ratio			1.2	0.			*	02/09/19	at	LSU						L		78-83			004
-	EALS			369	22				02/13/19		EMIS						L		55-60		7	337
	teals per game			9.2	5.				02/16/19		Vande						W		64-53		11	287
	OCKS			190	14			*	02/20/19 02/23/19		RKANS Kentu						W		79-56 53-80	)	22	493 427
	locks per game			4.8	3.				02/23/19		Georg						Ŵ		78-75		23	837
	TENDANCE ome games-Avg/Game		1386 17-81		35939 11-1281			*	03/02/19	MI	SSISS	SIPPI	STAT	E			Ŵ		80-75	5	9	121
	eutral site-Avg/Game		17-0	100	12-1820				03/05/19		Alaba						W		66-60		11	865
IN	outar site / wg/ Game			-	12-1020	0			03/09/19								W		84-80		9 <sup>-</sup>	121 720
Sco	ore by Periods 1	st 2n	d OT	Т	<u>otals</u>				03/14/19 03/15/19		Misso		olina				W W		81-71 73-64			720 490
		92 165			3188				03/16/19		Florid						W		65-62		20	933
		71 145			2750			#	03/17/19	VS	Tenn	essee					W		84-64	1	194	452
								+	03/21/19		New		o St.				W		78-77		16	576
									03/23/19 03/29/19		Kansa North		lina				W W		89-75 97-80		1/	792 385
									03/29/19		Kentu		ma				vv Wo		97-00 77-71		17	174
									04/06/19		Virgin						L		62-63		72	711
											-											

# 2018-19 SEC STATS



Auburn Basketball Auburn Combined Team Statistics (as of Apr 11, 2019) Conference games only



Overall record: 11-7 Conf: 11-7 Home: 7-2 Away: 4-5 Neutral: 0-0

					Total		3-Poir	nt	F-Thro	W		Rebou	unds										
##	Player	gp-gs	min	avg	fg-fga	fg%	3fg-fga	3fg%	ft-fta	ft%	off	def	tot	avg	pf	dq	а	to	blk	stl	pts	avg	
02	BROWN, Bryce	18-18	575	31.9	90-207	.435	63-145	.434	44-52	.846	7	25	32	1.8	25	0	26	34	0	18	287	15.9	
01	HARPER, Jared	18-18	607	33.7	82-204	.402	43-120	.358	70-88	.795	6	34	40	2.2	33	0	94	43	0	23	277	15.4	
05	OKEKE, Chuma	18-18	543	30.2	84-172	.488	26-66	.394	35-48	.729	48	79	127	7.1	28	0	30	30	20	25	229	12.7	
24	MCLEMORE, Anfernee	18-14	356	19.8	53-112	.473	22-58	.379	12-17	.706	12	59	71	3.9	62	3	7	16	17	6	140	7.8	
10	DOUGHTY, Samir	18-14	452	25.1	38-89	.427	22-51	.431	16-21	.762	12	41	53	2.9	47	0	27	28	3	26	114	6.3	
04	DUNBAR, Malik	17-4	311	18.3	35-82	.427	17-47	.362	17-29	.586	12	44	56	3.3	35	0	10	17	9	18	104	6.1	
00	SPENCER, Horace	18-1	285	15.8	31-67	.463	1-4	.250	18-28	.643	32	41	73	4.1	53	4	8	17	14	13	81	4.5	
50	WILEY, Austin	9-3	96	10.7	8-26	.308	0-1	.000	14-25	.560	13	20	33	3.7	20	0	0	8	5	1	30	3.3	
03	PURIFOY, Danjel	15-0	170	11.3	17-47	.362	9-27	.333	6-8	.750	6	20	26	1.7	17	0	9	6	0	9	49	3.3	
12	MCCORMICK, J'Von	18-0	186	10.3	21-41	.512	3-5	.600	12-19	.632	6	9	15	0.8	15	0	23	11	2	10	57	3.2	
21	WILLIAMS, Devontae	2-0	1	0.5	1-1	1.000	1-1	1.000	0-0	.000	0	0	0	0.0	0	0	0	0	0	0	3	1.5	
20	PARKER, Myles	6-0	5	0.8	1-3	.333	0-0	.000	1-1	1.000	0	1	1	0.2	0	0	0	0	0	0	3	0.5	
41	BLACKSTOCK, Cole	4-0	2	0.5	0-0	.000	0-0	.000	1-2	.500	1	0	1	0.3	2	0	1	0	0	0	1	0.3	
33	MAASDORP, Chase	4-0	2		0-1	.000	0-0	.000	0-0	.000	0	0	0	0.0	1	0	0	1	0	0	0	0.0	
14	COOK. Preston	2-0	2	1.0	0-1	.000	0-0	.000	0-0	.000	1	0	1	0.5	0	0	0	0	0	0	0	0.0	
22	MACOY, Will	5-0	6	1.2	0-0	.000	0-0	.000	0-0	.000	0	1	1	0.2	0	0	1	1	0	0	0	0.0	
54	COLLIER, Thomas	2-0	1	0.5	0-0	.000	0-0	.000	0-0	.000	0	0	0	0.0	0	0	0	0	0	0	0	0.0	
	Team	_	-								27	30	57		2			3					
	Total	18	3600		461-1053	.438	207-525	.394	246-338	.728	183	404	587	32.6	340	7	236	215	70	149	1375	76.4	
	Opponents	18	3600		432-982	.440	144-430	.335	277-390	.710	203	453	656	36.4	308	-	225	277	69	115	1285	71.4	
	AM STATISTICS			AU	OF				Date		ppone								Scor			Att.	
				375	128				01/09/19		Ole N						L		67-8			241	
	oints per game coring margin			′6.4 ·5.0	71	.4			01/12/19								W		93-7			121	
	ELD GOALS-ATT		461-1		432-98	32			01/16/19 01/19/19		at Texas A&M KENTUCKY						W						
	ield goal pct			438	.44				01/19/19		South		lina				L	L 80-82 L 77-80					
	POINT FĠ-ATT		207-		144-43	30			01/26/19		Missi						L					063	
	-point FG pct			394	.33				01/30/19		ISSOL						w						
	pt FG made per game			1.5		.0		*	02/02/19	Al	LABAN	ЛA					W		84-63		9121		
	EE THROWS-ATT		246-		277-39				02/05/19		ORID	A					W		76-62				
	ree throw pct			728	.71 15				02/09/19		at LSU						L		78-83		12004		
	-Throws made per game BOUNDS			3.7 587	65				02/13/19								L	55-60 64-53					
	ebounds per game			32.6	36				02/16/19 02/20/19		Vande RKAN						W		64-53 79-56		11287 7493		
	ebounding margin			-3.8		-			02/20/19		Kentu						VV L		53-8			+93 427	
	SISTS			236	22	25			02/20/10		Coorr	,							70 7			121 227	

REBOUNDS	587	656
Rebounds per game	32.6	36.4
Rebounding margin	-3.8	-
ASSISTS	236	225
Assists per game	13.1	12.5
TURNOVERS	215	277
Turnovers per game	11.9	15.4
Turnover margin	+3.4	-
Assist/turnover ratio	1.1	0.8
STEALS	149	115
Steals per game	8.3	6.4
BLOCKS	70	69
Blocks per game	3.9	3.8
ATTENDANCE	75362	107311
Home games-Avg/Game	9-8374	9-11923
Neutral site-Avg/Game	-	0-0
Cooro by Doriodo 1st	and Totala	

Score by Periods	1st	2nd	Totals
Auburn	662	713	1375
Opponents	616	669	1285

\* = Conference game

\* 02/27/19

\* 03/02/19

\* 03/05/19

\* 03/09/19

! = Maui Invitational (Lahaina, Hawaii)

# = SEC Tournament (Nashville, Tenn.)

at Georgia

at Alabama

TENNESSEE

MISSISSIPPI STATE

+ = NCAA Tournament First/Second Rounds (Salt Lake City, Utah)

78-75

80-75

66-60

84-80

W

W

W

W

7837

9121

11865

9121

& = NCAA Tournament Sweet 16/Elite Eight (Kansas City, Mo.)

^ = NCAA Tournament Final Four (Minneapolis, Minn.)