# **COLGATE RAIDERS** 2019-20 MEN'S BASKETBALL GAME NOTES



## GAME 4: COLGATE AT #22 AUBURN | 7 P.M. | MONDAY, NOV. 18, 2019 | AUBURN ARENA (9,121) | AUBURN, ALA.

# GAMEDAY INFORMATION

**COLGATE RAIDERS** 1-2 | 0-0 PATRIOT LEAGUE

VS

**#22 AUBURN TIGERS** 4-0 | 0-0 SEC



#### MEDIA INFORMATION

Vatch	SEC Network
PxP, Color	. Roy Philpott, Mark Wise
ive Stats	AuburnTigers.com
n-Game Updates	@ColgateMBB

### THREE POINTERS

- Colgate and Auburn meet for the first time Monday night in the 2019 Roman Legends Classic presented by Old Trapper. This is the third straight Power Five matchup on the road for the Raiders.
- Rapolas Ivanauskas is averaging 14.3 points per game to lead four Raiders in double figures. Will Rayman is averaging 12.7 points and 8.3 rebounds and is shooting over 54 percent (13-of-24) from the field.
- Colgate's most recent SEC opponent was then-ranked No. 6 and second-seeded Tennessee in the first round of last year's NCAA Tournament. Jordan Burns sank eight treys and scored 32 points, the most Tennessee had allowed to a single player all season, but the Raiders fell to the Volunteers in a narrow 77-70 decision.

# PROJECTED STARTING LINEUP

	#0 Nelly Cummings Jr.   G   6-0   180	PPG 10.7	RPG 1.7	APG 2.7	MPG 33.3	NOTES: Scored 16 points in debutone of four Raiders to finish in double figures started 7-of-7 from the floorset his career high mark with seven field goals made.
	#1 Jordan Burns Jr.   G   6-0   175	PPG 12.3	RPG 3.3	APG 3.3	MPG 33.0	<b>NOTES:</b> Led Colgate with 12 points at Syracuseconnected on four 3-pointers dropped 32 points in the NCAA Tournament against Tennessee with eight 3-pointers.
	#10 Will Rayman Sr.   F   6-9   215	PPG 12.7	RPG 8.3	APG 1.0	MPG 32.3	<b>NOTES:</b> Posted first double-double of the season against NJITtied career high with 12 rebounds and scored 18 pointsmoved into eighth on Colgate's all-time scoring list.
	#15 Tucker Richardson So.   G   6-5   205	PPG 9.0	RPG 3.0	APG 1.0	MPG 30.7	NOTES: Paced Colgate with 16 points at Clemsonconnected on 4-of-7 from down- town and finished 6-of-9 from the field hauled in three rebounds.
FOLBATE	#25 Rapolas Ivanauskas Sr.   F   6-10   230	PPG 14.3	RPG 7.3	APG 4.0	MPG 32.7	<b>NOTES:</b> Finished in double figures for the 14th time in last 15 games in season opener against NJITscored five points and hauled in nine rebounds against Syracuse.

# **RAIDER RESERVES**

No.	Name	Pos.	Ht.	Wt.	PPG	RPG	APG	MPG
2	Zach Light	G	6-3	195	1.0	0.0	1.0	3.5
3	Pearson Parker	G	6-1	185	-	-	-	
4	Ryan Moffatt	G	6-6	210	1.0	1.5	0.0	10.5
5	David Maynard	G	6-4	190	3.0	0.0	0.0	8.5
<u>12</u>	Blake Henry	F	6-8	225	-	-	-	
<u>13</u>	Jack Ferguson	G	6-3	175	4.3	2.3	0.7	16.0
<u>14</u>	Keegan Records	F	6-10	235	0.7	1.0	0.3	6.3
22	Malcolm Bailey	F	6-10	200	-	-	-	_
<u>23</u>	Milan Williams	G	6-3	210	-	-	-	-

## 2019-20 SCHEDULE

Date	Opponent	Time/Result
NOVEM		
6	NJIT	W, 80-75
10	at Clemson	L, 68-81
13	at Syracuse	L, 54-70
18	at Auburn^	7 p.m.
21	CORTLAND <sup>^</sup>	7 p.m.
24	Cal State Northridg	
26	at Green Bay^	8 p.m.
30	SIENA	2 p.m.
		2 p
DECEM	BER	
4	at Binghamton	7 p.m.
8	at Niagara	1 p.m.
11	CORNELL	7 p.m.
14	at Cincinnati	7 p.m.
22	COLUMBIA	12 p.m.
	COLONIDIA	12 p.m.
JANUAF		7
2	AMERICAN*	7 p.m.
6	at Army*	7 p.m.
8	LOYOLA*	7 p.m.
11	at Navy*	4 p.m.
15	at Lafayette*	11 a.m.
18	<b>BOSTON UNIVERSI</b>	
20	BUCKNELL*	7 p.m.
25	at American*	2 p.m.
29	LAFAYETTE*	7 p.m.
25		7 p.m.
FEBRUA	RY	2
1	at Holy Cross*	2 p.m.
5	at Lehigh*	7 p.m.
8	NAVY*	2 p.m.
10	at Boston Universit	y* 7 p.m.
16	at Loyola*	2 p.m.
19	LEHIGH*	7 p.m.
23	HOLY CROSS*	2 p.m.
26	at Bucknell*	•
20 <b>29</b>	ARMY*	7 p.m. <b>12 p.m.</b>
23		12 p.m.
MARCH		
3	PL First Round	TBA
5	PL Quarterfinals	TBA
8	PL Semifinals	TBA
11	PL Championship	TBA
^ Le	egends Classic Tournam	nent Games
	* Patriot League Ga	
	HOME GAMES IN B	
	All Times Easter	
	All times caster	
	RAIDERS SOCI	AL MEDIA
		-
Instagra	ım@	ColgateMBB

#### **ATHLETIC COMMUNICATIONS**

Hashtag .....#GoGate

MBB ContactJordan Doroshenko
Office Phone (315) 228-7860
Cell Phone (315) 750-6105
Emailjdoroshenko@colgate.edu

AAN
roman
I ECEND

GOCOLGATERAIDERS.COM

**INSIDE THE SERIES** 

Overall ..... First Meeting At Colgate ..... N/A At Auburn ..... First Meeting Neutral.....N/A Last Meeting.....N/A

PxP, Color	Roy Philpott, Mark Wise
Live Stats	AuburnTigers.com
In-Game Updates	@ColgateMBB

JANU	ARY	
2	AMERICAN*	7 p.m.
6	at Army*	7 p.m.
8	LOYOLA*	7 p.m.
11	at Navy*	4 p.m.
15	at Lafayette*	11 a.m.
18	<b>BOSTON UNIVERSITY*</b>	2 p.m.
20	BUCKNELL*	7 p.m.
25	at American*	2 p.m.
20		7

# PAGE 2 | GAME 4 | COLGATE AT AUBURN

#### A COLGATE WIN WOULD...

- » Be its first win over an SEC opponent since Dec. 1,
- 1995, when the Raiders defeated Ole Miss, 53-51. » Give the Raiders their first road win of the season.
- » Be the program's first win over a ranked opponent.

#### MATCHUP PREVIEW

- » Colgate returns to the hardwood Monday to take on No. 22 Auburn in its third consecutive trip to a Power Five opponent. This will be the first head-tohead matchup between the two teams.
- »The Raiders have four players averaging double figures. Rapolas Ivanauskas leads the way at 14.3 points per game, while Will Rayman is averaging 12.7 points and is hauling in 8.3 boards per game.
- » Jordan Burns has hit double digits in each of the first three games of the season. Burns led the Raiders with 12 points at Syracuse last Wednesday.
- » Auburn comes in 4-0 after dispatching Cal State Northridge 116-70 on Friday night.

»SeniorSamirDoughtycomesinaveraging 18.5 points per game after dropping 33 on Friday night. Three Tigers are averaging double figures this season.

#### COLGATE VS THE SEC

OVERALL	<u>3-6</u>
vs. Vanderbilt	0-1
vs. Tennessee	2-1
vs. Missouri	0-1
vs. Mississippi State	0-1
vs. Mississippi	1-0
vs. Louisiana State	0-2

#### PICKING UP WHERE WE LEFT OFF

- » Colgate is coming off a tough 70-54 loss to Syracuse on Wednesday night at the Carrier Dome.
- » The Raiders jumped out to an early 9-1 lead behind 3-pointers from Tucker Richardson, Will Rayman, and Jack Ferguson inside the first six minutes.
- » The two teams were tied 24-24 after back-to-back triples from Nelly Cummings and Jordan Burns, but Syracuse shot back with a 7-1 run to lead 31-25 at the end of the first half.
- » Syracuse took control in the second half, extending its lead to as many as 24 down the stretch. Jordan Burns got hot late, connecting on three of his four 3-pointers down the stretch to cut the deficit, but the Orange held on to preserve the 70-54 victory.
- » Colgate knocked down a season-high 13 3-pointers on 41 attempts in the defeat. Six different players connected from beyond the arc for the Raiders.
- »Rapolas Ivanauskas dished out a career-high six assists and finished with nine rebounds for Colgate.
- » Jordan Burns with 12 points reached double figures for the third straight game to start the season.

#### DEFENDING CHAMPS

- » Colgate claimed its first Patriot League regular season and tournament titles since 1996 last season, setting program records in total wins (24) and league victories (13) while going 15-1 at home.
- »The Raiders started the season 5-5 in Patriot League play before rattling off eight straight wins in the regular season to earn a share of the regular-season title with Bucknell.
- » Colgate won the tiebreaker and No. 1 seed in the Patriot League Tournament, extending its winning streak to 11 with playoff wins over Boston U., Navy, and Bucknell. The Raiders put it all together in the championship game with a 94-80 thrashing of the two-time defending champion Bison.

#### DANCED OUR SHOES OFF

- » Colgate earned the No. 15 seed in last year's NCAA Tournament and nearly stole the hearts in Columbus, Ohio, with a Cinderella effort.
- » The Raiders went toe-to-toe with No. 6 Tennessee in the first round, eventually falling by a final score of 77-70. Colgate roared back from a 16-point deficit and claimed a 52-50 lead in the second half.
- » Tennessee regained a slight advantage but the Raiders were within striking distance, 67-64, until Admiral Schofield hit back-to-back 3-pointers in the final two minutes to seal the win for the Vols.

#### **BURNS, BABY, BURNS**

- »Jordan Burns set a Patriot League Championship record with 35 points in last year's title win over Bucknell at Cotterell Court. He stole the show on 10-of-16 from the field and 6-of-9 from distance.
- » He followed that up with a game-high 32 points against Tennessee in the first round of the NCAA Tournament. Burns set personal bests in both field goals made (12-of-20) and 3-pointers (8-of-13).
- »His 32 points were the second-most in any NCAA Tournament game last season, and it landed him a clip on CBS' infamous One Shining Moment.

#### EYES ON IVANAUSKAS

- » Coming off an AP All-American Honorable Mention season, Rapolas Ivanauskas was named to the Lou Henson Award Watch List to start 2019-20.
- » Ivanauskas was Colgate's first Patriot League Player of the Year since Adonal Foyle in 1997 and averaged 15.9 points and 7.8 rebounds per game. His points total (558) and rebound average were the highest marks for a Raider since Foyle in 1997.
- » He opened the season with 24 points against NJIT -- his 12th career game of 20 or more points.

#### **EVERYBODY LOVES RAYMAN**

- » Will Rayman is closing in on a pair of all-time records during his senior season. He recently passed Jack Nichols '57 for eighth in career points and became just the fifth Raider ever to connect on 200 3-pointers in their career. He was the first Colgate player in history to go 7-of-7 from beyond the arc in a victory over Loyola last season on Feb. 9.
- » Rayman for his career in averaging 41.9 percent (203-of-485) from 3-point range, which would rank him No. 1 in program history. Nate O'Neil '94 holds the record with a 41.4 clip (116-of-280).
- » He's connecting on 66.7 percent (6-of-9) of his attempts from distance to start this season.

Colgate All-Time Scoring Leaders						
# Player	Years	Points				
5. Pat Campolieta	1999-02	1,616				
6. Bob Duffy	1959-62	1,591				
7. Jonathan Stone	1988-92	1,511				
8. Will Rayman	2017-pr.	1,444				
9. Jack Nichols	1954-57	1,411				

#### Career 3-Pointers Made

#	Player	Years	Games	3FGM
1.	Kyle Roemer	2005-10	115	267
2.	Seth Schaeffer	1995-98	108	266
3.	Tucker Neale	1993-95	87	248
4.	Jordan Swopshire	2016-18	95	206
5.	Will Rayman	2017-pr.	103	203

#### **QUICK FACTS**

#### **University Information**

Location	Hamilton, N.Y.
Founded	
Enrollment	2,927
Nickname	Raiders
School Colors Mar	oon, Gray, and White
President	Brian W. Casey
VP, Director of Athletics	Nicki Moore
Men's Basketball Administrator	Laura Sgrecci
Home Arena (Capacity)C	Cotterell Court (1,750)
Conference	Patriot League
Athletic Dept. Phone	(315) 228-7611
Ticket Office Phone	(315) 228-7600

#### **Basketball Staff**

Head Coach Matt Langel (Penn	'00)
Assistant Coach Dave Klatsky (Penn	'03)
Assistant Coach Mike Jordan (Penn	'00)
Assistant Coach Pat Moore (Colgate	'15)
Director of Operations Pat Stasiak (Cortland	'17)
Athletic TrainerLeslie Cowen (Michigan St.	'06)
Strength CoachPaul Helsel (Alabama	'94)

#### Program History

• •
Affiliation NCAA Division I
ConferencePatriot League
First Season of Basketball1900
Total Seasons
NCAA Tournament Appearances 3 (1995, 1996, 2019)
PL Regular Season Titles4 (1994, 1995, 1996, 2019)
PL Tournament Titles 3 (1995, 1996, 2019)
All-Americans
Walter Runge, Leon Campbell, Emil Schradieck,
Howard Boilerman, Ernest Vandeweghe, Bob Duffy,
Mike Ferrara, Adonal Foyle

#### **Team Information**

2018-19 Record24-11
Patriot League Record/Finish13-5, 1st
Starters Returning4
Burns, Ivanauskas, Rayman, Richardson
Starters Lost1
Letterwinners Returning9
Letterwinners Lost5
Amiel, Batt, Baxter, Lindgren, Regisford
Newcomers6
Bailey, Henry, Lynch-Daniels, Moffatt, Parker, Records

#### **On the Airwaves**

Flagship RadioWKXZ-FM, 93.9
Play-By-Play Announcer Eric Malanoski
Color AnalystJeff Bishop
Location Oneonta, N.Y

#### Athletic Communications

Asst. Director/MBB ContactJordan Doroshenko
Director of Athletic Communications John Painter
Colgate Athletics Twitter@ColgateAthletic
Men's Basketball Twitter@ColgateMBB

@ColgateMBB

Champions in the Classroom and Division I Athletics

# PAGE 3 | GAME 4 | COLGATE AT AUBURN

#### WHO'S RETURNING?

- » Colgate returns its top five leading scorers from a season ago, and the Raiders add junior Bowling Green transfer Nelly Cummings who sat out last season due to NCAA transfer regulations.
- » Those returning scoring leaders include Jordan Burns, Will Rayman, Tucker Richardson, Rapolas Ivanauskas, and Jack Ferguson. The first four were starters and earned All-League honors last season.
- » Zach Light is back for his sophomore campaign after seeing action in 15 games as a freshman last
- season. Light shot 50 percent from the field (6-for-12) in limited time, averaging 1.1 points per game. » Other returners include David Maynard and Milan Williams, who were both sidelined all of last season

with Achilles tears. Both of their injuries occurred in the spring of 2018.

#### Colgate Returning Leading Scorers (2018-19 Stats)

#	Name	GP-GS	PPG
1.	Jordan Burns	30-30	16.3
2.	Rapolas Ivanauskas	35-35	15.9
3.	Will Rayman	35-35	13.1
4.	Tucker Richardson	35-32	8.1
5.	Jack Ferguson	35-0	7.2

Single-season assists record (157)
Colgate's First PL Player of Year since 1997
Best single-game 3PT% (7-for-7, 2/9/19)
Freshman season assists record (132)

2018-19 NOTES/RECORDS

At least one 3-pointer in 30 of 35 games

#### FRESH FACES

» Colgate welcomes four freshmen in Malcolm Bailey, Ryan Moffatt, Pearson Parker, and Keegan Records to this season's squad. Junior transfers include Blake Henry (Foothill College) and Oliver Lynch-Daniels (Houston Baptist), giving the Raiders six newcomers to the 2019-20 team.

Colgate Newcomers					
# Name	Yr.	Pos.	Ht.	Wt.	Hometown
3 Pearson Parker	Fr.	G	6-1	185	Los Angeles, Calif.
4 Ryan Moffatt	Fr.	G	6-6	210	Lancaster, Pa.
12 Blake Henry	Jr.	F	6-8	225	Menlo Park, Calif.
14 Keegan Records	Fr.	F	6-10	235	South Kingstown, R.I.
22 Malcolm Bailey	Fr.	F	6-10	200	Stratford, Ontario
33 Oliver Lynch-Daniels	Jr.	G	6-2	190	Chapel Hill, N.C.

#### TRIP OF A LIFETIME

- » Colgate experienced the trip of a lifetime with 10 days in Italy Aug. 8-17. The Raiders during their tour spent days in Rome, Florence, Pisa, Cinque Terre, and Siena as part of their first tour since Spain 2015.
- » Players, coaches, staff, and family members experienced panoramic guides, landmark tours, and a unique culture through various daily activities. The Raiders capped the trip off with a perfect 3-0 record on the court with dominant victories against local semi-professional programs.
- » Head Coach Matt Langel's key takeaways from the trip were the importance of foreign trips to the team's chemistry and the overall depth of the roster.

#### SCHEDULE AT A GLANCE

- » Colgate has another difficult non-conference schedule, featuring three Power Five opponents and three teams coming off NCAA Tournament Appearances. The Raiders right out of the gates open a three-game road swing at Clemson, Syracuse, and Final Four participant Auburn Nov. 10-18.
- » Later in December, Colgate visits two-time defending AAC Champion Cincinnati, who was with the Raiders in the Columbus region of last season's NCAA Tournament.
- » The Raiders for the first time are competing in the Legends Classic presented by Old Trapper, and will play two games in Green Bay, Wis., against Cal State Northridge and the host Phoenix (Nov. 24-26).

#### FOUR GAMES TO AIR NATIONALLY ON CBS SPORTS NETWORK

- » Colgate's four nationally-televised games matches Army for the most in the league. The two teams meet for the first CBS Sports Network game of the conference season on Monday, Jan. 6, in West Point.
- » CBSSN is coming to Hamilton when the Raiders host Bucknell on Monday, Jan. 20, in what will be the first matchup since Colgate knocked off the Bison 94-80 in the Patriot League Championship March 13.
- » Colgate road games at Holy Cross (Feb. 1) and Boston University (Feb. 10) will both be aired on CBSSN. The Patriot League announced a flex game on the final day of the regular season on Saturday, Feb. 29. The league semifinals and championship will both be aired on CBSSN for the ninth consecutive season.

#### PRESEASON RANKINGS

- » Colgate was the unanimous favorite in the Patriot League Preseason Poll. The Raiders were picked to repeat with all the possible first place votes. Bucknell was picked second, while American rounded out the top three in the poll conducted by the league's head coaches and sports information directors.
- » Jordan Burns was the only junior on the Preseason All-League Team and he was joined by teammate Rapolas Ivanauskas. The duo helped lead the Raiders to their first championship in 23 years last season.

### TALE OF THE TAPE

CATEGORY	COLGATE	AUBURN
Points Per Game	67.3	86.3
Points Per Game Allowed	75.3	69.8
Scoring Margin	-8.0	+16.5
Field Goal Pct.	41.5	50.4
Field Goal Pct. Defense	49.4	<u>39.3</u>
<u>3PT Field Goal Pct.</u>	34.0	38.1
3PT Field Goal Pct. Defens	e 33.3	35.6
3PT Made Per Game	10.7	10.0
Free Throw Pct.	84.8	68.4
Rebounds Per Game	31.0	41.8
Rebounds Per Game Allowed	d 35.7	32.8
Rebounding Margin	-4.7	+9.0
Assists Per Game	13.7	16.0
Turnovers Per Game	14.7	14.5
Assist-Turnover Ratio	0.9	-0.2

#### INSIDE THE SERIES

Overall	N/A
Series BeganI	N/A
Last MeetingI	N/A
Current Streak I	N/A
Last Raiders Win I	N/A
Last Tigers Win I	N/A
Against Auburn at HomeI	N/A
Against Auburn on the RoadI	N/A
Against Auburn at Neutral SiteI	N/A

#### PREVIOUS MEETINGS

#### **PRESEASON ALL-PATRIOT**

Preseason Player of the Year

Sa'eed Nelson, American, Sr.

#### All-Patriot League Team

Sa'eed Nelson, American, Sr.

Max Mahoney, Boston University, Sr.

#### Jordan Burns, Colgate, Jr.

Rapolas Ivanauskas, Colgate, Sr.

Andrew Kostecka, Loyola Maryland, Sr.

#### Patriot League Preseason Poll

- 1. Colgate, 162 points (18 first-place votes)
- 2. Bucknell, 130
- 3. American, 126 (2)
- 4. Loyola Maryland, 98
- 5. Boston University, 97
- 6. Army West Point, 86
- 7. Lehigh, 84
- 8. Lafayette, 55
- 9. Navy, 41
- 10. Holy Cross, 21

# PAGE 4 | GAME 4 | COLGATE AT AUBURN

# COLGATE WHEN...

Played at home	1-0
Played on the road	0-2
Played at a neutral location	0-0
Led at the half	1-0
Trailed at the half	0-2
Was tied at the half	0-0
Went to overtime	0-0
Went to double overtime	0-0
Scored 90 or more points	0-0
Scored 80-89 points	1-0
Scored 70-79 points	0-0
Scored 60-69 points	0-1
Scored 50-59 points	0-1
Scored fewer than 50 points	0-0
Allowed 90 or more points	0-0
Allowed 80-89	0-1
Allowed 70-79	1-1
Allowed 60-69	0-0
Allowed 50-59	0-0
Allowed fewer than 50 points	0-0
Shot 50% or more	1-0
Shot 40-49%	0-1
Shot 30-39%	0-1
Shot under 30%	0-0
Allowed 50% or more	0-2
Allowed 40-49%	1-0
Allowed 30-39%	0-0
Allowed under 30%	0-0
Shot better from the field	1-0
Shot same/worse from the field	0-2
Shot better from the FT line	2-1
Shot same/worse from the FT line	0-0
Outrebounded Opponents	1-0
Was Outrebounded	0-2
Tied opponent in rebounding	0-0
Committed fewer turnovers	0-0
Committed more turnovers	1-2
Turnovers are even	0-0
Games decided by 1-4 points	0-0
Games decided by 5-9 points	1-0
Games decided by 10+ points	0-2

<b>By Month</b> November
December
January
February
March
By Day
Sunday
Monday
Tuesday
Wednesday
Thursday
Friday
Saturday
Vs. The Conferences
AAC
ACC
America East
America East Atlantic Sun
America East Atlantic Sun Big Ten
America East Atlantic Sun Big Ten Big West
America East Atlantic Sun Big Ten Big West SUNYAC
America East Atlantic Sun Big Ten Big West SUNYAC Horizon
America East Atlantic Sun Big Ten Big West SUNYAC
America East Atlantic Sun Big Ten Big West SUNYAC Horizon Ivy League
America East Atlantic Sun Big Ten Big West SUNYAC Horizon Ivy League MAAC
America East Atlantic Sun Big Ten Big West SUNYAC Horizon Ivy League MAAC SEC

1-2

0-0 0-0

0-0

0-0

0-1 0-0

0-0

1-1

0-0

0-0

0-0

0-0

0-2

0-0

1-0

0-0

0-0 0-0

0-0

0-0

0-0

0-0 0-0

RAIDERS...

#### MISCELLANEOUS SEASON HIGHS...

ints in First Half41 1/6 vs NJIT
ints in Second Half39 1/6 vs NJIT
ad at Halftime9 (41-32) 1/6 vs NJIT
ficit at Halftime8 (38-30) 1/10 at Clemson
argin of Victory5 (80-75) 1/6 vs NJIT
argin of Defeat16 (70-54) 1/13 at Syracuse



# 2019-20 PATRIOT LEAGUE STANDINGS

I					
		LEA	GUE	OVE	RALL
	TEAM	W-L	PCT.	W-L	PCT.
	Bucknell	0-0	.000	2-1	.667
	Lafayette	0-0	.000	2-1	.667
	Navy	0-0	.000	2-1	.667
	Lehigh	0-0	.000	2-2	.500
	American	0-0	.000	1-2	.333
	Army	0-0	.000	1-2	.333
	Boston Univ.	0-0	.000	1-2	.333
	Colgate	0-0	.000	1-2	.333
	Loyola	0-0	.000	1-2	.333
	Holy Cross	0-0	.000	0-3	.000



# **COLLEGE INSIDER MID-MAJOR TOP 25**

#	Team	Record	Points	Last	Conference
1.	Gonzaga (29)	2-0	773	1	West Coast
2.	Saint Mary's	1-0	746	2	West Coast
3.	ETSU	2-0	659	3	Southern
4.	Vermont	2-0	647	4	America East
5.	Liberty	2-0	628	6	ASUN
6.	New Mexico Sta	ate1-0	578	5	Western Athletic
7.	Furman	2-0	491	15	Southern
8.	Harvard	2-1	456	7	Ivy League
9.	<b>Bowling Green</b>	1-1	414	9	Mid-American
10.	Wright State	2-0	398	12	Horizon
11.	Colgate	1-1	354	11	Patriot
12.	Missouri State	1-1	348	10	Missouri Valley
13.	Charleston	2-0	337	17	Colonial
14.	BYU	1-1	303	13	West Coast
15.	UC Irvine	1-1	301	14	Big West
16.	UNCG	1-1	275	16	Southern
17.	Murray State	1-0	242	18	Ohio Valley
18.	Illinois State	2-0	211	NR	Missouri Valley
19.	North Dakota S	tate1-0	204	19	Summit
20.	Penn	1-1	159	20	Ivy League
21.	Belmont	0-1	138	8	Ohio Valley
22.	UCSB	1-1	133	21	Big West
23.	Toledo	1-1	122	23	Mid-American
24.	South Alabama	2-0	118	25	Sun Belt
25.	Northeastern	2-0	97	NR	Colonial

**OTHERS RECEIVING VOTES:** Northern Iowa 81, Delaware 76, Loyola Chicago 70, Iona 62, Hofstra 59, Pepperdine 53, Wofford 48, Buffalo 43, UTA 40, Bradley 35, NKU 34, Yale 34, South Dakota 30, Rider 26, Oakland 24, South Dakota State 22, Radford 19, Southern Utah 19, Central Michigan 18, Montanta State 18, Georgia Southern 17, Nicholls State 14, Santa Clara 12, Eastern Washington 11, Drake 9, UNCW 9, Bucknell 8, Charleston Southern 7, UC Riverside 7, Sam Houston State 6, Dartmouth 5, Akron 4, Indiana State 4, Lipscomb 4, Little Rock 4, Stephen F. Austin 4, Montana 3, Ohio 2, Merrimack 1, Prairie View A&M 1.

@ColgateMBB

Champions in the Classroom and Division I Athletics

🖸 @ColgateMBB

PAGE 5   GAME 4   COLGATE AT AU	BURN
SINGLE GAME RECORDS	THE LAST TIME
Points Jonathan Stone52	A Colgate Team
March 2, 1992	Scored 100 or more points 12/22/17 vs. Pitt-Bradford
Rebounds 2 players - most recently Jack Nichols26 Dec. 8, 1956	Colgate wins, 103-52
Assists	Allowed 100 or more points 12/2/16 at The Citadel The Citadel wins, 108-101
4 players - most recently Joe Hoban13 Jan. 2, 2011	Scored 90 or more points
<b>Steals</b> Mike Boswell10	3/14/19 vs Bucknell (PL Championship) Colgate wins, 94-80
Jan. 10, 1987	Allowed 90 or more points 1/16/19 at Army
Blocks Adonal Foyle12	Army wins, 91-81
Feb. 5, 1997 FG Made	Won in overtime 2/16/19 at American
Don Ward	Colgate wins, 83-81
FG Att.	1/26/19 vs. Loyola Loyola wins, 79-72
2 players - most recently Bob Duffy	Played two overtimes 11/13/15 vs. Cornell
FG% (Min. 10 attempts) Chris Fagan92.3% (12-of-13)	Cornell wins, 101-98
Jan. 11, 1977	Played three overtimes 2/22/15 at Loyola
<b>3FG Made</b> Tucker Neale9 Feb. 2, 1994	Loyola wins, 80-78
3FG Att.	Shot 60 percent or better from the field 12/12/17 vs NJIT Colgate wins, 87-76
Kyle Roemer17 Feb. 24, 2010	Made more than 35 field goals in a game
FT Made Rich Lebel20	2/23/19 vs Navy (37) Colgate wins, 93-71
Jan. 29, 1972	ColEate Wills, 33-71
FT Att.	

# THE LAST TIME...

#### A Colgate Player...

Scored at least 25 points in a game Jordan Burns (32) 3/22/19 vs Tennessee (NCAA Tournament)

Scored at least 30 points in a game Jordan Burns (32) 3/22/19 vs Tennessee (NCAA Tournament)

Scored at least 35 points in a game Jordan Burns (35) 3/13/19 vs Bucknell (PL Championship)

Scored at least 40 points in a game Tucker Neale (41) 2/25/95 vs Lafayette

Scored at least 50 points in a game Jonathan Stone (52) 3/2/92 vs Brooklyn

Recorded at least 15 rebounds in a game Malcolm Regisford (16) 12/22/16 at Duquesne

Recorded at least 20 rebounds in a game Adonal Foyle (22) 1/25/95 vs Army

Had a Double-Double Will Rayman (18 pts, 12 rebs) 11/6/19 vs NJIT

Had a Triple-Double Adonal Foyle (34 pts., 15 reb., 10 blk.) 2/12/97 vs Army

# RAIDERS GAME-BY-GAME LEADERS (2019-20)

#### **Games Led Colgate in Scoring**

Burns	. 1
Ivanauskas	. 1
Richardson	
	• •

Rich Lebel ......23

#### **Games Led Colgate in Rebounds**

Burns	. 1
Rayman	. 1
Ivanauskas	. 1

#### **Games Led Colgate in Assists**

Burns	. 1
Cummings	. 1
Ivanauskas	
Tranauskas	• +

Games Double-Figure Scoring	
Burns	. 3
Cummings	. 2
Ivanauskas	2
Rayman Richardson	. 2
Richardson	. 1
Games With 20 or more Points Ivanauskas Games win 10 or more Rebounds	
Rayman	. 1
Double-Doubles Rayman	



# 2019-20 COLGATE MEN'S BASKETBALL ROSTER

No.	Name	Yr.	Pos.	Ht.	Wt.	Hometown	High School (Previous School)
0	Nelly Cummings	Jr.	G	6-0	180	Midland, Pa.	Lincoln Park (Bowling Green)
1	Jordan Burns	Jr.	G	6-0	175	San Antonio, Texas	John Marshall
2	Zach Light	So.	G	6-3	195	New York, N.Y.	Northfield Mount Hermon
3	Pearson Parker	Fr.	G	6-1	185	Los Angeles, Calif.	Phillips Exeter
4	Ryan Moffatt	Fr.	G	6-6	210	Lancaster, Pa.	Hempfield
5	David Maynard	Jr.	G	6-4	190	Herriman, Utah	Herriman
10	Will Rayman	Sr.	F	6-9	215	New York, N.Y.	Millbrook School
12	Blake Henry	Jr.	F	6-8	225	Menlo Park, Calif.	Menlo-Atherton (Foothill College)
13	Jack Ferguson	Jr.	G	6-3	175	Fort Wayne, Ind.	Homestead
14	Keegan Records	Fr.	F	6-10	235	South Kingstown, R.I.	St. Andrews
15	Tucker Richardson	So.	G	6-5	205	Flemington, N.J.	Hunterdon Central
22	Malcolm Bailey	Fr.	F	6-10	200	Stratford, Ontario	Ridley College
23	Milan Williams	Sr.	G	6-3	210	Detroit, Mich.	Detroit Country Day
25	Rapolas Ivanauskas	Sr.	F	6-10	230	Barrington, Ill.	Brewster Academy (Northwestern)
33	Oliver Lynch-Daniels	Jr.	G	6-2	190	Chapel Hill, N.C.	Oak Hill Academy

Head Coach: Matt Langel (Penn '00), 9th season Assistant Coach: Dave Klatsky (Penn '03), 9th season Assistant Coach: Mike Jordan (Penn '00), 8th season Assistant Coach: Pat Moore (Colgate '15), 2nd season Director of Basketball Operations: Patrick Stasiak (Cortland '17), 2nd season Athletic Trainer: Leslie Cowen (Michigan State '06) Strength and Conditioning Coach: Paul Helsel (Alabama '94)

# **PRONUNCIATION GUIDE**

Matt Langel: LANG-gull David Maynard: MAY-nerd Ryan Moffatt: MAH-fit

6-10

6-10

6-10

6-9 6-8

6-6

6-5 6-4 6-3 6-3 6-3 6-2 6-1 6-0 6-0 Rapolas Ivanauskas: RAP-oh-liss eye-ven-OW-skiss Will Rayman: RAY-min Milan Williams: ME-lahn

#### **BY HEIGHT**

Malcolm Bailey	
Rapolas Ivanauskas	
Keegan Records	
Will Rayman	
Blake Henry	
Ryan Moffatt	
Tucker Richardson	
David Maynard	
Jack Ferguson	
Zach Light	
Milan Williams	
Oliver Lynch-Daniels	
Pearson Parker	
Jordan Burns	
Nelly Cummings	

### **BY STATE/COUNTRY**

Indiana (1): Ferguson
Illinois (1): Ivanauskas
Pennsylvania (2): Cummings, Moffatt
Texas (1): Burns
California (2): Henry, Parker
Michigan (1): Williams
New Jersey (1): Richardson
New York (2): Light, Rayman
North Carolina (1): Lynch-Daniels
Utah (1): Maynard
Ontario (1): Bailey
Rhode Island (1): Records

# **BY CLASS**

Seniors (3): Ivanauskas, Rayman, Williams

Juniors (6): Burns, Cummings, Henry, Maynard, Ferguson, Lynch-Daniels

Sophomores (2): Light, Richardson

Freshmen (4): Bailey, Moffatt, Parker, Records



### PAGE 7 | GAME 4 | COLGATE AT AUBURN

# MATT LANGEL

» 2019 PATRIOT LEAGUE COACH OF THE YEAR

» 2019 ECAC COACH OF THE YEAR

» 2019 NABC DISTRICT 13 COACH OF THE YEAR

» 2018 PATRIOT LEAGUE COACH OF THE YEAR

#### Building a Winning Culture

Matt Langel continues to establish a winning tradition for a Colgate Basketball program that is competing for Patriot League championships.

Since arriving in Hamilton in 2011, Langel has mentored a Patriot League Player of the Year, Patriot League Defensive Player of the Year, 13 All-Patriot League Rookies of the Year, 13 All-Patriot League picks, four Patriot League All-Rookie members, four All-District honorees, and an AP All-American honorable mention.

The Raiders are 54-36 against Patriot League competition over the last five seasons. Colgate has finished in the top half of the Patriot League in each of the last five seasons, including a first-place finish in 2018-19 and two second-place finishes.

#### Professional Development

Langel has aided in the development of 13 professional basketball players, including recent student-athletes Alex Ramon '16, Austin Tillotson '16, Tom Rivard '18, Dylan Whitbread '18, Jordan Swopshire '18, Sean O'Brien '18, Jordan Robertson '18, and Francisco Amiel '19.

Colgate has rewarded Langel with back-to-back contract extensions after repeating as the Patriot League Coach of the Year and adding NABC District 13 and ECAC Coach of the Year honors in 2018-19.

#### Magical 2018-19 Season

The new deal comes after Colgate set program records in 2019 in wins (24), league wins (13), and home wins (15) on its way to its first Patriot League title since 1996. Langel, who is entering his ninth season at the helm, is now under contract through the 2026-27 season.

Colgate's magical 2018-19 season finished 24-11 overall and 13-5 in the Patriot League. Langel led Colgate back to the NCAA Tournament for the first time in 23 years with eight straight wins to claim the Patriot League regular-season title and No. 1 seed in the conference tournament.

Colgate went on to sweep the Patriot League Tournament, rallying the Hamilton community with triumphs over Boston University and Navy before dethroning two-time defending champion Bucknell 94-80 in front of a capacity Cotterell Court crowd in the championship game. The Raiders earned their highest seed ever in the Big Dance and took Tennessee to the wire in a 77-70 first round decision.

#### Championship Background

Langel was named the 20th head coach in the 114-year history of Colgate basketball on April 25, 2011. Langel came to Colgate after spending five seasons as an assistant coach at Temple University (2006-11).

Langel worked under the tutelage of Fran Dunphy, who is one of the all-time winningest coaches in Philadelphia Big 5 history and has twice been named Eastern College Coach of the Year.

Langel was also a two-year member of Dunphy's Penn staff and helped guide his alma mater to consecutive Ivy League championships.

#### **College Playing Career**

A 2000 graduate of Penn's Wharton School of Business, Langel helped lead the Quakers to two Ivy League titles and NCAA Tournament appearances during his four-year playing career (1996-2000). The Quakers went 27-1 in Ivy League action in his junior and senior campaigns and sported a 42-14 overall record. Langel was named Ivy League and Big Five Player of the Week numerous times and received the Big Five's Most Improved Player Award.

Langel etched his name in the Penn record books in several different categories. He is a member of the 1,000-point club with 1,191 points in a Red and Blue uniform. He stands second all-time in Penn basketball history in three-pointers made in a game with eight, is eighth in three-pointers made in a season with 70, and fourth in career three-pointers made with 201.

#### **Professional Playing Career**

Langel after graduation was drafted by Atlantic City of the USBL in 2000 and worked out in the Seattle SuperSonics camp. He then went overseas to play professionally in Europe, for Chene BC in Switzerland and ALM Evreux Basket in France.

The Moorestown, N.J., native participated in the Philadelphia 76ers summer camp in 2001, but returned to Europe to play for the MBC and Hagan in German Bundesliga I. His last professional stop before returning to Penn as an assistant coach was with the Eiffel Towers in Holland.

#### **The Langel Family**

Langel and his wife, Tara, have a daughter, Logan Anne, and two sons, Lucas and Jackson.



#### THE LANGEL FILE

Born: Nov. 21, 1977 Hometown: Morrestown, N.J. Wife: Tara Langel Children: Logan, Luke, Jackson High School: Moorestown High School College: University of Pennsylvania, 2000 Bachelor's Degree in Business

#### PREVIOUS COACHING EXPERIENCE

Assistant Coach: Temple (2006-11) 113-57 Record Assistant Coach: Penn (2004-06) 40-18 Record

#### HEAD COACHING RECORD (Ninth season)

YEAR	OVERALL	PATRIOT
2011-12	8-22	2-12
2012-13	11-21	5-9
2013-14	13-18	6-12
2014-15	16-17	12-6
2015-16	13-17	9-9
2016-17	10-22	8-10
2017-18	19-14	12-6
2018-19	24-11	13-5
2019-20	1-0	0-0
TOTAL	115-145	67-69

#### **PLAYING EXPERIENCE**

#### College:

Pennsylvania (1996-2000)

#### Professional:

Chene BC in Switzerland (2000-01) ALM Evreux Basket in France Pro A (2000-01) MBC and Hagan in German Bundesliga (2001-02) Eiffel Towers in Holland (2002-04)



#### PAGE 8 | GAME 4 | COLGATE AT AUBURN

# **#0 | NELLY CUMMINGS**

JUNIOR • G • 6-0 • 180 MIDLAND, PA. LINCOLN PARK MAJOR: ECONOMICS

H COLGATE

**BEFORE COLGATE:** Saw action in 30 games as a freshman at Bowling Green in 2017-18...Tallied 109 points (3.6 ppg), 34 rebounds, 29 assists and 20 steals as a Falcon...graduated from Lincoln Park in 2017 as a three-time All-State and three-time All-WPIAL selection...Ranked as a three-star prospect by ESPN.com coming out of high school... Finished fifth on his conference's (WPIAL) all-time scoring list with 2,411 career points...Scored 37 points in his final career game to surpass T.J. McConnell of the Philadelphia 76ers...Averaged 30 points and 5 assists per game during senior season...**PERSONAL:** Son of Renell Cummings and Brandi Gomez...has one brother.

#### **SEASON HIGHLIGHTS**

Career-high **16 points in Raider debut** against NJIT (11/6/19)...started the game **7-of-7 from the floor**...one of two Raiders in double figures with 10 points at Syracuse (11/13).

# 2019-20 GAME-BY-GAME STATISTICS

			Total		3-Pointers		Free throws		Rebounds											
Opponent	Date	GS	MIN	FG-FGA	РСТ	3FG-3FGA	РСТ	FT-FTA	PCT	OFF	DEF	тот	AVG	PF	A	T/O I	BLK	STL	PTS	AVG
NJIT	11/06/19	*	31:58	7-8	.875	1-1	1.000	1-2	.500	0	4	4	4.0	1	1	2	0	1	16	16.0
at Clemson	11/10/19	*	32:53	3-8	.375	0-3	.000	0-0	.000	0	0	0	2.0	3	6	2	0	0	6	11.0
at Syracuse	11/13/19	*	34:04	3-11	.273	2-9	.222	2-2	1.000	0	1	1	1.7	1	1	0	0	1	10	10.7
Totals		3	98:55	13-27	.481	3-13	.231	3-4	.750	0	5	5	1.7	5	8	4	0	2	32	10.7

Player Averages
-----------------

	Games Played	Minutes/ game	Points/ game	FG Pct	3FG Pct	FT Pct	Rebounds/ game	Assists/ game	Turnovers/ game	Assist/Turnover ratio	Steals/ game	Blocks/ game
L	3	33.0	10.7	48.1	48.1	75.0	1.7	2.7	1.3	2.0	0.7	0.0

# **SEASON/CAREER HIGHS**

Points Season Career	16 16 vs NJIT (11/6/19)
<b>Rebounds</b> Season Career	4 6 at Old Dominion (12/9/17)
Assists Season Career	6 6 at Clemson (11/10/19)
<b>Steals</b> Season Career	1 - twice 5 vs Lake Erie (11/20/17)
<b>Blocks</b> Season Career	0 1 - twice
Field Goals I Season Career	Made 7 7 vs NJIT (11/6/19)
<b>3-Point Field</b> Season Career	I Goals Made 2 2 - twice
Free Throws Season Career	<b>Made</b> 2 4 vs Evansville (12/5/17)
<b>Minutes</b> Season Career	34 34 at Syracuse (11/13/19)

### **CAREER STATISTICS**

					Field G	oals	3-Poi	nt	F-Thr	ows		Rebo	und	5						Sco	ring
SEASO	N T	EAM	GP-GS	MIN/AVG	FG-FGA	FG%	3FG-FGA	3FG%	FT-FTA	FT%	OFF	DEF	тот	AVG	PF-FO	AST	то	BLK	STL	PTS	AVG
2017-1	.8 B	BGSU	29-1	383/13.2	40-106	.377	9-38	.237	17-28	.607	6	27	33	1.1	31-0	28	17	2	20	106	3.7
2019-2	20 0	Colg	3-3	99/33.0	13-27	.481	3-13	.231	3-4	.750	0	5	5	1.7	5-0	8	4	0	2	32	10.7
TOTAL	FOR	Colg	3-3	99/33.0	13-27	.481	3-13	.231	3-4	.750	0	5	5	1.7	5-0	8	4	0	2	32	10.7
т	DTAL		32-4	482/15.1	53-133	.398	12-51	.235	20-32	.625	6	32	38	1.2	36-0	36	21	2	22	138	4.3



Champions in the Classroom and Division I Athletics

O @ColgateMBB

#### PAGE 9 | GAME 4 | COLGATE AT AUBURN

# #1 | JORDAN BURNS

#### JUNIOR • G • 6-0 • 175 SAN ANTONIO, TEXAS JOHN MARSHALL HIGH SCHOOL MAJOR: SOCIOLOGY

**BEFORE COLGATE:** Named 2017 Co-MVP of the NEPSAC Founders League after averaging 19 points, 5.0 rebounds and 4.0 assists per game at the Kent School..Guided the Kent Lions to a 2017 Founders League Championship...Prior to his year at prep school, was a four-year captain at John Marshall High School and led the squad to a 2015 Seguin Tournament Championship...Voted as a four-time All-District selection in high school and named All-Area and All-Region in 2016...Two-time team MVP and the 2016 Male Athlete of the Year at Marshall High School...PERSONAL: Son of Eroy and Arenda Burns ... has two brothers.

## **SEASON HIGHLIGHTS**

Scored 15 points on the road at Clemson (11/10)...connected on 4-of-10 from distance at Syracuse (11/13).

# 2019-20 GAME-BY-GAME STATISTICS

				Tota	al	3-Pointe	ers	Free t	hrows	I	Rebo	und	5							
Opponent	Date	GS	MIN	FG-FGA	РСТ	3FG-3FGA	РСТ	FT-FTA	РСТ	OFF	DEF	тот	AVG	PF	Α	T/O	BLK	STL	PTS	AVG
NJIT	11/06/19	*	32:16	4-10	.400	2-3	.667	0-0	.000	0	2	2	2.0	2	6	1	0	1	10	10.0
at Clemson	11/10/19	*	35:23	4-14	.286	3-10	.300	4-4	1.000	1	5	6	4.0	1	4	7	0	1	15	12.5
at Syracuse	11/13/19	*	32:00	4-12	.333	4-10	.400	0-0	.000	2	0	2	3.3	1	0	3	1	2	12	12.3
Totals		3	99:39	12-36	.333	9-23	.391	4-4	1.000	3	7	10	3.3	4	10	11	1	4	37	12.3

L	Player A	verages										
L	Games	Minutes/	Points/	FG Pct	3FG	FT Pct	Rebounds/	Assists/	Turnovers/	Assist/Turnover	Steals/	Blocks/
L	Played	game	game	game FG PCC		TTFC	game	game	game	ratio	game	game
L	3	33.2	12.3	33.3	33.3	100.0	3.3	3.3	3.7	0.9	1.3	0.3

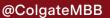
# **SEASON/CAREER HIGHS**

Points	15
Season Career	15 35 vs Bucknell (3/13/19)
Caleel	55 VS BUCKHEII (5/15/15)
Rebounds	
Season	6
Career	9 vs Bucknell (1/9/18)
Assists	
Season	6
Career	12 - twice
Steals	
Season	2
Career	2 - 5 times
Blocks	
Season Career	1 1 - 7 times
Caleel	1-7 times
Field Goals N	
Season	4 - 3 times
Career	12 - twice
3-Point Field	l Goals Made
Season	4
Career	8 vs Tennessee (3/22/19)
Free Throws	Made
Season	4
Career	9 - twice
Minutes	
Season	35
Career	38 - twice

# **CAREER STATISTICS**

				Field G	oals	3-Poi	nt	F-Thro	ows		Rebo	unds							Sco	ring
SEASON	TEAM	GP-GS	MIN/AVG	FG-FGA	FG%	3FG-FGA	3FG%	FT-FTA	FT%	OFF	DEF	тот	AVG	PF-FO	AST	то	BLK	STL	PTS	AVG
2017-18	Colg	31-19	846/27.3	135-313	.431	42-115	.365	58-76	.763	14	68	82	2.6	43-0	93	79	3	25	370	11.9
2018-19	Colg	30-30	988/32.9	167-381	.438	78-198	.394	78-95	.821	13	78	91	3.0	51-1	171	94	3	36	490	16.3
2019-20	Colg	3-3	100/33.2	12-36	.333	9-23	.391	4-4	1.000	3	7	10	3.3	4-0	10	11	1	4	37	12.3
тоти	AL	64-52	1934/30.2	314-730	.430	129-336	.384	140-175	.800	30	153	183	2.9	98-1	274	184	7	65	897	14.0





Champions in the Classroom and Division I Athletics

🖸 @ColgateMBB

#### PAGE 10 | GAME 4 | COLGATE AT AUBURN

# #2 | ZACH LIGHT

SOPHOMORE · G · 6-3 · 195 NEW YORK, N.Y. NORTHFIELD MOUNT HERMON MAJOR: UNDECLARED



**BEFORE COLGATE:** Helped lead Northfield Mount Hermon Prep School to a pair of NEPSAC AAA Championships in 2016 and 2018...One of only five players in school history to win over 80 games and play in three straight New England Championship Finals...As a freshman led Riverdale Country School to NYSAIS State Finals...As a sophomore was named captain and received 2015 NYC Ivy Prep League Honorable Mention honors...Also led the Ivy League Prep Conference in rebounds while guiding Falcons to second straight state tournament appearance and named to the All-Conference Tournament Team...**PERSONAL:** Son of David and Jill Light...has one brother and one sister.

# **SEASON HIGHLIGHTS**

# 2019-20 GAME-BY-GAME STATISTICS

				Tot	al	3-Pointe	ers	Free th	rows	R	ebo	unds	5							
Opponent	Date	GS	MIN	FG-FGA	PCT	3FG-3FGA	РСТ	FT-FTA	РСТ	OFF C	DEF	тот	AVG	PF	Α	T/O	BLK	STL	PTS	AVG
NJIT	11/06/19		05:05	0-0	.000	0-0	.000	0-0	.000	0	0	0	0.0	0	2	0	0	0	0	0.0
at Syracuse	11/13/19		01:39	1-1	1.000	0-0	.000	0-0	.000	0	0	0	0.0	0	0	0	0	0	2	1.0
Totals		0	06:44	1-1	1.000	0-0	.000	0-0	.000	0	0	0	0.0	0	2	0	0	0	2	1.0

L	Player A	verages										
L	Games	Minutes/	Points/	FG Pct	3FG Pct	FT	Rebounds/	Assists/	Turnovers/	Assist/Turnover	Steals/	Blocks/
L	Played	game	game		P	Pct	game	game	game	ratio	game	game
L	2	3.4	1.0	100.0	100.0	0.0	0.0	1.0	0.0	2.0	0.0	0.0

# **SEASON/CAREER HIGHS**

<b>/G</b>	Points Season Career	2 9 vs Army (1/30/19)
0 .0	<b>Rebounds</b> Season Career	- 3 vs Nazareth (11/14/18)
s/ e	<b>Assists</b> Season Career	2 2 vs NJIT (11/6/19)
	<b>Steals</b> Season Career	 1 vs Lehigh (1/12/19)
	<b>Blocks</b> Season Career	0
	Field Goals Made Season Career	1 3 vs Army (1/30/19)
	3-Point Field Goal	s Made
	Season Career	1 vs Army (1/30/19)
	<b>Free Throws Mad</b> Season Career	e 2 vs Army (1/30/19)
	<b>Minutes</b> Season Career	5 15 vs Army (1/30/19)


				Field C	Goals	3-Poi	nt	F-Thr	ows	F	Rebo	ounds	5						Sco	ring
SEASON	TEAM	GP-GS	MIN/AVG	FG-FGA	FG%	3FG-FGA	3FG%	FT-FTA	FT%	OFF	DEF	тот	AVG	PF-FO	AST	то	BLK	STL	PTS	AVG
2018-19	Colg	15-0	43/2.9	6-12	.500	1-5	.200	3-4	.750	3	9	12	0.8	6-0	3	5	0	1	16	1.1
2019-20	Colg	2-0	7/3.4	1-1	1.000	0-0	.000	0-0	.000	0	0	0	0.0	0-0	2	0	0	0	2	1.0
тот	AL	17-0	50/2.9	7-13	.538	1-5	.200	3-4	.750	3	9	12	0.7	6-0	5	5	0	1	18	1.1



#### PAGE 11 | GAME 4 | COLGATE AT AUBURN

# **#3 | PEARSON PARKER**

FRESHMAN · G · 6-1 · 185 LOS ANGELES, CALIF. PHILLIPS EXETER MAJOR: UNDECLARED



**BEFORE COLGATE:** Parker spent one postgraduate year at Phillips Exeter Academy, where he led his team to a New England Preparatory School Athletic Council (NEPSAC) title and was named team Most Valuable Player in the 2018 championship game...Averaged 15 points and six assists per game while earning All-NEPSAC honorable mention at Phillips Exeter...Parker during his high school career was named First Team All-Trinity League and Second Team All-State his senior season at Santa Margarita High School... **PERSONAL:** Son of Randy and Marcellis Parker...has two sisters...father played basketball at TCU.

# **SEASON HIGHLIGHTS**

# 2019-20 GAME-BY-GAME STATISTICS

# **SEASON/CAREER HIGHS**

Points	
Season	
Career	
Rebounds	
Season	
Career	
Assists	
Season	
Career	
Steals	
Season	
Career	
Blocks	
Season	
Career	
Career	
Field Goals Made	
Season	
Career	
3-Point Field Goals Made	
Season	
Career	
Free Throws Made	
Season	
Career	
Minutes	
Season	
Career	
Caleel	

#### PAGE 12 | GAME 4 | COLGATE AT AUBURN

# #4 | RYAN MOFFATT MAH-fit

#### FRESHMAN · G · 6-6 · 210 LANCASTER, PA. HEMPFIELD/THE HILL SCHOOL MAJOR: UNDECLARED

COLGATE

**BEFORE COLGATE:** Moffatt attended Hempfield High School in Lancaster, Pa., where he graduated averaging 17 points per game during his junior and senior years...A two-year varsity captain and team MVP, Moffatt earned first team Lancaster-Lebanon League honors in 2017 and 2018...Also a PennLive First Team selection during his senior campaign...Spent 2018-19 at The Hill School and landed first team All-Mid-Atlantic Prep League accolades...Member of National Honor Society in high school...**PERSONAL:** Son of Daren and Lisa Moffatt...has one brother and one sister.

# **SEASON HIGHLIGHTS**

Scored first two points of career against NJIT (11/6/19)...saw 12 minutes and picked up two rebounds at Syracuse (11/13).

# 2019-20 GAME-BY-GAME STATISTICS

				Tot	al	3-Pointe	ers	Free th	rows	1	Rebo	unds					
Opponent	Date	GS	MIN	FG-FGA	PCT	3FG-3FGA	РСТ	FT-FTA	РСТ	OFF	DEF	TOT AVG	PF /	<b>\ T/O</b>	BLK	STL	PTS AV
NJIT	11/06/19		08:49	1-1	1.000	0-0	.000	0-0	.000	1	0	1 1.0	0 (	0 0	0	0	2 2.
at Syracuse	11/13/19		12:35	0-0	.000	0-0	.000	0-0	.000	1	1	2 1.5	0 0	) 2	0	0	0 1.
Totals		0	21:24	1-1	1.000	0-0	.000	0-0	.000	2	1	3 1.5	0 (	) 2	0	0	2 1.

Player A	verages										
Games	Minutes/	Points/	FG Pct	3FG Pct	FT	Rebounds/	Assists/	Turnovers/	Assist/Turnover	Steals/	Blocks/
Played	game	game	10100	510100	Pct	game	game	game	ratio	game	game
2	10.7	1.0	100.0	100.0	0.0	1.5	0.0	1.0	0.0	0.0	0.0

# **SEASON/CAREER HIGHS**

-	
<b>Points</b> Season Career	2 2 vs NJIT (11/6/19)
<b>Rebounds</b> Season Career	2 2 at Syracuse (11/13/19)
<b>Assists</b> Season Career	-
<b>Steals</b> Season Career	-
<b>Blocks</b> Season Career	
Field Goals N Season Career	1ade 1 vs NJIT (11/6/19)
<b>3-Point Field</b> Season Career	Goals Made
<b>Free Throws</b> Season Career	Made -
<b>Minutes</b> Season Career	12 12 at Syracuse (11/13/19)

#### **CAREER STATISTICS**

				Field C	Goals	3-Poi	nt	F-Thr	ows	F	Rebo	unds	5						Sco	ring
SEASON	TEAM	GP-GS	MIN/AVG	FG-FGA	FG%	3FG-FGA	3FG%	FT-FTA	FT%	OFF	DEF	тот	AVG	PF-FO	AST	то	BLK	STL	PTS	AVG
2018-19	Colg	15-0	43/2.9	6-12	.500	1-5	.200	3-4	.750	3	9	12	0.8	6-0	3	5	0	1	16	1.1
2019-20	Colg	2-0	7/3.4	1-1	1.000	0-0	.000	0-0	.000	0	0	0	0.0	0-0	2	0	0	0	2	1.0
тот	AL	17-0	50/2.9	7-13	.538	1-5	.200	3-4	.750	3	9	12	0.7	6-0	5	5	0	1	18	1.1



O @ColgateMBB

# PAGE 13 | GAME 4 | COLGATE AT AUBURN

A States

Ε

# **#5 | DAVID MAYNARD**

# **MAY-nerd**

# JUNIOR · G · 6-4 · 190 HERRIMAN, UTAH HERRIMAN

DOUBLE MAJOR: MOLECULAR BIOLOGY & SPANISH

**BEFORE COLGATE:** Named first team All-State as a senior after averaging 23.4 points, 5.5 rebounds, 1.5 assists and 2.5 steals per game at Herriman High School...Finished career as a two-time All-State honore after garnering second team honors as a sophomore...Two-time team captain who wrapped up high school career with career marks of 16.4 points and 4.7 rebounds per game...Named a Utah 5A All-Star as a senior...**PERSONAL:** Son of Mike and Julianna Maynard...has two brothers and four sisters.

# **SEASON HIGHLIGHTS**

COLGAT

2

Matched his career high with two 3-pointers at Syracuse (11/13)...finished 2-of-3 from beyond the arc.

# 2019-20 GAME-BY-GAME STATISTICS

				Tota	al	3-Pointe	ers	Free th	nrows	F	Rebo	und	5							
Opponent	Date	GS	MIN	FG-FGA	РСТ	3FG-3FGA	РСТ	FT-FTA	PCT	OFF	DEF	тот	AVG	PF	<b>A</b> 1	T/O	BLK	STL	PTS	AVG
at Clemson	11/10/19		08:23	0-1	.000	0-1	.000	0-0	.000	0	0	0	0.0	1	0	0	0	0	0	0.0
at Syracuse	11/13/19		08:23	2-3	.667	2-3	.667	0-0	.000	0	0	0	0.0	1	0	0	0	0	6	3.0
Totals		0	16:46	2-4	.500	2-4	.500	0-0	.000	0	0	0	0.0	2	0	0	0	0	6	3.0

l	Player A	verages										
	Games Played	Minutes/ game	Points/ game	FG Pct	3FG Pct	FT Pct	Rebounds/ game	Assists/ game	Turnovers/ game	Assist/Turnover ratio	Steals/ game	Blocks/ game
l	2	8.4	3.0	50.0	50.0	0.0	0.0	0.0	0.0	0.0	0.0	0.0

# **SEASON/CAREER HIGHS**

		• • • •
<b>G</b> 0	Points Season Career	6 8 at San Francisco (3/14/18)
0	<b>Rebounds</b> Season Career	- 2 - 2 times
/ 0	<b>Assists</b> Season Career	-
	<b>Steals</b> Season Career	- 1 - twice
	<b>Blocks</b> Season Career	-
	<b>Field Goals M</b> Season Career	l <b>ade</b> 2 3 - twice
	<b>3-Point Field</b> Season Career	Goals Made 2 2 - twice
	<b>Free Throws I</b> Season Career	Made 2 at Bucknell (3/7/18)
	<b>Minutes</b> Season Career	8 - twice 14 at San Francisco (3/14/18)

				Field C	Goals	3-Poi	int	F-Thr	ows	I	Rebo	unds	5						Sco	ring
SEASON	TEAM	GP-GS	MIN/AVG	FG-FGA	FG%	3FG-FGA	3FG%	FT-FTA	FT%	OFF	DEF	тот	AVG	PF-FO	AST	то	BLK	STL	PTS	AVG
2018-19	Colg	15-0	43/2.9	6-12	.500	1-5	.200	3-4	.750	3	9	12	0.8	6-0	3	5	0	1	16	1.1
2019-20	Colg	2-0	7/3.4	1-1	1.000	0-0	.000	0-0	.000	0	0	0	0.0	0-0	2	0	0	0	2	1.0
тот	AL	17-0	50/2.9	7-13	.538	1-5	.200	3-4	.750	3	9	12	0.7	6-0	5	5	0	1	18	1.1



#### PAGE 14 | GAME 4 | COLGATE AT AUBURN

# #10 | WILL RAYMAN

#### SENIOR • F • 6-9 • 215 NEW YORK, N.Y. MILLBROOK SCHOOL MAJOR: EDUCATIONAL STUDIES

EDLGATE

**BEFORE COLGATE:** Played a season at New Hampton School after a four-year career at the Millbrook School... Named the NEPSAC Class B Player of the Year after averaging 22 points, nine rebounds and three assists as a senior at the Millbrook School... Named the MVP of his Millbrook School team as a junior and senior in addition to earning All-Conference honors...Finished his career averaging 15 points and six rebounds per game...Earned Region All-Star and All-Conference honors following his post-graduate year at New Hampton...**PERSONAL:** Son of Graham Rayman and Bronwen Hruska...has one brother.

### **SEASON HIGHLIGHTS**

Posted double-double in first game of season against NJIT (11/6/19)...scored 18 points and matched career high with 12 rebounds.

# 2019-20 GAME-BY-GAME STATISTICS

				Tota	al	3-Pointe	ers	Free t	hrows		Rebo	ound	5							
Opponent	Date	GS	MIN	FG-FGA	РСТ	3FG-3FGA	РСТ	FT-FTA	РСТ	OFF	DEF	тот	AVG	PF	A	T/O	BLK	STL	PTS	AVG
NJIT	11/06/19	*	31:11	5-8	.625	2-3	.667	6-6	1.000	3	9	12	12.0	0	1	2	1	1	18	18.0
at Clemson	11/10/19	*	35:08	6-7	.857	3-4	.750	0-0	.000	0	5	5	8.5	4	0	1	1	1	15	16.5
at Syracuse	11/13/19	*	30:30	2-9	.222	1-2	.500	0-0	.000	3	5	8	8.3	3	2	1	0	1	5	12.7
Totals		3	96:49	13-24	.542	6-9	.667	6-6	1.000	6	19	25	8.3	7	3	4	2	3	38	12.7

# **SEASON/CAREER HIGHS**

OLAGO	
<b>Points</b> Season Career	18 34 at Lafayette (12/30/16)
<b>Rebounds</b> Season Career	12 12 - 3 times
<b>Assists</b> Season Career	2 5 at American (2/16/19)
<b>Steals</b> Season Career	1 - 3 times 3 - 9 times
<b>Blocks</b> Season Career	1 - twice 4 vs Nazareth (11/14/18)
Field Goals N Season Career	<b>Лаde</b> 6 11 at Lafayette (12/30/16)
<b>3-Point Field</b> Season Career	Goals Made 3 6 - twice
Free Throws Season Career	Made 6 11 at NJIT (11/6/18)
<b>Minutes</b> Season Career	35 41 - twice

#### **CAREER STATISTICS**

			Field Go	als	3-Poi	nt	F-Thro	ows		Rebo	unds							Scol	ring
SEASON TEAM	GP-GS	MIN/AVG	FG-FGA	FG%	3FG-FGA	3FG%	FT-FTA	FT%	OFF	DEF	тот	AVG	PF-FO	AST	то	BLK	STL	PTS	AVG
2016-17 Colg	32-26	941/29.4	154-347	.444	65-164	.396	94-136	.691	45	102	147	4.6	91-2	31	69	13	22	467	14.6
2017-18 Colg	33-33	1052/31.9	160-358	.447	66-158	.418	96-119	.807	62	159	221	6.7	83-1	38	54	28	34	482	14.6
2018-19 Colg	35-35	1158/33.1	157-369	.425	66-154	.429	77-113	.681	70	157	227	6.5	101-0	52	58	27	32	457	13.1
2019-20 Colg	3-3	97/32.3	13-24	.542	6-9	.667	6-6	1.000	6	19	25	8.3	7-0	3	4	2	3	38	12.7
TOTAL	103-97	3248/31.5	484-1098	.441	203-485	.419	273-374	.730	183	437	620	6.0	282-3	124	185	70	91	1444	14.0

Champions in the Classroom and Division I Athletics

O @ColgateMBB

# PAGE 15 | GAME 4 | COLGATE AT AUBURN

# #12 | BLAKE HENRY

#### JUNIOR • F • 6-8 • 225 MENLO PARK, CALIF. MENLO-ATHERTON/FOOTHILL COLLEGE MAJOR: ECONOMICS



**BEFORE COLGATE:** Junior College transfer from Foothill College...Averaged 14 points and nine rebounds per game during sophomore campaign at Foothill...Earned First Team All-Conference Coast-North laurels...A second-team All-League student-athlete for Menlo-Antherton High School... Helped lead his squad to a Peninsula Athletic League championship and Division I Northern California runner-up finish in 2016...**PERSONAL:** Son of Reed and Cara Henry...has one brother and one sister.

# **SEASON HIGHLIGHTS**

# 2019-20 GAME-BY-GAME STATISTICS

# **SEASON/CAREER HIGHS**

Points	
Season	
Career	
Rebounds	
Season	
Career	
Assists	
Season	
Career	
Steals	
Season	
Career	
Blocks	
Season	
Career	
Field Goals Made	
Season	
Career	
3-Point Field Goals Made	
Season	
Career	
Free Throws Made	
Season	
Career	
Minutes	
Season	
Career	

#### PAGE 16 | GAME 4 | COLGATE AT AUBURN

# #13 | JACK FERGUSON

JUNIOR • G • 6-3 • 175 FORT WAYNE, IND. HOMESTEAD MAJOR: ECONOMICS



**BEFORE COLGATE:** Averaged 18.7 points, 5.1 rebounds, 3.1 assists and 2.1 steals per game as a senior at Homestead High School, the same high school that former teammate Dana Batt attended...Guided the Spartans to back-to-back sectional championships as a junior and senior...Named All-State, All-Area and All-Conference during his time at Homestead...Also played golf and ran cross country in high school... **PERSONAL**: Son of John and Leslie Ferguson...middle name is Naismith...has one brother and sister.

# **SEASON HIGHLIGHTS**

# 2019-20 GAME-BY-GAME STATISTICS

				Tota	al	3-Pointe	ers	Free th	rows	F	۹ebo	unds	5							
Opponent	Date	GS	MIN	FG-FGA	РСТ	3FG-3FGA	РСТ	FT-FTA	РСТ	OFF	DEF	тот	AVG	PF	<b>A</b> 1	T/O	BLK	STL	PTS	AVG
NJIT	11/06/19		19:16	2-5	.400	1-4	.250	0-0	.000	0	1	1	1.0	1	0	0	0	1	5	5.0
at Clemson	11/10/19		16:05	1-5	.200	0-3	.000	0-0	.000	0	5	5	3.0	1	1	1	0	0	2	3.5
at Syracuse	11/13/19		12:27	2-6	.333	2-6	.333	0-0	.000	0	1	1	2.3	0	1	1	0	1	6	4.3
Totals		0	47:48	5-16	.313	3-13	.231	0-0	.000	0	7	7	2.3	2	2	2	0	2	13	4.3

Player A	verages											
Games Played	Minutes/ game	Points/ game	FG Pct	3FG Pct	FT Pct	Rebounds/ game	Assists/ game	Turnovers/ game	Assist/Turnover ratio	Steals/ game	Blocks/ game	
3	15.9	4.3	31.3	31.3	0.0	2.3	0.7	0.7	1.0	0.7	0.0	

# **SEASON/CAREER HIGHS**

Points Season Career	6 22 at Siena (11/24/18)
<b>Rebounds</b> Season	5
Career	7 vs Tennessee (3/22/19)
Assists Season Career	1 - twice 4 vs. Pitt-Brad. (12/22/17)
<b>Steals</b> Season Career	1 - twice 3 - 3 times
<b>Blocks</b> Season Career	- 1 - 7 times
<b>Field Goals Ma</b> Season Career	<b>de</b> 2 - twice 6 - 2 times
<b>3-Point Field G</b> Season	oals Made
Career	6 at Syracuse (12/9/17)
Free Throws M Season	lade
Career	9 at Siena (11/24/18)
<b>Minutes</b> Season Career	19 29 vs Boston U (2/2/19)

# **CAREER STATISTICS**

				Field G	oals	3-Poi	nt	F-Thr	ows		Rebo	ounds							Scol	ring
SEASON	TEAM	GP-GS	MIN/AVG	FG-FGA	FG%	3FG-FGA	3FG%	FT-FTA	FT%	OFF	DEF	тот	AVG	PF-FO	AST	то	BLK	STL	PTS	AVG
2017-18	Colg	30-0	290/9.7	38-116	.328	31-97	.320	21-29	.724	6	20	26	0.9	35-0	17	8	2	12	128	4.3
2018-19	Colg	35-0	619/17.7	78-184	.424	56-137	.409	39-50	.780	13	55	68	1.9	43-0	34	30	5	23	251	7.2
2019-20	Colg	3-0	48/15.9	5-16	.313	3-13	.231	0-0	.000	0	7	7	2.3	2-0	2	2	0	2	13	4.3
тот	AL	68-0	957/14.1	121-316	.383	90-247	.364	60-79	.759	19	82	101	1.5	80-0	53	40	7	37	392	5.8



🖸 @ColgateMBB

#### PAGE 17 | GAME 4 | COLGATE AT AUBURN



# #14 | KEEGAN RECORDS

FRESHMAN • F • 6-10 • 235 SOUTH KINGSTOWN, R.I. ST. ANDREWS MAJOR: UNDECLARED

**BEFORE COLGATE:** Attended St. Andrews Prep School in Barrington, R.I...helped lead his team to a New England Preparatory School Athletic Council (NEPSAC) Class AA championship in 2018-19 on his way to earning All-NEPSAC honorable mention...three-time All-League honoree and two-year All-State selection in high school...wrapped up his career at South Kingstown averaging 17 points and 15 rebounds per game as a two-year captain... **PERSONAL:** Son of Robert and Lori Records...has one sister.

### **SEASON HIGHLIGHTS**

Scored first two points of collegiate career at Syracuse (11/19)...finished with one assist and one block in six minutes against the Orange.

# 2019-20 GAME-BY-GAME STATISTICS

				Tota	al	3-Pointe	ers	Free t	hrows	R	lebo	unds	;						
Opponent	Date	GS	MIN	FG-FGA	РСТ	3FG-3FGA	РСТ	FT-FTA	РСТ	OFF	DEF	тот	AVG	PF	A T/C	BLK	STL F	TS A	VG
NJIT	11/06/19		11:39	0-3	.000	0-0	.000	0-0	.000	2	0	2	2.0	2	0 0	0	0	0 (	0.0
at Clemson	11/10/19		01:54	0-0	.000	0-0	.000	0-0	.000	0	0	0	1.0	0	0 1	0	0	0 (	0.0
at Syracuse	11/13/19		05:26	0-0	.000	0-0	.000	2-2	1.000	1	0	1	1.0	1	1 0	1	0	2 (	0.7
Totals		0	18:59	0-3	.000	0-0	.000	2-2	1.000	3	0	3	1.0	3	1 1	1	0	2 0	).7

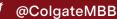
#### **Player Averages**

Games Played	Minutes/ game	Points/ game	FG Pct	3FG Pct	FT Pct	Rebounds/ game	Assists/ game	Turnovers/ game	Assist/Turnover ratio	Steals/ game	Blocks/ game
3	6.3	0.7	0.0	0.0	100.0	1.0	0.3	0.3	1.0	0.0	0.3

# **SEASON/CAREER HIGHS**

Points	
Season	2
Career	2 at Syracuse (11/13/19)
Rebounds	
Season	2
Career	2 vs NJIT (11/6/19)
Assists	
Season	1
Career	1 at Syracuse (11/13/19)
Steals	
Season	-
Career	-
Blocks	
Season	1
Career	1 at Syracuse (11/13/19)
Field Goals M	ade
Season	
Career	-
3-Point Field	Goals Made
Season Career	-
Career	-
Free Throws I	Vlade
Season	2
Career	2 at Syracuse (11/13/19)
Minutes	
Minutes Season	11

				Field 0	Goals	3-Po	int	F-Thr	ows	I	Rebo	unds	;						Sco	ring
SEASON	TEAM	GP-GS	MIN/AVG	FG-FGA	FG%	3FG-FGA	3FG%	FT-FTA	FT%	OFF	DEF	тот	AVG	PF-FO	AST	то	BLK	STL	PTS	AVG
2019-20	Colg	3-0	19/6.3	0-3	.000	0-0	.000	2-2	1.000	3	0	3	1.0	3-0	1	1	1	0	2	0.7
ΤΟΤΑ	L	3-0	19/6.3	0-3	.000	0-0	.000	2-2	1.000	3	0	3	1.0	3-0	1	1	1	0	2	0.7



### PAGE 18 | GAME 4 | COLGATE AT AUBURN



# **#15 | TUCKER RICHARDSON**

#### SOPHOMORE • G • 6-5 • 205 FLEMINGTON, N.J. HUNTERDON CENTRAL/BLAIR ACADEMY MAJOR: UNDECLARED

**BEFORE COLGATE:** Led Blair Academy team to a 2018 MAPL Conference Championship while averaging 14 points, 6 rebounds and 5 assists per game...named First Team Prep All-State at Blair Academy... guided Hunterdon Central to back-to-back Skyland Conference Championships in 2016 and 2017...was a two-time County Player of the Year (2016, 2017) and the 2017 Central New Jersey Player of the Year... three-time first team All-Conference pick at Hunterdon and two-time team MVP...Averaged 17 points, 7 rebounds, and 5 assists per game...**PERSONAL:** Son of Will and Wendy Richardson...has one sister.

#### **SEASON HIGHLIGHTS**

Led Colgate in scoring at Clemson (11/10) with **16 points on 6-of-9 from the field** and 4-of-7 from beyond the arc...dished out three assists against Syracuse (11/13).

# 2019-20 GAME-BY-GAME STATISTICS

				Tota	al	3-Pointe	ers	Free th	rows		Rebo	ounds	5							
Opponent	Date	GS	MIN	FG-FGA	РСТ	3FG-3FGA	РСТ	FT-FTA	РСТ	OFF	DEF	тот	AVG	PF	A	<b>T/O</b>	BLK S	TL	PTS	AVG
NJIT	11/06/19	*	30:16	0-1	.000	0-1	.000	5-6	.833	0	4	4	4.0	1	0	3	0	1	5	5.0
at Clemson	11/10/19	*	32:59	6-9	.667	4-7	.571	0-0	.000	1	2	3	3.5	1	0	3	0	0	16	10.5
at Syracuse	11/13/19	*	29:48	2-8	.250	2-8	.250	0-0	.000	0	2	2	3.0	4	3	5	0	1	6	9.0
Totals		3	93:03	8-18	.444	6-16	.375	5-6	.833	1	8	9	3.0	6	3	11	0	2	27	9.0

#### **Player Averages**

Games Played	Minutes/ game	Points/ game	FG Pct	3FG Pct	FT Pct	Rebounds/ game	Assists/ game	Turnovers/ game	Assist/Turnover ratio	Steals/ game	Blocks/ game
3	31.0	9.0	44.4	44.4	83.3	3.0	1.0	3.7	0.3	0.7	0.0

# **SEASON/CAREER HIGHS**

Points Season Career	16 20 at Holy Cross (2/13/19)
<b>Rebound</b> Season Career	<b>s</b> 4 8 - twice
<b>Assists</b> Season Career	3 9 - twice
<b>Steals</b> Season Career	1 - twice 3 - 5 times
<b>Blocks</b> Season Career	2 at Florida Gulf Coast (12/2/18)
<b>Field Goa</b> Season Career	<b>Is Made</b> 6 7 at Holy Cross (2/13/19)
<b>3-Point Fi</b> Season Career	<b>eld Goals Made</b> 4 5 vs Lehigh (1/12/19)
<b>Free Thro</b> Season Career	<b>ws Made</b> 5 5- twice
<b>Minutes</b> Season Career	32 41 vs Loyola (1/26/19)

				Field G	oals	3-Poi	nt	F-Thr	ows		Rebo	ounds							Sco	ring
SEASON	TEAM	GP-GS	MIN/AVG	FG-FGA	FG%	3FG-FGA	3FG%	FT-FTA	FT%	OFF	DEF	тот	AVG	PF-FO	AST	то	BLK	STL	PTS	AVG
2018-19	Colg	35-32	1149/32.8	100-232	.431	53-144	.368	29-40	.725	29	119	148	4.2	82-1	132	73	9	44	282	8.1
2019-20	Colg	3-3	93/31.0	8-18	.444	6-16	.375	5-6	.833	1	8	9	3.0	6-0	3	11	0	2	27	9.0
ΤΟΤΑ	۱L	38-35	1243/32.7	108-250	.432	59-160	.369	34-46	.739	30	127	157	4.1	88-1	135	84	9	46	309	8.1

### PAGE 19 | GAME 4 | COLGATE AT AUBURN

# #55 | WALCOLM BAILEA

#### FRESHMAN • F • 6-10 • 200 STRATFORD, ONTARIO RIDLEY COLLEGE MAJOR: UNDECLARED



**BEFORE COLGATE:** Bailey spent the last two seasons playing for Ridley College, a Prep School in the Ontario Scholastic Basketball Association (OSBA)...Helped lead his squad to a pair of postseason appearances, including a championship showing as a team captain in 2018-19...Bailey attended high school at Stratford Central Secondary School, where he averaged a double-double at 12 points and 10 rebounds per game during his senior season....While at Stratford also competed in track and field and volleyball...**PERSONAL:** Son of Hainsley Bailey and Karen Garratt...has three brothers and one sister.

# **SEASON HIGHLIGHTS**

# 2019-20 GAME-BY-GAME STATISTICS

# **SEASON/CAREER HIGHS**


Points	
Season	
Career	
Rebounds	
Season	
Career	
Assists	
Season	
Career	
Steals	
Season	
Career	
Blocks	
Season	
Career	
Caleel	
Field Goals Made	
Season	
Career	
3-Point Field Goals Made	
Season	
Career	
Free Throws Made	
Season	
Career	
Minutes	
Season	
Career	

### PAGE 20 | GAME 4 | COLGATE AT AUBURN

# #23 | MILAN WILLIAMS

#### SENIOR · G · 6-3 · 210 DETROIT, MICH. DETROIT COUNTRY DAY MAJOR: SOCIOLOGY

**BEFORE COLGATE:** Two-time captain Detroit Country Day School team... Helped lead his squad to a district championship as a senior in 2016... Earned All-County honors while guiding his team to a spot in the regional final as a sophomore and a state championship as a freshman... Garnered his team's Corey B. Jones Competitive Spirit Award and was the co-president of his school's community service club...**PERSONAL:** Son of Angela Williams.



# SEASON HIGHLIGHTS

# 2019-20 GAME-BY-GAME STATISTICS

	Total				3-Point		Free th													
Opponent	Date	GS	MIN	FG-FGA	РСТ	3FG-3FGA	PCT	FT-FTA	РСТ	OFF D	EF T	ΌТ	AVG	PF	A	T/O	BLK	STL	PTS	AVG
at Syracuse	11/13/19		01:39	0-0	.000	0-0	.000	0-0	.000	0	0	0	0.0	0	0	0	0	0	0	0.0
Totals		0	01:39	0-0	.000	0-0	.000	0-0	.000	0	0	0	0.0	0	0	0	0	0	0	0.0

Player A	verages										
Games Played	Minutes/ game	Points/ game	FG Pct	3FG Pct			Assist/Turnover ratio	Steals/ game	Blocks/ game		
1	1.7	0.0	0.0	0.0	0.0	0.0	0.0	0.0	0.0	0.0	0.0

# **SEASON/CAREER HIGHS**

Points	
Season	-
Career	2 - 2 times
Rebounds	
Season	-
Career	1 - 3 times
Assists	
Season	
Career	-
Caleel	-
Steals	
Season	-
Career	-
Blocks	
Season	-
Career	-
Field Goals Made	
Season Career	-
Career	-
3-Point Field Goal	s Made
Season	-
Career	-
Free Throws Made	e
Season	-
Career	2 - twice
Minutes	
Season	- 
Career	7 vs Bucknell (1/15/18)

				Field G	ioals	3-Poi	nt	F-Thr	ows		Rebo	unds							Scor	ing
SEASON	TEAM	GP-GS	MIN/AVG	FG-FGA	FG%	3FG-FGA	3FG%	FT-FTA	FT%	OFF	DEF	ΤΟΤ Α	VG	PF-FO	AST	то	BLK	STL	PTS /	AVG
2016-17	Colg	2-0	2/1.0	0-0	.000	0-0	.000	0-0	.000	0	1	1	0.5	0-0	0	0	0	0	0	0.0
2017-18	Colg	4-0	17/4.3	0-1	.000	0-0	.000	4-4	1.000	0	2	2	0.5	4-0	0	1	0	0	4	1.0
2019-20	Colg	1-0	2/1.7	0-0	.000	0-0	.000	0-0	.000	0	0	0	0.0	0-0	0	0	0	0	0	0.0
тот	AL	7-0	21/3.0	0-1	.000	0-0	.000	4-4	1.000	0	3	3 (	).4	4-0	0	1	0	0	4	0.6

### PAGE 21 | GAME 4 | COLGATE AT AUBURN

# #25 | RAPOLAS IVANAUSKAS



#### SENIOR • F • 6-10 • 230 BARRINGTON, ILL. BREWSTER ACADEMY (NORTHWESTERN) MAJOR: HISTORY

**BEFORE COLGATE:** Spent two seasons at the Big Ten's Northwestern...ranked No. 89 recruit in the nation in Class of 2016 by Rivals.com and rated a four-star recruit coming out of high school...ranked as the No. 5 recruit in the state of Illinois by ESPN.com...spent senior year at Brewster Academy (N.H.) following three years at Barrington High School...averaged 18 points and 8.3 rebounds to earn All-State honors...**PERSONAL:** Son of Tomas and Gintare Ivanauskas...father played college basketball at UMass Lowell and professionally in Lithuania...cousin played professionally in Turkey, Spain and Italy...has one brother.

# **SEASON HIGHLIGHTS**

L

Scored **24 points and hauled in eight rebounds** in season-opening victory over NJIT (11/6)...set **career high with six assists** and hauled in nine rebounds against Syracuse (11/13).

# 2019-20 GAME-BY-GAME STATISTICS

				Tota	al	3-Pointe	ers	Free th	nrows	F	Rebo	unds	5							
Opponent	Date	GS	MIN	FG-FGA	РСТ	3FG-3FGA	РСТ	FT-FTA	PCT	OFF	DEF	тот	AVG	PF	Α	T/O	BLK	STL	PTS	AVG
NJIT	11/06/19	*	29:30	8-18	.444	2-8	.250	6-7	.857	1	7	8	8.0	4	3	3	0	1	24	24.0
at Clemson	11/10/19	*	37:15	6-13	.462	1-5	.200	1-1	1.000	2	3	5	6.5	5	3	3	1	0	14	19.0
at Syracuse	11/13/19	*	31:29	2-10	.200	0-3	.000	1-3	.333	4	5	9	7.3	3	6	3	2	0	5	14.3
Totals		3	98:14	16-41	.390	3-16	.188	8-11	.727	7	15	22	7.3	12	12	9	3	1	43	14.3

#### Player Averages

Games Played	Minutes/ game	Points/ game	FG Pct	3FG Pct	FT Pct	Rebounds/ game	Assists/ game	Turnovers/ game	Assist/Turnover ratio	Steals/ game	Blocks/ game
3	32.7	14.3	39.0	39.0	72.7	7.3	4.0	3.0	1.3	0.3	1.0

# **SEASON/CAREER HIGHS**

Points Season Career	24 33 at Lehigh (2/4/19)
<b>Rebounds</b> Season Career	9 13 vs NJIT (11/6/18)
Assists Season Career	6 6 at Syracuse (11/13/19)
<b>Steals</b> Season Career	1 3 vs Bucknell (2/19/19)
<b>Blocks</b> Season Career	2 3 vs Bucknell (2/19/19)
Field Goals N Season	8
Career	12 vs Nazareth (11/14/18)
<b>3-Point Field</b> Season Career	Goals Made 2 4 - twice
Free Throws Season Career	Made 6 9 vs Boston U (2/2/19)
<b>Minutes</b> Season Career	37 38 vs Loyola (1/26/19)

				Field G	oals	3-Poi	nt	F-Thro	ws		Rebo	unds							Sco	oring
SEASON	TEAM	GP-GS	MIN/AVG	FG-FGA	FG%	3FG-FGA	3FG%	FT-FTA	FT%	OFF	DEF	тот	AVG	PF-FO	AST	то	BLK	STL	PTS	AVG
2017-18	NU	3-0	11/3.7	0-2	.000	0-0	.000	0-0	.000	0	3	3	1.0	5-0	0	0	0	0	0	0.0
2018-19	Colg	35-35	1056/30.2	207-400	.518	43-99	.434	101-130	.777	64	209	273	7.8	103-3	56	86	21	19	558	15.9
2019-20	Colg	3-3	98/32.7	16-41	.390	3-16	.188	8-11	.727	7	15	22	7.3	12-1	12	9	3	1	43	14.3
TOTAL F	OR Colg	38-38	1154/30.4	223-441	.506	46-115	.400	109-141	.773	71	224	295	7.8	115-4	68	95	24	20	601	15.8
тот	AL	41-38	1165/28.4	223-443	.503	46-115	.400	109-141	.773	71	227	298	7.3	120-4	68	95	24	20	601	14.7





#### 2019-20 Colgate Men's Basketball Season Schedule/Results & Leaders All games

#### **Game Records**

Record	Overall	Home	Away	Neutral
ALL GAMES	1-2	1-0	0-2	0-0
CONFERENCE	0-0	0-0	0-0	0-0
NON-CONFERENCE	1-2	1-0	0-2	0-0

#### **Team Results**

Date	Date Opponent		Score	Att.	High Points	High Rebounds
11/06/2019	NJIT	W	80-75	871	(24) IVANAUSKAS, Rapolas	(12) RAYMAN, Will
11/10/2019	at Clemson	L	68-81	5673	(16) RICHARDSON, Tucker	(6) BURNS, Jordan
11/13/2019	at Syracuse	L	54-70	21281	(12) BURNS, Jordan	(9) IVANAUSKAS, Rapolas

#### Attendance Summary

	Games	Attend	Avg/Game
Home	1	871	871
Away	2	26954	13477
Neutral	0	0	0
Total	3	27825	9275





#### 2019-20 Colgate Men's Basketball Team High/Low Analysis All games

#### Colgate - GAME HIGHS

68         at Clemson (11/10/19) at Syracuse (11/13/19)           FIELD GOALS MADE         27           NJIT (11/06/19)         26           26         at Clemson (11/10/19)           FIELD GOAL ATTEMPTS         60           57         at Clemson (11/10/19)           FIELD GOAL PERCENTAGE         500           13         at Syracuse (11/13/19)           3 PT FG MADE         13           3 PT FG MADE         13           3 PT FG ATTEMPTS         41           3 T FG PERCENTAGE         100           3 T FG PERCENTAGE         41           3 T FG PERCENTAGE         41           3 T FG PERCENTAGE         41           3 T FG PERCENTAGE         400           3 3         (11-33)           3 3         (11-33)           3 4 Clemson (11/10/19)           5         at Clemson (11/10/19)           6         NJIT (11/06/19)           7         at Syracuse (11/13/19)           6         At Syracuse (11/13/19)           7         at Syracuse (11/13/19)           7         at Syracuse (11/13/19)           8         At Syracuse (11/13/19)           8         At Syracuse (11/13/19) <td< th=""><th>congute CAPIE mono</th><th></th><th></th><th></th></td<>	congute CAPIE mono			
54         at Syracuse (11/13/19)           FIELD GOALS MADE         27         NJIT (11/06/19)           FIELD GOAL ATTEMPTS         60         at Clemson (11/10/19)           FIELD GOAL PERCENTAGE         .500         (27-54)         NJIT (11/06/19)           FIELD GOAL PERCENTAGE         .500         (27-54)         NJIT (11/06/19)           3 PT FG MADE         13         at Clemson (11/10/19)           3 PT FG MADE         13         at Syracuse (11/13/19)           3 PT FG PERCENTAGE         .400         (8-20)         NJIT (11/06/19)           3 PT FG PERCENTAGE         .400         (8-20)         NJIT (11/06/19)           3 PT FG PERCENTAGE         .400         (8-20)         NJIT (11/06/19)           3 PT FG PERCENTAGE         .18         NJIT (11/06/19)	POINTS	80		NJIT (11/06/19)
FIELD GOALS MADE         27         NJIT (11/06/19) at Clemson (11/10/19)           FIELD GOAL ATTEMPTS         60         at Syracuse (11/13/19) at Clemson (11/10/19)           FIELD GOAL PERCENTAGE         .500         (27-54)           JT FG MADE         13         at Clemson (11/10/19)           3 PT FG MADE         13         at Syracuse (11/13/19)           3 TF G MADE         13         at Syracuse (11/13/19)           3 TF FG MADE         11         at Clemson (11/10/19)           3 PT FG ATTEMPTS         41         at Syracuse (11/13/19)           3 TF G PERCENTAGE         .410         at Syracuse (11/13/19)           3 TF G PERCENTAGE         .410         at Clemson (11/10/19)           3 ST FG PERCENTAGE         .410         at Clemson (11/10/19)           5         at Clemson (11/10/19)         at Clemson (11/10/19)           6         .333         (11-33)         at Clemson (11/10/19)           7         at Clemson (11/10/19)         at Clemson (11/10/19)           8         .11/10/6/19         at Clemson (11/10/19)           7         at Clemson (11/10/19)         at Syracuse (11/13/19)           8         .11/10/6/19         .11/10/19)           .857         .11/10/19         .11/10/19)		68		at Clemson (11/10/19)
26         at Clemson (11/10/19)           FIELD GOAL ATTEMPTS         60         at Syracuse (11/13/19)           57         at Clemson (11/10/19)           FIELD GOAL PERCENTAGE         500         (27-54)           500         (27-54)         NJT (11/06/19)           3 PT FG MADE         13         at Syracuse (11/13/19)           3 PT FG ATTEMPTS         41         at Clemson (11/10/19)           3 PT FG ATTEMPTS         41         at Clemson (11/10/19)           3 at Clemson (11/10/19)         33         at Clemson (11/10/19)           3 BT FG PERCENTAGE         400         (8-20)         NJIT (11/06/19)           3 at Clemson (11/10/19)         33         at Clemson (11/10/19)           FREE THROWS MADE         18         NJIT (11/06/19)           5         at Clemson (11/10/19)         5           6         NJIT (11/06/19)         11-33           7         at Syracuse (11/13/19)           855         14         at Syracuse (11/13/19)           851         14         at Syracuse (11/13/		54		at Syracuse (11/13/19)
FIELD GOAL ATTEMPTS         60         at Syracuse (11/13/19) at Clemson (11/10/19)           FIELD GOAL PERCENTAGE         .500         (27-54)         NJIT (11/06/19)           .456         (26-57)         at Clemson (11/10/19)           3 PT FG MADE         13         at Syracuse (11/13/19)           11         at Clemson (11/10/19)         at Clemson (11/10/19)           3 PT FG ATTEMPTS         41         at Syracuse (11/13/19)           3 at Clemson (11/10/19)         at Clemson (11/10/19)           3 PT FG PERCENTAGE         .400         (8-20)           .333         (11-33)         at Clemson (11/10/19)           FREE THROWS MADE         18         NJIT (11/06/19)           5         at Clemson (11/10/19)         st Syracuse (11/13/19)           5         at Clemson (11/10/19)         at Clemson (11/10/19)           FREE THROW ATTEMPTS         21         NJIT (11/06/19)           7         at Syracuse (11/13/19)         at Syracuse (11/13/19)           FREE THROW PERCENTAGE         1.000         (5-5)         at Clemson (11/10/19)           REBOUNDS         35         NJIT (11/06/19)         31         at Syracuse (11/13/19)           ASSISTS         14         at Clemson (11/10/19)         31         at Syracuse (11/13/19)	FIELD GOALS MADE	27		NJIT (11/06/19)
57         at Clemson (11/10/19)           FIELD GOAL PERCENTAGE         .500         (27-54)         NJIT (11/06/19)           3 PT FG MADE         13         at Syracuse (11/13/19)         at Clemson (11/10/19)           3 PT FG MADE         11         at Clemson (11/10/19)         at Clemson (11/10/19)           3 PT FG ATTEMPTS         41         at Syracuse (11/13/19)         at Clemson (11/10/19)           3 PT FG PERCENTAGE         .400         (8-20)         NJIT (11/06/19)           3 at Clemson (11/10/19)         .333         (11-33)         at Clemson (11/10/19)           FREE THROWS MADE         .333         (11-33)         at Clemson (11/10/19)           FREE THROW ATTEMPTS         21         NJIT (11/06/19)         at Syracuse (11/13/19)           FREE THROW ATTEMPTS         21         NJIT (11/06/19)         at Syracuse (11/13/19)           FREE THROW PERCENTAGE         1.000         (5-5)         at Clemson (11/10/19)           FREE THROW PERCENTAGE         1.000         (5-5)         at Clemson (11/10/19)           FREE THROW PERCENTAGE         1.000         (5-5)         at Clemson (11/10/19)           ASSISTS         14         at Syracuse (11/13/19)         at Syracuse (11/13/19)           G         11/106/19         11         at C		26		at Clemson (11/10/19)
FIELD GOAL PERCENTAGE         .500         (27-54)         NJIT (11/06/19)           3 PT FG MADE         13         at Clemson (11/10/19)           3 PT FG MADE         13         at Syracuse (11/13/19)           3 PT FG ATTEMPTS         41         at Syracuse (11/13/19)           3 PT FG PERCENTAGE         .400         (8-20)         NJIT (11/06/19)           3 PT FG PERCENTAGE         .400         (8-20)         NJIT (11/06/19)           5         at Clemson (11/10/19)         st Clemson (11/10/19)           FREE THROWS MADE         18         NJIT (11/06/19)           5         at Syracuse (11/13/19)         at Syracuse (11/13/19)           6         at Syracuse (11/13/19)         at Syracuse (11/13/19)           7         at Syracuse (11/13/19)         at Syracuse (11/13/19)           8         7         at Syracuse (11/13/19)           7         at Syracuse (11/13/19)         at Syracuse (11/13/19)           8         7         at Clemson (11/10/19)           7         at Syracuse (11/13/19)         at Syracuse (11/13/19)           8         6         Syracuse (11/13/19)           8         6         at Syracuse (11/13/19)           8         6         at Syracuse (11/13/19)	FIELD GOAL ATTEMPTS	60		at Syracuse (11/13/19)
456         (26-57)         at Clemson (11/10/19)           3 PT FG MADE         13         at Syracuse (11/13/19)           11         at Clemson (11/10/19)           3 PT FG ATTEMPTS         41         at Syracuse (11/13/19)           3 at Clemson (11/10/19)         33         at Clemson (11/10/19)           3 PT FG PERCENTAGE         .400         (8-20)         NJIT (11/06/19)           3 at Clemson (11/10/19)         .333         (11-33)         at Clemson (11/10/19)           FREE THROWS MADE         18         NJIT (11/06/19)		57		at Clemson (11/10/19)
3 PT FG MADE         13         at Syracuse (11/13/19)           3 PT FG ATTEMPTS         41         at Syracuse (11/13/19)           3 at Clemson (11/10/19)         33         at Clemson (11/10/19)           3 PT FG PERCENTAGE         .400         (8-20)         NJIT (11/06/19)           3 at Clemson (11/10/19)         333         (11-33)         at Clemson (11/10/19)           FREE THROWS MADE         18         NJIT (11/06/19)         5         at Syracuse (11/13/19)           FREE THROW ATTEMPTS         21         NJIT (11/06/19)         7         at Syracuse (11/13/19)           FREE THROW PERCENTAGE         1.000         (5-5)         at Clemson (11/10/19)         7           FREE THROW PERCENTAGE         1.000         (5-5)         at Clemson (11/10/19)         7           FREE THROW PERCENTAGE         1.000         (5-5)         at Clemson (11/10/19)         7           REBOUNDS         35         NJIT (11/06/19)         31         at Syracuse (11/13/19)           STEALS         6         at Syracuse (11/13/19)         14         at Clemson (11/10/19)           BLOCKED SHOTS         4         at Syracuse (11/13/19)         2         at Clemson (11/10/19)           TURNOVERS         18         at Clemson (11/10/19)         15	FIELD GOAL PERCENTAGE	.500	(27-54)	NJIT (11/06/19)
11         at Clemson (11/10/19)           3 PT FG ATTEMPTS         41         at Syracuse (11/13/19) at Clemson (11/10/19)           3 PT FG PERCENTAGE         .400         (8-20)         NJIT (11/06/19)           33         at Clemson (11/10/19)         .333         (11-33)           FREE THROWS MADE         18         NJIT (11/06/19)           5         at Syracuse (11/13/19)		.456	(26-57)	at Clemson (11/10/19)
3 PT FG ATTEMPTS         41         at Syracuse (11/13/19) at Clemson (11/10/19)           3 PT FG PERCENTAGE         400         (8-20)         NJIT (11/06/19)           3 at Clemson (11/10/19)         at Clemson (11/10/19)         at Clemson (11/10/19)           FREE THROWS MADE         18         NJIT (11/06/19)           5         at Syracuse (11/13/19)         at Clemson (11/10/19)           FREE THROW ATTEMPTS         21         NJIT (11/06/19)           7         at Syracuse (11/13/19)         at Syracuse (11/13/19)           FREE THROW PERCENTAGE         1.000         (5-5)         at Clemson (11/10/19)           FREE THROW PERCENTAGE         1.000         (5-5)         at Clemson (11/10/19)           REBOUNDS         35         NJIT (11/06/19)         1           REBOUNDS         35         NJIT (11/06/19)         1           31         at Syracuse (11/13/19)         1         4t Syracuse (11/13/19)           ASSISTS         14         at Syracuse (11/13/19)         1           STEALS         6         at Syracuse (11/13/19)         1           BLOCKED SHOTS         4         at Syracuse (11/13/19)         1           2         at Clemson (11/10/19)         1         3           TURNOVERS	3 PT FG MADE	13		at Syracuse (11/13/19)
33         at Clemson (11/10/19)           3 PT FG PERCENTAGE         .400         (8-20)         NJIT (11/06/19)           .333         at Clemson (11/10/19)         at Clemson (11/10/19)           FREE THROWS MADE         18         NJIT (11/06/19)           5         at Syracuse (11/13/19)         5           6         At Syracuse (11/13/19)         1           7         at Syracuse (11/13/19)           885         (18-21)         NJIT (11/06/19)           885         13         at Syracuse (11/13/19)           ASSISTS         14         at Syracuse (11/13/19)           ASSISTS         14         at Syracuse (11/13/19)           810         4         at Syracuse (11/13/19)           7         3 <th></th> <th>11</th> <th></th> <th>at Clemson (11/10/19)</th>		11		at Clemson (11/10/19)
3 PT FG PERCENTAGE       .400       (8-20)       NJIT (11/06/19)         .333       (11-33)       at Clemson (11/10/19)         FREE THROWS MADE       18       NJIT (11/06/19)         5       at Syracuse (11/13/19)         5       at Clemson (11/10/19)         FREE THROW ATTEMPTS       21         7       at Syracuse (11/13/19)         6       NIT (11/06/19)         7       at Syracuse (11/13/19)         FREE THROW PERCENTAGE       1.000         .000       (5-5)         .857       (18-21)         NJT (11/06/19)         .857       (18-21)         NJT (11/06/19)         .857       (18-21)         NJT (11/06/19)         .857       (18-21)         NJT (11/06/19)         .857       14         at Syracuse (11/13/19)         ASSISTS       14         at Clemson (11/10/19)         STEALS       6         .810       At Syracuse (11/13/19)         .810       At Clemson (11/10/19)         .910       2       at Clemson (11/10/19)         .910       15       at Syracuse (11/13/19)         .910       2       at Clemson	3 PT FG ATTEMPTS	41		at Syracuse (11/13/19)
.333         (11-33)         at Clemson (11/10/19)           FREE THROWS MADE         18         NJIT (11/06/19)           5         at Syracuse (11/13/19)         at Clemson (11/10/19)           FREE THROW ATTEMPTS         21         NJIT (11/06/19)           7         at Syracuse (11/13/19)           FREE THROW PERCENTAGE         1.000         (5-5)           857         (18-21)         NJIT (11/06/19)           8657         (18-21)         NJIT (11/06/19)           87         (18-21)         NJIT (11/06/19)           885         14         at Syracuse (11/13/19)           ASSISTS         14         at Syracuse (11/13/19)           STEALS         6         at Syracuse (11/10/19)           BLOCKED SHOTS         4         at Syracuse (11/13/19)           2         at Clemson (11/10/19)         at Clemson (11/10/19)           TURNOVERS         18         at Clemson (11/10/19)           15         at Syracuse (11/13/19)         at Syracuse (11/13/19)           15         at Clemson (11/10/19)         at Clemson (11/10/19)		33		at Clemson (11/10/19)
FREE THROWS MADE         18         NJIT (11/06/19)           18         18         NJIT (11/06/19)           5         at Syracuse (11/13/19)         at Clemson (11/10/19)           FREE THROW ATTEMPTS         21         NJIT (11/06/19)           7         at Syracuse (11/13/19)         at Syracuse (11/13/19)           FREE THROW PERCENTAGE         1.000         (5-5)         at Clemson (11/10/19)           REBOUNDS         35         NJIT (11/06/19)         at Syracuse (11/13/19)           ASSISTS         14         at Syracuse (11/13/19)         at Clemson (11/10/19)           STEALS         6         at Syracuse (11/13/19)         at Clemson (11/10/19)           BLOCKED SHOTS         4         at Syracuse (11/13/19)         at Clemson (11/10/19)           TURNOVERS         18         at Clemson (11/10/19)         at Syracuse (11/13/19)           FOULS         16         at Clemson (11/10/19)         At Syracuse (11/13/19)	3 PT FG PERCENTAGE	.400	(8-20)	NJIT (11/06/19)
5         at Syracuse (11/13/19) at Clemson (11/10/19)           FREE THROW ATTEMPTS         21         NJIT (11/06/19) at Syracuse (11/13/19)           FREE THROW PERCENTAGE         1.000         (5-5)         at Clemson (11/10/19)           FREE THROW PERCENTAGE         1.000         (5-5)         at Clemson (11/10/19)           REBOUNDS         35         NJIT (11/06/19)         at Syracuse (11/13/19)           ASSISTS         14         at Syracuse (11/13/19)         at Syracuse (11/13/19)           ASSISTS         14         at Syracuse (11/13/19)         at Clemson (11/10/19)           STEALS         6         at Syracuse (11/13/19)         at Clemson (11/10/19)           BLOCKED SHOTS         4         at Syracuse (11/13/19)         at Clemson (11/10/19)           TURNOVERS         18         at Clemson (11/10/19)         at Clemson (11/10/19)           FOULS         16         at Clemson (11/10/19)         at Clemson (11/10/19)		.333	(11-33)	at Clemson (11/10/19)
5         at Clemson (11/10/19)           FREE THROW ATTEMPTS         21         NJIT (11/06/19)           7         at Syracuse (11/13/19)           FREE THROW PERCENTAGE         1.000         (5-5)         at Clemson (11/10/19)           REBOUNDS         35         (18-21)         NJIT (11/06/19)           at Syracuse (11/13/19)         35         NJIT (11/06/19)           ASSISTS         14         at Syracuse (11/13/19)           ASSISTS         14         at Syracuse (11/13/19)           STEALS         6         at Syracuse (11/13/19)           BLOCKED SHOTS         4         at Syracuse (11/13/19)           2         at Clemson (11/10/19)         at Clemson (11/10/19)           TURNOVERS         18         at Clemson (11/10/19)           FOULS         16         at Clemson (11/10/19)	FREE THROWS MADE	18		NJIT (11/06/19)
FREE THROW ATTEMPTS         21         NJIT (11/06/19) at Syracuse (11/13/19)           FREE THROW PERCENTAGE         1.000         (5-5)         at Clemson (11/10/19)           REBOUNDS         35         NJIT (11/06/19)           REBOUNDS         35         NJIT (11/06/19)           ASSISTS         14         at Syracuse (11/13/19)           STEALS         6         at Syracuse (11/13/19)           BLOCKED SHOTS         4         at Syracuse (11/13/19)           TURNOVERS         18         at Clemson (11/10/19)           TURNOVERS         18         at Clemson (11/10/19)           FOULS         16         at Clemson (11/10/19)		5		at Syracuse (11/13/19)
T         at Syracuse (11/13/19)           FREE THROW PERCENTAGE         1.000         (5-5)         at Clemson (11/10/19)           .857         (18-21)         NJIT (11/06/19)         1           REBOUNDS         35         NJIT (11/06/19)         1           ASSISTS         14         at Syracuse (11/13/19)         1           STEALS         6         at Syracuse (11/13/19)         1           BLOCKED SHOTS         4         at Syracuse (11/13/19)         1           TURNOVERS         18         at Clemson (11/10/19)         1           FOULS         16         at Clemson (11/10/19)         1		5		at Clemson (11/10/19)
FREE THROW PERCENTAGE         1.000         (5-5)         at Clemson (11/10/19)           .857         (18-21)         NJIT (11/06/19)           REBOUNDS         35         NJIT (11/06/19)           at Syracuse (11/13/19)         at Syracuse (11/13/19)           ASSISTS         14         at Syracuse (11/13/19)           STEALS         6         at Syracuse (11/13/19)           BLOCKED SHOTS         4         at Syracuse (11/13/19)           TURNOVERS         18         at Clemson (11/10/19)           TURNOVERS         16         at Syracuse (11/13/19)           6         15         at Clemson (11/10/19)	FREE THROW ATTEMPTS	21		NJIT (11/06/19)
.857         (18-21)         NJIT (11/06/19)           REBOUNDS         35         NJIT (11/06/19)           31         at Syracuse (11/13/19)           ASSISTS         14         at Syracuse (11/13/19)           STEALS         6         at Syracuse (11/13/19)           BLOCKED SHOTS         4         at Syracuse (11/13/19)           2         at Clemson (11/10/19)           TURNOVERS         18         at Clemson (11/10/19)           5         at Syracuse (11/13/19)         at Syracuse (11/13/19)           6         NJIT (11/06/19)         at Clemson (11/10/19)           7         18         at Clemson (11/10/19)           7         18         at Clemson (11/10/19)           7         16         at Clemson (11/10/19)		7		at Syracuse (11/13/19)
REBOUNDS         35         NJIT (11/06/19)           ASSISTS         31         at Syracuse (11/13/19)           ASSISTS         14         at Syracuse (11/13/19)           STEALS         6         at Syracuse (11/13/19)           BLOCKED SHOTS         6         NJIT (11/06/19)           TURNOVERS         18         at Clemson (11/10/19)           TURNOVERS         18         at Clemson (11/10/19)           FOULS         16         at Clemson (11/10/19)	FREE THROW PERCENTAGE	1.000	(5-5)	at Clemson (11/10/19)
31       at Syracuse (11/13/19)         ASSISTS       14         at Syracuse (11/13/19)         14       at Clemson (11/10/19)         STEALS       6         6       NJIT (11/06/19)         BLOCKED SHOTS       4         2       at Clemson (11/10/19)         TURNOVERS       18         15       at Syracuse (11/13/19)         FOULS       16		.857	(18-21)	NJIT (11/06/19)
ASSISTS         14         at Syracuse (11/13/19)           STEALS         6         at Syracuse (11/13/19)           STEALS         6         NJIT (11/06/19)           BLOCKED SHOTS         4         at Syracuse (11/13/19)           2         at Clemson (11/10/19)           TURNOVERS         18         at Clemson (11/10/19)           5         at Syracuse (11/13/19)           6         NJIT (11/06/19)           7         at Clemson (11/10/19)           7         at Clemson (11/10/19)           8         at Clemson (11/10/19)           15         at Syracuse (11/13/19)           FOULS         16         at Clemson (11/10/19)	REBOUNDS	35		
14         at Clemson (11/10/19)           STEALS         6           at Syracuse (11/13/19)           6         NJIT (11/06/19)           BLOCKED SHOTS         4           2         at Clemson (11/10/19)           TURNOVERS         18           15         at Syracuse (11/13/19)           5         at Clemson (11/10/19)           FOULS         16		31		at Syracuse (11/13/19)
STEALS         6         at Syracuse (11/13/19)           BLOCKED SHOTS         4         at Syracuse (11/13/19)           BLOCKED SHOTS         4         at Syracuse (11/13/19)           2         at Clemson (11/10/19)         at Clemson (11/10/19)           TURNOVERS         18         at Clemson (11/10/19)           5         at Syracuse (11/13/19)         at Syracuse (11/13/19)           FOULS         16         at Clemson (11/10/19)	ASSISTS	14		at Syracuse (11/13/19)
6         NJIT (11/06/19)           BLOCKED SHOTS         4           2         at Syracuse (11/13/19)           2         at Clemson (11/10/19)           TURNOVERS         18           15         at Syracuse (11/13/19)           FOULS         16		14		at Clemson (11/10/19)
BLOCKED SHOTS         4         at Syracuse (11/13/19)           2         at Clemson (11/10/19)           TURNOVERS         18         at Clemson (11/10/19)           15         at Syracuse (11/13/19)           FOULS         16         at Clemson (11/10/19)	STEALS	6		at Syracuse (11/13/19)
2         at Clemson (11/10/19)           TURNOVERS         18         at Clemson (11/10/19)           15         at Syracuse (11/13/19)           FOULS         16         at Clemson (11/10/19)		6		NJIT (11/06/19)
TURNOVERS         18         at Clemson (11/10/19)           15         15         at Syracuse (11/13/19)           FOULS         16         at Clemson (11/10/19)	BLOCKED SHOTS	4		1
15         at Syracuse (11/13/19)           FOULS         16         at Clemson (11/10/19)		2		at Clemson (11/10/19)
FOULS         16         at Clemson (11/10/19)	TURNOVERS	18		at Clemson (11/10/19)
		15		at Syracuse (11/13/19)
14 at Syracuse (11/13/19)	FOULS	16		at Clemson (11/10/19)
		14		at Syracuse (11/13/19)





#### 2019-20 Colgate Men's Basketball Player Highs Analysis All games

#### **Colgate - INDIVIDUAL GAME HIGHS** POINTS 24 Rapolas Ivanauskas - NJIT (11/06/19) 18 Will Rayman - NJIT (11/06/19) 16 Tucker Richardson - at Clemson (11/10/19) 16 Nelly Cummings - NJIT (11/06/19) Jordan Burns - at Clemson (11/10/19) 15 15 Will Rayman - at Clemson (11/10/19) FIELD GOALS MADE 8 Rapolas Ivanauskas - NJIT (11/06/19) 7 Nelly Cummings - NJIT (11/06/19) **FIELD GOAL ATTEMPTS** 18 Rapolas Ivanauskas - NJIT (11/06/19) Jordan Burns - at Clemson (11/10/19) 14 FIELD GOAL PERCENTAGE (min 5 made) .875 (7-8) Nelly Cummings - NJIT (11/06/19) .857 (6-7) Will Rayman - at Clemson (11/10/19) 3 PT FG MADE Jordan Burns - at Syracuse (11/13/19) 4 4 Tucker Richardson - at Clemson (11/10/19) **3 PT FG ATTEMPTS** 10 Jordan Burns - at Syracuse (11/13/19) 10 Jordan Burns - at Clemson (11/10/19) 3 PT FG PERCENTAGE (min 2 made) .750 (3-4) Will Rayman - at Clemson (11/10/19) .667 (2-3) David Maynard - at Syracuse (11/13/19) .667 (2-3) Jordan Burns - NJIT (11/06/19) .667 (2-3) Will Rayman - NJIT (11/06/19) FREE THROWS MADE Rapolas Ivanauskas - NJIT (11/06/19) 6 6 Will Rayman - NJIT (11/06/19) FREE THROW ATTEMPTS 7 Rapolas Ivanauskas - NJIT (11/06/19) 6 Tucker Richardson - NJIT (11/06/19) 6 Will Rayman - NJIT (11/06/19) FREE THROW PERCENTAGE (min 3 made) 1.000 (6-6) Will Rayman - NJIT (11/06/19) 1.000 Jordan Burns - at Clemson (11/10/19) (4-4)REBOUNDS 12 Will Rayman - NJIT (11/06/19) 9 Rapolas Ivanauskas - at Syracuse (11/13/19) ASSISTS 6 Rapolas Ivanauskas - at Syracuse (11/13/19) 6 Nelly Cummings - at Clemson (11/10/19) 6 Jordan Burns - NJIT (11/06/19) STEALS 2 Jordan Burns - at Syracuse (11/13/19) 1 Jack Ferguson - at Syracuse (11/13/19) 1 Nelly Cummings - at Syracuse (11/13/19) 1 Will Rayman - at Syracuse (11/13/19) 1 Tucker Richardson - at Syracuse (11/13/19) 1 Will Rayman - at Clemson (11/10/19) 1 Jordan Burns - at Clemson (11/10/19) 1 Jordan Burns - NJIT (11/06/19) 1 Will Rayman - NJIT (11/06/19) 1 Jack Ferguson - NJIT (11/06/19) 1 Nelly Cummings - NJIT (11/06/19) 1 Tucker Richardson - NJIT (11/06/19) 1 Rapolas Ivanauskas - NJIT (11/06/19) BLOCKED SHOTS Rapolas Ivanauskas - at Syracuse (11/13/19) 2 1 Jordan Burns - at Syracuse (11/13/19) 1 Keegan Records - at Syracuse (11/13/19) 1 Will Rayman - at Clemson (11/10/19) 1 Rapolas Ivanauskas - at Clemson (11/10/19) 1 Will Rayman - NJIT (11/06/19) TURNOVERS 7 Jordan Burns - at Clemson (11/10/19) 5 Tucker Richardson - at Syracuse (11/13/19)



# PAGE 25 | GAME 4 | COLGATE AT AUBURN



#### 2019-20 Colgate Men's Basketball Category Leaders All games

#### Page 1/3 as of Nov 14, 2019

P	0	i	n	ts	
Г	υ	ł		LS	

Player	G	Pts	Pts/G
IVANAUSKAS, Rapolas	3	43	14.3
RAYMAN, Will	3	38	12.7
BURNS, Jordan	3	37	12.3
CUMMINGS, Nelly	3	32	10.7
RICHARDSON, Tucker	3	27	9.0
FERGUSON, Jack	3	13	4.3
MAYNARD, David	2	6	3.0
LIGHT, Zach	2	2	1.0
MOFFATT, Ryan	2	2	1.0
RECORDS, Keegan	3	2	0.7

### **Scoring Average**

Player	G	Pts	Pts/G		
IVANAUSKAS, Rapolas	3	43	14.3		
RAYMAN, Will	3	38	12.7		
BURNS, Jordan	3	37	12.3		
CUMMINGS, Nelly	3	32	10.7		
RICHARDSON, Tucker	3	27	9.0		
FERGUSON, Jack	3	13	4.3		
MAYNARD, David	2	6	3.0		
LIGHT, Zach	2	2	1.0		
MOFFATT, Ryan	2	2	1.0		
RECORDS, Keegan	3	2	0.7		

#### Field Goal Percentage

Player	FG	Att	Pct
MOFFATT, Ryan	1	1	1.000
LIGHT, Zach	1	1	1.000
RAYMAN, Will	13	24	.542
MAYNARD, David	2	4	.500
CUMMINGS, Nelly	13	27	.481
RICHARDSON, Tucker	8	18	.444
IVANAUSKAS, Rapolas	16	41	.390
BURNS, Jordan	12	36	.333
FERGUSON, Jack	5	16	.313

#### **Field Goal Attempts**

Player	G	Att	Att/G
IVANAUSKAS, Rapolas	3	41	13.7
BURNS, Jordan	3	36	12.0
CUMMINGS, Nelly	3	27	9.0
RAYMAN, Will	3	24	8.0
RICHARDSON, Tucker	3	18	6.0

#### Field Goals Made

Player	G	Made	Made/G
IVANAUSKAS, Rapolas	3	16	5.3
RAYMAN, Will	3	13	4.3
CUMMINGS, Nelly	3	13	4.3
BURNS, Jordan	3	12	4.0
RICHARDSON, Tucker	3	8	2.7

#### **3-Point FG Percentage**

Player	3FG	Att	Pct
RAYMAN, Will	6	9	.667
MAYNARD, David	2	4	.500
BURNS, Jordan	9	23	.391
RICHARDSON, Tucker	6	16	.375
CUMMINGS, Nelly	3	13	.231
FERGUSON, Jack	3	13	.231
IVANAUSKAS, Rapolas	3	16	.188

#### **3-Point FG Attempts**

Player	G	Att	Att/G
BURNS, Jordan	3	23	7.7
IVANAUSKAS, Rapolas	3	16	5.3
RICHARDSON, Tucker	3	16	5.3
CUMMINGS, Nelly	3	13	4.3
FERGUSON, Jack	3	13	4.3

#### **3-Point FG Made**

Player	G	Made	Made/G
BURNS, Jordan	3	9	3.0
RAYMAN, Will	3	6	2.0
RICHARDSON, Tucker	3	6	2.0
IVANAUSKAS, Rapolas	3	3	1.0
CUMMINGS, Nelly	3	3	1.0



# PAGE 26 | GAME 4 | COLGATE AT AUBURN



#### 2019-20 Colgate Men's Basketball Category Leaders All games

#### Free Throw Percentage

Player	Made	Att	Pct
RAYMAN, Will	6	6	1.000
BURNS, Jordan	4	4	1.000
RECORDS, Keegan	2	2	1.000
RICHARDSON, Tucker	5	6	.833
CUMMINGS, Nelly	3	4	.750
IVANAUSKAS, Rapolas	8	11	.727

#### **Free Throw Attempts**

Player	G	Att	Att/G
IVANAUSKAS, Rapolas	3	11	3.7
RAYMAN, Will	3	6	2.0
RICHARDSON, Tucker	3	6	2.0
BURNS, Jordan	3	4	1.3
CUMMINGS, Nelly	3	4	1.3

#### Free Throws Made

Player	G	Made	Made/G
IVANAUSKAS, Rapolas	3	8	2.7
RAYMAN, Will	3	6	2.0
RICHARDSON, Tucker	3	5	1.7
BURNS, Jordan	3	4	1.3
CUMMINGS, Nelly	3	3	1.0

#### Rebounds

Player	G	Reb	Reb/G
RAYMAN, Will	3	25	8.3
IVANAUSKAS, Rapolas	3	22	7.3
BURNS, Jordan	3	10	3.3
RICHARDSON, Tucker	3	9	3.0
FERGUSON, Jack	3	7	2.3

#### **Rebounds Average**

Player	G	Reb	Reb/G
RAYMAN, Will	3	25	8.3
IVANAUSKAS, Rapolas	3	22	7.3
BURNS, Jordan	3	10	3.3
RICHARDSON, Tucker	3	9	3.0
FERGUSON, Jack	3	7	2.3

#### **Offensive Rebounds**

Player	G	OReb	OReb/G
IVANAUSKAS, Rapolas	3	7	2.3
RAYMAN, Will	3	6	2.0
BURNS, Jordan	3	3	1.0
RECORDS, Keegan	3	3	1.0
MOFFATT, Ryan	2	2	1.0

#### **Defensive Rebounds**

Player	G	DReb	DReb/G
RAYMAN, Will	3	19	6.3
IVANAUSKAS, Rapolas	3	15	5.0
RICHARDSON, Tucker	3	8	2.7
BURNS, Jordan	3	7	2.3
FERGUSON, Jack	3	7	2.3

# 

Assists			
Player	G	Ast	Ast/G
IVANAUSKAS, Rapolas	3	12	4.0
BURNS, Jordan	3	10	3.3
CUMMINGS, Nelly	3	8	2.7
RAYMAN, Will	3	3	1.0
RICHARDSON, Tucker	3	3	1.0

Steals			
Player	G	Stl	Stl/G
BURNS, Jordan	3	4	1.3
RAYMAN, Will	3	3	1.0
CUMMINGS, Nelly	3	2	0.7
RICHARDSON, Tucker	3	2	0.7
FERGUSON, Jack	3	2	0.7

#### **Blocked Shots**

Player	G	Blk	Blk/G
IVANAUSKAS, Rapolas	3	3	1.0
RAYMAN, Will	3	2	0.7
BURNS, Jordan	3	1	0.3
RECORDS, Keegan	3	1	0.3

Minutes			
Player	G	Min	Min/G
BURNS, Jordan	3	99	33.0
CUMMINGS, Nelly	3	98	32.7
IVANAUSKAS, Rapolas	3	98	32.7
RAYMAN, Will	3	96	32.0
RICHARDSON, Tucker	3	93	31.0



#### 2019-20 Colgate Men's Basketball Points-Rebounds-Assists All games

#### **Colgate Points-Rebounds-Assists**

Opponent	Date	Score		0	1	2	4	5	10
				CUMMINGS,N	BURNS, JORD	LIGHT,ZACH	MOFFATT,RY	MAYNARD, DA	RAYMAN,WIL
NJIT	11/06/19	80-75	W	16-4-1	10-2-6	0-0-2	2-1-0	DNP	18-12-1
at Clemson	11/10/19	68-81	L	6-0-6	15-6-4	DNP	DNP	0-0-0	15-5-0
at Syracuse	11/13/19	54-70	L	10-1-1	12-2-0	2-0-0	0-2-0	6-0-0	5-8-2
Opponent	Date	Score		13	14	15	23	25	
opponent	Date	Score		FERGUSON,	RECORDS, KE	RICHARDSON	WILLIAMS.M	IVANAUSKAS	
		: :		TERGOSON,	RECORDS,RE	KICHARDSON	WILLIAMS,M	IVANAUSKAS	
NJIT	11/06/19	80-75	W		0-2-0	5-4-0	DNP	24-8-3	
NJIT at Clemson	11/06/19 11/10/19						- 1		



# PAGE 28 | GAME 4 | COLGATE AT AUBURN

# 2019-20 GAME BOX SCORES

# 1 COLGATE 80, NJIT 75

No. Name         Nin         MA         MA         MA         Record: 0         Shooting By Period         Shooting By Period           215         2         San Attonio Brinson         F 27.95         61.1         44         2         5         1         0	<text></text>		U, IIII 75	<b>G</b>		
<text></text>	<text></text>	~		Game Duration: 1:43		
			2019-20 Men's Basketball	NCA		
		NJIT - 75 Red				
		NO. Name Min		+/- 1st FG% 13-31 41.9%		
		2 San Antonio Brinson F 27:59	6-11 3-4 0-2 1 4 5 4 1 15 4 1 0 0 0	13 3PT% 4-14 28.6%		
		4 Zach Cooks G 40:00	8-19 1-9 6-6 0 4 4 2 3 23 3 0 2 1 0	-5 2 <sup>nd</sup> FG% 17-34 50.0% 25 R		
				-2 JFT% 4-12 33.3% 18 FT% 5-7 71.4% 1 J		
		32 Xavier Mayo 05:05	0-1 0-0 0-0 0 0 0 0 0 0 0 0 0 0 0 0	-9 2010 00 00 10.2/0 12 L		
		33 Kjell de Graaf 10:32	1-3 1-3 0-0 0 0 0 1 1 3 0 1 0 0 0	-9 FT% 7-9 77.8% 5 D 16 Dead Bell Behaviorda 1 0		
				11		
		Team	2 1 3 0 0	Totals		
			Technical Fouls: Breland III 2 <sup>nd</sup>			
			FG 3P FT Rebounds Fouls TP AS TO ST Blocks			
		10 Will Rayman F 31:11				
		0 Nelly Cummings G 32:37		1 2 <sup>nd</sup> FG% 10-25 40.0% 13 T		
				12 577 4440 07 594		
		13 Jack Ferguson 19:16	2-5 1-4 0-0 0 1 1 1 0 5 0 0 1 0 0	-9 GM FG% 27-54 50.0% 10 C		
		E Edon Eight		3 FT% 18-21 85.7% 5 H		
	Totals         27.49         2019         27.23         11         11         1	/		-o		
			7-54 8-20 18-21 8 27 35 11 18 80 13 11 6 1 2	5		
			Points from NJIT COL Period by Period Scoring	Bigges		
			6:32) Turnovers 13 9 1st 2nd TOT	Best S		
Time with Lead         07.35         29.43         Bench         11         7         CoL         41         35         80           Syrracuse         Coll         41         7         Coll         41         35         80           Syrracuse         Coll         Coll         41         35         80           Syrracuse         Coll         Coll         41         35         80           Syrracuse         Coll         A1         7         Coll         41         35         80           Coll         A1         7         Coll         A1         35         Coll         A1         35         Coll         A1         A1 <t< td=""><td>Time with Load         0735         2943         Bench         11         7         CoL         41         30         00           System         Col         41         7         CoL         41         30         00           System         Col         41         7         Col         41         30         00           System         Col         Col         41         30         00           System         Col         Col         41         30         00           Col         Col         A1         7         Col         41         30         00           System         Col         Col         A1         7         Col         A1         30         00           System         Col         Col         A1         A1</td><td>Lead Changes 5</td><td>Second Chance 11 10 NJIT 32 43 75</td><td></td></t<>	Time with Load         0735         2943         Bench         11         7         CoL         41         30         00           System         Col         41         7         CoL         41         30         00           System         Col         41         7         Col         41         30         00           System         Col         Col         41         30         00           System         Col         Col         41         30         00           Col         Col         A1         7         Col         41         30         00           System         Col         Col         A1         7         Col         A1         30         00           System         Col         Col         A1	Lead Changes 5	Second Chance 11 10 NJIT 32 43 75			
<section-header><section-header><section-header><section-header><section-header></section-header></section-header></section-header></section-header></section-header>	<section-header><section-header><section-header><section-header><section-header></section-header></section-header></section-header></section-header></section-header>		COI 11 39 80	Time w		
<text><text><text><text></text></text></text></text>	<text><text><text><text></text></text></text></text>					
<text><text><text><text></text></text></text></text>	<text><text><text><text></text></text></text></text>					
	<text><text><text><text></text></text></text></text>					
	<text><text><text><text></text></text></text></text>					
	<text><text><text><text></text></text></text></text>					
	<text><text><text><text></text></text></text></text>					
	<text><text><text><text></text></text></text></text>					
<text><text><text><text></text></text></text></text>	<text><text><text><text></text></text></text></text>					
<text></text>	<text></text>	SVRACUSE	70 COLGATE 54			
<text>         About the formation of the second of t</text>	<text></text>	3 SYRACUSE	70, COLGATE 54			
plage - 54         Record: 1-2           KO. Name         Min         MA         MA         On         Dir         Tor         FP         Ro         Store	Jogate - 54         Record: 1-2           No. Name         Min         Ma         Ma         On         Dit         Tot         Fue         Pa         S         Tot         ST         Blocks         +/           10         Will Rayman         F         30:30         2:9         1:2         0:0         3:5         8:3         2:5         2         1         1         0         2         2:0         0		- Official Basketball Box Score - Final	Game Duration: 1:49		
Name       Nin       NA	Name       Nin       Na		Cificial Basketball Box Score - Final Colgate at Syracuse 11/14/9 Carrier Dome, Syracuse 2019:20 Morie Basketball	Game Duration: 1:49 Attendance: 21,281		
Num         Num <td>Num         Num         Num<td>ксад</td><td>dticial Basketball Box Score - Final Colgate at Syracuse 11/1419 Carrier Dome, Syracuse 2019-20 Mer's Basketball off</td><td>Game Duration: 1:49 Attendance: 21,281</td></td>	Num         Num <td>ксад</td> <td>dticial Basketball Box Score - Final Colgate at Syracuse 11/1419 Carrier Dome, Syracuse 2019-20 Mer's Basketball off</td> <td>Game Duration: 1:49 Attendance: 21,281</td>	ксад	dticial Basketball Box Score - Final Colgate at Syracuse 11/1419 Carrier Dome, Syracuse 2019-20 Mer's Basketball off	Game Duration: 1:49 Attendance: 21,281		
0 Neily Cummings G 34:04 3-11 2-9 2-9 0 1 1 1 1 1 0 0 1 0 0 1 0 0 1 0 0 -18 1 Jordan Burns G 32:00 4-12 4-10 0 0 2 0 2 2 4 1 6 3 5 1 0 0 1-8 15 Tucker Richardson G 29:48 2-8 2-8 0 0 0 2 2 4 1 6 0 1 0 1 6 1 1 1 0 0 1 -16 13 Jack Ferguson 12:27 2-6 2-6 0 0 1 1 1 0 0 1 6 1 1 1 1 0 0 1 -6 5 David Maynard 08:28 2-3 2-3 0 0 0 0 0 1 1 0 1 6 1 1 1 1 0 0 1 -6 5 David Maynard 08:29 0 0 0 2 2 1 0 0 0 1 0 1 0 1 0 1 0 1 0 1	0 Neily Cummings G 34:04 3-11 2-9 2-2 0 1 1 1 1 1 0 0 1 0 1 0 1 0 0 1 0 0 -18 Jordan Burns G 32:00 4-12 4-10 0-0 2 0 2 2 4 1 6 3 5 1 0 0 1-8 JS Tucker Richardson G 29:48 2-8 2-8 0-0 0 2 2 4 1 6 0 1 0 1 6 1 1 1 0 0 1 -16 JS Tucker Richardson G 29:48 2-8 2-8 0-0 0 2 2 4 1 1 0 1 6 1 1 1 0 0 1 -16 JS David Maynard 0.22 2-3 2-3 0-0 0 0 0 1 1 0 1 6 1 1 1 1 0 0 1 -16 JS David Maynard 0.22 2-3 0-0 0 0 0 1 1 1 0 0 1 6 1 1 1 1 0 0 1 0 0 0 4 Ryan Molfatt 12:35 0-0 0-0 2-2 1 0 0 1 0 1 1 1 2 0 0 0 0 0 0 0 0 0 0	olgate - 54 Recc	Cfficial Baskerball Box Score - Final Colgate at Syracuse 11/14/19 Carrier Dome. Syracuse 2019-20 Meriz Baskerball rd: 1-2 FG 3P FT Rebounds Fouls TP AS TO ST Blocks	Game Duration: 149 Attendance: 21,281 Iciels: Lee Cassel, Mike Roberts, Trey Styons		
1       Jordan Burns       G       32:00       4:12       4:10       0:0       2       0       1       1       1       1       1       0       0       0       1       1       0<	1       Jordan Burns       G       3200       4-12       4-10       0       2       0       2       1       1       1       0       0       97%       720       50%         13       Jack Ferguson       1227       26       26       0       0       1       1       0       1       1       1       0       0       1       0       0       1       1       0       1       1       1       1       0	Digate - 54 Recc 10. Name Min 10. Will Rayman F 30:30	Official Basketball Box Score - Final Colgate at Syracuse           11/r4/19 Carrier Dome. Syracuse         11/r4/19 Carrier Dome. Syracuse           2019-20 Merie Basketball         2019-20 Merie Basketball           rd: 1-2         FG         3P         FT         Rebounds         Fouls         TP         AS         TO         ST         Blocks         Bs         BA           M-A         M-A         0n         0n         TO         TP         FD         T2         1         1         0         3	Game Duration: 149 Attendance: 21.281 Icials: Lee Cassel, Mike Roberts, Trey Styons <b>Shooling By Period</b> <b>13 3PT%</b> 6.21 28.6%		
13       Jack Ferguson       1227       2-6       2-6       0       0       1       1       0       1       1       0       1       1       0       1       1       0       1       1       0       1       1       0       1       1       0       1       1       0       1       1       0       1       1       0       1       1       0       1       1       0       1       0       1       1       0       1       1       0       1       1       1       0       1       0       1       1       0       1       0	13       Jack Ferguson       1227       2-6       2-6       0       0       1 <td>olgate - 54 Recr CN Anne Min 10 Will Rayman F 30:30 25 Rapolas Ivanauskas F 31:30</td> <td>Official Baskeball Box Score - Final Colgate at Syracuse           11/1/4/19 Carrier Dome. Syracuse           2019-20 Mer's Basketball           Colspan="2"&gt;Official Basketball           rd:1-2           FG         3P         FT         Rebounds         Fouls         TO         S         Blocks           MA         MA         MA         NA         N         S         S         S         Blocks           R         2         1         1         1         1         1         S         Blocks           MA         MA         MA         MA         MA         MA         S         2         2         1         1         1         1         1         1         1         1         1         1         1         1         <td 2"2"2"2"2"2"2"2"2"2"2"2"2"2"2"2"2"2<="" colspan="2" td=""><td>Game Duration: 1:49 Attendance: 21.281 Icials: Lee Cassel, Mike Roberts, Trey Styons +/- 13 Shooting By Period +/- 14 FG% 9-28 32.1% 3PT% 6-21 28.6% -20 FT% 1-2 50%</td></td></td>	olgate - 54 Recr CN Anne Min 10 Will Rayman F 30:30 25 Rapolas Ivanauskas F 31:30	Official Baskeball Box Score - Final Colgate at Syracuse           11/1/4/19 Carrier Dome. Syracuse           2019-20 Mer's Basketball           Colspan="2">Official Basketball           rd:1-2           FG         3P         FT         Rebounds         Fouls         TO         S         Blocks           MA         MA         MA         NA         N         S         S         S         Blocks           R         2         1         1         1         1         1         S         Blocks           MA         MA         MA         MA         MA         MA         S         2         2         1         1         1         1         1         1         1         1         1         1         1         1 <td 2"2"2"2"2"2"2"2"2"2"2"2"2"2"2"2"2"2<="" colspan="2" td=""><td>Game Duration: 1:49 Attendance: 21.281 Icials: Lee Cassel, Mike Roberts, Trey Styons +/- 13 Shooting By Period +/- 14 FG% 9-28 32.1% 3PT% 6-21 28.6% -20 FT% 1-2 50%</td></td>	<td>Game Duration: 1:49 Attendance: 21.281 Icials: Lee Cassel, Mike Roberts, Trey Styons +/- 13 Shooting By Period +/- 14 FG% 9-28 32.1% 3PT% 6-21 28.6% -20 FT% 1-2 50%</td>		Game Duration: 1:49 Attendance: 21.281 Icials: Lee Cassel, Mike Roberts, Trey Styons +/- 13 Shooting By Period +/- 14 FG% 9-28 32.1% 3PT% 6-21 28.6% -20 FT% 1-2 50%
5       David Maynard       08:23       2:3       2:3       0:0       0 <td>5       David Maynard       08:23       2:3       2:3       2:3       0:0       0&lt;</td> <td>Name         Min           10 Will Rayman         F 30:30           25 Rapolas Ivanuskas         F 31:30           0 Nelly Cummings         G 34:04           1 Jordan Burns         G 32:00</td> <td>Official Baskeball Box Score - Final Colgate at Syracuse           11/4/19 Carrier Dome. Syracuse 2019-20 Mer's Basketball           official Syracuse 2019-20 Mer's Basketball           ref 12           FG         P         FO         ST         Blocks Bis Basketball           ref 12         F         P         P         ST         ST         Blocks Bis Basketball           ref colspan="2"&gt;P         P         ST         ST         Blocks Bis Basketball           ref colspan="2"&gt;P         F         P         ST         Blocks Bis Basketball           ref colspan="2"&gt;ST         ST         ST         ST         Blocks Bis Basketball           ST           <t< td=""><td>Game Duration: 149 Attendance: 21.281           Icials: Lee Cassel, Mice Roberts, Trey Styons           \$1000000000000000000000000000000000000</td></t<></td>	5       David Maynard       08:23       2:3       2:3       2:3       0:0       0<	Name         Min           10 Will Rayman         F 30:30           25 Rapolas Ivanuskas         F 31:30           0 Nelly Cummings         G 34:04           1 Jordan Burns         G 32:00	Official Baskeball Box Score - Final Colgate at Syracuse           11/4/19 Carrier Dome. Syracuse 2019-20 Mer's Basketball           official Syracuse 2019-20 Mer's Basketball           ref 12           FG         P         FO         ST         Blocks Bis Basketball           ref 12         F         P         P         ST         ST         Blocks Bis Basketball           ref colspan="2">P         P         ST         ST         Blocks Bis Basketball           ref colspan="2">P         F         P         ST         Blocks Bis Basketball           ref colspan="2">ST         ST         ST         ST         Blocks Bis Basketball           ST         ST <t< td=""><td>Game Duration: 149 Attendance: 21.281           Icials: Lee Cassel, Mice Roberts, Trey Styons           \$1000000000000000000000000000000000000</td></t<>	Game Duration: 149 Attendance: 21.281           Icials: Lee Cassel, Mice Roberts, Trey Styons           \$1000000000000000000000000000000000000		
14       Keogan Records       05:25       0       0       0       0       1       1       1       2       1       0       0       1       0       0       1       1       1       0       0       1       0       0       1       0       0       1       1       1       0       0       1       1       1       0       0       1	14       Keogan Records       0525       0-0       0-0       0-2       1       1       1       2       1       0       0       1       0       0       1       0       1       1       Dead Ball Rebounds: 0, 0         2       Zach Light       0139       1.1       0-0       0-0       0	Normalization         Record           Intervention         Min           10         Will Rayman         F           25         Rapolas Ivanauskas         F           25         Rapolas Ivanauskas         F           31.30         0         Nelly Cummings           0         Jordan Burns         G           32:00         1         Jordan Burns         G           32:00         15         Tucker Richardson         G	Official Basketball Box Score - Final Colgate at Syracuse           11/14/19 Carrie Dome, Syracuse           11/14/19 Carrie Dome, Syracuse           2019/20 Merris Basketball           ret:12           Merris Dome, Syracuse           2019/20 Merris Basketball           ret:12           Merris Dome, Syracuse           2019/20 Merris Basketball           ret:12           PF FD           AS           2019/20 Merris Basketball           2019/	Game Duration: 1:49           Attendance: 21.281           Idals: Lee Cassel, Mike Roberts, Trey Styros           14           15           160           161           17           17           18           19           17           18           19           17           18           19           17           18           19           17           18           19           17           18           19           17           18           19           17           18           19           17           17           18           19           17           17           18           19           17           17           18           19           17           17           17           17           17           17		
2       Zach Light       01:39       1-1       0-0       0-0       0	2       Zach Light       0139       1-1       0-0       0-0       0	VCDD         Recc           Olgate - 54         Recc           UN Margen         F           00 Will Rayman         F           01 Will Rayman         F           01 Will Rayman         F           01 Will Rayman         F           01 Nelly Cummings         G           01 Nelly Cummings         G           01 Nelly Cummings         G           01 Strucker Richardson         G           01 Jacka Ferguson         12:27           10 David Maynard         06:23	Official Baskeball Box Score - Final Colgate at Syracuse           11/4/19 Carrier Dome. Syracuse           201/201/201/201/201/201/201/201/201/201/	Game Duration: 149 Attendance: 21281 totals: Lee Cassel, Mike Roberts, Trey Styons +/- 141 FG% 9-28 32.1% 141 FG% 9-28 32.1% 141 FG% 9-28 32.1% 146 201 FT% 6-21 28.6% 146 201 FT% 6-2 28.1% 147 147 147 148 147 148 148 148 148 148 148 148 148		
eam         i	eam         i	VCLD Vogate - 54 Recc IO. Name Min 10 Will Rayman F 30:30 25 Rapolas Ivanauskas F 31:30 0 Nelly Cummings G 32:00 0 Nelly Cummings G 32:00 11 Jordan Burns G 32:00 15 Tucker Richardson G 29:48 13 Jack Ferguson 12:27 5 David Maynard 06:23 4 Ryan Mofatti 12:38	Official Basketball Box Score - Final Colgate at Syracuse           11/14/19 Carrier Dome. Syracuse 2019-20 Meris Basketball           11/14/19 Carrier Dome. Syracuse 2019-20 Meris Basketball           ret.         Price Dome. Syracuse 2019-20 Meris Basketball           ret.         Price Dome. Syracuse 2019-20 Meris Basketball           ret.         Price Dome. Syracuse 2019-20 Meris Basketball           2019         Price Dome. Syracuse 2019         Price Dome. Syracuse 2019           ret.         Price Dome. Syracuse 2019         Price Dome. Syracuse 2019         Price Dome. Syracuse 2019         Price Dome. Syracuse 2019         Official S	Game Duration: 1:49           Attendance: 21.281           icials: Lee Cassel, Mike Roberts, Trey Styons           */-           133           *Booting By Period           */-           138           */-		
Technical Fouls::NONE	Technical Fouls: NONE            Technical Fouls:	Name         Min           10         Will Rayman         F         30:30           25         Rapolas Ivanauskas         F         31:30           10         Will Rayman         S         30:30           0         Nelly Cummings         G         34:40           1         Jordan Burns         G         32:00           15         Tucker Richardson         G         22:00           13         Jack Ferguson         12:27           14         Keegan Records         05:25           14         Keegan Records         05:25           12         Zach Lighth         01:39	Official Basketball Box Score - Final Colgate at Syracuse 11/4/19 Carrie Dome. Syracuse 2019-20 Mer's Basketball           Tree Strategy Syracuse 2019-20 Mer's Basketball           metric Dome. Syracuse 2019-20 Mer's Basketball           Tree Strategy Syracuse 2019-20 Net Strategy Syracuse 2019-20 Net Strategy Strateg	Game Duration: 1:49 Attendance: 21.281 idals: Lee Cassel, Mike Roberts, Trey Styons <b>5 Shooting By Period</b> <b>1 Shooting By</b>		
Name         Name <th< td=""><td>Name         Min         FG         3P         FT         Rebounds         Fouls         TP         AS         TO         ST         Blocks         #A         Stooting By Period           21         Marek Dolezaj         F         23.4         2.3         0.0         3.4         4         2         6         2         4         7         1         0         2         1         0         1         1         66%         12.28         42.9%           33         Eligh Hughes         F         33.37         51.11         3.6         1.2         0         3         3         1         4         8         2         1         0         2         1         0         2         1         0         2         1         0         2         1         1         2         1         0         2         0         1         1         1         1         1         0         0         0         0         0         0         0         0         1         1         1         1         1         2         0         1         1         1         1         1         1         2         0         0         1&lt;</td><td>Norme         Min           10         Will Rayman         F         30:30           25         Rapolas Ivanuskas         F         31:30           10         Will Rayman         F         30:30           25         Rapolas Ivanuskas         F         31:30           11         Jordan Burns         G         32:00           15         Tucker Richardson         G         29:48           13         Jack Ferguson         12:27         5           13         Jack Jerguson         12:27         5           14         Ryan Moffatt         12:35         12:25           14         Keegan Records         05:25         2         22:ch Light         01:39           23         Mian Williams         01:39         31:38         11:39         11:39</td><td>Official Basketball Box Score - Final Colgate at Syracuse 201920 Meric Dome, Syracuse 201920 Meric Basketball           THI 419 Carrier Dome, Syracuse 201920 Meric Basketball           Total Strategies Demonstration Constrained Basketball           Mark Mark On DR TOT PF FD         P         As         TO         ST         Blocks Bs         Basketball           Total Strategies Demonstration Constrained Basketball         TP         As         TO         ST         Blocks Bs         Basketball           Total Strategies Demonstration Constrained Constrai</td><td>Game Duration: 1:49 Attendance: 21.281 idals: Lee Cassel, Mike Roberts, Trey Styons <b>5 Shooting By Period</b> <b>1 Shooting By</b></td></th<>	Name         Min         FG         3P         FT         Rebounds         Fouls         TP         AS         TO         ST         Blocks         #A         Stooting By Period           21         Marek Dolezaj         F         23.4         2.3         0.0         3.4         4         2         6         2         4         7         1         0         2         1         0         1         1         66%         12.28         42.9%           33         Eligh Hughes         F         33.37         51.11         3.6         1.2         0         3         3         1         4         8         2         1         0         2         1         0         2         1         0         2         1         0         2         1         1         2         1         0         2         0         1         1         1         1         1         0         0         0         0         0         0         0         0         1         1         1         1         1         2         0         1         1         1         1         1         1         2         0         0         1<	Norme         Min           10         Will Rayman         F         30:30           25         Rapolas Ivanuskas         F         31:30           10         Will Rayman         F         30:30           25         Rapolas Ivanuskas         F         31:30           11         Jordan Burns         G         32:00           15         Tucker Richardson         G         29:48           13         Jack Ferguson         12:27         5           13         Jack Jerguson         12:27         5           14         Ryan Moffatt         12:35         12:25           14         Keegan Records         05:25         2         22:ch Light         01:39           23         Mian Williams         01:39         31:38         11:39         11:39	Official Basketball Box Score - Final Colgate at Syracuse 201920 Meric Dome, Syracuse 201920 Meric Basketball           THI 419 Carrier Dome, Syracuse 201920 Meric Basketball           Total Strategies Demonstration Constrained Basketball           Mark Mark On DR TOT PF FD         P         As         TO         ST         Blocks Bs         Basketball           Total Strategies Demonstration Constrained Basketball         TP         As         TO         ST         Blocks Bs         Basketball           Total Strategies Demonstration Constrained Constrai	Game Duration: 1:49 Attendance: 21.281 idals: Lee Cassel, Mike Roberts, Trey Styons <b>5 Shooting By Period</b> <b>1 Shooting By</b>		
Name         Min         Ma         Ma         Ma         Name         Name </td <td>Name         Min         Ma         At         Ma         No.         No.</td> <td>Igate - 54         Recc           O. Name         Min           10 Will Rayman         F 30:30           25 Rapolas Ivanauskas         F 31:30           10 Will Rayman         F 30:30           25 Rapolas Ivanauskas         F 31:30           1 Jordan Burns         G 32:00           15 Tucker Richardson         G 29:48           15 Jack Ferguson         12:27           5 David Maynard         08:23           4 Ryan Molfatt         12:38           14 Keegan Records         05:25           2 Zach Light         01:39           3am         Man</td> <td>Official Basketball Box Score - Final Colgate at Syracuse           11/14/19 Carrie Dome, Syracuse           11/14/19 Carrie Dome, Syracuse           2019-20 Mer's Basketball           Marking Carrie Dome, Syracuse           Colspan="2"&gt;Colspan="2"&gt;Colspan="2"&gt;Core           Marking Carrie Dome, Syracuse           Colspan="2"&gt;Colspan="2"&gt;Colspan="2"&gt;Colspan="2"&gt;Colspan="2"&gt;Syracuse           Marking Carrie Dome, Syracuse           Colspan="2"&gt;Colspan="2"&gt;Colspan="2"&gt;Colspan="2"&gt;Colspan="2"           Marking Carrie Dome, Syracuse           2"           Colspan="2"           Colspan="2"</td> <td>Game Duration: 1:49 Attendance: 21.281 idals: Lee Cassel, Mike Roberts, Trey Styons <b>5 Shooting By Period</b> <b>1 Shooting By Period</b> <b>1 F0%</b> 9.28 32.1% <b>3 PT%</b> 6-21 28.6% <b>1 F7%</b> 1-2 50% <b>1 F7%</b> 1-2 50% <b>1 F7%</b> 4-5 80% <b>3 PT%</b> 13.41 31.7% <b>5 F7%</b> 13.41 31.7% <b>5 F7</b> 1.345 <b>5 F7</b> 5-7 71.4% <b>1</b> Dead Ball Rebounds: 0, 0 <b>2</b> <b>1 F6</b></td>	Name         Min         Ma         At         Ma         No.	Igate - 54         Recc           O. Name         Min           10 Will Rayman         F 30:30           25 Rapolas Ivanauskas         F 31:30           10 Will Rayman         F 30:30           25 Rapolas Ivanauskas         F 31:30           1 Jordan Burns         G 32:00           15 Tucker Richardson         G 29:48           15 Jack Ferguson         12:27           5 David Maynard         08:23           4 Ryan Molfatt         12:38           14 Keegan Records         05:25           2 Zach Light         01:39           3am         Man	Official Basketball Box Score - Final Colgate at Syracuse           11/14/19 Carrie Dome, Syracuse           11/14/19 Carrie Dome, Syracuse           2019-20 Mer's Basketball           Marking Carrie Dome, Syracuse           Colspan="2">Colspan="2">Colspan="2">Core           Marking Carrie Dome, Syracuse           Colspan="2">Colspan="2">Colspan="2">Colspan="2">Colspan="2">Syracuse           Marking Carrie Dome, Syracuse           Colspan="2">Colspan="2">Colspan="2">Colspan="2">Colspan="2"           Marking Carrie Dome, Syracuse           2"           Colspan="2"	Game Duration: 1:49 Attendance: 21.281 idals: Lee Cassel, Mike Roberts, Trey Styons <b>5 Shooting By Period</b> <b>1 Shooting By Period</b> <b>1 F0%</b> 9.28 32.1% <b>3 PT%</b> 6-21 28.6% <b>1 F7%</b> 1-2 50% <b>1 F7%</b> 1-2 50% <b>1 F7%</b> 4-5 80% <b>3 PT%</b> 13.41 31.7% <b>5 F7%</b> 13.41 31.7% <b>5 F7</b> 1.345 <b>5 F7</b> 5-7 71.4% <b>1</b> Dead Ball Rebounds: 0, 0 <b>2</b> <b>1 F6</b>		
33       Eljah Hughes       F       93:37       14       36       12       1	33       Eljah Hughes       F       93:37       1       36       1       3       1       3       1       0       2       1       0       2       1       0       2       1       0       2       1       0       2       1       0       2       1       0       2       1       0       2       1       0       2       1       0       2       1       0       2       1       0       2       1       0       2       0       1       0       1       0       1       0       1       0       1       0       1       0       1       0       1       0       1       0       1       0       1	Vigate - 54         Recc           IO. Name         Min           10. Will Rayman         F           30.30         25           25 Rapolas Ivanauskas         F           31.00         Will Rayman           25         Rapolas Ivanauskas           1         Jordan Burns           6         324.04           1         Jordan Burns           15         Tucker Richardson           15         Jack Ferguson           12:27         5           5         David Maynard           08:28         2           21         Hyan Moffatt           12:23         1:39           30 Milan Williams         01:39           30 Milan Williams         01:39           30 Milan Williams         01:39	Official Baskeball Box Score - Final Colgate at Syracuse 201920 Merie Baskeball           11/14/19 Carrier Dome, Syracuse 201920 Merie Baskeball           Total Stratum           Stratum           Total Stratum           Total Stratum           Stratum           Stratum           Total Stratum           Stratum <td>Game Duration: 149 Attendance: 21.281 kicials: Lee Cassel, Mike Roberts, Trey Styons <b>Shooting By Period</b> <b>13</b> <b>30</b> <b>14</b> <b>15</b> <b>15</b> <b>16</b> <b>17</b> <b>17</b> <b>17</b> <b>17</b> <b>17</b> <b>17</b> <b>17</b> <b>17</b> <b>17</b> <b>17</b> <b>17</b> <b>17</b> <b>17</b> <b>17</b> <b>17</b> <b>17</b> <b>17</b> <b>17</b> <b>17</b> <b>17</b> <b>17</b> <b>17</b> <b>17</b> <b>17</b> <b>17</b> <b>17</b> <b>17</b> <b>17</b> <b>17</b> <b>17</b> <b>17</b> <b>17</b> <b>17</b> <b>17</b> <b>17</b> <b>17</b> <b>17</b> <b>17</b> <b>17</b> <b>17</b> <b>17</b> <b>17</b> <b>17</b> <b>17</b> <b>17</b> <b>17</b> <b>17</b> <b>17</b> <b>17</b> <b>17</b> <b>17</b> <b>17</b> <b>17</b> <b>17</b> <b>17</b> <b>17</b> <b>17</b> <b>17</b> <b>17</b> <b>17</b> <b>17</b> <b>17</b> <b>17</b> <b>17</b> <b>17</b> <b>17</b> <b>17</b> <b>17</b> <b>17</b> <b>17</b> <b>17</b> <b>17</b> <b>17</b> <b>17</b> <b>17</b> <b>17</b> <b>17</b> <b>17</b> <b>17</b> <b>17</b> <b>17</b> <b>17</b> <b>17</b> <b>17</b> <b>17</b> <b>17</b> <b>17</b> <b>17</b> <b>17</b> <b>17</b> <b>17</b> <b>17</b> <b>17</b> <b>17</b> <b>17</b> <b>17</b> <b>17</b> <b>17</b> <b>17</b> <b>17</b> <b>17</b> <b>17</b> <b>17</b> <b>17</b> <b>17</b> <b>17</b> <b>17</b> <b>17</b> <b>17</b> <b>17</b> <b>17</b> <b>17</b> <b>17</b> <b>17</b> <b>17</b> <b>17</b> <b>17</b> <b>17</b> <b>17</b> <b>17</b> <b>17</b> <b>17</b> <b>17</b> <b>17</b> <b>17</b> <b>17</b> <b>17</b> <b>17</b> <b>17</b> <b>17</b> <b>17</b> <b>17</b> <b>17</b> <b>17</b> <b>17</b> <b>17</b> <b>17</b> <b>17</b> <b>17</b> <b>17</b> <b>17</b> <b>17</b> <b>17</b> <b>17</b> <b>17</b> <b>17</b> <b>17</b> <b>17</b> <b>17</b> <b>17</b> <b>17</b> <b>17</b> <b>17</b> <b>17</b> <b>17</b> <b>17</b> <b>17</b> <b>17</b> <b>17</b> <b>17</b> <b>17</b> <b>17</b> <b>17</b> <b>17</b> <b>17</b> <b>17</b> <b>17</b> <b>17</b> <b>17</b> <b>17</b> <b>17</b> <b>17</b> <b>17</b> <b>17</b> <b>17</b> <b>17</b> <b>17</b> <b>17</b> <b>17</b> <b>17</b> <b>17</b> <b>17</b> <b>17</b> <b>17</b> <b>17</b> <b>17</b> <b>17</b> <b>17</b> <b>17</b> <b>17</b> <b>17</b> <b>17</b> <b>17</b> <b>17</b> <b>17</b> <b>17</b> <b>17</b> <b>17</b> <b>17</b> <b>17</b> <b>17</b> <b>17</b> <b>17</b> <b>17</b> <b>17</b> <b>17</b> <b>17</b> <b>17</b> <b>17</b> <b>17</b> <b>17</b> <b>17</b> <b>17</b> <b>17</b> <b>17</b> <b>17</b> <b>17</b> <b>17</b> <b>17</b> <b>17</b> <b>17</b> <b>17</b> <b>17</b> <b>17</b> <b>17</b> <b>17</b> <b>17</b> <b>17</b> <b>17</b> <b>17</b> <b>17</b> <b>17</b> <b>17</b> <b>17</b> <b>17</b> <b>17</b> <b>17</b> <b>17</b> <b>17</b> <b>17</b> <b>17</b> <b>17</b> <b>17</b> <b>17</b> <b>17</b> <b>17</b> <b>17</b> <b>17</b> <b>17</b> <b>17</b> <b>17</b> <b>17</b> <b>17</b> <b>17</b> <b>17</b> <b>17</b> <b>17</b> <b>17</b> <b>17</b> <b>17</b> <b>17</b> <b>17</b> <b>17</b> <b>17</b> <b>17</b> <b>17</b> <b>17</b> <b>17</b> <b>17</b> <b>17</b> <b>17</b> <b>17</b> <b>17</b> <b>17</b> <b>17</b> <b>17</b> <b>17</b> <b>17</b> <b>17</b> <b>17</b> <b>17</b> <b>17</b> <b>17</b> <b>17</b> <b>17</b> <b>17</b> <b>17</b> <b>17</b> <b>17</b> <b>17</b> <b>17</b> <b>17</b> <b>17</b> <b>17</b> <b>17</b> <b>17</b> <b>17</b> <b>17</b> <b>17</b> <b>17</b> <b>17</b> <b>17</b> <b>17</b> <b>17</b> <b>17</b> <b>17</b> <b>17</b> <b>17</b> <b>17</b> <b>17</b> <b>17</b> <b>17</b> <b>17</b> <b>17</b> <b>17</b> <b>17</b> <b>17</b></td>	Game Duration: 149 Attendance: 21.281 kicials: Lee Cassel, Mike Roberts, Trey Styons <b>Shooting By Period</b> <b>13</b> <b>30</b> <b>14</b> <b>15</b> <b>15</b> <b>16</b> <b>17</b> <b>17</b> <b>17</b> <b>17</b> <b>17</b> <b>17</b> <b>17</b> <b>17</b> <b>17</b> <b>17</b> <b>17</b> <b>17</b> <b>17</b> <b>17</b> <b>17</b> <b>17</b> <b>17</b> <b>17</b> <b>17</b> <b>17</b> <b>17</b> <b>17</b> <b>17</b> <b>17</b> <b>17</b> <b>17</b> <b>17</b> <b>17</b> <b>17</b> <b>17</b> <b>17</b> <b>17</b> <b>17</b> <b>17</b> <b>17</b> <b>17</b> <b>17</b> <b>17</b> <b>17</b> <b>17</b> <b>17</b> <b>17</b> <b>17</b> <b>17</b> <b>17</b> <b>17</b> <b>17</b> <b>17</b> <b>17</b> <b>17</b> <b>17</b> <b>17</b> <b>17</b> <b>17</b> <b>17</b> <b>17</b> <b>17</b> <b>17</b> <b>17</b> <b>17</b> <b>17</b> <b>17</b> <b>17</b> <b>17</b> <b>17</b> <b>17</b> <b>17</b> <b>17</b> <b>17</b> <b>17</b> <b>17</b> <b>17</b> <b>17</b> <b>17</b> <b>17</b> <b>17</b> <b>17</b> <b>17</b> <b>17</b> <b>17</b> <b>17</b> <b>17</b> <b>17</b> <b>17</b> <b>17</b> <b>17</b> <b>17</b> <b>17</b> <b>17</b> <b>17</b> <b>17</b> <b>17</b> <b>17</b> <b>17</b> <b>17</b> <b>17</b> <b>17</b> <b>17</b> <b>17</b> <b>17</b> <b>17</b> <b>17</b> <b>17</b> <b>17</b> <b>17</b> <b>17</b> <b>17</b> <b>17</b> <b>17</b> <b>17</b> <b>17</b> <b>17</b> <b>17</b> <b>17</b> <b>17</b> <b>17</b> <b>17</b> <b>17</b> <b>17</b> <b>17</b> <b>17</b> <b>17</b> <b>17</b> <b>17</b> <b>17</b> <b>17</b> <b>17</b> <b>17</b> <b>17</b> <b>17</b> <b>17</b> <b>17</b> <b>17</b> <b>17</b> <b>17</b> <b>17</b> <b>17</b> <b>17</b> <b>17</b> <b>17</b> <b>17</b> <b>17</b> <b>17</b> <b>17</b> <b>17</b> <b>17</b> <b>17</b> <b>17</b> <b>17</b> <b>17</b> <b>17</b> <b>17</b> <b>17</b> <b>17</b> <b>17</b> <b>17</b> <b>17</b> <b>17</b> <b>17</b> <b>17</b> <b>17</b> <b>17</b> <b>17</b> <b>17</b> <b>17</b> <b>17</b> <b>17</b> <b>17</b> <b>17</b> <b>17</b> <b>17</b> <b>17</b> <b>17</b> <b>17</b> <b>17</b> <b>17</b> <b>17</b> <b>17</b> <b>17</b> <b>17</b> <b>17</b> <b>17</b> <b>17</b> <b>17</b> <b>17</b> <b>17</b> <b>17</b> <b>17</b> <b>17</b> <b>17</b> <b>17</b> <b>17</b> <b>17</b> <b>17</b> <b>17</b> <b>17</b> <b>17</b> <b>17</b> <b>17</b> <b>17</b> <b>17</b> <b>17</b> <b>17</b> <b>17</b> <b>17</b> <b>17</b> <b>17</b> <b>17</b> <b>17</b> <b>17</b> <b>17</b> <b>17</b> <b>17</b> <b>17</b> <b>17</b> <b>17</b> <b>17</b> <b>17</b> <b>17</b> <b>17</b> <b>17</b> <b>17</b> <b>17</b> <b>17</b> <b>17</b> <b>17</b> <b>17</b> <b>17</b> <b>17</b> <b>17</b> <b>17</b> <b>17</b> <b>17</b> <b>17</b> <b>17</b> <b>17</b> <b>17</b> <b>17</b> <b>17</b> <b>17</b> <b>17</b> <b>17</b> <b>17</b> <b>17</b> <b>17</b> <b>17</b> <b>17</b> <b>17</b> <b>17</b> <b>17</b> <b>17</b> <b>17</b> <b>17</b> <b>17</b> <b>17</b> <b>17</b> <b>17</b> <b>17</b> <b>17</b> <b>17</b> <b>17</b> <b>17</b> <b>17</b> <b>17</b> <b>17</b> <b>17</b> <b>17</b> <b>17</b> <b>17</b> <b>17</b> <b>17</b> <b>17</b> <b>17</b> <b>17</b> <b>17</b> <b>17</b> <b>17</b> <b>17</b> <b>17</b> <b>17</b> <b>17</b> <b>17</b> <b>17</b> <b>17</b> <b>17</b> <b>17</b> <b>17</b> <b>17</b> <b>17</b> <b>17</b> <b>17</b> <b>17</b> <b>17</b> <b>17</b> <b>17</b> <b>17</b> <b>17</b> <b>17</b> <b>17</b> <b>17</b> <b>17</b> <b>17</b> <b>17</b> <b>17</b> <b>17</b> <b>17</b> <b>17</b> <b>17</b> <b>17</b> <b>17</b> <b>17</b> <b>17</b> <b>17</b> <b>17</b> <b>17</b> <b>17</b> <b>17</b>		
243       Bourama Sidile       F   27:05       6-6       0-0       0-2       2       1       1       3       2       12       0       1       0       2       0       1       0       1       5       5       Jalen Carey       6       65:83       0-2       0       1       <	243       Bourama Sidile       F   27:05       6-6       0-0       0-2       2       1       1       3       2       12       0       1       0       2       0       1       1       5       5       Jalen Carey       6       65:83       0-2       0-0       1-2       1	Olgate - 54         Rec           O. Name         Min           10. Will Rayman         F 30:30           25. Rapolas Ivanuskas         F 31:30           0. Nelly Cummings         G 34:04           1         Jordan Burns         G 29:48           15         Tucker Richardson         G 29:48           15         Jack Ferguson         12:27           5         David Maynard         08:23           4         Ryan Moffatt         12:35           14< Keegan Records	Official Baskeball Box Score - Final Colgate at Syracuse 201920 Merie Baskeball           11/14/19 Carrier Dome, Syracuse 201920 Merie Baskeball           Stratuse Dome, Syracuse 201920 Merie Baskeball           Mathematical Syracuse 201920 Merie Baskeball           Stratuse Dome, Syracuse 201920 Merie Baskeball           Stratuse Dome, Syracuse 2019 Dov         Stratuse Dow           Stratuse Dow         Stratuse Dow         Stratuse Dow           Stratuse Dow         Stratuse Dow           Stratuse Dow         Stratuse Dow           Stratuse Dow           Stratuse Dow           Stratuse Dow           Stratuse Dow           Stratuse Dow           Stratuse Dow           Stratuse Dow           Stratuse Dow           Stratuse Dow           Stratuse Dow	Game Duration: 149 Attendance: 21.281 totals: Lee Cassel, Mike Roberts, Trey Styons <b>*</b> <b>*</b> <b>*</b> <b>*</b> <b>*</b> <b>*</b> <b>*</b> <b>*</b>		
35       Buddy Boeheim       G       32:32       7:44       3-5       0:0       0       6       6       0       0       17       2       1	35       Buddy Boeheim       G       32:32       7:44       3-5       0:0       0       6       6       0       0       17       2       1       1       2       1	Visite         Second           Jogate - 54         Recc           KO. Name         Min           10 Will Rayman         F           25 Rapolas Ivanuskas         F           10 Nelly Cummings         G           10 Nelly Cummings         G           11 Jordan Burns         G           15 Tucker Richardson         G           15 Jack Ferguson         12:27           15 Jack Ferguson         12:27           13 Jack Ferguson         12:27           13 Jack Ferguson         12:27           2 Zach Light         01:39           2 Zach Light         01:39           eam         01:39           eam         01:39           eam         01:39           eam         01:39           11 Marek Dolezaj         F           21 Marek Dolezaj         F           25 Light         S	Official Basketball Box Score - Final Colgate at Syracuse           11/14/19 Carrie Dome, Syracuse           11/14/19 Carrie Dome, Syracuse           2019:20 Meris Basketball           official Syracuse           Colspan="2">Colspan="2">Colspan="2">Colspan="2">Core - Final Colspan="2">Core - Final Colspan="2">Colspan="2">Colspan="2">Colspan="2">Colspan="2">Core - Colspan="2">Colspan="2">Colspan="2">Colspan="2">Colspan="2">Core - Colspan="2">Colspan="2"Colspan	Game Duration: 149 Attendance: 21.281 idials: Lee Cassel, Mike Roberts, Trey Styons		
11       Joseph Girard III       18:50       2-6       1-4       0-0       0       0       5       4       1       3       0       0       16       1       1       1       1       3       0       0       16       1       <	11       Joseph Cirrard III       18:50       2-6       1-4       0-0       0       0       5       4       1       3       0       0       16       1       1       1       1       3       0       0       16       1	Name         Min           10         Will Rayman         F         30:30           25         Rapolas Ivanauskas         F         31:30           10         Will Rayman         F         30:30           25         Rapolas Ivanauskas         F         31:30           10         Jordan Burns         G         32:00           11         Jordan Burns         G         32:00           13         Jack Ferguson         12:27           14         Keegan Records         05:25           2         Zach Lighth         01:39           23         Milan Williams         01:39           eam         otals         1           racuse - 70         Recc           12         Marek Dolezaj         F           23         Hajah Hughes         1           24         Burama Sidbe         F	And the state of the	Game Duration: 1:49 Attendance: 21.281 Idates: Lee Cassel, Mike Roberts, Trey Stynes		
14       Jesse Edwards       12:30       2:3       0:0       0:0       1       1       1       4       0 </td <td>14       Jesse Edwards       12:30       2:3       0:0       0:0       1       1       1       4       0<!--</td--><td>Optigate - 54         Record           Jogate - 54         Record           IO. Name         Min           10 Will Rayman         F           30:30         25           25         Rapolas Ivanauskas           10 Ovill Rayman         F           30:30         5           10 Jordan Burnis         G           30 Jack Ferguson         12:27           5         David Maynard         06:23           4         Ryan Moffatt         12:35           14         Keegan Records         05:25           2         Zach Lighth         01:39           23         Milan Williams         01:39           eam         otals         1           Tracuse - 70         Records           21         March Dolezaj         F           21         March Dolezaj         F           33&lt; Elijah Hudjes</td>         F         35:37           34         Bourama Sidbe         F           5         Jalen Carey         G</td> <td>Official Basketball Box Score - Final Colgate at Syracuse 2019/20 Meris Basketball           11/14/19 Carrier Dome, Syracuse 2019/20 Meris Basketball           Tot Stratuse 2019/20 Meris Basketball           Gring Stratuse 2019/20 Meris Basketball           Fig TP         AS         TO         Stratuse 2019/20 Meris Basketball           Gring Stratuse 2019/20 Meris Basketball         Stratuse 2019/20 Meris Basketball           Gring Stratuse 2019/20 Meris Basketball           Gring Stratuse 2019/20 Meris Basketball           Astratuse Meris Stratuse 2010/2010/2010/2010/2010/2010/2010/2010</td> <td>Game Duration: 1:49 Attendance: 21.281 <b>Shooting By Period</b> <b>Shooting By Period</b> <b>Priod</b> <b>Priod</b> <b>Priod</b> <b>Priod</b> <b>Priod</b> <b>Priod</b> <b>Priod</b> <b>Priod</b> <b>Priod</b> <b>Priod</b> <b>Priod</b> <b>Priod</b> <b>Priod</b> <b>Priod</b> <b>Priod</b> <b>Priod</b> <b>Priod</b> <b>Priod</b> <b>Priod</b> <b>Priod</b> <b>Priod</b> <b>Priod</b> <b>Priod</b> <b>Priod</b> <b>Priod</b> <b>Priod</b> <b>Priod</b> <b>Priod</b> <b>Priod</b> <b>Priod</b> <b>Priod</b> <b>Priod</b> <b>Priod</b> <b>Priod</b> <b>Priod</b> <b>Priod</b> <b>Priod</b> <b>Priod</b> <b>Priod</b> <b>Priod</b> <b>Priod</b> <b>Priod</b> <b>Priod</b> <b>Priod</b> <b>Priod</b> <b>Priod</b> <b>Priod</b> <b>Priod</b> <b>Priod</b> <b>Priod</b> <b>Priod</b> <b>Priod</b> <b>Priod</b> <b>Priod</b> <b>Priod</b> <b>Priod</b> <b>Priod</b> <b>Priod</b> <b>Priod</b> <b>Priod</b> <b>Priod</b> <b>Priod</b> <b>Priod</b> <b>Priod</b> <b>Priod</b> <b>Priod</b> <b>Priod</b> <b>Priod</b> <b>Priod</b> <b>Priod</b> <b>Priod</b> <b>Priod</b> <b>Priod</b> <b>Priod</b> <b>Priod</b> <b>Priod</b> <b>Priod</b> <b>Priod</b> <b>Priod</b> <b>Priod</b> <b>Priod</b> <b>Priod</b> <b>Priod</b> <b>Priod</b> <b>Priod</b> <b>Priod</b> <b>Priod</b> <b>Priod</b> <b>Priod</b> <b>Priod</b> <b>Priod</b> <b>Priod</b> <b>Priod</b> <b>Priod</b> <b>Priod</b> <b>Priod</b> <b>Priod</b> <b>Priod</b> <b>Priod</b> <b>Priod</b> <b>Priod</b> <b>Priod</b> <b>Priod</b> <b>Priod</b> <b>Priod</b> <b>Priod</b> <b>Priod</b> <b>Priod</b> <b>Priod</b> <b>Priod</b> <b>Priod</b> <b>Priod</b> <b>Priod</b> <b>Priod</b> <b>Priod</b> <b>Priod</b> <b>Priod</b> <b>Priod</b> <b>Priod</b> <b>Priod</b> <b>Priod</b> <b>Priod</b> <b>Priod</b> <b>Priod</b> <b>Priod</b> <b>Priod</b> <b>Priod</b> <b>Priod</b> <b>Priod</b> <b>Priod</b> <b>Priod</b> <b>Priod</b> <b>Priod</b> <b>Priod</b> <b>Priod</b> <b>Priod</b> <b>Priod</b> <b>Priod</b> <b>Priod</b> <b>Priod</b> <b>Priod</b> <b>Priod</b> <b>Priod</b> <b>Priod</b> <b>Priod</b> <b>Priod</b> <b>Priod</b> <b>Priod</b> <b>Priod</b> <b>Priod</b> <b>Priod</b> <b>Priod</b> <b>Priod</b> <b>Priod</b> <b>Priod</b> <b>Priod</b> <b>Priod</b> <b>Priod</b> <b>Priod</b> <b>Priod</b> <b>Priod</b> <b>Priod</b> <b>Priod</b> <b>Priod</b> <b>Priod</b> <b>Priod</b> <b>Priod</b> <b>Priod</b> <b>Priod</b> <b>Priod</b> <b>Priod</b> <b>Priod</b> <b>Priod</b> <b>Priod</b> <b>Priod</b> <b>Priod</b> <b>Priod</b> <b>Priod</b> <b>Priod</b> <b>Priod</b> <b>Priod</b> <b>Priod</b> <b>Priod</b> <b>Priod</b> <b>Priod</b> <b>Priod</b> <b>Priod</b> <b>Priod</b> <b>Priod</b> <b>Priod</b> <b>Priod</b> <b>Priod</b> <b>Priod</b> <b>Priod</b> <b>Priod</b> <b>Priod</b> <b>Priod</b> <b>Priod</b> <b>Priod</b> <b>Priod</b> <b>Priod</b> <b>Priod</b> <b>Priod</b> <b>Priod</b> <b>Priod</b> <b>Priod</b> <b>Priod</b> <b>Priod</b> <b>Priod</b> <b>Priod</b> <b>Priod</b> <b>Priod</b> <b>Priod</b> <b>Priod</b> <b>Priod</b> <b>Priod</b> <b>Priod</b> <b>Priod</b></td>	14       Jesse Edwards       12:30       2:3       0:0       0:0       1       1       1       4       0 </td <td>Optigate - 54         Record           Jogate - 54         Record           IO. Name         Min           10 Will Rayman         F           30:30         25           25         Rapolas Ivanauskas           10 Ovill Rayman         F           30:30         5           10 Jordan Burnis         G           30 Jack Ferguson         12:27           5         David Maynard         06:23           4         Ryan Moffatt         12:35           14         Keegan Records         05:25           2         Zach Lighth         01:39           23         Milan Williams         01:39           eam         otals         1           Tracuse - 70         Records           21         March Dolezaj         F           21         March Dolezaj         F           33&lt; Elijah Hudjes</td> F         35:37           34         Bourama Sidbe         F           5         Jalen Carey         G	Optigate - 54         Record           Jogate - 54         Record           IO. Name         Min           10 Will Rayman         F           30:30         25           25         Rapolas Ivanauskas           10 Ovill Rayman         F           30:30         5           10 Jordan Burnis         G           30 Jack Ferguson         12:27           5         David Maynard         06:23           4         Ryan Moffatt         12:35           14         Keegan Records         05:25           2         Zach Lighth         01:39           23         Milan Williams         01:39           eam         otals         1           Tracuse - 70         Records           21         March Dolezaj         F           21         March Dolezaj         F           33< Elijah Hudjes	Official Basketball Box Score - Final Colgate at Syracuse 2019/20 Meris Basketball           11/14/19 Carrier Dome, Syracuse 2019/20 Meris Basketball           Tot Stratuse 2019/20 Meris Basketball           Gring Stratuse 2019/20 Meris Basketball           Fig TP         AS         TO         Stratuse 2019/20 Meris Basketball           Gring Stratuse 2019/20 Meris Basketball         Stratuse 2019/20 Meris Basketball           Gring Stratuse 2019/20 Meris Basketball           Gring Stratuse 2019/20 Meris Basketball           Astratuse Meris Stratuse 2010/2010/2010/2010/2010/2010/2010/2010	Game Duration: 1:49 Attendance: 21.281 <b>Shooting By Period</b> <b>Shooting By Period</b> <b>Priod</b> <b>Priod</b> <b>Priod</b> <b>Priod</b> <b>Priod</b> <b>Priod</b> <b>Priod</b> <b>Priod</b> <b>Priod</b> <b>Priod</b> <b>Priod</b> <b>Priod</b> <b>Priod</b> <b>Priod</b> <b>Priod</b> <b>Priod</b> <b>Priod</b> <b>Priod</b> <b>Priod</b> <b>Priod</b> <b>Priod</b> <b>Priod</b> <b>Priod</b> <b>Priod</b> <b>Priod</b> <b>Priod</b> <b>Priod</b> <b>Priod</b> <b>Priod</b> <b>Priod</b> <b>Priod</b> <b>Priod</b> <b>Priod</b> <b>Priod</b> <b>Priod</b> <b>Priod</b> <b>Priod</b> <b>Priod</b> <b>Priod</b> <b>Priod</b> <b>Priod</b> <b>Priod</b> <b>Priod</b> <b>Priod</b> <b>Priod</b> <b>Priod</b> <b>Priod</b> <b>Priod</b> <b>Priod</b> <b>Priod</b> <b>Priod</b> <b>Priod</b> <b>Priod</b> <b>Priod</b> <b>Priod</b> <b>Priod</b> <b>Priod</b> <b>Priod</b> <b>Priod</b> <b>Priod</b> <b>Priod</b> <b>Priod</b> <b>Priod</b> <b>Priod</b> <b>Priod</b> <b>Priod</b> <b>Priod</b> <b>Priod</b> <b>Priod</b> <b>Priod</b> <b>Priod</b> <b>Priod</b> <b>Priod</b> <b>Priod</b> <b>Priod</b> <b>Priod</b> <b>Priod</b> <b>Priod</b> <b>Priod</b> <b>Priod</b> <b>Priod</b> <b>Priod</b> <b>Priod</b> <b>Priod</b> <b>Priod</b> <b>Priod</b> <b>Priod</b> <b>Priod</b> <b>Priod</b> <b>Priod</b> <b>Priod</b> <b>Priod</b> <b>Priod</b> <b>Priod</b> <b>Priod</b> <b>Priod</b> <b>Priod</b> <b>Priod</b> <b>Priod</b> <b>Priod</b> <b>Priod</b> <b>Priod</b> <b>Priod</b> <b>Priod</b> <b>Priod</b> <b>Priod</b> <b>Priod</b> <b>Priod</b> <b>Priod</b> <b>Priod</b> <b>Priod</b> <b>Priod</b> <b>Priod</b> <b>Priod</b> <b>Priod</b> <b>Priod</b> <b>Priod</b> <b>Priod</b> <b>Priod</b> <b>Priod</b> <b>Priod</b> <b>Priod</b> <b>Priod</b> <b>Priod</b> <b>Priod</b> <b>Priod</b> <b>Priod</b> <b>Priod</b> <b>Priod</b> <b>Priod</b> <b>Priod</b> <b>Priod</b> <b>Priod</b> <b>Priod</b> <b>Priod</b> <b>Priod</b> <b>Priod</b> <b>Priod</b> <b>Priod</b> <b>Priod</b> <b>Priod</b> <b>Priod</b> <b>Priod</b> <b>Priod</b> <b>Priod</b> <b>Priod</b> <b>Priod</b> <b>Priod</b> <b>Priod</b> <b>Priod</b> <b>Priod</b> <b>Priod</b> <b>Priod</b> <b>Priod</b> <b>Priod</b> <b>Priod</b> <b>Priod</b> <b>Priod</b> <b>Priod</b> <b>Priod</b> <b>Priod</b> <b>Priod</b> <b>Priod</b> <b>Priod</b> <b>Priod</b> <b>Priod</b> <b>Priod</b> <b>Priod</b> <b>Priod</b> <b>Priod</b> <b>Priod</b> <b>Priod</b> <b>Priod</b> <b>Priod</b> <b>Priod</b> <b>Priod</b> <b>Priod</b> <b>Priod</b> <b>Priod</b> <b>Priod</b> <b>Priod</b> <b>Priod</b> <b>Priod</b> <b>Priod</b> <b>Priod</b> <b>Priod</b> <b>Priod</b> <b>Priod</b> <b>Priod</b> <b>Priod</b> <b>Priod</b> <b>Priod</b> <b>Priod</b> <b>Priod</b> <b>Priod</b> <b>Priod</b> <b>Priod</b> <b>Priod</b> <b>Priod</b> <b>Priod</b> <b>Priod</b> <b>Priod</b> <b>Priod</b> <b>Priod</b> <b>Priod</b> <b>Priod</b> <b>Priod</b> <b>Priod</b> <b>Priod</b> <b>Priod</b> <b>Priod</b> <b>Priod</b> <b>Priod</b> <b>Priod</b> <b>Priod</b> <b>Priod</b> <b>Priod</b> <b>Priod</b>		
20     Robert Braswell     07:39     0-2     0-0     0-0     1     1     1     1     0     0     1     0     0     0     -7       10     Howard Washington     07:28     1-2     0     1     1     1     1     0     1     0     0     0     -7       aem	D20         Robert Braswell         07:39         0.2         0.0         0.0         1         1         1         0         0         1         0         0         1         0         0         0         -7           10         Howard Washington         07:28         1.2         0         1         1         0         0         1         0         0         0         -8           eam         28-55         7.17         7.12         12         3         3         1         0         1         1         0         0         0         -8           otals         28-55         7.17         7.12         12         3         4         1         1         0         0         1         0         0         0         -8           iggest lead         8 (1st 14:10)         24 (2tr d*7.33)         Turnovers         19         27         2         1         1         0         0         1         0         0         -8           iggest lead         8 (1st 14:10)         24 (2tr d*7.33)         Turnovers         19         27         2         54         2         54           ead Changes         3	Ngate - 54         Rect           10         Name         Min           10         Will Rayman         F         30:30           25         Rapolas Ivanauskas         F         31:30           10         Will Rayman         S         30:30           25         Rapolas Ivanauskas         F         31:30           10         Jordan Burns         G         32:40           11         Jordan Burns         G         32:40           15         Tucker Richardson         G         22:40           15         Tucker Richardson         G         2:23           14         Keegan Records         05:25         2           23         Alliant Williams         01:39         earm           0ata         Tracuse - 70         Rec         Min           17         Marek Dolezaj         F         23:43         Elijah Hughes         F         33:53           11         Jalen Carey         G         5:28         35         Jalen Carey         G         5:28           35         Budydy Boreheim         G         32:32         53         53         54         54         54         54	$\begin{array}{c c c c c c c c c c c c c c c c c c c $	Game Duration: 149 Attendance: 21.281 idials: Lee Cassel, Mike Roberts, Trey Styons		
10         Howard Washington         07:28         1-2         0-1         1-1         0         2         2         0         1         3         2         1         0         0         0         -8           eam         28-55         7.17         7.12         1         2         0         1         1         -7         0         0         0         -8           otals         28-55         7.17         7.12         1         2         0         1         1         0         0         0         1           iggest lead         8         (1 <sup>st</sup> 14-10)         24 (2 <sup>st</sup> 7:33)         Turnovers         9         27         21         14         9         6         4         16           iggest lead         8         (1 <sup>st</sup> 12)         11(2 <sup>st</sup> 12:2)         Points from Turnovers         27         Priod by Period Scoring to 1st         Torn           idead Changes         3         Scond Chance         15         7         25         29         54         24           ideas         34         Scond Chance         15         7         20         2         29         54         27	10         Howard Washington         07:28         1-2         0-1         1-1         1         0         2         2         0         1         3         2         1         0         0         0         -8           eam         28-55         7-17         7.12         1         0         0         0         1         -           otals         28-55         7-17         7.12         1         2         0         1         1         0         0         0         0         -8           iggest lead         8         (1 <sup>st</sup> /4-10)         24 (2 <sup>st</sup> /7:33)         Points from         COLG CUSC         Period by Period Scoring           iggest lead         8         (1/s)         11/s         3         2         1         1         0         0         6         4         16           iggest lead         8         (1/s)         24/s         Point         8         34         24         24         24         27         24         25         29         54         24         24         24         24         24         24         24         24         24         24         24         24         24         24	Nome         Min           10         Will Rayman         F         30:30           25         Rapolas Ivanauskas         F         31:30           10         Will Rayman         F         30:30           25         Rapolas Ivanauskas         F         31:30           10         Jordan Burns         G         32:00           11         Jordan Burns         G         32:00           13         Jack Ferguson         G         22:04           13         Jack Ferguson         G         22:04           2         Zach Light         11:39         23           21         Milan Williams         01:39         23           23         Milan Williams         01:39         23           21         Marek Dolezaj         F         23:48           32         Elight Hughes         F         35:37           34         Bourama Sidbe         F         23:48           33         Elight Hughes         F         35:38           34         Bourama Sidbe         F         23:48           35         Budy Boehim G         23:22         11           30         Steph Girard III         <	Official Basketball Box Score - Final Colgate at Syracuse 2019/20 Merris Basketball           Intra Dome, Syracuse 2019/20 Merris Basketball           Official Syracuse 2019/20 Merris Basketball           Marria Merris Dome, Syracuse 2019/20 Merris Basketball           Tot ST         For ST         S         S           Marria Marria Marria Marria         For ST         No         S           Tot ST         For ST         For ST         S           Marria Marria Marria         S         S           S         S         S           S         S         S           S         S           S         S           S         S           S         S           S         S           S         S           S         S           S         S           S         S           S <th< td=""><td>Game Duration: 1:49 Attendance: 21.281 icials: Lee Cassel, Mike Roberts, Trey Styons</td></th<>	Game Duration: 1:49 Attendance: 21.281 icials: Lee Cassel, Mike Roberts, Trey Styons		
Otals         28-55         7.17         7.12         12         30         42         11         14         70         20         14         9         6         4         16           Iggest lead         8         (1 <sup>st</sup> 14:10)         24         (2 <sup>st</sup> d <sup>2</sup> 1.33)         Turnovers         19         27         Period by Period Scoring           Isest Scoring Run         7(2 <sup>rd</sup> 1:12)         11(2 <sup>rd</sup> 12:26)         Paint         8         34         Scond Chance         15         7           Ises Teed         4         Fast Breaks         0         16         Cuse         31         39         70	Otals         28-55         7.17         7.12         12         30         42         11         14         70         20         14         9         6         4         16           Iggest lead         8 (1 <sup>s1</sup> 4:10)         24 (2 <sup>c2</sup> d <sup>-</sup> 7.33)         Turnovers         19         27         Period by Period Scoring           ead Changes         3         Second Chance         15         7         COLG         29         54           fast Breaks         0         16         0         15         7         COLG         29         54	Jogate - 54         Recc           Jogate - 54         Recc           KO. Name         Min           10 Will Rayman         F           25         Rapolas Ivanuskas           10 Will Rayman         F           25         Rapolas Ivanuskas           10 Jordan Burns         G           10 Jordan Burns         G           13 Jack Ferguson         12:27           15 Tucker Richardson         G           13 Jack Ferguson         12:27           14 Neapan Records         06:28           2 Zach Lipht         01:39           23 Milan Williams         01:39           23 Milan Williams         01:39           23 Milan Williams         01:39           24 Bourama Sidibe         F           25 Jalen Carrey         G           21 Marek Dolazaj         F           23 Bujah Hughes         F           24 Bourama Sidibe         F           25 Jalen Carrey         G           26 Staddy Boeheim         G           28 Suddy Boeheim         G           29 Suddy Boeheim         G           20 Bycen Goodine         12:56           14 Jesse Edwards         12:30	$\begin{array}{c c c c c c c c c c c c c c c c c c c $	Game Duration: 1:49 Attendance: 21.281 telais: Lee Cassel, Mike Roberts, Trey Styons		
COLG         Cuse         Points from         COLG Cuse         Period by Period Scoring           iggest lead         8 (1 <sup>st1</sup> 14:10)         24 (2 <sup>nd</sup> 7:33)         Turnovers         19         27           test Scoring Run         7(2 <sup>nd</sup> 1:12)         11(2 <sup>nd</sup> 1:22)         Paint         8         34           ead Changes         3         Second Chance         15         7         COLG         25         29         54           imes Tied         4         Fast Breaks         0         16         Cuse         13         39         70	COLG         Cuse         Points from         COLG         Cuse           iggest lead         6 (1st 14:10)         24 (2nd 7:33)         Turnovers         19         27           est Scoring Run         7(2nd 1:12)         111(2nd 12:26)         Paint         8         344           Bead Changes         3         Second Chance         15         7         COLG         22         2         54           Images         4         Fast Breaks         0         16         Cuse         13         39         70	Jogate - 54         Recc           Solaget - 54         Recc           Jordan Burns         G           Jack Ferguson         12:27           Jordh Maynard         06:28           Zach Light         11:39           23         Milan Williams           Otals         Tracuse - 70           Tracuse - 70         Recc           Kourama Sidibe         F           Jaset Edwards         F 35:37           Jaburg Carey         G           Jaburg Carey         G 5:28           Jaburg Carey         G 5:28           Jaburg Carey         G 5:28           Jaburg Carey         G 5:28           Jaburg Carey         G 5:28     <	$ \begin{array}{c c c c c c c c c c c c c c c c c c c $	Game Duration: 149 Attendance: 21.281 kisis: Lee Cassel, Mike Roberts, Trey Styons		
Iggest lead         8 (1 <sup>st</sup> 14:10)         24 (2 <sup>sd</sup> 7.33)         Points from         CDUE (Cuse)         Period by Period Scoring           est Scoring Run         7(2 <sup>rd</sup> 1:12)         11(2 <sup>rd</sup> 12:26)         Paint         8         34           ead Changes         3         Second Chance         15         7           imes Tied         4         Fast Breaks         0         16	Iggest lead         8 (1 <sup>st</sup> 14:10)         24 (2 <sup>sd</sup> 7.33)         Points from         COULG         Period by Period Scoring           est Scoring Run         7(2 <sup>rd</sup> 1:12)         111(2 <sup>rd</sup> 12:26)         Paint         8         34           ead Changes         3         Second Chance         15         7           imes Tied         4         Fast Breaks         0         16	Jopte - 54         Recc           Jopte - 54         Recc           ID         Will Rayman         F           10         Will Rayman         F           25         Rapolas Ivanauskas         F           10         Vill Rayman         G           25         Rapolas Ivanauskas         F           10         Jordan Burns         G         22:00           11         Jordan Burns         G         22:00           15         Lucker Richardson         G         22:40           15         David Maynard         06:23         06:23           23         Milan Williams         01:39         01:39           24         Repan Records         05:25         5           35         Budty Bolezaji         F         25:55           34         Bourama Sidibe         F         27:05           35         Budty Boehim G         32:32 </td <td><math display="block">\begin{array}{c c c c c c c c c c c c c c c c c c c </math></td> <td>Game Duration: 1:49 Attendance: 21.281 kalas: Lee Cassel, Mike Roberts, Trey Styons</td>	$\begin{array}{c c c c c c c c c c c c c c c c c c c $	Game Duration: 1:49 Attendance: 21.281 kalas: Lee Cassel, Mike Roberts, Trey Styons		
Second Changes         3         Paint         8         34           mes Tied         4         Fast Breaks         0         15         7	Sectoring Run         7(2 <sup>rd</sup> 1:12)         11(2 <sup>rd</sup> 1:2:26)         Paint         8         34           ead Changes         3         Second Chance         15         7           mes Tied         4         Fast Breaks         0         16	Option         73         Rect           Jogate - 54         Rect           IO. Name         Min           10 Will Rayman         F         30:30           25         Rapolas Ivanauskas         F         31:30           25         Rapolas Ivanauskas         F         31:30           26         Napolas Ivanauskas         F         31:30           25         Rapolas Ivanauskas         F         31:30           11         Jordan Burns         G         32:00           12         Jack Ferguson         12:23         12:23           15         Tucker Richardson         G:2:33         4           24         Rayan Moffatt         12:36           22         Zach Lighth         01:39           earm         otals         11:39           otals         12         13:39           21         Marck Dolezaj         F         23:34           31         Bilan Hughes         F         32:32           32         Bulan Sible         F         25:35           33         Bilan Hughes         F         32:32           34         Bulan Carey         G         5:28	$\begin{array}{c c c c c c c c c c c c c c c c c c c $	Game Duration: 1:49 Attendance: 21.281 kalas: Lee Cassel, Mike Roberts, Trey Styons		
imes Tied 4 Fast Breaks 0 16 Cuee 31 39 70	imes Tied 4 Fast Breaks 0 16 Cuee 31 39 70	Option         Fill         Record           Jogate - 54         Record           IO         Will Rayman         F         30:30           10         Will Rayman         F         30:30           10         Will Rayman         F         30:30           10         Nelly Cummings         G         34:04           1         Jordan Burns         G         32:00           15         Tucker Richardson         G         29:48           13         Jack Ferguson         12:27           15         David Maynard         06:23           2         Zach Light         11:39           23         Milan Williams         01:39           23         Milan Williams         01:39           23         Milan Williams         01:39           24         Bouram Sidbe         F         23:48           34         Bouram Sidbe         F         23:47           34         Bouram Sidbe         F         23:47           34         Bouram Sidbe         F         23:47           35         Buldy Develim G         52:22         11         Ocentre         12:20           10         Alorycen	Official Basketball Box Score - Final Colgate at Syracuse 2019/20 Merrs Basketball           IN1419 Carrie Dome, Syracuse 2019/20 Merrs Basketball           official Colspan="2">Official Colspan="2"           Official Colspan="2"           Official Colspan="2"	Game Duration: 1:49 Attendance: 21.281 kalas: Lee Cassel, Mike Roberts, Trey Styons		
ime with Lead         09:07         28:36         Bench         16         19         Cuse         51         59         70	ime with Lead 09:07 28:36 Bench 16 19 Cuse 5, 55 70	Nome         Min           10         Will Rayman         F         30:30           25         Rapolas ivanuskas         F         31:30           26         Rapolas ivanuskas         F         31:30           27         Ropolas ivanuskas         F         31:30           28         Rapolas ivanuskas         F         31:30           1         Jordan Burns         G         22:04           13         Jack Ferguson         12:27         5           5         David Maynard         08:23         4           4         Reagan Records         05:25         32:30           23         Milan Williams         01:39         eam           Otals         Tracuse - 70         Rec           40         Name         Min         14           21         Marek Dolezaj         F         23:48           35         Budy Boeheim         G         32:32           14         Josep Goodine         6         7:39           24         Buram Sidbe         F         23:32           11         Josep Goodine         16:07         7:39           28         Buram Sidbe         F         2	Official Baskeball Box Score - Final Colgate at Syracuse 2019/20 Mers Baskeball         Stratuse Dome, Syracuse 2019/20 Mers Baskeball         Stratuse Dome, Syracuse 2019/20 Mers Baskeball         Colspan="2">Colspan="2">Colspan="2">Colspan="2">Colspan="2">Colspan="2">Colspan="2">Colspan="2">Colspan="2">Colspan="2">Colspan="2">Colspan="2">Colspan="2"         Tot ST       For ST       N       Stratuse         Colspan="2">Colspan="2">Colspan="2"       Colspan="2"         Tot ST       For ST       N       Stratuse         Colspan="2"        Colspan="2"       Colspan="2"         Tot ST        Colspan="2"          Colspan="2"        Colspan="2"       Colspan="2"          Tot ST <th co<="" td=""><td>Game Duration: 1:49 Attendance: 21.281 kalas: Lee Cassel, Mike Roberts, Trey Styons</td></th>	<td>Game Duration: 1:49 Attendance: 21.281 kalas: Lee Cassel, Mike Roberts, Trey Styons</td>	Game Duration: 1:49 Attendance: 21.281 kalas: Lee Cassel, Mike Roberts, Trey Styons	
•		Openet         Second State - 54         Recc           IO         Name         Min           10         Will Rayman         F         30.30           25         Rapolas Ivanauskas         F         31.30           25         Rapolas Ivanauskas         F         31.30           10         Vill Rayman         G         32.00           11         Jordan Burns         G         32.00           13         Jack Ferguson         12.27           15         David Maynard         08.23           14         Keegan Records         05.25           2         Zach Lighth         01.39           23         Milan Williams         01.39           24         Marek Dolezaj         F         23.48           32         Bilah Hughes         F         35.37           34         Bouram Sidbe         F         23.48           33         Bilah Carey         G         5.23           34         Bouram Sidbe         F         23.48           35         Budy Boehim G         23.22         11         Joseph Girard III         18.50           1         Quicny Goodine         16.07         7.38	Official Basketball Box Score - Final Colgate at Syracuse 11/14/19 Carrie Dome. Syracuse 2019/20 Merrs Basketball         Official Colspan="2">Official Colspan="2"         Official Colspan="2"         Official Colspan="2"         Official Colspan="2" <td <="" colspan="2" td=""><td>Game Duration: 1:49 Attendance: 21.281 kalas: Lee Cassel, Mike Roberts, Trey Styons</td></td>	<td>Game Duration: 1:49 Attendance: 21.281 kalas: Lee Cassel, Mike Roberts, Trey Styons</td>		Game Duration: 1:49 Attendance: 21.281 kalas: Lee Cassel, Mike Roberts, Trey Styons
		Openet         Second State - 54         Recc           IO         Name         Min           10         Will Rayman         F         30.30           25         Rapolas Ivanauskas         F         31.30           25         Rapolas Ivanauskas         F         31.30           10         Vill Rayman         G         32.00           11         Jordan Burns         G         32.00           13         Jack Ferguson         12.27           15         David Maynard         08.23           14         Keegan Records         05.25           2         Zach Lighth         01.39           23         Milan Williams         01.39           24         Marek Dolezaj         F         23.48           32         Bilah Hughes         F         35.37           34         Bouram Sidbe         F         23.48           33         Bilah Carey         G         5.23           34         Bouram Sidbe         F         23.48           35         Budy Boehim G         23.22         11         Joseph Girard III         18.50           1         Ouloncy Guerriler         12.56         14	Official Basketball Box Score - Final Colgate at Syracuse 11/14/19 Carrie Dome. Syracuse 2019/20 Merrs Basketball         Official Colspan="2">Official Colspan="2"         Official Colspan="2"         Official Colspan="2"         Official Colspan="2" <td <="" colspan="2" td=""><td>Game Duration: 1:49 Attendance: 21.281 kalas: Lee Cassel, Mike Roberts, Trey Styons</td></td>	<td>Game Duration: 1:49 Attendance: 21.281 kalas: Lee Cassel, Mike Roberts, Trey Styons</td>		Game Duration: 1:49 Attendance: 21.281 kalas: Lee Cassel, Mike Roberts, Trey Styons

#### COLCATE CO

<b>2</b> CLEMSON 81, COLGATE 68
Official Basketball Box Score - Final Game Time: 8:00 PM Colgate at Clemson Game Duration: 1:55 11/1019 Lithghn Colseum, Clemon 2019-20 Meris Basketbal Officials: Jamie Luckie, Mark Schnur, Tim Clougherty
Colgate - 68         Record: 1-1         State for the formation of
Clemson - 81         Record: 2-1         Clement of the residue of the

@ColgateMBB

Y



#### 2019-20 Colgate Men's Basketball Combined Team Statistics All games

#### Page 1/1 as of Nov 14, 2019

#### **Game Records**

Score by Periods	Score	by Pe	eriods
------------------	-------	-------	--------

Record	Overall	Home	Away	Neutral
ALL GAMES	1-2	1-0	0-2	0-0
CONFERENCE	0-0	0-0	0-0	0-0
NON-CONFERENCE	1-2	1-0	0-2	0-0

Team	1st	2nd	ОТ	тот
Colgate	96	106	0	202
Opponents	101	125	0	226

#### **Team Box Score**

Ne	Diever				Tota	al	3-Poi	nt	F-Th	row		Reb	ound	5								
NO.	Player	GP-GS	MIN	AVG	FG-FGA	FG%	3FG-FGA	3FG%	FT-FTA	FT%	OFF	DEF	тот	AVG	PF	DQ	Α	то	BLK	STL	PTS	AVG
25	IVANAUSKAS, Rapolas	3-3	98:14	32.7	16-41	.390	3-16	.188	8-11	.727	7	15	22	7.3	12	1	12	9	3	1	43	14.3
10	RAYMAN, Will	3-3	96:49	32.3	13-24	.542	6-9	.667	6-6	1.000	6	19	25	8.3	7	0	3	4	2	3	38	12.7
1	BURNS, Jordan	3-3	99:39	33.2	12-36	.333	9-23	.391	4-4	1.000	3	7	10	3.3	4	0	10	11	1	4	37	12.3
0	CUMMINGS, Nelly	3-3	98:55	33.0	13-27	.481	3-13	.231	3-4	.750	0	5	5	1.7	5	0	8	4	0	2	32	10.7
15	RICHARDSON, Tucker	3-3	93:03	31.0	8-18	.444	6-16	.375	5-6	.833	1	8	9	3.0	6	0	3	11	0	2	27	9.0
13	FERGUSON, Jack	3-0	47:48	15.9	5-16	.313	3-13	.231	0-0	.000	0	7	7	2.3	2	0	2	2	0	2	13	4.3
5	MAYNARD, David	2-0	16:46	8.4	2-4	.500	2-4	.500	0-0	.000	0	0	0	0.0	2	0	0	0	0	0	6	3.0
2	LIGHT, Zach	2-0	06:44	3.4	1-1	1.000	0-0	.000	0-0	.000	0	0	0	0.0	0	0	2	0	0	0	2	1.0
4	MOFFATT, Ryan	2-0	21:24	10.7	1-1	1.000	0-0	.000	0-0	.000	2	1	3	1.5	0	0	0	2	0	0	2	1.0
14	RECORDS, Keegan	3-0	18:59	6.3	0-3	.000	0-0	.000	2-2	1.000	3	0	3	1.0	3	0	1	1	1	0	2	0.7
23	WILLIAMS, Milan	1-0	01:39	1.7	0-0	.000	0-0	.000	0-0	.000	0	0	0	0.0	0	0	0	0	0	0	0	0.0
Теа	im										5	4	9					0				
Tot	al	3			71-171	.415	32-94	.340	28-33	.848	27	66	93	31.0	41	1	41	44	7	14	202	67.3
Ор	ponents	3			89-180	.494	21-63	.333	27-39	.692	31	76	107	35.7	39	-	44	35	9	27	226	75.3

#### **Team Statistics**

	Colg	OPP
Scoring	202	226
Points per game	67.3	75.3
Scoring margin	-8.0	-
Field goals-att	71-171	89-180
Field goal pct	.415	.494
3 point fg-att	32-94	21-63
3-point FG pct	.340	.333
3-pt FG made per game	10.7	7.0
Free throws-att	28-33	27-39
Free throw pct	.848	.692
F-Throws made per game	9.3	9.0
Rebounds	93	107
Rebounds per game	31.0	35.7
Rebounding margin	-4.7	-
Assists	41	44
Assists per game	13.7	14.7
Turnovers	44	35
Turnovers per game	14.7	11.7
Turnover margin	-3.0	-
Assist/turnover ratio	0.9	1.3
Steals	14	27
Steals per game	4.7	9.0
Blocks	7	9
Blocks per game	2.3	3.0
Winning streak	0	-
Home win streak	1	-
Attendance	871	26954
Home games-Avg/Game	1-871	2-13477
Neutral site-Avg/Game	-	0-0

#### **Team Results**

	-			
Date	Opponent		Score	Att.
11/06/19	NJIT	W	80-75	871
11/10/19	at Clemson	L	68-81	5673
11/13/19	at Syracuse	L	54-70	21281



# COLGATE RAIDERS 2019-20 MEN'S BASKETBALL RADIO/TV ROSTER





Nelly Cummings Jr. | G | 6-0 | 180 Midland, Pa.



Jordan Burns Jr. | G | 6-0 | 175 San Antonio, Texas



Zach Light So. | G | 6-3 | 195 New York, N.Y.



Pearson Parker Fr. | G | 6-1 | 185 Los Angeles, Calif.



Ryan Moffatt Fr. | G | 6-6 | 210 Lancaster, Pa.



David Maynard Jr. | G | 6-4 | 190 Herriman, Utah



Will Rayman Sr. | F | 6-9 | 215 New York, N.Y.



Blake Henry Jr. | F | 6-8 | 225 Menlo Park, Calif.



Jack Ferguson Jr. | G | 6-3 | 175 Fort Wayne, Ind.



Keegan Records Fr. | F | 6-10 | 235 South Kingstown, R.I.



Tucker Richardson So. | G | 6-5 | 205 Flemington, N.J.



Fr. | F | 6-10 | 200 Stratford, Ontario



Milan Williams Sr. | G | 6-3 | 210 Detroit, Mich.



Rapolas Ivanauskas Sr. | F | 6-10 | 230 Barrington, Ill.



Oliver Lynch-Daniels Jr. | G | 6-2 | 190 Chapel Hill, N.C.

# **COACHING STAFF**



Matt Langel Head Coach Penn '00 - 9th season



Dave Klatsky Assistant Coach Penn '03 - 9th season



Mike Jordan Assistant Coach Penn '00 - 8th season



Pat Moore Assistant Coach Colgate '15 -2nd season



Patrick Stasiak Director of Operations Cortland '17 - 2nd season



Leslie Cowen Athletic Trainer Michigan St. '06 - 10th season