

2019-20 AUBURN MEN'S BASKETBALL

SCHEDULE/RESULTS

DATE	OPPONENT	TIME/RESULT
Nov. 5	Georgia Southern (SECN)	W, 83-74
Nov. 8	! vs. Davidson (CBSSN)	W, 76-66
Nov. 12	at South Alabama (ESPN+)	W, 70-69
Nov. 15	% CSUN (SECN)	W, 116-70
Nov. 18	% Colgate (SECN)	7:00 pm
Nov. 25	^ vs. New Mexico (ESPNEWS)	8:30 pm
Nov. 26	^ vs. Richmond/Wisconsin	4:00/6:30 pm
Dec. 5	Furman (SECN)	8:00 pm
Dec. 14	@ vs. Saint Louis (ESPN2)	3:00 pm
Dec. 19	NC State (ESPN2)	8:00 pm
Dec. 21	Lehigh (SECN)	5:00 pm
Dec. 29	Lipscomb (SECN)	3:00 pm
Jan. 4	* at Mississippi State (SECN)	3:30 pm
Jan. 8	* Vanderbilt (SECN)	8:00 pm
Jan. 11	* Georgia (ESPN/2)	5:00 pm
Jan. 15	* at Alabama (ESPN2/U)	8:00 pm
Jan. 18	* at Florida (CBS)	12:30 pm
Jan. 22	* South Carolina (ESPN2/U)	6:00 pm
Jan. 25	\$ Iowa State (ESPN/2/U)	11:00 am
Jan. 28	* at Ole Miss (ESPN/U)	8:00 pm
Feb.1	* Kentucky (ESPN)	5:00/7:00 pm
Feb. 4	* at Arkansas (SECN)	6:00 pm
Feb. 8	* LSU (ESPN/2)	11:00 am
Feb. 12	* Alabama (ESPN2)	6:00 pm
Feb.15	* at Missouri (ESPN2)	5:00 pm
Feb. 19	* at Georgia (ESPN2/U)	6:00 pm
Feb. 22	* Tennessee (CBS)	11:00 am
Feb. 25	* Ole Miss (ESPN/2/SECN)	6:00 pm
Feb. 29	* at Kentucky (CBS)	2:45 pm
Mar. 4	* Texas A&M (ESPN2/U)	6:00 pm
Mar. 7	* Tennessee (ESPN/2)	11:00 am

All times Central // * - Southeastern Conference Game ! - Veterans Classic (Annapolis, Md.)

% - Legends Classic Campus Games (Auburn, Ala.) @ - Mike Slive Invitational (Birmingham, Ala.)

\$ - Big 12/SEC Challenge (Auburn, Ala.)



MATCHUP

#22/23 Auburn Tigers (4-0, 0-0 SEC)

Head Coach: Bruce Pearl, 25th season (566-217), 6th season at AU (104-72)



Colgate Raiders (1-2, 0-0 Patriot League)

Head Coach: Matt Langel, 9th season (115-146), 9th season at CU (115-146)

Date / Time	Nov. 18, 2019 / 7:00 pm CT Auburn, Ala. / Auburn Arena (9,121)	Series	History
	SEC Network	Overall	First Meeting
PxP	Roy Philpott	In Auburn	First Meeting
Analyst	Mark Wise	In Hamilton	-
Radio	_AU Sports Network / 93.9 Tiger FM / TuneIn	Neutral Site	-
PxP	Andy Burcham	Last Meeting	-
Analyst	Sonny Smith	Streak	-

Friday's matchup is set to be the first meeting is series history between Auburn and Colgate. It is Auburn's second campus game of the Roman Legends Classic presented by Old Trapper. The Tigers defeated CSUN, 116-70, in the first campus game of the annual tournament last Friday night.

With its 4-0 start, Auburn has won 16 of its last 17 games dating back to last season. The Tigers ended last season by winning their last four regular season games before winning four games to win its second SEC Tournament title in program history and then won four games in the NCAA Tournament to advance to their first Final Four.

Auburn is 4-0 to start the season for the second consecutive season and the sixth time since 2000. Since 2000, Auburn's best start to a season was 7-0 in 2003-04. If the Tigers prevail, they will move to 5-0 for the first time under head coach Bruce Pearl. Auburn is 4-0 for the second consecutive season. The last time the Tigers began back-to-back campaigns 4-0 was 2003-04 and 2004-05.

Auburn is set to face its fifth consecutive opponent who was picked to finished third or better in the conference's preseason poll. The Tigers are the only program in the SEC to face five straight top-three teams out of the game. Georgia Southern was picked third in the Sun Belt, Davidson second in the Atlantic 10, South Alabama first in the Sun Belt, CSUN third in the Big West and Colgate first in the Patriot League preseason polls.

Auburn is the only team in the SEC to have seven players that average at least 7.5 points per game.

PROBABLE AUBURN STARTERS

Pos.	No.	Name	Ht.	Wt.	CI.	Hometown (Last School)	PPG	RPG	APG	Blk	Stl	FG%	FT%
F	3	Danjel Purifoy	6-7	230	Sr.	Centreville, Ala. (Hargrave Military Academy)	11.3	4.5	1.5	1	3	.457	.600
G	5	J'Von McCormick	6-0	185	Sr.	New Orleans, La. (Lee College)	7.5	4.0	6.8	1	3	.382	.143
G	10	Samir Doughty	6-4	195	Sr.	Philadelphia, Pa. (VCU)	18.5	7.0	2.8	1	5	.550	.880
F	23	Isaac Okoro	6-6	225	Fr.	Powder Springs, Ga. (McEachern)	15.3	4.3	2.0	4	2	.641	.600
C	50	Austin Wiley	6-11	260	Sr.	Hoover, Ala. (Calusa Prep)	7.5	7.3	0.3	4	1	.643	.706
G	0	Tyrell Jones	6-1	170	Fr.	Chicago, III. (West Oaks Academy (Fla.))	1.0	2.0	1.3	0	4	.200	1.000
G	1	Jamal Johnson	6-4	195 R	-So.	Birmingham, Ala. (Memphis)	7.8	2.5	0.0	0	0	.467	.833
С	13	Babatunde Akingbola	6-10	236	Fr.	Ogun, Nigeria (McEachern (Ga.))	0.0	1.0	0.5	2	0	.000	.000.
G	22	Allen Flanigan	6-5	200	Fr.	Little Rock, Ark. (Parkview Magnet)	2.8	1.5	0.5	1	0	.455	.000
F	24	Anfernee McLemore	6-7	220	Sr.	Warwick, Ga. (Worth County)	9.5	4.3	1.0	7	1	.560	.667
G	35	Devan Cambridge	6-6	190	Fr.	Nashville, Tenn. (Hillcrest Prep (Ariz.))	5.5	1.5	0.0	1	1	.583	.600

PROBABLE COLGATE STARTERS

Pos.	No.	Name	Ht.	Wt.	CI.	Hometown (Last School)	PPG	RPG	APG	Blk	Stl	FG% FT%
G	0	Nelly Cummings	6-0	180	Jr.	Midland, Pa. (Bowling Green)	10.7	1.7	2.7	0	2	.481 .750
G	1	Jordan Burns	6-0	175	Jr.	San Antonio, Texas (John Marshall HS)	12.3	3.3	3.3	1	4	.333 1.000
F	10	Will Rayman	6-9	215	Sr.	New York, N.Y. (Millbrook School)	12.7	8.3	1.0	2	3	.542 1.000
G	15	Tucker Richardson	6-5	205	So.	Flemington, N.J. (Hunterdon Central HS)	9.0	3.0	1.0	0	2	.444 .833
F	25	Rapolas Ivanauskas	6-10	230	Sr.	Barrington, III. (Northwestern)	14.3	7.3	4.0	3	1	.390 .727
G	4	Ryan Moffatt	6-6	210	Fr.	Lancaster, Pa. (Hempfield HS)	1.0	1.5	0.0	0	0	1.000 .000
G	5	David Maynard	6-4	190	Jr.	Herriman, Utah (Herriman HS)	3.0	0.0	0.0	0	0	.500 .000
G	13	Jack Ferguson	6-3	175	Jr.	Fort Wayne, Ind. (Homestead HS)	4.3	2.3	0.7	0	2	.313 .000

2019-20 NUMERICAL ROSTER

No.	Name	Pos.	Ht.	Wt.	CI.	Hometown (Last School)
0	Tyrell Jones	G	6-1	170	Fr.	Chicago, III. (West Oaks Academy)
00	Chandler Leopard	G	6-3	185	Fr.	Athens, Ala. (Athens)
1	Jamal Johnson	G	6-4	195	R-So.	Birmingham, Ala. (Memphis)
2	Jaylin Williams	F	6-7	230	Fr.	Nahunta, Ga. (Brantley County)
3	Danjel Purifoy	F	6-7	230	Sr.	Centreville, Ala. (Hargrave Military Academy)
4	Javon Franklin	F	6-7	218	R-So.	Little Rock, Ark. (Holmes CC)
5	J'Von McCormick	G	6-0	185	Sr.	Katy, Texas (Lee College)
10	Samir Doughty	G	6-4	195	Sr.	Philadelphia, Pa. (VCU)
12	Lior Berman	G	6-4	205	Fr.	Birmingham, Ala. (Mountain Brook)
13	Babatunde Akingb	ola C	6-10	236	Fr.	Powder Springs, Ga. (McEachern)
14	Preston Cook	G	6-4	200	So.	Auburn, Ala. (Auburn)
20	Myles Parker	F	6-8	200	So.	Madison, Ala. (Madison Academy)
21	Will Macoy	G	6-4	200	Sr.	Birmingham, Ala. (Vestavia Hills)
22	Allen Flanigan	G/F	6-5	200	Fr.	Little Rock, Ark. (Parkview Magnet)
23	Isaac Okoro	F	6-6	225	Fr.	Powder Springs, Ga. (McEachern)
24	Anfernee McLemo	re F	6-7	220	Sr.	Warwick, Ga. (Worth County)
33	Chase Maasdorp	G	6-0	175	So.	Lakewood Ranch, Fla. (The Out-of-Door Academy)
35	Devan Cambridge	G/F	6-6	190	Fr.	Nashville, Tenn. (Hillcrest Prep)
50	Austin Wiley	С	6-11	260	Sr.	Hoover, Ala. (Calusa Prep)
54	Thomas Collier	F	6-9	215	Sr.	Birmingham, Ala. (Briarwood Christian)

Head Coach: Bruce Pearl (6th season) Assistant Coach: Ira Bowman (2nd season) Assistant Coach: Wes Flanigan (2nd season) Assistant Coach: Steven Pearl (6th season) Director of Operations: Chad Prewett (6th season) Assistant Director of Operations: Mike Burgomaster (4th season) Athletic Trainer: Clark Pearson (11th season) Strength & Conditioning Coach: Damon Davis (11th season) Director of Player Development: Marquis Daniels (2nd season) Video Coordinator: Ian Borders (2nd season)

2019-20 ALPHABETICAL ROSTER

No.	Name	Pos.	Ht.	Wt.	CI.
13	Babatunde Akingbol	аC	6-10	236	Fr.
12	Lior Berman	G	6-4	205	Fr.
35	Devan Cambridge	G/F	6-6	190	Fr.
54	Thomas Collier	F	6-9	215	Sr.
14	Preston Cook	G	6-4	200	So.
10	Samir Doughty	G	6-4	195	Sr.
22	Allen Flanigan	G/F	6-5	200	Fr.
4	Javon Franklin	F	6-7	218	R-So.
1	Jamal Johnson	G	6-4	195	R-So.
0	Tyrell Jones	G	6-1	170	Fr.
00	Chandler Leopard	G	6-3	185	Fr.
21	Will Macoy	G	6-4	200	Sr.
33	Chase Maasdorp	G	6-0	175	So.
5	J'Von McCormick	G	6-0	185	Sr.
24	Anfernee McLemore	F	6-7	220	Sr.
23	Isaac Okoro	F	6-6	225	Fr.
20	Myles Parker	F	6-8	200	So.
3	Danjel Purifoy	F	6-7	230	Sr.
50	Austin Wiley	С	6-11	260	Sr.
2	Jaylin Williams	F	6-7	230	Fr.

ROSTER BY CLASS

Freshmen (8) - Babatunde Akingbola, Lior Berman, Devan Cambridge, Allen Flanigan, Tyrell Jones, Chandler Leopard, Isaac Okoro, **Jaylin Williams**

Sophomores (5) - Preston Cook, Javon Franklin, Jamal Johnson, Chase Maasdorp, Myles Parker

Juniors (0)

Seniors (7) - Thomas Collier, Samir Doughty, Will Macoy, J'Von McCormick, Anfernee McLemore, Danjel Purifoy, Austin Wiley

PRONUNCIATION GUIDE

Centreville, Ala. (Hargrave Military Academy)

Lakewood Ranch, Fla. (The Out-of-Door Academy)

BABATUNDE AKINGBOLA

bah-bah-TOON-day AH-king-boh-luh LIOR Berman LEE-oar SAMIR DOUGHTY SAH-meer DOW-tee JAVON Franklin JAY-vahn J'VON McCormick JAY-vahn **ANFERNEE** McLemore ANN-fur-knee oh-CORE-oh Isaac OKORO DANJEL PURIFOY DAN-jel PURE-a-foy

QUICK FACTS

UNIVERSITY INFORMATION

Hometown (Last School) Powder Springs, Ga. (McEachern) Birmingham, Ala. (Mountain Brook) Nashville, Tenn. (Hillcrest Prep) Birmingham, Ala. (Briarwood Christian)

> Auburn, Ala. (Auburn) Philadelphia, Pa. (VCU)

Athens, Ala. (Athens)

Katy, Texas (Lee College) Warwick, Ga. (Worth County)

Hoover, Ala. (Calusa Prep) Nahunta, Ga. (Brantley County)

Little Rock, Ark. (Parkview Magnet) Little Rock, Ark. (Holmes CC) Birmingham, Ala. (Memphis) Chicago, III. (West Oaks Academy)

Birmingham, Ala. (Vestavia Hills)

Powder Springs, Ga. (McEachern) Madison, Ala. (Madison Academy)

Location	Auburn, Ala.
Founded	1856
Enrollment _	29,776
Nickname	Tigers
Colors	Burnt Orange and Navy Blue
Conference .	Southeastern (SEC)

ADMINISTRATION

Interim President	Dr. Jay Gogue
Director of Athletics_	Allen Greene
Athletics Phone	855-282-2010

BASKETBALL STAFF INFORMATION

Head Coach	Bruce Pearl
Head Coach Alma Mater	Boston College '82
Career Record	
Seasons	
Record at Auburn	104-72 (.591)
Seasons	5
Assistant Coach	Ira Bowman
Alma Mater	
Assistant Coach	
Alma Mater	Auburn '97
Assistant Coach	
Alma Mater	Tennessee '10
Director of Operations	Chad Prewett
Alma Mater	
Assistant Director of Ops	Mike Burgomaster
Alma Mater	
Athletic Trainer	Clark Pearson
Alma Mater	Kentucky '96
Strength & Conditioning Co	ach Damon Davis
Alma Mater	Western Illinois '03
Director of Player Developme	
Alma Mater	
Video Coordinator	
Alma Mater	

PROGRAM INFORMATION

First Year of Basketball	1905-06
All-Time Record	_1356-1190-1 (.533)
All-Time SEC Record	599-735 (.449)
SEC Championships	3 (1960, 1999, 2018)
SEC Tournament Titles	2 (1985, 2019)
NCAA Tournament Appeara	nces10
NCAA Tournament Record _	17-10
All-Americans	13
All-SEC Selections	93

TEAM INFORMATION

2018-19 Record	30-10
SEC Record / Finish	11-7 / 4th
Home / Away / Neutral	15-2 / 5-6 / 10-2
Associated Press Final Ranking	14
USA Today Final Ranking	5
Letterwinners Returning / Lost	10 / 6
Starters Returning / Lost	2/3
Newcomers	8

ATHLETICS COMMUNICATIONS

Associate AD	Kirk Sampson
Associate Director	(MBB Contact)Cody Voga
Cell	334-750-9023
Email	voga@auburn.edu

SOCIAL MEDIA

@AuburnMBB

#WarEagle

BRUCE PEARL

Head Coach 6th year at Auburn • 104-72 25th year overall • 566-217



•7 National Coach of the Year Awards

 \bullet 2006 Basketball Times, CBSsportsline, Sporting News National Coach of the Year

- 2008 SEC Co-Coach of the Year
- · 2008 Rupp Cup Co-winner
- · 2006 & 2008 AP SEC Coach of the Year
- Has advanced to postseason play in 20 of 24 years as a head coach

• Set single-season wins records at four different schools (29 at Southern Indiana in 1995; 26 at Wisconsin-Milwaukee in 2005; 31 at Tennessee in 2008; 30 at Auburn in 2019)

• Bruce Pearl's teams have led their conference in scoring 17 of the 24 years that he has been a head coach. His squads were the SEC's scoring champion in four of his six seasons at Tennessee, averaging 77.4 ppg while allowing 70.5 ppg

• One of 12 coaches to lead three different DI programs to the Sweet 16, joining Rick Barnes, Gene Bartow, John Calipari, Lon Kruger, Frank McGuire, Ralph Miller, Rick Pitino, Bill Self, Tubby Smith, Eddie Sutton and Bruce Weber. Including his stint at DII Southern Indiana, Pearl is one of only three coaches to take four programs (with three at the DI level) to the Sweet 16, joining Lon Kruger and Eddie Sutton

• With the win over Kentucky that sent Auburn to its first Final Four in program history, Pearl notched his 100th win as head coach of the Tigers. He is the first coach in Auburn history to have 100 wins in his first five seasons

• Bruce Pearl is the 11th coach in SEC history to win four conference crowns (overall or division) in a 10-year span. He is on the same list as Adolph Rupp (UK), Babe McCarthy (MSU), Billy Donovan (UF), Dale Brown (LSU), Joe Hall (UK), John Calipari (UK), Nolan Richardson (ARK), Rick Pitino (UK), Rick Stansbury (MSU) and Tubby Smith (UK)

• Auburn sold out of season tickets for the fifth straight time in 2018-19, all under Pearl, to continue the school record streak. Prior to Pearl, the only other time the Tigers sold out of season tickets came was 1999-2000

• Auburn welcomed 138,650 fans inside Auburn Arena for the 2018-19 season. The total is the highest ever recorded in Auburn Arena history

• In 24 full years as a head coach, Bruce Pearl's teams have finished either first or second in conference play 16 times

• At the Division I level, Pearl's teams have topped the 100-point mark 19 times, including a high of 124 in 2009 as well as 121 in the 2007 NCAA Tournament. In his second year as a coach at Southern Indiana the team averaged 101.7 ppg

• In the past three seasons, Auburn has the best non-conference record in the SEC during the regular season at 34-5 (.872), while scheduling regular NCAA Tournament teams in Arizona, Dayton, Duke, Middle Tennessee, Murray State, Oklahoma, Texas Tech, UConn and Xavier

	HEAD COACHING RECORD				
Year	School	Record	Postseason		
1992-93	Southern Indiana	22-7	NCAA Region 3rd Place		
1993-94	Southern Indiana	28-4	NCAA Runner-Up		
1994-95	Southern Indiana	29-4	NCAA Champions		
1995-96	Southern Indiana	25-4	NCAA Sweet 16		
1996-97	Southern Indiana	23-5	NCAA First Round		
1997-98	Southern Indiana	27-6	NCAA Sweet 16		
1998-99	Southern Indiana	26-6	NCAA Sweet 16		
1999-00	Southern Indiana	25-6	NCAA Sweet 16		
2000-01	Southern Indiana	26-4	NCAA First Round		
	Total	231-46			
2001-02	Milwaukee	16-13	-		
2002-03	Milwaukee	24-8	NCAA First Round		
2003-04	Milwaukee	20-11	NIT First Round		
2004-05	Milwaukee	26-6	NCAA Sweet 16		
	Total	86-38			
2005-06	Tennessee	22-8	NCAA Second Round		
2006-07	Tennessee	24-11	NCAA Sweet 16		
2007-08	Tennessee	31-5	NCAA Sweet 16		
2008-09	Tennessee	21-13	NCAA First Round		
2009-10	Tennessee	28-9	NCAA Elite Eight		
2010-11	Tennessee	19-15	-		
	Total	145-61			
2014-15	Auburn	15-20	-		
2015-16	Auburn	11-20	-		
2016-17	Auburn	18-14	-		
2017-18	Auburn	26-8	NCAA Second Round		
2018-19	Auburn	30-10	NCAA Final Four		
2019-20	Auburn	4-0			
	Total	104-72			
	Career	566-217			

• His teams have been just as successful off the court as Auburn has had 23 graduates in five years – the most in the SEC. In 2018, Auburn received an Academic Progress Rate Public Recognition Award marking the first time the Tigers have been honored since the award began tracking data in 2004. The NCAA annually honors teams earning multiyear Academic Progress Rates in the top 10 percent of all squads in each sport

• Auburn recently secured its third perfect APR score of 1,000 in mid-May, something that has never been accomplished in program history

• In the past four years, Auburn men's basketball has averaged an APR of 995 (out of 1,000). In the previous four seasons before Pearl and his staff arrived, Auburn's APR average score was 940

• Bruce Pearl has raised over \$1 million in only five golf tournaments at Auburn. Pearl and his wife, Brandy, have remarkably raised \$770,000 in the last three years benefitting Children's Harbor in Birmingham through the Bruce Pearl Fore the Children Golf Classic. The mission of Children's Harbor is to help children with serious illness and their families. Over \$200,000 was raised in the Bruce, Barkley & Basketball Golf Classic Oct. 23-24, 2016, benefitting the Auburn Basketball program

• Pearl started AUTLIVE at Auburn in 2015-16 to benefit cancer patients in the fight to beat cancer. AUTLIVE raises the awareness of cancer prevention and detection while t-shirt sales and donations raise money to benefit cancer patients. He initiated the OUTLIVE program in 2009 at Tennessee in recognition of former Vol Chris Lofton, who beat testicular cancer through early diagnosis and treatment and went on to play the entire 2007-08 season while recovering from his battle with the disease

• The Bruce Pearl Family Foundation in conjunction with L5 Foundation, an organization dedicated to addressing the essential and basic needs of cancer patients, donated \$20,000 to five charities in a ceremony in Knoxville in August 2015

• The Pearl family announced on Feb. 27, 2007, a \$100,000 donation to endow a scholarship in the name of former Tennessee player Dane Bradshaw. The Dane Bradshaw Athletic Scholarship Endowment is awarded to the male or female student-athlete at UT who best epitomizes the characteristics of the 2006-07 senior captain

TOP PERFORMANCES UNDER PEARL AT AUBURN

MOST POINTS TEAM

- 1. 119, vs. Northwestern State (Nov. 27, 2015) 119, vs. Winthrop (Nov. 24, 2017)
- 3. 117, vs. Coastal Carolina (Dec. 15, 2016)
- 4. 116, vs. CSUN (Nov. 15, 2019)
- 5. 105, vs. Louisiana (Nov. 21, 2014)

MOST POINTS INDIVIDUAL

- 1. 34, Bryce Brown vs. Dayton (Dec. 8, 2018)
- 2. 33, Samir Doughty vs. CSUN (Nov. 15, 2019)
- 31, Bryce Brown vs. Norfolk State (Nov. 10, 2017)
 31, Mustapha Heron vs. Winthrop (Nov. 24, 2017)
 31, Jared Harper at UAB (Dec. 15, 2018)

MOST REBOUNDS TEAM

- 1. 66, vs. Mississippi College (Nov. 14, 2018)
- 2. 52, vs. Gardner-Webb (Dec. 6, 2017) 52, vs. CSUN (Nov. 15, 2019)
- 4. 51, vs. Eastern Kentucky (Nov. 17, 2016) 51, at UConn (Dec. 23, 2016)

MOST REBOUNDS INDIVIDUAL

- 1. 19, Cinmeon Bowers at Middle Tennessee (Dec. 12, 2015)
- 2. 18, Cinmeon Bowers vs. Alabama (Jan. 19, 2016)
- 18, Cinmeon Bowers vs. Ole Miss (Feb. 20, 2016)
- 17, Cinmeon Bowers vs. Milwaukee (Nov. 14, 2014)
 17, Cinmeon Bowers vs. Winthrop (Dec. 17, 2014)
 17, Cinmeon Bowers vs. Mississippi State (Jan. 21, 2015)
 17, Horace Spencer vs. Mississippi College (Nov. 14, 2018)

MOST 3-POINTERS TEAM

- 1. 21, vs. Coastal Carolina (Dec. 15, 2016)
- 2. 18, vs. South Alabama (Nov. 6, 2018)
- 3. 17, vs. Northwestern State (Nov. 27, 2015)
 - 17, vs. Vanderbilt (Feb. 3, 2018) 17, vs. Arkansas (Feb. 20, 2019) 17, vs. North Carolina (Mar. 29, 2019)
 - 17, vs. CSUN (Nov. 15, 2019)

MOST 3-POINTERS INDIVIDUAL

- 1. 9, Bryce Brown at Arkansas (Feb. 17, 2016)
- 8, Kareem Canty at Middle Tennessee (Dec. 12, 2015)
 8, Bryce Brown vs. South Carolina (Mar. 3, 2018)
- 4. 7, KT Harrell vs. Coastal Carolina (Dec. 5, 2014)
 - 7, Bryce Brown at Ole Miss (Jan. 9, 2019) 7, Bryce Brown vs. Kansas (Mar. 23, 2019)

MOST FT MADE TEAM

- 1. 31, vs. Arkansas (Feb. 10, 2015)
- 31, at Arkansas Feb. 27, 2018)
- 3. 30, at South Carolina (Feb. 17, 2018)
- 4. 29, vs. Georgia (Feb. 24, 2016) 29, vs. Ole Miss (Jan. 9, 2017)

MOST FT MADE INDIVIDUAL

- 1. 15, KT Harrell vs. Georgia (Mar. 3, 2015)
- 15, Jared Harper at UAB (Dec. 15, 2018)
- 3. 14, Jared Harper vs. Ole Miss (Jan. 7, 2017)
- 12, Desean Murray vs. Ole Miss (Jan. 9, 2018)
 12, Jared Harper vs. South Carolina (Mar. 15, 2019)

MOST FT ATTEMPTED TEAM

- 1. 42, vs. Eastern Kentucky (Nov. 17, 2016)
- 42, vs. Alabama (Jan. 21, 2017)
- 3. 40, vs. Arkansas (Feb. 10, 2015)
- 40, vs. Alabama (Jan. 19, 2016) 5. 39, vs. Milwaukee (Nov. 14, 2014)
- 39, vs. Georgia (Feb. 24, 2014)
- 39, vs. Georgia State (Nov. 14, 2016)
 - 39, at South Carolina (Jan. 24, 2017)
 - 39, vs. Florida (Feb. 14, 2017)

MOST FT ATTEMPTED INDIVIDUAL

- 18, Cinmeon Bowers vs. Missouri (Jan. 10, 2015)
 18, KT Harrell vs. LSU (Mar. 13, 2015)
 18, Austin Wiley vs. Alabama (Jan. 21, 2017)
- Austin Wiley vs. Alabama (Jan. 21, 2017)
 17, Jared Harper vs. Ole Miss (Jan. 7, 2017)
- If, Safed Harper Vs. Ole Miss (Saft. 7, 2017)
 I6, Cinmeon Bowers vs. LSU (Feb. 2, 2016)
- 16, Jared Harper at UAB (Dec. 15, 2018)

MOST ASSISTS TEAM

- 1. 27, vs. CSUN (Nov. 15, 2019)
- 2. 25, vs. Saint Peter's (Nov. 28, 2018)
- 3. 24, vs. South Alabama (Nov. 6, 2018)
- 23, vs. Northwestern State (Nov. 27, 2015)
 23, vs. USC Upstate (Nov. 29, 2016)
 23, at TCU (Jan. 28, 2017)
 23, vs. North Florida (Dec. 29, 2018)

MOST ASSISTS INDIVIDUAL

- 1. 16, J'Von McCormick vs. CSUN (Nov. 15, 2019)
- 2. 14, Jared Harper vs. Vanderbilt (Feb. 3, 2018)
- 3. 13, Jared Harper vs. South Alabama (Nov. 6, 2018)
- 4. 13, Jared Harper vs. North Carolina (Mar. 29, 2019)
- 10, Kareem Canty vs. Northwestern State (Nov. 27, 2015)
 10, Jared Harper vs. Gardner-Webb (Dec. 6, 2017)
 10, Jared Harper vs. Murray State (Dec. 22, 2018)
 10, Jared Harper vs. North Florida (Dec. 29, 2018)

MOST STEALS TEAM

- 1. 20, vs. North Florida (Dec. 29, 2018)
- 2. 16, vs. Saint Peter's (Nov. 28, 2018)
- 14, vs. Georgia (Jan. 20, 2018)
 14, vs. Alabama (Feb. 21, 2018)
 14, vs. Mississippi College (Nov. 14, 2018)
 14, vs. Florida (Mar. 16, 2019)
 14, vs. Tennessee (Mar. 17, 2019)

MOST STEALS INDIVIDUAL

- 5, K.C. Ross-Miller vs. Oregon State (Nov. 26, 2014)
 K.C. Ross-Miller vs. Middle Tennessee (Dec. 29, 2014)
 Antoine Mason at LSU (Feb. 5, 2015)
 - 5, Malik Dunbar vs. UNC Asheville (Dec. 4, 2018)
 - 5, Chuma Okeke vs. Murray State (Dec. 22, 2018)
 - 5, Chuma Okeke vs. North Florida (Dec. 29, 2018)

MOST BLOCKS TEAM

- 1. 12, at Missouri (Jan. 10, 2017)
- 12, vs. UNC Asheville (Dec. 4, 2018)
- 11, vs. Boston College (Dec. 12, 2016)
 11, vs. CSUN (Nov. 15, 2019)
- 5. 10, vs. Gardner-Webb (Dec. 6, 2017)
- 10, at Murray St. (Dec. 19, 2017) 10, vs. Cornell (Dec. 30, 2017)

MOST BLOCKS INDIVIDUAL

- 1. 7, Horace Spencer at Arkansas (Feb. 17, 2016)
- 6, Horace Spencer vs. Oklahoma State (Jan. 30, 2016)
 6, Horace Spencer vs. Boston College (Dec. 12, 2016)
 6, Anfernee McLemore vs. Gardner-Webb (Dec. 6, 2017)
 6, Anfernee McLemore at Missouri (Jan. 24, 2018)

AUBURN VS. COLGATE SERIES

» The Tigers are Raiders are set to meet for the first time in series history Monday night inside Auburn Arena. Auburn is 5-1 all-time against members of the current Patriot League and has won its last five dating back to 1974.

BEST STARTS TO A SEASON

» Coming off a run to the Final Four, the Tigers have won 16 of their last 17 games and are 4-0 to begin the 2019-20. Below is a list of the best starts to a season in program history.

Season	Record	First Loss
1925-26	4-0	Jan. 23 vs. B'Ham Ath. Club
1927-28	14-0	Feb. 10 vs. Ole Miss
1931-32	6-0	Feb. 5 at Tulane
1936-37	5-0	Feb. 2 vs. LSU
1938-39	7-0	Jan. 16 vs. Vanderbilt
1940-41	7-0	Jan. 31 vs. Tennessee
1949-50	7-0	Jan. 10 at Georgia Tech
1950-51	4-0	Dec. 9 vs. Ole Miss
1951-52	9-0	Dec. 29 vs. Georgia Tech
1952-53	6-0	Jan. 3 vs. Ole Miss
1953-54	5-0	Dec. 19 vs. Alabama
1954-55	7-0	Jan. 15 vs. #16 Alabama
1956-57	4-0	Dec. 19 vs. Wake Forest
1958-59	19-0	Feb. 21 at #3 Kentucky
1959-60	4-0	Dec. 18 vs. Navy
1960-61	6-0	Jan. 7 at Mississippi State
1962-63	8-0	Jan. 5 at Mississippi State
1965-66	7-0	Dec. 29 vs. Dayton
1976-77	5-0	Dec. 28 vs. Creighton
1980-81	7-0	Dec. 29 vs. Air Force
1981-82	4-0	Dec. 12 at Tennessee
1982-83	4-0	Dec. 6 at Stetson
1984-85	6-0	Dec. 21 vs. VCU
1986-87	7-0	Dec. 29 at UTEP
1987-88	4-0	Dec. 12 at Illinois
1988-89	4-0	Dec. 14 at Vanderbilt
1995-96	4-0	Dec. 3 vs. UAB
1998-99	17-0	Jan. 20 at #7 Kentucky
2003-04	7-0	Dec. 20 at UNLV
2004-05	5-0	Dec. 3 vs. #24 Virginia
2006-07	4-0	Nov. 24 vs. Oklahoma State
2011-12	4-0	Dec. 2 vs. Seton Hall
2016-17*	4-0	Nov. 23 vs. #17 Purdue
2018-19*	4-0	Nov. 20 vs. #1 Duke
2019-20*	4-0	?
* - under P	Pearl	

EVERYBODY EATS

» In all four of Auburn's games to begin the season, at least four players have scored in double figures. In total, seven different players have reached the 10-point plateau so far this season.

» Auburn is the only team in the SEC to have seven players that average at least 7.5 points per game, including Samir Doughty (18.5), Isaac Okoro (15.3), Danjel Purifoy (11.3), Anfernee Mc-Lemore (9.5), Jamal Johnson (7.8), Austin Wiley (7.5) and J'Von McCormick (7.5).

MCCORMICK SETS ASSIST RECORD

» In Auburn's 116-70 victory over CSUN, J'Von McCormick made history. The senior dished out 16 assists, setting the program record for most dimes in a single game.

» The record of 15 was previously held by Eddie Johnson vs. LSU on Jan. 3, 1976. Former floor general Jared Harper was next in line with 14 assists vs. Vanderbilt on Feb. 3, 2018.

» McCormick's 16 assists are tied for the ninth-most in SEC single-game history and are the most by any player in the league since Phil Pressley (Missouri) had 19 dimes in 2013.

HEADBAND SAMIR

» Since donning a headband at South Alabama, Samir Doughty has averaged 21.5 points and 9.0 rebounds per game while shooting 65 percent (13-of-20) from the floor.

» In Auburn's win at South Alabama, Doughty scored 10 points and tied a career-high with 10 rebounds. It was his second career double-double and first as a member of the Auburn Tigers. The Philadelphia, Pa. native had 10 points and 10 assists against Saint Joe's while suiting up for VCU on Feb. 14, 2017. Doughty's 10 rebounds matched his output vs. Dayton on Dec. 8, 2018.

» Doughty followed up that performance with a career-high 33 points on 10-of-15 from the floor, including 6-of-8 from deep, in the Tigers' 116-70 triumph over CSUN. He also chimed in with eight boards and three assists.

PLAYER TO WATCH: JAMAL JOHNSON

In his first season on the court since transferring from Memphis, Jamal Johnson has made a big impact for Auburn. The redshirt sophomore is fifth on the team in scoring at 7.8 points per game and is shooting 58.3 percent from beyond the arc. Over the last two games, Johnson is averaging 11.0 points per contest while shooting at a 60 percent clip, including 67 percent from downtown.



TALE OF THE TAPE

	B	F
Scoring Offense	86.3	67.3
Scoring Defense	69.8	75.3
Scoring Margin	_+16.5	-8.0
FG Pct	504	.415
FG Pct. Defense	393	.494
3-pt. FG Pct	381	.340
3-pt. FG Pct. Defense		.333
FT Pct.	684	.848
Rebounds Per Game	41.8	31.0
Opp. Rebounds Per Game	32.8	35.7
Rebound Margin	+9.0	-4.7
Assists Per Game	16.0	13.7
Turnovers Per Game	14.5	14.7
Opp. Turnovers Per Game	14.3	11.7
Turnover Margin	0.2	-3.0
Assist/Turnover Ratio	1.1	0.9
Steals Per Game	5.0	4.7
Blocks Per Game	5.8	2.3

TOTAL +/-

	Last Game	Season	Avg.
# O			•
#0 Jones	+17_	+10	+3.3
#1 Johnson	+26_	+29	+7.3
#2 Williams	1_	1_	1.0
#3 Purifoy	+38	+51	+12.8
#4 Franklin	3_	3	3.0
#5 McCormick	+29	+52	+13.0
#10 Doughty	+39	+58	+14.5
#13 Akingbola		+3	+1.5
#22 Flanigan	+13	+25	+6.3
#23 Okoro	+27	+46	+11.5
#24 McLemore _	+25	+28	+7.0
#35 Cambridge	+10	+13	+3.3
#50 Wiley	+26	+34	+8.5

PRE-GAME QUOTES

Head Coach Bruce Pearl

On Colgate...

"They are an NCAA Tournament team from a year ago and they gave Tennessee all they wanted in their opening round NCAA Tournament game. They have already played at Syracuse and Clemson, a couple of close losses. They return all five of their top scorers. They return the Patriot League player of the year and the freshman of the year. They are really, really hard to guard and very well coached."

Samir Doughty, G, Sr.

On two games wearing a headband... "J'Von [McCormick] told me he doesn't like the headband, so that's crazy. I know that I had a double-double last game, so I just decided to wear it again tonight [Friday]. I originally wasn't going to wear it, but the players told me to wear the headband again. I don't know if that made me have my career-high, but it's definitely good."

THIS DUDE IS A FRESHMAN?

» In his first season as a Tiger, Isaac Okoro is second on the team in scoring, averaging 15.3 points per game. He has reached double figures in all four games and is just the third freshman since 1998 to score at least 10 points in his first four collegiate games. Teammate Danjel Purifoy also accomplished the feat as a freshman in 2016.

» Before Purifoy and former Auburn player Mustapha Heron, the previous freshman to achieve five straight 10-plus point games to begin his career was Wesley Person in 1990-91, who did it in his first 14 games.

» Okoro, who hit the game-winning shot at South Alabama with 2.9 seconds left, became the only Auburn player in the last 15 years with a stat line of 15 points, six rebounds, six assists, two steals and two blocks in a game.

LOCKDOWN D

» Auburn showed its strength on defense in its last game, a 76-66 triumph over Davidson in the 2019 Veterans Classic in Annapolis, Md.

» Coming into the game, Davidson guards Kellan Grady and Jon Axel Gudmunsson averaged 17.3 and 16.9 points per game in the 2018-19 season. The two guards who are on the watch list for national player of the year were held to just 13 combined points on 4-of-17 from of the floor, led by the backcourt defense of Samir Doughty, J'Von McCormick and Isaac Okoro. It is the first time in their careers that both Grady and Gudmundsson were both held in single digits in the same game.

TOP OF THE PACK

» Auburn has fared well the past three seasons in the non-conference slate. The Tigers lead the SEC in both wins and winning percentage in non-league regular-season games over the last two-plus seasons. Auburn is the only SEC team that has won at least 11 regular-season non-conference games in each of the last three seasons. The streak is the longest in school history. The Tigers' 34 non-conference regular-season wins over that span tie a school record for the most nonconference wins over a 3-year span, which was previously set from 1998-2000.

Team	'16-17	'17-18	ʻ18-19ʻ	19-20	Total
Auburn	11-2	12-1	11-2	3-0	37-5
Miss. State	9-3	12-1	12-1	2-0	35-5
Kentucky	10-3	11-2	11-2	2-1	34-8
Arkansas	11-2	11-2	9-4	1-0	32-8
Tennessee	8-5	10-2	12-1	2-0	32-8
Georgia	9-4	9-3	9-4	2-0	29-11
LSU	8-4	9-3	10-3	1-1	28-11
Florida	10-3	9-4	8-5	1-1	28-13
Texas A&M	8-4	11-2	7-5	2-0	28-11
Ole Miss	9-4	7-6	10-3	2-0	28-13
Missouri	5-7	10-3	9-3	2-1	26-14
S. Carolina	10-3	9-4	5-8	2-0	26-15
Alabama	7-5	9-4	9-4	1-1	26-14
Vanderbilt	7-6	6-7	9-4	2-0	24-17
(as of games completed Nov 13)					

(as of games completed Nov. 13)

» The Tigers have earned wins vs. notable opponents in Arizona, Dayton (twice), Davidson, Middle Tennessee, Murray State (twice), Oklahoma, TCU, Texas Tech, UConn (twice), Washington and Xavier (twice).

AUBURN ARENA SELLOUTS

» Auburn posted six sellouts last year to bring its total to 28 in Auburn Arena history. Of the 28 sellouts, 23 have come in the five seasons under head coach Bruce Pearl. Twelve of the last 17 SEC games at Auburn Arena have been sold out. The average attendance of 8,156 last year marked the third time in the last 17 years the Tigers have had an average attendance of over 8,000.

WHAT'S RETURNING?

» Auburn returns just two starters from last season's Final Four and SEC Tournament championship winning team in Samir Doughty and Anfernee McLemore.

» The Tigers return just 32 percent of their 3,188 points from a season ago. Auburn lost five of its top eight scorers, including its top three from last year's team.

WILEY PICKED PRESEASON ALL-SEC

» Austin Wiley was chosen Preseason Second Team All-SEC by the league's coaches. He was one of 20 players chosen to the annual list.

» In 29 games last season, Wiley averaged 6.9 points and 4.0 rebounds per game to go along with 37 blocks. The senior shot a team-best 57 percent from the floor and scored in double figures eight times.

THE GREATEST SEASON EVER

» The Tigers reached the Final Four for the first time in program history. Auburn is the first program from the state of Alabama to reach the Final Four.

» Auburn became the only team to defeat Kansas, Kentucky and North Carolina - the three winningest programs in NCAA history - in consecutive games in NCAA Tournament history.

» The Tigers won four games in four days to capture their second SEC Tournament title (1985) all-time.

» Auburn set a program record with 30 wins in the 2018-19 season.

CLASS OF THE SEC: MOST GRADUATES SINCE 2014

When it comes to graduating players, nobody in the SEC has done it better than head coach Bruce Pearl and Auburn. Since 2014, the Tigers have had 23 student-athletes walk across the graduation stage and earn their degrees, which is the highest number in the SEC. Current senior Anfernee McLemore already has his degree in hand as he pursues a master's during the 2019-20 season.



KENPOM.COM CORNER

Adjus	ted Efficiency M	1argin		
Value	SEC	NCAA		
+17.35	4th	30th		
Adjusted Offensive Efficiency Points scored per 100 possessions				
Value	SEC	NCAA		
107.7	5th	22nd		
Adjusted Defensive Efficiency Points allowed per 100 possessions				
Value	SEC	NCAA		
90.3	5th	44th		

» Auburn broke the SEC record with 454 3-pointers as a team. The record was held previously by the 1995 Arkansas team with 361. The Tigers finished only 10 3-pointers away from matching the NCAA record of 464 currently held by the 2018 Villanova squad.

» The Tigers made their 10th NCAA Tournament appearance in program history and first in back-to-back seasons since 1999-2000. Auburn is 16-10 all-time in NCAA Tournament play.

» The Tigers won four straight games over AP Top-10 teams for the first time in program history following wins against No. 5 and No. 8 Tennessee, No. 3 North Carolina and No. 7 Kentucky. Auburn won five straight over top-25 opponents for the first time ever during its historic March run, which including triumphs over No. 5 and No. 8 Tennessee, No. 17 Kansas, No. 3 North Carolina and No. 7 Kentucky.

AS GOOD AS IT HAS EVER BEEN

» Auburn finished the 2018-19 season 30-10 after making the first Final Four appearance in program history, breaking the 1998-99 Tigers' program record of 29 victories. Auburn has compiled a 56-18 (.757) record over the last two seasons, including a 24-12 (.667) mark in the SEC. The Tigers went 26-8 and claimed the third regular-season SEC championship (1960, 1999 and 2018) in program history with a 13-5 confer-

AUBURN MEN'S BASKETBALL

ence record last season before advancing to the second round of the NCAA Tournament.

» This is the third time in program history that the Tigers have won 20-plus games in at least two straight seasons. It is the first time Auburn has strung together back-to-back seasons with 25-plus wins and the Tigers' set a new program record with its 30th win of the season in the Elite Eight against Kentucky. They strung together three-straight 20-win seasons from 1983-84 to 1985-86, winning 20 games in 1983-84 and 22 games in 1984-85 and 1985-86. After winning a program record 29 games in 1998-99, Auburn won 24 games in 1999-2000. The Tigers' 56 wins the last two seasons are a new school record, surpassing the old mark of 53 wins in 1998-99 and 1999-2000. Auburn, Kentucky and Tennessee are the only three SEC teams that have won at least 26 games in each of the last two seasons. Auburn won 18 games two years ago and currently has won 74 games in the last three seasons, which is a program record for wins in a three-year stretch. The Tigers won 71 games from the 1998-99 season to the 2000-01 season.

2017-18: 26 overall wins 2018-19: 30 overall wins

1998-99: 29 overall wins 1999-2000: 24 overall wins

1983-84: 20 overall wins 1984-85: 22 overall wins 1985-86: 22 overall wins

Wost Wins in a Two-Year Period Seasons Wins 2017-18 & 2018-19 56 1998-99 & 1999-2000 53

Most Wins in a Three-Year Period Seasons Wins 2016-17 to 2018-19 74 1998-99 to 2000-01 71 1997-98 to 1999-00 69

	/ 7
1998-99 to 2000-01	71
1997-98 to 1999-00	69
1983-84 to 1985-86	64
1984-85 to 1986-87	62
1996-97 to 1998-99	61

Most Wins in Program History Year Record Year Record 1999-2000 2018-19 30-10 24-10 1998-99 29-4 2002-03 22-12 2017-18 26-8 1985-86 22-11 2008-09 22-12 24-12 1984-85

Teams with 2	6+ Wins	Last Two Se	easons
Team	2017-18	2018-19	Total
Virginia	31	35	66
Gonzaga	32	33	65
Michigan	33	30	63
Michigan State	30	32	62
Villanova	36	26	62
Duke	29	32	61
Houston	27	33	60
Buffalo	27	32	59
Cincinnati	31	28	59
Nevada	29	29	58
New Mexico State	e 28	30	58
Texas Tech	27	31	58
Kansas	31	26	57
Tennessee	26	31	57
Auburn	26	30	56
Kentucky	26	30	56
Purdue	30	26	56
UNC Greensbord	> 27	29	56
Murray State	26	28	54
North Carolina	26	29	54
Vermont	27	27	54
Montana	26	26	52

TIGERS PERFECT VS. NON-CON AT HOME

» Auburn has posted a 22-0 home record against non-conference opponents over the last three-plus seasons, including an 8-0 mark last season, 7-0 in 2017-18 and 6-0 in 2016-17.

» During Bruce Pearl's five years as Auburn's head coach, the Tigers have posted a 33-3 (.917) mark against non-conference opponents at Auburn Arena.

100 SEC WINS ... AND COUNTING

» With a win at Vanderbilt on Feb. 16, Auburn head coach Bruce Pearl picked up his 100th SEC win. Pearl became the 23rd coach in conference history to amass 100 victories and just the fifth to accomplish the feat while coaching two schools.

GAMEDAY EXPERIENCE: AUBURN ARENA

Built at a cost of \$86 million, Auburn Arena seats 9,121 fans for basketball games. Auburn Arena replaced the old Beard-Eaves Memorial Coliseum as the home of Tiger basketball for the 2010-11 season. The furthest seat in Auburn Arena is just 43 feet away from the court. Two-thirds of the seats are less than 27 feet in elevation from courtside offering a home environment that is unrivaled.



AWARD CASE

Austin Wiley

Preseason All-SEC Second Team (Coaches) Top 20 Breakout Players (Rothstein)

» The other coaches to have 100 SEC wins while leading two programs include C.M. Newton (195, Alabama and Vanderbilt), Tubby Smith (139, Georgia and Kentucky), Don DeVoe (110, Tennessee and Florida) and John Mauer (103, Tennessee and Florida).

» Coach Pearl is one of just two active coaches to tally 100 conference wins in the league, joining Kentucky head coach John Calipari.

PEARL WINS HIS 100TH GAME AT AUBURN

» Auburn's win over Kentucky in the Elite Eight was Bruce Pearl's 100th win in his 171st game as Auburn's head coach. Pearl is the first head coach in Auburn history to win 100 games in his first five seasons. This includes a 5-3 mark in the NCAA Tournament as Pearl matches Cliff Ellis (5-3) for the second-most NCAA Tournament wins by a head coach in Auburn history. Pearl and Ellis only trail Sonny Smith, who led the Tigers to a 7-5 record in five straight NCAA Tournament appearances from 1984-88.

LET IT FLY

Auburn led the country with 454 made 3-pointers last season, which was 60 more 3-pointers than any other team. The total is second-most in DI history, only trailing Villanova's 464 triples in 2017-18. For the season, the Tigers scored 42.7 percent of their points from long range. Auburn led the SEC and was third nationally with 11.4 made 3s per game, which set a new SEC record, breaking the old mark of 10.04 triples by Kentucky in 1990, and was second in the league with a 37.7 3-point field-goal percentage, which is tied for fourth in program history. Auburn broke the program record for 3-pointers in a season at Alabama on March 5, topping the old mark of 324 triples from last season. The Tigers' set a new single-season SEC record for 3-pointers against South Carolina in the guarterfinals of the SEC Tournament. Auburn is the only school that has multiple seasons ranked in the top eight in SEC history in terms of 3-point field goals made. The Tigers led the league with 11.5 3-pointers (207-of-525) and was second with a 39.4 percent 3-point field-goal percentage in SEC play. Auburn made 53 3s in four games during its run

AUBURN MEN'S BASKETBALL

to the SEC Tournament title and led the NCAA Tournament field with 58 3-pointers during the tournament.

» The Tigers made double-digit 3-pointers in 26 of 40 games last season, including 16 of 23 games against SEC opponents. Prior to topping 300 3-pointers in each of the last two years, Auburn had not previously done so in program history. The Tigers have made double-digit 3s in 71 of 172 games (41.3 percent) under head coach Bruce Pearl. Prior to Pearl's arrival, the Tigers had just 124 games with at least 10 3s in 855 games since the creation of the 3-point shot in college basketball for the 1986-87 season (14.5 percent).

Most 3-Pointers Made in Auburn History 3FGM 3PG Rank Year 2018-19 454 11.4 1. 9.5 2. 2017-18 324 3. 289 9.0 2016-17 4. 1995-96 287 9.0 2008-09 7.7 5 278 Most 3-Pointers Made in SEC History Rank Team (Year) 3FGM Auburn (2019) 454 1 Arkansas (1995) 2 361 3. Florida (2012) 357 4. Vanderbilt (2017) 346 5. Kentucky (1993) 340 Mississippi State (2010) 329 6 7. Tennessee (2007) 327 Auburn (2018) 8. 324 Most 3-Pointers Made in NCAA History Rank Team (Year) 3FGM Villanova (2018) 1 464 2. Auburn (2019) 454 3. VMI (2007) 442 4. VMI (2009) 438 5. North Florida (2016) 411 Akron (2016) 409 6 7. Duke (2001) 407 399 8. Central Michigan (2017) All-Time Games with 15+ 3-pointers

3s	Opponent	Date
21	Coastal Carolina	Dec. 15, 2016
18	South Alabama	Nov. 6, 2018
18	Temple	Nov. 19, 2004
17	North Carolina	March 29, 2019
17	Arkansas	Feb. 20, 2019
17	Vanderbilt	Feb. 3, 2018
17	Northwestern State	Nov. 27, 2015
16	LSU	Feb. 9, 2019
16	Missouri	Jan. 30, 2019
15	Tennessee	March 17, 2019
15	Saint Peter's	Nov. 28, 2018
15	Alabama	Feb. 4, 2017
15	Arkansas	Feb. 17, 2016
15	Nicholls State	Nov. 24, 2004
15	Arkansas	Jan. 6, 1996
15	West Florida	Dec. 12, 1994

RETURN TO SENDER

» Auburn finished 22nd nationally averaging 4.8 blocked shots per game in 2018-19. The Tigers blocked 190 shots last season, setting a new program record for blocked shots in a season against Kentucky in the Elite Eight, breaking the old mark of 180 blocks in 2017-18. The Tigers have had four of its program's top-11 single-season block totals during Bruce Pearl's five seasons on the Plains, including three of the top four in the last three seasons.

Highes	t Block Tota	ls in Auburn	History
Rank	Year	Blocks	BPG
1.	2018-19	190	4.8
2.	2017-18	180	5.3
3.	2002-03	178	5.2
4.	2016-17	162	5.1
5.	2000-01	155	4.8
6.	2001-02	152	5.4
	1997-98	152	5.1
8.	2011-12	149	4.8
9.	2013-14	134	4.5

2003-04

All-Time Blocks Leaders

134

48

1.	Kyle Davis	2000-04_	360
2.	Mamadou N'diaye	1996-2000	241
З.	Horace Spencer	2015-19	170
4.	Anfernee McLemore	2016-P	160
5.	Korvotney Barber	2005-09	155
6.	Charles Barkley	1981-84 _	145
7.	Chris Morris	1984-88 _	141
8.	Pat Burke	1993-97	133
9.	Asauhn Dixon-Tatum	2012-14	108
10.	Kenny Gabriel	2009-12	105

» McLemore also ranks highly in the country in career active blocks leaders.

Active Career Blocks Leaders

	Active Galeer Blocks Ecdaels				
1.	Josh Nebo	Texas A&M	219		
2.	Mike Watkins	Penn St.	211		
3.	Hayden Koval	Central Ark.	192		
4.	Nathan Knight_	William & Mary	180		
5.	James Dickey	UNCG	179		
6.	Matt Haarms	Purdue	165		
7.	Anfernee McLe	more <u>Auburn</u>	160		
8.	AJ Brodeur	Penn	155		
9.	Trhae Mitchell	_South Alabama	150		
10.	Joshua Patton _	Sacramento St.	148		

RPI IMPROVEMENT

» In the four seasons before 2014-15, the Tigers held an average final RPI of 202. Since that point, Auburn has averaged a final RPI of 80.8. Here are the final RPI/NET rankings in the last eight seasons.

2010-11	253	
2011-12	145	
2012-13	250	
2013-14	160	
2014-15	132	(Under Coach Pearl)
2015-16	160	(Under Coach Pearl)
2016-17	82	(Under Coach Pearl)
2017-18	16	(Under Coach Pearl)
2018-19	14	(Under Coach Pearl)

ROSTER NUGGETS

» Auburn boasts a unique roster heading into the 2019-20 season. The Tigers have seven seniors, zero juniors, five sophomores and eight freshmen.

» Auburn's eight newcomers is tied with Florida for second-most in the SEC behind Georgia's 10. It is the second-most newcomers Bruce Pearl has had at Auburn, trailing only 10 in 2016-17.

» Auburn has 10 players who are 6-foot-6 or taller, which is the most Coach Pearl has had at Auburn and tied for the most he's ever had (10 in 2010-11 at Tennessee). » Auburn is one just two programs to have two sets of father-son combinations on its roster: Head coach Bruce Pearl and assistant coach Steven Pearl, as well as assistant coach Wes Flanigan and freshman Allen Flanigan. Utah's combinations include head coach Larry Krystkowiak and freshman Luc Krystkowiak, as well as director of operations Chris Jones and freshman Rylan Jones.

PRESEASON 2019-20 SEC POLL

» Heading into the 2019-20 season, Auburn was picked to finish fourth in the preseason Southeastern Conference poll. The predicted fourth-place finish is the third-highest projection for the Tigers in the annual poll since 2000. Auburn was chosen to finish third in the 2003-04 and 2018-19 polls.

- 1. Kentucky
- 2. Florida
- 3. LSU
- 4. Auburn
- 5. Tennessee
- 6. Alabama
- 7. Mississippi State
- 8. Ole Miss
- 9. Georgia
- 10. South Carolina
- 11. Arkansas
- 12. Texas A&M
- 13. Missouri
- 14. Vanderbilt

AUBURN MEN'S BASKETBALL TEAM DAY

» Following the Tigers' run to the Final Four, April 24, 2019 was declared "Auburn University Men's Basketball Team Day" in a proclamation by Alabama Governor Kay Ivey.

» Governor lvey: "This team said, 'Why not us?' And for the first time in the history of Auburn men's basketball, this team went to the Final Four. And on the court and off the court, these team members brought dignity and determination to everything they did. They did it with class."

STAT RANKINGS

	Value	SEC	NCAA
Winning Pct.	1.00	1st_	1st
Scoring Offense	86.3	2nd_	28th
Scoring Defense	69.8 _	10th_	201st
Scoring Margin	_+16.5	6th_	66th
Field Goal Pct	_ 50.4	2nd_	35th
Field Goal Pct. Def.	39.3	8th_	117th
3-pt. FG Per Game	10.0	2nd_	34th
3-pt. FG Pct	38.1	3rd_	72nd
3-pt. FG Pct. Def	35.6	13th_	266th
Free Throw Pct	68.4	9th_	189th
Free Throw Made_	67	1st_	26th
Free Throws Att	98 _	1st_	24th
Rebounds	167 _	1st_	47th
Rebound Margin	+9.0	4th	52nd
Off. Rebounds		7th_	174th
Def. Rebounds	31.0 _	3rd_	37th
Assists	64	1st_	41st
Assist/Turnover	1.10	3rd_	129th
Turnover Margin	0.3 _	11th_	205th
Turnovers Forced	14.3	12th_	189th
Blocks	23 _	1st_	16th
Steals	20	9th	240th

INDIVIDUAL Assists Per Game

Assists Per Game			
J'Von McCormick_	6.8	2nd	19th
Defensive Rebound	ds Per Ga	me	
Austin Wiley	6.5	5th	97th
Field Goal Percenta	age		
Isaac Okoro	.641	5th	56th
Samir Doughty	550	7th	161st
Free Throws Attem	pts		
Samir Doughty	25	1st	46th
Free Throws Made			
Samir Doughty	22	1st	19th
Free Throw Percen			
Samir Doughty	880	6th	_123rd
Points Per Game			
Samir Doughty	_ 18.5	8th	_ 113th
Rebounds Per Game			
Austin Wiley	7.3	13th	_244th
Steals Per Game			
Samir Doughty	5.0	3rd	20th
Total 3-Point FG M	ade		
Danjel Purifoy	10	2nd	85th

WINS/LOSSES

Category	Wins	Losses
Scoring Offense	86.3	E03363
Ũ	69.8	_
Scoring Defense		-
Scoring Margin	+16.5	-
Field Goal Pct.	.504	-
Field Goal Pct. Def.	.393	-
3-pt. FG Per Game	10.0	-
3-pt. FG Pct.	.381	-
3-pt. FG Pct. Def.	.356	-
Free Throw Pct.	.684	-
Free Throws Made	16.8	-
Opp. Free Throws Made	13.3	-
Rebounds	41.8	-
Rebound Margin	+9.0	-
Off. Rebounds	10.8	-
Def. Rebounds	31.0	-
Assists	16.0	-
Assist/Turnover	1.1	-
Turnover Margin	-0.2	-
Turnovers Forced	14.3	-
Steals	5.0	_
Blocks	5.8	
DIUCKS	5.0	-

CURRENT STREAKS

Overall	Won 4
vs. Unranked	Won 13
vs. Ranked	
Home	
vs. SEC	Won 3
vs. Non-SEC	
vs. Ranked	
vs. Unranked	
Road	Won 3
vs. SEC	Won 2
vs. Non-SEC	
vs. Ranked	
vs. Unranked	Won 3
Neutral	Won 1
vs. Ranked	Lost 1
vs. Unranked	Won 8

CONSECUTIVE GAMES WITH A 3-POINTER

Samir Doughty	_2
Jamal Johnson	_2
Anfernee McLemore	_2

CONSECUTIVE GAMES WITH 10+ POINTS

Samir Doughty	5
Isaac Okoro	4
Anfernee McLemore	3

AUBURN IN THE RANKINGS

Date	AP	Coaches	NET
Preseason	24	23	-
Nov. 11	22	23	-

AP POLL

Rank	School	Record	Points
1	* Kentucky (64)	2-0	1622
2	Duke	2-0	1538
3	Michigan State	1-1	1451
4	Louisville (1)	2-0	1425
5	Kansas	1-1	1354
6	North Carolina	2-0	1187
7	Maryland	2-0	1166
8	Gonzaga	2-0	1136
9	Virginia	2-0	1134
10	Villanova	1-0	1064
11	Texas Tech	2-0	888
12	Seton Hall	2-0	869
13	Memphis	2-0	828
14	Oregon	2-0	804
15	* Florida	1–1	616
16	Ohio State	2-0	544
17	Utah State	2-0	507
18	Saint Mary's	1-0	438
19	Arizona	2-0	415
20	Washington	1-0	373
21	Xavier	2-0	370
22	Auburn	2-0	247
23	* LSU	1-0	237
24	Baylor	1-1	179
25	Colorado	1-0	151

Others receiving votes: VCU 137, Florida State 112, Texas 95, Marquette 67, *Tennessee 49, Providence 23, Purdue 21, Houston 18, Utah 14, *Missouri 13, *Arkansas 11, *Mississippi State 9, *Georgia 4, Liberty 3, San Diego State 2, Creighton 1, Dayton 1, Vermont 1

* - Auburn opponent

USA TODAY COACHES POLL

Rank	School	18-19 Record	Points
1	Michigan State (3	0) 32-7	792
2	* Kentucky	30-7	734
3	Kansas (1)	26-10	687
4	Duke (1)	32-6	683
5	Louisville	20-14	670
6	* Florida	20-16	619
7	Gonzaga	33-4	544
8	Maryland	23-11	536
9	Virginia	35-3	532
10	Villanova	26-10	531
11	North Carolina	29-7	503
12	Texas Tech	31-7	417
13	Seton Hall	20-14	403
14	Oregon	25-13	344
15	Memphis	22-14	331
16	Ohio State	20-15	280
17	Arizona	17-15	229
18	Baylor	20-14	228
19	Utah State	28-7	218
20	Saint Mary's	22-12	163
21	Xavier	19-16	149
22	Purdue	26-10	123
23	Auburn	30-10	105
24	* LSU	28-7	86
25	* Tennessee	31-6	78

Others receiving votes: VCU 76, Marquette 62, Washington 59, Florida State 47, Michigan 28, Colorado 28, Houston 17, Creighton 13, *Davidson 11, USC 9, Providence 8, *Mississippi State 7, *Wisconsin 6, UCLA 6, Texas 6, Syracuse 6, Georgetown 6, Liberty 5, Dayton 5, Harvard 4, Oklahoma 3, Illinois 2, *NC State 1.

AUBURN'S RECORD

Overall	4-0
Home	2-0
Away	
Neutral	1-0
Conference	0-0
Home	0-0
Away Non-Conference	4-0
Home	2-0
Away	1-0
Neutral	
Overtime	0-0
Ranked opponents	
Unranked opponents	4-0 2-0
Wearing white uniforms Wearing navy uniforms	
Wearing orange uniforms	2 0
Leading at half	
Trailing at half	0-0
lied at half	0-0
Leading with 5:00 remaining in second half	
Trailing with 5:00 remaining in second half	
Tied with 5:00 remaining in second half	
Has more rebounds than opponent	
Has fewer rebounds than opponentSame rebounds as opponent	
Commits more turnovers than opponent	
Causes more turnovers than opponent	
Same turnovers as opponent	0-0
Has more FT attempts than opponent	4-0
Has fewer FT attempts than opponent	0-0
Same FT attempts as opponent	0-0
Shoots 40% or better from field	
Shoots less than 40% from field	0-0 2-0
Opponent shoots 40% or better from field Opponent shoots less than 40% from field	
Shoots better than opponent	4-0
Opponent shoots better	
Same FG percentage	0-0
Bench outscores opponent's bench	3-0
Opponent's bench outscores Auburn bench	
Same points off the bench	
Auburn scores 100 or more	
Auburn scores between 90-99 Auburn scores between 80-89	0-0 1-0
Auburn scores between 70-79	2-0
Auburn scores between 60-69	0-0
Auburn scores less than 60	
Opponent scores 100 or more	0-0
Opponent scores between 90-99	0-0
Opponent scores between 80-89	0-0
Opponent scores between 70-79	2-0
Opponent scores between 60-69	
Opponent scores less than 60 On Sunday	0-0 0-0
On Monday	
On Tuesday	2-0
On Wednesday	0-0
On Thursday	0-0
On Friday	2-0
On Saturday	0-0
In November	4-0
In December	0-0
In January	0-0
In February In March	
In April	0-0
Five-plus players score in double-figures	
Four players score in double figures	3-0
Three players score in double figures	0-0
Two players score in double figures	
One player scores in double figures	0-0 0-0

MISCELLANEOUS STATISTICS

Largest margin of victory	46, vs. CSUN (11/15/19)
Smallest margin of victory	1, at South Alabama (11/12/19)
Largest margin of defeat	
Smallest margin of defeat	
Biggest rebound margin	+19, vs. CSUN (11/15/19)
Biggest rebound deficit	2, at South Alabama (11/12/19)
Average margin of victory/defeat	+16.5/-0.0
Largest halftime lead	28, vs. CSUN (11/15/19)
Largest halftime lead blown	
Largest halftime deficit	
Largest halftime deficit overcome to	o win
Largest overall lead	50, vs. CSUN (2H) (11/15/19)
Largest overall lead blown	
Largest overall deficit	6, vs. Georgia Southern (1H) (11/5/19)
Largest deficit overcome to win	6, vs. Georgia Southern (1H) (11/5/19)

TEAM EXTREMES

Most points scored	116, vs. CSUN (11/15/19)
Fewest points scored	70, at South Alabama (11/12/19)
Most rebounds	
	36, at South Alabama (11/12/19)
Most assists	27, vs. CSUN (11/15/19)
	11, vs. Davidson (11/8/19)
Most turnovers	21, vs. Georgia Southern (11/5/19)
	11 (2x), last vs. CSUN (11/15/19)
Most steals	8, vs. CSUN (11/15/19)
Fewest steals	3 (2x), last at South Alabama (11/12/19)
	11, vs. CSUN (11/15/19)
Fewest blocks	2, vs. Georgia Southern (11/5/19)
	.568 (42-74), vs. CSUN (11/15/19)
Worst shooting percentage	444 (24-54), at South Alabama (11/12/19)
	.486 (17-35), vs. CSUN (11/15/19)
Worst 3-pt. percentage	.250 (6-24), vs. Davidson (11/8/19)
	.938 (15-16), vs. CSUN (11/15/19)
Worst FT percentage	.545 (12-22), at South Alabama (11/12/19)
Most points (1st half)	66, vs. CSUN (11/15/19)
	37, vs. Davidson (11/8/19)
	50, vs. CSUN (11/15/19)
	32, at South Alabama (11/12/19)
Most points (OT)	
Fewest points (OT)	-

STARTING LINEUPS

Record when starting lineup is:

Doughty, McCormick, Okoro,	, Purifoy, Wiley	4-0
----------------------------	------------------	-----

Record when starts (Career):

Samir Doughty	4-0 (23-8)
J'Von McCormick	4-0 (4-0)
Isaac Okoro	4-0 (4-0)
Danjel Purifoy	4-0 (17-12)
Austin Wiley	4-0 (18-12)
Anfernee McLemore	0-0 (25-9)

AUBURN INDIVIDUAL GAME HIGHS

Points	33, Samir Doughty vs. CSUN (11/15/19)
	20, Samir Doughty vs. Georgia Southern (11/5/19)
Field Goals Made_	10, Samir Doughty vs. CSUN (11/15/19)
	8, Isaac Okoro vs. CSUN (11/15/19)
Field Goal Att.	15, Samir Doughty vs. CSUN (11/15/19)
	12, J'Von McCormick vs. Davidson (11/8/19)
	12, Isaac Okoro at South Alabama (11/12/19)
	12, Isaac Okoro vs. CSUN (11/15/19)
FG Pct.	
	6, Samir Doughty vs. CSUN (11/15/19)
_	4, Jamal Johnson at South Alabama (11/12/19)
	4, Danjel Purifoy vs. CSUN (11/15/19)
3-Point FG Att.	8, Danjel Purifoy vs. Davidson (11/8/19)
	8, Samir Doughty vs. CSUN (11/15/19)
3-Pt FG Pct.	.800 (4-5), Jamal Johnson at South Alabama (11/12/19)
	7, Samir Doughty vs. Georgia Southern (11/5/19)
-	7, Samir Doughty vs. CSUN (11/15/19)
Free Throw Att.	9, Samir Doughty vs. Georgia Southern (11/5/19)
	1.000 (7-7), Samir Doughty vs. CSUN (11/15/19)
	10, Austin Wiley vs. Davidson (11/8/19)
	10, Samir Doughty at South Alabama (11/12/19)
	16, J'Von McCormick vs. CSUN (11/15/19)
	6, Isaac Okoro at South Alabama (11/12/19)
Steals	4, Samir Doughty vs. Georgia Southern (11/5/19)
Blocked Shots	
	5, J'Von McCormick vs. Georgia Southern (11/5/19)
	5, Austin Wiley vs. Georgia Southern (11/5/19)
Fouls	5, Austin Wiley at South Alabama (11/12/19)
	36, Isaac Okoro at South Alabama (11/12/19)
· ·····	34, Samir Doughty vs. Davidson (11/8/19)
	** , *** ***

OPPONENT INDIVIDUAL GAME HIGHS

Points	23, Andre Fox at South Alabama (11/12/19)
	23, Terrell Gomez vs. CSUN (11/15/19)
Field Goals Made	9, Andre Fox at South Alabama (11/12/19)
Field Goal Att.	23, Terrell Gomez vs. CSUN (11/15/19)
	David-Lee Jones Jr. vs. Georgia Southern (11/5/19)
3-Point FG Made	5, Luke Frampton vs. Davidson (11/8/19)
	5, Terrell Gomez vs. CSUN (11/15/19)
	11, Terrell Gomez vs. CSUN (11/15/19)
3-Pt FG Pct	.625 (5-8), Luke Frampton vs. Davidson (11/8/19)
	7, Carter Collins vs. Davidson (11/8/19)
Free Throw Att	8, Carter Collins vs. Davidson (11/8/19)
、 ,	, Elijah McCadden vs. Georgia Southern (11/5/19)
Rebounds	10, Andre Fox at South Alabama (11/12/19)
Assists	7, Darius Brown II vs. CSUN (11/15/19)
Steals	4, Carter Collins vs. Davidson (11/8/19)
Blocked Shots	1 (8x), last Michael Ou vs. CSUN (11/15/19)
Turnovers	
Fouls	4 (10x) last Josh Ajayi at South Alabama (11/12/19)
Minutes	39, Andre Fox at South Alabama (11/12/19)

THE LAST TIME - TEAM

Defeated a ranked team at home	vs. #5 Tennessee (3/9/19)
Defeated a ranked team on the road	at #23 Tennessee (1/2/18)
Defeated a ranked team at a neutral site	vs. #7 Kentucky (3/31/19)
Defeated a top-10 team at home	vs. #5 Tennessee (3/9/19)
Defeated a top-10 team at home Defeated a top-10 team on the road Defeated a top-10 team at a neutral site _	at #8 Arkansas (1/23/93)
Defeated a top-10 team at a neutral site_	vs. #7 Kentucky (3/31/19)
Won in overtimevs. Kentu	cky (NCAAT), 77-71 (OT) (3/31/19)
Lost in overtimevs. Mis	souri (SECT), 86-83 (OT) (3/8/17)
Won in double overtime	vs. Xavier, 89-88 (2OT) (12/20/14)
Lost in double overtimea Played back-to-back overtime games_vs.	at Arkansas, 88-80 (20T) (1/16/13)
Played back-to-back overtime games_vs.	Ole Miss, W 69-68 (20T) (1/14/12)
	at LSU, L 65-58 (OT) (1/17/12)
Played at least three overtimes	vs. Georgia (SECT) (4OT) (3/1/79)
Shot 70% for a half74.1% (20-27)	vs. Arkansas-Pine Bluff (12/30/13)
Shot 70% for a half (SEC) 72	7% (16-22) at Ole Miss $(2/22/03)$
Shot 60% for a game 61.8	3% (42-68) vs. Winthrop (11/24/17)
Shot 60% for a game61.6 Shot 60% for a game (SEC)6 Shot less than 30% for game25 Shot 100% form the FT line100% (6-	51.1% (33-54) at Arkansas (2/17/16)
Shot less than 30% for game 25	5.8% (17-66) vs. Clemson (3/18/18)
Shot 100% from the FT line	6) vs. Long Beach State (12/23/11)
Shot 60% from 3-point line 65	.4% (1/-26) vs. Vanderbilt (2/3/18)
Shot less than 30% in half26.9% (7-26) at Kentucky (2nd) (2/23/19)
Shot less than 20% in half 18.2%	(6-33) vs. Clemson (1st) (3/18/18)
Shot less than 10% in a half	8.3% (2-24) vs. LSU (1st) (1/8/11)
Attempted 50 free throws	52 vs. Vanderbilt (2/6/54)
Attempted 40 free throws	42 vs Alabama (1/21/17)
Attempted 40 free throws Attempted 30 free throws in half	30 vs Georgia (2nd) (2/24/16)
Made 30 free throws	31 at Arkansas (2/27/18)
Made 30 free throws Made 30 free throws (SEC)	31 at Arkansas (2/27/18)
Made at least 10 3-point field goals	17 vs. CSUN (11/15/19)
Made at least 10 3-point field goals Failed to make 3-point field goal	vs Kentucky (0-15) (1/19/13)
Had at least 50 rebounds	52 vs CSUN (11/15/19)
Had less than 20 rebounds	17 vs. Florida (3/16/19)
Had less than 20 rebounds Had 25 assists	27 vs. CSUN (11/15/19)
Had 25 assists Had at least 15 steals	20 vs. North Florida (12/29/18)
Had at least 10 blocks	11 vs CSUN (11/15/19)
Had at least 10 blocks Had at least 15 blocks Had at least 25 lead changes	17 vs. Nicholls State (11/25/11)
Had at least 25 lead changes	// vs. Menons State (1/25/11) 27 at Arkansas (1/16/13)
Scored 50 points in a half 66 (1st)	27 and 50 (2nd) vs. CSUN (11/15/19)
Scored 50 points in a half (SEC)	
Scored 60 points in a half	50 at Georgia (13t) (2/2/717)
Scored 60 points in a half Scored 60 points in a half (SEC) Scored 70 points in a half 72 vs. N	
Scored 70 points in a half 72 vs. N	04 at lefinessee (2/13/00)
Scored 100 points in a han72 vs. N	116 vc CSUN (11/15/10)
Scored 100 points Scored 100 points (SEC)	10 vs. C3014 (11/13/17)
Scored under 20 points in 1st half	10 vs. Clomson (3/18/18)
Scored under 20 points in 1st flain	17 vs. Clernson (5/10/10)
Scored under 20 points in 2nd half	14 vs. 1015d (11/24/14) 6 vs. 1 Cl I /1ct) /1/2 /11)
Scored under 10 points in a half Scored 35 or under points in a game	0 vs. LSO (ISU) (I/ 0/ II) 35 vs. Tules (11/24/14)
Scored updor 50 points in a game	35 vs. tuisa (11/24/14)
Scored under 50 points in game Scored under 50 points in game (SEC)	
Scored under 50 points in game (SEC)	45 at lennessee (2/3/10)

Î

THE LAST TIME - INDIVIDUAL

Conversional at least 20 mainte	Samir Doughty (33) vs. CSUN (11/15/19)
Scored at least 30 points	
Scored at least 40 points	Wesley Felson (44) vs. OAD (12/10/73)
Had two players with at least 20 points	Bryce Brown (34) and Jared Harper (20) vs. Dayton (12/8/18) KT Harrell (24), Tahj Shamsid-Deen (21) & Cinmeon Bowers (20) vs. Louisiana (11/21/14)
Had three players with 25 points	Ki Harrell (24), Talij Sharsid-Deerl (21) & Chimeroli Bowers (20) vs. Euclisiana (11/27/14)
Had two players with 25 points (SEC)	Bryce Brown (26) and Jared Harper (25) vs. Xavier (OT) (11/19/18) Chris Denson (30) & KT Harrell (26) vs. Mississippi State (2/14/14)
Flad two players with 25 points (SEC)	Chins Derison (30) & KT milell (20) vs. Mississippi state (2/14/14)
Scored 20 points in a nan	Samir Doughty (22, 1st) vs. CSUN (11/15/19)
Scored 20 points in 1st half	Bryce Brown (20) at Texas A&M (1/16/19)
Scored 20 points in 2nd half Scored 25 points in a half	
A player had back to hack 25 point SEC games	Bryce Brown (25, 2nd) vs. Kentucky (1/19/19) Kareem Canty (26) vs. Kentucky (1/16/16); (25) vs. Alabama (1/19/16)
A player had three straight 25-point SEC games _	Chris Denson (29) at LSU (2/8/14);
A player had three straight 25-point SEC games _	Chirs Denson (27) at LSO (2/8/14), (26) vs. Kentucky (2/12/14); (30) vs. Mississippi State (2/15/14)
A player had four straight 2E paint SEC games	(26) vs. Kentucky (2/12/14); (30) vs. Mississippi State (2/15/14) Chris Denson (25) at South Carolina (2/5/14); (29) at LSU (2/8/14);
A player had five straight 2E point SEC games	(26) vs. Kentucky (2/12/14); (30) vs. Mississippi State (2/15/14) Keenan Carpenter (44) vs. LSU (1/8/89); (28) vs. Mississippi State (2/11/89);
A player had live straight 25-point 5LC games	
Zana mlavana ana na dia alaw hila fi avuna	(33) at FIORIda (2/13/09), (32) at Ole MISS (2/10/09), (29) vs. Kelltucky (2/20/09)
Zero players scored in double figures	at Vanderbilt (1/7/12) Bryce Brown (18) at Tennessee (2/9/16)
Only one player scored in double figures	blyce blown (16) at termessee (27/10)
Five players scored in double figures	
Five players scored in double figures (SEC)	Devan Cambridge (10), Anternee McLemore (10) and Austin Wiley (10) vs. Csoto (11/15/17)
Five players scored in double rightes (SEC)	
All five starters seared in devible figures	Anfernee McLemore (15), Samir Doughty (11), Malik Dunbar (11) vs. Georgia (1/12/19)
All five starters scored in double figures	
Six players scared in double figures	
Six players scored in double rightes	Deven Cambridge (10) Apforma Malamore (10) and Austin Wilder (10), Danger Fullioy (10),
Six players scored in double figures (SEC)	Addth Whey (17), Saled Halper (12), Bryce Brown (11) vs. Humay State (12/22/18) Samir Doughty (33), Isaac Okoro (17), Danjel Purifoy (16), Devan Cambridge (10), Anfernee McLemore (10) and Austin Wiley (10) vs. CSUN (11/15/19) Desean Murray (16), Mustapha Heron (15), Bryce Brown (13),
Six players scored in double lightes (SEC)	Desean Multay (10), Mustapha Heron (13), Divide Brown (13), Anfernee McLemore (13), Jared Harper (12), Horace Spencer (12) vs. Ole Miss (1/9/18)
Had at least 15 rebounds	Allet meet PicLemole (13), Jaled Halper (12), notace Sperice (12) vs. Cellerois (11/4/19)
Had at least 15 rebounds (SEC)	Horace Spencer (17) vs. Mississippi College (11/14/18) Cinmeon Bowers (17) vs. Ole Miss (2/20/16)
Had at least 10 rebounds (SEC)	Childeon bowers (7) vs. Ole thiss (2/20/16) Kelvin Ardister (20) vs. Tennessee (1/4/89)
Had at least 25 rebounds	
Had at least 25 rebounds	Kalvin Ardistor (22) at Ole Miss (1/0/56)
Had two players with at least 10 rehounds	Kelvin Ardister (22 pts, 20 reb) vs. Tennessee (1/4/89) Anfernee McLemore (11) and Desean Murray (11) vs. Kentucky (2/14/18) Korvotney Barber (13), Quantez Robertson (10) and Lucas Hargrove (10) at Virginia (12/20/08)
Had at least three players with 10 rebounds	
Had a double-double	Norverney Barber (15), Quantez Robertson (16) and Lucas hargrove (16) at Virginia (12/26) 667 Samir Doughty (10 pts, 10 reb) at South Alabama (11/12/19)
	Sami Doughty (10 pts, 10 reb) at South Alabama (11/12/17) Chuma Okeke (12 pts, 14 reb) at LSU (2/9/19); (23 pts, 11 reb) vs. Ole Miss (2/13/19)
Had two straight double-doubles Had three straight double-doubles	Cinmeon Bowers (12 pts, 14 reb) vs. Ole Pliss (2/13/14) Cinmeon Bowers (12 pts, 15 reb) vs. Vanderbilt (2/13/16);
	Ciningen Bowers (12 pts, 13 reb) vs. validerbilt (2/13/10), (14 pts, 10 reb) at Arkansas (2/17/16); (11 pts, 18 reb) vs. Ole Miss (2/20/16)
Had four straight double-doubles	(14 pts, 10 reb) at Arkansas (2/17/10), (11 pts, 10 reb) vs. Ole Hiss (2/20/10) Cinmeon Bowers (19 pts, 19 reb) vs. Middle Tennessee (12/12/15); (13 pts, 12 reb) vs. Mercer (12/15/15);
Had five straight double-doubles	(12 pts, 11 reb) at Xavier (12/19/15); (12 pts, 12 reb) vs. New Mexico (12/22/15) Jeff Moore (26 pts, 11 reb) vs. Ole Miss (3/2/88); (20 pts, 11 reb) at LSU (3/5/88);
	, 11 reb) vs. Georgia (3/11/88); (13 pts, 13 reb) vs. Bradley (3/17/88); (22 pts, 11 reb) vs. Oklahoma (3/19/88)
	$_{\rm meb}$ vs. Georgia (5/17/06), (15 pts, 15 rec) vs. bradley (5/17/06), (22 pts, meb) vs. Grantonia (5/17/06) $_{\rm meb}$ Jared Harper (12 pts, 10 ast) and Austin Wiley (17 pts, 10 reb) vs. Murray State (12/22/18)
Had a double-double with points and assists	Jared Harper (12 pts, 10 ast) and Adstin Wiley (17 pts, 10 red) vs. Hurray State (12/22/18) Jared Harper (12 pts, 10 ast) vs. Murry State (12/22/18)
Had a triple-double Had 10 assists	
Had 15 assists	
Had 15 assists Had two players with at least five blocks	
Had two players with at least live blocks	Kenny Gabriel (10) vs. Nicholis State (1/25/11) Kenny Gabriel (10) vs. Bethune-Cookman (1/2/12)
Had 10 blocks	Kenny Gabriel (10) vs. Bethune-Cookman (1/2/12) Chuma Okeke (5) vs. North Florida (12/29/18)
Had five steals	Chuma Okeke (5) vs. North Fiorida (12/29/16) Antoine Mason (5) at LSU (2/6/15)
Mado 25 straight frog throws	Antoine Mason (5) at LSU (2/6/15) Danjel Purifoy (27) (11/23/16-12/18/16)
Hit buzzer bestersbet to wis a seme	
Played more than 40 minutes	T.J. Dunans vs. Mercer (3-pt FG, 76-74) (12/18/16) Jared Harper (41) at UAB (OT) (12/15/18)
Flayed HIDLE (Hall 40 HIMULES	Jaieu Haiper (41) at OAB (OT) (12/15/16)

AUBURN MEN'S BASKETBALL

Ī.

TEAM GAME-BY-GAME

Opponent #24 Auburn	PTS 83	FG-A 29-58	Pct. .500	3FG-A 7-22	Pct. .318	FT-A 18-25	Pct. .720	O-D-TOT 11-30-41	PF 21	A 13	TO 21	BLK 2	STL 6
vs. Georgia Southern	74	27-57	.474	5-18	.278	15-21	.714	5-22-27	21	8	18	2	10
#24 Auburn	76	24-50	.480	6-24	.250	22-35	.629	10-28-38	21	11	15	5	3
vs. Davidson	66	18-55	.327	10-28	.357	20-23	.870	11-22-33	27	11	16	Õ	8
#22 Auburn	70	24-54	.444	10-24	.417	12-22	.545	11-25-36	16	13	11	5	3
at South Alabama	69	26-59	.441	6-15	.400	11-17	.647	12-26-38	21	11	9	3	8
#22 Auburn	116	42-74	.568	17-35	.486	15-16	.938	11-41-52	15	27	11	11	8
vs. CSUN	70	26-76	.342	11-29	.379	7-10	.700	11-22-33	14	16	14	3	7
Auburn	/0	20 / 0	.0 12		.077	, 10	./00	11 22 00		10			,
vs. Colgate													
Auburn													
vs. New Mexico													
Auburn													
vs. Richmond/Wisconsin													
Auburn													
vs. Furman													
Auburn													
<u>vs. Saint Louis</u> Auburn													
<u>vs. NC State</u> Auburn													
vs. Lehigh													
Auburn													
vs. Lipscomb													
Auburn													
at Mississippi State													
Auburn													
vs. Vanderbilt													
Auburn													
vs. Georgia													
Auburn													
at Alabama													
Auburn													
at Florida													
Auburn													
vs. South Carolina													
Auburn													
vs. Iowa State													
Auburn													
at Ole Miss													
Auburn													
vs. Kentucky													
Auburn													
at Arkansas													
Auburn													
vs. LSU													
Auburn													
vs. Alabama													
Auburn													
at Missouri													
Auburn													
at Georgia													
Auburn													
vs. Tennessee													
Auburn													
vs. Ole Miss													
Auburn													
at Kentucky													
Auburn													
vs. Texas A&M													
Auburn													
at Tennessee													

Î

TEAM GAME-BY-GAME (SPECIALTY STATS)

us_ Georgia Southern 15 42 21 4 19 4 943 000 177 V32 Aukurn 12 12 16 7 8 0 0.000 3843 0.000 117 Vs_2Aukurn 32 12 12 16 7 8 0 0.000 3843 117 Vs2Aukurn 32 28 15 8 16 1 2523 110 30 308 Vs2Aukurn 34 28 2 8 7 2 0.00 392 0.39 Auburn vs. New Mexico 392 0.39 Auburn vs. New Mexico <th>Opponent #24 Auburn</th> <th>BENCH 16</th> <th>PAINT 44</th> <th>P.O.T. 22</th> <th>2ND CH PTS 15</th> <th>FTBRK 9</th> <th>DUNKS 5</th> <th>TIME LEADING 25:24</th> <th>TIME TRAILING 9:43</th> <th>TIME TIED 4:31</th>	Opponent #24 Auburn	BENCH 16	PAINT 44	P.O.T. 22	2ND CH PTS 15	FTBRK 9	DUNKS 5	TIME LEADING 25:24	TIME TRAILING 9:43	TIME TIED 4:31
#24 Aubum 19 30 13 5 4 3 38.43 0.00 117 #22 Aubum 32 28 15 8 16 1 25.23 13.00 30.843 117 #22 Aubum 32 28 15 8 16 1 25.23 13.00 30.843 117 #22 Aubum 38 50 23 16 35 10 39.21 0.00 0.39 Aubum s: Colgate										
vs. Davidson 21 12 16 7 8 0 0.00 38.43 11.70 34 22 Auburn 32 28 15 8 16 1 25.23 3.08 45 20.th/1 Albama 9 36 11 11 18 4 11.30 25.23 3.08 45 20.th/1 Albama 9 36 12 6 35 10 39.21 0.00 39.21 0.39 vs. Collate Auburn vs. Collate Auburn vs. Collate Auburn vs. Collate Auburn vs. Similaria VS. Collate										
#22 Abum 32 28 15 8 16 1 25.23 1.30 30.8 # South Alabam 9 36 11 11 18 4 11.30 25.23 30.8 # 22 Abum 38 50 23 16 35 10 39.21 0.00 0.39 Aubum ys. Colgate 7 2 0.00 39.21 0.39 Aubum ys. Colgate ys. Colgate										
at South Alabama 9 36 11 11 18 4 1130 25.23 30.00 0.39 vs. Cotyon 34 28 2 8 7 2 0.00 39.21 0.39 vs. Cotyon 34 28 2 8 7 2 0.00 39.21 0.39 vs. Cotyon 34 28 2 8 7 2 0.00 39.21 0.39 vs. Cotyon 34 28 2 8 7 2 0.00 39.21 0.39 vs. Cotyon 34 28 2 8 7 2 0.00 39.21 0.39 vs. Cotyon 34 <t< td=""><td>#22 Auburn</td><td></td><td></td><td></td><td>8</td><td></td><td></td><td></td><td></td><td></td></t<>	#22 Auburn				8					
#22 Auburn 36 50 23 10 35 10 39.21 0.00 0.39 Auburn vs. Colgate 0.00 39.21 0.39 Auburn vs. New Mexico 0.00 39.21 0.39 Auburn vs. New Mexico 0.00 39.21 0.39 Auburn vs. New Mexico 0.00 39.21 0.39 Auburn vs. Sethigh 0.00 0.00 39.21 0.39 Auburn vs. Saint Louis 0.00 0.00 39.21 0.39 Auburn vs. No Saite 0.00 0.00 39.21 0.39 30.30 Auburn vs. Lossing 0.00 0.00 0.00 30.20 30.20 30.20 30.20 30.20 30.20 30.20 30.20 30.20 30.20 30.20 30.20 30.20 30.20 30.20							4			
yz. CSUN 34 28 2 8 7 2 0.00 3921 0.392 vz. New Maxico									0:00	
Auburn vs. Colgate Auburn vs. New Moxico Auburn vs. Richmond/Wieconsin Auburn vs. Bruman Auburn vs. Saint Louis Auburn vs. Saint Louis Auburn vs. Saint Louis Auburn vs. Saint Louis Auburn vs. NC State Auburn vs. Lipiscomb Auburn vs. Georgia Auburn vs. Suth Carolina Auburn										
vs. Coigate Auburn vs. New Mexico Auburn vs. Rehmond/Wisconsin Auburn vs. Exhman Auburn vs. Sain Louis Auburn vs. Sain Louis Auburn vs. Sain Louis Auburn vs. Coiste Auburn vs. Lois Coite Auburn vs. Coite Coite		0.					_	0100	0,121	0107
Aubum Vi.New Mexico Aubum Vi.New Mexico Aubum Vi.Rehmon/Wisconsin Aubum Aubum Vi.S. Entman Aubum Aubum Vi.S. Saint Louis Aubum Aubum Vi.Nes Saint Aubum Vi.Nes Saint Aubum Vi.Nes Saint Aubum Vi.Leingh Aubum Aubum Vi.Leingh Aubum Vi.Leing										
vs. New Mexico Auburn vs. Richmond/Wisconsin Auburn vs. Furman Auburn vs. Surman Auburn vs. Saint Louis Auburn vs. Saint Louis Auburn vs. Leshigh Auburn vs. Lespontb Auburn vs. Sissippi State Auburn vs. Georgia Auburn vs. South Carolina Auburn vs. South Carolina Auburn vs. Low State Auburn vs. Low State Auburn vs. Low State Auburn vs. Low State Auburn vs. Kentucky Auburn vs. Kentucky Auburn										
Auburn vs. Richmond/Wisconsin Auburn vs. Furman Auburn ys. Saint Louis Auburn vs. NC State Auburn vs. Intoxin Auburn vs. Lotsite Auburn vs. Leipsonth Auburn at Missispip State Auburn vs. Lapsconth Auburn vs. Vanderbilt Auburn vs. Georgia Auburn vs. Georgia Auburn vs. State State Auburn vs. State State Auburn vs. State										
vs. Richmond/Wisconsin Auburn vs. Furnan Auburn vs. Saint Louis Auburn vs. McState Auburn vs. Lorispinb Auburn vs. Lorispinb Auburn vs. Sissippi State Auburn vs. Georgia Auburn vs. Suth Carolina Auburn vs. Suth Carolina Auburn vs. Lown State Auburn vs. Kentucky Auburn <td></td>										
Aubum y.Furman Aubum y.Saint Louis Aubum y.S.C.State Aubum ys.InC.State Aubum ys.Lehigh Aubum ys.Lestomb Aubum ys.Lepscomb Aubum at.Mississipi State Aubum ys.Vanderbilt Aubum ys.Vanderbilt Aubum ys.Gergia Aubum at Alabama Aubum ys.South Carolina Aubum ys.Jowa State Aubum at Ole Miss Aubum ys.Bub Aubum ys.Aubum ys.Bub Aubum Aubum Aubum Aubum Aubum Aubum Aubum Aubum S.SU Aubum Aubum		n								
vs. Furman Auburn vs. NC State Auburn ss. INC State Auburn s. Lehigh Auburn s. Lipscomb Auburn s. Lipscomb Auburn s. Lipscomb Auburn vs. Lorgen Auburn vs. Unarchit Auburn vs. Scorgia Auburn vs. Georgia Auburn vs. South Carolina Auburn vs. Isouth Carolina Auburn vs. Bentase Auburn vs. Be										
Aubum ys.Sint Louis Aubum ys.Nc State Aubum ys.Lesigh Aubum ys.Lesigsippi State Aubum ys.Usissippi State Aubum ys.Usissippi State Aubum ys.Vanderbilt Aubum ys.Georgia Aubum ys.Georgia Aubum ys.Georgia Aubum ys.South Carolina Aubum ys.Iowa State Aubum ys.Iowa State Aubum ys.Kentucky Aubum ys.Kentucky Aubum ys.Loba State Aubum st.South Carolina Aubum st.South Carolina										
vs.Sait Louis Avburn vs.No State Auburn s.Lehigh Auburn s.Lepsomb Auburn at Mississipi State Auburn vs.Vanderbit Auburn vs.Georgia Auburn dat Alabama Auburn vs.Sout Carolina Auburn vs.Sout State										
Aubum xs NC State Aubum vs. Lostate Aubum vs. Lipscomb Aubum vs. Lipscomb Aubum at Missispip State Aubum vs. Vanderbilt Aubum vs. Vanderbilt Aubum at Alabama Aubum at Florida Aubum at Florida Aubum at Corolina Aubum at Ole Miss Aubum at Ole Miss Aubum at Alabama Aubum st. Entracky Aubum at Ole Miss Aubum at Alabama Aubum st. South Carolina Aubum at Ole Miss Aubum st. Iow State Aubum st. South Carolina Aubum st. South Carolina Aubum <td></td>										
vs. State Auburn xs. Lehigh Auburn xs. Lipscomb Auburn atMissispipIState Auburn xs. Vandrehit Auburn xs. Georgia Auburn xs. Georgia Auburn st. Georgia Auburn st. Georgia Auburn st. Georgia Auburn st. Georgia Auburn at Alabama Auburn st. Georgia Auburn st. Georgia Auburn st. Georgia Auburn vs. State Auburn st. Georgia Auburn st. Rentcky Auburn st. Rentcky Auburn st. Alabama Auburn st. Alabama Auburn st. Alabama Auburn st. Alabama										
Aubum vs.Lehigh Aubum vs.Lipscomb Aubum at Mississippi State Aubum vs.Nanderbilt Aubum Aubum at Altabama Aubum Aubum at Alabama Aubum Aubum at Alabama Aubum stafabama Aubum at Plorida Aubum stafabama Aubum stafabama Aubum stafabama Aubum stafabama Aubum stafabama Aubum stesouth Carolina Aubum stosouth Carolina										
vs.Leipigh Auburn xi.Lipscomb Auburn atMssissipiState Auburn xy.Vanderbilt Auburn xy.Georgia Auburn xy.Georgia Auburn atAlabama Auburn atAlabama Auburn atAlabama Auburn atAlabama Auburn atAlabama Auburn atAlabama Auburn xy.Sonth Carolina Auburn xy.Extrucky Auburn xy.Extrucky Auburn xy.Lipscomth Auburn xy.Lipscomth Auburn xy.Lipscomth Auburn										
Auburn vs. Lipscomb Auburn at Missispipi State Auburn vs. Vanderbilt Auburn vs. Georgia Auburn Auburn vs. Sourth Carolina Auburn vs. Sourth Carolina Auburn vs. Iowa State Auburn vs. Sourth Carolina Auburn vs. Iowa State Auburn vs. Iowa State Auburn vs. Retrucky Auburn vs. Iowa State Auburn vs. Iowa State Auburn vs. Retrucky Auburn vs. Iowa State Auburn vs. Iou Auburn										
vs. Ispoomb Auburn at Mississipi State Auburn vs. Vanderbilt Auburn vs. Georgia Auburn at Alabama Auburn at Alabama Auburn at Alabama Auburn at Alabama Auburn st. South Carolina Auburn vs. South Carolina Auburn vs. Isouth Auburn vs. Isouth Auburn vs. Alabama Auburn vs. Alabama										
Auburn at Mississippi State Auburn vs. Vanderbilt Auburn vs. Georgia Auburn at Alabama Auburn at Alabama Auburn at Alabama Auburn at Alabama Auburn s. South Carolina Auburn vs. Isou Auburn at Missouri <td></td>										
at Mississippi State Aubum vs. Vanderbilt Aubum vs. Georgia Aubum vs. Georgia Aubum at Alabama Aubum at Florida Aubum vs. South Carolina Aubum vs. South Carolina Aubum vs. South Carolina Aubum vs. Iowa State Aubum vs. Iowa State Aubum vs. Kentucky Aubum st. Kentucky Aubum st. Kentucky Aubum vs. Sulabama Aubum st. Sulabam st. Sulabama Aubum st. Sulabam st. Sulabam st. Sulabam st. Sulabam st.										
Aubum vs. Vanderbilt Aubum vs. Georgia Aubum at Alabama Aubum at Florida Aubum vs. South Carolina Aubum vs. South Carolina Aubum vs. South Carolina Aubum vs. Twa State Aubum at Ole Miss Aubum vs. Kentucky Aubum at Arkanasa Auburn vs. Kentucky Auburn vs. Kantucky Auburn Auburn Auburn st. Arkanasa Auburn vs. Kantucky Auburn st. St. SU Auburn st. Alabama Auburn st. Stanas Auburn st. Stanas Auburn st. Georgia Auburn st. Tennessee Auburn <td></td>										
vs. Vanderbilt Auburn vs. Georgia Auburn at Alabama Auburn at Florida Auburn vs. South Carolina Auburn vs. Iowa State Auburn vs. Towa State Aubur										
Auburn vs. Georgia Auburn at Alabama Auburn at Florida Auburn vs. South Carolina Auburn vs. South Carolina Auburn vs. South Carolina Auburn vs. South Carolina Auburn vs. Iowa State Auburn store Auburn vs. Iowa State Auburn st. State Auburn st. State Auburn vs. Kentucky Auburn st. State Auburn vs. LSU Auburn vs. Alabama Auburn at Missouri Auburn at Ceorgia Auburn vs. Tensee Auburn vs. Tensee Auburn vs. Tensee Auburn vs. Texas A&M										
vs. Georgia Auburn at Alabama Auburn at Florida Auburn vs. South Carolina Auburn vs. Iowa State Auburn Auburn vs. Iowa State Auburn Auburn vs. Iowa State Auburn Auburn st Ole Miss Auburn vs. Kentucky Auburn vs. Isola State Auburn vs. Iota State Auburn st Georgia Auburn vs. Tomasee Auburn vs. Iote Miss </td <td></td>										
Auburn at Alabama Auburn at Florida Auburn vs. South Carolina Auburn at Ole Miss Auburn vs. Kentucky Auburn vs. Kentucky Auburn vs. Kentucky Auburn vs. SU Auburn vs. LSU Auburn vs. SLSU Auburn vs. Alabama Auburn at Missouri Auburn vs. Tenessee Auburn vs. Tenessee Auburn Auburn										
at Alabama Auburn at Florida Auburn Vs. South Carolina Auburn vs. Iowa State Auburn S. Kentucky Auburn Auburn Stateasa Auburn Su SU Auburn Su Alabama Auburn St. Statea Auburn St. Georgia Auburn St. Tenessee Auburn St. Ole Miss Auburn St. Georgia Auburn St. Genessee Auburn St.										
Auburn at Florida Auburn xs. South Carolina Auburn xs. lowa State Auburn at Ole Miss Auburn state Auburn at Ole Miss Auburn at Ole Miss Auburn st. Kentucky Auburn st. Kentucky Auburn st. State Auburn at Missouri Auburn st. Tenessee Auburn st. Ole Miss Auburn st. State Auburn st. State Auburn <tr< td=""><td></td><td></td><td></td><td></td><td></td><td></td><td></td><td></td><td></td><td></td></tr<>										
at Florida Auburn vs. South Carolina Auburn vs. lova State Auburn Auburn at Ole Miss Auburn Auburn Auburn Auburn Auburn Vs. Kentucky Auburn at Arkansas Auburn vs. LSU Auburn vs. LSU Auburn vs. Alabama Auburn vs. Alabama Auburn vs. Souri Auburn vs. Tennessee Auburn vs. Tennessee Auburn vs. Ole Miss Auburn vs. Tennessee Auburn vs. Tennessee Auburn vs. Texas A&M	at Alabama									
Auburn vs. Jova State Auburn at Ole Miss Auburn vs. Kentucky Auburn Auburn vs. Kentucky Auburn Auburn vs. Iss Auburn vs. Iss Auburn Vs. Iss Auburn vs. ISU Auburn vs. Alabama Auburn vs. Alabama Auburn vs. Tenessee Auburn vs. Tennessee Auburn vs. Ole Miss Auburn at Kentucky Auburn vs. Texas A&M										
vs. South Carolina Auburn vs. lowa State Auburn at Ole Miss Auburn ys. Kentucky Auburn at Arkansas Auburn vs. LSU Auburn vs. Alabama Auburn st. Stalbama Auburn vs. Isouri Auburn vs. Isouri Auburn vs. Tennessee Auburn vs. Ole Miss Auburn vs. Ole Miss Auburn vs. Stess A&M	at Florida									
Auburn vs. lowa State Auburn at Ole Miss Auburn vs. Kentucky Auburn at Arkansas Auburn vs. LSU Auburn vs. Alabama Auburn at Missouri Auburn at Georgia Auburn vs. Cle Miss Auburn vs. Ole Miss Auburn vs. Texas A&M	Auburn									
vs. lowa State Auburn at Ole Miss Auburn vs. Kentucky Auburn at Arkansas Auburn vs. LSU Auburn vs. LSU Auburn vs. Alabama Auburn at Missouri Auburn at Georgia Auburn vs. Centessee Auburn vs. Ole Miss Auburn vs. Ole Miss Auburn vs. Ole Miss Auburn vs. Nettessee Auburn vs. Ole Miss Auburn vs. Nettessee Auburn vs. Ole Miss Auburn vs. Texas A&M	vs. South Carolina									
Auburn at Ole Miss Auburn ys. Kentucky Auburn at Arkansas Auburn ys. LSU Auburn vs. Alabama Auburn vs. Alabama Auburn vs. Alabama Auburn vs. Alabama Auburn vs. Falbama Auburn vs. Falbama Auburn vs. Falbama Auburn vs. Tennessee Auburn vs. Tennessee Auburn vs. Ole Miss Auburn vs. Ole Miss Auburn vs. Texas A&M	Auburn									
at Ole Miss Auburn ys. Kentucky Auburn at Arkansas Auburn ys. LSU Auburn ys. Alabama Auburn at Missouri Auburn at Georgia Auburn ys. Tennessee Auburn ys. Tennessee Auburn ys. Ole Miss Auburn ys. Texas A&M	vs. Iowa State									
Auburn vs. Kentucky Auburn at Arkansas Auburn vs. LSU Auburn vs. LSU Auburn vs. Alabama Auburn at Missouri Auburn at Georgia Auburn vs. Tennessee Auburn vs. Ole Miss Auburn vs. Texas A&M	Auburn									
vs. Kentucky Auburn at Arkansas Auburn vs. LSU Auburn vs. Alabama Auburn vs. Alabama Auburn at Missouri Auburn at Georgia Auburn vs. Tennessee Auburn vs. Tennessee Auburn vs. Ole Miss Auburn vs. Tennessee Auburn	at Ole Miss									
Auburn at Arkansas Auburn vs. LSU Auburn vs. Alabama Auburn at Missouri Auburn at Georgia Auburn vs. Tennessee Auburn vs. Tennessee Auburn vs. Ole Miss Auburn vs. Ole Miss Auburn vs. Tentucky Auburn vs. Texas A&M	Auburn									
Auburn at Arkansas Auburn vs. LSU Auburn vs. Alabama Auburn at Missouri Auburn at Georgia Auburn vs. Tennessee Auburn vs. Tennessee Auburn vs. Ole Miss Auburn vs. Ole Miss Auburn vs. Tentucky Auburn vs. Texas A&M	vs. Kentucky									
at Arkansas Auburn vs. LSU Auburn vs. Alabama Auburn at Missouri Auburn at Georgia Auburn vs. Tennessee Auburn vs. Tennessee Auburn vs. Tennessee Auburn vs. Ole Miss Auburn vs. Ole Miss Auburn vs. Ole Miss Auburn vs. Tentucky Auburn vs. Texas A&M										
Auburn vs. LSU Auburn vs. Alabama Auburn at Missouri Auburn at Georgia Auburn vs. Tennessee Auburn vs. Ole Miss Auburn at Kentucky Auburn vs. Texas A&M										
vs. LSU Auburn vs. Alabama Auburn at Missouri Auburn at Georgia Auburn vs. Tennessee Auburn vs. Ole Miss Auburn at Kentucky Auburn at Kentucky										
Auburn vs. Alabama Auburn at Missouri Auburn at Georgia Auburn vs. Tennessee Auburn vs. Ole Miss Auburn at Kentucky Auburn vs. Texas A&M										
vs. Alabama Auburn at Missouri Auburn at Georgia Auburn vs. Tennessee Auburn vs. Ole Miss Auburn at Kentucky Auburn vs. Ole Miss										
Auburn at Missouri Auburn at Georgia Auburn vs. Tennessee Auburn vs. Ole Miss Auburn at Kentucky Auburn vs. Texas A&M										
at Missouri Auburn at Georgia Auburn vs. Tennessee Auburn vs. Ole Miss Auburn at Kentucky Auburn ys. Texas A&M										
Auburn at Georgia Auburn vs. Tennessee Auburn vs. Ole Miss Auburn at Kentucky Auburn vs. Texas A&M										
at Georgia Auburn vs. Tennessee Auburn vs. Ole Miss Auburn at Kentucky Auburn vs. Texas A&M										
Auburn vs. Tennessee Auburn vs. Ole Miss Auburn at Kentucky Auburn vs. Texas A&M										
vs. Tennessee Auburn vs. Ole Miss Auburn at Kentucky Auburn vs. Texas A&M										
Auburn vs. Ole Miss Auburn at Kentucky Auburn vs. Texas A&M										
vs. Ole Miss Auburn at Kentucky Auburn vs. Texas A&M										
Auburn at Kentucky Auburn vs. Texas A&M										
at Kentucky Auburn vs. Texas A&M										
Auburn vs. Texas A&M										
vs. Texas A&M										
	Auburn									
<u>at Tennessee</u>	at Tennessee									



TYRELL JONES 6-1 • 170 Fr. • G Chicago III

Chicago, III. (West Oaks Academy)



HIGH SCHOOL AND PERSONAL: Labeled as a four-star by Rivals, 247Sports and ESPN ... selected as a top-100 player by 247Sports (No. 88) and ESPN (No. 92) ... also named to the Rivals 150 ... chosen as the No. 8 player in Florida by ESPN ... played at West Oaks Academy (Fla.) ... was a First Team All-State choice ... averaged 19.8 points and five assists per game as a senior ... averaged 17.2 points, 3.0 assists, 3.0 rebounds and 2.2 steals per game as a junior ... hit a school record 12 3-pointers to highlight a 40-point performance during the 2017-18 season ... played for Showtime Ballers in the adidas Uprising circuit ... son of Tashika Bryant and James Harris ... has three siblings: Andre Thomas, Michael Bryant and Devon Edwards ... goes by the nickname "Turbo" ... enrolled in the Harbert College of Business.

	CAREER HIGHS
Points	3 vs. CSUN (11/15/19)
Rebounds	6 vs. CSUN (11/15/19)
Field Goals	1 vs. CSUN (11/15/19)
Field Goals Att	3 vs. CSUN (11/15/19)
3-Pt. Field Goals	
3-Pt. Field Goals Att.	1 (2x) last vs. CSUN (11/15/19)
Free Throws	1 vs. CSUN (11/15/19)
Free Throws Att.	1 vs. CSUN (11/15/19)
Assists	3 vs. CSUN (11/15/19)
Steals	3 vs. CSUN (11/15/19)
Blocks	
Minutes	13 vs. CSUN (11/15/19)

		201	9-20.	JONE	S G/	AME-B	Y-G	A٢	1E			
Орр.	Start	Min.				O-D-T				BLK S	STL F	PTS
GSU		1	0-0			0-0-0		0	1	0	1	0
Davidso	n	3	0-2	0-1	0-0	0-0-0	2	1	0	0	0	0
S. Alaba	ima -	dnp-										
CSUN		13	1-3	0-1	1-1	3-3-6	0	3	2	0	3	3
Colgate												
New Me	exico											
Rich/W												
Furman												
Saint Lo												
NC Stat	e											
Lehigh												
Lipscon												
Miss. St												
Vanderl												
Georgia												
Alabam	а											
Florida												_
S. Carol												
Iowa Sta												
Ole Mis												
Kentuc												
Arkansa	as											
LSU												
Alabam												
Missour												
Georgia												
Ole Mis												
Kentuc	-											
Texas A												
Tenness												
renness	ee											

JONES' MISCELLANEOUS STATS							
	2019-20	Career					
Games with 10+ Pts	0	0					
Games with 20+ Pts	0	0					
Games 5+3s	0	0					
Games with 5+ Reb	1	1					
Games with 10+ Reb	0	0					
Games with 5+ Ast	0	0					
Games with 10+ Ast	0	0					
Games with 5+ Blk	0	0					
Games with 5+ Stl	0	0					
Double-Doubles	0	0					

JONES' CAREER STATISTICS

Year	GP-GS	Min-Avg	FG-FGA	Pct	3FG-A	Pct	FT-FTA	Pct	Off-Def-TotAvg	PF-FO	Ast	TO	Blk	Stl	Pts	Avg
2019-20	0 3-0	17-5.7	1-5	.200	0-2	.000	1-1	1.000	3-3-62.0	2-0	4	3	0	4	3	1.0
TOTAL	3-0	17-5.7	1-5	.200	0-2	.000	1-1	1.000	3-3-62.0	2-0	4	3	0	4	3	1.0



6-4 • 195 R-So. • G Birmingham, Ala. (Memphis)



2018-19: Took a redshirt and has three seasons of eligibility remaining after transferring from Memphis.

BEFORE AUBURN: Averaged 6.9 points and 3.3 rebounds in 34 games for the Memphis Tigers ... started 27 contests ... buried 47 3-pointers, good for second on the team ... drained 70 percent of his attempts from the charity stripe ... racked up 22 steals and 16 blocks ... reached double figures 11 times, including his first career game against Alabama ... team was 9-2 when he scored 10-plus points ... tabbed American Athletic Conference Freshman of the Week (Dec. 11) earned American Athletic Conference All-Academic Team honors ... made first career start vs. Bryant (Dec. 9) where he scored 18 points on six makes from downtown to go along with four rebounds and three assists in 33 minutes ... matched his season-high of 18 points in road tilts at USF (Jan. 31) and UConn (Feb. 25) during American Athletic Conference play ... nailed the game-winning 3-point play to take down Samford (Dec. 5) as time expired.

HIGH SCHOOL AND PERSONAL: Tabbed as the No. 8 combo guard in the country by 247Sports ... ranked No. 111 by Rivals and No. 151 by 247Sports ... named First Team All-State by the Alabama Sports Writers Association ... averaged 24.8 points, 7.1 rebounds, and 2.7 assists per game during senior season ... as a junior, averaged 18.1 points. 7.1 rebounds and 4.3 assists per contest ... tabbed Second Team All-State following junior season and was named an Alabama Boys Basketball North All-Star with All-Academic Team ... was also selected to the All-Area and All-Metro Team ... played with the Atlanta Xpress in the Under Armour Association before teaming with Team Carroll in the Adidas Gauntlet Circuit ... son of Alfonso "Buck" and Felicia Johnson ... has two siblings: Alfonso III and Trey Johnson ... father, Buck, was the 20th overall pick in the 1986 NBA Draft and played seven seasons in the professional ranks with the Houston Rockets and Washington Bullets ... enrolled in the College of Liberal Arts.

JOHNSON'S MISCELLANEOUS STATS											
	2017-18	2019-20	Career								
Games with 10+ Pts	11	1	12								
Games with 20+ Pts	0	0	0								
Games 5+3s	1	0	1								
Games with 5+ Reb	7	1	8								
Games with 10+ Reb	0	0	0								
Games with 5+ Ast	0	0	0								
Games with 10+ Ast	0	0	0								
Games with 5+ Blk	0	0	0								
Games with 5+ Stl	0	0	0								
Double-Doubles	0	0	0								

BAM TESTING RESULTS

Vertical Jump	28″
Approach Vertical	34.5″
3/4 Court Sprint	3.223
Reaction Shuttle	3.192
Lane Agility Drill	11.363

	CAREER HIGHS
Points	18 (3x) last at UConn (2/25/18)
Rebounds	8 (2x) last at UConn (2/25/18)
Field Goals	6 vs. Bryant (12/9/17)
Field Goals Att	13 vs. Mercer (12/2/17)
3-Pt. Field Goals	6 vs. Bryant (12/9/17)
3-Pt. Field Goals Att	11 vs. Bryant (12/9/17)
Free Throws	6 (2x) last at UConn (2/25/18)
Free Throws Att	8 (2x) last at UConn (2/25/18)
Assists	3 (3x) last vs. Houston (2/22/18)
Steals	2 (6x) last vs. East Carolina (3/4/18)
Blocks	3 vs. Tulsa (1/6/18)
Minutes	40 vs. Ĉincinnati (3/10/18)

	2019	-20 <u>J</u>	OHNS	ON	GAME-	-BY-	-G/	ME			
Opp. Star	t Min.	FG-A	3FG-A	FT-A	O-D-T	ΡF	А	ΤO	BLK	STL I	PTS
GSU	12	1-5	1-3	5-6	2-3-5	0	0	0	0	0	8
Davidson	8	0-0	0-0	1-2	0-1-1	3	1	0	0	0	1
S. Alabama	18	4-6	4-5	2-2	0-1-1	2	0	0	0	0	14
CSUN	15	2-4	2-4	2-2	1-2-3	1	0	0	0	0	8
Colgate											
New Mexico											
Rich/Wisc											
Furman											
Saint Louis											
NC State											
Lehigh											
Lipscomb											
Miss. St.											
Vanderbilt											
Georgia											
Alabama											
Florida											
S. Carolina											
Iowa State											
Ole Miss											
Kentucky											
Arkansas											
LSU											
Alabama											
Missouri											
Georgia											
Tennessee											
Ole Miss											
Kentucky											
Texas A&M											
Tennessee											


JOHNSON'S CAREER STATISTICS

Year	GP	-GS	Min-Avg	FG-FGA	Pct	3FG-A	Pct	FT-FTA	Pct	Off-Def-TotAvg	PF-FO	Ast	TO	Blk	Stl	Pts	Avg
2017	′-18* 34	4-27	901-26.5	70-200	.350	47-141	.333	46-66	.697	25-86-1113.3	65-0	35	32	16	22	233	6.9
2019	-20	4-0	52-13.0	7-15	.467	7-12	.583	10-12	.833	3-7-102.5	6-0	0	1	0	0	31	7.8
TOT	AL 38	8-27	953-25.1	77-215	.358	54-153	.353	56-78	.718	28-93-1213.2	71-0	35	33	16	22	264	6.9



JAYLIN WILLIAMS 6-7 • 230 Fr. • F

Nahunta, Ga. (Brantley County)



HIGH SCHOOL AND PERSONAL DATA: Labeled as a four-star by both Rivals and 247Sports ... tabbed as the No. 109 prospect nationally by Rivals and No. 120 by 247Sports ... selected as the No. 4 player in the state of Georgia by 247Sports ... played for Brantley County High School where he was a First Team All-State selection as a junior and a senior ... averaged 25 points and 14 rebounds per game ... also played football as a wide receiver ... played for Game Elite on the adidas circuit, averaging 11.9 points, 4.9 rebounds and 1.9 assists while shooting 63 percent from the floor ... produced stat lines of 31 points, 14 assists and 11 rebounds, as well as 27 points, 13 rebounds and four blocks for Game Elite ... son of Shantel Williams ... is an only child ... enrolled in the College of Education.

WILLIAMS' MISCELLANEOUS	STATS	
	2019-20	Career
Games with 10+ Pts	0	0
Games with 20+ Pts	0	0
Games 5+3s	0	0
Games with 5+ Reb	0	0
Games with 10+ Reb	0	0
Games with 5+ Ast	0	0
Games with 10+ Ast	0	0
Games with 5+ Blk	0	0
Games with 5+ Stl	0	0
Double-Doubles	0	0

BAM TESTING RESULTS

Vertical Jump	29.5″
Approach Vertical	37″
3/4 Court Sprint	3.295
Reaction Shuttle	3.502
Lane Agility Drill	12.034
	0.001

Points	CAREER HIGHS
Rebounds	1 vs. CSUN (11/15/19)
Field Goals	
Field Goals Att	1 vs. CSUN (11/15/19)
3-Pt. Field Goals	
3-Pt. Field Goals Att	
Free Throws	
Free Throws Att	
Assists	
Steals	
Blocks	1 vs. CSUN (11/15/19)
Minutes	5 vs. CSUN (11/15/19)

		2019	-20	WILL	.IA	MS (GAME-	BY-	GA	ME			
Opp.			FG-A	3FG-	-A I	FT-A	O-D-T	PF	А	TO	BLK S	STL F	PTS
GSU		-dnp-											
Davidso		-dnp-											
S. Alaba	ama	-dnp-											
CSUN		5	0-	1 0-	-0	0-0	0-1-1	0	0	0	1	0	0
Colgate													
New Me													
Rich/W													
Furman													
Saint Lo													
NC Stat	te												
Lehigh													
Lipscon													
Miss. St	•												
Vanderl													
Georgia													
Alabam	a												
Florida													
S. Carol													
Iowa Sta													
Ole Mis	-												
Kentucl													
Arkansa	as												
LSU													
Alabam													
Missour													
Georgia													
Tenness													
Ole Mis													
Kentucl													
Texas A													
Tenness	see												

WILLIAMS' CAREER STATISTICS

					-											
Year	GP-GS	Min-Avg	FG-FGA	Pct	3FG-A	Pct	FT-FTA	Pct	Off-Def-TotAvg	PF-FO	Ast	TO	Blk	Stl	Pts	Avg
2019-2	0 1-0	5-5.0	0-1	.000	0-0	.000	0-0	.000	0-1-11.0	0-0	0	0	1	0	0	0.0
TOTAL	1-0	5-5.0	0-1	.000	0-0	.000	0-0	.000	0-1-11.0	0-0	0	0	1	0	0	0.0



DANJEL PURIFOY 6-7 • 230 Sr. • F Centreville, Ala. (Hargrave Military Academy)



2018-19 (Junior): Averaged 3.7 points, 2.1 rebounds, 0.6 assists and 0.6 steals in 12.3 minutes per game ... played in 28 games and earned one start ... one start came in the Final Four vs. Virginia (April 6) ... shot 41 percent from the floor, including 36 percent from 3-point land ... competed in 15 SEC games while averaging 3.3 points, 1.7 rebounds, 0.6 assists and 0.6 steals per contest ... scored in double figures twice ... scored 10 points on 4 of 5 shooting, including 2 of 3 from downtown, in the SEC Tournament final vs. Tennessee (March 17) ... came off the bench and scored 12 points in 12 minutes on 4 of 6 shooting from deep in the NCAA Tournament Sweet 16 victory over top-seeded North Carolina (March 29) ... started the Final Four matchup with Virginia (April 6) and had seven points with five rebounds in 29 minutes ... averaged 5.8 points 3.2 rebounds while shooting 39 percent from the floor during Auburn's run to the Final Four ... led team in steals five times, and rebounding and blocks once ... given the Mike Mitchell Courage Award at the annual end-of-season team banguet.

HIGH SCHOOL AND PERSONAL DATA: Four-star small forward by ESPN, Rivals, Scout and 247Sports ... ranked ninth among all small forwards and 48th overall by 247Sports ... ranked as the nation's No. 12 small forward and the top player in Alabama by 247 Sports ... averaged 25 points, 11 rebounds, five blocks and 20 deflections a game at Hargrave Military Academy under coach A.W. Hamilton in 2014-15 ... averaged 17.7 points and 6.1 rebounds per game at Bibb County as a junior ... full name is Danjel Kevon Purifoy ... son of Waukesha Evans ... enrolled in the College of Liberal Arts ... signed national letter of intent on Nov. 12, 2014.

PUR	IFOY'S MI	SCELLAN	IEOUS ST	TATS	
	2016-17	2017-18	2018-19	2019-20	Career
Games with 10+ Pts	17	0	2	3	22
Games with 20+ Pts	3	0	0	0	3
Games 5+ 3s	1	0	0	0	1
Games with 5+ Reb	12	0	3	2	17
Games with 10+ Reb	1	0	0	0	1
Games with 5+ Ast	2	0	0	0	2
Games with 10+ Ast	0	0	0	0	0
Games with 5+ Blk	0	0	0	0	0
Games with 5+ Stl	0	0	0	0	0
Double-Doubles	0	0	0	0	0

BAM TESTING RESULTS

Vertical Jump	28.5″
Approach Vertical	38.5″
3/4 Court Sprint	3.324
Reaction Shuttle	3.226
Lane Agility Drill	11.544
3 ,	

	CAREER HIGHS
Points	27 (2x) last vs. Boston College (12/12/16)
Rebounds	15 at UConn (12/23/16)
Field Goals	9 vs. Coastal Carolina (12/15/16)
Field Goals Att	14 (2x) last vs. Coastal Carolina (12/15/16)
3-Pt. Field Goals	5 vs. Coastal Carolina (12/15/16)
3-Pt. Field Goals Att	10 vs. Coastal Carolina (12/15/16)
Free Throws	8 vs. Georgia State (11/14/16)
Free Throws Att	10 vs. Georgia State (11/14/16)
Assists	9 vs. USC Upstate (11/29/16)
Blocks	1 (6x) last vs. Georgia Southern (11/5/19)
Steals	3 (6x) last at Texas A&M (2/18/17)
Minutes	39 vs. Missouri (3/8/17)

		2019	20 I	PURIF	OY G	AME-	BY-(GA	ME			
Орр.	Start	Min.	FG-A	3FG-A	FT-A	O-D-T	ΡF	А	ΤO	BLK	STL I	PTS
GSU	*	33	4-9	3-7	2-2	2-3-5	1	1	1	1	0	13
Davidsor	า *	32	5-10	3-8	1-2	1-5-6	2	2	4	0	1	14
S. Alabar	na *	26	1-6	0-3	0-0	1-3-4	0	0	1	0	1	2
CSUN	*	23	6-10	4-7	0-1	0-3-3	1	3	0	0	1	16
Colgate												

New Mexico
Rich/Wisc
Furman
Saint Louis
NC State
Lehigh
Lipscomb
Miss. St.
Vanderbilt
Georgia
Alabama
Florida
S. Carolina
Iowa State
Ole Miss
Kentucky
Arkansas
LSU
Alabama
Missouri
Georgia
Tennessee
Ole Miss
Kentucky
Texas A&M
Tennessee


PURIFOY'S CAREER STATISTICS

						••••••										
Year	GP-GS	Min-Avg	FG-FGA	Pct	3FG-A	Pct	FT-FTA	Pct	Off-Def-TotAvg	PF-FO	Ast	TO	Blk	Stl	Pts	Avg
2016-17	29-25	831-28.7	97-244	.398	59-160	.369	80-91	.879	28-108-1364.7	65-0	51	45	5	41	333	11.5
2018-19	28-1	344-12.3	37-91	.407	20-56	.357	9-13	.692	17-42-592.1	32-0	17	9	1	17	103	3.7
2019-20) 4-4	111-27.8	16-35	.457	10-25	.400	3-5	.600	4-14-184.5	4-0	6	6	1	3	45	11.3
TOTAL	61-30	1286-21.1	150-370	.405	89-241	.369	92-109	.844	49-164-2133.5	101-0	74	60	7	61	481	7.9



JAVON FRANKLIN 6-7 • 218

R-So. • F Little Rock, Ark. (Holmes CC)



BEFORE AUBURN: Played one season at Holmes CC (Miss.) ... averaged 10.8 points and 8.2 rebounds as a freshman ... suffered season-ending leg injury one game into his sophomore season ... finished 19th in the country with a 63.2 field goal percentage in 2017-18 ... 15th in the NJCAA with 72 blocks ... reached double figures in scoring 16 times and nine times in rebounds, while totaling seven double-doubles.

HIGH SCHOOL AND PERSONAL DATA: Labeled as a three-star by both Rivals and 247Sports ... chosen as the No. 23 JUCO player in the country by 247Sports ... also the No.1 JUCO player from Arkansas ... attended Parkview Magnet High School where he averaged 16.0 points, 8.7 rebounds, 2.1 blocks, 1.9 assists and 1.8 steals as a senior in 2016-17 ... led team to 28-6 record and was named the 2017 Full Court Award Player of the Year ... tabbed the 6A McDonald's Arkansas Player of the Year and the state championship MVP ... son of Gavonna Washington ... enrolled in the College of Liberal Arts.

CAREER HIGHS	
Points	
Rebounds	
Field Goals	
Field Goals Att	_
3-Pt. Field Goals	-
3-Pt. Field Goals Att.	-
Free Throws	-
Free Throws Att.	_
Assists	_
Steals	_
Blocks	
Minutes2 vs. CSUN (11/15/	19)

		2019	-20	FR/	NK		GAME	-BY-	-G/	٨ME		_	
Орр.	Start	Min.	FG-	A3F	G-A	FT-A	O-D-T	PF	А	to e	BLK S	STL F	PTS
GSU		-dnp-											
Davidsc	n ·	-dnp-											
S. Alaba	ima ·	-dnp-											
CSUN		2	0-	0	0-0	0-0	0-0-0	0	0	0	0	0	0
Colgate	e												
New Me	exico												
Rich/W	isc												
Furman													
Saint Lo	ouis												
NC Stat	e												
Lehigh													
Lipscom													
Miss. St.													
Vander	oilt												
Georgia	1												
Alabam	а												
Florida													
S. Carol	ina												
lowa Sta													
Ole Mis	S												
Kentucl	ку												
Arkansa	is												
LSU													
Alabam													
Missour													
Georgia													
Tenness													
Ole Mis	-												
Kentucl													
Texas A	&M												
Tenness	see												

Games with 10+ Pts

2019-20

0

Career

0

FRANKLIN'S MISCELLANEOUS STATS

Games with 20+ Pts	0	0
Games 5+3s	0	0
Games with 5+ Reb	0	0
Games with 10+ Reb	0	0
Games with 5+ Ast	0	0
Games with 10+ Ast	0	0
Games with 5+ Blk	0	0
Games with 5+ Stl	0	0
Double-Doubles	0	0

FRANKLIN'S CAREER STATISTICS

Year	GP-GS	Min-Avg	FG-FGA	Pct	3FG-A	Pct	FT-FTA	Pct	Off-Def-TotAvg	PF-FO	Ast	ТО	Blk	Stl	Pts	Avg
2019-2	0 1-0	1-1.0	0-0	.000	0-0	.000	0-0	.000	0-0-0-0.0	0-0	0	0	0	0	0	0.0
TOTAL	1-0	1-1.0	0-0	.000	0-0	.000	0-0	.000	0-0-0-0.0	0-0	0	0	0	0	0	0.0



J'VON McCORMICK 6-0 • 185

Sr. • G New Orleans, La. (Lee College)



2018-19 (Junior): Averaged 4.1 points, 1.4 assists, 0.9 rebounds and 0.8 steals in 12.1 minutes per game ... came off the bench in 39 games, missing only the game vs. UNC Asheville (Dec. 4) due to injury ... shot 53 percent from the floor, including 50 percent from behind the 3-point line ... scored in double figures four times, including three of the final five games ... scored 14 points in 17 minutes on 6-of-7 shooting at NC State (Dec. 19) ... racked up 16 points on 6-of-8 from the floor in the NCAA Tournament first round game against New Mexico State (March 21) ... boasted back-to-back double-figure outings in the Sweet 16 and Elite Eight matchups with North Carolina (March 29) and Kentucky (March 31) ... averaged 8.0 points1.4 rebounds and 1.2 assists while shooting 47 percent from the floor in five NCAA Tournament games during Auburn's historic run to the Final Four ... in 18 SEC games, averaged 3.2 points, 1.3 assists, 0.8 rebounds and 0.6 steals in 10.3 minutes per contest ... led team in steals seven times, scoring once and assists once ... team was 24-3 when he played at least 10 minutes in a game ... earned the Sixth Man Award at the annual end-of-season team banquet.

BEFORE AUBURN: Played two seasons at Lee College (Texas) ... averaged 18.5 points, 6.4 assists and 5.3 rebounds in 28 games for the Runnin' Rebels as a sophomore ... started all 28 games ... was the third-highest scorer in the Region XIV Athletic Conference ... had 180 assists - the third-most in the region ... also added 44 steals ... knocked down 127 free throws ... averaged 4.9 points, 2.1 assists and 2.0 rebounds in 31 games for the Runnin' Rebels as a freshman ... started seven games ... totaled 62 rebounds, including 23 offensive ... racked up 64 assists and contributed 39 steals.

HIGH SCHOOL AND PERSONAL DATA: Known for quickness and ability to create off the bounce ... fast guard to push the tempo and guard opposing team's primary ball-handlers ... scored over 2,000 points for Mayde Creek High School (Texas) ... earned the 2016 19-6A Offensive MVP ... was a member of the all-conference team ... earned the newcomer of the year award as a freshman ... played for coach Darius Barnes Jr. and C.O.G Elite ... also played for coach Tim Schumacher and Houston Hoops ... son of Carol McCormick ... has two brothers, Brad and Troy ... enrolled in the Harbert College of Business.

McCORMICK'S MISCELLANEOUS STATS							
	2018-19 2	019-20	Career				
Games with 10+ Pts	4	1	5				
Games with 20+ Pts	0	0	0				
Games 5+ 3s	0	0	0				
Games with 5+ Reb	0	1	1				
Games with 10+ Reb	0	0	0				
Games with 5+ Ast	0	2	2				
Games with 10+ Ast	0	1	1				
Games with 5+ Blk	0	0	0				
Games with 5+ Stl	0	0	0				
Double-Doubles	0	0	0				

BAM TESTING RESULTS

Vertical Jump	35″
Approach Vertical	43.5″
3/4 Court Sprint	2.997
Reaction Shuttle	2.922
Lane Agility Drill	10.581

	CAREER HIGHS
Points	16 vs. New Mexico State (3/21/19)
Rebounds	4 (4x) last vs. CSUN (11/15/19)
Field Goals	6 (2x) last vs. New Mexico State (3/21/19)
Field Goals Att	12 vs. Davidson (11/8/19)
3-Pt. Field Goals	3 at South Alabama (11/12/19)
3-Pt. Field Goals Att	7 at South Alabama (11/12/19)
Free Throws	3 (2x) last vs. New Mexico State (3/21/19)
Free Throws Att	6 vs. Arkansas (2/20/19)
Assists	16 vs. CSUN (11/15/19)
Blocks	1 (3x) last at South Alabama (11/12/19)
Steals	3 (5x) vs. CSUN (11/15/19)
Minutes	33 vs. Davidson (11/8/19)

	2	019-2	20 M	COR	міск	GAM	E-B'	Y-C	AM	E		
Орр.	Start	Min.	FG-A	3FG-A	FT-A	O-D-T	ΡF	А	ΤO	BLK	STL F	۶TS
GSU	*	30	4-10	0-4	1-3	2-1-3	4	4	5	0	0	9
Davidsor	า *	33	5-12	0-4	1-3	1-4-5	2	5	0	0	0	11
S. Alabar	na *	32	3-9	3-7	0-3	1-3-4	2	2	4	1	0	9
CSUN	*	22	1-3	0-2	0-0	0-4-4	1	16	1	0	3	2
Colgate												
New Me	xico											

INEW MEXICO
Rich/Wisc
Furman
Saint Louis
NC State
Lehigh
Lipscomb
Miss. St.
Vanderbilt
Georgia
Alabama
Florida
S. Carolina
Iowa State
Ole Miss
Kentucky
Arkansas
LSU
Alabama
Missouri
Georgia
Tennessee
Ole Miss
Kentucky
Texas A&M
Tennessee

McCORMICK'S CAREER STATISTICS

									•							
Year	GP-GS	Min-Avg	FG-FGA	Pct	3FG-A	Pct	FT-FTA	Pct	Off-Def-TotAvg	PF-FO	Ast	TO	Blk	Stl	Pts	Avg
2018-19	39-0	472-12.1	63-120	.525	10-20	.500	24-39	.615	15-22-370.9	37-0	53	29	3	31	160	4.1
2019-20) 4-4	115-28.8	13-34	.382	3-17	.176	2-9	.222	4-12-164.0	9-0	27	10	1	3	31	7.8
TOTAL	43-4	587-13.7	76-154	.494	13-37	.351	26-48	.542	19-34-531.2	46-0	80	39	4	34	191	4.4

#WAREAGLE

10

SAMIR DOUGHTY

6-4 • 195 Sr. • G Philadelphia, Pa. (VCU)



2018-19 (Junior): Averaged 7.3 points, 3.5 rebounds, 1.7 assists and 1.4 steals in 24.2 minutes per game ... played in all 40 games, earning 27 starts ... shot 46 percent from the court, including a team-best 43 percent from behind the 3-point arc ... scored in double figures 10 times, including the first three games of the season vs. South Alabama (Nov. 6), Washington (Nov. 9) and Mississippi College (Nov. 14) ... poured in 20 points on 6-of-7 from the floor and 6-of-6 from the charity stripe against Murray State (Dec. 22) ... also scored in double figures in three of the final eight games of the campaign in postseason tilts vs. South Carolina (March 15), North Carolina (March 29) and Virginia (April 6) ... led team in steals 13 times, rebounding four times, scoring twice, assists and 1.4 steals in 18 SEC games ... started 14 league games ... made 81 percent of his free throws in the final five minutes of all games ... selected as a Top Impact Transfer by Jon Rothstein.

2017-18 (Sophomore): Sat out the season after transferring from VCU on June 27, 2017 ... will have two years of eligibility remaining beginning in the 2018-19 season ... brings experience, versatility and the ability to make his teammates better as a playmaker and slasher ... can play several positions on the floor.

BEFORE AUBURN: Averaged 9.0 points, 3.6 rebounds, 2.1 assists and 0.9 steals in 23.1 minutes per game ... played in 35 games, starting 15 as VCU reached the NCAA Tournament, losing to Saint Mary's in the first round ... was the Rams' fourth-leading scorer ... averaged the most points by a VCU freshman since Shawn Hampton in 1998-99 ... shot 40.9 percent from the folor, 28.4 percent from 3-point range and 76.6 percent from the foul line ... shot 34.5 percent (19-of-55) from 3-point range for the final 21 games of the season since Jan. 4 after opening the year 4-of-26 from behind the arc ... career-high 23 points with nine assists and seven rebounds at Duquesne ... just missed a triple-double with 10 points, 10 assists and eight rebounds vs. Saint Joseph's ... 17 points in the Atlantic 10 Conference Tournament vs. Richmond ... 9 points vs. Saint Mary's in the NCAA Tournament ... went 4-0 as VCU toured Spain from Aug. 12-22 in Madrid, Toledo, Valencia and Barcelona ... redshirted first year at VCU ... originally signed with St. John's.

HIGH SCHOOL AND PERSONAL DATA: Averaged 24.9 points, 9.7 rebounds, 4.1 assists and 2.7 steals per game while shooting 59 percent from 2-point range as a senior at Mathematics, Civics & Science Charter in Philadelphia, Pa. ... ranked as the 35th-best point guard nationally by 247 Sports, including sixth-best in Pennsylvania, as a senior ... three-star recruit ... enrolled in College of Liberal Arts.

DOUGHTY	"S MISCELLA	NEOUS S	TATS	
	2016-17	2018-19	2019-20	Career
Games with 10+ Pts	15	10	4	29
Games with 20+ Pts	1	1	2	4
Games 5+3s	0	0	0	0
Games with 5+ Reb	9	13	4	26
Games with 10+ Reb	0	1	1	2
Games with 5+ Ast	4	2	0	6
Games with 10+ Ast	1	0	0	1
Games with 5+ Blk	0	0	0	0
Games with 5+ Stl	0	0	0	0
Double-Doubles	1	0	1	2
Double-Doubles	I	0	I	2

BAM TESTING RESULTS

Vertical Jump	30.5″
Approach Vertical	36″
3/4 Court Sprint	3.215
Reaction Shuttle	3.333
Lane Agility Drill	11.607

	CAREER HIGHS
Points	33 vs. CSUN (11/15/19)
Rebounds	10 (2x) last at South Alabama (11/12/19)
Field Goals	10 vs. CSUN (11/15/19)
Field Goals Att	15 (2x) last vs. CSUN (11/15/19)
3-Pt. Field Goals	6 vs. CSUN (11/15/19)
3-Pt. Field Goals Att	8 vs. CSUN (11/15/19)
Free Throws	7 (3x) last vs. CSUN (11/15/19)
Free Throws Att	9 vs. Georgia Southern (11/5/19)
Assists	10 vs. St. Joseph's (2/14/17)
Blocks	1 (5x) last vs. CSUN (11/15/19)
Steals	4 (3x) last vs. Georgia Southern (11/5/19)
Minutes	35 at Georgia (2/27/19)

	2	2019-	-20 D	OUGI	HTY (GAME-	-BY-	G	ME			
Opp. S	tart					O-D-T		А		BLK S	STL I	PTS
GSU	*	33	6-10	1-3	7-9	0-5-5	3	3	3	0	4	20
Davidson	*	34	3-10	0-5	5-6	2-3-5	3	3	4	0	1	11
S. Alabam	a *	32	3-5	1-2	3-3	3-7-10	3	2	3	0	0	10
CSUN	*	24	10-15	6-8	7-7	2-6-8	0	3	0	1	0	33
Colgate												
New Mexi	со											
Rich/Wisc	2											
Furman												
Saint Loui	S											
NC State												
Lehigh												
Lipscomb												
Miss. St.												
Vanderbil	t											
Georgia												
Alabama												
Florida												
S. Carolina												
Iowa State	<u>;</u>											_
Ole Miss												
Kentucky												_
Arkansas												
LSU												
Alabama												
Missouri												_
Georgia T												
Tennessee Ole Miss	3											
Kentucky	4											

Texas A&M Tennessee

DOUGHTY'S CAREER STATISTICS

Year	GP-GS	Min-Avg	FG-FGA	Pct	3FG-A	Pct	FT-FTA	Pct	Off-Def-TotAvg	PF-FO	Ast	TO	Blk	Stl	Pts	Avg
2016-1	7* 35-15	809-23.1	103-252	.409	23-81	.284	85-111	.766	29-98-1273.6	76-3	75	66	2	33	314	9.0
2018-1	9 40-27	969-24.2	98-214	.458	45-106	.425	51-65	.785	42-96-1383.5	87-1	67	55	3	54	292	7.3
2019-2	0 4-4	121-30.3	22-40	.550	8-18	.444	22-25	.880	7-21-287.0	9-0	11	10	1	5	74	18.5
TOTAL	79-46	1899-24.0	223-506	.441	76-205	.371	158-201	.786	78-215-2933.7	172-4	153	131	6	92	680	8.6



BABATUNDE AKINGBOLA

6-10 • 236 Fr. • C Ogun, Nigeria (McEachern)



HIGH SCHOOL AND PERSONAL DATA: Labeled as a four-star by Rivals and a three-star by 247Sports and ESPN ... tabbed as the No. 15 player in Georgia by 247Sports and ESPN ... played at McEachern High School ... was a two-time all-state selection ... team made the Final Four ... averaged 6.0 points, 6.1 rebounds, 3.0 blocks and 1.1 assists per game ... competed with Athletes of Tomorrow on the Nike EYBL circuit ... had 70 rebounds to go along with 27 blocks and shot 56 percent from the floor in 10 games for AOT during Nike 17U circuit ... led team to third-place finish at the 45th annual City of Palms Classic ... son of Akintayo and Temitayo Akingbola ... has four sisters: Yinka, Laide, Kemi and Lola ... goes by the nickname "Stretch" ... enrolled in the Harbert College of Business.

DA	ΜΤΕ	CTIN	CD	ECH	гтс
DA		2111	OR	E30	LIS

Vertical Jump	27.5″
Approach Vertical	31.5″
3/4 Court Sprint	3.650
Reaction Shuttle	3.229
Lane Agility Drill	12.669

Points	CAREER HIGHS
Rebounds Field Goals	1 (2x) last vs. CSUN (11/15/19)
	1 (2x) last vs. CSUN (11/15/19)
3-Pt. Field Goals Att Free Throws	
Free Throws Att	
Assists Steals	1 at South Alabama (11/12/19)
Blocks Minutes	2 at South Alabama (11/12/19) 5 vs. CSUN (11/15/19)

2	2019-2	0 AK	INGB	OLA	GAME	-BY	′-G	AME			
		FG-A 3	FG-A	FT-A	O-D-T	ΡF	А	to e	BLK S	STL F	PTS
	-dnp-										
	-dnp-										
S. Alabama	4	0-1	0-0	0-0	1-0-1	0	1	0	2	0	0
CSUN	5	0-1	0-0	0-0	0-1-1	3	0	1	0	0	0
Colgate											
New Mexico											
Rich/Wisc											
Furman											
Saint Louis											
NC State											
Lehigh											
Lipscomb											
Miss. St.											
Vanderbilt											
Georgia											
Alabama											
Florida											
S. Carolina											
Iowa State											
Ole Miss											
Kentucky											
Arkansas											
LSU											
Alabama											
Missouri											
Georgia											
Tennessee											
Ole Miss											
Kentucky											
Texas A&M											
Tennessee											

AKINGBOLA'S MISCELLANEOUS STATS 2019-20 Career

Games with 10+ Pts	0	0
Games with 20+ Pts	0	0
Games 5+ 3s	0	0
Games with 5+ Reb	0	0
Games with 10+ Reb	0	0
Games with 5+ Ast	0	0
Games with 10+ Ast	0	0
Games with 5+ Blk	0	0
Games with 5+ Stl	0	0
Double-Doubles	0	0

AKINGBOLA'S CAREER STATISTICS

Year	GP-GS	Min-Avg	FG-FGA	Pct	3FG-A	Pct	FT-FTA	Pct	Off-Def-TotAvg	PF-FO	Ast	TO	Blk	Stl	Pts	Avg
2019-2	0 2-0	9-4.5	0-2	.000	0-0	.000	0-0	.000	1-1-21.0	3-0	1	1	2	0	0	0.0
TOTAL	2-0	9-4.5	0-2	.000	0-0	.000	0-0	.000	1-1-21.0	3-0	1	1	2	0	0	0.0

22

ALLEN FLANIGAN 6-5 • 200

Fr. • G Little Rock, Ark. (Parkview Magnet)



HIGH SCHOOL AND PERSONAL DATA: Labeled as a four-star by ESPN and a three-star by Rivals and 247Sports ... selected as the No. 1 player in Arkansas by ESPN and No. 3 by 247Sports ... attended Parkview Magnet High School where he played for his grandfather and local legend Alfred Flanigan ... won two state championships ... named the 5A Gatorade Arkansas Player of the Year ... also chosen as the district's top athlete ... played for the Joe Johnson Hawks in the adidas Gauntlet circuit, averaging 8.4 points, 3.6 rebounds and 1.2 assists per game ... led Hawks to 21-5 record and age division title in the Real Deal in the Rock ... son of Wes and Katrina Flanigan ... has two siblings: Collin and Mike ... father, Wes, was a four-year starter at point 1,228 career points ... father, Wes, was also an All-SEC selection in 1996 ... enrolled in the College of Education.

FLANIGAN'S MISCELLANEOUS STATS									
	2019-20	Career							
Games with 10+ Pts	0	0							
Games with 20+ Pts	0	0							
Games 5+3s	0	0							
Games with 5+ Reb	0	0							
Games with 10+ Reb	0	0							
Games with 5+ Ast	0	0							
Games with 10+ Ast	0	0							
Games with 5+ Blk	0	0							
Games with 5+ Stl	0	0							
Double-Doubles	0	0							

BAM TESTING RESULTS

Vertical Jump	30″
Approach Vertical	35.0″
3/4 Court Sprint	3.330
Reaction Shuttle	3.300
Lane Agility Drill	10.534

	CAREER HIGHS
Points	7 vs. CSUN (11/15/19)
Rebounds	3 vs. CSUN (11/15/19)
Field Goals	3 vs. CSUN (11/15/19)
Field Goals Att	5 (2x) last vs. CSUN (11/15/19)
3-Pt. Field Goals	1 vs. CSUN (11/15/19)
3-Pt. Field Goals Att.	1 (2x) last vs. CSUN (11/15/19)
Free Throws	
Free Throws Att.	2 at South Alabama (11/12/19)
Assists	1 (2x) last vs. CSUN (11/15/19)
Steals	
Blocks	1 vs. CSUN (11/15/19)
Minutes	18 vs. CSUN (11/15/19)

	2	2019-	20 F	LANIC	GAN	GAME	-BY-	-G/	AME			
Орр.	Start	Min.	FG-A	3FG-A	FT-A	O-D-T	ΡF	А	TO	BLK	STL F	PTS
GSU		7	0-0	0-0	0-0	0-1-1	1	1	1	0	0	0
Davidsor	n	6	0-1	0-1	0-0	0-1-1	1	0	1	0	0	0
S. Alabar	ma	12	2-5	0-0	0-2	1-0-1	0	0	0	0	0	4
CSUN		18	3-5	1-1	0-0	0-3-3	1	1	1	1	0	7
Colgate												
New Me	xico											
Rich/Wi	SC											
Furman												
Saint Lo												
NC State	Э											
Lehigh												
Lipscom	b											
Miss. St.												_
Vanderb	oilt											
Georgia												_
Alabama	à											
Florida												
S. Caroli												
lowa Sta												_
Ole Miss												
Kentuck	,											
Arkansa	S											
LSU												
Alabama	-											
Missouri												
Georgia T												
Tennesse Ole Miss												
Kentuck Texas A8	2											
Tennesse	ee											

FLANIGAN'S CAREER STATISTICS

Year	GP-GS	Min-Avg	FG-FGA	Pct	3FG-A	Pct	FT-FTA	Pct	Off-Def-TotAvg	PF-FO	Ast	TO	Blk	Stl	Pts	Avg
2019-2	0 4-0	42-10.5	5-11	.455	1-2	.500	0-2	.000	1-5-61.5	3-0	2	3	1	0	11	2.8
TOTAL	4-0	42-10.5	5-11	.455	1-2	.500	0-2	.000	1-5-61.5	3-0	2	3	1	0	11	2.8



23

ISAAC OKORO 6-6 • 225 Fr. • F Powder Springs, Ga. (McEachern)



INTERNATIONAL EXPERIENCE: Won gold medal with 2018 USA U17 World Cup Team, averaging 4.3 points per game to help USA to a 7-0 record from June 30-July 8 in Santa Fe, Argentina ... took part in 2017 USA Basketball Men's Junior National Team Minicamp ... participated in 2016 Junior National Team Minicamp.

HIGH SCHOOL AND PERSONAL DATA: Labeled as a five-star by Rivals and a four-star by 247Sports ... rated as the second-highest signing in program history according to the 247Sports composite ranking ... tabbed as the No. 31 and No. 36 player in the country by Rivals and 247Sports, respectively ... chosen as the No. 2 player in the state of Georgia by 247Sports ... played at McEachern High School where he had his No. 35 jersey retired ... was a four-time all-state selection ... led team to 32-0 record and the state title in 2018-19, the first in the school's history ... team was ranked No. 1 in the country according to MaxPreps, BlueStar Media and the Prep Circuit Power 50 ... averaged 19.7 points, 10.1 rebounds, 3.2 assists and 2.7 steals as a senior ... named the 2019 AJC Player of the Year graduated with honors ... competed with Athletes of Tomorrow on the Nike EYBL circuit ... averaged 17.7 points, 8.4 rebounds and 4.1 assists with 51.7 field goal percentage ... son of Godwin and Gloria Okoro ... has three siblings: Michael, Rachel and Ashley ... enrolled in the Harbert College of Business.

Vertical Jump	30.5″
Approach Vertical	38.5″
3/4 Court Sprint	3.202
Reaction Shuttle	3.137
Lane Agility Drill	11.519

	CAREER HIGHS
Points	17 vs. CSUN (11/15/19)
Rebounds	6 at South Alabama (11/12/19)
Field Goals	8 vs. CSUN (11/15/19)
Field Goals Att	12 (2x) last vs. CSUN (11/15/19)
3-Pt. Field Goals	2 vs. Davidson (11/8/19)
3-Pt. Field Goals Att	3 vs. Davidson (11/8/19)
Free Throws	4 vs. Davidson (11/8/19)
Free Throws Att	6 (2x) last at South Alabama (11/12/19)
Assists	6 at South Alabama (11/12/19)
Steals	2 (2x) last vs. CSUN (11/15/19)
Blocks	2 (2x) last vs. CSUN (11/15/19)
Minutes	36 at South Alabama (11/12/19)

BAM TESTING RESULTS

		201	9-20	OKOF	20 G.	AME-E	BY-C	SAI	ME			
Орр.	Start	Min.	FG-A	3FG-A	FT-A	O-D-T	ΡF	А	ΤO	BLK :	STL I	PTS
GSU	*	31	6-9	0-1	0-0	1-4-5	3	2	3	0	0	12
Davidsor	n *	30	5-7	2-3	4-6	0-1-1	2	0	2	0	0	16
S. Alabar	ma *	36	6-12	0-2	3-6	2-4-6	1	6	2	2	2	15
CSUN	*	21	8-12	0-2	1-1	2-3-5	2	0	1	2	0	17
Colgate												
New Me	xico											
Rich/Wi	SC											
Furman												
Saint Lou	uis											
NC State												
Lehiah												

Lehigh
Lipscomb
Miss. St.
Vanderbilt
Georgia
Alabama
Florida
S. Carolina
Iowa State
Ole Miss
Kentucky
Arkansas
LSU
Alabama
Missouri
Georgia
Tennessee

OKORO'S MISCELLANEOUS STATS

	2019-20	Career
Games with 10+ Pts	4	4
Games with 20+ Pts	0	0
Games 5+3s	0	0
Games with 5+ Reb	3	3
Games with 10+ Reb	0	0
Games with 5+ Ast	1	1
Games with 10+ Ast	0	0
Games with 5+ Blk	0	0
Games with 5+ Stl	0	0
Double-Doubles	0	0

OKORO'S CAREER STATISTICS

Ole Miss Kentucky Texas A&M Tennessee

Year	GP-GS	Min-Avg	FG-FGA	Pct	3FG-A	Pct	FT-FTA	Pct	Off-Def-TotAvg	PF-FO	Ast	TO	Blk	Stl	Pts	Avg
2019-2	0 4-4	117-29.3	25-40	.625	2-8	.250	8-13	.615	5-12-174.3	8-0	8	8	4	2	60	15.0
TOTAL	4-4	117-29.3	25-40	.625	2-8	.250	8-13	.615	5-12-174.3	8-0	8	8	4	2	60	15.0

#WAREAGLE



ANFERNEE MCLEMORE

6-7 • 220 Sr. • F Warwick, Ga. (Worth County HS)



2018-19 (Junior): Averaged 6.7 points, 4.0 rebounds, 1.1 blocks and 0.7 steals in 19.1 minutes per game ... played in all 40 games, earning 34 starts ... shot 45 percent from the floor, including 33 percent from deep ... scored in double figures 10 times ... also pulled down at least 10 rebounds twice ... led the team in blocks nine times, rebounding six times, steals three times and scoring once ... knocked down 37 3-pointers, nearly double of his previous two seasons combined (19) ... knocked down multiple 3s 10 times, including seven times in SEC play ... was team's fourth-leading scorer in SEC play at 7.8 points per contest ... also averaged 3.9 rebounds and 0.9 blocks per game in league play ... started 14 of 18 SEC contests ... scored season-high 19 points on 8-of-13 from the floor and added five rebounds vs. Saint Peter's (Nov. 28) ... produced back-to-back games in double figures against Georgia (Jan. 12) and Texas A&M (Jan. 16) when he combined for 28 points on 12-of-18 shooting ... started final 24 games of the season after that point ... had consecutive double-figure outings vs. Arkansas (Feb. 20) and Kentucky (Feb. 23) when he totaled 23 points on 9-of-16 from the field ... averaged 6.8 points and 5.6 rebounds per game while shooting 52 percent from the floor, including 42 percent from downtown.

HIGH SCHOOL AND PERSONAL DATA: Rated as a four-star prospect by ESPN ... rated as a 3-star by 247Sports, Rivals and Scout ... averaged 15.6 points, 11.2 rebounds and 6.9 blocks per game for Worth County as a senior in 2015-16 under coach Connie Mays ... three-time selection to the Albany Herald's Super Six as a sophomore, junior and senior ... the Rams finished in a three-way tie for first in the Georgia High School Region 1 4A standings ... averaged 19 points, 11.8 rebounds and 6.4 blocks per game for Worth County as a junior in 2014-15, recording several triple-doubles ... two-time All-Area selection by the Albany Herald ... started for the Rams each of his four years in high school ... Georgia Class 4A Sophomore of the Year by Hoopseen ... had a 4.0 GPA in advanced classes and was accepted by the Massachusetts Institute of Technology ... scored a 1670 on his SAT ... had considered Yale, Brown, Oregon State, Stanford and Georgia Tech ... played AAU basketball for the Atlanta Celtics under Horace Neysmith ... full name is Anfernee Keith McLemore ... son of Cinderella Lewis and Feron McLemore ... enrolled in the Harbert College of Business ... signed national letter of intent on Nov. 11, 2015.

McLEMORE'S MISCELLANEOUS STATS													
	2016-17	2017-18	2018-19	2019-20	Career								
Games with 10+ Pts	4	9	10	3	26								
Games with 20+ Pts	0	0	0	0	0								
Games 5+ 3s	0	0	0	0	0								
Games with 5+ Reb	16	14	17	2	49								
Games with 10+ Reb	1	4	2	0	8								
Games with 5+ Ast	0	0	0	0	0								
Games with 10+ Ast	0	0	0	0	0								
Games with 5+ Blk	0	6	0	0	6								
Games with 5+ Stl	0	0	0	0	0								
Double-Doubles	0	3	0	0	3								

BAM TESTING RESULTS

Vertical Jump	34.5″
Approach Vertical	42″
3/4 Court Sprint	3.230
Reaction Shuttle	2.933
Lane Agility Drill	10.786

	CAREER HIGHS
Points	19 (3x) last vs. Saint Peter's (11/28/18)
Rebounds	13 at Dayton (11/29/17)
Field Goals	8 (2x) last vs. Saint Peter's (11/28/18)
Field Goals Att	13 vs. Saint Peter's (11/28/18)
3-Pt. Field Goals	4 (2x) last vs. Mississippi State (3/2/19)
3-Pt. Field Goals Att	7 (2x) last at LSU (2/9/19)
Free Throws	7 at LSU (2/21/17)
Free Throws Att	8 (2x) last vs. North Florida (12/29/18)
Assists	2 (4x) last vs. Georgia Southern (11/5/19)
Blocks	6 (2x) last at Missouri (1/24/18)
Steals	4 vs. North Florida (12/29/18)
Minutes	30 vs. Kentucký (2/14/18)

2	019-	20 M	LEM	ORE	GAME	-BY	-G	AME			
Opp. Start	Min.	FG-A3	BFG-A	FT-A	O-D-T			to e	BLK S	STL F	
GSU	21	1-4	0-1	0-0	0-3-3	2	2	2	0	0	2
Davidson	25	4-5	0-1	4-5	1-4-5	1	0	1	3	1	12
S. Alabama	26	5-9	2-5	2-4	1-3-4	3	1	0	0	0	14
CSUN	18	4-7	2-5	0-0	3-2-5	2	1	0	4	0	10
Colgate											
New Mexico											
Rich/Wisc											
Furman											
Saint Louis											
NC State											
Lehigh											
Lipscomb											
Miss. St.											
Vanderbilt											
Georgia											
Alabama											
Florida											
S. Carolina											
Iowa State											_
Ole Miss											
Kentucky											_
Arkansas											
LSU											
Alabama											
Missouri											
Georgia											
Tennessee											
Ole Miss											
Kentucky											
Texas A&M											
Tennessee											


McLEMORE'S CAREER STATISTICS

Year	GP-GS	Min-Avg	FG-FGA	Pct	3FG-A	Pct	FT-FTA	Pct	Off-Def-TotAvg	PF-FO	Ast	TO	Blk	Stl	Pts	Avg
2016-	-17 32-1	483-15.1	69-101	.683	1-1	1.000	35-58	.603	54-89-1434.5	76-0	5	28	37	13	174	5.4
2017-	18 27-21	525-19.4	74-139	.532	18-46	.391	35-48	.729	49-93-1425.3	70-1	14	24	73	20	201	7.4
2018-	-19 40-34	762-19.1	101-223	.453	37-112	.330	29-47	.617	39-122-1614.0	120-4	10	30	43	29	268	6.7
2019-	-20 4-0	89-22.3	14-25	.560	4-12	.333	6-9	.667	5-12-174.3	8-0	4	3	7	1	38	9.5
TOTA	L 103-56	1859-18.0	258-488	.529	60-171	.351	105-162	.648	147-316-4634.5	274-5	33	85	160	63	681	6.6



DEVAN CAMBRIDGE

6-6 • 190 Fr. • G Nashville, Tenn. (Hillcrest Prep)



HIGH SCHOOL AND PERSONAL DATA: Labeled as a three-star by both Rivals and 247Sports ... tabbed as the No. 8 player in the state of Arizona by 247Sports ... averaged 13 points, 6.5 rebounds, 2.3 blocks and 1.7 steals in 22 games during senior season for Hillcrest Prep in Phoenix, Ariz ... Shot 49 percent from the field, including 38 percent from three ... played on the Nike EYBL circuit with Athletes of Tomorrow, averaging 15.1 points, 5.1 rebounds, 1.3 assists and 1.3 blocks per game in 13 games ... son of Desmond Cambridge and Teon Cotton ... has six siblings: Desmond Jr., Jalon, Jaloni, Jasiah, Jordyn and Kennedy ... father, Desmond Sr., was an all-conference player at Alabama A&M where he set the NCAA record for steals in a season with 160 – a record that still stands after the 2018-19 season – while also averaging 20.7 points per game ... brother, Desmond Jr., is a junior on the basketball team at Nevada ... enrolled in the College of Education.

DAN	4 TECTI	NG RESL	пте

Vertical Jump	31.5″
Approach Vertical	40.5″
3/4 Court Sprint	3.342
Reaction Shuttle	3.440
Lane Agility Drill	11.618

CAREE	ER HIGHS
Points	10 vs. CSUN (11/15/19)
Rebounds	3 vs. Georgia Southern (11/5/19)
Field Goals	4 vs. CSUN (11/15/19)
Field Goals Att	7 vs. CSUN (11/15/19)
3-Pt. Field Goals	2 (2x) last vs. CSUN (11/15/19)
3-Pt. Field Goals Att	4 vs. CSUN (11/15/19)
Free Throws	3 vs. Davidson (11/8/19)
Free Throws Att	5 vs. Davidson (11/8/19)
Assists	<u>-</u>
Steals	1 vs. CSUN (11/15/19)
Blocks	1 vs. Davidson (11/8/19)
Minutes	16 vs. Georgia Southern (11/5/19)

	2	019-2	20 C/	AMBRI	DGE	GAM	E-B\	/- G	AM	E		
Орр.	Start	Min.	FG-A	3FG-A	FT-A	O-D-T		А	TO	BLK	STL I	PTS
GSU		16	2-4	2-3	0-0	1-2-3	3	0	0	0	0	6
Davidso	n	9	1-1	1-1	3-5	0-0-0	4	0	0	1	0	6
S. Alaba	ma	9	0-0	0-0	0-0	0-1-1	0	0	0	0	0	0
CSUN		15	4-7	2-4	0-0	0-2-2	1	0	1	0	1	10
Colgate												
New Me	exico											
Rich/Wi	isc											
Furman												
Saint Lo												
NC State	е											
Lehigh												
Lipscom												
Miss. St.												
Vanderb												
Georgia												
Alabama	а											
Florida												
S. Caroli												
Iowa Sta												
Ole Miss												
Kentuck												_
Arkansa	S											
LSU												_
Alabama												
Missouri												_
Georgia												
Tenness												_
Ole Miss												
Kentucky												
Texas A8												
Tenness	ee											

CAMBRIDGE'S MISCELLANEOUS STATS 2019-20 Career

Games with 10+ Pts	1	1
Games with 20+ Pts	0	0
Games 5+ 3s	0	0
Games with 5+ Reb	0	0
Games with 10+ Reb	0	0
Games with 5+ Ast	0	0
Games with 10+ Ast	0	0
Games with 5+ Blk	0	0
Games with 5+ Stl	0	0
Double-Doubles	0	0

CAMBRIDGE'S CAREER STATISTICS

Year	GP-GS	Min-Avg	FG-FGA	Pct	3FG-A	Pct	FT-FTA	Pct	Off-Def-TotAvg	PF-FO	Ast	TO	Blk	Stl	Pts	Avg
2019-20) 4-0	47-11.8	7-12	.583	5-8	.625	3-5	.600	1-5-61.5	8-0	0	1	1	1	22	5.5
TOTAL	4-0	47-11.8	7-12	.583	5-8	.625	3-5	.600	1-5-61.5	8-0	0	1	1	1	22	5.5

50

AUSTIN WILEY 6-11 • 260 Sr. • C Hoover, Ala. (Calusa Prep)



2018-19 (Junior): Chosen to the Kareem Abdul-Jabbar Award Watch List ... averaged 6.9 points, 4.0 rebounds and 1.3 blocks in 13.0 minutes per game ... played in 29 games, drawing five starts ... shot a team-high 57 percent from the floor ... scored in double figures eight times, including five of his first seven games played ... pulled down 10-plus rebounds twice ... also touted five or more blocks two times ... led the team in blocks 12 times, rebounding seven times and scoring once ... produced three straight double-figure scoring outputs vs. Mississippi College (Nov. 14), Xavier (Nov. 19) and Duke (Nov. 20) where he averaged 14.7 points and 5.3 rebounds per game while shooting at a 67 percent clip ... was one rebound short from a double-double against Saint Peter's (Nov. 28) with 16 points and nine boards ... started five straight games between Dec. 22-Jan. 16 ... secured a double-double with 17 points and 10 rebounds vs. Murray State (Dec. 22) ... played in nine SEC games while battling injury ... shot 60 percent from the floor and touted five blocks in five games in Auburn's historic run to the Final Four ... given the Mike Mitchell Courage Award at the annual end-of-season team banquet.

HIGH SCHOOL AND PERSONAL DATA: Ranked 13th nationally by Scout, 16th by Rivals and 17th by 247Sports ... played on Team USA's gold medal winner at the FIBA Men's U17 World Championship in Zaragoza, Spain in summer of 2016 ... consensus five-star selection ... three-time all-state selection at Spain Park High School in Hoover, Ala. ... averaged 22 points and 12 rebounds as a junior in 2014-15 leading Spain Park to a 24-6 record and the Class 7A state finals under coach Donnie Quinn ... was named the Alabama Sports Writers Association Class 7A Player of the Year as a junior, averaging 27.1 points, 12.1 rebounds and 2.9 blocks ... selected to the ASWA Class 7A All-State first-team and to the AL.com Class 7A Super All-State first-team ... scored his 1,500th point of his high school career during his junior season ... MVP of the Alabama North-South game in August 2016 ... averaged 19 points and 12 rebounds as a sophomore at Spain Park where he was named AL.com Birmingham Player of the Year Award ... selected to the ASWA Class 7A All-State first-team and AL.com Class 7A Super All-State first-team ... averaged 15 points and 10 rebounds as a freshman ... named an honorable mention ASWA Class 6A All-State selection as a freshman ... full name is Austin Jermaine Wiley ... son of former Auburn players, All-American & 1992 USA Olympian Vickie Orr and Aubrey Wiley, who led the SEC in rebounding in 1993-94 ... Vickie helped lead Auburn to two-straight NCAA Championship games in 1988 and 1989 and was inducted into the Alabama Sports Hall of Fame in 2013 ... enrolled in the College of Education ... signed national letter of intent on Nov. 9, 2016.

WILEY'S MISCELLANEOUS STATS									
	2016-17	2018-19	2019-20	Career					
Games with 10+ Pts	8	8	2	18					
Games with 20+ Pts	1	0	0	1					
Games 5+ 3s	0	0	0	0					
Games with 5+ Reb	10	9	3	22					
Games with 10+ Reb	1	2	1	4					
Games with 5+ Ast	0	0	0	0					
Games with 10+ Ast	0	0	0	0					
Games with 5+ Blk	0	2	0	2					
Games with 5+ Stl	0	0	0	0					
Double-Doubles	1	1	0	2					

BAM TESTING RESULTS

31″
35″
3.254
3.036
11.808

	CAREER HIGHS
Points	25 at TCU (1/28/17)
Rebounds	12 at Texas A&M (1/16/19)
Field Goals	11 at TCU (1/28/17)
Field Goals Att	13 (2x) last vs. Saint Peter's (11/28/18)
3-Pt. Field Goals	
3-Pt. Field Goals Att	1 (2x) last vs. Murray State (12/22/18)
Free Throws	11 vs. Alabama (1/21/17)
Free Throws Att	18 vs. Alabama (1/21/17)
Assists	1 (7x) last vs. Florida (3/16/19)
Steals	1 (8x) last at NC State (12/19/18)
Blocks	5 (2x) last vs. Dayton (12/8/18)
Minutes	26 (2x) last vs. Murray State (12/22/18)

			201	9-20	WILE	YGA	ME-B	Y-G	AM	1E			
Орр.	Star	rt	Min. F	G-A	3FG-A	FT-A	O-D-T	ΡF	А	ΤO	BLK	STL I	PTS
GSU		*	20	5-7	0-0	3-5	2-7-9	4	0	5	0	1	12
Davidso	n	*	20	1-2	0-0	3-6	1-9-10	1	0	1	1	0	5
S. Alaba	ma	*	11	0-1	0-0	2-2	0-1-1	5	1	1	0	0	2
CSUN		*	19	3-4	0-0	4-4	0-9-9	1	0	4	2	0	10
Colgate													
New Me	exico)											
Rich/W	isc												
Furman													
Saint Lo	uis												
NC State	е												
Lehigh													
Lipscom	hb												
Miss. St.													
Vanderk	oilt												

Georgia
Alabama
Florida
S. Carolina
Iowa State
Ole Miss
Kentucky
Arkansas
LSU
Alabama
Missouri
Georgia
Tennessee

Ole Miss Kentucky Texas A&M

Tennessee

WILEY'S CAREER STATISTICS

Y	ear	GP-GS	Min-Avg	FG-FGA	Pct	3FG-A	Pct	FT-FTA	Pct	Off-Def-TotAvg	PF-FO	Ast	TO	Blk	Stl	Pts	Avg
2	016-17	23-22	415-18.0	73-125	.584	0-0	.000	56-114	.491	52-56-1084.7	59-1	5	41	31	5	202	8.8
2	018-19	29-5	377-13.0	76-134	.567	0-3	.000	48-84	.571	45-72-1174.0	59-1	2	29	37	6	200	6.9
2	019-20) 4-4	68-17.0	9-14	.643	0-0	.000	12-17	.706	3-26-297.3	11-1	1	11	4	1	30	7.5
T	OTAL	56-31	860-15.4	158-273	.579	0-3	.000	116-215	.540	100-154-2544.5	129-3	8	81	72	12	432	7.7

SEASON STATS



2019-20 Auburn Men's Basketball Combined Team Statistics All games

Page 1/2 as of Nov 17, 2019

Game Records Record Overall Home Away Neutral ALL GAMES 1-0 4-0 2-0 1-0 CONFERENCE 0-0 0-0 0-0 0-0 NON-CONFERENCE 4-0 2-0 1-0 1-0

Team	1st	2nd	ОТ	TOT
Auburn	182	163	0	345
Opponents	140	139	0	279

Team Box Score

No	Player				Tota	I	3-Poi	nt	F-Th	row		Rebo	ounds	5								
NO.	Flayer	GP-GS	MIN	AVG	FG-FGA	FG%	3FG-FGA	3FG%	FT-FTA	FT%	OFF	DEF	тот	AVG	PF	DQ	Α	то	BLK	STL	PTS	AVG
10	DOUGHTY, Samir	4-4	120:57	30.2	22-40	.550	8-18	.444	22-25	.880	7	21	28	7.0	9	0	11	10	1	5	74	18.5
23	OKORO, Isaac	4-4	116:03	29.0	25-39	.641	2-8	.250	9-15	.600	5	12	17	4.3	8	0	8	8	4	2	61	15.3
3	PURIFOY, Danjel	4-4	111:35	27.9	16-35	.457	10-25	.400	3-5	.600	4	14	18	4.5	4	0	6	6	1	3	45	11.3
24	MCLEMORE, Anfernee	4-0	88:53	22.2	14-25	.560	4-12	.333	6-9	.667	5	12	17	4.3	8	0	4	3	7	1	38	9.5
1	JOHNSON, Jamal	4-0	52:10	13.0	7-15	.467	7-12	.583	10-12	.833	3	7	10	2.5	6	0	0	1	0	0	31	7.8
50	WILEY, Austin	4-4	68:28	17.1	9-14	.643	0-0	.000	12-17	.706	3	26	29	7.3	11	1	1	11	4	1	30	7.5
5	MCCORMICK, J'Von	4-4	115:20	28.8	13-34	.382	3-17	.176	1-7	.143	4	12	16	4.0	9	0	27	10	1	3	30	7.5
35	CAMBRIDGE, Devan	4-0	47:33	11.9	7-12	.583	5-8	.625	3-5	.600	1	5	6	1.5	8	0	0	1	1	1	22	5.5
22	FLANIGAN, Allen	4-0	41:17	10.3	5-11	.455	1-2	.500	0-2	.000	1	5	6	1.5	3	0	2	3	1	0	11	2.8
0	JONES, Tyrell	3-0	16:24	5.5	1-5	.200	0-2	.000	1-1	1.000	3	3	6	2.0	2	0	4	3	0	4	3	1.0
4	FRANKLIN, Javon	1-0	01:09	1.2	0-0	.000	0-0	.000	0-0	.000	0	0	0	0.0	0	0	0	0	0	0	0	0.0
14	COOK, Preston	1-0	03:15	3.3	0-1	.000	0-1	.000	0-0	.000	0	1	1	1.0	1	0	0	0	0	0	0	0.0
12	BERMAN, Lior	1-0	01:09	1.2	0-1	.000	0-0	.000	0-0	.000	0	0	0	0.0	0	0	0	0	0	0	0	0.0
13	AKINGBOLA, Babatunde	2-0	08:39	4.3	0-2	.000	0-0	.000	0-0	.000	1	1	2	1.0	3	0	1	1	2	0	0	0.0
20	PARKER, Myles	2-0	01:09	0.6	0-1	.000	0-0	.000	0-0	.000	0	0	0	0.0	0	0	0	0	0	0	0	0.0
21	MACOY, Will	1-0	01:09	1.2	0-0	.000	0-0	.000	0-0	.000	0	0	0	0.0	0	0	0	0	0	0	0	0.0
2	WILLIAMS, Jaylin	1-0	04:50	4.8	0-1	.000	0-0	.000	0-0	.000	0	1	1	1.0	0	0	0	0	1	0	0	0.0
Теа	im										6	4	10					1				
Tot	al	4			119-236	.504	40-105	.381	67-98	.684	43	124	167	41.8	72	1	64	58	23	20	345	86.3
Ор	ponents	4			97-247	.393	32-90	.356	53-71	.746	39	92	131	32.8	83	-	46	57	8	33	279	69.8

Team Statistics

	AUB	OPP
Scoring	345	279
Points per game	86.3	69.8
Scoring margin	+16.5	-
Field goals-att	119-236	97-247
Field goal pct	.504	.393
3 point fg-att	40-105	32-90
3-point FG pct	.381	.356
3-pt FG made per game	10.0	8.0
Free throws-att	67-98	53-71
Free throw pct	.684	.746
F-Throws made per game	16.8	13.3
Rebounds	167	131
Rebounds per game	41.8	32.8
Rebounding margin	+9.0	-
Assists	64	46
Assists per game	16.0	11.5
Turnovers	58	57
Turnovers per game	14.5	14.3
Turnover margin	-0.2	-
Assist/turnover ratio	1.1	0.8
Steals	20	33
Steals per game	5.0	8.3
Blocks	23	8
Blocks per game	5.8	2.0

Team Results

ream nest				
Date	Opponent		Score	Att.
11/05/19	Ga. Southern	W	83-74	8702
11/08/19	vs Davidson	w	76-66	4549
11/12/19	at South Alabama	w	70-69	10068
11/15/19	CSUN	W	116-70	8389