

SCHEDULE/RESULTS

| DATE | OPPONENT | TIME/RESULT |
|---------|---------------------------------------|--------------|
| Nov. 5 | Georgia Southern (SECN) | W, 83-74 |
| Nov. 8 | ! vs. Davidson (CBSSN) | W, 76-66 |
| Nov. 12 | at South Alabama (ESPN+) | W, 70-69 |
| Nov. 15 | % CSUN (SECN) | 6:00 pm |
| Nov. 18 | % Colgate (SECN) | 7:00 pm |
| Nov. 25 | [^] vs. New Mexico (ESPNEWS) | 8:30 pm |
| Nov. 26 | ^ vs. Richmond/Wisconsin | 4:00/6:30 pm |
| Dec. 5 | Furman (SECN) | 8:00 pm |
| Dec. 14 | @ vs. Saint Louis (ESPN2) | 3:00 pm |
| Dec. 19 | NC State (ESPN2) | 8:00 pm |
| Dec. 21 | Lehigh (SECN) | 5:00 pm |
| Dec. 29 | Lipscomb (SECN) | 3:00 pm |
| Jan. 4 | * at Mississippi State (SECN) | 3:30 pm |
| Jan. 8 | * Vanderbilt (SECN) | 8:00 pm |
| Jan. 11 | * Georgia (ESPN/2) | 5:00 pm |
| Jan. 15 | * at Alabama (ESPN2/U) | 8:00 pm |
| Jan. 18 | * at Florida (CBS) | 12:30 pm |
| Jan. 22 | * South Carolina (ESPN2/U) | 6:00 pm |
| Jan. 25 | \$ Iowa State (ESPN/2/U) | 11:00 am |
| Jan. 28 | * at Ole Miss (ESPN/U) | 8:00 pm |
| Feb.1 | * Kentucky (ESPN) | 5:00/7:00 pm |
| Feb. 4 | * at Arkansas (SECN) | 6:00 pm |
| Feb. 8 | * LSU (ESPN/2) | 11:00 am |
| Feb. 12 | * Alabama (ESPN2) | 6:00 pm |
| Feb. 15 | * at Missouri (ESPN2) | 5:00 pm |
| Feb. 19 | * at Georgia (ESPN2/U) | 6:00 pm |
| Feb. 22 | * Tennessee (CBS) | 11:00 am |
| Feb. 25 | * Ole Miss (ESPN/2/SECN) | 6:00 pm |
| Feb. 29 | * at Kentucky (CBS) | 2:45 pm |
| Mar. 4 | * Texas A&M (ESPN2/U) | 6:00 pm |
| Mar. 7 | * Tennessee (ESPN/2) | 11:00 am |

All times Central // * - Southeastern Conference Game ! - Veterans Classic (Annapolis, Md.)

% - Legends Classic Campus Games (Auburn, Ala.) @ - Mike Slive Invitational (Birmingham, Ala.)

\$ - Big 12/SEC Challenge (Auburn, Ala.)



MATCHUP

#22/23 Auburn Tigers (3-0, 0-0 SEC)

Head Coach: Bruce Pearl, 25th season (565-217), 6th season at AU (103-72)



CSUN Matadors (0-3, 0-0 Big West) SUN

Head Coach: Mark Gottfried, 22nd season (415-264), 2nd season at CSUN (13-24)

| Date / Time | Nov. 15, 2019 / 6:00 pm CT Auburn, Ala. / Auburn Arena (9,121) | Series | History |
|-------------|-------------------------------------------------------------------|---------------|---------------|
| TV | SEC Network | Overall | First Meeting |
| PxP | Courtney Lyle | In Auburn | First Meeting |
| Analyst | Barry Booker | In Northridge | - |
| Radio | _AU Sports Network / 93.9 Tiger FM / TuneIn | Neutral Site | - |
| PxP | Andy Burcham | Last Meeting | - |
| Analyst | Sonny Smith | Streak | - |

Friday's matchup is set to be the first meeting is series history between Auburn and CSUN. It is Auburn's first game of the Roman Legends Classic presented by Old Trapper. With its 3-0 start, Auburn has won 15 of its last 16 games dating back to last season.

The Tigers ended last season by winning their last four regular season games before winning four games to win its second SEC Tournament title in program history and then won four games in the NCAA Tournament to advance to their first Final Four.

Auburn is 3-0 to start the season for the second consecutive season and the sixth time since 2000. The Tigers have reached 4-0 in each of the previous six seasons that they started 3-0. Since 2000, Auburn's best start to a season was 7-0 in 2003-04.

The Tigers are looking to achieve a 4-0 start for the second straight season. The last time Auburn began back-to-back campaigns are 4-0 was 1987-88 and 1988-89, coached by current radio analyst Sonny Smith.

Auburn is set to face its fourth-consecutive opponent who was picked to finished third or better in the conference's preseason poll. The Tigers are the only program in the SEC to face four straight top-three teams out of the game. Georgia Southern was picked third in the Sun Belt, Davidson second in the Atlantic 10, South Alabama first in the Sun Belt and CSUN third in the Big West preseason polls.

Isaac Okoro, who hit the game-winning shot at South Alabama with 2.9 seconds left, » became the only Auburn player in the last 15 years with 15 points, six rebounds, six assists, two steals and two blocks in a game.

PROBABLE AUBURN STARTERS

| Pos. | No. | Name | Ht. | Wt. | CI. | Hometown (Last School) | PPG | RPG | APG | Blk | Stl | FG% | FT% |
|------|-----|---------------------|------|-------|------|-----------------------------------------------|------|-----|-----|-----|-----|------|-------|
| F | 3 | Danjel Purifoy | 6-7 | 230 | Sr. | Centreville, Ala. (Hargrave Military Academy) | 9.7 | 5.0 | 2.7 | 1 | 2 | .400 | .750 |
| G | 5 | J'Von McCormick | 6-0 | 185 | Sr. | New Orleans, La. (Lee College) | 9.3 | 4.0 | 3.7 | 1 | 0 | .387 | .143 |
| G | 10 | Samir Doughty | 6-4 | 195 | Sr. | Philadelphia, Pa. (VCU) | 13.7 | 6.7 | 2.7 | 0 | 5 | .480 | .833 |
| F | 23 | Isaac Okoro | 6-6 | 225 | Fr. | Powder Springs, Ga. (McEachern) | 14.7 | 4.0 | 2.7 | 2 | 2 | .630 | .571 |
| С | 50 | Austin Wiley | 6-11 | 260 | Sr. | Hoover, Ala. (Calusa Prep) | 6.7 | 6.7 | 0.3 | 2 | 1 | .600 | .615 |
| G | 0 | Tyrell Jones | 6-1 | 170 | Fr. | Chicago, III. (West Oaks Academy (Fla.)) | 0.0 | 0.0 | 0.3 | 0 | 1 | .000 | .000 |
| G | 1 | Jamal Johnson | 6-4 | 195 R | -So. | Birmingham, Ala. (Memphis) | 7.7 | 2.3 | 0.0 | 0 | 0 | .455 | .800 |
| С | 13 | Babatunde Akingbola | 6-10 | 236 | Fr. | Ogun, Nigeria (McEachern (Ga.)) | 0.0 | 1.0 | 1.0 | 2 | 0 | .000 | .000. |
| G | 22 | Allen Flanigan | 6-5 | 200 | Fr. | Little Rock, Ark. (Parkview Magnet) | 1.3 | 1.0 | 0.3 | 0 | 0 | .333 | .000 |
| F | 24 | Anfernee McLemore | 6-7 | 220 | Sr. | Warwick, Ga. (Worth County) | 9.3 | 4.0 | 1.0 | 3 | 1 | .556 | .667 |
| G | 35 | Devan Cambridge | 6-6 | 190 | Fr. | Nashville, Tenn. (Hillcrest Prep (Ariz.)) | 4.0 | 1.3 | 0.0 | 1 | 0 | .600 | .600 |
| | | | | | | | | | | | | | |

PROBABLE CSUN STARTERS

| Pos. | No. | Name | Ht. | Wt. | CI. | Hometown (Last School) | PPG | RPG | APG | Blk | Stl | FG% | FT% |
|------|-----|----------------------|-----|-----|-----|------------------------------------------------|------|-----|-----|-----|-----|------|------|
| F | 0 | Lance Coleman II | 6-6 | 205 | Jr. | Antioch, Calif. (Fullerton College) | 11.7 | 3.3 | 1.0 | 0 | 2 | .382 | .750 |
| G | 3 | Terrell Gomez | 5-8 | 160 | Jr. | Los Angeles, Calif. (Middlebrooks Academy) | 22.0 | 2.3 | 2.7 | 0 | 2 | .430 | .833 |
| G | 10 | Darius Brown II | 6-1 | 180 | So. | Pasadena, Calif. (Pasadena HS) | 11.3 | 3.7 | 5.0 | 0 | 2 | .519 | .500 |
| F | 11 | Festus Ndumanya | 6-7 | 220 | Fr. | Anambra, Nigeria (Capistrano Valley Christian) | 3.3 | 3.0 | 1.0 | 2 | 0 | .214 | .500 |
| F | 25 | Jared Pearre | 6-9 | 190 | So. | McKinney, Texas (McKinney North HS) | 4.0 | 2.7 | 0.7 | 1 | 1 | .714 | .000 |
| F | 1 | Rodney Henderson Jr. | 6-5 | 185 | Sr. | Carson, Calif. (Santiago Canyon College) | 3.7 | 2.3 | 0.0 | 0 | 0 | .214 | .500 |
| G | 2 | Elijah Harkless | 6-4 | 195 | So. | Rialto, Calif. (Etiwanda HS) | 8.0 | 5.3 | 4.0 | 0 | 5 | .273 | .545 |
| С | 30 | Michael Ou | 6-9 | 230 | So. | Guangdong, China (Menaul School) | 2.7 | 1.7 | 0.3 | 1 | 0 | .600 | .667 |

2019-20 NUMERICAL ROSTER

| No. | Name | Pos. | Ht. | Wt. | CI. | Hometown (Last School) |
|-----|------------------|-------|------|-----|-------|------------------------------------------------|
| 0 | Tyrell Jones | G | 6-1 | 170 | Fr. | Chicago, III. (West Oaks Academy) |
| 00 | Chandler Leopard | G | 6-3 | 185 | Fr. | Athens, Ala. (Athens) |
| 1 | Jamal Johnson | G | 6-4 | 195 | R-So. | Birmingham, Ala. (Memphis) |
| 2 | Jaylin Williams | F | 6-7 | 230 | Fr. | Nahunta, Ga. (Brantley County) |
| 3 | Danjel Purifoy | F | 6-7 | 230 | Sr. | Centreville, Ala. (Hargrave Military Academy) |
| 4 | Javon Franklin | F | 6-7 | 218 | R-So. | Little Rock, Ark. (Holmes CC) |
| 5 | J'Von McCormick | G | 6-0 | 185 | Sr. | Katy, Texas (Lee College) |
| 10 | Samir Doughty | G | 6-4 | 195 | Sr. | Philadelphia, Pa. (VCU) |
| 12 | Lior Berman | G | 6-4 | 205 | Fr. | Birmingham, Ala. (Mountain Brook) |
| 13 | Babatunde Akingb | ola C | 6-10 | 236 | Fr. | Powder Springs, Ga. (McEachern) |
| 14 | Preston Cook | G | 6-4 | 200 | So. | Auburn, Ala. (Auburn) |
| 20 | Myles Parker | F | 6-8 | 200 | So. | Madison, Ala. (Madison Academy) |
| 21 | Will Macoy | G | 6-4 | 200 | Sr. | Birmingham, Ala. (Vestavia Hills) |
| 22 | Allen Flanigan | G/F | 6-5 | 200 | Fr. | Little Rock, Ark. (Parkview Magnet) |
| 23 | Isaac Okoro | F | 6-6 | 225 | Fr. | Powder Springs, Ga. (McEachern) |
| 24 | Anfernee McLemo | re F | 6-7 | 220 | Sr. | Warwick, Ga. (Worth County) |
| 33 | Chase Maasdorp | G | 6-0 | 175 | So. | Lakewood Ranch, Fla. (The Out-of-Door Academy) |
| 35 | Devan Cambridge | G/F | 6-6 | 190 | Fr. | Nashville, Tenn. (Hillcrest Prep) |
| 50 | Austin Wiley | С | 6-11 | 260 | Sr. | Hoover, Ala. (Calusa Prep) |
| 54 | Thomas Collier | F | 6-9 | 215 | Sr. | Birmingham, Ala. (Briarwood Christian) |

Head Coach: Bruce Pearl (6th season) Assistant Coach: Ira Bowman (2nd season) Assistant Coach: Wes Flanigan (2nd season) Assistant Coach: Steven Pearl (6th season) Director of Operations: Chad Prewett (6th season) Assistant Director of Operations: Mike Burgomaster (4th season) Athletic Trainer: Clark Pearson (11th season) Strength & Conditioning Coach: Damon Davis (11th season) Director of Player Development: Marquis Daniels (2nd season) Video Coordinator: Ian Borders (2nd season)

2019-20 ALPHABETICAL ROSTER

| No. | Name | Pos. | Ht. | Wt. | CI. |
|-----|--------------------|------|------|-----|-------|
| 13 | Babatunde Akingbol | аC | 6-10 | 236 | Fr. |
| 12 | Lior Berman | G | 6-4 | 205 | Fr. |
| 35 | Devan Cambridge | G/F | 6-6 | 190 | Fr. |
| 54 | Thomas Collier | F | 6-9 | 215 | Sr. |
| 14 | Preston Cook | G | 6-4 | 200 | So. |
| 10 | Samir Doughty | G | 6-4 | 195 | Sr. |
| 22 | Allen Flanigan | G/F | 6-5 | 200 | Fr. |
| 4 | Javon Franklin | F | 6-7 | 218 | R-So. |
| 1 | Jamal Johnson | G | 6-4 | 195 | R-So. |
| 0 | Tyrell Jones | G | 6-1 | 170 | Fr. |
| 00 | Chandler Leopard | G | 6-3 | 185 | Fr. |
| 21 | Will Macoy | G | 6-4 | 200 | Sr. |
| 33 | Chase Maasdorp | G | 6-0 | 175 | So. |
| 5 | J'Von McCormick | G | 6-0 | 185 | Sr. |
| 24 | Anfernee McLemore | F | 6-7 | 220 | Sr. |
| 23 | Isaac Okoro | F | 6-6 | 225 | Fr. |
| 20 | Myles Parker | F | 6-8 | 200 | So. |
| 3 | Danjel Purifoy | F | 6-7 | 230 | Sr. |
| 50 | Austin Wiley | С | 6-11 | 260 | Sr. |
| 2 | Jaylin Williams | F | 6-7 | 230 | Fr. |

ROSTER BY CLASS

Freshmen (8) - Babatunde Akingbola, Lior Berman, Devan Cambridge, Allen Flanigan, Tyrell Jones, Chandler Leopard, Isaac Okoro, **Jaylin Williams**

Sophomores (5) - Preston Cook, Javon Franklin, Jamal Johnson, Chase Maasdorp, Myles Parker

Juniors (0)

Seniors (7) - Thomas Collier, Samir Doughty, Will Macoy, J'Von McCormick, Anfernee McLemore, Danjel Purifoy, Austin Wiley

PRONUNCIATION GUIDE

Centreville, Ala. (Hargrave Military Academy)

Lakewood Ranch, Fla. (The Out-of-Door Academy)

BABATUNDE AKINGBOLA

bah-bah-TOON-day AH-king-boh-luh LIOR Berman LEE-oar SAMIR DOUGHTY SAH-meer DOW-tee JAVON Franklin JAY-vahn J'VON McCormick JAY-vahn **ANFERNEE** McLemore ANN-fur-knee Isaac OKORO oh-CORE-oh DANJEL PURIFOY DAN-jel PURE-a-foy

QUICK FACTS

UNIVERSITY INFORMATION

Hometown (Last School) Powder Springs, Ga. (McEachern) Birmingham, Ala. (Mountain Brook) Nashville, Tenn. (Hillcrest Prep) Birmingham, Ala. (Briarwood Christian)

> Auburn, Ala. (Auburn) Philadelphia, Pa. (VCU)

Athens, Ala. (Athens)

Katy, Texas (Lee College) Warwick, Ga. (Worth County)

Hoover, Ala. (Calusa Prep) Nahunta, Ga. (Brantley County)

Little Rock, Ark. (Parkview Magnet) Little Rock, Ark. (Holmes CC) Birmingham, Ala. (Memphis) Chicago, III. (West Oaks Academy)

Birmingham, Ala. (Vestavia Hills)

Powder Springs, Ga. (McEachern) Madison, Ala. (Madison Academy)

| Location | Auburn, Ala. |
|--------------|----------------------------|
| Founded | 1856 |
| Enrollment _ | 29,776 |
| Nickname | Tigers |
| Colors | Burnt Orange and Navy Blue |
| Conference . | Southeastern (SEC) |

ADMINISTRATION

| Interim President | Dr. Jay Gogue |
|------------------------|---------------|
| Director of Athletics_ | Allen Greene |
| Athletics Phone | 855-282-2010 |

BASKETBALL STAFF INFORMATION

| Head Coach | Bruce Pearl |
|-----------------------------|----------------------|
| Head Coach Alma Mater | Boston College '82 |
| Career Record | |
| Seasons | |
| Record at Auburn | 102-72 (.586) |
| Seasons | 5 |
| Assistant Coach | Ira Bowman |
| Alma Mater | |
| Assistant Coach | |
| Alma Mater | |
| Assistant Coach | |
| Alma Mater | Tennessee '10 |
| Director of Operations | Chad Prewett |
| Alma Mater | |
| Assistant Director of Ops | Mike Burgomaster |
| Alma Mater | Miami '16 |
| Athletic Trainer | Clark Pearson |
| Alma Mater | Kentucky '96 |
| Strength & Conditioning Co | bach Damon Davis |
| Alma Mater | Western Illinois '03 |
| Director of Player Developm | ent Marquis Daniels |
| Alma Mater | Auburn '03 |
| Video Coordinator | |
| Alma Mater | |

PROGRAM INFORMATION

| First Year of Basketball | 1905-06 |
|--------------------------|----------------------|
| All-Time Record | _1353-1190-1 (.532) |
| All-Time SEC Record | 599-735 (.449) |
| SEC Championships | 3 (1960, 1999, 2018) |
| SEC Tournament Titles | 2 (1985, 2019) |
| NCAA Tournament Appeara | nces10 |
| NCAA Tournament Record _ | 17-10 |
| All-Americans | 13 |
| All-SEC Selections | 93 |
| | |

TEAM INFORMATION

| 2018-19 Record | 30-10 |
|--------------------------------|-------------------|
| SEC Record / Finish | 11-7 / 4th |
| Home / Away / Neutral | 15-2 / 5-6 / 10-2 |
| Associated Press Final Ranking | 14 |
| USA Today Final Ranking | 5 |
| Letterwinners Returning / Lost | 10 / 6 |
| Starters Returning / Lost | 2/3 |
| Newcomers | 8 |

ATHLETICS COMMUNICATIONS

| Associate A | DI | Kirk Sampson |
|--------------|-----------------------|--------------|
| Associate Di | rector (MBB Contact)_ | Cody Voga |
| Cell | 33 | 34-750-9023 |
| Email_ | voga | @auburn.edu |

SOCIAL MEDIA

@AuburnMBB

#WarEagle

BRUCE PEARL

Head Coach 6th year at Auburn • 103-72 25th year overall • 565-217



•7 National Coach of the Year Awards

 \bullet 2006 Basketball Times, CBS sportsline, Sporting News National Coach of the Year

- 2008 SEC Co-Coach of the Year
- · 2008 Rupp Cup Co-winner
- · 2006 & 2008 AP SEC Coach of the Year

• Has advanced to postseason play in 20 of 24 years as a head coach

• Set single-season wins records at four different schools (29 at Southern Indiana in 1995; 26 at Wisconsin-Milwaukee in 2005; 31 at Tennessee in 2008; 30 at Auburn in 2019)

• Bruce Pearl's teams have led their conference in scoring 17 of the 24 years that he has been a head coach. His squads were the SEC's scoring champion in four of his six seasons at Tennessee, averaging 77.4 ppg while allowing 70.5 ppg

• One of 12 coaches to lead three different DI programs to the Sweet 16, joining Rick Barnes, Gene Bartow, John Calipari, Lon Kruger, Frank McGuire, Ralph Miller, Rick Pitino, Bill Self, Tubby Smith, Eddie Sutton and Bruce Weber. Including his stint at DII Southern Indiana, Pearl is one of only three coaches to take four programs (with three at the DI level) to the Sweet 16, joining Lon Kruger and Eddie Sutton

• With the win over Kentucky that sent Auburn to its first Final Four in program history, Pearl notched his 100th win as head coach of the Tigers. He is the first coach in Auburn history to have 100 wins in his first five seasons

• Bruce Pearl is the 11th coach in SEC history to win four conference crowns (overall or division) in a 10-year span. He is on the same list as Adolph Rupp (UK), Babe McCarthy (MSU), Billy Donovan (UF), Dale Brown (LSU), Joe Hall (UK), John Calipari (UK), Nolan Richardson (ARK), Rick Pitino (UK), Rick Stansbury (MSU) and Tubby Smith (UK)

• Auburn sold out of season tickets for the fifth straight time in 2018-19, all under Pearl, to continue the school record streak. Prior to Pearl, the only other time the Tigers sold out of season tickets came was 1999-2000

• Auburn welcomed 138,650 fans inside Auburn Arena for the 2018-19 season. The total is the highest ever recorded in Auburn Arena history

• In 24 full years as a head coach, Bruce Pearl's teams have finished either first or second in conference play 16 times

• At the Division I level, Pearl's teams have topped the 100-point mark 18 times, including a high of 124 in 2009 as well as 121 in the 2007 NCAA Tournament. In his second year as a coach at Southern Indiana the team averaged 101.7 ppg

• In the past three seasons, Auburn has the best non-conference record in the SEC during the regular season at 34–5 (.872), while scheduling regular NCAA Tournament teams in Arizona, Dayton, Duke, Middle Tennessee, Murray State, Oklahoma, Texas Tech, UConn and Xavier

| HEAD COACHING RECORD | | | |
|----------------------|------------------|---------|-----------------------|
| Year | School | Record | Postseason |
| 1992-93 | Southern Indiana | 22-7 | NCAA Region 3rd Place |
| 1993-94 | Southern Indiana | 28-4 | NCAA Runner-Up |
| 1994-95 | Southern Indiana | 29-4 | NCAA Champions |
| 1995-96 | Southern Indiana | 25-4 | NCAA Sweet 16 |
| 1996-97 | Southern Indiana | 23-5 | NCAA First Round |
| 1997-98 | Southern Indiana | 27-6 | NCAA Sweet 16 |
| 1998-99 | Southern Indiana | 26-6 | NCAA Sweet 16 |
| 1999-00 | Southern Indiana | 25-6 | NCAA Sweet 16 |
| 2000-01 | Southern Indiana | 26-4 | NCAA First Round |
| | Total | 231-46 | |
| 2001-02 | Milwaukee | 16-13 | - |
| 2002-03 | Milwaukee | 24-8 | NCAA First Round |
| 2003-04 | Milwaukee | 20-11 | NIT First Round |
| 2004-05 | Milwaukee | 26-6 | NCAA Sweet 16 |
| | Total | 86-38 | |
| 2005-06 | Tennessee | 22-8 | NCAA Second Round |
| 2006-07 | Tennessee | 24-11 | NCAA Sweet 16 |
| 2007-08 | Tennessee | 31-5 | NCAA Sweet 16 |
| 2008-09 | Tennessee | 21-13 | NCAA First Round |
| 2009-10 | Tennessee | 28-9 | NCAA Elite Eight |
| 2010-11 | Tennessee | 19-15 | - |
| | Total | 145-61 | |
| 2014-15 | Auburn | 15-20 | - |
| 2015-16 | Auburn | 11-20 | - |
| 2016-17 | Auburn | 18-14 | - |
| 2017-18 | Auburn | 26-8 | NCAA Second Round |
| 2018-19 | Auburn | 30-10 | NCAA Final Four |
| 2019-20 | Auburn | 3-0 | |
| | Total | 103-72 | |
| | Career | 565-217 | |

• His teams have been just as successful off the court as Auburn has had 23 graduates in five years – the most in the SEC. In 2018, Auburn received an Academic Progress Rate Public Recognition Award marking the first time the Tigers have been honored since the award began tracking data in 2004. The NCAA annually honors teams earning multiyear Academic Progress Rates in the top 10 percent of all squads in each sport

• Auburn recently secured its third perfect APR score of 1,000 in mid-May, something that has never been accomplished in program history

• In the past four years, Auburn men's basketball has averaged an APR of 995 (out of 1,000). In the previous four seasons before Pearl and his staff arrived, Auburn's APR average score was 940

• Bruce Pearl has raised over \$1 million in only five golf tournaments at Auburn. Pearl and his wife, Brandy, have remarkably raised \$770,000 in the last three years benefitting Children's Harbor in Birmingham through the Bruce Pearl Fore the Children Golf Classic. The mission of Children's Harbor is to help children with serious illness and their families. Over \$200,000 was raised in the Bruce, Barkley & Basketball Golf Classic Oct. 23-24, 2016, benefitting the Auburn Basketball program

• Pearl started AUTLIVE at Auburn in 2015-16 to benefit cancer patients in the fight to beat cancer. AUTLIVE raises the awareness of cancer prevention and detection while t-shirt sales and donations raise money to benefit cancer patients. He initiated the OUTLIVE program in 2009 at Tennessee in recognition of former Vol Chris Lofton, who beat testicular cancer through early diagnosis and treatment and went on to play the entire 2007-08 season while recovering from his battle with the disease

• The Bruce Pearl Family Foundation in conjunction with L5 Foundation, an organization dedicated to addressing the essential and basic needs of cancer patients, donated \$20,000 to five charities in a ceremony in Knoxville in August 2015

• The Pearl family announced on Feb. 27, 2007, a \$100,000 donation to endow a scholarship in the name of former Tennessee player Dane Bradshaw. The Dane Bradshaw Athletic Scholarship Endowment is awarded to the male or female student-athlete at UT who best epitomizes the characteristics of the 2006-07 senior captain

TOP PERFORMANCES UNDER PEARL AT AUBURN

MOST POINTS TEAM

- 1. 119, vs. Northwestern State (Nov. 27, 2015) 119, vs. Winthrop (Nov. 24, 2017)
- 3. 117, vs. Coastal Carolina (Dec. 15, 2016)
- 4. 105, vs. Louisiana (Nov. 21, 2014)
- 5. 103, vs. Mississippi College (Nov. 14, 2018)

MOST POINTS INDIVIDUAL

- 1. 34, Bryce Brown vs. Dayton (Dec. 8, 2018)
- 31, Bryce Brown vs. Norfolk State (Nov. 10, 2017)
 31, Mustapha Heron vs. Winthrop (Nov. 24, 2017)
 31, Jared Harper at UAB (Dec. 15, 2018)
- 29, Antoine Mason at Kentucky (Feb. 21, 2015)
 29, KT Harrell vs. LSU (Mar. 13, 2015)
 29, Bryce Brown vs. South Carolina (Mar. 3, 2018)

MOST REBOUNDS TEAM

- 1. 66, vs. Mississippi College (Nov. 14, 2018)
- 2. 52, vs. Gardner-Webb (Dec. 6, 2017)
- 3. 51, vs. Eastern Kentucky (Nov. 17, 2016)
- 51, at UConn (Dec. 23, 2016)
- 5. 50, at Texas A&M (Jan. 16, 2019)

MOST REBOUNDS INDIVIDUAL

- 1. 19, Cinmeon Bowers at Middle Tennessee (Dec. 12, 2015)
- 2. 18, Cinmeon Bowers vs. Alabama (Jan. 19, 2016)
- Cinmeon Bowers vs. Ole Miss (Feb. 20, 2016)
 17, Cinmeon Bowers vs. Milwaukee (Nov. 14, 2014)
 17, Cinmeon Bowers vs. Winthrop (Dec. 17, 2014)
 17, Cinmeon Bowers vs. Mississippi State (Jan. 21, 2015)
 - 17, Horace Spencer vs. Mississippi College (Nov. 14, 2018)

MOST 3-POINTERS TEAM

- 1. 21, vs. Coastal Carolina (Dec. 15, 2016)
- 2. 18, vs. South Alabama (Nov. 6, 2018)
- 3. 17, vs. North Carolina (Mar. 29, 2019)
 - 17, vs. Arkansas (Feb. 20, 2019) 17, vs. Northwestern State (Nov. 27, 2015)
 - 17, vs. Vanderbilt (Feb. 3, 2018)

MOST 3-POINTERS INDIVIDUAL

- 1. 9, Bryce Brown at Arkansas (Feb. 17, 2016)
- 2. 8, Kareem Canty at Middle Tennessee (Dec. 12, 2015) 8, Bryce Brown vs. South Carolina (Mar. 3, 2018)
- 7, KT Harrell vs. Coastal Carolina (Dec. 5, 2014)
 7, Bryce Brown at Ole Miss (Jan. 9, 2019)
 7, Bryce Brown vs. Kansas (Mar. 23, 2019)

MOST FT MADE TEAM

- 1. 31, vs. Arkansas (Feb. 10, 2015)
- 31, at Arkansas Feb. 27, 2018)
- 3. 30, at South Carolina (Feb. 17, 2018)
- 4. 29, vs. Georgia (Feb. 24, 2016) 29, vs. Ole Miss (Jan. 9, 2017)

MOST FT MADE INDIVIDUAL

- 1. 15, KT Harrell vs. Georgia (Mar. 3, 2015)
- 15, Jared Harper at UAB (Dec. 15, 2018)
- 3. 14, Jared Harper vs. Ole Miss (Jan. 7, 2017)
- 12, Desean Murray vs. Ole Miss (Jan. 9, 2018)
 12, Jared Harper vs. South Carolina (Mar. 15, 2019)

MOST FT ATTEMPTED TEAM

- 1. 42, vs. Eastern Kentucky (Nov. 17, 2016)
- 42, vs. Alabama (Jan. 21, 2017)
- 40, vs. Arkansas (Feb. 10, 2015)
 40, vs. Alabama (Jan. 19, 2016)
- 39, vs. Milwaukee (Nov. 14, 2014)
 39, vs. Georgia (Feb. 24, 2016)
 39, vs. Georgia State (Nov. 14, 2016)
 39, at South Carolina (Jan. 24, 2017)
 39, vs. Florida (Feb. 14, 2017)

MOST FT ATTEMPTED INDIVIDUAL

- 18, Cinmeon Bowers vs. Missouri (Jan. 10, 2015)
 18, KT Harrell vs. LSU (Mar. 13, 2015)
 18, Austin Wiley vs. Alabama (Jan. 21, 2017)
- Ausuri Wiley Vs. Alabama (Jan. 21, 2017)
 17, Jared Harper vs. Ole Miss (Jan. 7, 2017)
- 5. 16, Cinmeon Bowers vs. LSU (Feb. 2, 2016)
- 16, Jared Harper at UAB (Dec. 15, 2018)

MOST ASSISTS TEAM

- 1. 25, vs. Saint Peter's (Nov. 28, 2018)
- 2. 24, vs. South Alabama (Nov. 6, 2018)
- 23, vs. Northwestern State (Nov. 27, 2015)
 23, vs. USC Upstate (Nov. 29, 2016)
 23, at TCU (Jan. 28, 2017)
 23, vs. North Florida (Dec. 29, 2018)

MOST ASSISTS INDIVIDUAL

- 1. 14, Jared Harper vs. Vanderbilt (Feb. 3, 2018)
- 2. 13, Jared Harper vs. South Alabama (Nov. 6, 2018)
- 3. 13, Jared Harper vs. North Carolina (Mar. 29, 2019)
- 10, Kareem Canty vs. Northwestern State (Nov. 27, 2015)
 10, Jared Harper vs. Gardner-Webb (Dec. 6, 2017)
 10, Jared Harper vs. Murray State (Dec. 22, 2018)
 10, Jared Harper vs. North Florida (Dec. 29, 2018)

MOST STEALS TEAM

- 1. 20, vs. North Florida (Dec. 29, 2018)
- 2. 16, vs. Saint Peter's (Nov. 28, 2018)
- 14, vs. Georgia (Jan. 20, 2018)
 14, vs. Alabama (Feb. 21, 2018)
 14, vs. Mississippi College (Nov. 14, 2018)
 14, vs. Florida (Mar. 16, 2019)
 14, vs. Tennessee (Mar. 17, 2019)

MOST STEALS INDIVIDUAL

- 5, K.C. Ross-Miller vs. Oregon State (Nov. 26, 2014)
 5, K.C. Ross-Miller vs. Middle Tennessee (Dec. 29, 2014)
 5, Antoine Mason at LSU (Feb. 5, 2015)
 5, Malik Dunbar vs. UNC Asheville (Dec. 4, 2018)
 - 5, Chuma Okeke vs. Murray State (Dec. 22, 2018)
 - 5, Chuma Okeke vs. North Florida (Dec. 29, 2018)

MOST BLOCKS TEAM

- 1. 12, at Missouri (Jan. 10, 2017) 12, vs. UNC Asheville (Dec. 4, 2018)
- 11, vs. Boston College (Dec. 12, 2016)
 10, vs. Gardner-Webb (Dec. 6, 2017)
 10, at Murray St. (Dec. 19, 2017)
 10, vs. Cornell (Dec. 30, 2017)

MOST BLOCKS INDIVIDUAL

- 1. 7, Horace Spencer at Arkansas (Feb. 17, 2016)
- 6, Horace Spencer vs. Oklahoma State (Jan. 30, 2016)
 6, Horace Spencer vs. Boston College (Dec. 12, 2016)
 6, Anfernee McLemore vs. Gardner-Webb (Dec. 6, 2017)
 6, Anfernee McLemore at Missouri (Jan. 24, 2018)

AUBURN VS. CSUN SERIES

» Friday's game is set to be the first in series history between Auburn and CSUN.

» The Tigers are 4-2 against teams from the currently-constructed Big West Conference having defeated Hawai'i twice and Cal State Fullerton and Long Beach State once.

» Auburn head coach Bruce Pearl and CSUN head coach Mark Gottfried have squared off six times, each having won three times. Coach Pearl was 1-0 while at Milwaukee and 2-3 at Tennessee against Gottfried's Alabama teams. The last three meetings between the two heach coaches have been decided by a total of 13 points.

EVERYBODY EATS

» In all three of Auburn's games to begin the season, four players have scored in double figures. In total, seven different players have reached the 10-point plateau so far this season.

DOUGHTY DOUBLE-DOUBLE

» In Auburn's win at South Alabama, Samir Doughty scored 10 points and tied a career-high with 10 rebounds. It was Doughty's second career double-double and first as a member of the Auburn Tigers. The Philadelphia, Pa. native had 10 points and 10 assists against Saint Joe's while suiting up for VCU on Feb. 14, 2017. Doughty's 10 rebounds matched his output vs. Dayton on Dec. 8, 2018.

LOCKDOWN D

» Auburn showed its strength on defense in its last game, a 76-66 triumph over Davidson in the 2019 Veterans Classic in Annapolis, Md.

» Coming into the game, Davidson guards Kellan Grady and Jon Axel Gudmunsson averaged 17.3 and 16.9 points per game in the 2018-19 season. The two guards who are on the watch list for national player of the year were held to just 13 combined points on 4-of-17 from of the floor, led by the backcourt defense of Samir Doughty, J'Von McCormick and Isaac Okoro. It is the first time in their careers that both Grady and Gudmundsson were both held in single digits in the same game.

PLAYER TO WATCH: SAMIR DOUGHTY

Auburn guard Samir Doughty has stepped up in his new role being one of the top go-to options for the Tigers this season. The senior is averaging 13.7 points per game, good for second on the team, and also is tied for the team lead with 6.7 rebounds per contest. Doughty is coming off his second career double-double in which he had 10 points and 10 rebounds at South Alabama.



HOT START

» With its 3-0 start, Auburn has won 15 of its last 16 games dating back to last season. The Tigers ended last season by winning their last four regular season games before winning four games to win its second SEC Tournament title in program history and then won four games in the NCAA Tournament to advance to their first Final Four.

» Auburn is 3-0 to start the season for the second consecutive season and the sixth time since 2000. The Tigers have reached 4-0 in each of the previous six seasons that they started 3-0. Since 2000, Auburn's best start to a season was 7-0 in 2003-04.

» The Tigers are looking to achieve a 4-0 start for the second straight season. The last time Auburn began back-to-back campaigns are 4-0 was 1987-88 and 1988-89, coached by current radio analyst Sonny Smith.

WHAT'S RETURNING?

» Auburn returns just two starters from last season's Final Four and SEC Tournament championship winning team in Samir Doughty and Anfernee McLemore.

» The Tigers return just 32 percent of their 3,188 points from a season ago. Auburn lost five of its top eight scorers, including its top three from last year's team.

WILEY PICKED PRESEASON ALL-SEC

» Austin Wiley was chosen Preseason Second Team All-SEC by the league's coaches. He was one of 20 players chosen to the annual list.

» In 29 games last season, Wiley averaged 6.9 points and 4.0 rebounds per game to go along with 37 blocks. The senior shot a team-best 57 percent from the floor and scored in double figures eight times.

TALE OF THE TAPE

| | æ | SUN |
|-------------------------|------|-------|
| Scoring Offense | 76.3 | 73.0 |
| Scoring Defense | 69.7 | 92.7 |
| Scoring Margin | +6.7 | -19.7 |
| FG Pct | 475 | .430 |
| FG Pct. Defense | 415 | .516 |
| 3-pt. FG Pct | 329 | .397 |
| 3-pt. FG Pct. Defense | 344 | .406 |
| FT Pct | 634 | .610 |
| Rebounds Per Game | 38.3 | 31.3 |
| Opp. Rebounds Per Game | 32.7 | 39.0 |
| Rebound Margin | +5.7 | -7.7 |
| Assists Per Game | 12.3 | 15.0 |
| Turnovers Per Game | 15.7 | 15.7 |
| Opp. Turnovers Per Game | 14.3 | 12.3 |
| Turnover Margin | 1.4 | -3.3 |
| Assist/Turnover Ratio | 0.8 | 1.0 |
| Steals Per Game | 4.0 | 4.3 |
| Blocks Per Game | 4.0 | 1.7 |

TOTAL +/-

| | Last Game | Season | Avg. |
|----------------|-----------|--------|------|
| #0 Jones | +0_ | 7 | 3.5 |
| #1 Johnson | +0_ | +3 _ | +1.0 |
| #2 Williams | +0_ | +0 | +0.0 |
| #3 Purifoy | | +13 | +4.3 |
| #4 Franklin | +0_ | +0 | +0.0 |
| #5 McCormick | +9 | +23 | +7.7 |
| #10 Doughty | 7_ | +19 | +6.3 |
| #13 Akingbola | +4 | +4 | +4.0 |
| #22 Flanigan | +14 | +12 | +4.0 |
| #23 Okoro | +9 | +19 | +6.3 |
| #24 McLemore | +2 | +3 | +1.0 |
| #35 Cambridge_ | 12 | +3 | +1.0 |
| #50 Wiley | 5_ | +8 _ | +2.7 |

PRE-GAME QUOTES

Head Coach Bruce Pearl

On the start to the season...

"Every season is a journey. Every team is different and you can see where we are, and you can see how far we need to go. It's nice to be able to win along the way, but obviously we've got to get a lot better if we're going to be able to beat the people that are on our schedule later on in the season."

On what Babatunde Akingbola is working on... "Having more confidence offensively. He's got great defensive confidence, but he doesn't have a lot of confidence offensively. That will come to him through experience. He is a better offensive player than he gives himself credit for."

On transfers sitting out a year (Jamal Johnson)... "It helps a lot. I think guys transferring and sitting out a year is a great tool for them to develop personally and get ahead academically. Jamal had a lot of catching up to do physically. He was behind strength-wise and in regards to his physical development. He had some injuries when he was younger with his hips and his knees and things like that, so last year was a great chance for him to just get physically better."

THE GREATEST SEASON EVER

» The Tigers reached the Final Four for the first time in program history. Auburn is the first program from the state of Alabama to reach the Final Four.

» Auburn became the only team to defeat Kansas, Kentucky and North Carolina - the three winningest programs in NCAA history - in consecutive games in NCAA Tournament history.

» The Tigers won four games in four days to capture their second SEC Tournament title (1985) all-time.

» Auburn set a program record with 30 wins in the 2018-19 season.

» Auburn broke the SEC record with 454 3-pointers as a team. The record was held previously by the 1995 Arkansas team with 361. The Tigers finished only 10 3-pointers away from matching the NCAA record of 464 currently held by the 2018 Villanova squad.

» The Tigers made their 10th NCAA Tournament appearance in program history and first in back-to-back seasons since 1999-2000. Auburn is 16-10 all-time in NCAA Tournament play.

» The Tigers won four straight games over AP Top-10 teams for the first time in program history following wins against No. 5 and No. 8 Tennessee, No. 3 North Carolina and No. 7 Kentucky. Auburn won five straight over top-25 opponents for the first time ever during its historic March run, which including triumphs over No. 5 and No. 8 Tennessee, No. 17 Kansas, No. 3 North Carolina and No. 7 Kentucky.

AS GOOD AS IT HAS EVER BEEN

» Auburn finished the 2018-19 season 30-10 after making the first Final Four appearance in program history, breaking the 1998-99 Tigers' program record of 29 victories. Auburn has compiled a 56-18 (.757) record over the last two seasons, including a 24-12 (.667) mark in the SEC. The Tigers went 26-8 and claimed the third regular-season SEC championship (1960, 1999 and 2018) in program history with a 13-5 conference record last season before advancing to the second round of the NCAA Tournament.

This is the third time in program history that » the Tigers have won 20-plus games in at least two straight seasons. It is the first time Auburn has strung together back-to-back seasons with 25-plus wins and the Tigers' set a new program record with its 30th win of the season in the Elite Eight against Kentucky. They strung together three-straight 20-win seasons from 1983-84 to 1985-86, winning 20 games in 1983-84 and 22 games in 1984-85 and 1985-86. After winning a program record 29 games in 1998-99, Auburn won 24 games in 1999-2000. The Tigers' 56 wins the last two seasons are a new school record, surpassing the old mark of 53 wins in 1998-99 and 1999-2000, Auburn, Kentucky and Tennessee are the only three SEC teams that have won at least 26 games in each of the last two seasons. Auburn won 18 games two years ago and currently has won 74 games in the last three seasons, which is a program record for wins in a three-year stretch. The Tigers won 71 games from the 1998-99 season to the 2000-01 season.

2017-18: 26 overall wins 2018-19: 30 overall wins

1998-99: 29 overall wins 1999-2000: 24 overall wins

1983-84: 20 overall wins 1984-85: 22 overall wins 1985-86: 22 overall wins

| Most Wins in a Two-Year | Period |
|-------------------------|--------|
| Seasons | Wins |
| 2017-18 & 2018-19 | 56 |
| 1998-99 & 1999-2000 | 53 |

Most Wins in a Three-Year Period Seasons Wins

| 74 |
|----|
| 71 |
| 9 |
| 64 |
| 52 |
| 61 |
| |

Most Wins in Program History

| Year | Record | Year | Record | |
|---------|--------|-----------|--------|--|
| 2018-19 | 30-10 | 1999-2000 | 24-10 | |
| 1998-99 | 29-4 | 2002-03 | 22-12 | |
| 2017-18 | 26-8 | 1985-86 | 22-11 | |
| 2008-09 | 24-12 | 1984-85 | 22-12 | |

Teams with 26+ Wins Last Two Seasons

| Team | 2017-18 | 2018-19 | Total |
|----------------|---------|---------|-------|
| Virginia | 31 | 35 | 66 |
| Gonzaga | 32 | 33 | 65 |
| Michigan | 33 | 30 | 63 |
| Michigan State | 30 | 32 | 62 |
| Villanova | 36 | 26 | 62 |
| Duke | 29 | 32 | 61 |
| Houston | 27 | 33 | 60 |
| Buffalo | 27 | 32 | 59 |
| Cincinnati | 31 | 28 | 59 |
| Nevada | 29 | 29 | 58 |
| New Mexico Sta | te 28 | 30 | 58 |
| Texas Tech | 27 | 31 | 58 |
| Kansas | 31 | 26 | 57 |
| Tennessee | 26 | 31 | 57 |
| Auburn | 26 | 30 | 56 |
| Kentucky | 26 | 30 | 56 |
| Purdue | 30 | 26 | 56 |

KENPOM.COM CORNER

| Adjusted Efficiency Margin | | | | |
|------------------------------------------------------------------------------------------------------|-------------------------------------------------------------------------------------------------|--------------------------------------------------------------------------------------------------------------------------------------------------------------------------------------------------|--|--|
| SEC | NCA | A | | |
| 4th | 30 | th | | |
| Adjusted Offensive Efficiency Points scored per 100 possessions | | | | |
| SEC | NCA | A | | |
| 5th | 22r | nd | | |
| Adjusted Defensive Efficiency Points allowed per 100 possessions Value SEC NCAA 90.35th44th | | | | |
| 27 26 26 27 | 29 28 29 27 | 56 54 54 54 52 | | |
| | SEC 4th diper 100 pr SEC 5th diper 100 pr SEC SEC 5th 27 26 26 | SEC NCA _4th30 ffensive Efficiency d per 100 possessions SEC NCA _5th22r efensive Efficiency d per 100 possessions SEC NCA _5th44 27 29 26 28 26 29 27 27 | | |

TIGERS PERFECT VS. NON-CON AT HOME

» Auburn has posted a 22-0 home record against non-conference opponents over the last three-plus seasons, including an 8-0 mark last season, 7-0 in 2017-18 and 6-0 in 2016-17.

» During Bruce Pearl's five years as Auburn's head coach, the Tigers have posted a 33-3 (.917) mark against non-conference opponents at Auburn Arena.

TOP OF THE PACK

» Auburn has fared well the past three seasons in the non-conference slate. The Tigers lead the SEC in both wins and winning percentage in non-league regular-season games over the last two-plus seasons. Auburn is the only SEC team that has won at least 11 regular-season non-conference games in each of the last three seasons. The streak is the longest in school history. The Tigers' 34 non-conference regular-season wins over that span tie a school record for the most nonconference wins over a 3-year span, which was previously set from 1998-2000.

CLASS OF THE SEC: MOST GRADUATES SINCE 2014

When it comes to graduating players, nobody in the SEC has done it better than head coach Bruce Pearl and Auburn. Since 2014, the Tigers have had 23 student-athletes walk across the graduation stage and earn their degrees, which is the highest number in the SEC. Current senior Anfernee McLemore already has his degree in hand as he pursues a master's during the 2019-20 season.



| Team | '16-17 | '17-18 | ′18-19 <i>′</i> | 19-20 | Total |
|---------------------------------|---------------|--------|-----------------|-------|-------|
| Auburn | 11-2 | 12-1 | 11-2 | 3-0 | 37-5 |
| Miss. State | 9-3 | 12-1 | 12-1 | 2-0 | 35-5 |
| Kentucky | 10-3 | 11-2 | 11-2 | 2-1 | 34-8 |
| Arkansas | 11-2 | 11-2 | 9-4 | 1-0 | 32-8 |
| Tennessee | 8-5 | 10-2 | 12-1 | 2-0 | 32-8 |
| Georgia | 9-4 | 9-3 | 9-4 | 2-0 | 29-11 |
| LSU | 8-4 | 9-3 | 10-3 | 1-1 | 28-11 |
| Florida | 10-3 | 9-4 | 8-5 | 1-1 | 28-13 |
| Texas A&M | 8-4 | 11-2 | 7-5 | 2-0 | 28-11 |
| Ole Miss | 9-4 | 7-6 | 10-3 | 2-0 | 28-13 |
| Missouri | 5-7 | 10-3 | 9-3 | 2-1 | 26-14 |
| S. Carolina | 10-3 | 9-4 | 5-8 | 2-0 | 26-15 |
| Alabama | 7-5 | 9-4 | 9-4 | 1-1 | 26-14 |
| Vanderbilt | 7-6 | 6-7 | 9-4 | 2-0 | 24-17 |
| (as of games completed Nov. 13) | | | | | |

» The Tigers have earned wins vs. notable opponents in Arizona, Dayton (twice), Middle Tennessee, Murray State (twice), Oklahoma, TCU, Texas Tech, UConn (twice), Washington and Xavier (twice).

AUBURN ARENA SELLOUTS

» Auburn posted six sellouts last year to bring its total to 28 in Auburn Arena history. Of the 28 sellouts, 23 have come in the five seasons under head coach Bruce Pearl. Twelve of the last 17 SEC games at Auburn Arena have been sold out. The average attendance of 8,156 last year marked the third time in the last 17 years the Tigers have had an average attendance of over 8,000.

100 SEC WINS ... AND COUNTING

» With a win at Vanderbilt on Feb. 16, Auburn head coach Bruce Pearl picked up his 100th SEC win. Pearl became the 23rd coach in conference history to amass 100 victories and just the fifth to accomplish the feat while coaching two schools.

» The other coaches to have 100 SEC wins while leading two programs include C.M. Newton (195, Alabama and Vanderbilt), Tubby Smith (139, Georgia and Kentucky), Don DeVoe (110, Tennessee and Florida) and John Mauer (103, Tennessee and Florida).

» Coach Pearl is one of just two active coaches to tally 100 conference wins in the league, joining Kentucky head coach John Calipari.

GAMEDAY EXPERIENCE: AUBURN ARENA

Built at a cost of \$86 million, Auburn Arena seats 9,121 fans for basketball games. Auburn Arena replaced the old Beard-Eaves Memorial Coliseum as the home of Tiger basketball for the 2010-11 season. The furthest seat in Auburn Arena is just 43 feet away from the court. Two-thirds of the seats are less than 27 feet in elevation from courtside offering a home environment that is unrivaled.



PEARL WINS HIS 100TH GAME AT AUBURN

» Auburn's win over Kentucky in the Elite Eight was Bruce Pearl's 100th win in his 171st game as Auburn's head coach. Pearl is the first head coach in Auburn history to win 100 games in his first five seasons. This includes a 5-3 mark in the NCAA Tournament as Pearl matches Cliff Ellis (5-3) for the second-most NCAA Tournament wins by a head coach in Auburn history. Pearl and Ellis only trail Sonny Smith, who led the Tigers to a 7-5 record in five straight NCAA Tournament appearances from 1984-88.

LET IT FLY

Auburn led the country with 454 made 3-pointers last season, which was 60 more 3-pointers than any other team. The total is second-most in DI history, only trailing Villanova's 464 triples in 2017-18. For the season, the Tigers scored 42.7 percent of their points from long range. Auburn led the SEC and was third nationally with 11.4 made 3s per game, which set a new SEC record, breaking the old mark of 10.04 triples by Kentucky in 1990, and was second in the league with a 37.7 3-point field-goal percentage, which is tied for fourth in program history. Auburn broke the program record for 3-pointers in a season at Alabama on March 5, topping the old mark of 324 triples from last season. The Tigers' set a new single-season SEC record for 3-pointers against South Carolina in the quarterfinals of the SEC Tournament. Auburn is the only school that has multiple seasons ranked in the top eight in SEC history in terms of 3-point field goals made. The Tigers led the league with 11.5 3-pointers (207-of-525) and was second with a 39.4 percent 3-point field-goal percentage in SEC play. Auburn made 53 3s in four games during its run to the SEC Tournament title and led the NCAA Tournament field with 58 3-pointers during the tournament.

» The Tigers made double-digit 3-pointers in 26 of 40 games last season, including 16 of 23 games against SEC opponents. Prior to topping 300 3-pointers in each of the last two years, Auburn had not previously done so in program history. The Tigers have made double-digit 3s in 71 of 172 games (41.3 percent) under head coach Bruce Pearl. Prior to Pearl's arrival, the Tigers had

AWARD CASE

Austin Wiley

Preseason All-SEC Second Team (Coaches)

just 124 games with at least 10 3s in 855 games since the creation of the 3-point shot in college basketball for the 1986-87 season (14.5 percent).

| Most 3- | Pointers Mad | le in Auburn | History |
|---------|-----------------|---------------|-------------------|
| Rank | Year | 3FGM | 3PG |
| 1. | 2018-19 | 454 | 11.4 |
| 2. | 2017-18 | 324 | 9.5 |
| 3. | 2016-17 | 289 | 9.0 |
| 4. | 1995-96 | 287 | 9.0 |
| 5. | 2008-09 | 278 | 7.7 |
| Most 3 | 8-Pointers Ma | ade in SEC H | listory |
| Rank | Team (Year) | 3 | BFGM |
| 1. | Auburn (201 | 9) | 454 |
| 2. | Arkansas (19 | 95) | 361 |
| 3. | Florida (201 | 2) | 357 |
| 4. | Vanderbilt (2 | 2017) | 346 |
| 5. | Kentucky (19 | 993) | 340 |
| 6. | Mississippi S | state (2010) | 329 |
| 7. | Tennessee (2 | 2007) | 327 |
| 8. | Auburn (201 | 8) | 324 |
| Most 3- | Pointers Ma | de in NCAA | History |
| Rank | Team (Year) | 3 | BFGM |
| 1. | Villanova (20 | D18) | 464 |
| 2. | Auburn (201 | 9) | 454 |
| 3. | VMI (2007) | | 442 |
| 4. | VMI (2009) | | 438 |
| 5. | North Florid | a (2016) | 411 |
| 6. | Akron (2016 |) | 409 |
| 7. | Duke (2001) | | 407 |
| 8. | Central Micl | higan (2017) | 399 |
| All-Ti | me Games w | ith 15+ 3-poi | inters |
| | Opponent | • | Date |
| C | Coastal Carolir | na De | c. 15, 2016 |
| S | outh Alabama | a N | ov. 6, 2018 |
| Te | emple | Nov | <i>.</i> 19, 2004 |
| Ν | lorth Carolina | Marc | h 29, 2019 |
| А | rkansas | | o. 20, 2019 |
| 1 | andarhilt | E. | h 2 2010 |

3s 21

18

| lemple | 1100.17,2004 |
|--------------------|----------------|
| North Carolina | March 29, 2019 |
| Arkansas | Feb. 20, 2019 |
| Vanderbilt | Feb. 3, 2018 |
| Northwestern State | Nov. 27, 2015 |
| LSU | Feb. 9, 2019 |
| Missouri | Jan. 30, 2019 |
| Tennessee | March 17, 2019 |
| Saint Peter's | Nov. 28, 2018 |
| Alabama | Feb. 4, 2017 |
| Arkansas | Feb. 17, 2016 |

| 15 | Nicholls State | Nov. 24, 2004 |
|----|----------------|---------------|
| 15 | Arkansas | Jan. 6, 1996 |
| 15 | West Florida | Dec. 12, 1994 |

RETURN TO SENDER

» Auburn finished 22nd nationally averaging 4.8 blocked shots per game in 2018-19. The Tigers blocked 190 shots last season, setting a new program record for blocked shots in a season against Kentucky in the Elite Eight, breaking the old mark of 180 blocks in 2017-18. The Tigers have had four of its program's top-11 single-season block totals during Bruce Pearl's five seasons on the Plains, including three of the top four in the last three seasons.

| Highest Block Totals in Auburn History | | | | |
|----------------------------------------|---------|--------|-----|--|
| Rank | Year | Blocks | BPG | |
| 1. | 2018-19 | 190 | 4.8 | |
| 2. | 2017-18 | 180 | 5.3 | |
| 3. | 2002-03 | 178 | 5.2 | |
| 4. | 2016-17 | 162 | 5.1 | |
| 5. | 2000-01 | 155 | 4.8 | |
| 6. | 2001-02 | 152 | 5.4 | |
| | 1997-98 | 152 | 5.1 | |
| 8. | 2011-12 | 149 | 4.8 | |
| 9. | 2013-14 | 134 | 4.5 | |
| | 2003-04 | 134 | 4.8 | |

All-Time Blocks Leaders

| 1. | Kyle Davis | 2000-04 | 360 |
|-----|--------------------|-----------|-----|
| 2. | Mamadou N'diaye | 1996-2000 | 241 |
| З. | Horace Spencer | 2015-19 | 170 |
| 4. | Anfernee McLemore | 2016-P | 156 |
| 5. | Korvotney Barber | 2005-09 | 155 |
| 6. | Charles Barkley | 1981-84 | 145 |
| 7. | Chris Morris | 1984-88 | 141 |
| 8. | Pat Burke | 1993-97 | 133 |
| 9. | Asauhn Dixon-Tatum | 2012-14 | 108 |
| 10. | Kenny Gabriel | 2009-12 | 105 |

» McLemore also ranks highly in the country in career active blocks leaders.

Active Career Blocks Leaders

| 1. | Josh Nebo | Texas A&M | 217 |
|-----|-----------------|------------------|-----|
| 2. | Mike Watkins _ | Penn St. | 207 |
| 3. | Hayden Koval_ | Central Ark. | 192 |
| 4. | Nathan Knight | William & Mary _ | 178 |
| 5. | James Dickey _ | UNCG | 176 |
| 6. | Matt Haarms | Purdue | 164 |
| 7. | Anfernee McL | emore Auburn . | 156 |
| 8. | AJ Brodeur | Penn | 155 |
| 9. | Trhae Mitchell_ | South Alabama _ | 149 |
| 10. | Joshua Patton _ | Sacramento St | 145 |

STEALING THE SHOW

» Auburn averaged 9.2 steals per game last year, which led all power conference teams and was fourth nationally. The Tigers recorded at least 10 steals in a game 18 times last season (17-1 record), including eight of the last 17. This includes 20 steals in their last non-conference game against North Florida on Dec. 29, which is one off the school record of 21 steals against Louisiana-Monroe on Dec. 6, 2008. Auburn registered 14 steals in its last two games in the SEC Tournament and finished the season with a new program record 369 steals after averaging 7.8 steals in five NCAA Tournament games.

Most Steals in Auburn History Rank Year Steals SPG 2018-19 369 9.2 1. 1998-99 9.9 2. 327 2008-09 327 9.1 8.4 4 2006-07 270 5. 2002-03 269 7.9 6. 2000-01 265 8.3 259 2007-08 7. 8.6

RPI IMPROVEMENT

1989-90

8

» In the four seasons before 2014-15, the Tigers held an average final RPI of 202. Since that point, Auburn has averaged a final RPI of 80.8. Here are the final RPI/NET rankings in the last eight seasons.

258

8.3

| 2010-11 2011-12 2012-13 | 253 145 250 | |
|-------------------------------|-------------------|---------------------|
| 2013-14 | 160 | |
| 2014-15 | 132 | (Under Coach Pearl) |
| 2015-16 | 160 | (Under Coach Pearl) |
| 2016-17 | 82 | (Under Coach Pearl) |
| 2017-18 | 16 | (Under Coach Pearl) |
| 2018-19 | 14 | (Under Coach Pearl) |

PRESEASON 2019-20 SEC POLL

» Heading into the 2019-20 season, Auburn was picked to finish fourth in the preseason Southeastern Conference poll. The predicted fourth-place finish is the third-highest projection for the Tigers in the annual poll since 2000. Auburn was chosen to finish third in the 2003-04 and 2018-19 polls.

- 1. Kentucky
- 2. Florida
- 3. LSU
- 4. Auburn
- 5. Tennessee
- 6. Alabama
- 7. Mississippi State
- 8. Ole Miss
 9 Georgia
- 9. Georgia
- D. South Carolina
- Arkansas
 Texas A&M
- 13. Missouri
- 14. Vanderbilt

AUBURN MEN'S BASKETBALL TEAM DAY

» Following the Tigers' run to the Final Four, April 24, 2019 was declared "Auburn University Men's Basketball Team Day" in a proclamation by Alabama Governor Kay Ivey.

» Governor lvey: "This team said, 'Why not us?' And for the first time in the history of Auburn men's basketball, this team went to the Final Four. And on the court and off the court, these team members brought dignity and determination to everything they did. They did it with class."

ROSTER NUGGETS

» Auburn boasts a unique roster heading into the 2019-20 season. The Tigers have seven seniors, zero juniors, five sophomores and eight freshmen.

 » Auburn's eight newcomers is tied with Florida for second-most in the SEC behind Georgia's
 10. It is the second-most newcomers Bruce Pearl has had at Auburn, trailing only 10 in 2016-17.

» Auburn has 10 players who are 6-foot-6 or taller, which is the most Coach Pearl has had at Auburn and tied for the most he's ever had (10 in 2010-11 at Tennessee).

» Auburn is one just two programs to have two sets of father-son combinations on its roster: Head coach Bruce Pearl and assistant coach Steven Pearl, as well as assistant coach Wes Flanigan and freshman Allen Flanigan. Utah's combinations include head coach Larry Krystkowiak and freshman Luc Krystkowiak, as well as director of operations Chris Jones and freshman Rylan Jones.

STAT RANKINGS

| | Value | SEC | NCAA |
|----------------------|-----------|-------|-------|
| Winning Pct. | 1.00 | 1st | 1st |
| Scoring Offense | | | |
| Scoring Defense | 69.7 | 11th_ | 190th |
| Scoring Margin | +6.7 _ | 13th_ | 175th |
| Field Goal Pct | 47.5 _ | 6th_ | 95th |
| Field Goal Pct. Def. | 41.5 | 11th_ | 177th |
| 3-pt. FG Per Game | 7.7 _ | 6th_ | 160th |
| 3-pt. FG Pct | 32.9 _ | 6th_ | 183rd |
| 3-pt. FG Pct. Def | 34.4 | 12th_ | 240th |
| Free Throw Pct. | 63.4 _ | 9th_ | 251th |
| Free Throw Made_ | 52 _ | 2nd_ | 25th |
| Free Throws Att | 82 _ | 2nd_ | 11th |
| Rebounds | 115 _ | 3rd_ | 76th |
| Rebound Margin | +5.7 _ | 8th_ | 111th |
| Off. Rebounds | _10.67 | 8th_ | 179th |
| Def. Rebounds | _ 27.67 _ | 9th_ | 143rd |
| Assists | 37 | 3rd_ | 126th |
| Assist/Turnover | | | |
| Turnover Margin | 1.3 _ | 11th_ | 231st |
| Turnovers Forced | _14.33 | 9th_ | 186th |
| Blocks | 12 | 5th_ | 65th |
| Steals | 12 | 10th_ | 246th |

INDIVIDUAL

| Defensive Rebounds Per Game | | | | | |
|-----------------------------|-----|------|---------|--|--|
| Austin Wiley | 5.7 | 11th | _228th | | |
| | | | | | |
| Double-Doubles | | | | | |
| Samir Doughty | 1 | 2nd | 37th | | |
| Field Goal Percent | age | | | | |
| Isaac Okoro | - | 7th | _ 113th | | |
| Free Throws Attem | pts | | | | |
| Samir Doughty | 18 | 3rd | 54th | | |
| Isaac Okoro | 14 | 8th | _146th | | |
| Austin Wiley | 13 | 9th | _196th | | |
| Free Throws Made | | | | | |
| Samir Doughty | 15 | 4th | 37th | | |
| Free Throw Percentage | | | | | |
| Samir Doughty | 833 | 8th | _212th | | |
| Total 3-Point FG Made | | | | | |

Danjel Purifoy_ _5th___186th _6_

WINS/LOSSES

| Category | Wins | Losses |
|-----------------------|------|--------|
| Scoring Offense | 76.3 | - |
| Scoring Defense | 69.7 | - |
| Scoring Margin | +6.6 | - |
| Field Goal Pct. | .475 | - |
| Field Goal Pct. Def. | .415 | - |
| 3-pt. FG Per Game | 7.7 | - |
| 3-pt. FG Pct. | .329 | - |
| 3-pt. FG Pct. Def. | .344 | - |
| Free Throw Pct. | .634 | - |
| Free Throws Made | 17.3 | - |
| Opp. Free Throws Made | 15.3 | - |
| Rebounds | 38.3 | - |
| Rebound Margin | +5.6 | - |
| Off. Rebounds | 10.7 | - |
| Def. Rebounds | 27.7 | - |
| Assists | 12.3 | - |
| Assist/Turnover | 0.8 | - |
| Turnover Margin | -1.4 | - |
| Turnovers Forced | 14.3 | - |
| Steals | 4.0 | - |
| Blocks | 4.0 | - |
| | | |

CURRENT STREAKS

| Overall | Won 3 |
|--------------|--------|
| vs. Unranked | Won 12 |
| vs. Ranked | Lost 1 |
| Home | |
| vs. SEC | Won 3 |
| vs. Non-SEC | |
| vs. Ranked | |
| vs. Unranked | |
| Road | Won 3 |
| vs. SEC | |
| vs. Non-SEC | Won 1 |
| vs. Ranked | |
| vs. Unranked | |
| Neutral | |
| vs. Ranked | Lost 1 |
| vs. Unranked | Won 8 |

CONSECUTIVE GAMES WITH A 3-POINTER

CONSECUTIVE GAMES WITH 10+ POINTS

| Samir Doughty | 4 |
|-------------------|---|
| Isaac Okoro | 3 |
| Anfernee McLemore | 2 |
| | |

AUBURN IN THE RANKINGS

| Date | AP | Coaches | NET |
|-----------|----|---------|-----|
| Preseason | 24 | 23 | - |
| Nov. 11 | 22 | 23 | - |

AP POLL

| Rank | School | Record | Points |
|------|-----------------|--------|--------|
| 1 | * Kentucky (64) | 2-0 | 1622 |
| 2 | Duke | 2-0 | 1538 |
| 3 | Michigan State | 1-1 | 1451 |
| 4 | Louisville (1) | 2-0 | 1425 |
| 5 | Kansas | 1-1 | 1354 |
| 6 | North Carolina | 2-0 | 1187 |
| 7 | Maryland | 2-0 | 1166 |
| 8 | Gonzaga | 2-0 | 1136 |
| 9 | Virginia | 2-0 | 1134 |
| 10 | Villanova | 1-0 | 1064 |
| 11 | Texas Tech | 2-0 | 888 |
| 12 | Seton Hall | 2-0 | 869 |
| 13 | Memphis | 2-0 | 828 |
| 14 | Oregon | 2-0 | 804 |
| 15 | * Florida | 1-1 | 616 |
| 16 | Ohio State | 2-0 | 544 |
| 17 | Utah State | 2-0 | 507 |
| 18 | Saint Mary's | 1-0 | 438 |
| 19 | Arizona | 2-0 | 415 |
| 20 | Washington | 1-0 | 373 |
| 21 | Xavier | 2-0 | 370 |
| 22 | Auburn | 2-0 | 247 |
| 23 | * LSU | 1-0 | 237 |
| 24 | Baylor | 1-1 | 179 |
| 25 | Colorado | 1-0 | 151 |

Others receiving votes: VCU 137, Florida State 112, Texas 95, Marquette 67, *Tennessee 49, Providence 23, Purdue 21, Houston 18, Utah 14, *Missouri 13, *Arkansas 11, *Mississippi State 9, *Georgia 4, Liberty 3, San Diego State 2, Creighton 1, Dayton 1, Vermont 1

* - Auburn opponent

USA TODAY COACHES POLL

| Rank | School | 18-19 Record | Points |
|------|-------------------|--------------|--------|
| 1 | Michigan State (3 | 0) 32-7 | 792 |
| 2 | * Kentucky | 30-7 | 734 |
| 3 | Kansas (1) | 26-10 | 687 |
| 4 | Duke (1) | 32-6 | 683 |
| 5 | Louisville | 20-14 | 670 |
| 6 | * Florida | 20-16 | 619 |
| 7 | Gonzaga | 33-4 | 544 |
| 8 | Maryland | 23-11 | 536 |
| 9 | Virginia | 35-3 | 532 |
| 10 | Villanova | 26-10 | 531 |
| 11 | North Carolina | 29-7 | 503 |
| 12 | Texas Tech | 31-7 | 417 |
| 13 | Seton Hall | 20-14 | 403 |
| 14 | Oregon | 25-13 | 344 |
| 15 | Memphis | 22-14 | 331 |
| 16 | Ohio State | 20-15 | 280 |
| 17 | Arizona | 17-15 | 229 |
| 18 | Baylor | 20-14 | 228 |
| 19 | Utah State | 28-7 | 218 |
| 20 | Saint Mary's | 22-12 | 163 |
| 21 | Xavier | 19-16 | 149 |
| 22 | Purdue | 26-10 | 123 |
| 23 | Auburn | 30-10 | 105 |
| 24 | * LSU | 28-7 | 86 |
| 25 | * Tennessee | 31-6 | 78 |

Others receiving votes: VCU 76, Marquette 62, Washington 59, Florida State 47, Michigan 28, Colorado 28, Houston 17, Creighton 13, *Davidson 11, USC 9, Providence 8, *Mississippi State 7, *Wisconsin 6, UCLA 6, Texas 6, Syracuse 6, Georgetown 6, Liberty 5, Dayton 5, Harvard 4, Oklahoma 3, Illinois 2, *NC State 1.

#WAREAGLE

i

AUBURN'S RECORD

| Overall | 3-0 |
|----------------------------------------------------------------------------------------------------------------------------|-----------------------------------------------|
| Home | 1-0 |
| Away | |
| Neutral | |
| Conference Home | 0-0 |
| Away | 0-0 |
| Non-Conference | |
| Home | 1-0 |
| Away | 1-0 |
| Neutral | |
| Overtime | 0-0 |
| Ranked opponents | 0-0 |
| Unranked opponents Wearing white uniforms | 3-0 1-0 |
| Wearing navy uniforms | |
| Wearing orange uniforms | 0-0 |
| Leading at half | 3-0 |
| Trailing at half | 0-0 |
| lied at half | 0-0 |
| Leading with 5:00 remaining in second half | |
| Trailing with 5:00 remaining in second half Tied with 5:00 remaining in second half | |
| Has more rebounds than opponent | 0-0 |
| Has fewer rebounds than opponent | 1-0 |
| Same rebounds as opponent | |
| Commits more turnovers than opponent | 2-0 |
| Causes more turnovers than opponent | 1-0 |
| Same turnovers as opponent | 0-0 |
| Has more FT attempts than opponent | |
| Has fewer FT attempts than opponentSame FT attempts as opponent | 0-0 |
| Shoots 40% or better from field | |
| Shoots less than 40% from field | |
| Opponent shoots 40% or better from field | |
| Opponent shoots less than 40% from field | 1-0 |
| Shoots better than opponent | 3-0 |
| Opponent shoots better | 0-0 |
| Same FG percentage Bench outscores opponent's bench | 0-0 |
| Opponent's bench outscores Auburn bench | 1-0 |
| Same points off the bench | |
| Auburn scores 100 or more | 0-0 |
| Auburn scores between 90-99 | 0-0 |
| Auburn scores between 80-89 | 1-0 |
| Auburn scores between 70-79 | 2-0 |
| Auburn scores between 60-69 | 0-0 |
| Auburn scores less than 60 Opponent scores 100 or more | 0-0 |
| Opponent scores between 90-99 | 0-0 |
| Opponent scores between 80-89 | 0-0 |
| Opponent scores between 70-79 | 1-0 |
| Opponent scores between 60-69 | |
| Opponent scores less than 60 | 0-0 |
| On Sunday | 0-0 0-0 |
| On Monday On Tuesday | 0-0 |
| On Wednesday | |
| On Thursday | 0-0 |
| On Friday | 1-0 |
| On Saturday | 0-0 |
| In November | 3-0 |
| In December | |
| In January In February | $- \alpha$ |
| In March | 0-0 |
| In April | 0-0 |
| | 0-0 0-0 0-0 |
| Five-plus players score in double-figures | 0-0 0-0 0-0 0-0 |
| Five-plus players score in double-figures Four players score in double figures | 0-0 0-0 0-0 0-0 3-0 |
| Five-plus players score in double-figures Four players score in double figures Three players score in double figures | 0-0 0-0 0-0 0-0 3-0 0-0 |
| Five-plus players score in double-figures Four players score in double figures | 0-0 0-0 0-0 3-0 0-0 0-0 0-0 |

MISCELLANEOUS STATISTICS

| Largest margin of victory Smallest margin of victory Largest margin of defeat | 10, vs. Davidson (11/8/19) 1, at South Alabama (11/12/19) |
|-------------------------------------------------------------------------------------|------------------------------------------------------------------|
| Smallest margin of defeat | |
| Biggest rebound margin | +14, vs. Georgia Southern (11/5/19) |
| Biggest rebound deficit | 2, at South Alabama (11/12/19) |
| Average margin of victory/defeat _ | +6.7/-0.0 |
| Largest halftime lead | 8, at South Alabama (11/12/19) |
| Largest halftime lead blown | |
| Largest halftime deficit | |
| Largest halftime deficit overcome | to win |
| Largest overall lead14 (2 | 2x), last at South Alabama (2H) (11/12/19) |
| Largest overall lead blown | <u> </u> |
| Largest overall deficit | 6, vs. Georgia Southern (1H) (11/5/19) |
| Largest deficit overcome to win | 6, vs. Georgia Southern (1H) (11/5/19) |

TEAM EXTREMES

| Most points scored | |
|----------------------------|---------------------------------------------|
| | 70, at South Alabama (11/12/19) |
| Most rebounds | 41, vs. Georgia Southern (11/5/19) |
| Fewest rebounds | 36, at South Alabama (11/12/19) |
| Most assists | 13 (2x), last at South Alabama (11/12/19) |
| | 11, vs. Davidson (11/8/19) |
| | 21, vs. Georgia Southern (11/5/19) |
| | 11, at South Alabama (11/12/19) |
| Most steals | 6, vs. Georgia Southern (11/5/19) |
| Fewest steals | 3 (2x), last at South Alabama (11/12/19) |
| | 5 (2x), last at South Alabama (11/12/19) |
| Fewest blocks | 2, vs. Georgia Southern (11/5/19) |
| Best shooting percentage | 500 (29-58), vs. Georgia Southern (11/5/19) |
| Worst shooting percentage_ | |
| | |
| Worst 3-pt. percentage | |
| Best FT percentage | 720 (18-25), vs. Georgia Southern (11/5/19) |
| | .545 (12-22), at South Alabama (11/12/19) |
| | 41, vs. Georgia Southern (11/5/19) |
| | 37, vs. Davidson (11/8/19) |
| | 42, vs. Georgia Southern (11/5/19) |
| | 32, at South Alabama (11/12/19) |
| Most points (OT) | |
| Fewest points (OT) | _ |
| | |

STARTING LINEUPS

Record when starting lineup is:

| Doughty, McCormick, Okoro, I | Purifoy, Wiley 3- | -0 |
|------------------------------|-------------------|----|
| | · | ~ |

Record when starts (Career):

| Samir Doughty | 3-0 (22-8) |
|-------------------|-------------|
| J'Von McCormick | 3-0 (3-0) |
| Isaac Okoro | 3-0 (3-0) |
| Danjel Purifoy | 3-0 (16-12) |
| Austin Wiley | 3-0 (17-12) |
| Anfernee McLemore | 0-0 (25-9) |

i.

THE LAST TIME - TEAM

| Defeated a ranked team at home | vs. #5 Tennessee (3/9/19) |
|---------------------------------------|-----------------------------------------------------------------------------------------------------------------------------------------------------------------------------------------------------------------------------------------------------------------------------------------------------------------------------------------------------|
| Defeated a ranked team on the road | vs. #5 Tennessee (3/9/19) at #23 Tennessee (1/2/18) |
| Defeated a ranked team at a neutral s | sitevs. #7 Kentucky (3/31/19) |
| Defeated a top-10 team at home | vs. #5 Tennessee (3/9/19) |
| Defeated a top-10 team on the road_ | at #8 Arkansas (1/23/93) itevs. #7 Kentucky (3/31/19) |
| Defeated a top-10 team at a neutral s | itevs. #7 Kentucky (3/31/19) |
| Won in overtimevs. Ke | entucky (NCAAT), 77-71 (OT) (3/31/19) |
| Lost in overtimevs | . Missouri (SECT), 86-83 (OT) (3/8/17) |
| Won in double overtime | vs. Xavier, 89-88 (20T) (12/20/14) |
| Lost in double overtime | at Arkansas, 88-80 (20T) (1/16/13) |
| Played back-to-back overtime games_ | vs. Ole Miss, W 69-68 (20T) (1/14/12) |
| | at LSU, L 65-58 (OT) (1/17/12) |
| Played at least three overtimes | at LSU, L 65-58 (OT) (1/17/12) vs. Georgia (SECT) (4OT) (3/1/79) |
| Shot 70% for a half 7/1% (20- | -27) vs Arkansas-Pino Rluff (12/30/13) |
| Shot 70% for a half (SEC) | 27 (3): Alkansas hile bidin (12/30/13) 72.7% (16-22) at Ole Miss (2/22/03) 61.8% (42-68) vs. Winthrop (11/24/17) 61.1% (33-54) at Arkansas (2/17/16) 25.8% (17-66) vs. Clemson (3/18/18) 6 (6-6) vs. Long Beach State (12/23/11) 6 (5.4% (17-26) vs. Versite it (2/23/11) |
| Shot 60% for a game | _61.8% (42-68) vs. Winthrop (11/24/17) |
| Shot 60% for a game (SEC) | 61.1% (33-54) at Arkansas (2/17/16) |
| Shot less than 30% for game | 25.8% (17-66) vs. Clemson (3/18/18) |
| Shot 100% from the FT line 100% | 6 (6-6) vs. Long Beach State (12/23/11) |
| Shot 60% from 3-point line | _65.4% (17-26) vs. Vanderbilt (2/3/18) 9% (7-26) at Kentucky (2nd) (2/23/19) |
| Shot less than 30% in half26. | 9% (7-26) at Kentucky (2nd) (2/23/19) |
| Shot less than 20% in half1 | 8.2% (6-33) vs. Clemson (1st) (3/18/18) |
| Shot less than 10% in a half | 8.3% (2-24) vs. LSU (1st) (1/8/11) |
| Attempted 50 free throws | 8.3% (2-24) vs. LSU (1st) (1/8/11) 52 vs. Vanderbilt (2/6/54) |
| Attempted 40 free throws | 42 vs. Alabama (1/21/17) 30 vs. Georgia (2nd) (2/24/16) |
| Attempted 30 free throws in half | 30 vs. Georgia (2nd) (2/24/16) |
| Made 30 free throws | 31 at Arkansas (2/27/18) |
| Made 30 free throws (SEC) | 31 at Arkansas (2/27/18) 31 at Arkansas (2/27/18) 31 at Arkansas (2/27/18) 10 at South Alabama (11/12/19) |
| Made at least 10 3-point field goals_ | 10 at South Alabama (11/12/19) |
| Falled to make 3-point field goal | VS. Kentucky (U-15) (1/19/13) |
| Had at least 50 rebounds | 50 at Texas A&M (1/16/19) |
| Had less than 20 rebounds | 17 vs. Florida (3/16/19) 25 vs. Saint Peter's (11/28/18) |
| Had 25 assists | 25 vs. Saint Peter's (11/28/18) |
| Had at least 15 steals | 20 vs. North Florida (12/29/18) |
| Had at least IU blocks | 12 vs. UNC Asheville (12/4/18) |
| Had at least 15 blocks | 1/ vs. Nicholls State (11/25/11) |
| Had at least 25 lead changes | 17 vs. Nicholls State (11/25/11) 27 at Arkansas (1/16/13) 56 (2nd) vs. North Carolina (3/29/19) |
| Scored 50 points in a half | _56 (2nd) vs. North Carolina (3/29/19) |
| Scored 50 points in a half (SEC) | 50 at Georgia (1st) (2/27/19) |
| Scored 60 points in a nair | |
| Scored 60 points in a half (SEC) | 61 vs. Winthrop (2nd) (11/24/17) 64 at Tennessee (2/15/06) vs. Northwestern State (2nd) (11/27/15) |
| Scored 70 points in a nair 72 V | /s. Northwestern State (2nd) (11/2//15) |
| | _ 103 vs. Mississippi College (11/14/18) 102 vs. Alabama (2/13/99) |
| Scored IUU points (SEC) | IO2 vs. Alabama (2/13/99) |
| Scored under 20 points in 1st half | 19 vs. Clemson (3/18/18) |
| Scored under 20 points in 2nd half | 14 vs. Tulsa (11/24/14) |
| Scored under 10 points in a naif | O VS. LSU (IST) (I/8/II) |
| Scored 35 or under points in a game | |
| Scored under 50 points in game | 6 vs. LSU (1st) (1/8/11) 35 vs. Tulsa (11/24/14) 45 at Tennessee (2/9/16) C)45 at Tennessee (2/9/16) |
| Scored under 50 points in game (SEC | 45 at iennessee (2/9/16) |

AUBURN INDIVIDUAL GAME HIGHS

| Points | 20, Samir Doughty vs. Georgia Southern (11/5/19) |
|------------------|--------------------------------------------------------|
| | 17, Isaac Okoro vs. Davidson (11/8/19) |
| Field Goals Made | 6, Samir Doughty vs. Georgia Southern (11/5/19) |
| | 6, Isaac Okoro vs. Georgia Southern (11/5/19) |
| | 6, Isaac Okoro at South Alabama (11/12/19) |
| Field Goal Att. | 12, J'Von McCormick vs. Davidson (11/8/19) |
| | 12, Isaac Okoro at South Alabama (11/12/19) |
| | |
| 3-Point FG Made | |
| - | 3, Danjel Purifoy vs. Georgia Southern (11/5/19) |
| | 3, Danjel Purifoy vs. Davidson (11/8/19) |
| | 3, J'Von McCormick at South Alabama (11/12/19) |
| 3-Point FG Att. | 8, Danjel Purifoy vs. Davidson (11/8/19) |
| | 7, Danjel Purifoy vs. Georgia Southern (11/5/19) |
| | 7, J'Von McCormick at South Alabama (11/12/19) |
| 3-Pt FG Pct | .800 (4-5), Jamal Johnson at South Alabama (11/12/19) |
| Free Throws Made | 7, Samir Doughty vs. Georgia Southern (11/5/19) |
| Free Throw Att | 9, Samir Doughty vs. Georgia Southern (11/5/19) |
| FT Pct. | 1.000 (3-3), Samir Doughty at South Alabama (11/12/19) |
| Rebounds | 10, Austin Wiley vs. Davidson (11/8/19) |
| | 10, Samir Doughty at South Alabama (11/12/19) |
| Assists | 6, Isaac Okoro at South Alabama (11/12/19) |
| | 5, J'Von McCormick vs. Davidson (11/8/19) |
| Steals | 4, Samir Doughty vs. Georgia Southern (11/5/19) |
| Blocked Shots | 3, Anfernee McLemore vs. Davidson (11/8/19) |
| Turnovers | 5, J'Von McCormick vs. Georgia Southern (11/5/19) |
| | 5, Austin Wiley vs. Georgia Southern (11/5/19) |
| Fouls | 5, Austin Wiley at South Alabama (11/12/19) |
| | 36, Isaac Okoro at South Alabama (11/12/19) |
| | 34, Samir Doughty vs. Davidson (11/8/19) |
| | |

OPPONENT INDIVIDUAL GAME HIGHS

| Points23, Andre Fox at South Alabama (11/12/19)Field Goals Made9, Andre Fox at South Alabama (11/12/19)Field Goal Att.17, Andre Fox at South Alabama (11/12/19)FG Pct750 (3-4), David-Lee Jones Jr. vs. Georgia Southern (11/5/19)3-Point FG Made5, Luke Frampton vs. Davidson (11/8/19)3-Point FG Att.8, Luke Frampton vs. Davidson (11/8/19) |
|------------------------------------------------------------------------------------------------------------------------------------------------------------------------------------------------------------------------------------------------------------------------------------------------------------------------------------------------|
| Field Goals Made 9, Andre Fox at South Alabama (11/12/19) Field Goal Att. 17, Andre Fox at South Alabama (11/12/19) FG Pct. .750 (3-4), David-Lee Jones Jr. vs. Georgia Southern (11/5/19) 3-Point FG Made 5, Luke Frampton vs. Davidson (11/8/19) |
| FG Pct750 (3-4), David-Lee Jones Jr. vs. Georgia Southern (11/5/19) 3-Point FG Made5, Luke Frampton vs. Davidson (11/8/19) |
| 3-Point FG Made 5, Luke Frampton vs. Davidson (11/8/19) |
| |
| 3-Point FG Att 8, Luke Frampton vs. Davidson (11/8/19) |
| |
| 8, Mike Jones vs. Davidson (11/8/19) |
| 3-Pt FG Pct625 (5-8), Luke Frampton vs. Davidson (11/8/19) |
| Free Throws Made7, Carter Collins vs. Davidson (11/8/19) |
| Free Throw Att8, Carter Collins vs. Davidson (11/8/19) |
| FT Pct 1.000 (6-6), Elijah McCadden vs. Georgia Southern (11/5/19) |
| Rebounds10, Andre Fox at South Alabama (11/12/19) |
| Assists4, Trhae Mitchell at South Alabama (11/12/19) |
| 4, Jon Axel Gudmundsson vs. Davidson (11/8/19) |
| Steals4, Carter Collins vs. Davidson (11/8/19) |
| Blocked Shots 1 (5x), last Trhae Mitchell at South Alabama (11/12/19) |
| Turnovers4, Isaiah Crawley vs. Georgia Southern (11/5/19) |
| 4, Ike Smith vs. Georgia Southern (11/5/19) |
| 4, Kellan Grady vs. Davidson (11/8/19) |
| Fouls 4 (10x) last Josh Ajayi at South Alabama (11/12/19) |
| Minutes 39, Andre Fox at South Alabama (11/12/19) |

i

THE LAST TIME - INDIVIDUAL

| Secred at least 20 paints | larad Harnar (21) at LIA D (OT) (12 (15 (10) |
|--------------------------------------------------|-----------------------------------------------------------------------------------------------------------------------------------------------------------------------------------------------------------------------------------------------------------------------------------------------------------|
| Scored at least 30 points | Jared Harper (31) at UAB (OT) (12/15/18) Toney Douglas (38) vs. Nicholls State (11/24/04) Wosley Parcen (44) vs. LIAB (12/16/93) |
| Scored at least 30 points | Toriey Douglas (30) vs. Nicholis state (11/24/04) |
| Scored at least 40 points | VESICY FEISUIT (44) VS. OAD (12/10/73) |
| Had two players with at least 20 points | Bryce Brown (34) and Jared Harper (20) vs. Dayton (12/8/18) KT Harrell (24), Tahj Shamsid-Deen (21) & Cinmeon Bowers (20) vs. Louisiana (11/21/14) |
| Had three players with at least 20 points | Ki Harreli (24), Ianj Shamsid-Deen (21) & Cinmeon Bowers (20) Vs. Louisana (11/27/14) |
| Scored 20 points in a half | Bryce Brown (25, 2nd) vs. Kentucky (1/19/19) |
| Scored 20 points in 1st half | Bryce Brown (20) at Texas A&M (1/16/19) |
| Scored 20 points in 2nd half | Bryce Brown (25) vs. Kentucky (1/19/19) |
| Scored 25 points in a half | Bryce Brown (25, 2nd) vs. Kentucky (1/19/19) |
| Had two players with 25 points | Bryce Brown (25, 2nd) vs. Kentucky (1/19/19) Bryce Brown (26) and Jared Harper (25) vs. Xavier (OT) (11/19/18) |
| Had two players with 25 points (SEC) | Chris Denson (30) & KT Harrell (26) vs. Mississippi State (2/14/14) Kareem Canty (26) vs. Kentucky (1/16/16); (25) vs. Alabama (1/19/16) |
| A player had back-to-back 25-point SEC games _ | Kareem Canty (26) vs. Kentucky (1/16/16); (25) vs. Alabama (1/19/16) |
| A player had three straight 25-point SEC games _ | Chris Denson (29) at LSU (2/8/14); |
| | (26) vs. Kentucky (2/12/14); (30) vs. Mississippi State (2/15/14) |
| A player had four straight 25-point SEC games | Chris Denson (25) at South Carolina (2/5/14); (29) at LSU (2/8/14); |
| | (26) vs. Kentucky (2/12/14); (30) vs. Mississippi State (2/15/14) |
| A player had five straight 25-point SEC games | (26) vs. Kentucky (2/12/14); (30) vs. Mississippi State (2/15/14) Keenan Carpenter (44) vs. LSU (1/8/89); (28) vs. Mississippi State (2/11/89); |
| | (33) at Florida (2/15/89): (32) at Ole Miss (2/18/89): (29) vs. Kentucky (2/20/89) |
| Zero players scored in double figures | at Vanderbilt (1/7/12) |
| Only one player scored in double figures | Bryce Brown (18) at Tennessee (2/9/16) |
| Five players scored in double figures | at Vanderbilt (1/7/12) Bryce Brown (18) at Tennessee (2/9/16) Chuma Okeke (20), Malik Dunbar (13), Bryce Brown (12), |
| | Danjel Purifoy (12), Samir Doughty (10), J'Von McCormick (10) vs. North Carolina (3/29/19) |
| Five players scored in double figures (SEC) | Jared Harper (22), Bryce Brown (15), |
| ····· [····] ···· ····················· | Anfernee McLemore (15), Samir Doughty (11), Malik Dunbar (11) vs. Georgia (1/12/19) |
| All five starters scored in double figures | Samir Doughty (20) Chuma Okeke (17) |
| | Austin Milay (17) Jarod Harpor (12) Pryce Brown (11) vs. Murray State (12/22/18) |
| Six players scored in double figures | Chuma Okeke (20) Malik Dunbar (13) Bryce Brown (12) |
| | Daniel Purifov (12) Samir Doughty (10) L'Von McCormick (10) vs North Carolina (3/29/19) |
| Six players scored in double figures (SEC) | Adstill Wiley (17), Jaled Halper (12), Bryce Brown (11) vs. Multay State (12)22/18) Chuma Okeke (20), Malik Dunbar (13), Bryce Brown (12), Danjel Purifoy (12), Samir Doughty (10), J'Von McCormick (10) vs. North Carolina (3/29/19) Desean Murray (16), Mustapha Heron (15), Bryce Brown (13), |
| | Anfernee McLemore (13), Jared Harper (12), Horace Spencer (12) vs. Ole Miss (1/9/18) |
| Had at least 15 rebounds | Horace Spencer (12) vs. Ole Hiss (17710) Horace Spencer (17) vs. Mississippi College (11/14/18) |
| Had at least 15 rebounds (SEC) | Cinmeon Bowers (17) vs. Ole Miss (2/20/16) |
| Had at least 20 rebounds | Kolvin Ardistar (20) vs. Ole hiss (2/20) vs. |
| Had at least 25 rebounds | Kelvin Ardister (20) vs. Tennessee (1/4/89) Rex Frederick (25) at Ole Miss (1/6/58) |
| Had at least 25 rebounds | Kolvin Ardistar (22 at 20 rab) vs Toppesson (1/4/90) |
| Had two players with at least 10 rehounds | Kelvin Ardister (22 pts, 20 reb) vs. Tennessee (1/4/89) Anfernee McLemore (11) and Desean Murray (11) vs. Kentucky (2/14/18) Korvotney Barber (13), Quantez Robertson (10) and Lucas Hargrove (10) at Virginia (12/20/08) |
| Had two players with at least 10 rebounds | Anternee MicLemore (1) and Desean Munray (1) vs. Kenucky (2/14/16) |
| Had at least three players with to rebounds | Kolvotney Barber (15), Quantez Robertson (10) and Lucas Raigrove (10) at virginia (12/20/06) |
| Had a double-double | Samir Doughty (10 pts, 10 reb) at South Alabama (11/12/19) |
| Had two straight double-doubles | Chuma Okeke (12 pts, 14 reb) at LSU (2/9/19); (23 pts, 11 reb) vs. Ole Miss (2/13/19) |
| Had three straight double-doubles | |
| | (14 pts, 10 reb) at Arkansas (2/17/16); (11 pts, 18 reb) vs. Ole Miss (2/20/16) Cinmeon Bowers (19 pts, 19 reb) vs. Middle Tennessee (12/12/15); (13 pts, 12 reb) vs. Mercer (12/15/15); |
| | |
| | (12 pts, 11 reb) at Xavier (12/19/15); (12 pts, 12 reb) vs. New Mexico (12/22/15) |
| Had five straight double-doubles | Jeff Moore (26 pts, 11 reb) vs. Ole Miss (3/2/88); (20 pts, 11 reb) at LSU (3/5/88); |
| (22 pts | s, 11 reb) vs. Georgia (3/11/88); (13 pts, 13 reb) vs. Bradley (3/17/88); (22 pts, 11 reb) vs. Oklahoma (3/19/88) |
| Had two players with a double-double | Jared Harper (12 pts, 10 ast) and Austin Wiley (17 pts, 10 reb) vs. Murray State (12/22/18) |
| Had a double-double with points and assists | |
| Had a triple-double | Kenny Gabriel (24 pts, 13 reb, 10 blk) vs. Bethune-Cookman (1/2/12) |
| Had 10 assists | Jared Harper (11) vs. North Carolina (3/29/19) |
| Had two players with at least five blocks | Rob Chubb (5) and Willy Kouassi (5) vs. Nicholls State (11/25/11) |
| Had 10 blocks | Kenny Gabriel (10) vs. Bethune-Cookman (1/2/12) |
| Had five steals | Chuma Okeke (5) vs. North Florida (12/29/18) |
| Had five steals (SEC) | Antoine Mason (5) at LSU (2/6/15) |
| Made 25 straight free throws | |
| Hit buzzer-beater shot to win a game | T.J. Dunans vs. Mercer (3-pt FG, 76-74) (12/18/16) |
| | Jared Harper (41) at UAB (OT) (12/15/18) |
| - | |

i

TEAM GAME-BY-GAME

| | | | | | | 1 E- D1- | | | | | | | |
|-------------------------------|------------------|----------------------|---------------------|----------------------|---------------------|----------------------|---------------------|----------------------------|-----------------|----------------|-----------------|-----------------|---------|
| Opponent #24 Auburn | PTS 83 | FG-A 29-58 | Pct. .500 | 3FG-A 7-22 | Pct. .318 | FT-A 18-25 | Pct. .720 | O-D-TOT 11-30-41 | PF 21 | A 13 | TO 21 | BLK 2 | STL |
| vs. Georgia Southern | 63 74 | 29-58 27-57 | .500 | 7-22 5-18 | .318 | 15-25 | .720 .714 | 5-22-27 | 21 | 8 | ∠1 18 | 2 | 6 10 |
| #24 Auburn | 76 | 27-57 | .474 | 6-24 | .278 | 22-35 | .629 | 10-28-38 | 21 | <u> </u> | 15 | 5 | 3 |
| vs. Davidson | | | | 0-24 10-28 | | 22-35 20-23 | | 10-28-38 | | | | | |
| | 66 | 18-55 | .327 | | .357 | | .870 | | 27 | 11 13 | 16 | 0 5 | 8 |
| #22 Auburn | 70 | 24-54 | .444 | 10-24 | .417 | 12-22 | .545 | 11-25-36 | 16 | | 11 | | |
| at South Alabama | 69 | 26-59 | .441 | 6-15 | .400 | 11-17 | .647 | 12-26-38 | 21 | 11 | 9 | 3 | 8 |
| #22 Auburn | | | | | | | | | | | | | |
| vs. CSUN | | | | | | | | | | | | | |
| Auburn | | | | | | | | | | | | | |
| vs. Colgate | | | | | | | | | | | | | |
| Auburn | | | | | | | | | | | | | |
| vs. New Mexico | | | | | | | | | | | | | |
| Auburn | | | | | | | | | | | | | |
| vs. Richmond/Wisconsin | | | | | | | | | | | | | |
| Auburn | | | | | | | | | | | | | |
| vs. Furman | | | | | | | | | | | | | |
| Auburn | | | | | | | | | | | | | |
| vs. Saint Louis | | | | | | | | | | | | | |
| Auburn | | | | | | | | | | | | | |
| vs. NC State | | | | | | | | | | | | | |
| Auburn | | | | | | | | | | | | | |
| vs. Lehigh | | | | | | | | | | | | | |
| Auburn | | | | | | | | | | | | | |
| vs. Lipscomb | | | | | | | | | | | | | |
| Auburn | | | | | | | | | | | | | |
| at Mississippi State | | | | | | | | | | | | | |
| Auburn | | | | | | | | | | | | | |
| vs. Vanderbilt | | | | | | | | | | | | | |
| Auburn | | | | | | | | | | | | | |
| vs. Georgia | | | | | | | | | | | | | |
| Auburn | | | | | | | | | | | | | |
| at Alabama | | | | | | | | | | | | | |
| Auburn | | | | | | | | | | | | | |
| at Florida | | | | | | | | | | | | | |
| Auburn | | | | | | | | | | | | | |
| vs. South Carolina | | | | | | | | | | | | | |
| Auburn | | | | | | | | | | | | | |
| vs. Iowa State | | | | | | | | | | | | | |
| Auburn | | | | | | | | | | | | | |
| at Ole Miss | | | | | | | | | | | | | |
| Auburn | | | | | | | | | | | | | |
| vs. Kentucky | | | | | | | | | | | | | |
| Auburn | | | | | | | | | | | | | |
| | | | | | | | | | | | | | |
| at Arkansas | | | | | | | | | | | | | |
| Auburn | | | | | | | | | | | | | |
| vs. LSU | | | | | | | | | | | | | |
| Auburn | | | | | | | | | | | | | |
| vs. Alabama | | | | | | | | | | | | | |
| Auburn | | | | | | | | | | | | | |
| at Missouri | | | | | | | | | | | | | |
| Auburn | | | | | | | | | | | | | |
| at Georgia | | | | | | | | | | | | | |
| Auburn | | | | | | | | | | | | | |
| vs. Tennessee | | | | | | | | | | | | | |
| Auburn | | | | | | | | | | | | | |
| vs. Ole Miss | | | | | | | | | | | | | |
| Auburn | | | | | | | | | | | | | |
| at Kentucky | | | | | | | | | | | | | |
| Auburn | | | | | | | | | | | | | |
| vs. Texas A&M | | | | | | | | | | | | | |
| Auburn | | | | | | | | | | | - | | |
| at Tennessee | | | | | | | | | | | | | |
| | | | | | | | | | | | | | |

Î

TEAM GAME-BY-GAME (SPECIALTY STATS)

| Opponent #24 Auburn | BENCH 16 | PAINT 44 | P.O.T. 22 | 2ND CH PTS 15 | FTBRK 9 | DUNKS 5 | TIME LEADING 25:24 | TIME TRAILING 9:43 | TIME TIED 4:31 |
|----------------------------------------------------|-----------------------------------------|--------------------|---------------------|-------------------------|------------|------------|-----------------------|------------------------------|--------------------------|
| vs. Georgia Southern | 15 | 42 | 21 | 4 | 19 | 4 | 9:43 | 25:24 | 4:31 |
| #24 Auburn | 19 | 30 | 13 | 5 | 4 | 3 | 38:43 | 0:00 | 1:17 |
| vs. Davidson | 21 | 12 | 16 | 7 | 8 | 0 | 0:00 | 38:43 | 1:17 |
| #22 Auburn | 32 | 28 | 15 | 8 | 16 | 1 | 25:23 | 11:30 | 3:08 |
| at South Alabama | 9 | 36 | 11 | 11 | 18 | 4 | 11:30 | 25:23 | 3:08 |
| #22 Auburn | | | | | | | | | |
| vs. CSUN | | | | | | | | | |
| Auburn | | | | | | | | | |
| vs. Colgate | | | | | | | | | |
| Auburn | | | | | | | | | |
| vs. New Mexico | | | | | | | | | |
| Auburn | | | | | | | | | |
| vs. Richmond/Wiscons | in | | | | | | | | |
| Auburn | ,,,,,,,,,,,,,,,,,,,,,,,,,,,,,,,,,,,,,,, | | | | | | | | |
| vs. Furman | | | | | | | | | |
| Auburn | | | | | | | | | |
| | | | | | | | | | |
| <u>vs. Saint Louis</u> Auburn | | | | | | | | | |
| | | | | | | | | | |
| vs. NC State | | | | | | | | | |
| Auburn | | | | | | | | | |
| vs. Lehigh | | | | | | | | | |
| Auburn | | | | | | | | | |
| vs. Lipscomb | | | | | | | | | |
| Auburn | | | | | | | | | |
| at Mississippi State | | | | | | | | | |
| Auburn | | | | | | | | | |
| vs. Vanderbilt | | | | | | | | | |
| Auburn | | | | | | | | | |
| vs. Georgia | | | | | | | | | |
| Auburn | | | | | | | | | |
| at Alabama | | | | | | | | | |
| Auburn | | | | | | | | | |
| at Florida | | | | | | | | | |
| Auburn | | | | | | | | | |
| vs. South Carolina | | | | | | | | | |
| Auburn | | | | | | | | | |
| vs. Iowa State | | | | | | | | | |
| Auburn | | | | | | | | | |
| at Ole Miss | | | | | | | | | |
| Auburn | | | | | | | | | |
| vs. Kentucky | | | | | | | | | |
| | | | | | | | | | |
| Auburn | | | | | | | | | |
| at Arkansas | | | | | | | | | |
| Auburn | | | | | | | | | |
| vs. LSU | | | | | | | | | |
| Auburn | | | | | | | | | |
| vs. Alabama | | | | | | | | | |
| Auburn | | | | | | | | | |
| at Missouri | | | | | | | | | |
| Auburn | | | | | | | | | |
| at Georgia | | | | | | | | | |
| Auburn | | | | | | | | | |
| vs. Tennessee | | | | | | | | | |
| Auburn | | | | | | | | | |
| vs. Ole Miss | | | | | | | | | |
| Auburn | | | | | | | | | |
| at Kentucky | | | | | | | | | |
| Auburn | | | | | | | | | |
| | | | | | | | | | |
| | | | | | | | | | |
| | | | | | | | | | |
| <u>vs. Texas A&M</u> Auburn at Tennessee | | | | | | | | | |



TYRELL JONES 6-1 • 170 Fr. • G Chicago, III.

Chicago, III. (West Oaks Academy)



HIGH SCHOOL AND PERSONAL: Labeled as a four-star by Rivals, 247Sports and ESPN ... selected as a top-100 player by 247Sports (No. 88) and ESPN (No. 92) ... also named to the Rivals 150 ... chosen as the No. 8 player in Florida by ESPN ... played at West Oaks Academy (Fla.) ... was a First Team All-State choice ... averaged 19.8 points and five assists per game as a senior ... averaged 17.2 points, 3.0 assists, 3.0 rebounds and 2.2 steals per game as a junior ... hit a school record 12 3-pointers to highlight a 40-point performance during the 2017-18 season ... played for Showtime Ballers in the adidas Uprising circuit ... son of Tashika Bryant and James Harris ... has three siblings: Andre Thomas, Michael Bryant and Devon Edwards ... goes by the nickname "Turbo" ... enrolled in the Harbert College of Business.

| | CAREER HIGHS |
|------------------------|-----------------------------------------|
| Points | |
| Rebounds | - |
| Field Goals | - |
| Field Goals Att | 2 vs. Davidson (11/8/19) |
| 3-Pt. Field Goals | |
| 3-Pt. Field Goals Att. | 1 vs. Davidson (11/8/19) |
| Free Throws | |
| Free Throws Att. | - |
| Assists | 1 vs. Davidson (11/8/19) |
| Steals | 1 vs. Georgia Southern (11/5/19) |
| Blocks | 3 (, , , , , , , , , , , , , , , , , , |
| Minutes | 3 vs. Davidson (11/8/19) |

| | 201 | 9-20. | JONE | ES G/ | AME-B | Y-G | A٨ | 1E | | | |
|-------------|-------|-------|------|-------|-------|-----|----|----|-------|-------|-----|
| Opp. Start | | | | | O-D-T | | | | BLK : | STL F | PTS |
| GSU | 1 | 0-0 | | | 0-0-0 | | 0 | 1 | | 1 | 0 |
| Davidson | 3 | 0-2 | 0-1 | 0-0 | 0-0-0 | 2 | 1 | 0 | 0 | 0 | 0 |
| S. Alabama | -dnp- | | | | | | | | | | |
| CSUN | | | | | | | | | | | |
| Colgate | | | | | | | | | | | |
| New Mexico | | | | | | | | | | | |
| Rich/Wisc | | | | | | | | | | | |
| Furman | | | | | | | | | | | |
| Saint Louis | | | | | | | | | | | |
| NC State | | | | | | | | | | | |
| Lehigh | | | | | | | | | | | |
| Lipscomb | | | | | | | | | | | |
| Miss. St. | | | | | | | | | | | |
| Vanderbilt | | | | | | | | | | | |
| Georgia | | | | | | | | | | | |
| Alabama | | | | | | | | | | | |
| Florida | | | | | | | | | | | |
| S. Carolina | | | | | | | | | | | |
| Iowa State | | | | | | | | | | | |
| Ole Miss | | | | | | | | | | | |
| Kentucky | | | | | | | | | | | |
| Arkansas | | | | | | | | | | | |
| LSU | | | | | | | | | | | _ |
| Alabama | | | | | | | | | | | |
| Missouri | | | | | | | | | | | _ |
| Georgia | | | | | | | | | | | |
| Tennessee | | | | | | | | | | | _ |
| Ole Miss | | | | | | | | | | | |
| Kentucky | | | | | | | | | | | |
| Texas A&M | | | | | | | | | | | |
| Tennessee | | | | | | | | | | | |

| JONES' MISCELLANEOUS STATS | | | | | | | | | |
|----------------------------|---------|--------|--|--|--|--|--|--|--|
| | 2019-20 | Career | | | | | | | |
| Games with 10+ Pts | 0 | 0 | | | | | | | |
| Games with 20+ Pts | 0 | 0 | | | | | | | |
| Games 5+ 3s | 0 | 0 | | | | | | | |
| Games with 5+ Reb | 0 | 0 | | | | | | | |
| Games with 10+ Reb | 0 | 0 | | | | | | | |
| Games with 5+ Ast | 0 | 0 | | | | | | | |
| Games with 10+ Ast | 0 | 0 | | | | | | | |
| Games with 5+ Blk | 0 | 0 | | | | | | | |
| Games with 5+ Stl | 0 | 0 | | | | | | | |
| Double-Doubles | 0 | 0 | | | | | | | |

JONES' CAREER STATISTICS

| Year | GP-GS | Min-Avg | FG-FGA | Pct | 3FG-A | Pct | FT-FTA | Pct | Off-Def-TotAvg | PF-FO | Ast | ТО | Blk | Stl | Pts | Avg |
|--------|-------|---------|--------|------|-------|------|--------|------|----------------|-------|-----|----|-----|-----|-----|-----|
| 2019-2 | 0 2-0 | 4-2.0 | 0-2 | .000 | 0-1 | .000 | 0-0 | .000 | 0-0-0-0.0 | 2-0 | 1 | 1 | 0 | 1 | 0 | 0.0 |
| TOTAL | 2-0 | 4-2.0 | 0-2 | .000 | 0-1 | .000 | 0-0 | .000 | 0-0-00.0 | 2-0 | 1 | 1 | 0 | 1 | 0 | 0.0 |



6-4 • 195 R-So. • G Birmingham, Ala. (Memphis)



2018-19: Took a redshirt and has three seasons of eligibility remaining after transferring from Memphis.

BEFORE AUBURN: Averaged 6.9 points and 3.3 rebounds in 34 games for the Memphis Tigers ... started 27 contests ... buried 47 3-pointers, good for second on the team ... drained 70 percent of his attempts from the charity stripe ... racked up 22 steals and 16 blocks ... reached double figures 11 times, including his first career game against Alabama ... team was 9-2 when he scored 10-plus points ... tabbed American Athletic Conference Freshman of the Week (Dec. 11) earned American Athletic Conference All-Academic Team honors ... made first career start vs. Bryant (Dec. 9) where he scored 18 points on six makes from downtown to go along with four rebounds and three assists in 33 minutes ... matched his season-high of 18 points in road tilts at USF (Jan. 31) and UConn (Feb. 25) during American Athletic Conference play ... nailed the game-winning 3-point play to take down Samford (Dec. 5) as time expired.

HIGH SCHOOL AND PERSONAL: Tabbed as the No. 8 combo guard in the country by 247Sports ... ranked No. 111 by Rivals and No. 151 by 247Sports ... named First Team All-State by the Alabama Sports Writers Association ... averaged 24.8 points, 7.1 rebounds, and 2.7 assists per game during senior season ... as a junior, averaged 18.1 points. 7.1 rebounds and 4.3 assists per contest ... tabbed Second Team All-State following junior season and was named an Alabama Boys Basketball North All-Star with All-Academic Team ... was also selected to the All-Area and All-Metro Team ... played with the Atlanta Xpress in the Under Armour Association before teaming with Team Carroll in the Adidas Gauntlet Circuit ... son of Alfonso "Buck" and Felicia Johnson ... has two siblings: Alfonso III and Trey Johnson ... father, Buck, was the 20th overall pick in the 1986 NBA Draft and played seven seasons in the professional ranks with the Houston Rockets and Washington Bullets ... enrolled in the College of Liberal Arts.

| JOHNSON'S MISCELLANEOUS STATS | | | | | | | | | |
|-------------------------------|----|---|----|--|--|--|--|--|--|
| 2017-18_2019-20Career | | | | | | | | | |
| Games with 10+ Pts | 11 | 1 | 12 | | | | | | |
| Games with 20+ Pts | 0 | 0 | 0 | | | | | | |
| Games 5+3s | 1 | 0 | 1 | | | | | | |
| Games with 5+ Reb | 7 | 1 | 8 | | | | | | |
| Games with 10+ Reb | 0 | 0 | 0 | | | | | | |
| Games with 5+ Ast | 0 | 0 | 0 | | | | | | |
| Games with 10+ Ast | 0 | 0 | 0 | | | | | | |
| Games with 5+ Blk | 0 | 0 | 0 | | | | | | |
| Games with 5+ Stl | 0 | 0 | 0 | | | | | | |
| Double-Doubles | 0 | 0 | 0 | | | | | | |

BAM TESTING RESULTS

| Vertical Jump | 28″ |
|--------------------|--------|
| Approach Vertical | 34.5″ |
| 3/4 Court Sprint | 3.223 |
| Reaction Shuttle | 3.192 |
| Lane Agility Drill | 11.363 |
| | |

| | CAREER HIGHS |
|-----------------------|----------------------------------------|
| Points | 18 (3x) last at UConn (2/25/18) |
| Rebounds | 8 (2x) last at UConn (2/25/18) |
| Field Goals | 6 vs. Bryant (12/9/17) |
| Field Goals Att | 13 vs. Mercer (12/2/17) |
| 3-Pt. Field Goals | 6 vs. Bryant (12/9/17) |
| 3-Pt. Field Goals Att | 11 vs. Bryant (12/9/17) |
| Free Throws | 6 (2x) last at UConn (2/25/18) |
| Free Throws Att | 8 (2x) last at UConn (2/25/18) |
| Assists | 3 (3x) last vs. Houston (2/22/18) |
| Steals | 2 (6x) last vs. East Carolina (3/4/18) |
| Blocks | 3 vs. Tulsa (1/6/18) |
| Minutes | 40 vs. Ĉincinnati (3/10/18) |

| | 201 <u>9</u> - | -20 JC |) HNS | ON | GAME- | BY- | GA | ME | | | |
|-------------|----------------|--------|----------|------|-------|-----|----|----|-----|-------|-----|
| Opp. Start | Min. | FG-A3 | FG-A | FT-A | O-D-T | ΡF | А | TO | BLK | STL I | PTS |
| GSU | 12 | 1-5 | 1-3 | 5-6 | 2-3-5 | 0 | 0 | 0 | 0 | 0 | 8 |
| Davidson | 8 | 0-0 | 0-0 | 1-2 | 0-1-1 | 3 | 1 | 0 | 0 | 0 | 1 |
| S. Alabama | 18 | 4-6 | 4-5 | 2-2 | 0-1-1 | 2 | 0 | 0 | 0 | 0 | 14 |
| CSUN | | | | | | | | | | | |
| Colgate | | | | | | | | | | | |
| New Mexico | | | | | | | | | | | |
| Rich/Wisc | | | | | | | | | | | |
| Furman | | | | | | | | | | | |
| Saint Louis | | | | | | | | | | | |
| NC State | | | | | | | | | | | |
| Lehigh | | | | | | | | | | | |
| Lipscomb | | | | | | | | | | | |
| Miss. St. | | | | | | | | | | | |
| Vanderbilt | | | | | | | | | | | |
| Georgia | | | | | | | | | | | |
| Alabama | | | | | | | | | | | |
| Florida | | | | | | | | | | | |
| S. Carolina | | | | | | | | | | | |
| Iowa State | | | | | | | | | | | |
| Ole Miss | | | | | | | | | | | |
| Kentucky | | | | | | | | | | | |
| Arkansas | | | | | | | | | | | |
| LSU | | | | | | | | | | | |
| Alabama | | | | | | | | | | | |
| Missouri | | | | | | | | | | | |
| Georgia | | | | | | | | | | | |
| Tennessee | | | | | | | | | | | |
| Ole Miss | | | | | | | | | | | |
| Kentucky | | | | | | | | | | | |
| Texas A&M | | | | | | | | | | | |
| Tennessee | | | | | | | | | | | |


JOHNSON'S CAREER STATISTICS

| Year | GP-GS | Min-Avg | FG-FGA | Pct | 3FG-A | Pct | FT-FTA | Pct | Off-Def-TotAvg | PF-FO | Ast | ТО | Blk | Stl | Pts | Avg |
|--------|----------|----------|--------|------|--------|------|--------|------|----------------|-------|-----|----|-----|-----|-----|-----|
| 2017-1 | 8* 34-27 | 901-26.5 | 70-200 | .350 | 47-141 | .333 | 46-66 | .697 | 25-86-1113.3 | 65-0 | 35 | 32 | 16 | 22 | 233 | 6.9 |
| 2019-2 | 20 3-0 | 37-12.3 | 5-11 | .455 | 5-8 | .625 | 8-10 | .800 | 2-5-72.3 | 5-0 | 0 | 1 | 0 | 0 | 23 | 7.7 |
| TOTAL | . 37-27 | 938-25.4 | 75-211 | .355 | 52-149 | .349 | 54-76 | .711 | 27-91-1183.2 | 70-0 | 35 | 33 | 16 | 22 | 256 | 6.9 |



JAYLIN WILLIAMS 6-7 • 230 Fr. • F

Nahunta, Ga. (Brantley County)



HIGH SCHOOL AND PERSONAL DATA: Labeled as a four-star by both Rivals and 247Sports ... tabbed as the No. 109 prospect nationally by Rivals and No. 120 by 247Sports ... selected as the No. 4 player in the state of Georgia by 247Sports ... played for Brantley County High School where he was a First Team All-State selection as a junior and a senior ... averaged 25 points and 14 rebounds per game ... also played football as a wide receiver ... played for Game Elite on the adidas circuit, averaging 11.9 points, 4.9 rebounds and 1.9 assists while shooting 63 percent from the floor ... produced stat lines of 31 points, 14 assists and 11 rebounds, as well as 27 points, 13 rebounds and four blocks for Game Elite ... son of Shantel Williams ... is an only child ... enrolled in the College of Education.

| WILLIAMS' MISCELLANEOUS STATS | | | | | | | | |
|-------------------------------|---------|--------|--|--|--|--|--|--|
| | 2019-20 | Career | | | | | | |
| Games with 10+ Pts | 0 | 0 | | | | | | |
| Games with 20+ Pts | 0 | 0 | | | | | | |
| Games 5+3s | 0 | 0 | | | | | | |
| Games with 5+ Reb | 0 | 0 | | | | | | |
| Games with 10+ Reb | 0 | 0 | | | | | | |
| Games with 5+ Ast | 0 | 0 | | | | | | |
| Games with 10+ Ast | 0 | 0 | | | | | | |
| Games with 5+ Blk | 0 | 0 | | | | | | |
| Games with 5+ Stl | 0 | 0 | | | | | | |
| Double-Doubles | 0 | 0 | | | | | | |

BAM TESTING RESULTS

| Vertical Jump | 29.5″ |
|--------------------|--------|
| Approach Vertical | 37″ |
| 3/4 Court Sprint | 3.295 |
| Reaction Shuttle | 3.502 |
| Lane Agility Drill | 12.034 |

| CAREER HIGHS | |
|------------------------|---|
| Points | |
| Rebounds | - |
| Field Goals | - |
| Field Goals Att | |
| 3-Pt. Field Goals | _ |
| 3-Pt. Field Goals Att. | - |
| Free Throws | - |
| Free Throws Att. | |
| Assists | _ |
| Steals | - |
| Blocks | - |
| Minutes | _ |

| | 2019-20 | | AMS (| GAME- | -BY-G | AME | |
|-------------|-----------|----------|-------|-------|-------|------|-------------|
| | rt Min.FG | -A 3FG-A | FT-A | O-D-T | PF A | Α ΤΟ | BLK STL PTS |
| GSU | -dnp- | | | | | | |
| Davidson | -dnp- | | | | | | |
| S. Alabama | -dnp- | | | | | | |
| CSUN | | | | | | | |
| Colgate | | | | | | | |
| New Mexico | | | | | | | |
| Rich/Wisc | | | | | | | |
| Furman | | | | | | | |
| Saint Louis | | | | | | | |
| NC State | | | | | | | |
| Lehigh | | | | | | | |
| Lipscomb | | | | | | | |
| Miss. St. | | | | | | | |
| Vanderbilt | | | | | | | |
| Georgia | | | | | | | |
| Alabama | | | | | | | |
| Florida | | | | | | | |
| S. Carolina | | | | | | | |
| Iowa State | | | | | | | |
| Ole Miss | | | | | | | |
| Kentucky | | | | | | | |
| Arkansas | | | | | | | |
| LSU | | | | | | | |
| Alabama | | | | | | | |
| Missouri | | | | | | | |
| Georgia | | | | | | | |
| Tennessee | | | | | | | |
| Ole Miss | | | | | | | |
| Kentucky | | | | | | | |
| Texas A&M | | | | | | | |
| Tennessee | | | | | | | |

WILLIAMS' CAREER STATISTICS

| Year | GP-GS | Min-Avg | FG-FGA | Pct | 3FG-A | Pct | FT-FTA | Pct Of | ff-Def-TotAvg | PF-FO | Ast | TO | Blk | Stl | Pts | Avg |
|--------|-------|---------|--------|-----|-------|-----|--------|--------|---------------|-------|-----|----|-----|-----|-----|-----|
| 2019-2 | 0 - | - | - | - | - | - | - | - | - | - | - | - | - | - | - | _ |
| TOTAL | - | - | - | - | - | - | - | - | - | - | - | - | - | - | - | - |



DANJEL PURIFOY 6-7 • 230 Sr. • F Centreville, Ala. (Hargrave Military Academy)



2018-19 (Junior): Averaged 3.7 points, 2.1 rebounds, 0.6 assists and 0.6 steals in 12.3 minutes per game ... played in 28 games and earned one start ... one start came in the Final Four vs. Virginia (April 6) ... shot 41 percent from the floor, including 36 percent from 3-point land ... competed in 15 SEC games while averaging 3.3 points, 1.7 rebounds, 0.6 assists and 0.6 steals per contest ... scored in double figures twice ... scored 10 points on 4 of 5 shooting, including 2 of 3 from downtown, in the SEC Tournament final vs. Tennessee (March 17) ... came off the bench and scored 12 points in 12 minutes on 4 of 6 shooting from deep in the NCAA Tournament Sweet 16 victory over top-seeded North Carolina (March 29) ... started the Final Four matchup with Virginia (April 6) and had seven points with five rebounds in 29 minutes ... averaged 5.8 points 3.2 rebounds while shooting 39 percent from the floor during Auburn's run to the Final Four ... led team in steals five times, and rebounding and blocks once ... given the Mike Mitchell Courage Award at the annual end-of-season team banquet.

HIGH SCHOOL AND PERSONAL DATA: Four-star small forward by ESPN, Rivals, Scout and 247Sports ... ranked ninth among all small forwards and 48th overall by 247Sports ... ranked as the nation's No. 12 small forward and the top player in Alabama by 247 Sports ... averaged 25 points, 11 rebounds, five blocks and 20 deflections a game at Hargrave Military Academy under coach A.W. Hamilton in 2014-15 ... averaged 17.7 points and 6.1 rebounds per game at Bibb County as a junior ... full name is Danjel Kevon Purifoy ... son of Waukesha Evans ... enrolled in the College of Liberal Arts ... signed national letter of intent on Nov. 12, 2014.

| PURIFOY'S MISCELLANEOUS STATS | | | | | | | | | |
|-------------------------------|---------|---------|---------|---------|--------|--|--|--|--|
| | 2016-17 | 2017-18 | 2018-19 | 2019-20 | Career | | | | |
| Games with 10+ Pts | 17 | 0 | 2 | 2 | 21 | | | | |
| Games with 20+ Pts | 3 | 0 | 0 | 0 | 3 | | | | |
| Games 5+3s | 1 | 0 | 0 | 0 | 1 | | | | |
| Games with 5+ Reb | 12 | 0 | 3 | 2 | 17 | | | | |
| Games with 10+ Reb | 1 | 0 | 0 | 0 | 1 | | | | |
| Games with 5+ Ast | 2 | 0 | 0 | 0 | 2 | | | | |
| Games with 10+ Ast | 0 | 0 | 0 | 0 | 0 | | | | |
| Games with 5+ Blk | 0 | 0 | 0 | 0 | 0 | | | | |
| Games with 5+ Stl | 0 | 0 | 0 | 0 | 0 | | | | |
| Double-Doubles | 0 | 0 | 0 | 0 | 0 | | | | |

BAM TESTING RESULTS

| Vertical Jump | 28.5″ |
|--------------------|--------|
| Approach Vertical | 38.5″ |
| 3/4 Court Sprint | 3.324 |
| Reaction Shuttle | 3.226 |
| Lane Agility Drill | 11.544 |
| | |

| | CAREER HIGHS |
|-----------------------|----------------------------------------------|
| Points | 27 (2x) last vs. Boston College (12/12/16) |
| Rebounds | 15 at UConn (12/23/16) |
| Field Goals | 9 vs. Coastal Carolina (12/15/16) |
| Field Goals Att | 14 (2x) last vs. Coastal Carolina (12/15/16) |
| 3-Pt. Field Goals | 5 vs. Coastal Carolina (12/15/16) |
| 3-Pt. Field Goals Att | 10 vs. Coastal Carolina (12/15/16) |
| Free Throws | 8 vs. Georgia State (11/14/16) |
| Free Throws Att | 10 vs. Georgia State (11/14/16) |
| Assists | 9 vs. USC Upstate (11/29/16) |
| Blocks | 1 (6x) last vs. Georgia Southern (11/5/19) |
| Steals | 3 (6x) last at Texas A&M (2/18/17) |
| Minutes | 39 vs. Missouri (3/8/17) |

| | 2019 | -20 P | URIF | OY G | AME- | BY- | GA | ME | | | |
|---------------|-----------|-------|-------|------|-------|-----|----|----|-------|-------|-----|
| Opp. Start | Min. | FG-A3 | BFG-A | FT-A | O-D-T | ΡF | А | TO | BLK S | STL F | PTS |
| GSU * | 33 | 4-9 | 3-7 | 2-2 | 2-3-5 | 1 | 1 | 1 | 1 | 0 | 13 |
| Davidson * | 32 | 5-10 | 3-8 | 1-2 | 1-5-6 | 2 | 2 | 4 | 0 | 1 | 14 |
| S. Alabama * | 26 | 1-6 | 0-3 | 0-0 | 1-3-4 | 0 | 0 | 1 | 0 | 1 | 2 |
| CSUN | | | | | | | | | | | |
| Colgate | | | | | | | | | | | |
| New Mexico | | | | | | | | | | | |
| Rich/Wisc | | | | | | | | | | | |
| Furman | | | | | | | | | | | |
| Saint Louis | | | | | | | | | | | |
| NC State | | | | | | | | | | | |
| Lehigh | | | | | | | | | | | |
| Lipscomb | | | | | | | | | | | |
| Miss. St. | | | | | | | | | | | |
| Vanderbilt | | | | | | | | | | | |
| Georgia | | | | | | | | | | | |
| Alabama | | | | | | | | | | | |
| Florida | | | | | | | | | | | |
| S. Carolina | | | | | | | | | | | |
| Iowa State | | | | | | | | | | | |
| Ole Miss | | | | | | | | | | | |
| Kentucky | | | | | | | | | | | |
| Arkansas | | | | | | | | | | | |
| LSU | | | | | | | | | | | |
| Alabama | | | | | | | | | | | |
| Missouri | | | | | | | | | | | |
| Georgia | | | | | | | | | | | |
| Tennessee | | | | | | | | | | | |
| | Ole Miss | | | | | | | | | | |
| Kentucky | | | | | | | | | | | |
| Texas A&M | | | | | | | | | | | |
| Tennessee | Tennessee | | | | | | | | | | |


PURIFOY'S CAREER STATISTICS

| | | | | | | •••••• | | | | | | | | | | |
|-------|----------|-----------|---------|------|--------|--------|--------|------|----------------|-------|-----|----|-----|-----|-----|------|
| Year | GP-GS | Min-Avg | FG-FGA | Pct | 3FG-A | Pct | FT-FTA | Pct | Off-Def-TotAvg | PF-FO | Ast | TO | Blk | Stl | Pts | Avg |
| 2016- | 17 29-25 | 831-28.7 | 97-244 | .398 | 59-160 | .369 | 80-91 | .879 | 28-108-1364.7 | 65-0 | 51 | 45 | 5 | 41 | 333 | 11.5 |
| 2018- | 19 28-1 | 344-12.3 | 37-91 | .407 | 20-56 | .357 | 9-13 | .692 | 17-42-592.1 | 32-0 | 17 | 9 | 1 | 17 | 103 | 3.7 |
| 2019- | 20 3-3 | 89-29.7 | 10-25 | .398 | 6-18 | .333 | 3-4 | .750 | 4-11-155.0 | 3-0 | 3 | 6 | 1 | 2 | 29 | 9.7 |
| TOTA | L 60-29 | 1264-21.1 | 144-360 | .400 | 85-234 | .363 | 92-108 | .852 | 49-161-2103.5 | 100-0 | 71 | 60 | 7 | 60 | 465 | 7.8 |



JAVON FRANKLIN 6-7 • 218

R-So. • F Little Rock, Ark. (Holmes CC)



BEFORE AUBURN: Played one season at Holmes CC (Miss.) ... averaged 10.8 points and 8.2 rebounds as a freshman ... suffered season-ending leg injury one game into his sophomore season ... finished 19th in the country with a 63.2 field goal percentage in 2017-18 ... 15th in the NJCAA with 72 blocks ... reached double figures in scoring 16 times and nine times in rebounds, while totaling seven double-doubles.

HIGH SCHOOL AND PERSONAL DATA: Labeled as a three-star by both Rivals and 247Sports ... chosen as the No. 23 JUCO player in the country by 247Sports ... also the No. 1 JUCO player from Arkansas ... attended Parkview Magnet High School where he averaged 16.0 points, 8.7 rebounds, 2.1 blocks, 1.9 assists and 1.8 steals as a senior in 2016-17 ... led team to 28-6 record and was named the 2017 Full Court Award Player of the Year ... tabbed the 6A McDonald's Arkansas Player of the Year and the state championship MVP ... son of Gavonna Washington ... enrolled in the College of Liberal Arts.

| | CAREER HIGHS | |
|-----------------------|--------------|--|
| Points | | |
| Rebounds | - | |
| | - | |
| Field Goals Att | - | |
| 3-Pt. Field Goals | - | |
| 3-Pt. Field Goals Att | - | |
| Free Throws | | |
| Free Throws Att. | - | |
| Assists | - | |
| Steals | | |
| Blocks | - | |
| Minutes | - | |

2019-20 FRANKLIN GAME-BY-GAME

| Opp. Start Mi | in. FG-A 3FG-A FT-A | | A TO BLK S | TI PTS |
|-----------------|---------------------|-------|------------|--------|
| GSU -dn | | 00111 | TO BEICO | 12110 |
| Davidson -dn | | | | |
| S. Alabama -dn | | | | |
| CSUN | | | | |
| Colgate | | | | |
| New Mexico | | | | |
| Rich/Wisc | | | | |
| Furman | | | | |
| Saint Louis | | | | |
| NC State | | | | |
| Lehigh | | | | |
| Lipscomb | | | | |
| Miss. St. | | | | |
| Vanderbilt | | | | |
| Georgia | | | | |
| Alabama | | | | |
| Florida | | | | |
| S. Carolina | | | | |
| Iowa State | | | | |
| Ole Miss | | | | |
| Kentucky | | | | _ |
| Arkansas LSU | | | | |
| Alabama | | | | |
| Missouri | | | | |
| Georgia | | | | |
| Tennessee | | | | |
| Ole Miss | | | | |
| Kentucky | | | | |
| Texas A&M | | | | |
| Tennessee | | | | |
| | | | | |

FRANKLIN'S MISCELLANEOUS STATS

| | 2019-20 | Career |
|--------------------|---------|--------|
| Games with 10+ Pts | 0 | 0 |
| Games with 20+ Pts | 0 | 0 |
| Games 5+3s | 0 | 0 |
| Games with 5+ Reb | 0 | 0 |
| Games with 10+ Reb | 0 | 0 |
| Games with 5+ Ast | 0 | 0 |
| Games with 10+ Ast | 0 | 0 |
| Games with 5+ Blk | 0 | 0 |
| Games with 5+ Stl | 0 | 0 |
| Double-Doubles | 0 | 0 |

FRANKLIN'S CAREER STATISTICS

| Year | GP-GS | Min-Avg | FG-FGA | Pct | 3FG-A | Pct | FT-FTA | Pct | Off-Def-TotAvg | PF-FO | Ast | TO | Blk | Stl | Pts | Avg |
|---------|-------|---------|--------|-----|-------|-----|--------|-----|----------------|-------|-----|----|-----|-----|-----|-----|
| 2019-20 | 0 - | - | - | - | - | - | - | - | - | - | - | - | - | - | - | - |
| TOTAL | - | - | - | - | - | - | - | - | - | - | - | - | - | - | - | - |



J'VON McCORMICK 6-0 • 185

Sr. • G New Orleans, La. (Lee College)



2018-19 (Junior): Averaged 4.1 points, 1.4 assists, 0.9 rebounds and 0.8 steals in 12.1 minutes per game ... came off the bench in 39 games, missing only the game vs. UNC Asheville (Dec. 4) due to injury ... shot 53 percent from the floor, including 50 percent from behind the 3-point line ... scored in double figures four times, including three of the final five games ... scored 14 points in 17 minutes on 6-of-7 shooting at NC State (Dec. 19) ... racked up 16 points on 6-of-8 from the floor in the NCAA Tournament first round game against New Mexico State (March 21) ... boasted back-to-back double-figure outings in the Sweet 16 and Elite Eight matchups with North Carolina (March 29) and Kentucky (March 31) ... averaged 8.0 points1.4 rebounds and 1.2 assists while shooting 47 percent from the floor in five NCAA Tournament games during Auburn's historic run to the Final Four ... in 18 SEC games, averaged 3.2 points, 1.3 assists, 0.8 rebounds and 0.6 steals in 10.3 minutes per contest ... led team in steals seven times, scoring once and assists once ... team was 24-3 when he played at least 10 minutes in a game ... earned the Sixth Man Award at the annual end-of-season team banquet.

BEFORE AUBURN: Played two seasons at Lee College (Texas) ... averaged 18.5 points, 6.4 assists and 5.3 rebounds in 28 games for the Runnin' Rebels as a sophomore ... started all 28 games ... was the third-highest scorer in the Region XIV Athletic Conference ... had 180 assists - the third-most in the region ... also added 44 steals ... knocked down 127 free throws ... averaged 4.9 points, 2.1 assists and 2.0 rebounds in 31 games for the Runnin' Rebels as a freshman ... started seven games ... totaled 62 rebounds, including 23 offensive ... racked up 64 assists and contributed 39 steals.

HIGH SCHOOL AND PERSONAL DATA: Known for quickness and ability to create off the bounce ... fast guard to push the tempo and guard opposing team's primary ball-handlers ... scored over 2,000 points for Mayde Creek High School (Texas) ... earned the 2016 19-6A Offensive MVP ... was a member of the all-conference team ... earned the newcomer of the year award as a freshman ... played for coach Darius Barnes Jr. and C.O.G Elite ... also played for coach Tim Schumacher and Houston Hoops ... son of Carol McCormick ... has two brothers, Brad and Troy ... enrolled in the Harbert College of Business.

| McCORMICK'S MISCELLANEOUS STATS | | | | | | | | |
|---------------------------------|---------|---------|--------|--|--|--|--|--|
| | 2018-19 | 2019-20 | Career | | | | | |
| Games with 10+ Pts | 4 | 1 | 5 | | | | | |
| Games with 20+ Pts | 0 | 0 | 0 | | | | | |
| Games 5+ 3s | 0 | 0 | 0 | | | | | |
| Games with 5+ Reb | 0 | 1 | 1 | | | | | |
| Games with 10+ Reb | 0 | 0 | 0 | | | | | |
| Games with 5+ Ast | 0 | 1 | 1 | | | | | |
| Games with 10+ Ast | 0 | 0 | 0 | | | | | |
| Games with 5+ Blk | 0 | 0 | 0 | | | | | |
| Games with 5+ Stl | 0 | 0 | 0 | | | | | |
| Double-Doubles | 0 | 0 | 0 | | | | | |
| | | | | | | | | |

BAM TESTING RESULTS

| Vertical Jump | 35″ |
|--------------------|--------|
| Approach Vertical | 43.5″ |
| 3/4 Court Sprint | 2.997 |
| Reaction Shuttle | 2.922 |
| Lane Agility Drill | 10.581 |
| | |

| | CAREER HIGHS |
|-----------------------|--------------------------------------------|
| Points | 16 vs. New Mexico State (3/21/19) |
| Rebounds | 4 (3x) last at South Alabama (11/12/19) |
| Field Goals | 6 (2x) last vs. New Mexico State (3/21/19) |
| Field Goals Att | 12 vs. Davidson (11/8/19) |
| 3-Pt. Field Goals | 3 at South Alabama (11/12/19) |
| 3-Pt. Field Goals Att | 7 at South Alabama (11/12/19) |
| Free Throws | 3 (2x) last vs. New Mexico State (3/21/19) |
| Free Throws Att | 6 vs. Arkansas (2/20/19) |
| Assists | 5 vs. Davidson (11/8/19) |
| Blocks | 1 (3x) last at South Alabama (11/12/19) |
| Steals | 3 (4x) vs. North Florida (12/29/18) |
| Minutes | 33 vs. Davidson (11/8/19) |

| 2 | 2019-2 | 2 0 M c | CORN | ЛСК | GAM | E-B) | /- G | AM | | | |
|--------------|--------|----------------|------|-----|-------|------|-------------|------|---|-------|-----|
| | | | | | O-D-T | | | TO I | | STL F | PTS |
| GSU ' | * 30 | 4-10 | 0-4 | 1-3 | 2-1-3 | 4 | 4 | 5 | 0 | 0 | 9 |
| Davidson ' | * 33 | 5-12 | 0-4 | 1-3 | 1-4-5 | 2 | 5 | 0 | 0 | 0 | 11 |
| S. Alabama ' | * 32 | 3-9 | 3-7 | 0-3 | 1-3-4 | 2 | 2 | 4 | 1 | 0 | 9 |
| CSUN | | | | | | | | | | | |
| Colgate | | | | | | | | | | | |
| New Mexico | | | | | | | | | | | |
| Rich/Wisc | | | | | | | | | | | |
| Furman | | | | | | | | | | | |
| Saint Louis | | | | | | | | | | | |
| NC State | | | | | | | | | | | |
| Lehigh | | | | | | | | | | | |
| Lipscomb | | | | | | | | | | | |
| Miss. St. | | | | | | | | | | | |
| Vanderbilt | | | | | | | | | | | |
| Georgia | | | | | | | | | | | |
| Alabama | | | | | | | | | | | |
| Florida | | | | | | | | | | | |
| S. Carolina | | | | | | | | | | | |
| Iowa State | | | | | | | | | | | |
| Ole Miss | | | | | | | | | | | |
| Kentucky | | | | | | | | | | | |
| Arkansas | | | | | | | | | | | |
| LSU | | | | | | | | | | | |
| Alabama | | | | | | | | | | | |
| Missouri | | | | | | | | | | | |
| Georgia | | | | | | | | | | | |
| Tennessee | | | | | | | | | | | _ |
| Ole Miss | | | | | | | | | | | |
| Kentucky | | | | | | | | | | | |
| Texas A&M | | | | | | | | | | | |
| Tennessee | | | | | | | | | | | |

McCORMICK'S CAREER STATISTICS

| Year | GP-GS | Min-Avg | FG-FGA | Pct | 3FG-A | Pct | FT-FTA | Pct | Off-Def-TotAvg | PF-FO | Ast | TO | Blk | Stl | Pts | Avg |
|---------|-------|----------|--------|------|-------|------|--------|------|----------------|-------|-----|----|-----|-----|-----|-----|
| 2018-19 | 39-0 | 472-12.1 | 63-120 | .525 | 10-20 | .500 | 24-39 | .615 | 15-22-370.9 | 37-0 | 53 | 29 | 3 | 31 | 160 | 4.1 |
| 2019-20 |) 3-3 | 94-31.3 | 12-31 | .387 | 3-15 | .200 | 2-9 | .222 | 4-8-124.0 | 8-0 | 11 | 9 | 1 | 0 | 29 | 9.7 |
| TOTAL | 42-3 | 566-13.5 | 75-151 | .497 | 13-35 | .371 | 26-48 | .542 | 19-30-491.2 | 45-0 | 64 | 38 | 4 | 31 | 189 | 4.5 |

#WAREAGLE

10

SAMIR DOUGHTY

6-4 • 195 Sr. • G Philadelphia, Pa. (VCU)



2018-19 (Junior): Averaged 7.3 points, 3.5 rebounds, 1.7 assists and 1.4 steals in 24.2 minutes per game ... played in all 40 games, earning 27 starts ... shot 46 percent from the court, including a team-best 43 percent from behind the 3-point arc ... scored in double figures 10 times, including the first three games of the season vs. South Alabama (Nov. 6), Washington (Nov. 9) and Mississippi College (Nov. 14) ... poured in 20 points on 6-of-7 from the floor and 6-of-6 from the charity stripe against Murray State (Dec. 22) ... also scored in double figures in three of the final eight games of the campaign in postseason tilts vs. South Carolina (March 15), North Carolina (March 29) and Virginia (April 6) ... led team in steals 13 times, rebounding four times, scoring twice, assists and 1.4 steals in 18 SEC games ... started 14 league games ... made 81 percent of his free throws in the final five minutes of all games ... selected as a Top Impact Transfer by Jon Rothstein.

2017-18 (Sophomore): Sat out the season after transferring from VCU on June 27, 2017 ... will have two years of eligibility remaining beginning in the 2018-19 season ... brings experience, versatility and the ability to make his teammates better as a playmaker and slasher ... can play several positions on the floor.

BEFORE AUBURN: Averaged 9.0 points, 3.6 rebounds, 2.1 assists and 0.9 steals in 23.1 minutes per game ... played in 35 games, starting 15 as VCU reached the NCAA Tournament, losing to Saint Mary's in the first round ... was the Rams' fourth-leading scorer ... averaged the most points by a VCU freshman since Shawn Hampton in 1998-99 ... shot 40.9 percent from the floor, 28.4 percent from 3-point range and 76.6 percent from the foul line ... shot 34.5 percent (19-of-55) from 3-point range for the final 21 games of the season since Jan. 4 after opening the year 4-of-26 from behind the arc ... career-high 23 points with nine assists and seven rebounds at Duquesne ... just missed a triple-double with 10 points, 10 assists and eight rebounds vs. Saint Joseph's ... 17 points in the Atlantic 10 Conference Tournament vs. Richmond ... 9 points vs. Saint Mary's in the NCAA Tournament ... went 4-0 as VCU toured Spain from Aug. 12-22 in Madrid, Toledo, Valencia and Barcelona ... redshirted first year at VCU ... originally signed with St. John's.

HIGH SCHOOL AND PERSONAL DATA: Averaged 24.9 points, 9.7 rebounds, 4.1 assists and 2.7 steals per game while shooting 59 percent from 2-point range as a senior at Mathematics, Civics & Science Charter in Philadelphia, Pa. ... ranked as the 35th-best point guard nationally by 247 Sports, including sixth-best in Pennsylvania, as a senior ... three-star recruit ... enrolled in College of Liberal Arts.

| DOUGHTY'S MISCELLANEOUS STATS | | | | | | | | | | | | |
|-------------------------------|---------|---------|---------|--------|--|--|--|--|--|--|--|--|
| | 2016-17 | 2018-19 | 2019-20 | Career | | | | | | | | |
| Games with 10+ Pts | 15 | 10 | 3 | 28 | | | | | | | | |
| Games with 20+ Pts | 1 | 1 | 1 | 3 | | | | | | | | |
| Games 5+ 3s | 0 | 0 | 0 | 0 | | | | | | | | |
| Games with 5+ Reb | 9 | 13 | 3 | 25 | | | | | | | | |
| Games with 10+ Reb | 0 | 1 | 1 | 2 | | | | | | | | |
| Games with 5+ Ast | 4 | 2 | 0 | 6 | | | | | | | | |
| Games with 10+ Ast | 1 | 0 | 0 | 1 | | | | | | | | |
| Games with 5+ Blk | 0 | 0 | 0 | 0 | | | | | | | | |
| Games with 5+ Stl | 0 | 0 | 0 | 0 | | | | | | | | |
| Double-Doubles | 1 | 0 | 1 | 2 | | | | | | | | |

BAM TESTING RESULTS

| 30.5″ |
|--------|
| 36″ |
| 3.215 |
| 3.333 |
| 11.607 |
| |

| | CAREER HIGHS |
|-----------------------|--------------------------------------------|
| Points | 23 at Duquesne (1/4/17) |
| Rebounds | 10 (2x) last at South Alabama (11/12/19) |
| Field Goals | 9 at Duquesne (1/4/17) |
| Field Goals Att | 15 at Duquesne (1/4/17) |
| 3-Pt. Field Goals | 3 (2x) last vs. Georgia (1/12/19) |
| 3-Pt. Field Goals Att | 6 (2x) last at Ole Miss (1/9/19) |
| Free Throws | 7 (2x) last vs. Georgia Southern (11/5/19) |
| Free Throws Att | 9 vs. Georgia Southern (11/5/19) |
| Assists | 10 vs. St. Joseph's (2/14/17) |
| Blocks | 1 (4x) last at Kentucky (2/23/19) |
| Steals | 4 (3x) last vs. Georgia Southern (11/5/19) |
| Minutes | 35 at Georgia (2/27/19) |

| | 2019 | -20 D | OUGI | HTY (| GAME- | -BY- | G | ١ME | | | |
|----------------|------|-------|-------|-------|--------|------|---|-----|-------|------|-----|
| Opp. Start | Min. | FG-A3 | BFG-A | FT-A | O-D-T | ΡF | | | BLK S | STLI | PTS |
| GSU * | 33 | 6-10 | 1-3 | | 0-5-5 | | 3 | 3 | 0 | | 20 |
| Davidson * | 34 | 3-10 | 0-5 | 5-6 | 2-3-5 | 3 | 3 | 4 | 0 | 1 | 11 |
| S. Alabama 🛛 * | 32 | 3-5 | 1-2 | 3-3 | 3-7-10 | 3 | 2 | 3 | 0 | 0 | 10 |
| CSUN | | | | | | | | | | | |
| Colgate | | | | | | | | | | | |
| New Mexico | | | | | | | | | | | |
| Rich/Wisc | | | | | | | | | | | |
| Furman | | | | | | | | | | | |
| Saint Louis | | | | | | | | | | | |
| NC State | | | | | | | | | | | |
| Lehigh | | | | | | | | | | | |
| Lipscomb | | | | | | | | | | | |
| Miss. St. | | | | | | | | | | | |
| Vanderbilt | | | | | | | | | | | |
| Georgia | | | | | | | | | | | |
| Alabama | | | | | | | | | | | |
| Florida | | | | | | | | | | | |
| S. Carolina | | | | | | | | | | | |
| Iowa State | | | | | | | | | | | |
| Ole Miss | | | | | | | | | | | |
| Kentucky | | | | | | | | | | | |
| Arkansas | | | | | | | | | | | |
| LSU | | | | | | | | | | | _ |
| Alabama | | | | | | | | | | | |
| Missouri | | | | | | | | | | | _ |
| Georgia | | | | | | | | | | | |
| Tennessee | | | | | | | | | | | _ |
| Ole Miss | | | | | | | | | | | |
| Kentucky | | | | | | | | | | | |
| Texas A&M | | | | | | | | | | | |
| Tennessee | | | | | | | | | | | |

DOUGHTY'S CAREER STATISTICS

| Year | GP-GS | Min-Avg | FG-FGA | Pct | 3FG-A | Pct | FT-FTA | Pct | Off-Def-TotAvg | PF-FO | Ast | TO | Blk | Stl | Pts | Avg |
|---------|---------|-----------|---------|------|--------|------|---------|------|----------------|-------|-----|-----|-----|-----|-----|------|
| 2016-17 | * 35-15 | 809-23.1 | 103-252 | .409 | 23-81 | .284 | 85-111 | .766 | 29-98-1273.6 | 76-3 | 75 | 66 | 2 | 33 | 314 | 9.0 |
| 2018-19 | 40-27 | 969-24.2 | 98-214 | .458 | 45-106 | .425 | 51-65 | .785 | 42-96-1383.5 | 87-1 | 67 | 55 | 3 | 54 | 292 | 7.3 |
| 2019-20 |) 3-3 | 97-32.3 | 12-25 | .480 | 2-10 | .200 | 15-18 | .833 | 5-15-206.7 | 9-0 | 8 | 10 | 0 | 5 | 41 | 13.7 |
| TOTAL | 78-45 | 1875-24.0 | 213-491 | .434 | 70-197 | .355 | 151-194 | .778 | 76-209-2853.7 | 172-4 | 150 | 131 | 5 | 92 | 647 | 8.3 |



BABATUNDE AKINGBOLA

6-10 • 236 Fr. • C Ogun, Nigeria (McEachern)



Points _

HIGH SCHOOL AND PERSONAL DATA: Labeled as a four-star by Rivals and a three-star by 247Sports and ESPN ... tabbed as the No. 15 player in Georgia by 247Sports and ESPN ... played at McEachern High School ... was a two-time all-state selection ... team made the Final Four ... averaged 6.0 points, 6.1 rebounds, 3.0 blocks and 1.1 assists per game ... competed with Athletes of Tomorrow on the Nike EYBL circuit ... had 70 rebounds to go along with 27 blocks and shot 56 percent from the floor in 10 games for AOT during Nike 17U circuit ... led team to third-place finish at the 45th annual City of Palms Classic ... son of Akintayo and Temitayo Akingbola ... has four sisters: Yinka, Laide, Kemi and Lola ... goes by the nickname "Stretch" ... enrolled in the Harbert College of Business.

AKINGBOLA'S MISCELLANEOUS STATS

Games with 10+ Pts

Games with 20+ Pts

Games with 5+ Reb

Games with 10+ Reb

Games with 5+ Ast Games with <u>10+ Ast</u>

Games with 5+ Blk

Games with 5+ Stl

Double-Doubles

Games 5+3s

2019-20

0

0

0

0

0

0

0

0

Career

0

0

0

0

0

0

0

0

0

| | M TES | TINC | |
|-----|-------|------|--|
| 57A | MIES | | |
| | | | |

| Vertical Jump | 27.5″ |
|--------------------|--------|
| Approach Vertical | 31.5″ |
| 3/4 Court Sprint | 3.650 |
| Reaction Shuttle | 3.229 |
| Lane Agility Drill | 12.669 |

CAREER HIGHS

| 1 at South Alabama (11/12/19) |
|-------------------------------|
| |
| 1 at South Alabama (11/12/19) |
| |
| |
| - |
| - |
| 1 at South Alabama (11/12/19) |
| <u> </u> |
| 2 at South Alabama (11/12/19) |
| 4 at South Alabama (11/12/19) |
| |

| | 2 | 019-2 | 0 AK | INGB | OLA | GAME | -B\ | - G | AME | | | |
|-------------|----------|-------|-------|------|------|-------|-----|------------|------|-------|-------|-----|
| | | | G-A 3 | FG-A | FT-A | O-D-T | PF | А | to e | BLK S | STL F | PTS |
| GSU | | -dnp- | | | | | | | | | | |
| Davidson | | -dnp- | | | | | | | | | | |
| S. Alabam | а | 4 | 0-1 | 0-0 | 0-0 | 1-0-1 | 0 | 1 | 0 | 2 | 0 | 0 |
| CSUN | | | | | | | | | | | | |
| Colgate | | | | | | | | | | | | |
| New Mexi | | | | | | | | | | | | |
| Rich/Wisc | : | | | | | | | | | | | |
| Furman | | | | | | | | | | | | |
| Saint Loui | S | | | | | | | | | | | |
| NC State | | | | | | | | | | | | |
| Lehigh | | | | | | | | | | | | |
| Lipscomb | | | | | | | | | | | | |
| Miss. St. | | | | | | | | | | | | |
| Vanderbil | t | | | | | | | | | | | |
| Georgia | | | | | | | | | | | | |
| Alabama | | | | | | | | | | | | |
| Florida | | | | | | | | | | | | |
| S. Carolina | a | | | | | | | | | | | |
| Iowa State | <u>.</u> | | | | | | | | | | | |
| Ole Miss | | | | | | | | | | | | |
| Kentucky | | | | | | | | | | | | |
| Arkansas | | | | | | | | | | | | |
| LSU | | | | | | | | | | | | |
| Alabama | | | | | | | | | | | | |
| Missouri | | | | | | | | | | | | |
| Georgia | | | | | | | | | | | | |
| Tennessee | è | | | | | | | | | | | |
| Ole Miss | | | | | | | | | | | | |
| Kentucky | | | | | | | | | | | | |
| Texas A&N | 1 | | | | | | | | | | | |
| Tennessee | è | | | | | | | | | | | |

AKINGBOLA'S CAREER STATISTICS

| | | | | | | | | | • | | | | | | | |
|--------|-------|---------|--------|------|-------|------|--------|------|----------------|-------|-----|----|-----|-----|-----|-----|
| Year | GP-GS | Min-Avg | FG-FGA | Pct | 3FG-A | Pct | FT-FTA | Pct | Off-Def-TotAvg | PF-FO | Ast | TO | Blk | Stl | Pts | Avg |
| 2019-2 | 0 1-0 | 4-4.0 | 0-1 | .000 | 0-0 | .000 | 0-0 | .000 | 1-0-11.0 | 0-0 | 1 | 0 | 2 | 0 | 0 | 0.0 |
| TOTAL | 1-0 | 4-4.0 | 0-1 | .000 | 0-0 | .000 | 0-0 | .000 | 1-0-11.0 | 0-0 | 1 | 0 | 2 | 0 | 0 | 0.0 |

22

ALLEN FLANIGAN 6-5 • 200

Fr. • G Little Rock, Ark. (Parkview Magnet)



HIGH SCHOOL AND PERSONAL DATA: Labeled as a four-star by ESPN and a three-star by Rivals and 247Sports ... selected as the No. 1 player in Arkansas by ESPN and No. 3 by 247Sports ... attended Parkview Magnet High School where he played for his grandfather and local legend Alfred Flanigan ... won two state championships ... named the 5A Gatorade Arkansas Player of the Year ... also chosen as the district's top athlete ... played for the Joe Johnson Hawks in the adidas Gauntlet circuit, averaging 8.4 points, 3.6 rebounds and 1.2 assists per game ... led Hawks to 21-5 record and age division title in the Real Deal in the Rock ... son of Wes and Katrina Flanigan ... has two siblings: Collin and Mike ... father, Wes, was a four-year starter at point 1,228 career points ... father, Wes, was also an All-SEC selection in 1996 ... enrolled in the College of Education.

| FLANIGAN'S MISCELLANEOUS | STATS | |
|--------------------------|---------|--------|
| | 2019-20 | Career |
| Games with 10+ Pts | 0 | 0 |
| Games with 20+ Pts | 0 | 0 |
| Games 5+3s | 0 | 0 |
| Games with 5+ Reb | 0 | 0 |
| Games with 10+ Reb | 0 | 0 |
| Games with 5+ Ast | 0 | 0 |
| Games with 10+ Ast | 0 | 0 |
| Games with 5+ Blk | 0 | 0 |
| Games with 5+ Stl | 0 | 0 |
| Double-Doubles | 0 | 0 |

BAM TESTING RESULTS

| Vertical Jump | 30″ |
|--------------------|--------|
| Approach Vertical | 35.0″ |
| 3/4 Court Sprint | 3.330 |
| Reaction Shuttle | 3.300 |
| Lane Agility Drill | 10.534 |
| | |

| | CAREER HIGHS |
|-----------------------|------------------------------------|
| Points | 4 at South Alabama (11/12/19) |
| Rebounds | 1 (2x) last vs. Davidson (11/8/19) |
| Field Goals | 2 at South Alabama (11/12/19) |
| Field Goals Att | 5 at South Alabama (11/12/19) |
| 3-Pt. Field Goals | <u> </u> |
| 3-Pt. Field Goals Att | 1 vs. Davidson (11/8/19) |
| Free Throws | |
| Free Throws Att. | 2 at South Alabama (11/12/19) |
| Assists | 1 vs. Georgia Southern (11/5/19) |
| Steals | <u> </u> |
| Blocks | - |
| Minutes | 12 at South Alabama (11/12/19) |

| | 2019- | 20 FL | | SAN | GAME | -BY- | -G/ | AME | | | |
|-------------|-------|-------|-------|------|-------|------|-----|-----|-------|-------|-----|
| Opp. Start | Min. | FG-A3 | BFG-A | FT-A | O-D-T | ΡF | А | TO | BLK S | STL F | PTS |
| GSU | 7 | 0-0 | 0-0 | 0-0 | 0-1-1 | 1 | 1 | 1 | 0 | 0 | 0 |
| Davidson | 6 | 0-1 | 0-1 | 0-0 | 0-1-1 | 1 | 0 | 1 | 0 | 0 | 0 |
| S. Alabama | 12 | 2-5 | 0-0 | 0-2 | 1-0-1 | 0 | 0 | 0 | 0 | 0 | 4 |
| CSUN | | | | | | | | | | | |
| Colgate | | | | | | | | | | | |
| New Mexico | | | | | | | | | | | |
| Rich/Wisc | | | | | | | | | | | |
| Furman | | | | | | | | | | | |
| Saint Louis | | | | | | | | | | | |
| NC State | | | | | | | | | | | |
| Lehigh | | | | | | | | | | | |
| Lipscomb | | | | | | | | | | | |
| Miss. St. | | | | | | | | | | | |
| Vanderbilt | | | | | | | | | | | |
| Georgia | | | | | | | | | | | |
| Alabama | | | | | | | | | | | |
| Florida | | | | | | | | | | | |
| S. Carolina | | | | | | | | | | | |
| Iowa State | | | | | | | | | | | |
| Ole Miss | | | | | | | | | | | |
| Kentucky | | | | | | | | | | | |
| Arkansas | | | | | | | | | | | |
| LSU | | | | | | | | | | | |
| Alabama | | | | | | | | | | | |
| Missouri | | | | | | | | | | | _ |
| Georgia | | | | | | | | | | | |
| Tennessee | | | | | | | | | | | |
| Ole Miss | | | | | | | | | | | |
| Kentucky | | | | | | | | | | | |
| Texas A&M | | | | | | | | | | | |
| Tennessee | | | | | | | | | | | |

FLANIGAN'S CAREER STATISTICS

| Year | GP-GS | Min-Avg | FG-FGA | Pct | 3FG-A | Pct | FT-FTA | Pct | Off-Def-TotAvg | PF-FO | Ast | TO | Blk | Stl | Pts | Avg |
|---------|-------|---------|--------|------|-------|------|--------|------|----------------|-------|-----|----|-----|-----|-----|-----|
| 2019-20 | O 3-0 | 25-8.3 | 2-6 | .333 | 0-1 | .000 | 0-2 | .000 | 1-2-31.0 | 2-0 | 1 | 2 | 0 | 0 | 4 | 1.3 |
| TOTAL | 3-0 | 25-8.3 | 2-6 | .333 | 0-1 | .000 | 0-2 | .000 | 1-2-31.0 | 2-0 | 1 | 2 | 0 | 0 | 4 | 1.3 |



23

ISAAC OKORO 6-6 • 225 Fr. • F Powder Springs, Ga. (McEachern)



INTERNATIONAL EXPERIENCE: Won gold medal with 2018 USA U17 World Cup Team, averaging 4.3 points per game to help USA to a 7-0 record from June 30-July 8 in Santa Fe, Argentina ... took part in 2017 USA Basketball Men's Junior National Team Minicamp ... participated in 2016 Junior National Team Minicamp.

HIGH SCHOOL AND PERSONAL DATA: Labeled as a five-star by Rivals and a four-star by 247Sports ... rated as the second-highest signing in program history according to the 247Sports composite ranking ... tabbed as the No. 31 and No. 36 player in the country by Rivals and 247Sports, respectively ... chosen as the No. 2 player in the state of Georgia by 247Sports ... played at McEachern High School where he had his No. 35 jersey retired ... was a four-time all-state selection ... led team to 32-0 record and the state title in 2018-19, the first in the school's history ... team was ranked No. 1 in the country according to MaxPreps, BlueStar Media and the Prep Circuit Power 50 ... averaged 19.7 points, 10.1 rebounds, 3.2 assists and 2.7 steals as a senior ... named the 2019 AJC Player of the Year graduated with honors ... competed with Athletes of Tomorrow on the Nike EYBL circuit ... averaged 17.7 points, 8.4 rebounds and 4.1 assists with 51.7 field goal percentage ... son of Godwin and Gloria Okoro ... has three siblings: Michael, Rachel and Ashley ... enrolled in the Harbert College of Business.

| OKORO'S MISCELLANEOUS S | TATS | |
|-------------------------|---------|--------|
| | 2019-20 | Career |
| Games with 10+ Pts | 3 | 3 |
| Games with 20+ Pts | 0 | 0 |
| Games 5+ 3s | 0 | 0 |
| Games with 5+ Reb | 2 | 2 |
| Games with 10+ Reb | 0 | 0 |
| Games with 5+ Ast | 1 | 1 |
| Games with 10+ Ast | 0 | 0 |
| Games with 5+ Blk | 0 | 0 |
| Games with 5+ Stl | 0 | 0 |
| Double-Doubles | 0 | 0 |

BAM TESTING RESULTS

| | CAREER HIGHS |
|-----------------------|-----------------------------------------|
| Points | 16 vs. Davidson (11/8/19) |
| Rebounds | 6 at South Alabama (11/12/19) |
| Field Goals | 6 (2x) last at South Alabama (11/12/19) |
| Field Goals Att | 12 at South Alabama (11/12/19) |
| 3-Pt. Field Goals | 2 vs. Davidson (11/8/19) |
| 3-Pt. Field Goals Att | 3 vs. Davidson (11/8/19) |
| Free Throws | 4 vs. Davidson (11/8/19) |
| Free Throws Att | 6 (2x) last at South Alabama (11/12/19) |
| Assists | 6 at South Alabama (11/12/19) |
| Steals | 2 at South Alabama (11/12/19) |
| Blocks | 2 at South Alabama (11/12/19) |
| Minutes | 36 at South Alabama (11/12/19) |

| | | 201 | 9-20 | OKOI | RO G | AME-E | <u>8Y-C</u> | SAI | ME | | | |
|-------------|----|------|------|-------|------|-------|-------------|-----|----|-----|-----|-----|
| Opp. Star | rt | Min. | FG-A | 3FG-A | FT-A | O-D-T | ΡF | А | ΤO | BLK | STL | PTS |
| GSU | * | 31 | 6-9 | 0-1 | 0-0 | 1-4-5 | 3 | 2 | 3 | 0 | 0 | 12 |
| Davidson | * | 30 | 5-7 | 2-3 | 4-6 | 0-1-1 | 2 | 0 | 2 | 0 | 0 | 16 |
| S. Alabama | * | 36 | 6-12 | 0-2 | 3-6 | 2-4-6 | 1 | 6 | 2 | 2 | 2 | 15 |
| CSUN | | | | | | | | | | | | |
| Colgate | | | | | | | | | | | | |
| New Mexico |) | | | | | | | | | | | |
| Rich/Wisc | | | | | | | | | | | | |
| Furman | | | | | | | | | | | | |
| Saint Louis | | | | | | | | | | | | |
| NC State | | | | | | | | | | | | |
| Lehigh | | | | | | | | | | | | |
| Lipscomb | | | | | | | | | | | | |
| Miss. St. | | | | | | | | | | | | |
| Vanderbilt | | | | | | | | | | | | |
| Georgia | | | | | | | | | | | | |
| Alabama | | | | | | | | | | | | |
| Florida | | | | | | | | | | | | |
| S. Carolina | | | | | | | | | | | | |
| Iowa State | | | | | | | | | | | | |
| Ole Miss | | | | | | | | | | | | |
| Kentucky | | | | | | | | | | | | |
| Arkansas | | | | | | | | | | | | |
| LSU | | | | | | | | | | | | |
| Alabama | | | | | | | | | | | | |
| Missouri | | | | | | | | | | | | |
| Georgia | | | | | | | | | | | | |
| Tennessee | | | | | | | | | | | | _ |
| Ole Miss | | | | | | | | | | | | |
| Kentucky | | | | | | | | | | | | _ |
| Texas A&M | | | | | | | | | | | | |
| Tennessee | | | | | | | | | | | | |

OKORO'S CAREER STATISTICS

| Year | GP-GS | Min-Avg | FG-FGA | Pct | 3FG-A | Pct | FT-FTA | Pct | Off-Def-TotAvg | PF-FO | Ast | TO | Blk | Stl | Pts | Avg |
|---------|-------|---------|--------|------|-------|------|--------|------|----------------|-------|-----|----|-----|-----|-----|------|
| 2019-20 | 0 3-3 | 96-32.0 | 17-28 | .607 | 2-6 | .333 | 7-12 | .583 | 3-9-124.0 | 6-0 | 8 | 7 | 2 | 2 | 43 | 14.3 |
| TOTAL | 3-3 | 96-32.0 | 17-28 | .607 | 2-6 | .333 | 7-12 | .583 | 3-9-124.0 | 6-0 | 8 | 7 | 2 | 2 | 43 | 14.3 |

#WAREAGLE



ANFERNEE MCLEMORE

6-7 • 220 Sr. • F Warwick, Ga. (Worth County HS)



2018-19 (Junior): Averaged 6.7 points, 4.0 rebounds, 1.1 blocks and 0.7 steals in 19.1 minutes per game ... played in all 40 games, earning 34 starts ... shot 45 percent from the floor, including 33 percent from deep ... scored in double figures 10 times ... also pulled down at least 10 rebounds twice ... led the team in blocks nine times, rebounding six times, steals three times and scoring once ... knocked down 37 3-pointers, nearly double of his previous two seasons combined (19) ... knocked down multiple 3s 10 times, including seven times in SEC play ... was team's fourth-leading scorer in SEC play at 7.8 points per contest ... also averaged 3.9 rebounds and 0.9 blocks per game in league play ... started 14 of 18 SEC contests ... scored season-high 19 points on 8-of-13 from the floor and added five rebounds vs. Saint Peter's (Nov. 28) ... produced back-to-back games in double figures against Georgia (Jan. 12) and Texas A&M (Jan. 16) when he combined for 28 points on 12-of-18 shooting ... started final 24 games of the season after that point ... had consecutive double-figure outings vs. Arkansas (Feb. 20) and Kentucky (Feb. 23) when he totaled 23 points on 9-of-16 from the field ... averaged 6.8 points and 5.6 rebounds per game while shooting 52 percent from the floor, including 42 percent from downtown.

HIGH SCHOOL AND PERSONAL DATA: Rated as a four-star prospect by ESPN ... rated as a 3-star by 247Sports, Rivals and Scout ... averaged 15.6 points, 11.2 rebounds and 6.9 blocks per game for Worth County as a senior in 2015-16 under coach Connie Mays ... three-time selection to the Albany Herald's Super Six as a sophomore, junior and senior ... the Rams finished in a three-way tie for first in the Georgia High School Region 1 4A standings ... averaged 19 points, 11.8 rebounds and 6.4 blocks per game for Worth County as a junior in 2014-15, recording several triple-doubles ... two-time All-Area selection by the Albany Herald ... started for the Rams each of his four years in high school ... Georgia Class 4A Sophomore of the Year by Hoopseen ... had a 4.0 GPA in advanced classes and was accepted by the Massachusetts Institute of Technology ... scored a 1670 on his SAT ... had considered Yale, Brown, Oregon State, Stanford and Georgia Tech ... played AAU basketball for the Atlanta Celtics under Horace Neysmith ... full name is Anfernee Keith McLemore ... son of Cinderella Lewis and Feron McLemore ... enrolled in the Harbert College of Business ... signed national letter of intent on Nov. 11, 2015.

| McLE | MORE'S M | 1ISCELLA | NEOUS S | STATS | |
|--------------------|----------|----------|---------|---------|--------|
| | 2016-17 | 2017-18 | 2018-19 | 2019-20 | Career |
| Games with 10+ Pts | 4 | 9 | 10 | 2 | 25 |
| Games with 20+ Pts | 0 | 0 | 0 | 0 | 0 |
| Games 5+ 3s | 0 | 0 | 0 | 0 | 0 |
| Games with 5+ Reb | 16 | 14 | 17 | 1 | 48 |
| Games with 10+ Reb | 1 | 4 | 2 | 0 | 8 |
| Games with 5+ Ast | 0 | 0 | 0 | 0 | 0 |
| Games with 10+ Ast | 0 | 0 | 0 | 0 | 0 |
| Games with 5+ Blk | 0 | 6 | 0 | 0 | 6 |
| Games with 5+ Stl | 0 | 0 | 0 | 0 | 0 |
| Double-Doubles | 0 | 3 | 0 | 0 | 3 |

BAM TESTING RESULTS

| Vertical Jump | 34.5″ |
|--------------------|--------|
| Approach Vertical | 42″ |
| 3/4 Court Sprint | 3.230 |
| Reaction Shuttle | 2.933 |
| Lane Agility Drill | 10.786 |
| | |

| | CAREER HIGHS |
|-----------------------|--------------------------------------------|
| Points | 19 (3x) last vs. Saint Peter's (11/28/18) |
| Rebounds | 13 at Dayton (11/29/17) |
| Field Goals | 8 (2x) last vs. Saint Peter's (11/28/18) |
| Field Goals Att | 13 vs. Saint Peter's (11/28/18) |
| 3-Pt. Field Goals | 4 (2x) last vs. Mississippi State (3/2/19) |
| 3-Pt. Field Goals Att | 7 (2x) last at LSU (2/9/19) |
| Free Throws | 7 at LSU (2/21/17) |
| Free Throws Att | 8 (2x) last vs. North Florida (12/29/18) |
| Assists | 2 (4x) last vs. Georgia Southern (11/5/19) |
| Blocks | 6 (2x) last at Missouri (1/24/18) |
| Steals | 4 vs. North Florida (12/29/18) |
| Minutes | 30 vs. Kentucký (2/14/18) |

| | 2 | 019- | 20 M | lc LEM | ORE | GAME | -BY | -G | AMI | E | | |
|-------------|-----|------|------|---------------|-------|-------|-----|----|-----|-----|------|-----|
| Opp. St | art | Min. | FG-A | 3FG-A | FT-A | O-D-T | ΡF | А | ΤO | BLK | STLF | PTS |
| GSU | | 21 | 1-4 | 0- | 1 0-0 | 0-3-3 | 2 | 2 | 2 | 0 | 0 | 2 |
| Davidson | | 25 | 4-5 | 0- | 1 4-5 | 1-4-5 | 1 | 0 | 1 | 3 | 1 | 12 |
| S. Alabama | 3 | 26 | 5-9 | 2-5 | 5 2-4 | 1-3-4 | 3 | 1 | 0 | 0 | 0 | 14 |
| CSUN | | | | | | | | | | | | |
| Colgate | | | | | | | | | | | | |
| New Mexic | 0 | | | | | | | | | | | |
| Rich/Wisc | | | | | | | | | | | | |
| Furman | | | | | | | | | | | | |
| Saint Louis | ; | | | | | | | | | | | |
| NC State | | | | | | | | | | | | |
| Lehigh | | | | | | | | | | | | |
| Lipscomb | | | | | | | | | | | | |
| Miss. St. | | | | | | | | | | | | |
| Vanderbilt | | | | | | | | | | | | |
| Georgia | | | | | | | | | | | | |
| Alabama | | | | | | | | | | | | |
| Florida | | | | | | | | | | | | |
| S. Carolina | | | | | | | | | | | | |
| Iowa State | | | | | | | | | | | | |
| Ole Miss | | | | | | | | | | | | |
| Kentucky | | | | | | | | | | | | |
| Arkansas | | | | | | | | | | | | |
| LSU | | | | | | | | | | | | |
| Alabama | | | | | | | | | | | | |
| Missouri | | | | | | | | | | | | |
| Georgia | | | | | | | | | | | | |
| Tennessee | | | | | | | | | | | | |
| Ole Miss | | | | | | | | | | | | |
| Kentucky | | | | | | | | | | | | _ |
| Texas A&M | | | | | | | | | | | | |
| Tennessee | | | | | | | | | | | | |


McLEMORE'S CAREER STATISTICS

| Year | GP-GS | Min-Avg | FG-FGA | Pct | 3FG-A | Pct | FT-FTA | Pct | Off-Def-TotAvg | PF-FO | Ast | TO | Blk | Stl | Pts | Avg |
|---------|---------|-----------|---------|------|--------|-------|---------|------|----------------|-------|-----|----|-----|-----|-----|-----|
| 2016-17 | 7 32-1 | 483-15.1 | 69-101 | .683 | 1-1 | 1.000 | 35-58 | .603 | 54-89-1434.5 | 76-0 | 5 | 28 | 37 | 13 | 174 | 5.4 |
| 2017-18 | 8 27-21 | 525-19.4 | 74-139 | .532 | 18-46 | .391 | 35-48 | .729 | 49-93-1425.3 | 70-1 | 14 | 24 | 73 | 20 | 201 | 7.4 |
| 2018-19 | 9 40-34 | 762-19.1 | 101-223 | .453 | 37-112 | .330 | 29-47 | .617 | 39-122-1614.0 | 120-4 | 10 | 30 | 43 | 29 | 268 | 6.7 |
| 2019-2 | 0 3-0 | 72-24.0 | 10-18 | .556 | 2-7 | .286 | 6-9 | .667 | 2-10-124.0 | 6-0 | 3 | 3 | 3 | 1 | 28 | 9.3 |
| TOTAL | 102-56 | 1842-18.1 | 254-481 | .528 | 58-166 | .349 | 105-162 | .648 | 144-314-4584.5 | 272-5 | 32 | 85 | 156 | 63 | 671 | 6.6 |



DEVAN CAMBRIDGE

6-6 • 190 Fr. • G Nashville, Tenn. (Hillcrest Prep)



HIGH SCHOOL AND PERSONAL DATA: Labeled as a three-star by both Rivals and 247Sports ... tabbed as the No. 8 player in the state of Arizona by 247Sports ... averaged 13 points, 6.5 rebounds, 2.3 blocks and 1.7 steals in 22 games during senior season for Hillcrest Prep in Phoenix, Ariz ... Shot 49 percent from the field, including 38 percent from three ... played on the Nike EYBL circuit with Athletes of Tomorrow, averaging 15.1 points, 5.1 rebounds, 1.3 assists and 1.3 blocks per game in 13 games ... son of Desmond Cambridge and Teon Cotton ... has six siblings: Desmond Jr., Jalon, Jaloni, Jasiah, Jordyn and Kennedy ... father, Desmond Sr., was an all-conference player at Alabama A&M where he set the NCAA record for steals in a season with 160 – a record that still stands after the 2018-19 season – while also averaging 20.7 points per game ... brother, Desmond Jr., is a junior on the basketball team at Nevada ... enrolled in the College of Education.

BAM TESTING RESULTS

| Vertical Jump | 31.5″ |
|--------------------|--------|
| Approach Vertical | 40.5″ |
| 3/4 Court Sprint | 3.342 |
| Reaction Shuttle | 3.440 |
| Lane Agility Drill | 11.618 |
| | |

| CAREER | HIGHS |
|-----------------------|------------------------------------|
| Points | 6 (2x) last vs. Davidson (11/8/19) |
| Rebounds | 3 vs. Georgia Southern (11/5/19) |
| Field Goals | 2 vs. Georgia Southern (11/5/19) |
| Field Goals Att | 4 vs. Georgia Southern (11/5/19) |
| 3-Pt. Field Goals | 2 vs. Georgia Southern (11/5/19) |
| 3-Pt. Field Goals Att | 3 vs. Georgia Southern (11/5/19) |
| Free Throws | 3 vs. Davidson (11/8/19) |
| Free Throws Att | 5 vs. Davidson (11/8/19) |
| Assists | <u> </u> |
| Steals | _ |
| Blocks | 1 vs. Davidson (11/8/19) |
| Minutes | 16 vs. Georgia Southern (11/5/19) |

| | 2019-2 | 20 C/ | MBR | DGE | GAM | E-B\ | /- G | βAM | E | | |
|-------------|--------|-------|-------|------|-------|------|-------------|-----|-------|-------|-----|
| | t Min. | FG-A | 3FG-A | FT-A | O-D-T | | | TO | BLK S | STL F | PTS |
| GSU | 16 | 2-4 | 2-3 | 0-0 | 1-2-3 | 3 | 0 | 0 | 0 | 0 | 6 |
| Davidson | 9 | 1-1 | 1-1 | 3-5 | 0-0-0 | 4 | 0 | 0 | 1 | 0 | 6 |
| S. Alabama | 9 | 0-0 | 0-0 | 0-0 | 0-1-1 | 0 | 0 | 0 | 0 | 0 | 0 |
| CSUN | | | | | | | | | | | |
| Colgate | | | | | | | | | | | |
| New Mexico | | | | | | | | | | | |
| Rich/Wisc | | | | | | | | | | | |
| Furman | | | | | | | | | | | |
| Saint Louis | | | | | | | | | | | |
| NC State | | | | | | | | | | | |
| Lehigh | | | | | | | | | | | |
| Lipscomb | | | | | | | | | | | |
| Miss. St. | | | | | | | | | | | |
| Vanderbilt | | | | | | | | | | | |
| Georgia | | | | | | | | | | | |
| Alabama | | | | | | | | | | | |
| Florida | | | | | | | | | | | |
| S. Carolina | | | | | | | | | | | |
| Iowa State | | | | | | | | | | | |
| Ole Miss | | | | | | | | | | | |
| Kentucky | | | | | | | | | | | |
| Arkansas | | | | | | | | | | | |
| LSU | | | | | | | | | | | |
| Alabama | | | | | | | | | | | |
| Missouri | | | | | | | | | | | |
| Georgia | | | | | | | | | | | |
| Tennessee | | | | | | | | | | | |
| Ole Miss | | | | | | | | | | | |
| Kentucky | | | | | | | | | | | |
| Texas A&M | | | | | | | | | | | |
| Tennessee | | | | | | | | | | | |

Games with 10+ Pts 0

2019-20

Career

0

CAMBRIDGE'S MISCELLANEOUS STATS

| Games with 20+ Pts | 0 | 0 |
|--------------------|---|---|
| Games 5+3s | 0 | 0 |
| Games with 5+ Reb | 0 | 0 |
| Games with 10+ Reb | 0 | 0 |
| Games with 5+ Ast | 0 | 0 |
| Games with 10+ Ast | 0 | 0 |
| Games with 5+ Blk | 0 | 0 |
| Games with 5+ Stl | 0 | 0 |
| Double-Doubles | 0 | 0 |
| | | |

CAMBRIDGE'S CAREER STATISTICS

| Year | GP-GS | Min-Avg | FG-FGA | Pct | 3FG-A | Pct | FT-FTA | Pct | Off-Def-TotAvg | PF-FO | Ast | TO | Blk | Stl | Pts | Avg |
|---------|-------|---------|--------|------|-------|------|--------|------|----------------|-------|-----|----|-----|-----|-----|-----|
| 2019-20 |) 3-0 | 32-10.7 | 3-5 | .600 | 3-4 | .750 | 3-5 | .600 | 1-3-41.3 | 7-0 | 0 | 0 | 1 | 0 | 12 | 4.0 |
| TOTAL | 3-0 | 32-10.7 | 3-5 | .600 | 3-4 | .750 | 3-5 | .600 | 1-3-41.3 | 7-0 | 0 | 0 | 1 | 0 | 12 | 4.0 |

50

AUSTIN WILEY 6-11 • 260 Sr. • C Hoover, Ala. (Calusa Prep)



2018-19 (Junior): Chosen to the Kareem Abdul-Jabbar Award Watch List ... averaged 6.9 points, 4.0 rebounds and 1.3 blocks in 13.0 minutes per game ... played in 29 games, drawing five starts ... shot a team-high 57 percent from the floor ... scored in double figures eight times, including five of his first seven games played ... pulled down 10-plus rebounds twice ... also touted five or more blocks two times ... led the team in blocks 12 times, rebounding seven times and scoring once ... produced three straight double-figure scoring outputs vs. Mississippi College (Nov. 14), Xavier (Nov. 19) and Duke (Nov. 20) where he averaged 14.7 points and 5.3 rebounds per game while shooting at a 67 percent clip ... was one rebound short from a double-double against Saint Peter's (Nov. 28) with 16 points and nine boards ... started five straight games between Dec. 22-Jan. 16 ... secured a double-double with 17 points and 10 rebounds vs. Murray State (Dec. 22) ... played in nine SEC games while battling injury ... shot 60 percent from the floor and touted five blocks in five games in Auburn's historic run to the Final Four ... given the Mike Mitchell Courage Award at the annual end-of-season team banquet.

HIGH SCHOOL AND PERSONAL DATA: Ranked 13th nationally by Scout, 16th by Rivals and 17th by 247Sports ... played on Team USA's gold medal winner at the FIBA Men's U17 World Championship in Zaragoza, Spain in summer of 2016 ... consensus five-star selection ... three-time all-state selection at Spain Park High School in Hoover, Ala. ... averaged 22 points and 12 rebounds as a junior in 2014-15 leading Spain Park to a 24-6 record and the Class 7A state finals under coach Donnie Quinn ... was named the Alabama Sports Writers Association Class 7A Player of the Year as a junior, averaging 27.1 points, 12.1 rebounds and 2.9 blocks ... selected to the ASWA Class 7A All-State first-team and to the AL.com Class 7A Super All-State first-team ... scored his 1,500th point of his high school career during his junior season ... MVP of the Alabama North-South game in August 2016 ... averaged 19 points and 12 rebounds as a sophomore at Spain Park where he was named AL.com Birmingham Player of the Year Award ... selected to the ASWA Class 7A All-State first-team and AL.com Class 7A Super All-State first-team ... averaged 15 points and 10 rebounds as a freshman ... named an honorable mention ASWA Class 6A All-State selection as a freshman ... full name is Austin Jermaine Wiley ... son of former Auburn players, All-American & 1992 USA Olympian Vickie Orr and Aubrey Wiley, who led the SEC in rebounding in 1993-94 ... Vickie helped lead Auburn to two-straight NCAA Championship games in 1988 and 1989 and was inducted into the Alabama Sports Hall of Fame in 2013 ... enrolled in the College of Education ... signed national letter of intent on Nov. 9, 2016.

| WILEY'S MISCELLANEOUS STATS | | | | | | | |
|-----------------------------|---------|---------|---------|--------|--|--|--|
| | 2016-17 | 2018-19 | 2019-20 | Career | | | |
| Games with 10+ Pts | 8 | 8 | 1 | 17 | | | |
| Games with 20+ Pts | 1 | 0 | 0 | 1 | | | |
| Games 5+3s | 0 | 0 | 0 | 0 | | | |
| Games with 5+ Reb | 10 | 9 | 2 | 21 | | | |
| Games with 10+ Reb | 1 | 2 | 1 | 4 | | | |
| Games with 5+ Ast | 0 | 0 | 0 | 0 | | | |
| Games with 10+ Ast | 0 | 0 | 0 | 0 | | | |
| Games with 5+ Blk | 0 | 2 | 0 | 2 | | | |
| Games with 5+ Stl | 0 | 0 | 0 | 0 | | | |
| Double-Doubles | 1 | 1 | 0 | 2 | | | |

BAM TESTING RESULTS

| 31″ |
|--------|
| 35″ |
| 3.254 |
| 3.036 |
| 11.808 |
| |

| | CAREER HIGHS |
|-----------------------|-------------------------------------------|
| Points | 25 at TCU (1/28/17) |
| Rebounds | 12 at Texas A&M (1/16/19) |
| Field Goals | 11 at TCU (1/28/17) |
| Field Goals Att | 13 (2x) last vs. Saint Peter's (11/28/18) |
| 3-Pt. Field Goals | |
| 3-Pt. Field Goals Att | 1 (2x) last vs. Murray State (12/22/18) |
| Free Throws | 11 vs. Alabama (1/21/17) |
| Free Throws Att | 18 vs. Alabama (1/21/17) |
| Assists | 1 (7x) last vs. Florida (3/16/19) |
| Steals | 1 (8x) last at NC State (12/19/18) |
| Blocks | 5 (2x) last vs. Dayton (12/8/18) |
| Minutes | 26 (2x) last vs. Murray State (12/22/18) |

| | 201 | 9-20 | WILE | Y GA | ME-B | Y-G | AM | 1E _ | | | |
|-------------------------------------------------------------|-----|------|------|------|--------|-----|----|------|-------|-------|-----|
| Opp. Start | | | | | O-D-T | | | | BLK S | STL F | PTS |
| GSU * | 20 | 5-7 | 0-0 | 3-5 | 2-7-9 | 4 | 0 | 5 | 0 | 1 | 12 |
| Davidson * | 20 | 1-2 | 0-0 | 3-6 | 1-9-10 | 1 | 0 | 1 | 1 | 0 | 5 |
| S. Alabama * | 11 | 0-1 | 0-0 | 2-2 | 0-1-1 | 5 | 1 | 1 | 0 | 0 | 2 |
| CSUN | | | | | | | | | | | |
| Colgate | | | | | | | | | | | |
| New Mexico | | | | | | | | | | | |
| Rich/Wisc | | | | | | | | | | | |
| Furman | | | | | | | | | | | |
| Saint Louis | | | | | | | | | | | |
| NC State | | | | | | | | | | | |
| Lehigh | | | | | | | | | | | |
| Lipscomb | | | | | | | | | | | |
| Miss. St. | | | | | | | | | | | _ |
| Vanderbilt | | | | | | | | | | | |
| Georgia | | | | | | | | | | | |
| Alabama | | | | | | | | | | | |
| Florida | | | | | | | | | | | |
| S. Carolina | | | | | | | | | | | |
| Iowa State | | | | | | | | | | | |
| Ole Miss | | | | | | | | | | | |
| Kentucky | | | | | | | | | | | |
| Arkansas | | | | | | | | | | | |
| LSU | | | | | | | | | | | |
| Alabama | | | | | | | | | | | |
| Missouri | | | | | | | | | | | |
| Georgia | | | | | | | | | | | |
| | | | | | | | | | | | |
| | | | | | | | | | | | |
| | | | | | | | | | | | |
| | | | | | | | | | | | |
| Tennessee Ole Miss Kentucky Texas A&M Tennessee | | | | | | | | | | | |

WILEY'S CAREER STATISTICS

| Year | GP-GS | Min-Avg | FG-FGA | Pct | 3FG-A | Pct | FT-FTA | Pct | Off-Def-TotAvg | PF-FO | Ast | TO | Blk | Stl | Pts | Avg |
|-------|----------|----------|---------|------|-------|------|---------|------|----------------|-------|-----|----|-----|-----|-----|-----|
| 2016- | 17 23-22 | 415-18.0 | 73-125 | .584 | 0-0 | .000 | 56-114 | .491 | 52-56-1084.7 | 59-1 | 5 | 41 | 31 | 5 | 202 | 8.8 |
| 2018- | 19 29-5 | 377-13.0 | 76-134 | .567 | 0-3 | .000 | 48-84 | .571 | 45-72-1174.0 | 59-1 | 2 | 29 | 37 | 6 | 200 | 6.9 |
| 2019- | 20 3-3 | 50-16.7 | 6-10 | .600 | 0-0 | .000 | 8-13 | .615 | 3-17-206.7 | 10-1 | 1 | 7 | 2 | 1 | 20 | 6.7 |
| TOTA | L 55-30 | 842-15.3 | 155-269 | .576 | 0-3 | .000 | 112-211 | .531 | 100-145-2454.5 | 128-3 | 8 | 77 | 70 | 12 | 422 | 7.7 |

SEASON STATS



f

2019-20 Auburn Men's Basketball Combined Team Statistics All games

Page 1/1 as of Nov 13, 2019

Game Records

| Record | Overall | Home | Away | Neutral |
|----------------|---------|------|------|---------|
| ALL GAMES | 3-0 | 1-0 | 1-0 | 1-0 |
| CONFERENCE | 0-0 | 0-0 | 0-0 | 0-0 |
| NON-CONFERENCE | 3-0 | 1-0 | 1-0 | 1-0 |

| Score by Periods | | | | | | | | | | |
|------------------|-----|-----|----|-----|--|--|--|--|--|--|
| Team | 1st | 2nd | ОТ | тот | | | | | | |
| Auburn | 116 | 113 | 0 | 229 | | | | | | |
| Opponents | 102 | 107 | 0 | 209 | | | | | | |

Team Box Score

| No. Player | | | | | Tota | al | 3-Poi | nt | F-Th | row | | Reb | ound | s | | | | | | | | |
|------------|----------------------|-------|-------|------|--------|------|---------|------|--------|------|-----|-----|------|------|----|----|----|----|-----|-----|-----|------|
| NO. | Player | GP-GS | MIN | AVG | FG-FGA | FG% | 3FG-FGA | 3FG% | FT-FTA | FT% | OFF | DEF | тот | AVG | PF | DQ | Α | то | BLK | STL | PTS | AVG |
| 23 | OKORO, Isaac | 3-3 | 95:44 | 31.9 | 17-27 | .630 | 2-6 | .333 | 8-14 | .571 | 3 | 9 | 12 | 4.0 | 6 | 0 | 8 | 7 | 2 | 2 | 44 | 14.7 |
| 10 | DOUGHTY, Samir | 3-3 | 97:13 | 32.4 | 12-25 | .480 | 2-10 | .200 | 15-18 | .833 | 5 | 15 | 20 | 6.7 | 9 | 0 | 8 | 10 | 0 | 5 | 41 | 13.7 |
| 3 | PURIFOY, Danjel | 3-3 | 89:34 | 29.9 | 10-25 | .400 | 6-18 | .333 | 3-4 | .750 | 4 | 11 | 15 | 5.0 | 3 | 0 | 3 | 6 | 1 | 2 | 29 | 9.7 |
| 24 | MCLEMORE, Anfernee | 3-0 | 71:36 | 23.9 | 10-18 | .556 | 2-7 | .286 | 6-9 | .667 | 2 | 10 | 12 | 4.0 | 6 | 0 | 3 | 3 | 3 | 1 | 28 | 9.3 |
| 5 | MCCORMICK, J'Von | 3-3 | 94:17 | 31.4 | 12-31 | .387 | 3-15 | .200 | 1-7 | .143 | 4 | 8 | 12 | 4.0 | 8 | 0 | 11 | 9 | 1 | 0 | 28 | 9.3 |
| 1 | JOHNSON, Jamal | 3-0 | 37:10 | 12.4 | 5-11 | .455 | 5-8 | .625 | 8-10 | .800 | 2 | 5 | 7 | 2.3 | 5 | 0 | 0 | 1 | 0 | 0 | 23 | 7.7 |
| 50 | WILEY, Austin | 3-3 | 50:19 | 16.8 | 6-10 | .600 | 0-0 | .000 | 8-13 | .615 | 3 | 17 | 20 | 6.7 | 10 | 1 | 1 | 7 | 2 | 1 | 20 | 6.7 |
| 35 | CAMBRIDGE, Devan | 3-0 | 32:48 | 10.9 | 3-5 | .600 | 3-4 | .750 | 3-5 | .600 | 1 | 3 | 4 | 1.3 | 7 | 0 | 0 | 0 | 1 | 0 | 12 | 4.0 |
| 22 | FLANIGAN, Allen | 3-0 | 23:52 | 8.0 | 2-6 | .333 | 0-1 | .000 | 0-2 | .000 | 1 | 2 | 3 | 1.0 | 2 | 0 | 1 | 2 | 0 | 0 | 4 | 1.3 |
| 20 | PARKER, Myles | 1-0 | 00:00 | 0.0 | 0-1 | .000 | 0-0 | .000 | 0-0 | .000 | 0 | 0 | 0 | 0.0 | 0 | 0 | 0 | 0 | 0 | 0 | 0 | 0.0 |
| 13 | AKINGBOLA, Babatunde | 1-0 | 03:49 | 3.8 | 0-1 | .000 | 0-0 | .000 | 0-0 | .000 | 1 | 0 | 1 | 1.0 | 0 | 0 | 1 | 0 | 2 | 0 | 0 | 0.0 |
| 0 | JONES, Tyrell | 2-0 | 03:38 | 1.8 | 0-2 | .000 | 0-1 | .000 | 0-0 | .000 | 0 | 0 | 0 | 0.0 | 2 | 0 | 1 | 1 | 0 | 1 | 0 | 0.0 |
| Теа | im | | | | | | | | | | 6 | 3 | 9 | | | | | 1 | | | | |
| Tot | al | 3 | | | 77-162 | .475 | 23-70 | .329 | 52-82 | .634 | 32 | 83 | 115 | 38.3 | 58 | 1 | 37 | 47 | 12 | 12 | 229 | 76.3 |
| Op | ponents | 3 | | | 71-171 | .415 | 21-61 | .344 | 46-61 | .754 | 28 | 70 | 98 | 32.7 | 69 | - | 30 | 43 | 5 | 26 | 209 | 69.7 |

Team Statistics

| | AUB | OPP |
|------------------------|--------|---------|
| Scoring | 229 | 209 |
| Points per game | 76.3 | 69.7 |
| Scoring margin | +6.6 | - |
| Field goals-att | 77-162 | 71-171 |
| Field goal pct | .475 | .415 |
| 3 point fg-att | 23-70 | 21-61 |
| 3-point FG pct | .329 | .344 |
| 3-pt FG made per game | 7.7 | 7.0 |
| Free throws-att | 52-82 | 46-61 |
| Free throw pct | .634 | .754 |
| F-Throws made per game | 17.3 | 15.3 |
| Rebounds | 115 | 98 |
| Rebounds per game | 38.3 | 32.7 |
| Rebounding margin | +5.6 | - |
| Assists | 37 | 30 |
| Assists per game | 12.3 | 10.0 |
| Turnovers | 47 | 43 |
| Turnovers per game | 15.7 | 14.3 |
| Turnover margin | -1.4 | - |
| Assist/turnover ratio | 0.8 | 0.7 |
| Steals | 12 | 26 |
| Steals per game | 4.0 | 8.7 |
| Blocks | 12 | 5 |
| Blocks per game | 4.0 | 1.7 |
| Winning streak | 3 | - |
| Home win streak | 1 | - |
| Attendance | 8702 | 10068 |
| Home games-Avg/Game | 1-8702 | 1-10068 |
| Neutral site-Avg/Game | | 1-4549 |

Team Results

| Date | Opponent | Opponent | | | |
|----------|------------------|----------|-------|-------|--|
| 11/05/19 | Ga. Southern | W | 83-74 | 8702 | |
| 11/08/19 | vs Davidson | w | 76-66 | 4549 | |
| 11/12/19 | at South Alabama | w | 70-69 | 10068 | |